

NEW ORLEANS SAINTS WEEKLY MEDIA INFORMATION GUIDE

ATLANTA FALCONS vs. NEW ORLEANS SAINTS JANUARY 7, 2024 @ CAESARS SUPERDOME

GAME INFORMATION . ROSTERS . DEPTH CHART STATISTICS . MINIBIOS

The number of the construction of the construc



GAME RELEASE

ATLANTA FALCONS (7-9) VS.

NEW ORLEANS SAINTS (8-8)

GAME #17

SUNDAY, JANUARY 7, 2024 – 12:00 P.M. (CST)
CAESARS SUPERDOME – NEW ORLEANS, LA.

TV: CBS (WWL 4 locally) – Andrew Catalon (play-by-play), Tiki Barber and Matt Ryan (color analysts) and AJ Ross (sideline)

LOCAL RADIO: WWL (870 AM and 105.3 FM) – Mike Hoss (play-by-play), Deuce McAllister (color analyst) and Jeff Nowak (sideline)

SPANISH LANGUAGE RADIO: KGLA (830 AM and 105.7 FM) – Mario Jerez (play-by-play) and Juan Carlos Ramos (color analyst) and Victor Quinonez (sideline)



THE MATCHUP

The 109th regular season matchup between the New Orleans Saints (8-8) and the Atlanta Falcons (7-9) on Sunday, January 7 at the Caesars Superdome, to be played at 12:00 p.m. will be of utmost importance to the postseason hopes of both teams. A New Orleans victory over Atlanta combined with a Tampa Bay Buccaneers loss/tie at the Carolina Panthers would earn New Orleans their first division title since 2020. Even if Tampa Bay wins, a Saints victory and loss/tie by both the Seattle Seahawks and Green Bay Packers would catapult New Orleans into a Wild Card playoff spot and set up a road matchup in Super Wild Card weekend.

Following a three-game losing streak in the middle of the season starting with a 27-17 loss at Minnesota on November 12 through a 33-28 loss to Detroit on December 3, New Orleans started their journey back to contention for their first playoff berth in three years with a 28-6 victory over the Carolina Panthers on December 10 and have won three of the last four contests to even their record at 8-8.

The formula for New Orleans' improved play has varied little over the last four contests since the Saints did not surrender a touchdown in the first two of the four contests. The defense and special teams have forced six takeaways, while the offense has turned the ball over only twice. The New Orleans defense has surrendered only five

touchdowns and 13.8 points per game in their last four contests, both the league's lowest total.

Individually, several players have contributed to the winning cause in all three phases in the last four games. Quarterback **Derek Carr** has completed 92-of-126 passes (NFL-best 73.0 pct.) for 853 yards with ten touchdowns, only two interceptions and a 111.0 passer rating, third in the league. In Sunday's win at Tampa Bay, Carr was an efficient 24-of-32 for 197 yards with two touchdown passes, zero interceptions and a 111.1 passer rating. Tight end **Juwan Johnson** has caught 16 passes for 186 yards with three touchdown grabs, tied for third in the NFL at the position over the last four contests. He enjoyed a career performance on Sunday with a career-high six receptions for a career-best 90 yards with one touchdown.

On defense, Linebacker **Demario Davis** has made 29 tackles, 2.5 sacks, one pass defense and a fumble recovery during the four-game run. The picked up fumble happened in Sunday's crucial division matchup and led to a field goal, one of four Saints takeaways on the afternoon. Defensive end **Carl Granderson** has made 17 tackles and three sacks in the four-contest stretch, to add to his team leading and career-high season total of 8.5 takedowns.

Field-position changing plays have been made on special teams by defensive back **J.T. Gray**, linebacker **D'Marco Jackson** and linebacker **Nephi Sewell**.

THE COACHES

Dennis Allen was hired as the 17th head coach in New Orleans Saints history on February 8, 2022. Now in his 28th year coaching and 21st in the NFL, Allen has spent 13 seasons in New Orleans in two separate stints, including the six-and-a half campaigns (2015-21) as the team's defensive coordinator prior to being promoted to head coach. He succeeded Sean Payton, who coached the team for 16 seasons, including the 2009 campaign, when Allen was secondary coach and ended with the Super Bowl XLIV championship. When Allen took control of a Black and Gold defense in Week 11 of the 2015 season that was ranked 32nd both in opponent net yards per game and opponent points per game, he methodically molded a unit that has finished in the top 10 in both categories each of the last three years.

In his first year as head coach of the Saints, Allen guided New Orleans through the challenge of significant injuries at several positions to win three of their last four games after a Week 14 bye and give up 20 or fewer points in the final eight contests of the season, ten points apiece in the final three.

Carrying over to the 2023 season, Allen has helped the Saints establish complementary play on offense, defense and special teams, having New Orleans currently tied for first place in the NFC South heading into Sunday's pivotal division matchup to close out the regular season against the Atlanta Falcons.

Before rejoining the Saints coaching staff in 2015, Allen served as head coach of the Oakland Raiders from 2012-14 and as defensive coordinator of the Denver Broncos in 2011. Prior to his first stint in New Orleans from 2006-10, where he served as assistant defensive line coach from 2006-07 and as secondary coach from 2008-10, Allen was also an assistant with the Atlanta Falcons from 2002-05, where he received his NFL coaching start.

Over the course of his coaching career in New Orleans, Allen has coached LB Demario Davis and DE Cameron Jordan to career seasons. Davis has led the team in tackles in every campaign since signing with the club as an unrestricted free agent in 2018 and has garnered *AP* All-Pro honors four straight times. Since Allen returned to New Orleans in 2015, Jordan's 88.5 sacks rank third in the NFL.

Allen played safety at Texas A&M from 1992-95, where he started the final 21 games of his college career before being signed as an undrafted free agent by the Buffalo Bills in 1996. Prior to entering the National Football League coaching ranks in 2002, Allen served as a graduate assistant at his alma mater from 1996-99 and as secondary coach at the University of Tulsa from 2000-2001. He

earned a bachelor of business administration degree and a master's in kinesiology from Texas A&M.

Raised in Hurst, Texas, Allen and his wife, Alisson, have a daughter, Layla and a son, Garrison.

Arthur Smith was named the 18th head coach in Atlanta Falcons history on January 15, 2021 after serving as the Tennessee Titans offensive coordinator from 2019-20. In 2021, Smith helped the Falcons improve from a 4-12 record in 2020 to 7-10 marks in 2021 and 2022 and has Atlanta tied for second place in the NFC South in 2023.

Smith orchestrated one of the NFL's top offenses with the Titans from 2019-20, leading the league in red-zone touchdown percentage (75.2), ranking fifth in points per game (27.9) and total offense (379.6). He oversaw the NFL's second-ranked rushing attack, averaging 153.5 yards per game on the ground. The Titans were among the league's best in the red zone. The club's 75.6 (2019) and 75.0 (2020) red zone touchdown percentages are the fourth and fifth-best single-season marks by a team since 2000.

In 2020, Smith's offense averaged 30.7 points per game and 491 total points, good for fourth in the NFL and the second-highest marks in team history. He also oversaw one of the most potent rushing attacks in league history as Derrick Henry became just the eighth player in NFL history to rush for more than 2,000 yards in a single season. Henry's 2,027 rushing yards rank fifth all-time and paced the Titans to the league's second-best rushing offense in 2020. Tennessee's 168.1 yards per game on the ground set a club record and Henry eclipsed Chris Johnson's franchise record of 2,006 rushing yards set in 2009.

Smith served under four different Titans head coaches, working his way up from his 2011 position of defensive assistant/quality control coach. He also spent time as an offensive assistant/quality control coach (2012), offensive line/tight ends asst. (2013), and assistant tight ends coach (2014-15) before taking over as tight ends coach during the 2015 season and holding the position through 2018.

Prior to joining the Titans, Smith spent two years as the defensive quality control coach for the Washington Commanders from 2007-08 serving on legendary coach Joe Gibbs' staff. In addition to his coaching role, he also worked as a college scouting assistant in Washington in 2007. In 2010, Smith worked at the University of Mississippi as an administrative assistant/defensive intern, primarily working with the linebackers.

Smith graduated from North Carolina where he played offensive line and later joined the coaching staff as a graduate assistant (2006), working with the offensive line.

Born and raised in Memphis, Tenn., he went to high school at Georgetown Prep. Smith and his wife, Allison, have two sons, Tanner and Liam, and one daughter, Sophie.

<u>NEW ORLEANS - ATLANTA</u> STATISTICAL COMPARISON

2023 NFL Rankings

	<u>Saints</u>	<u>Falcons</u>
Record	8-8	7-9
Scoring Avg. (NFL Rank)	22.1 (14t)	19.0 (26)
Opp. Scoring Avg. (NFL Rank)	19.4 (6)	20.3 (9t)
Total Off. (NFL Rank)	333.3 (16)	330.9 (18)
Rushing Off. (NFL Rank)	99.3 (21)	130.1 (8)
Passing Off. (NFL Rank)	234.0 (12)	200.8 (22)
Total Def. (NFL Rank)	316.1 (13)	323.3 (11)
Rushing Def. (NFL Rank)	122.5 (21)	115.9 (19)
Passing Def. (NFL Rank)	200.8 (9)	200.2 (8)
Kickoff Return Avg. (NFL Rank)	21.2 (23)	16.9 (31)
Punt Return Avg. (NFL Rank)	12.5 (5)	7.3 (27)
Turnover Margin (NFL Rank)	+8 (7t)	-9 (28)
Penalties	93	76
Penalty Yards	831	668
Opp. Penalties	94	101
Opp. Penalty Yards	600	816

SERIES HISTORY

The Saints-Falcons regular season series is tied 54-54, with New Orleans holding a 24-11 advantage over the Falcons since 2006. Since 1991, 36 games have been decided by eight points or less. The Falcons had a 10-game winning streak from 1995-99, which remains the Saints' longest winless streak against an opponent. New Orleans took 13-of-16 in the rivalry from 1986-94 and Atlanta won nine-straight over the fledgling Saints from 1969-73. Atlanta's most recent mastery over a five-year period ended with a 21-19 win for New Orleans at the Georgia Dome on Nov. 22, 2000. Eight games in the series have gone into overtime.

In the 107 regular season games of the series there has been:

- 2,296 points scored by New Orleans, 2,394 allowed.
- A ten-game Atlanta winning streak from 1995-99.
- A six-game win streak for New Orleans from 1986-89.
- 45 games decided by double-digits.
- 17 games decided by 21 or more points.
- 54 games decided by seven points or less.
- 4 games decided by one point.
- A 38-point win by Saints (11/1/87) Biggest Saints win.
- A 55-point loss by Saints (9/16/73) Biggest Saints loss.

- Four shutouts Two by each club, the most recent a 38-0 win in Atlanta on 11/1/87.
- Eight overtime games— four wins by each club.
- Six Monday night games, two Sunday night games and eight Thursday night games, including Thanksgiving night in 2018 and 2019.

SERIES FAST FACTS

Saints' Largest Margin of Victory: 38 points, Saints won 38-0 on 11/01/87 at Atlanta-Fulton County Stadium.

9) **Falcons' Largest Margin of Victory:** 55 points, Falcons won 62-7 on 09/16/73 at Tulane Stadium.

Current Series Streak: Falcons won last contest, 11/26/23-.

Saints' Longest Win Streak: Six games, 12/14/86-11/19/89.

Falcons' Longest Win Streak: ten games, 9/17/95 12/05/99.

Most Points by Saints in a Game: 45 points (twice), most recent, Saints won 45-16 on 12/26/11 at the Mercedes-Benz Superdome.

Most Points by Falcons in a Game: 62 points, Falcons won 62-7 on 9/16/73 at Tulane Stadium.

Most Combined Points (Both Teams): 80 points, Saints won 43-37 on 9/23/18 at Mercedes-Benz Stadium.

Fewest Points by Saints in a Game: 0 points (twice), most recent, Falcons won 27-0 on 09/06/81 at Atlanta-Fulton County Stadium.

Fewest Points by Falcons in a Game: Zero points (twice), last, Saints won 30-0, 10/10/76 at Superdome.

Fewest Combined Points (Both Teams): 16 points, Saints won 13-3 on 10/20/74 at Atlanta Stadium.

SUPERLATIVES

A look at the top individual performances for Saints players vs. Atlanta in the previous 108 regular season meetings.

RUSHING YARDAGE vs. FALCONS

- RB Deuce McAllister 28 carries for 173 yards, @ the Louisiana Superdome, Nov. 16, 2003
- RB Chuck Muncie 22 carries for 161 yards, @ the Louisiana Superdome, Sept. 2, 1979
- RB Dalton Hilliard 29 carries for 158 yards, @ Atlanta-Fulton County Stadium, Nov. 19, 1989

SUPERLATIVES (CONT.)

PASSING YARDAGE vs. FALCONS

- QB Drew Brees 31-of-58 for 422 yards, @ Georgia Dome, Nov. 9, 2008
- QB Drew Brees 39-of-49 for 396 yards, @ Mercedes-Benz Stadium, Sept. 23, 2018
- QB Drew Brees 36-of-54 for 376 yards, @ the Mercedes-Benz Superdome, Sept. 26, 2016

RECEIVING YARDAGE vs. FALCONS

- WR Wes Chandler Six receptions for 205 yards (club record), @ the Louisiana Superdome, Sept. 2, 1979
- WR Larry Burton Four receptions for 159 yards, @ the Louisiana Superdome, Nov. 2, 1975
- WR Devery Henderson Four receptions for 158 yards, @ Georgia Dome, Nov. 26, 2006

SAINTS-FALCONS CONNECTIONS

New Orleans RB Alvin Kamara is an Atlanta native who prepped at Norcross (Ga.) HS, where he rushed for 2,264 yards and 26 touchdowns while averaging 7.5 yards per carry and added 22 receptions for 286 yards and five scores as a senior in 2012, earning Georgia Mr. Football honors from the Atlanta Journal-Constitution. Kamara and Atlanta linebacker Lorenzo Carter were high school teammates. Saints cornerback Isaac Yiadom and Carter were teammates with the New York Giants in 2020. Yiadom and Falcons guard Chris Lindstrom were college teammates at Boston College from 2015-17...Atlanta Defensive Coordinator Ryan Nielsen coached the Saints defensive line from 2017-20, served as Assistant Head Coach/Defensive Line in 2021 and as Co-Defensive Coordinator/Defensive Line in 2022...Falcons General Manager Terry Fontenot is a Lake Charles native and four-year letterman at Tulane who worked in the New Orleans front office from 2003-20, most recently serving as Vice President/assistant general manager/pro personnel during his final season in New Orleans...Saints Head Coach Dennis Allen's father, Grady, played for Atlanta from 1968-72. Allen served on the Falcons defensive coaching staff from 2002-05 before coming to New Orleans in 2006...Saints guard/center Max Garcia prepped at Norcross (Ga.) HS, where he also competed in the shot put and the discus...Saints CB Paulson Adebo and Falcons OL Drew Dalman were college teammates at Stanford...Saints wide receiver Chris Olave, linebacker Pete Werner and Falcons long snapper Liam McCullough and cornerback Jeff Odukah were college teammates at Ohio State. New Orleans running back Ja-

maal Williams and Odukah and Falcons cornerback Mike Hughes were teammates in Detroit from. New Orleans safety Tyrann Mathieu, defensive tackle Khalen Saunders and Hughes were teammates in Kansas City in 2021. Mathieu and Atlanta defensive end Calais Campbell were teammates in Arizona from 2013-15. Campbell played for New Orleans Offensive Line Coach Doug Marrone when he was head coach of the Jacksonville Jaguars from 2017-19...New Orleans quarterback Derek Carr played with Atlanta running back Cordarrelle Patterson in Oakland in 2017. New Orleans TE Jimmy Graham played with Patterson in Chicago in 2020...Saints Assistant Head Coach/Special Teams Coordinator Darren Rizzi and Atlanta Linebackers Coach Frank Bush served on the same Miami Dolphins coaching staff from 2017-18...New Orleans quarterback Jameis Winston and Falcons punter Bradley Pinion were teammates in Tampa Bay in 2019...Falcons Assistant Head Coach/Defense Dwayne **Ledford** went to training camp with the Saints in 2006. New Orleans Secondary Coach Marcus Robertson and Atlanta Secondary Coach Steve Jackson was tutored by Falcons Assistant Head Coach/Defense Jerry Gray from 1999-2000, when he was the Tennessee Titans secondary coach, Robertson, Grav and Bush served on the same Titans staff in 2011. Robertson and Jackson served on the same Detroit Lions staff in 2013...Saints tackle Cameron Erving prepped at Colquitt County (Ga.) HS...Falcons defensive tackle David Onyemata was a third round draft pick of the Saints in 2016 and played for New Orleans from 2016-22...Atlanta defensive tackle Albert Huggins was a member of the Saints from 2021-22... Saints defensive back Lonnie Johnson Jr. and Falcons linebacker Bud **Dupree** were teammates in Tennessee in 2022...Atlanta linebacker Kaden Elliss was a seventh round draft pick of New Orleans in 2019 and played for the Saints from 2019-23...New Orleans wide receiver Keith Kirkwood and Falcons linebacker Arnold Ebiketie were college teammates at Temple in 2017...Saints linebacker D'Marco Jackson and Falcons guard Ryan Neuzil were college teammates at Appalachian State...Falcons Director of Player Personnel Ryan Pace worked in the New Orleans front office from 2001-14, including serving as director of player personnel from 2013-14...Falcons Pro Scout Ben Martinez is a westbank native who came to Atlanta after working in the Saints equipment and video departments...Atlanta offensive lineman Storm Norton spent the first three weeks of the 2023 season on the Saints practice squad...New Orleans Tight Ends Coach Clancy Barone served in the same position in Atlanta from 2005-06 and as tight ends coach in 2004...Atlanta Assistant Director of College Scouting **Dwaune Jones** served on the Saints player personnel staff from 2005-16...Saints Senior Scouting Consultant Scott Campbell's father, the late Marion Campbell, was a former head coach of the Falcons.

TRANSACTIONS (Aug. 2 — Sept. 30)

AUGUST

- **2 –** Signed G **Tommy Kraemer**. Awarded G **Chuck Filiaga** off waivers (Green Bay). Placed LB **Andrew Dowell** on Injured Reserve.
- 3 Placed T Scott Lashley on Injured Reserve.
- **4 –** Signed DE **Cameron Jordan** to a two-year contract extension.
- **6 –** Signed WR **Jontre Kirklin** and placed RB **Eno Benjamin 12** Signed WR **Lynn Bowden Jr.** and DE **Kyle Phillips** to on Injured Reserve.
- 9 Signed TE J.P. Holtz. Waived/injured G Koda Martin.
- 10 Placed G Koda Martin on Injured Reserve.
- **11 –** Signed LB **Jaylon Smith** and terminated contract of WR **Keke Coutee**.
- 13 Reached an injury settlement with G Koda Martin.
- **15 –** Signed RB **Darrel Williams** and terminated contract of WR **James Washington**.
- **22 –** Reached an injury settlement with T **Scott Lashley**. Waived WR **Bryan Edwards**.
- 29 Waived S Johnathan Abram, LB Nick Anderson, WRs Kawaan Baker, Lynn Bowden Jr., Shaq Davis and Jontre Kirklin, FB Jake Bargas, DL Jerron Cage, TE Lucas Krull, DE Niko Lalos, DT Prince Emili, OLs Mark Evans II and Lewis Kidd, G Chuck Filiaga, DB Adrian Frye, P Blake Gillikin, DT Jack Heflin, DB Anthony Johnson, GTommy Kraemer, LB Ellis Merriweather, S Smoke Monday, LB Anthony Orji, DE Kyle Phillips, OLs Alex Pihlstrom and Calvin Throckmorton and DB Troy **Pride**. Terminated contracts of LB **Ryan Connelly**, TEs J.P. Holtz and Jesse James, T Storm Norton, CB Bradley Roby, LB Jaylon Smith, LB Ty Summers and RB Darrel Williams. Traded K Wil Lutz to Denver Broncos in exchange for a 2024 seventh round pick. Placed QB Jake Haener on Reserve/Suspended By Commissioner.
- 30 Signed to the practice squad; S Johnathan Abram, WR Lynn Bowden, LB Ryan Connely, WR Shaq Davis, OL Mark Evans DL Jack Heflin, DB Anthony Johnson, WR Jontre Kirklin, G Tommy Kraemer, DE Niko Lalos, RB Ellis Merriweather, T Storm Norton, LB Anfernee Orji, DE Kyle Phillips and LBs Jaylon Smith. and Ty Summers.
- 31 Terminated the practice squad contracts of RB Ellis Merriweather and LB Ty Summers and signed RBs Tony Jones Jr. and Jordan Mims to the practice squad.

SEPTEMBER

- **4** Terminated the practice squad contract of OL **Mark Evans II** and signed TE **Tommy Hudson** to the practice squad.
- 6 Placed QB Jake Haener on Reserve/Suspended By Commissioner.
- **9** Placed WR **Tre'Quan Smith** on Injured Reserve. Standard elevations of practice squad LB **Ryan Connelly** and RB **Tony Jones Jr**. Signed G/C **Cesar Ruiz** to a four-year contract extension.
- 12 Signed WR Lynn Bowden Jr. and DE Kyle Phillips to active roster from practice squad, signed DB Faion Hicks, TE Michael Jacobson and LBs Terrell Lewis and Ty Summers to practice squad, terminated practice squad contract of WR Jontre Kirklin, placed LB Ryan Connelly on practice squad injured Reserve and placed DE Payton Turner on Injured Reserve.
- **18** Standard elevations of practice squad LB **Ty Summers** and RB **Tony Jones Jr**.
- 19 Waived RB Kirk Merritt.
- **20** Signed RB **Tony Jones Jr.** to the active roster from the practice squad, signed DB **Cameron Dantzler Sr.** to the practice squad and placed S **Marcus Maye** on Reserve/ Suspended by Commissioner.
- **21** S LB **Ty Summers** to the active roster from the practice squad and signed RB **Kirk Merritt** to the practice squad.
- 23 Placed RB Jamaal Williams on Injured Reserve, elevated S Johnathan Abram and DB Camron Dantzler Sr. to the active roster. Signed DE Carl Granderson to a four-year contract extension.
- **25** RB **Alvin Kamara** reinstated from Reserve/Suspended by Commissioner.
- 27 Released WR Tre'Quan Smith from Injured Reserve. T Storm Norton terminated practice squad contract (signed to Atlanta active roster). Terminated practice squad contract of RB Kirk Merritt. Signed QB Jake Luton from Carolina practice squad to active roster. Signed S Daniel Sorensen and OL Mark Evans to the practice squad.
- **30** Elevated S **Johnathan Abram** and DB **Camron Dant**z**ler Sr.** to the active roster.

TRANSACTIONS (Oct. 2 — Jan. 1)

OCTOBER

- 2 Terminated practice squad contract of LB Terrell Lewis
- 4 Signed T Cameron Erving to the practice squad.
- 7 Waived RB **Tony Jones Jr.**. Standard elevations of practice squad S **Johnathan Abram** and **Daniel Sorensen**. Signed practice squad G **Tommy Kraemer** to active roster.
- **9** Terminated practice squad contract of S **Anthony Johnson**, placed WR **Shaq Davis** on Practice Squad Injured Reserve and waived G **Tommy Kraemer**. Activated S **Marcus Maye** from Reserve/Suspended by Commissioner.
- 11 Signed TE J.P. Holtz, WR Jontre Kirklin and G Tommy Kraemer to practice squad.
- **14** Placed FB **Adam Prentice** on Injured Reserve. Standard elevations of practice squad TE **J.P. Holtz** and **Daniel Sorensen**. Signed practice squad RB **Jordan Mims** to active roster.
- **16** Waived QB **Jake Luton**. Reinstated QB **Jake Haener** from Reserve/Suspended By Commissioner.
- **19** Signed G **Tommy Kraemer** to the active roster from the practice squad, standard practice squad elevations of T **Cameron Erving** and LB **Jaylon Smith**, waived RB **Jordan Mims** and activated RB **Jamaal Williams** from Injured Reserve.
- 20 Waived G Tommy Kraemer.
- 23 Signed RB Jordan Mims to the practice squad.
- **24** Signed G **Tommy Kraemer** to practice squad. Activated LB **Ryan Connelly** from Practice Squad Injured Reserve. Terminated practice squad contract of TE **J.P. Holtz**.

NOVEMBER

- 2 LB **Jaylon Smith** terminated practice squad contract (signed to Las Vegas active roster). Signed LB **Cory Little-ton** to the practice squad. Placed LB **Ryan Connelly** on practice squad Injured Reserve.
- **4** Elevated LB **Cory Littleton** to the active roster.
- 6 Signed DE Jordan Willis to the practice squad.
- **8** LB **Cory Littleton** terminated practice squad contract (signed to Houston active roster).
- **11** Activated FB **Adam Prentice** from Injured Reserve. Waived WR **Keith Kirkwood**.
- 14 Waived FB Adam Prentice. Re-signed WR Keith Kirk-

wood. Terminated practice squad contract of DE Jordan Willis.

- **16** Signed FB **Adam Prentice** and DE **Jason Pierre-Paul** to practice squad.
- **21** Signed WR **Marquez Callaway** to practice squad. Signed DB **Cameron Dantzler** to active roster from practice squad. Placed WR **Michael Thomas** on Injured Reserve.
- **25** Elevated DE **Jason Pierre-Paul** and FB **Adam Prentice** to active roster from practice squad (standard elevations). Placed CB **Marshon Lattimore** on Injured Reserve.
- **28** DE **Jason Pierre-Paul** terminated practice squad contract (signed to Miami active roster).
- 29 Signed DB Shemar Jean-Charles to practice squad.
- **30** Signed S **Johnathan Abram** to the active roster from practice squad. Signed K **Austin Seibert** to practice squad.
- 2 Elevated WR Marquez Callaway and FB Adam Prentice to the active roster from the practice squad (standard elevations).
- **5** Terminated practice squad contract of S **Daniel Sorensen**.
- **6** Awarded LB **Monty Rice** off waivers from Tennessee, signed DT **P.J. Mustipher** to the active roster from Denver practice squad and placed S **Marcus Maye** and DL **Malcolm Roach** on Injured Reserve.
- **7** Signed DT **John Penisini** to practice squad. Terminated practice squad contract of K **Austin Seibert** and activated WR **Shaq Davis** from Practice Squad Injured Reserve.
- **9** Elevated DL **Jack Heflin** and WR **Marquez Callaway** to active roster from practice squad (standard elevations), signed FB **Adam Prentice** to active roster from the practice squad and placed OL **Nick Saldiveri** on Injured Reserve.
- 13 Signed RB James Robinson to the practice squad.
- **16** Elevated T **Cameron Erving** and WR **Marquez Callaway** to active roster from practice squad (standard elevations).
- **21** Elevated T Cameron Erving and DB Shemar Jean-Charles to active roster from practice squad (standard elevations).
- **30** Signed T **Cameron Erving** to active roster and elevated DB **Shemar Jean-Charles** to active roster from practice squad (standard elevation). Placed T **Ryan Ramczyk** on Injured Reserve.

JANUARY

1 – Waived DB Cameron Dantzler.

HOW DO YOU SAY IT

SAINTS PRONUNCIATION GUIDE

PLAYERS

CB	Paulson Adebo (uh-DEE-boh)
DB	Ugo Amadi (ooh-go uh-MAH-dee)

LB Zack **Baun** (BONN)
WR Lynn **Bowden** (BOH-den)
DT Bryan **Bresee** (bruh-ZEE)

WR Marquez Callaway (MAR-Kwez)
LB Demario Davis (duh-MAR-ee-oh)
DE Isaiah Foskey (FAW-skee)

K Blake **Grupe** (GROOP-ee)

DB Shemar **Jean-Charles** (John-Charles)

RB Alvin **Kamara** (kuh-Mare-Uh)

DE **Tanoh Kpassagnon** (tawn-oh pass-N-yo) S **Tyrann Mathieu** (ty-REN MATH-you)

ΤE Foster Moreau (muh--ROH) WR Chris Olave (oh-LAH-vay) Т Andrus Peat (ann-druss pete) DT Khalen Saunders (KAWL-en) LB Nephi Sewell (KNEE-fy soo-ul) CB Alontae Taylor (Alon-tay) WR Rashid Shaheed (rah-SHEED) TE Isaac Yiadom (YEAH-dum)

COACHES

Senior Offensive Asst. Bob Bicknell (bick-NELL).

Senior Defensive Asst. Peter Giunta (GEN-ta)

HALL OF FAME

EVANS FINALIST FOR PRO FOOTBALL HALL

Former New Orleans Saints right guard Jahri Evans, currently serving as an offensive assistant on the coaching staff, is one of 15 finalists for the Pro Football Hall of Fame's Class of 2024. Originally selected by New Orleans in the fourth round of the 2006 NFL Draft out of Division II Bloomsburg, Evans arrived in New Orleans and captured right guard duties in training camp. For his Black and Gold career, Evans started all 169 regular season games and ten postseason contests that he appeared in at right guard, finishing his career opening 14 contests at Green Bay in 2017. He was a five-time *Associated Press* All-Pro selection and was selected to six consecutive Pro Bowls from 2009-14. A 2010's selection to the All-Decade team, Evan's four first-team All-Pro selections are double that of any other player in Saints history.

HONORS

NFC SPECIAL TEAMS PLAYER OF THE WEEK

WEEK 5: K Blake Grupe

New Orleans Saints 34, New England Patriots 0 @ Gillette Stadium, Oct. 8, 2023

Finished two-for-two on field goal attempts with a career-long of 54 yards and a 53-yarder and went a perfect four-for-four on PAT attempts. Also had five kickoffs sail through the end zone for touchbacks. Grupe was the first Saints kicker to boot two field goals of at least 50 yards in a contest since John Carney (at St. Louis, 9/26/04), only the fifth Saints player to do so overall and only the sixth occurrence.

NFC DEFENSIVE PLAYER OF THE WEEK

WEEK 9: CB Paulson Adebo

New Orleans Saints 24, Chicago Bears 17 @ Caesars Stadium, Nov. 5, 2023

Finished with seven tackles (five solo), two interceptions, three passes defensed, a forced fumble and a fumble recovery. Adebo's two interceptions marked a single-game career best, bringing his total to four interceptions on season, also marking a career-high. Contest marked the first time in his career that Adebo has recorded an interception in back to back weeks. Adebo also set a new career mark in passes defensed in a season with 11 total after nine weeks of action. Adebo's efforts in the secondary helped lead the defense to force five turnovers for the first time since 2020 regular season finale at Carolina, where the Black and Gold had a five-interception performance.

NEW ORLEANS SAINTS MAN OF THE YEAR: S TYRANN MATHIEU

2023 team winner and team nominee for Walter Payton NFL Man of the Year for dedication to the community and charitable endeavors and excellent play on the field.

NFL SALUTE TO SERVICE AWARD/SAINTS TEAM NOMINEE: LB PETE WERNER

Werner was selected as the team's nominee for the NFL's Salute to Service Award, recognizing NFL figures with demonstrable commitment to honoring and supporting military and veteran communities.

HONORS

ED BLOCK COURAGE AWARD/SAINTS TEAM WINNER: TE FOSTER MOREAU

Moreau was selected as the team winner for the award, which is given annually to a player from each National Football League team that has persevered through adversity.

SCHEDULE/RESULTS

Date	Opponent	Result/Time/Network
Sept. 10	TENNESSEE TITANS	W, 16-15
Sept. 18	3 @ Carolina Panthers	W, 20-17
Sept. 23	3 @ Green Bay Packers	L, 17-18
Oct. 1	TAMPA BAY BUCCAN	IEERS L, 9-26
Oct. 8	@ New England Patriot	w, 34-0
Oct. 15	@ Houston Texans	L, 13-20
Oct. 19	JACKSONVILLE JAG	JARS L, 24-31
Oct. 29	@ Indianapolis Colts	W, 38-27
Nov. 5	CHICAGO BEARS	W, 24-17
Nov. 12	@ Minnesota Vikings	L, 19-27
Nov. 19	BYE	
Nov. 26	@ Atlanta Falcons	L, 15-24
Dec. 3	DETROIT LIONS	L, 28-33
Dec. 10	CAROLINA PANTHER	S W, 28-6
Dec. 17	NEW YORK GIANTS	W, 24-6
Dec. 21	@ Los Angeles Rams	L, 22-30
Dec. 31	@ Tampa Bay Buccane	eers W, 23-13
Jan. 7 A	ATLANTA FALCONS	Noon/CBS

TEAM NOTES

FAMILY TIES

Numerous Saints players, coaches and administrators are not the only members of their families to make a name for themselves in pro football. 23 Saints roster players on the active roster, coaches or front office staff have relatives who have played, coached or served in the front office in the NFL.

Head Coach Dennis Allen - Late father, Grady Allen, played linebacker for the Atlanta Falcons from 1968-72.

Offensive Coordinator Pete Carmichael - Late father.

Pete, served as an NFL assistant from 1994-2003 following a long college coaching career, with the Jacksonville Jaguars (1994-99), Cleveland Browns (2000) and Chicago Bears (2002-03).

Senior Offensive Assistant Bob Bicknell - Father, Jack spent 13 seasons as a head coach in NFL Europe. Brother, Jack Jr. served as an assistant with the New York Giants, Kansas City Chiefs, Pittsburgh Steelers and Miami Dolphins.

Offensive Assistant D.J. Williams - Father, Doug, is a veteran of Washington's front office, who won Super Bowl XXII as their starting quarterback, the pinnacle of a storied 12-year pro football career, which includes him being in the Buccaneers Ring of Honor, also working in the Tampa Bay front office.

Vice President/Assistant General Manager-College Personnel Jeff Ireland – Stepson of Kansas City Chiefs Hall of Fame linebacker/center E.J. Holub. Grandson of Eagles running back and Bears personnel exec. Jim Parmer.

National Scout Terry Wooden - Brother, JoJo, is Director of Player Personnel for the Los Angeles Chargers.

QB Derek Carr - Older brother, David, was the No. 1 overall pick in 2002 by the Houston Texans and played 11 years with Houston, the Carolina Panthers, the New York Giants and San Francisco 49ers. Uncle, Lon Boyett, played tight end for Tampa Bay, the Raiders and San Francisco.

LB Demario Davis - Late cousin Steve McNair was a former standout quarterback for the Houston Oilers/ Tennessee Titans (1995-2005) and Ravens (2006-07).

QB Taysom Hill - Brother-in-law, David Nixon played line-backer for the Raiders (2009), Texans (2010) and Rams (2010-11).

DB Jordan Howden - Cousin, Saldin Martin, played with the New York Giants, New York Jets and San Francisco 49ers.

LB D'Marco Jackson - Cousin, Maurice Morris played running back for Seattle (2002-08) and Detroit (2009-11).

DE Cameron Jordan - Father, Steve, had a prolific 13-year career at tight end for the Vikings, with six Pro Bowl selections, being inducted into their Ring of Honor.

TE Juwan Johnson - Brother George, played defensive end for eight years in the NFL with the Tampa Bay Buccaneers, Minnesota Vikings, Detroit Lions and Saints.

HONORS

CONTINUED FROM PREVIOUS PAGE-FAMILY TIES

C/G Erik McCoy - Cousin, Jorvoski Lane, played full-back for four years in the National Football League with the Miami Dolphins and Tampa Bay Buccaneers.

G/T Andrus Peat - Father, Todd, played six NFL seasons with the Phoenix/Arizona Cardinals and the Raiders.

LB Nephi Sewell - One brother, Penei, was the No. 7 overall pick in the 2021 NFL Draft of the Detroit Lions, who the Nephi and the Saints played on December 3. A second brother, Noah, was a fifth round draft pick of the Chicago Bears, who the Saints played on November 5. Uncle Isaac Sopaga played in the NFL for nine years with the 49ers (2004-12), Patriots (2013) and Cardinals (2013) and another uncle, Richard Brown played for the Rams (1987-89), Chargers (1990), Browns (1991-93) and Vikings (1994-96).

WR Michael Thomas - Uncle, Keyshwan Johnson, played 12 seasons with the New York Jets, Tampa Bay Buccaneers, Dallas Cowboys and the Carolina Panthers.

LB Pete Werner - Father, Greg, played nine games for the New York Jets in 1989 and went to training camp with the Philadelphia Eagles in 1990.

RB Jamaal Williams - Cousin, Victor Butler, played line-backer for the Dallas Cowboys (2009-12), Saints (2013) and Indianapolis Colts (2014).

Senior Scouting Consultant Scott Campbell - Late father, Marion, played for the San Francisco 49ers (1954-55) and Philadelphia Eagles (1956-61) as one of the league's last two-way players along the line as a two-time Pro Bowl selection and first-team All-Pro (1960), was a defensive assistant with the Boston Patriots (1962-63), the Minnesota Vikings (1964-66), Los Angeles Rams (1967-68), Eagles (1977-82) and Atlanta Falcons (1969-74) and former head coach of the Eagles (1983-85) and Falcons (1987-89).

Area Scout Joey Vitt - The son of longtime National Football League Coach Joe Vitt, who served as assistant head coach/linebackers with the Saints from 2006-16 and is currently assistant head coach of the Denver Broncos.

Area Scout Matt Phillips - The son of longtime Chicago Bears front office member and former team president, Ted Phillips.

Vice President/Player Development Fred McAfee - The cousin of former Los Angeles Rams running back Marcus Dupree.

2023 PRACTICE SQUAD

The following players make up the New Orleans Saints practice squad:

Player	Pos.	School	Ехр.
Shaq Davis	WR	South Carolina State	R
Niko Lalos	DE	Dartmouth	2
Faion Hicks	DB	Wisconsin	1
Michael Jacobson	TE	Iowa State	1
Tommy Hudson	TE	Arizona State	2
Jack Heflin	DL	Iowa	2
Jontre Kirklin	WR	LSU	1
John Penisini	DT	Utah	3
Tommy Kraemer	G	Notre Dame	3
Mark Evans	Т	Arkansas-Pine Bluff	R
Marquez Callaway	WR	Tennessee	4
Anthony Orji	LB	Vanderbilt	R
Shemar Jean-Charles	DB	Appalachian State	14
Jordan Mims	RB	Fresno State	R
James Robinson	RB	Illinois State	4

ROSTER FACTS AND FIGURES

Oldest Saints player: TE Jimmy Graham, 37, 11/24/86

Youngest Saint: RB Kendre Miller, 21, 6/11/02

Most Seasons as a Saint: DE Cameron Jordan - 13

Most NFL seasons: Jordan and Graham - 13

Most consecutive starts: LB Demario Davis, 35

Consecutive games played: LS Zach Wood, 114

Most playoff experience: Jordan and S Tyrann

Mathieu, 11 games

Heaviest Saint: T Landon Young, 321

Tallest Saint: Graham and Young, 6-7

Shortest Saint: K Blake Grupe, 5-7.

Former first round draft picks: 8 – S Johnathan Abram, Jordan, DT Bryan Bresee, Olave, T Trevor Penning, T Cameron Erving, C/G Cesar Ruiz and QB Jameis Winston.

Pro Bowlers: 8 – Graham, DB J.T. Gray (special teams), LB Demario Davis, Jordan, RB Alvin Kamara, G/T Andrus Peat, Mathieu and Winston.

TEAM NOTES

CONTINUED FROM PREVIOUS PAGE-ROSTER FACTS AND FIGURES

Colleges with the most Saints: Three players from Tennessee.

Rookies and first-year players: 9

Players with three years or less NFL experience: 22

Players age 25 or younger: 19 Players age 30 or older: 10

Players drafted by New Orleans: 19

MY HOMETOWN

Saints players come from 25 states, Australia and Canada. Of the players on the team's roster, California (quarterback Derek Carr, defensive end Isaiah Foskey, defensive end Carl Granderson, defensive back Jordan Howden, wide receiver Chris Olave, quarterback Jake Haener, fullback Adam Prentice wide receiver/return specialist Rashid Shaheed and running back Jamaal Williams) claims the most with ten.

COACHES IN THE NFL

Seven members of the 2023 Saints coaching staff have prior playing experience in the National Football League.

Offensive Line Coach **Doug Marrone** - Was a sixth round draft pick of the Los Angeles Raiders out of Syracuse in 1986, payed for the Miami Dolphins in 1987 and appeared in four games for the Saints in 1989.

Passing Game Coordinator/Quarterbacks Coach **Ronald Curry** - A seventh round draft pick (235th overall) of the Oakland Raiders in 2002 out of the University of North Carolina and played wide receiver for Oakland from 2002-08, appearing in 76 games with 32 starts, registering 193 receptions for 2,347 yards with 13 touchdowns.

Assistant Offensive Line Coach **Kevin Carberry** - Prior to entering the coaching ranks, Carberry competed in training camps of the Cleveland Browns (2005) and Carolina Panthers (2006) and spent the 2005 season on the Detroit Lions practice squad. He also played for the Berlin Thunder of NFL Europe in the spring of 2006. From 2007-08, Carberry played in the Arena Football League for the New York Dragons and Philadelphia Soul and was a member of the Soul's 2008 Arena Bowl Championship squad, starting his coaching career at Chicago high schools in the offseasons.

Offensive Assistant Jahri Evans - Evans was selected by the Saints in the fourth round (108th overall) of the 2006 NFL Draft and spent the first 11 seasons of his 12-year playing career with the Saints. Overall, he started 183 career regular season games at right guard for the Saints (2006-16) and Green Bay Packers (2017), 169 for the Black and Gold. Evans was a six-time Pro Bowl selection, a five-time Associated Press All-Pro and was named to the Pro Football Hall of Fame's 2020's All-Decade Team, as New Orleans finished in the Top Ten in total offense each of the 11 seasons he lined up for the Saints, while the 196 sacks surrendered by the offensive line over the period were the lowest in the NFC and second-lowest in the NFL. After being selected as a consensus All-Rookie in 2006, Evans was a Pro Bowl starter and consensus first-team All -Pro each season from 2009-12. He was inducted into the Saints Hall of Fame in 2020, the Louisiana Sports Hall of Fame in 2022, was a semifinalist for the Pro Football Hall of Fame's Class of 2023 and was just announced as a semifinalist for the Class of 2024.

Defensive Assistant **Matt Giordano** - Giordano was a fourth round draft pick of the Indianapolis Colts in 2005 and enjoyed a nine-year NFL career with the Colts (2005-08), Green Bay Packers (2009), Saints (2010), Oakland Raiders (2011-12) and St. Louis Rams (2013), starting 30-of-116 career games, accumulating 202 tackles, one sack, 11 interceptions, including two returned for touchdowns, 16 passes defensed, two forced fumbles, 52 special teams stop and one coverage fumble recovery. He also appeared in seven postseason games for the Colts and Packers and was a member of Indianapolis' Super Bowl XLI championship team.

Secondary Coach **Marcus Robertson** - Robertson played in the NFL for 12 years with the Houston Oilers/Tennessee Titans (1991-00) and the Seattle Seahawks (2001-02) after entering the league with Houston as a fourth-round selection (102nd overall) in the 1991 NFL Draft out of Iowa State. Robertson was an *Associated Press* first-team All-Pro at free safety in 1993 and 1997. The Pasadena, Calif. native finished his playing career with the Seattle Seahawks from 2001-02.

Pass Rush Specialist **Brian Young -** Played in the National Football League from 2000-08 with the St. Louis Rams his first four seasons, who originally selected him in the fifth round of the 2000 NFL Draft (139th overall) from Texas-El Paso and final five campaigns with the Saints, playing in 124 games, recording 22.5 career sacks and eight fumble recoveries. career by appearing in 162 games (144 starts), collecting 24 interceptions, 72 passes defensed, 11 fumble recoveries, nine forced fumbles and 795 tackles (638 solo).

TEAM NOTES

ROSTER ROLL CALL

On the 53-player Saints active roster as of January 1, 30 were on the active roster, a reserve list or the practice squad at the end of the 2022 season. Among newcomers, the roster includes four unrestricted free agents, 14 veteran free agents, six draft picks, one waiver acquisition and four rookie free agents.

Of the players, 31 have less than four years of previous NFL experience, including eight players who were in their first training camp or preseason. The following is a breakdown of New Orleans' roster by years of experience (year entering): 13 years-2, 12 years-1, 11 years-1, 10 years-2, 9 years-3, 7 years-4, 6 years-3, 5 years-7, 4 years-5, 3 years-6, 2 years-6, 1 year-1 rookies-8.

HIGHER EDUCATION

34 colleges and universities are represented on the Saints 53-man roster. 15 are represented by multiple Saints, three from Tennessee and two from Fresno State, Mississippi State, Kentucky, Notre Dame, LSU, Florida State, Ohio State, Miami (Fla.), Oregon, TCU, Stanford and BYU.

TURNOVER RATIO TURNAROUND

After finished 31st in the NFL at –11 in 2022, through week 15 of 2023, New Orleans is tied for seventh in turnover ratio.

2023 NFL TURNOVER DIFFERENTIAL LEADERS

	Take	aways	(Givea	ways		
<u>Team</u>	<u>Ints</u>	<u>Fum</u>	<u>Total</u>	<u>Ints</u>	<u>Fum</u>	<u>Total</u>	Diff
1. Bal.	18	11	29	7	10	17	+12
2. Pit.	16	9	25	9	5	14	+11
3. SF	21	6	27	12	5	17	+10
4t. Cin.	15	9	24	13	2	15	+9
4t. Hou.	14	9	23	8	6	14	+9
4t. NYG.	16	11	27	11	7	18	+9
7t. NO	16	10	26	11	7	18	+8
7t. Dal.	15	8	23	9	6	15	+8
9. TB	13	11	24	10	8	18	+6
10. Den.	11	15	26	8	13	21	+5

POINTS PER GAME

Since 2006, the Saints have averaged 26.9 points per game (7,789 points) in 290 games, second in the NFL. Since 2006, they've scored 20 or more points in 218 contests (75.2%) and 30 or more in 120 (41.4%).

NFL POINTS PER GAME LEADERS SINCE 2006

Team	Pts.	Pts./Gm.
1. New England	7,916	27.3
2. New Orleans	7,789	26.9
3. Green Bay	7,467	25.7

OPPONENT POINTS PER GAME

After ranking in the top 10 in opponent points per game in 2020 and 2021, New Orleans had slipped in 2022 to 31st (28.9 ppg.), going into the Week Eight contest vs. Las Vegas. Since that 24-0 shutout of the Raiders, New Orleans is ranked third in the NFL opponent points per game (17.5 ppg.), moving up to ninth overall to conclude 2022 and ranked sixth in 2023.

NFL OPPONENT POINTS PER GAME LEADERS FROM OCT. 30, 2022 - PRESENT

Te	am	Pts.	Pts./Gm.
1.	Baltimore	395	15.8
2.	San Francisco	421	16.2
3.	New Orleans	455	17.5
4.	Kansas City	479	18.4
5.	Pittsburgh	498	19.2

Since Head Coach **Dennis Allen**'s second full season in charge of the Saints defense in 2017, New Orleans has ranked first in the NFC and fifth in the NFL in opponent points per game.

NFL OPP. POINTS PER GAME LEADERS SINCE 2017

Те	am	Pts.	Pts./Gm.
1.	Baltimore	2,145	18.8
2.	New England	2,198	19.3
3.	Buffalo	2,239	19.8
4.	Pittsburgh	2,341	20.5
5.	New Orleans	2,347	20.6

TEAM NOTES

CONTINUED FROM PREVIOUS PAGE-OPPONENT POINTS PER GAME LEADERS

2023 NFL OPP. POINTS PER GAME LEADERS

Te	am	Pts.	Pts./Gm.
1.	Baltimore	263	16.4
2.	San Francisco	277	17.3
3.	Kansas City	282	17.6
4.	Buffalo	297	18.6
5.	Dallas	305	19.1
6.	New Orleans	310	19.4
7.	Pittsburgh	314	19.6

STREAKS IN NEW ORLEANS SAINTS HISTORY OF SURRENDERING 20 OR FEWER POINTS

- 1. 11 Games 11/13/22-9/24/23
- 2. 9 Games 9/8/91-11/10/91
- 3. 8 Games 12/16/91-10/11/92

ROAD WARRIORS

Since 2006, the Saints have the best road record in the NFC, second-best in the NFL at 83-63 (.569).

NFL REGULAR SEASON ROAD RECORDS SINCE 2006

Team	Record
1. New England	93-52
2. New Orleans	83-63
3. Pittsburgh	78-63-1
4. Dallas	76-66

Since 2009, with a 71-51 (.582) road mark, the Saints have the best road record in the NFC and second-best in the NFL.

NFL SEASON ROAD RECORDS SINCE 2009

Team	Record
1. New England	73-48
2. New Orleans	71-51
3. Pittsburgh	65-54-1
4. Dallas	64-56

Since 2018, with a 33-17 (.660) road mark, the Saints have the NFC's best road record away, second-best in the NFL.

12

NFL REGULAR SEASON ROAD RECORDS SINCE 2018

Team	Record
1. Kansas City	38-11
2. New Orleans	33-17
3. Baltimore	32-17

AT HOME IN THE DOME

Since 2008, the Saints have posted an 85-41 regular season home record, fifth in the NFL. In 2022, New Orleans improved upon their 2021 record at the Caesars Superdome of 2-5, going 4-4 and winning back to back contests at their home stadium for the first time since the middle of the 2020 campaign. The Saints are 4-3 in 2023, already clinching their first .500 home record since 2020 and looking with a win over Atlanta in the regular season finale to finish with a winning home record for the first time since 2020's 6-2 mark.

NFL REGULAR SEASON HOME RECORDS SINCE 2008

Team	Record
1. New England	95-31
2. Green Bay	92-29-2
3. Baltimore	91-37
4. Pittsburgh	91-38-1
5. New Orleans	85-41

Below is a breakdown of the club's regular season record on their home turf since 2008:

September	16-10
October	25-7
November	22-10
December	18-14
January	2-2
Playing at noon or before	45-29
Playing between 3:05-3:30	15-3
Playing on prime time	23-11
Played on Thursday	3-3
Played on Friday	1-0
Played on Saturday	1-1
Played on Sunday	68-34
Played on Monday	
Playing against the NFC South	30-17

TEAM NOTES

CONTINUED FROM PREVIOUS PAGE-AT HOME IN THE DOME

Played against the NFC (non-NFC South)	
Played against the AFC	
Vs. Arizona	
Vs. Atlanta	10-5
Vs. Baltimore	0-2
Vs. Buffalo	1-1
Vs. Carolina	10-6
Vs. Chicago	3-0
Vs. Cincinnati	0-2
Vs. Cleveland	1-1
Vs. Dallas	3-2
Vs. Denver	0-1
Vs. Detroit	3-3
Vs. Green Bay	3-1
Vs. Indianapolis	2-0
Vs. Houston	2-0
Vs. Jacksonville	1-1
Vs. Kansas City	0-2
Vs. Las Vegas	2-1
Vs. Los Angeles Chargers	3-0
Vs. Los Angeles Rams	4-0
Vs. Miami	
Vs. Minnesota	3-2
Vs. New England	
Vs. New York Giants	4-1
Vs. New York Jets	2-0
Vs. Philadelphia	2-0
Vs. Pittsburgh	2-0
Vs. San Francisco	3-3
Vs. Seattle	3-0
Vs. Tampa Bay	10-6
Vs. Tennessee	1-1
Vs. Washington	2-1

Ending with the December 17 game against the Giants, this was the first time since 2014 and the 12th time overall that the team played three consecutive games in a season at their home stadium. The Saints finishing 2-1, winning decisions over Carolina and New York, finishing with a winning record in a three-game homestand for the fourth time in franchise history. In two of the prior three times (1992 and 2006), the Saints reached the playoffs with a winning record in the three-game homestand:

1967 - September 17-October 1 - 0-3 record
October 29-November 12 - 1-2 record

1968 - September 15-29 - 1-2 record

1974 - November 10-25 - 1-2 record

1989 - October 1-15 - 1-2 record

1992 - November 23-December 3 - 3-0 record

1997 - October 12-26 - 0-3 record

1999 - October 31-November 14 - 1-2 record

2006 - October 8-29 - 2-1 record

2008 - September 28-October 12 - 2-1 record

2014 - November 9-24 - 0-3 record

2023 - December 3-17 - 2-1 record

IN THE NFL

The Saints have the second-best regular season record in the NFC and fifth-best in the NFL since 2006.

NFL REGULAR SEASON RECORDS SINCE 2006

Team	W	L	Т	Pct.
New England Patriots	203	86	0	.702
Green Bay Packers	181	106	2	.630
Pittsburgh Steelers	178	109	2	.619
Baltimore Ravens	177	112	0	.613
New Orleans Saints	173	116	0	.599

Since 2009, New Orleans' 148-93 regular season record is ranked second in the NFC and tied for fourth in the NFL.

NFL REGULAR SEASON RECORDS SINCE 2009

Team	W	L	T	Pct.
New England Patriots	163	78	0	.676
Green Bay Packers	154	85	2	.643
Pittsburgh Steelers	150	89	2	.627
New Orleans Saints	148	93	0	.614
Baltimore Ravens	148	93	0	.614

SAINTS TEAM CAPTAINS

In a player vote, QB Derek Carr, C Erik McCoy, DE Cameron Jordan, LB Demario Davis, S Tyrann Mathieu, DB J.T. Gray and LS Zach Wood were named captains

2023 NEW ORLEANS SAINTS TEAM CAPTAINS

Offense	Defense	Special Teams
QB Derek Carr	LB Demario D	avis DB J.T. Gray
C Erik McCoy	S Tyrann Math	nieu LS Zach Wood
	DE Cameron J	ordan

TEAM NOTES

SHUTOUT CITY

New Orleans rebounded from an Oct. 1 26-9 loss to Tampa Bay with an Oct. 8, 34-0 shutout victory over New England with significant contributions on defense that played turnover free football, defense that forced three turnovers and special teams that won the field position battle. The shutout victory was the largest margin of victory in a shutout at New England in their franchise's history. Including a 9-0 win at Tampa Bay on Dec. 9, 2021 and a 24-0 win over Las Vegas on Oct. 30, 2022, the Saints are the only NFL team to have three shutouts in the past three seasons. Buffalo (2), Jacksonville (2) and New England (2) are the only other teams to have multiple shutouts in the past three seasons.

BUCKING THE ODDS

The Saints have a long tradition of finding players as free agents signed after the draft that make an impact immediately or developing their careers initially on the team's practice squad. Several undrafted Saints on the roster play key roles on offense, defense and special teams that the club developed.

WR/RS Rashid Shaheed came to New Orleans as an undrafted free agent out of Weber State in 2022 after being one of the all-time best Division FCS returners and after spending the first five weeks on the practice squad, made an immediate impact, becoming the only Saint to score a touchdown in each of his first two offensive touches. In the Dec. 18 win over Atlanta, he finished with three receptions for 95 yards, with a 68-yard TD grab from Taysom Hill, the longest play from scrimmage of the season for New Orleans and the fifth-longest receiving TD by a Saints rookie all -time. In the Jan. 1 victory at Philadelphia, he led the team in receiving for the third consecutive week, posting six receptions for 79 yards, including a 58-yard grab to set up a field goal. Overall, he carried four times for 57 yards with a 44-yard touchdown, caught 28 passes for 488 yards (17.4) avg.) with two TDs, returned 20 punts for 193 yards (9.7 avg.) and returned 14 kickoffs for 320 yards (22.9 avg.).

LONGEST SAINTS ROOKIE RECEIVING TDS

Rk.	Rookie, Game	Yds.
1.	Marques Colston, 10/1/06 at Car.	86t
2.	Kenny Stills, 12/29/13 vs. TB	76t
3.	Reggie Bush, 12/3/06 vs. SF	74
4.	Kenny Stills, 10/27/13 vs. Buf.	69t
5. F	Rashid Shaheed, 12/18/22 vs. Atl.	68

In 2023, Shaheed is no longer a secret, as he has caught 43 passes for 654 yards (15.2 avg.) with four touchdown grabs, including seven receptions of 40-or-more yards, while also carrying seven times for 37 yards and ranking second in the NFC and third in the NFL in punt return average (14.0) and eighth in the league in all purpose yards (1,396) despite missing two contests with a quad injury. On Sept. 24 in Green Bay, he had his first career punt return for a touchdown, the second-longest scoring return in franchise history (76 yards). Oct. 1, vs. Tampa Bay, Shaheed had a 29-yard return, making him the first Saint to have a return of at least 25 yards in back to back contests since Darren Sproles (9/25-10/2/11).

Oct. 29, at Indianapolis, Shaheed had a breakout performance, catching three passes for 153 yards (51.0 avg.), including a 58-yard touchdown grab. Shaheed's 51.0 yards per reception average was ranked third in team history as he became only the third Saint to record 150+ yards receiving on three catches. Shaheed also added four punt returns for 46 yards to total 199 all-purpose yards.

2023 NATIONAL FOOTBALL LEAGUE ALL-PURPOSE YARD LEADERS

Rk	. Player	No.
1.	Christian McCaffrey, SF	2,023
2.	CeeDee Lamb, Dal.	1,757
3.	Tyreek Hill, Mia.	1,732
4.	Puka Nacua, LAR	1,534
5.	James Cook, Buf.	1,515
6.	Rachaad White, TB	1,449
7.	A.J. Brown, Phi.	1,447
8.	Travis Etienne, Jax.	1,397
9.	Rashid Shaheed, NO	1,396
10.	Breece Hall, NYJ	1,395

2023 NATIONAL FOOTBALL LEAGUE PUNT RETURN AVERAGE LEADERS

Rk	. Player	Avg.
1.	Derius Davis, LAC	16.0
2.	Britain Covey, Phi.	14.6
3.	Rashid Shaheed, NO	14.0

TEAM NOTES

CONTINUED FROM PREVIOUS PAGE-BUCKING THE ODDS

TE **Juwan Johnson** led his position group with four touch-down receptions in 2021, converting to the position after playing wide receiver in college and starting his Black and Gold career in 2020 signing as an undrafted free agent from Oregon. In 2022, he led his position group in receiving with 42 grabs for 508 yards with a club-best and career high seven touchdowns, tied for third at the position in the NFL. Johnson leads the Saints with 11 receiving touchdowns over the past two seasons, tied for fourth among league tight ends.

2022- NFL TIGHT END RECEIVING TD LEADERS

Rk. Tight End	No.
1t. Travis Kelce, KC	17
1t. George Kittle, SF	17
3. Cole Kmet, Chi.	13
4t. Juwan Johnson, NO	11
4t. Mark Andrew, Bal.	11
4t. T.J. Hockensen, DetMin.	11

Johnson leads the tight ends with 34 grabs for 328 yards with four touchdown grabs, to tie for the team lead, in 2023.

DE **Carl Granderson** played in 15 games in 2021 with three starts and posted 24 tackles and three sacks. In 2022, he posted 53 stops (30 solo) and a career-high 5.5 sacks, recovering the first fumble of his career, December 5 at Tampa Bay. In the Christmas Eve victory at Cleveland, Granderson, sacked Browns QB Deshaun Watson at the Saints 22-yard line on fourth down with 19 seconds remaining in the fourth quarter to secure the win. The following week on January 1, 2023 at Philadelphia, he posted two stops, 1.5 sacks of QB Gardner Minshew, one stop for loss and two quarterback hits, as Granderson posted at least half a takedown in three consecutive weeks for the first time in his career.

Earning the starting right defensive end position in 2023, Granderson has posted a career-high 74 tackles, leads the team with a career-best 8.5 sacks, had defended one pass and has forced a fumble and recovered one, signing a four-year contract extension on September 23.

P **Lou Hedley** was signed following the 2023 NFL Draft by the Saints out of the University of Miami, where he played from 2019-22 and punted 206 times for 9,315 yards with a 45.2 gross punting average and 77 inside-the-20. The Australia native, who won the punting job in a competition in

training camp at 30 years old earned All-ACC second-team honors in 2021 and was selected as a semifinalist for the Ray Guy Award, honoring the nation's top punter. In 2020, Hedley was recognized with *AP* second-team All-American and as a Ray Guy Award finalist, as the Hurricanes ranked second in FBS in net punting average. In 2023, he's punted 71 times for 3,041 yards with a 42.8 gross punting average, a 39.6 net and 30 inside the 20-yard line, the second-highest total in franchise history since the statistic was first recorded in 1976.

K **Blake Grupe** was signed by New Orleans as an undrafted free agent out of Notre Dame, where he played his graduate campaign in 2022, after handling kicking duties at Arkansas State from 2017-21. In 2022, he led the Fighting Irish with 91 points on 14-of-19 field goals and a perfect 49 -for-49 in PATs. The Missouri native was Arkansas State's career record holder in scoring (354), field goals (64) and PATs (162).

In 16 games, Grupe has made 28 of 35 field goal attempts and all 35 PAT attempts to lead the team with 118 points, with 67 touchbacks on kickoffs, ranked ninth in the NFL. Grupe's field goal total ties Wil Lutz for the team rookie record (28-2016) and also joins Lutz as the second Saints rookie to score 100 points.

Grupe enjoyed a standout performance in the Oct. 8 34-0 shutout at New England with a career-long 54-yard field goal and a 53-yarder and hitting all four PATs to go with five of his seven kickoffs sailing into the end zone for touchbacks. Grupe became the first Saint to boot two field goals of at least 50 yards in a contest since John Carney (at St Louis, 9/26/04), only the fifth Saint to do so overall and only the sixth occurrence. He earned NFC Special Teams Player of the Week. On Nov. 26 at Atlanta, Grupe drilled a career-high five field goals, the ninth time a Saint has kicked five field goals, the first time a Saints rookie has, as he scored all of New Orleans' 15 points.

Wide Receiver **Keith Kirkwood** originally joined the Saints as an undrafted free agent out of Temple in 2018. The New Jersey native spent the first two months of his rookie season on the New Orleans practice squad, before being signed to the active roster at midseason and recording 13 receptions for 209 yards (16.1 avg.) with two TDs. He added one more scoring grab in the NFC Divisional Playoff win over Philadelphia to help the Saints advance to the NFC Championship. After spending most of 2019 on Injured Reserve and playing for Carolina from 2020-21, Kirkwood returned to New Orleans in 2022, where he contributed on offense and special teams. On Nov. 26 at Atlanta, he contributed with two grabs for 21 yards and had a special teams stop. On Dec. 17, vs. The New York Giants, he started and caught a seven-yard touchdown pass, his first scoring grab since 2018.

TEAM NOTES

CONTINUED FROM PREVIOUS PAGE-BUCKING THE ODDS

NEW ORLEANS SAINTS WHO HAVE JOINED THE TEAM AS UNDRAFTED ROOKIE FREE AGENTS (ON 53-MAN ROSTER)

PLAYER, SCHOOL	SEASO
DB J.T. Gray, Mississippi State	2018
WR Keith Kirkwood, Temple	2018
DE Carl Granderson, Wyoming	2019
TE Juwan Johnson, Oregon	2020
WR/RS Rashid Shaheed, Weber State	2022
LB Nephi Sewell, Utah	2022
K Blake Grupe, Notre Dame	2023
P Lou Hedley, Miami (Fla.)	2023

SAINTS BY THE NUMBERS

- **0** Number of points surrendered by New Orleans in the Oct. 8 31-0 shutout at New England. With the defense under Head Coach Dennis Allen's supervision since 2016, the Saints have had four of the franchise's 17 shutouts. New Orleans is the only team to have three shutouts since 2021. The Saints have had at least one shutout in each of the past three seasons for the first time since the 1987-89 teams (1986-89)
- **1 –** With the Sept. 10 16-15 season-opening win over Tennessee, Allen became the first Saints head coach to win his first two season openers in charge of the team.
- **2 –** DE Cameron Jordan become only the second Saint to play in 200 regular season contests on Oct. 29 at Indianapolis. On Nov. 5, vs. Chicago, he became only the second Saint to open 200 regular season contests.
- **3 –** With a 76-yard punt return for a touchdown on Sept. 24 at Green Bay, WR/RS Rashid Shaheed had the third-longest touchdown return in franchise history. Also the number of 40+ yard receptions Shaheed had on Oct. 29 at Indianapolis, with his breakout performance of three grabs for 153 yards, including a 58-yard touchdown. He's currently ranked third in the NFL in punt return average (14.0) and ninth in all-purpose yards (1,396).
- **4 –** The number of times New Orleans has posted a shutout since 2017 following the October 8, 34-0 win at New England. After the Dec. 17, 24-6 win over the New York Giants, where the Saints did not yield a touchdown, it

marks the league-leading fourth game this season where New Orleans kept an opponent out of the end zone.

- **5** The Saints have won a franchise-record five consecutive season openers dating back to 2019. The five-game opener winning streak is the longest current running streak in the NFL. Also the career-high number of passes defensed CB Alontae Taylor had on Sept. 24 at Green Bay.
- **6 –** Quarterback Taysom Hill and running back Alvin Kamara are tied for the team lead with six touchdowns.
- **6.5** The career-high number of sacks in 2022 and 2023 by linebacker Demario Davis, who was selected to the Pro Bowl for the first time last year. Davis leads the linebackers in 2023 and ranks second on the team.
- **7 –** The number of Ring of Honor members, including LB Sam Mills who was inducted posthumously on Dec. 2, 2021 at halftime and was inducted into the Pro Football Hall of Fame in 2022 to join former Saints teammates in K Morten Andersen, Jackson and T William Roaf.
- **8 –** Pro Bowl selections by Jordan, the most in club history by a defensive player and second in club record books. Among defensive ends, only Reggie White, Bruce Smith and Gino Marchetti have been selected to more.
- **8.5** Team-leading and career-high number of sacks by DE Carl Granderson in 2023. Also the team-leading number of sacks by Jordan in 2022 when he became the franchise's all-time leader (currently at 117.5).
- **9** The franchise-record number of consecutive games New Orleans surrendered 18 points or fewer from 11/27/22 -9/24/23. With a career-high five field goals on Nov. 26 at Atlanta, rookie K Blake Grupe tied the franchise record, the ninth time a Saint has drilled five kicks in a contest, first since 2004.
- **10** With his second quarter two-yard touchdown reception from Derek Carr on Nov. 5, vs. Chicago, QB Taysom Hill became the first player since QB/HB Frank Gifford to have at least ten career rushing touchdowns, passing touchdowns and receiving touchdowns.
- 11 Franchise-record number of consecutive games New Orleans surrendered 20 points or fewer from 11/13/22-9/24/23. For the first time in franchise history in 2022, the Saints had streaks of giving up 20 or fewer points in at least five straight games for three consecutive campaigns. Also after Jordan's three sacks on Jan. 1, 2023 at Philadelphia to up his season total to 8.5, he became the sixth player in NFL history to record at least seven takedowns in 11 consecutive seasons.

TEAM NOTES

CONTINUED FROM PREVIOUS PAGE-SAINTS BY THE NUMBERS

- 12 With three sacks against Atlanta, Nov. 22, 2020, upping his all-time total against the club to 21, Jordan became only the 12th player in NFL history to have 20 sacks against an opponent. Jordan now has 23 takedowns against Sunday's opponent, the Falcons.
- 16 The number of interceptions by New Orleans in 2023, tied for fifth in the NFL, more than doubling their 2022 total of seven.
- 15 With one sack vs. Tampa Bay, Oct. 31, 2021, Jordan became the 15th NFL player with at least 15 takedowns against two different teams. Jordan has 17 sacks against the Buccaneers, the second-most against an opponent.
- 17.4 Shaheed's 17.4 yards per catch average in 2022 ranked second in the NFC and third in the NFL among players with at least 28 receptions.
- Philadelphia, the number of career multi-sack games by Jordan, tied with Jackson for first in club record books.
- 28 Number of opponents Jordan has a sack against. Jordan has not recorded a sack against Baltimore, Kansas City and the New York Jets.
- **34 –** The number of years since the club last had shutouts in at least three consecutive seasons (1986-89) after the club has posted shutouts in 2021, 2022 and on Oct. 8 at New England.
- 47 Number of players sacked by Jordan in his career after he dropped Bears signal-caller Tyson Bagent in the Nov. 5 24-17 win over Chicago. Jordan has not sacked the two quarterbacks who are in line to play for this week's opponent, the Atlanta Falcons in Taylor Heinicke and Desmond Ridder.
- 49 The club opened 49th season at the Caesars Superdome on Sept. 10 against the Titans.
- **53** With his 53-yard receiving touchdown on Oct. 20, 2022 at Arizona following up a 44-yard rushing touchdown the prior week, Shaheed become the first Saint to score touchdowns on his first two career offensive touches.
- **54 –** The club record number of rushing touchdowns by Alvin Kamara, after scoring one on Dec. 10 vs. Carolina.
- 57 The club's in its 57th season of play.
- 58 The October 29 58-yard touchdown connection be-

tween quarterback Derek Carr and Shaheed is the longest offensive play from scrimmage on the season.

- 75 Kamara's 75 receptions lead NFL tailbacks.
- 78 Franchise-record number of total touchdowns by Kamara.
- 1,396 Shaheed ranks eighth in the National Football League through Week 17 with 1,396 all-purpose yards. with 104 yards on Sunday vs. Atlanta, he would become the first Saint since Kamara in 2020 with 1,500 all-purpose yards in a season.
- 421 Franchise wins (regular season/postseason combined).
- 14.0 Punt return average by Shaheed, ranked third in the 100 Davis was the only NFL linebacker in 2022 to play in 100% of his team's defensive snaps.
 - 109 Team-leading number of tackles by Davis in 2022, who was selected to the Pro Bowl for the first time.
 - **112 –** Team-leading tackles by LB Demario Davis in 2023, becoming only the second Saint to have 100 stops in six consecutive seasons, joining Joe Federspeil, has done so in seven straight seasons, all six as a Saint and in 10 of 12 campaigns overall.
- 27 After the Jan. 1, 2023 three-sack performance against 117.5 Career and franchise-record number of sacks by Jordan, first in team records and ranked 23th in NFL.
 - 158 Carr has started 158 career games, the most by a signal-caller since 2014.
 - 238 Number of career touchdown passes by Carr, ranked 31st all-time. With one on Sunday, he would move into a tie for 30th with Len Dawson and with two would take sole possession of 30th.
 - **1,324 –** Career number of tackles by Davis, joining Seattle linebacker Bobby Wagner and Tampa Bay linebacker Lavonte David as only the third active player with 1,300 stops.
 - 310 With 310 yards passing at Indianapolis on Oct. 29, Carr threw for at least 300 yards in three straight games for the first time since Weeks One-Three of the 2021 season. Since coming into the NFL in 2014, Carr has thrown for at least 300 yards 39 times.
 - 3,554 Career completions by Carr, ranked 20th all-time.
 - 10,048 Club-record number of yards from scrimmage by Kamara, as he became the first Saint to surpass the 10,000 yard mark in Sunday's win at Tampa Bay.
 - 38,836 Number of career passing yards by Carr, ranked 25th all-time.

TEAM NOTES

PRO BOWL PLAYERS COACHED BY DENNIS ALLEN

Allen's coached 11 players who've earned 22 Pro Bowl selections as head coach, coordinator and position coach, three who are currently with the club.

PRO BOWL PLAYERS COACHED BY ALLEN AS A HEAD COACH, COORDINATOR OR POSITION COACH

Pos.	Player	Pro Bowls	Years
CB	Champ Bailey	1	2011
LB	Demario Davis	1	2022
S	Brian Dawkins	1	2011
DE	Elvis Dumervil	1	2011
S	Roman Harper	2	2009-10
DE	Cameron Jordan	6	2015, 2017-22
	Cameron Jordan	0	2010, 2011-22
СВ	Marshon Lattimore	-	2017, 2019-21
		-	•
СВ	Marshon Lattimore	4	2017, 2019-21
CB OLB	Marshon Lattimore Von Miller	4 1	2017, 2019-21 2011
CB OLB FB	Marshon Lattimore Von Miller Marcel Reece	4 1	2017, 2019-21 2011 2012-14

SAINTS IN 2023 WHEN?

Leading After First Quarter	3-2
Tied After First Quarter	4-2
Trailing After First Quarter	1-4
Leading at Halftime	6-1
Tied at Halftime	1-0
Trailing at Halftime	1-7
Leading After Third Quarter	7-1
Tied After Third Quarter	1-0
Trailing After Third Quarter	0-7
Saints Score First	
Opponent Scores First	5-5
Saints 200+ Yards Passing	6-6
Saints 100+ Yards Rushing	4-3
+ 5 Turnover Margin	1-0
+ 4 Turnover Margin	1-0
+ 3 Turnover Margin	1-0
+ 1 Turnover Margin	2-2
Even Turnover Margin	3-1
-1 Turnover Margin	0-3
-2 Turnover Margin	0-2
Recording 0 Takeaways	1-3
Recording 1 Takeaway	2-3
Recording 2 Takeaways	1-2
Recording 3 Takeaways	2-0
Recording 4 Takeaways	1-0
Recording 5 Takeaways	1-0
Defense Has 3+ Sacks	4-0
Indoors	5-6
Outdoors	3-2

Home Games	4-3
Road Games	4-5
On Artificial Turf	7-7
On Grass	1-1
Allowing 20 Or Fewer Points	7-2
Scoring 20 Or More Points	7-3
Vs. The AFC	3-2
Vs. The NFC	5-6

PRIME TIME POWER

Since 2006, the Saints have the fourth-best winning percentage in prime time contests. New Orleans defeated Carolina 20-17, Sept. 18 to even their all-time record on Monday Night Football (25-25).

TOP FIVE NFL PRIME TIME RECORDS SINCE 2006

Team	W	L	Т	Pct.
Seattle Seahawks	38	20	1	.653
New England Patriots	50	28	0	.641
Pittsburgh Steelers	53	30	0	.639
New Orleans Saints	39	27	0	.591
Green Bay Packers	47	37	0	.560

PRACTICE MAKES PERFECT

A spot on the practice squad is another avenue to eventually get onto the active roster and have the opportunity to contribute. Below is an overview of seven key contributors players on the club's 53-man roster with extensive practice squad experience.

3 TE **Juwan Johnson** was signed by New Orleans out of Oregon, where he spent his graduate transfer season, following the 2020 NFL Draft as a wideout. Recording four receptions for 39 yards in seven contests. Johnson spent the ⁰ majority of his rookie season on the practice squad. Converted to tight end in 2021 and leading the position group $^{
m 0}$ with four touchdowns, Johnson took advantage of his first full offseason strength and conditioning program in 2022, led the tight ends group with 42 receptions for 508 yards 3 with a club-best seven TD grabs, tied for third in the league 2 at his position. In 2023, Johnson leads the tight ends with 34 grabs for 328 yards and four touchdowns despite missing four games with a calf injury. He enjoyed a breakout performance in Sunday's win at Tampa Bay, recording a career-high six receptions for a career-best 90 yards with a first quarter touchdown to help put New Orleans on top for good, as well as a season-long 32-yard grab.

TEAM NOTES

After spending his first three seasons with the Seattle Seahawks, contributing on defense and special teams, DB **Ugo Amadi** split the 2022 campaign between the Titans active roster and the Chiefs practice squad, also appearing in one contest for Super Bowl champion Kansas City. Possessing the versatility to play in multiple roles, Amadi secured a roster spot with the Saints in the preseason, recording eight tackles, one interception, two passes defensed and one coverage stop. He's contributed on defense with four tackles and two passes defensed and on special teams with two stops in all 16 contests.

After splitting his rookie season in 2018 between the practice squad and active roster, DB J.T. Gray enjoyed a breakthrough campaign in 2019, when he was selected AP second-team All-Pro when he recorded 16 special teams tackles, a blocked punt and a coverage fumble recovery. In 2021, he was selected as a first-team All-Pro and to his first career Pro Bowl (starter), when he led the NFL with 19 special teams tackles (league-leading 16 solo). Gray led the team with 12 coverage stops in 2022, despite missing three games (hamstring), the third time in four seasons he led New Orleans in coverage tackles. He has a team-high ten special teams stops and one defensive tackle in 2023 despite missing three games. On Dec. 21, at the L.A. Rams, Gray got his hands on a punt that landed for only an eight-yard gain. Backed by Gray's performance, leadership and knowledge, New Orleans is ranked first in the NFL in opponent punt return average (5.6).

WR/RS Rashid Shaheed came to New Orleans as one of the all-time best Division I-AA returners and after spending the first five weeks on the practice squad, made a quick impact on Oct. 16 vs. Cincinnati with a 44-yard rushing TD. With his 53-yard receiving TD on Oct. 20 at Arizona, Shaheed became the only Saint to score touchdowns on each of his first two career offensive touches. In addition to finishing with 28 grabs for 488 yards (17.4 avg.) with two TDs, Shaheed also handled return duties for New Orleans, bringing back 20 punts for 193 yards (9.7 avg.). He made contributions in the Sept. 10 opening win over Tennessee with a career-high 216 all-purpose yards, including five receptions for 89 yards, including a 19-yard touchdown and a late fourth quarter 41-yard grab to help secure the victory. In the Sept. 18 win over Carolina, he posted four catches for 63 yards (15.8 avg.), including a fourth quarter 45-yard grab. On Sept. 24 at Green Bay, Shaheed had a 76-yard punt return for a touchdown.

In 2023, Shaheed has caught 43 passes for 654 yards (15.2 avg.) with three touchdown receptions, including a club-best seven grabs of 40-or-more yards, while also carrying seven times for 37 yards and ranking third in the NFL

in punt return average (14.0) and ninth in the league in all-purpose yards (1,396).

WR **Keith Kirkwood** originally joined the Saints as an undrafted free agent out of Temple in 2018. The New Jersey native spent the first two months of his rookie season on the practice squad, before being signed to the active roster at midseason and recording 13 receptions for 209 yards (16.1 avg.) with two TDs. He added one more scoring grab in the NFC Divisional Playoff win over Philadelphia to help the Saints advance to the NFC Championship. After spending most of 2019 campaign on Injured Reserve and playing for Carolina from 2020-21, Kirkwood returned to New Orleans in 2022, where he has contributed on both offense and special teams. He scored his first regular season touchdown in five seasons, a seven-yard pass from QB Derek Carr in the Dec. 17 24-6 victory over the New York Giants.

LB **Nephi Sewell** was signed by New Orleans following the 2022 NFL Draft out of Utah and appeared in four games as a rookie, contributing on special teams, while spending the remainder of the campaign on the practice squad. Sewell progressed on both defense and special teams and secured a spot on the 53-man roster in 2023, posting five coverage tackles and one forced fumble and nine defensive stops, before suffering a season-ending knee injury in Sunday's win at Tampa Bay

Originally a third round draft pick of the Broncos in 2018 out of Boston College, CB **Isaac Yiadom** has played in 86 games with 27 starts for Denver, the Giants, Green Bay, Houston and New Orleans and has posted 137 tackles, a split sack, two interceptions, 26 passes defensed, one forced fumble, one fumble recovery and 26 special teams stops. After starting 2022 with the Texans, Yiadom joined the Saints practice squad midway through the season and upon being signed to the active roster, recorded two special teams stops in six appearances.

In 2023, Yiadom has contributed on both defense and special teams, playing in all 16 games with seven starts, recording 30 tackles, one interception, a career-high 14 passes defensed to rank second on the team and tie for eighth in the NFL, his first career fumble recovery and six coverage stops to also rank second on the team, tying his career-high.

Originally a first round pick (19th overall) of the Cleveland Browns in 2015, OL **Cameron Erving** has played in 97 career regular season games with 57 starts at all five positions for Cleveland (2015-16), Kansas City (2017-19), Dallas (2020), Carolina (2021-22) and New Orleans. In 2023, spending most of the season on the practice squad, Erving started at right tackle, Oct. 19, vs. Jacksonville and took over the duties in Sunday's win at Tampa Bay after Landon Young suffered a knee injury.

TEAM NOTES

CONTINUED FROM PREVIOUS PAGE-PRACTICE MAKES PERFECT

Originally a first round pick of the Oakland Raiders out of Mississippi State in 2019, S **Johnathan Abram** has played in 51 career games with 38 starts for the Raiders (2019-22), Green Bay (2022), Seattle (2022) and New Orleans (2023), recording 271 tackles (172 solo), four interceptions, 15 passes defensed, one forced fumbles, two fumble recoveries and 13 special teams stops. Spending half the season on the team's practice squad, Abram has played in eight games with two starts, making 15 tackles (10 solo), one pick, one pass defense, one forced fumble and two coverage stops. On Sunday at Tampa Bay, he received his second start of the season and finished with five stops, his first pick as a Saint and his first career forced fumble.

OFFENSIVE NOTES

IN THE NFL

New Orleans' 385.7 net yards per game since 2006 ranks first in the NFL.

NFL NET YARDS PER GAME LEADERS SINCE 2006

Rk. Team	Yds.	Yds./Gm.
1. New Orleans	111,848	385.7
2. New England	107,273	369.9
3. Philadelphia	106,980	368.9

YARDAGE RAMPAGE

Since 2006, the Saints have racked up the team's top nine highest single-game net yardage totals. Prior to 2006, New Orleans had only reached 500 yards in seven games. Since then, they've met the mark in 30 contests.

TOP NINE SAINTS TOTAL NET YARDAGE GAMES

Rk.	Opponent	Yds.	Rush	Pass	Date
1.	vs. Dallas	625	242	383	11/10/13
2.	vs. Carolina	617	208	409	1/1/12
3.	vs. NYG	608	103	505	11/1/15
4.	vs. Cin.	595	91	504	11/19/06
5.	vs. Min.	583	264	319	12/25/20
6.	vs. NYG	577	205	172	11/28/11
7.	at Min.	573	161	412	12/18/11
8.	at SF	571	248	323	11/6/16
9.	at Dal.	562	116	446	12/23/12

THROUGH THE AIR

New Orleans' 274.2 net passing yards per game lead the NFL since 2006.

NATIONAL FOOTBALL LEAGUE NET PASSING YARDS PER GAME SINCE 2006

Rk. Team	Yds.	Yds./Gm.
1. New Orleans	79,515	274.2
2. LA Chargers	74,299	256.2
3. New England	72,790	251.0

THIRD AND FOURTH DOWN

Since 2006, the Saints are first in the NFL in third down conversion rate and fourth in the league in fourth down conversion rate.

NATIONAL FOOTBALL LEAGUE THIRD DOWN PCT. LEADERS SINCE 2006

Rk	. Team	Conv./Att.	Pct.
1.	New Orleans Saints	1,693/3,781	44.8
2.	Los Angeles Chargers	1,640/3,793	43.2
3.	Dallas Cowboys	1,586/3,719	42.7

NATIONAL FOOTBALL LEAGUE FOURTH DOWN PCT. LEADERS SINCE 2006

Rk	. Team	Conv./Att.	Pct.
1.	New England Patriots	167/288	58.0
2.	Cincinnati Bengals	159/283	56.2
3.	Dallas Cowboys	161/288	55.9
4	New Orleans Saints	159/288	55.2

FIRST DOWNS

The Saints' 6,372 first downs since 2006 are ranked first in the NFC and second in the National Football League.

NFL FIRST DOWN LEADERS SINCE 2006

Te	am	Tot.	Rush	Pass	Pen
1.	New England	6,396	2,101	3,726	569
2.	New Orleans	6,372	1,881	4,055	436
3.	Philadelphia	6,105	2,116	3,493	496
4.	Dallas	6,085	1,917	3,683	485

OFFENSIVE NOTES

HOLDING THE LINE

Since 2006 the Saints have allowed the fewest sacks in the National Football League, surrendering only 475 takedowns.

SACKS ALLOWED IN THE NATIONAL FOOTBALL LEAGUE FROM 2006-PRESENT

Rk.	Team	Sacks
1.	New Orleans	475
2.	Indianapolis	558
3.	New England	559

Since October 8 the Saints have allowed the secondfewest sacks in the NFL and the lowest total in the NFC, surrendering only 17 takedowns. The 32 sacks surrendered on the season overall by the Saints is tied for eighth in the NFL.

SACKS ALLOWED IN THE NATIONAL FOOTBALL LEAGUE SINCE OCTOBER 8

Rk. Team		Sacks
1.	Buffalo	12
2.	New Orleans	17
3.	Green Bay	21

On the following pages are a synopsis of several returning players and newcomers through the draft and free agency to the 2023 Saints offensive line:

Tackle/Guard James Hurst - A nine-year National Football League veteran who was signed as a free agent from Baltimore in 2020, Hurst has 148 career regular season appearances with 93 starts at four different positions on the inside and outside. His versatility came in handy in 2020, as he started two contests at left tackle and one at left guard, while the Saints gained over 200 yards rushing each time. In 2021, Hurst moved into the starting lineup for eight games at left tackle in place of an injured Armstead, two at left guard in place of an injured Andrus Peat and three at right tackle for an injured Ryan Ramczyk. Hurst started 15 games at left tackle and one at left guard in 2022. In 2023, Hurst has opened 12 games at left guard, including the last eight contests, one at left tackle and one at right guard.

Tackle/Guard Andrus Peat - A first round selection (13th overall) in the 2015 NFL Draft out of Stanford, Peat was considered one of the top college linemen in 2014. In nine

seasons, he's played in 110 regular season games with 101 starts, opening a contest at every position except center. In 2020, he opened 13 contests at left guard as he was part of the NFC Pro squad for the third consecutive season. In 2021, he opened the first six contests, where New Orleans got off to a 4-2 start before suffering a seasonending pectoral injury. In his return to to the starting lineup in the 2022 season opener in Atlanta, New Orleans rushed for 151 yards. In back-to-back weeks, Peat was a part of rushing efforts of 200-yards plus by the club for the first time since 2020. In 2023, Peat has started one contest at left guard and the last nine at left tackle as the offensive line has solidified with his return to the starting lineup.

Center/Guard Erik McCoy - New Orleans traded up in the second round of the 2019 NFL Draft to select this standout from Texas A&M, who was a three-year starter, anchoring the middle of the Aggies line. In 2018, he was a team captain who paved the way for the SEC's leading rusher and in 2019 was the first Saint in franchise history to start at center in Week One, opening all 16 contests. McCoy has opened all 73 contests he has appeared in at center and signed a five-year contract extension with the team in 2022, having been selected as an offensive team captain for the first time in 2023.

Guard/Center Cesar Ruiz - The hard-working, talented and intelligent lineman is a perfect fit for New Orleans' culture. He was selected with the 24th pick in the 2020 NFL Draft out of the University of Michigan. The three-year letterman played in 36 games in college, starting his last 31 including the final 26 at center, earning All-Big Ten in 2019. Ruiz settled in at right guard in the last 15 games, with nine starts, as well as both postseason contests. When McCoy suffered a lower leg injury in the first quarter of the 2021 opening win over Green Bay, Ruiz transitioned over to his natural position, where the Saints did not give up a sack in his four starts at center. He returned to right guard on Oct. 25 at Seattle and was the only lineman in 2021 to not miss a start. Ruiz opened 13 games at right guard and one at center in 2022 before suffering a seasonending foot injury Dec. 18, vs. Atlanta. The 46 consecutive starts for Ruiz at the time of his injury was the longest active streak for a Saint. Following an ardent rehab, Ruiz returned to the starting lineup for the season opener on Sept. 10, the day after signing a four-year contract extension.

Right Tackle Cameron Erving - Originally a first round pick (19th overall) of the Cleveland Browns in 2015, Erving has played in 97 career regular season games with 57 starts at all five positions for Cleveland (2015-16), Kansas City (2017-19), Dallas (2020), Carolina (2021-22) and New Orleans. In 2023, spending most of the season on the practice squad, Erving started at right tackle, Oct. 19, vs. Jacksonville and took over the duties in Sunday's win at Tampa Bay after Landon Young suffered a knee injury.

OFFENSIVE NOTES

CONTINUED FROM PREVIOUS PAGE-HOLDING THE LINE

Tackle Landon Young - A mainstay at left tackle for his college career at the University of Kentucky, Young played in 49 contests with 30 starts in his college career. The Lexington, Ky. native was selected by New Orleans in the sixth round of the 2021 NFL Draft and held up to the competition in training camp to snare a roster spot. Young opened one contest at right tackle in 2021 and has served as Ryan Ramczyk's backup on the right side, also playing jumbo tight end. In 2022, Young showed versatility. On Oct. 13 at Pittsburgh, he slide over to left tackle for the second half to replace Hurst (concussion) and opened this the Nov. 20 win over the Rams at one of the league's most challenging positions. In the Jan. 1, 2023 win at Philadelphia, Young played the final three quarters in place of Ramczyk (hip) and then started the following week's finale vs. Carolina. Young has opened the last three games in place of Ryan Ramczyk (Injured Reserve) at right tackle.

Guard/Center Max Garcia - The nine-year NFL veteran was signed as a free agent at the start of training camp. This versatile lineman has played in 121 regular season games with 62 starts for New Orleans, Arizona and Denver, opening the three contests at left guard in 2023. Originally a fourth round draft pick of Denver out of Florida in 2015, who started five contests as a rookie for the Super Bowl 50 champions, Garcia has opened 46 games at right guard, 12 at left guard and four at center.

DEFENSIVE NOTES

IN THE NFL

After finishing ranked seventh in the NFL in 2021, surrendering 318.2 net yards per game, the Saints defense returned to the top five again in 2022, ranking fifth, while giving up 314.8 net yards per game. New Orleans and San Francisco are the only two teams to rank in the top ten each of the last three seasons and this marked the third time the Saints have ranked in the top ten in total defense for three straight seasons (1982-84 and 1991-93).

NFL TOTAL DEFENSE LEADERS IN 2022

Team	Yds.	Yds./Gm.
1. San Francisco	5,110	300.6
2. Philadelphia	5,125	301.5
3. Washington	5,178	304.6
4. New York Jets	5,288	311.1
5. New Orleans	5,352	314.8

Since 2017, Allen's second full season in charge of the Saints defense, the team has ranked fourth in the NFL in opponent net yards per game.

NFL TOTAL DEFENSE LEADERS SINCE 2017

Team	Yds.	Yds./Gm.
1. Buffalo	35,490	314.1
2. San Francisco	35,999	315.8
3. Baltimore	36,498	320.2
4. New Orleans	37,207	326.4

YARDAGE LOW

New Orleans' 156 total net yards surrendered in the Oct. 8 34-0 shutout victory at New England were the 19th fewest surrendered in franchise history and the eighth-lowest total given up by a team in 2023. It was the lowest surrendered by a road team in 2023.

2023 NFL LOWEST SINGLE GAME YARDAGE TOTALS SURRENDERED

	Game	Net Yards
1.	Cleveland vs. Arizona, 11/5	58
2.	Cleveland vs. Tennessee, 9/24	94
3.	Miami vs. New York Jets, 12/17	103
4.	New York Jets vs. Houston, 12/10	135
5.	Cleveland vs. Cincinnati, 9/10	142
6.	San Francisco vs. New York Giants,	9/21 150
7.	Baltimore vs. Seattle, 11/5	151
8.	Buffalo vs. New York Jets, 11/19	155
9.	New Orleans at New England, 10/8	156
10.	Detroit vs. Las Vegas, 10/30	157

STOPPING THE RUN

New Orleans has ranked fifth in the NFL in opponent rushing yards per game since 2017.

2017- NFL OPPONENT RUSHING YARDS PER GAME

Team	Opp. Rush Yards/Game
1. Bal.	96.9
2. Tenn.	99.8
3. TB	100.4
4. SF	102.4
5. NO	103.5

DEFENSIVE NOTES

AGAINST THE PASS

In 2023, the Saints are ranked ninth in the National Football League in the opponent net passing yards per game (189.5) and third in opponent passer rating (78.5)

NATIONAL FOOTBALL LEAGUE PASS DEFENSE LEADERS IN 2023

Team	Pass Yds.	Pass Yds./Gm.
1. Cleveland	2,655	165.9
2. Kansas City	2,766	172.9
3. Carolina	2,801	175.1
4. NYJ	2,830	176.9
5. Dallas	3,055	190.9
6. Baltimore	3,129	195.6
7. Buffalo	3,175	198.4
8. Atlanta	3,203	200.2
7. New Orleans	3,213	200.8

2023 NFL OPPONENT PASSER RATING LEADERS

Team	Rating
1. Cleveland	72.7
2. Baltimore	73.0
3. New Orleans	78.5
4. San Francisco	78.8

Competitiveness against opposing quarterbacks and receivers has become a mantra of Allen, Defensive Coordinator Joe Woods and the coaching staff. New Orleans' 96 passes defensed (press box totals) are ranked first in the NFL with third-year CB Paulson Adebo tied for third in the NFL with a career-high and team-best 17 and CB Isaac Yiadom tied for eighth with a career-high 14 passes defensed.

2023 NFL PASS DEFENSED LEADERS (PRESS BOX TOTALS)

Team fensed		Passes De-
1.	New Orleans	96
2.	Baltimore	91
3.	Cleveland	87

Interceptions have also been a priority of Allen and Woods in 2023, with the club's 16 picks having already having more than doubled the team's 2022 total of seven, tied for fifth in the National Football League.

2023 NFL INTERCEPTION LEADERS

Team	Interceptions
1. Chicago	22
2. San Francisco	21
3. Baltimore	18
4. Cleveland	17
5t. New Orleans	16
5t. Buffalo	16
5t. Pittsburgh	16
5t. New York Giants	16
SACK ATTACK	
Since 2017, New Orleans' 312 sacks a the NFL.	re tied for third in

NFL SACK LEADERS FROM 2017-

Team	Sacks
Pittsburgh	356
Los Angeles Rams	318
New Orleans	314
Philadelphia	314
	Pittsburgh Los Angeles Rams New Orleans

THIRD DOWN DEFENSE

New England's 7.1 third down percentage (1-of-14) in the Saints' Oct. 8 34-0 shutout win at Gillette Stadium was the sixth-lowest third down percentage total in 2023. The Saints are ranked fourth in the NFL in opponent third down percentage (34.6) and first in third and short situations (40.0 percent in third and four and lower).

2023 NFL LOWEST OPPONENT SINGLE GAME THIRD DOWN PERCENTAGE TOTALS

	Game	Opp. Third	Down %
1t	Buffalo vs. New York Jets, 11/19	1	0.0 (0-11)
1t	Dallas vs. New York Giants, 11/	12	0.0 (0-12)
1t	Denver at Los Angeles Chargers	, 12/10	0.0 (0-12)
1t	Houston vs. Denver, 12/3		0.0 (0-11)
5.	New York Giants vs. Washingtor	າ, 10/22	6.7 (1-15)
6.	New Orleans at New England.	10/8	7.1 (1-14)

%

DEFENSIVE NOTES

CONTINUED FROM PREVIOUS PAGE-THIRD DOWN DEFENSE

2023 NFL OPPONENT THIRD AND SHORT (THIRD AND FOUR OR LOWER) CONVERSION PERCENTAGE LEADERS

Team		Opp. Third and Short		
1.	New Orleans	40.0		
2.	Miami	49.2		
3.	Tennessee	49.3		
4.	Denver	50.9		
5.	Detroit	51.9		

2023 NATIONAL FOOTBALL LEAGUE OPPONENT THIRD DOWN CONVERSION PCT. LEADERS

	Team	Opp. Third Down %
1.	Cleveland	29.4
2.	Denver	31.7
3.	Atlanta	33.9
4.	New Orleans	34.4
5.	Jacksonville	35.6

SPECIAL TEAMS NOTES

TOUCHDOWN TEAMS

In 2023, New Orleans has recorded two touchdowns on special teams for the first time since the 2017 campaign. WR/RS Rashid Shaheed had a 76-yard punt return for a touchdown at Green Bay on Sept. 24, the team's first punt return for a touchdown since 2019. On Dec. 10, vs. Carolina, LB Nephi Sewell forced Panthers P Johnny Hekker to fumble on a punt play, which was recovered by LB D'Marco Jackson for an eight-yard touchdown. The last time the Saints had three special teams touchdowns in a season was in 2008, when RB Reggie Bush returned three punts for touchdowns.

RETURN GAME

Shaheed has provided a spark to the New Orleans punt return game. Signed as an undrafted free agent in 2023 out of FCS Weber State, Shaheed ranks second in the NFC and third in the NFL in punt return average

2023 NATIONAL FOOTBALL LEAGUE PUNT RETURN LEADERS

24

Rk	. Player	Ret.	Yds.	TD	Avg.
1.	Derius Davis	24	385	1	16.0
2.	Britain Covey	28	409	0	14.6
3.	Rashid Shaheed	23	321	1	14.0

COVERAGE UNITS

New Orleans' coverage and block units in 2023 are led by defensive team co-captain DB J.T. Gray. Signed by the Saints following the 2018 NFL Draft out of Mississippi State, Gray enjoyed a banner campaign in 2021. Voted by teammates as the club's special teams captain for the first time, Gray led the NFL with 19 tackles in 16 games, as he was selected as a Pro Bowl starter and as the team's only first-team Associated Press All-Pro. Playing in 78 career games, Gray has career totals of 66 special teams stops, a blocked punt, three fumble recoveries and ten defensive tackles, 2.5 sacks and a pass defense, ranked first on the team with 12 coverage stops in 2022 despite missing three games (hamstring). In 2023, he has ten coverage stops to lead the team and tie for tenth in the NFL, despite missing three contests. Gray made a game-changing play on Dec. 21 at the L.A. Rams, when he got his hand on a punt to create an eight-yard punt and favorable field position to set up a fourth quarter touchdown.

2023 SAINTS SPECIAL TEAMS TACKLES LEADERS (PRESS BOX TOTALS)

Rk. Saint	Tackles
1. J.T. Gray	10
2. D'Marco Jackson	8
3 Isaac Yiadom	6

2021 NFL SPECIAL TEAMS TACKLES LEADERS (PRESS BOX TOTALS)

Rk. Player/Team	lackies
1. J.T. Gray, NO	19
2. Ashton Dulin, Ind.	17
3t. Nick Bellore, Sea.	15
3t. Cody Davis, NE	15

SPECIAL TEAMS NOTES

CONTINUED FROM PREVIOUS PAGE-COVERAGE UNITS

2021 NFL SOLO SPECIAL TEAMS TACKLES LEADERS (PRESS BOX TOTALS)

Rk. Player/Team	Solo Tackles
1. J.T. Gray, NO	16
2. Ashton Dulin, Ind.	12
3. Henry Black, GB	11

Gray's 66 tackles since 2018 are ranked third in the league despite missing three contests in 2022 with a hamstring injury and three in 2023.

2018-PRESENT SPECIAL TEAMS TACKLES LEADERS (PRESS BOX TOTALS)

Rk	. Player/Team	Tackles
1.	George Odum, IndSF	76
2.	Nick Bellore, Sea.	69
3.	J.T. Gray, NO	66
4.	Justin Bethel, AtlBalNE-Mia.	63

A third round draft pick of the Denver Broncos in 2018 out of Boston College, in addition to starting 27 of his 86 career contests on defense and posting 137 tackles, a split sack, two interceptions, 26 passes defensed, one forced fumble and one fumble recovery, Isaac Yiadom has recorded 26 career coverage stops for five teams. Brought up to the active roster during Gray's injury, Yiadom brought a boost to the Saints coverage units with three stops, remaining an integral part of the group after Gray's return to the lineup and re-signing in the offseason. In 2023, Yiadom is ranked third on the team with six special teams tackles, tying his career-high. On Oct. 29, at Indianapolis, Yiadom downed a punt at the Colts three-yard line in the third quarter. In the Nov. 5 win over Chicago, Yiadom played a key role on a punt with the Bears starting field position at their two-yard line.

One of the club's two third round draft picks in 2020, **Zack Baun**, a former Wisconsin standout, has embraced work on the team's special teams units. He has recorded 22 tackles on coverage, one blocked field goal and 64 defensive stops, two sacks, one interception and two passes defensed. On Sept. 10 at Tennessee, Baun got his hands on a punt that went out of bounds one yard past the line of scrimmage, a game-changing play.

Selected in the fifth round of the 2022 NFL Draft by the Saints out of Appalachian State, LB **D'Marco Jackson** came to New Orleans as the only Football Bowl Subdivision player with more than 200 tackles and 25 stops for loss in the 2020 and 2021 seasons combined. After missing his entire rookie campaign with a hamstring injury, Jackson's hard-working and hard-hitting mentality has proven to be a good fit on the team's coverage units as he is ranked second on the team with eight stops and the fumble recovery for a touchdown.

DB **Lonnie Johnson** was signed by New Orleans as an free agent in the offseason after spending his first three seasons with the Houston Texans and the 2022 campaign with the Tennessee Titans. Johnson has posted 19 career special teams stops, including five with New Orleans in 2023. On Oct. 19, at Jacksonville, Johnson had a fumble recovery off a muffed punt for his first career special teams takeaway.

Signed as an undrafted free agent in 2022 out of Utah, Sewell appeared in four games on special teams as a rookie. In 2023, the sure tackler secured a spot on the team's coverage units and is tied fourth on the team with five stops to go with nine defensive tackles and the Dec. 10 special teams forced fumble on a punt play.

Signed as a free agent at the start of the offseason, Amadi has career totals of 21 special teams stops and one forced fumble, recording his first two stops in coverage of 2023 in the past four weeks.

Claimed off of waivers by New Orleans from Denver in 2021 at the conclusion of the 2023 preseason, FB **Adam Prentice** has played in 30 games with six starts and has carried nine times for 26 yards, including a seven-yard run for a first down in Sunday's win at Tampa Bay. The California native has also caught seven passes for 32 yards and recorded nine special teams stops, including a career-high five in 2023. Prentice's contributions in the kicking game the remainder of the season will be crucial following several injuries in the kicking game.

The success of the team's coverage units have allowed New Orleans to rank first in the NFL in opponent punt return average.

2023 NATIONAL FOOTBALL LEAGUE OPPONENT PUNT RETURN AVERAGE LEADERS

Rk. Team	Opp. Punt Return Avg.
1. New Orleans	5.6
2. Denver	6.4
3. Houston	6.4

QUARTERBACKS

DEREK CARR

- On March 6, 2023 the Saints agreed to terms with Derek Carr on a four-year contract to solidify the quarterback position, He spent the first nine seasons of his NFL career with the Oakland/Las Vegas Raiders. Originally selected in the second round (36th overall) of the 2014 NFL Draft by the Raiders out of Fresno State, the Bakersfield, Calif. native has started all 158 career regular season games he has played in, completing 3,554-of-5,478 passes (64.9 percent) for 38,836 yards with 238 touchdown passes, 107 interceptions and a 91.9 passer rating, while adding 879 rushing yards and six touchdowns. From 2014-22 as a member of the Raiders, Carr was selected to four Pro Bowl Games (2015-17, 2022) and set numerous team passing records including the franchise's career passing yardage and touchdown pass marks and single-season mark in passing yards (4,804 in 2021), as the only signal-caller in the team's history with multiple seasons reaching the 4,000 vard mark. He also holds franchise records from his Raiders tenure for multiple-touchdown pass games (69), contests with a passer rating of at least 100.0 (47) and 300yard passing performances (33).
- Since entering the league in 2014, Carr ranks second in the NFL in completions, fourth in passing yardage and seventh in passing touchdowns. He became the third quarterback in history to pass for 3,000-plus yards in each of his first ten seasons, joining Pro Football Hall of Fame signal-caller Peyton Manning and Russell Wilson. He is just the fourth player in NFL history to reach 35,000 passing yards in his first nine seasons. He has completed 300 passes of 25+ yards since he entered the league in 2014, the fourthmost in the NFL over that span. His 158 starts are the most by a quarterback since 2014.
- Carr has started all 16 games in 2023 and has completed 353-of-520 passes (67.9%) for 3,614 yards with 21 touchdowns, eight interceptions and a 94.7 passer rating. Carr is ranked second in the NFL in fourth quarter passer rating (105.2), fifth in completion percentage and tenth in passer rating.
- Carr enjoyed a successful Saints debut in the Sept. 10 win over Tennessee, when he completed 23-of-33 passes (69.7%) for 305 yards with one touchdown, one interception and a 96.1 passer rating.
- Carr helped lead New Orleans to a 20-17 victory at Carolina on Monday Night Football on Sept. 18, when in the second half, he completed a 42-yard pass to Chris Olave and a 45-yard pass to Rashid Shaheed to set up the Saints' two touchdowns.
- On Sept. 24 at Green Bay, Carr had completed 13-of-18 (72.2%) of his passes for 103 yards with an eight-yard scoring throw to TE Jimmy Graham and a 104.6 passer rating to help put New Orleans ahead 17-0 over the Packers before being forced to leave in the third quarter with a sprained AC joint injury.

- Carr was a model of efficiency in the Oct. 8 34-0 shutout of New England, completing 18-of-26 passes (69.2%) for 183 yards with two touchdowns, zero interceptions and a 114.7 passer rating, his highest as a Saint to date.
- On Oct. 15 at Houston, Carr finished 32-of-50 passing (64.0 pct.) for 353 yards, one touchdown and one interception, also carrying two yards for a first down. It was the tenth-highest passing yardage total of Carr's career and his highest total as a Saint to date.
- On Oct. 19 vs. Jacksonville, Carr completed 33-of-55 passes for 301 yards with a 17-yard touchdown to Michael Thomas, as he became the first Saints passer to have back -to-back weeks of at least 300 yards passing since Drew Brees in Weeks 14 and 15 of the 2019 campaign.
- In the Oct. 29 win at Indianapolis, Carr was in complete control, as he completed 19-of-27 passes for 310 yards with two touchdowns, including a 58-yard touchdown pass to Shaheed, one of two completions of 50-yards or more to the speedster, as he became the first Saints passer to have three consecutive weeks of at least 300 yards passing since Brees did so in four straight from Dec. 21, 2015-Sept. 11, 2016. It was also the first time Carr threw for 300 yards in three straight contests since Weeks One-Three of 2021.
- In the Nov. 5 24-17 win over Chicago, Carr completed 25-of-34 passes (73.5%) for 211 yards, two TDs and a 108.8 passer rating. Carr engineered a fourth quarter, go-ahead, game-winning drive, where he completed both passing attempts for 18 yards,.
- On Nov. 26, at Atlanta, Carr completed 24-of-38 passes for 304 yards with three completions of 25 yards or more for his fifth performance of at least 300 yards of the season
- On Dec. 3, vs. Detroit, Carr completed 17-of-22 passes (77.3%) for 226 yards with one touchdown and a 105.5 passer rating, as he completed his final 15 attempts.
- On Dec. 10, vs. Carolina, Carr completed 18-of-26 passes for 119 yards with touchdown passes to Jimmy Graham and Chris Olave to help New Orleans to the season sweep over the Panthers.
- •On Dec. 17, vs. the New York Giants, despite the absence of the team's top two wide receivers on the depth chart, Carr completed passes to ten different teammates, going 23-of-28 for 218 yards with three touchdowns, zero interceptions and a 134.8 passer rating to lead the Saints to their second straight victory. Carr set season-highs in completion percentage (82.1), scoring throws and passer rating.

•On Dec. 21 at the Los Angeles Rams, Carr completed 27-of-40 passes for 319 yards with three touchdowns, one interception and a 106.1 passer rating, as he reached the century mark in back-to-back occasions for the second time this season.

•In Sunday's 23-13 victory at Tampa Bay, Carr completed 24-of-32 passes for 197 yards with two touchdowns, zero interceptions and a 111.1 passer rating. Increasing his season touchdown pass total to 21, Carr achieved his ninth 20-scoring throw season since coming into the league, tied for the most over that period with Tom Brady and Russell Wilson and joined Dan Marino (10), Peyton Manning (10), Wilson (10) and Matt Ryan (9), as only the fifth player to have at least nine 20 touchdown seasons in his first ten campaigns.

WHERE HE RANKS

Since entering the National Football League in 2014, Carr's totaled 38,836 passing yards, the third-best mark in the NFL over that span.

PASSING YARDS SINCE 2014

Yards	QB	Teams
40,065	Tom Brady	NE/TB
39,320	Matt Ryan	Atl./Ind.
38,836	Derek Carr	Rai./NO
•	Derek Carr Matthew Stafford	Rai./NO Det./LAR

Carr's 39 career games of at least 300 yards passing are eighth in the NFL since 2014

300-YARD PASSING GAMES SINCE 2014

300-Yard Game	es Quarterback
54	Tom Brady
52	Matt Ryan
48	Kirk Cousins
45	Drew Brees
43	Patrick Mahomes
40	Philip Rivers
40	Ben Roethlisberger
39	Derek Carr

His 238 touchdown passes since 2014 are also the sixthmost in the NFL over that span.

TOUCHDOWN PASSES SINCE 2014

Touchdowns	Quarterback
290	Tom Brady
287	Aaron Rodgers
280	Russell Wilson
262	Kirk Cousins
248	Matthew Stafford
238	Derek Carr
228	Matt Ryan
220`	Patrick Mahomes
208	Drew Brees

His 3,554 completions since 2014 are also the secondmost in the NFL over that span and ranked 20th in NFL record books.

COMPLETIONS SINCE 2014

Completions	Quarterback
3,575	Tom Brady
3,554	Derek Carr
3,530	Matt Ryan

20+ TDS

With 21 touchdown passes in 2023, Derek Carr notched his ninth career season with 20+ passing touchdowns, tied for the most 20-touchdown seasons by NFL signal-callers since 2014.

SEASONS WITH 20+ PASSING TOUCHDOWNS-SINCE 2014

Rk. Quarterback	Seasons
1t. Derek Carr	9
1t. Tom Brady	9
1t. Russell Wilson	9
3t. Matt Ryan	8
3t. Aaron Rodgers	8
3t. Kirk Cousins	8
3t. Matthew Stafford	8

20+ TDS

Carr's only the fifth player in NFL history to have nine or more campaigns with 20+ passing touchdowns in their first ten seasons.

SEASONS WITH 20+ PASSING TOUCHDOWNS-FIRST 10 NFL SEASONS

Rk. Quarterback	Seasons
1t. Russell Wilson	10
1t. Peyton Manning	10
1t. Dan Marino	10
4t. Derek Carr	9
4t. Matt Ryan	9

Carr is also currently one of only six quarterbacks with 20+ passing touchdowns in each of the last five seasons (2019-22), joining Josh Allen and Patrick Mahomes.

MULTI-TD GAMES

Carr's 76 career games with multiple passing touchdowns are ranked sixth since entering the league in 2014.

GAMES WITH MULTIPLE TD PASSES SINCE 2014

Rk. Quarterback	No.
1. Aaron Rodgers	92
2. Tom Brady	89
3. Russell Wilson	86
4. Kirk Cousins	82
5. Matthew Stafford	78
6. Derek Carr	76

3,000 X 10

Carr's one of just three quarterbacks in National Football League history to pass for at least 3,000 yards in each of his first ten seasons in the league.

QBS W/10 3,000 YARD SEASONS TO START CAREER

Quarterback	Years
Derek Carr	2014-23
Peyton Manning	1998-2007
Russell Wilson	2012-21

35,000+ IN 9

Carr is one of just four players in NFL record books to reach 35,000 yards in their first nine seasons.

PASSING YARDS - FIRST NINE SEASONS

Rk	. Quarterback	Yards
1.	Matt Ryan	37,701
2.	Peyton Manning	37,586
3.	Dan Marino	35,386
4.	Derek Carr	35,222

CLUTCH CARR

Carr has now thrown three passing touchdowns in overtime in his career. Since overtime began in the NFL in 1974, his three passing touchdowns are tied for the second most, only behind Drew Bledsoe's four.

OVERTIME PASSING TOUCHDOWNS-SINCE 1974

Rk.	Quarterback	Pass TDs
1.	Drew Bledsoe	4
2t.	Derek Carr	3
2t.	Dak Prescott	3
2t.	Terry Bradshaw	3

ACCURATE PASSER

Carr's 67.9% completion percentage is ranked fifth among NFL passers. Since December 10, his 73.0% completion percentage leads the NFL.

2023 NATIONAL FOOTBALL LEAGUE COMPLETION PERCENTAGE LEADERS

Rk. Quarterback		Completion Percentage	
1.	Tua Tagovailoa	69.6	
2.	Kirk Cousins	69.5	
3.	Brock Purdy	69.4	
4.	Dak Prescott	68.4	
5.	Derek Carr	67.9	
6.	Lamar Jackson	67.2	
7.	Patrick Mahomes	67.2	
8.	Jared Goff	67.0	
9.	Joe Burrow	66.8	
10.	Russell Wilson	66.4	

CHUNK PLAYS

Carr owns 321 completions of 20 yards or more over the last six seasons (2018-23), the third-most in the NFL over that span.

20+ YARD COMPLETIONS - SINCE 2018

Rk. Quarterback	No.
1. Patrick Mahomes	373
2. Jared Goff	342
3. Derek Carr	321
4. Tom Brady	301

Carr owns 302 completions of 25 yards or more over his ten-year career, the fourth-most in the National Football League over that span.

25+ YARD COMPLETIONS - SINCE 2014

Rk. Quarterback	No.
1. Russell Wilson	320
2. Tom Brady	309
3. Kirk Cousins	306
4. Derek Carr	303
5t. Aaron Rodgers	288
5t. Matthew Stafford	288

Carr owns 91 completions of 40 yards or more in his career, the fourth-most in the National Football League over that span (2014).

40+ YARD COMPLETIONS - SINCE 2014

Rk. Quarterback	No.
1. Russell Wilson	105
2. Matthew Stafford	97
3. Aaron Rodgers	93
4. Derek Carr	91
5. Kirk Cousins	87
6. Ben Roethlisberger	84
7. Tom Brady	82

In 2022, Carr led the NFL with 10 touchdown passes for 30+ yards. His 54 career 30-yard touchdown passes since 2014 are the most over that span.

30+ YARD PASSING TDs - 2022 SEASON

Rk. Quarterback	No.
1. Derek Carr	10
2t. Joe Burrow	8
2t. Jalen Hurts	8
2t. Tua Tagovailoa	8
2t. Geno Smith	8

JAMEIS WINSTON

- The 2013 Heisman Trophy winner at Florida State and the first pick in the 2015 NFL Draft, Winston has appeared in 92 games with 80 starts, completing 1,763-of-2,882 passes (61.2%) for 22,104 yards with 141 touchdowns, 99 interceptions and an 87.0 rating, adding 1,214 rushing yards and 11 touchdowns. In 2021, before suffering a season-ending knee injury in Week Eight, Winston completed 95-of-161 passes for 1,170 yards, 14 touchdowns, three interceptions and a 102.8 passer rating, ranked first in the NFL at the time of his injury in touchdown percentage (8.7).
- Serving as the backup to Carr with extensive starting experience, Winston has completed 25-of-47 passes for 264 yards with two touchdowns and three interceptions.

TAYSOM HILL

- Hill's brought unheralded versatility to offense and special teams. A participant on special teams from midseason in 2017, as well as a signal-caller and as a runner and receiver, Hill has played in 96 regular season games with 40 starts at several positions. He has carried 392 times for 2,108 yards, the most by a Saint not to play running back, with 27 touchdowns, tied for seventh in club records, caught 72 passes for 728 yards with 12 touchdowns, completed 191-of-298 passes (64.1%) for 2,348 yards with 11 touchdowns, returned 19 kickoffs for 447 yards, made 15 special teams tackles and one blocked punt.
- In 2022, Hill assisted in multiple facets. Contributing on offense and special teams in the opener at Atlanta, he carried four times for a club-best 81 yards (20.3 avg.), including a career-long 57-yard carry, as well as an 11-yard rushing TD on the same first quarter drive. Overall, he ranked second on the team in rushing with 96 carries for a career-high 575 yards (club-best 6.0 avg.) with a club-best seven rushing TDs, nine catches for 75 yards with two TDs, leading the team in total TDs, while completing 13-of-19 passes for 240 yards with two TDs and a 146.3 passer rating.

• In 2023, Hill ranks second on the team in rushing with 75 carries for 350 yards (4.7 avg.) with four touchdowns, has caught a career-high 29 passes for 263 yards with three touchdowns, has completed six of 11 passes for 83 yards with one touchdown with a 118.8 passer rating, has returned a kickoff 18 yards and has one special teams tackle.

• In 13 games in 2023, Kamara leads New Orleans in rushing with 180 carries for 694 yards and a club-best five touchdowns, leading National Football League running backs in receiving with 75 receptions for 466 yards with one touchdown for a club-best 1,160 total yards from scrimmage and six total touchdowns.

RENAISSANCE MAN

Hill enjoyed an all-around standout versatile performance in the November 5 win over Chicago, when he led the team in rushing, carrying 11 times for 52 yards (4.7 avg.), completed a three-yard touchdown pass to tight end Juwan Johnson and caught four passes for 13 yards with one touchdown. With his touchdown reception from Carr, the tenth of his career, Hill became the first player since the 1970 AFL-NFL merger and the first player since quarterback/halfback Frank Gifford to have at least ten career rushing touchdowns, passing touchdowns and receiving touchdowns. Hill has 27 rushing touchdowns, 11 touchdown passes and ten touchdowns in his career and became the second player in NFL history with at least 25 rushing touchdowns, ten touchdown passes and ten touchdown receptions, joining Gifford (34 rushing touchdowns, 14 touchdown passes and 43 touchdown receptions. Given the historical element of Hill's accomplishments, the Pro Football Hall of Fame has requested several items that were worn and used by Hill in his historic performance that now stands as an exhibit to fans at the museum.

RUNNING BACKS

ALVIN KAMARA

- A talented runner and receiver with a 5-10, 215-pound frame who was selected by the Saints in the third round of the 2017 NFL Draft out of the University of Tennessee, Kamara enjoyed an outstanding rookie campaign. He ranked first on the club and sixth in the NFL in yards from scrimmage (1,554), second on the team in rushing and receiving, carrying 120 times for 728 yards (6.1 avg.) with eight TDs and a two-point conversion, catching 81 passes for 826 yards (10.2 avg.) with five TDs and a kickoff return for a TD for a club rookie record 14 total scores, tied for second in the NFL. Kamara finished first in the NFL in yards per carry.
- •Kamara was the first Saints offensive rookie selected to the Pro Bowl since Rueben Mayes (1986), as an *AP* second team All-Pro (flex), the clubs' first rookie All-Pro since 1993. He was named *The Sporting News* NFL Rookie of the Year and *AP* NFL Offensive Rookie of the Year.

SCRIMMAGE LEADER

Since entering the NFL in 2017, Kamara ranks third in the league in total yards from scrimmage (10,048). Kamara is the first NFL player since Julio Jones (2014-19) to have six consecutive seasons of at least 1,300 total yards from scrimmage.

NATIONAL FOOTBALL LEAGUE TOTAL YARDS FROM SCRIMMAGE LEADERS SINCE 2017

Rk.	Player	No.
1.	Christian McCaffrey	10,505
2.	Derrick Henry	10,180
3	Alvin Kamara	10,048
4.	Tyreek Hill	9,963
5.	Ezekiel Elliott	9,478

Dec. 3 vs. Detroit, Kamara surpassed WR Marques Colston to become the franchise's yards from scrimmage leader and on Sunday at Tampa Bay became the first Saint to reach 10,000.

SAINTS CAREER TOTAL YARDS FROM SCRIMMAGE LEADERS

Rk. Saint		
1.	Alvin Kamara, 2017-	10,048
2.	Marques Colston, 2006-15	9,766
3.	Deuce McAllister, 2001-08	8,304

ALL-PURPOSE LEADER

The franchise's all-purpose yardage (rushing, receiving, kickoff return and punt return yardage) leader, in the October 29 win at Indianapolis, Kamara became the first Saint with 10,000 career all-purpose yards.

SAINTS CAREER ALL-PURPOSE YARDAGE LEADERS

Rk. Saint		No.
1.	Alvin Kamara, 2017-	10,681
2.	Marques Colston, 2006-15	9,766

RUNNING VS. ATLANTA

Out of his 5,829 career rushing yards, 802 have come against Sunday's opponent, Atlanta, the most against an opponent by Kamara. Kamara's 802 rushing yards against Atlanta since 2017 are the most that an opposing player has gained on the ground against the Falcons during that period.

TOUCHDOWN LEADER

In the Saints' 2020 Christmas Day 52-33 win over Minnesota, Kamara tied the NFL record for total touchdowns and rushing touchdowns (6), as he carried 22 times for a career -high 155 yards (7.0 avg.), adding three receptions for 17 yards for 172 yards from scrimmage. The rushing touchdowns record tied the record held by Ernie Nevers of the Chicago Cardinals since Nov. 28, 1929, while for total touchdowns, Kamara joins Nevers, Cleveland's Dub Jones (Nov. 25, 1951) and Chicago's Gayle Sayers (Dec. 12, 1965). The performance catapulted Kamara to the NFL's touchdown lead, as he joined running back Dalton Hilliard as only the second Saint to lead the league in touchdowns.

2020 NATIONAL FOOTBALL LEAGUE TOUCHDOWN LEADERS

Rk.	Player	No.	
1.	Alvin Kamara, NO	21.	
2t.	Tyreek Hill, KC	17	
2t.	Dalvin Cook, Min.	17	
2t.	Davante Adams, GB	17	

SAINTS SINGLE SEASON TOUCHDOWN LEADERS

Rk. Saint	No.
1. Alvin Kamara, 2020	21
2t. Alvin Kamara, 2018	18
2t. Dalton Hilliard, 1989	18

Through his first seven seasons since being drafted, Kamara is the club's all-time leader in multiple touchdown performances with two multi-score games in 2023

NEW ORLEANS SAINTS CAREER MULTI-TOUCHDOWN GAMES

Rk. Saint	
1. Alvin Kamara, 2017-	22
2t. Marques Colston, 2006-15	15
2t. Deuce McAllister, 2001-09	15

With a two-yard rushing touchdown at the start of the second quarter in the October 8 34-0 shutout victory over New England at Gillette Stadium, Kamara became the franchise's all-time leader with his 73rd career score, doing so in only his seventh season. In National Football League record books, Kamara is tied with RB Eddie George, HB/QB Frank Gifford and RB Steven Jackson for 75th all-time in total touchdowns.

NEW ORLEANS SAINTS CAREER TOTAL TD LEADERS

Rk. Saint	No.
1. Alvin Kamara, 2017-	78
2. Marques Colston, 2006-15	72
3. Mark Ingram, 2011-18, 21-	57

THIRD THROUGH FIVE

After Kamara's two-touchdown performance in the 2021 Week Five win over Washington, Kamara's 19 career games with at least two touchdowns are tied with four players for the third-most such games by a player in his first five seasons in NFL history. Only Pro Football Hall of Famers Ladainian Tomlinson (21) and Emmitt Smith (20) had more than Kamara's total from 2017-21.

TEN OF ONE OF EACH

With the one rushing touchdown, two receiving touchdown performance in an Oct. 30, 2022 victory over Las Vegas, Kamara along with Christian McCaffrey on the same day became the first two players in NFL history to have at least 10 games with at least one rushing and one receiving TD in their first seven seasons. Only Marshall Faulk (15), McCaffrey (13) and Brian Westbrook (12) have more in league records.

67 THROUGH 70

Kamara in his first game returning from a knee injury in the December 12, 2021 30-9 win at the New York Jets rushed 27 times for 120 yards with a score and caught 4 passes for 25 yards. Kamara's touchdown run in the second quarter was the 67th score of his career and tied him for the second-most touchdowns in a player's first 70 games since the league merger behind LaDainian Tomlinson's 68 touchdowns in 67 career games.

TWO-POINT LEADER

With two, two-point conversions on Nov. 12 at Minnesota, Kamara is now tied for first in NFL record books with Pro Football Hall of Fame RB and New Orleans native Marshall Faulk, needing one more to become the NFL's all-time record holder. Kamara has three two-point conversions in 2023, needing one to tie Baltimore TE Todd Heap for the NFL's single-season record.

ON THE RUN

Kamara finished 2018 ranked second in the NFL with a club-record 14 rushing touchdowns and tied for second with a franchise-best 16 scores on the ground in 2020.

2018 NFL RUSHING TOUCHDOWN LEADERS

Rk.	Player	No
1.	Todd Gurley, LAR	17
2.	Alvin Kamara, NO	14

2020 NFL RUSHING TOUCHDOWN LEADERS

Rk.	Player	No.
1.	Derrick Henry, Ten.	17
2t.	Alvin Kamara, NO	16
2t.	Dalvin Cook, Min.	16
2t.	Dalvin Cook, Min.	16

Kamara became the franchise's all-time rushing touchdown leader on Dec. 3 vs. Detroit and padded the record in the Dec. 10 win over Carolina.

SAINTS CAREER RUSHING TOUCHDOWN LEADERS

No.
54
52

The 54 rushing touchdowns since coming into the league in 2017 are ninth over that period. Kamara is tied for 67th all-time in rushing touchdowns with RBs Matt Forte, Arian Foster, George Rogers and Antowain Smith.

RUSHING TOUCHDOWNS SINCE 2017

Rk. Player	No.
1. Derrick Henry, Ten	84
2. Ezekiel Elliott	56
3. Alvin Kamara, NO	54
4. Josh Allen, Buf.	53
5. Christian McCaffrey	52

DUAL THREAT

Kamara has posted double-digit catch performances in the same season for the first time in 2023. Kamara's seven career games of ten or more catches is tied for second in NFL history.

MOST GAMES WITH 10-PLUS RECEPTIONS, RUNNING BACKS, NFL HISTORY

Rk.	Player	Games
1.	Christian McCaffrey, Car./SF	11
2t.	Alvin Kamara, NO	7
2t.	Austin Ekeler, LAC	7
3t.	LaDainian Tomlinson, SD	6
3t.	Larry Centers, Ari./Was./Buf./NE	6

The dual-threat weapon also has 11 career games with a rushing and receiving touchdown after having one of each on Oct. 29 at Indianapolis, tied for No. 5 in NFL history with Pro Football Hall of Fame running back Jim Brown and and the only player to do so in Saints history.

MOST GAMES WITH A RUSHING TOUCHDOWN AND RECEIVING TOUCHDOWN, NFL HISTORY

Rk.	Player	Games
1.	Marshall Faulk, Ind./StL	15
2.	Christian McCaffrey, Car./SF	14
3t.	Brian Westbrook, Phi./SF	12
3t.	Lenny Moore, Bal. Colts	12
5t.	Alvin Kamara, NO	11
5t.	Jim Brown, Cle.	11
7.	Austin Ekeler, LAC	10

RECEIVING LEADER

In 2018, Kamara's 81 receptions in only 15 games played after sitting out the regular season finale were ranked fourth in the NFL among running backs.

MOST RECEPTIONS BY RB-NFL (2018)

	Player	Rec.	Yds.	Avg.	TDs
1.	Christian McCaffrey, Car.	107	867	8.1	6
2.	Saquon Barkley, NYG	91	721	7.9	4
3.	James White, NE	87	751	8.6	7
4.	Alvin Kamara, NO	81	709	8.8	4

In 14 games in 2019, Kamara finished third in the NFL in receptions by running backs (81). He led New Orleans in rushing, carrying 171 times for 797 yards (4.7 avg.) and five TDs. With 1,330 yards from scrimmage, Kamara joined Deuce McAllister (2002-04) as the second Saint to have 1,300 yards from scrimmage in three consecutive seasons.

MOST RECEPTIONS BY RB-NFL (2019)

	Player	Rec.	Yds.	Avg.	TDs
1.	Christian McCaffrey, Car.	116	1,005	8.7	4
2.	Austin Ekeler, LAC	92	993	10.8	8
3.	Alvin Kamara, NO	81	533	6.6	1

In 2020, Kamara led NFL running backs in receiving with a club-best 83 receptions for 756 yards and five TDs, first in yards after the catch (742), third in total yards from scrimmage (1,516) and second in first downs (83).

MOST RECEPTIONS BY RUNNING BACK-NFL (2020)

	Running Back	Rec.	Yds.	Avg.	TDs
1.	Alvin Kamara, NO	83	756	9.1	5
2.	J.D. McKissic, Was.	80	589	7.4	2

2020 NFL YARDS AFTER THE CATCH LEADERS

Rk.	Player	No.
1.	Alvin Kamara, NO	742
2.	Darren Waller, LV	576

In 12 games in 2023, Kamara leads NFL running backs in receiving with 75 receptions for 466 yards with one TD.

MOST RECEPTIONS BY RUNNING BACK-NFL (2023)

Running Back		Rec.	Yds.	Avg.	TDs
1.	Alvin Kamara, NO	75	466	6.2	1
2.	Breece Hall, NYJ	74	579	7.8	4
3.	Christian McCaffrey, SF	67	564	8.5	7

Kamara ranks first in Saints history among running backs in receptions, receiving yards and receiving touchdowns.

RB RECEPTIONS IN NEW ORLEANS SAINTS HISTORY

Player	Seasons	Receptions	
Alvin Kamara	2017-	505	
Pierre Thomas	2007-14	327	

RB RECEIVING YARDS IN SAINTS HISTORY

Player	Seasons	Receiving Yards
Alvin Kamara	2017-	4,219
Pierre Thomas	2007-14	2,608

RB TOUCHDOWN RECEPTIONS IN SAINTS HISTORY

Player	Seasons	Receiving TDs
Alvin Kamara	2017-	23
Darren Sproles	2011-13	16

Since entering the league in 2017, Kamara's 503 receptions and 4,215 receiving yards rank second among running backs, while his 23 receiving touchdowns are third.

RUNNING BACK RECEPTIONS SINCE 2017

Player	Team	Receptions
Christian McCaffrey	Carolina-SF	509
Alvin Kamara	New Orleans	505

RUNNING BACK RECEIVING YARDS SINCE 2017

Player	ı eam	Receiving Yards
Christian McCaffrey	Carolina	4,320
Alvin Kamara	New Orleans	4,215

RB RECEIVING TOUCHDOWNS SINCE 2017

Player	Team	Receiving TDs
Austin Ekeler	LA Chargers	30
Christian McCaffrey	Carolina	29
Alvin Kamara	New Orleans	23

VERSATILE THREAT

In 2020, Kamara carried 187 times for a club-best and career-high 932 yards (5.0 avg.) with a franchise-record 16 TDs, becoming the second Saint to reach double-digits in rushing scores in two seasons. He caught a team-high 83 passes for a club-best 756 yards and five TDs, leading the team in rushing, receiving and receiving yardage.

2020 NFL YARDS FROM SCRIMMAGE LEADERS

	Player	Team	Total Yds.	Rush	Rec.
1.	Derrick Henry	Ten.	2,141	2,027	114
2.	Dalvin Cook	Min.	1,918	1,557	361
3.	Alvin Kamara	NO	1,688	932	756

SAINTS SINGLE SEASON YARDS FROM SCRIMMAGE LEADERS

;	Saint	Year	Total Yds.	Rush	Rec.
1.	Deuce McAllister	2003	2,157	1,641	516
2.	George Rogers	1981	1,800	1,674	126
3.	Dalton Hilliard	1989	1776	1,262	514
4.	Ricky Williams	2001	1,756	1,245	511
5.	Deuce McAllister	2002	1,740	1,388	352
6.	Michael Thomas	2019	1,716	1,725	-9
7.	Alvin Kamara	2020	1,688	932	756

2020 NFL FIRST DOWNS LEADERS

ı	Player	Team	First Dns.	Rush	Receive
1.	Dalvin Cook	Min.	108	91	17
2.	Derrick Henry	Ten.	102	98	4
3.	Alvin Kamara	NO	93	58	35

NFL 2020 ALL-PURPOSE YARD LEADERS

Rk. Player		No.
1.	Derrick Henry, Ten	2,141
2.	Dalvin Cook	1,918
3.	Alvin Kamara, NO	1,732

Kamara's 49 regular season games of 100+ scrimmage

yards since 2017 are ranked second in the NFL:

MOST 100+ TOTAL YARDS FROM SCRIMMAGE GAMES SINCE 2017

Rk. Player		
1. Christian McCaffrey, CarSF	55	
2. Alvin Kamara, NO	49	
3. Derrick Henry, Ten	47	

JAMAAL WILLIAMS

- Signed by the Saints as an unrestricted free agent from Detroit in the offseason, Williams is a talented runner who had a breakout season in 2022, as he led the National Football League and set a Lions single-season franchise record for rushing touchdowns with 17. In 17 games with nine starts for Detroit, Williams added on 262 attempts for 1,066 rushing yards and 12 receptions for 73 yards, producing the first 1,000 yard rushing season of his career.
- The former BYU star's talent came consistently all over the field, as well as in short bursts, as ten of his rushing touchdowns in 2022 came from exactly one yard out, tied for third-most in NFL history. A sound ballcarrier, he went 752 career touches before fumbling the ball and became the league's first active running back to reach 600 carries before fumbling.
- Since being drafted by Green Bay in the fourth round (134th overall) of the 2017 NFL Draft, Williams has played in 102 games with 43 starts, totaling 1,007 attempts for 3,932 yards and 30 touchdowns, while adding 175 receptions for 1,245 yards and eight touchdowns against only five fumbles.

2022 NATIONAL FOOTBALL LEAGUE RUSHING TOUCHDOWN LEADERS

Rk.	Player	No.
1.	Jamaal Williams	17.
2t.	Austin Ekeler	13
2t.	Derrick Henry	13
2t.	Jalen Hurts	13

• In the first two games of 2023, Williams rushed for 74 yards and caught a pass for eight yards before being put on Injured Reserve with a hamstring injury. After a return to action in Week Seven, Williams overall has played in 12 games with three starts and rushed for 280 yards, forming a rushing trio with Kamara and his former college teammate, Hill.

WIDE RECEIVERS

CHRIS OLAVE

- · A talented wide receiver who became one of the most prolific receivers in Buckeyes history, Olave played in 47 games and caught 176 passes for 2,711 yards (15.4 avg.) with 35 touchdowns. Olave's 35 career touchdown receptions set an Ohio State program record and ranks fourth in Big Ten history. His 11 career 100-yard games also ranks second in school history. Olave entered the starting lineup in 2019 with immediate results. He helped lead the Buckeyes to three consecutive Big Ten championships (2018-2020) and back-to-back College Football Playoff appearances (2019, 2020). In the 2020 CFP Semifinal vs. Clemson, Olave had a career night, hauling in six passes for 132 yards and two touchdowns in a 49-28 win, securing a bid to play in the championship game. Olave seamlessly integrated into the Saints offense following a standout senior campaign, where he caught 65 passes for 936 yards (14.4 avg.) and 13 touchdowns, tied for sixth nationally, as he was selected as an AFCA first-team All-American and a consensus second-team All-American.
- •Following a September, where he captured NFL Offensive Rookie of the Month honors with 17 grabs for a league rookie-best 268 yards, including scoring receiving touchdowns in back to back contests, Olave led the team in receiving, yards per catch and receiving yardage with 72 grabs for 1,042 yards (14.5 avg.) with four touchdowns along with a successful two-point conversion, ranking second among rookies in receiving yardage and tied for second in catches and third down grabs (26). Olave became the first Saints rookie since Danny Abramowicz (1967) to lead the team in receiving, receiving yardage and yards per catch in his first campaign. The receiving yardage total was second all-time among Saints rookies, as he was only the third Black and Gold rookie to reach 1,000.

1,000 CLUB

Chris Olave became the 24th player since the 1970 AFL-NFL merger to record 1,000 receiving yards in his rookie season in 2022, recording 1,042.

Receiving Yards
1,455
1,400
1,377
1,317
1,305

	Player/Season	Receiving Yards
	Michael Clayton, 2004	1,193
	Michael Thomas, 2016	1,137
	Terry Glenn, 1996	1,132
	Bill Brooks, 1986	1,131
	Garrett Wilson, 2022	1,103
	Amari Cooper, 2015	1,070
	Ernest Givins, 1986	1,062
	A.J. Green, 2011	1,057
	Mike Evans, 2014	1,051
	A.J. Brown, 2019	1,051
	Keenan Allen, 2013	1,046
	Chris Olave, 2022	1,042
	Joey Galloway, 1995	1,039
	Marques Colston, 2006	1,038
	Kyle Pitts, 2021	1,026
	Jaylen Waddle, 2021	1,015
	Cris Collinsworth, 1981	1,009
	Kelvin Benjamin, 2014	1,008
	John Jefferson, 1978	1,001

BY THE NUMBERS

- **2 -** With 72 receptions for 1,042 yards (14.5 avg.), Olave joined Danny Abramowicz (1967), as the second Saints rookie to lead the team in receiving, receiving yardage and yards per catch in his rookie campaign with the club. In 2023, Olave leads the team in receiving and receiving yardage with 84 catches for 1,067 yards (12.7 avg.) with four touchdowns, ranked 17th in the NFL in catches, 18th in receiving yardage and tied for 13th in third down receptions (24).
- **3** After a nine-reception, 123-yard performance on Dec. 21 at the Los Angeles Rams, Olave joined WRs Marques Colston (2006-07) and Michael Thomas (2016-17) to become only the third Saint to open his career with back-to-back 1,000-yard receiving campaigns.
- **5.2** Olave's 5.2 receptions per game since entering the NFL in 2022, are the second-most by players drafted in 2022, to go with his 2,109 receiving yards, which is also second-most by a member of the 2022 class.

Falcons vs. Saints: Week 18

36

BY THE NUMBERS

- **8** Number of 100-yard receiving games by Olave, the most recent a season-high 123-yard effort on Dec. 21 at the L.A. Rams on a season-high nine grabs. Consecutive games where Olave recorded at least four receptions and at least 50 receiving yards from Sept. 18-Nov. 7, 2022.
- 8 Number of career touchdown receptions by Olave.
- **9** Career-high number of receptions by Olave, which was tied on Thursday, Dec. 21, who also had a career-best 147 receiving yards on Sept. 25, 2002 on nine grabs at Carolina.
- **11** Selected with the 11th overall pick in the 2022 NFL Draft out of Ohio State, Olave is the highest pick for a Saints wideout since Wes Chandler (third overall) in 1978.
- **12** Olave led all rookies with 12 games with 50-or-more receiving yards, tied for the third-most such games ever by a rookie, trailing only Michael Clayton (14 games in 2004) and Terry Glenn (13 in 1996).
- **26** Olave's 26 third down receptions were ranked second among NFL rookies in 2022 and was tied for ninth overall in the league.
- **69.5 -** Olave led all NFL rookies with 69.5 receiving yards per game in 2022.
- **72 -** With 72 receptions in 2022, Olave was tied for second among NFL rookies, the fourth-highest total by a Saints rookie all-time.
- **81 -** Olave set a new career-high in 2023 with 81 receptions, tied for the 22nd-highest total in franchise history.
- **345** With 345 fourth quarter receiving yards in 2022, Olave finished ranked second of all National Football League rookies and was ranked second in the NFC and fifth in the league overall.
- **1,042** With 1,042 receiving yards, Olave was ranked second among National Football League rookies and was the second-highest total all-time for a Saints rookie behind Michael Thomas' 1,137 yards (2016).
- **2,109 -** With 2,109 career receiving yards, Olave is ranked second among draft picks through his first two seasons from the Class of 2022.

ROOKIE RANKS

Olave ranked first among rookies in receiving yards per game (69.5) and 50-or-more receiving yard games (12), second among in receiving yards (1,042) and fourth quarter receiving yards (345), tied for second in receptions (72) and third down receptions (26), third with 217 yards after the catch and ranked fourth in yards per catch (14.5).

2022 NFL ROOKIE RECEIVING LEADERS

	Rookie	Rec.	Yds.	Avg.	TDs
1.	Garrett Wilson, NYJ	83	1,103	13.3.	4
2t.	Chris Olave, NO	72	1,042	14.5	4
2t.	Drake London, Atl.	72	866	12.0	4

STARRY SOPHOMORE

Olave has picked up right where he left off from his rookie campaign in 2023, as he leads the team in receiving, receiving yardage and is tied for the lead in touchdown grabs with 84 receptions for 1,067 yards (12.9 7avg.) with four touchdowns.

TIGHT ENDS

JUWAN JOHNSON

- The former Penn State and Oregon wideout joined the Saints in 2020 following the NFL Draft and transitioned to tight end his second season. In 2022, the New Jersey native had a breakout campaign as he appeared in 16 games with 12 starts and finished with 42 receptions for 508 yards and a team-best seven touchdown grabs. Johnson's touchdown grab total was tied for third among National Football League tight ends. Overall, Johnson's 15 touchdown grabs since 2021 lead the team.
- In 12 games with ten starts in 2023, Johnson has 34 receptions for 328 yards with four touchdowns to lead the tight end corps in all major receiving categories and tie for the overall team lead in scoring grabs. After missing four contests with a calf injury, Johnson's returned to action Oct. 29 and has been an asset as a receiver and a blocker.

FOSTER MOREAU

- •This veteran tight end and New Orleans native enters his fifth National Football League season and first with the Black and Gold after spending his first four seasons with the Oakland/Las Vegas Raiders. In his career, Moreau has appeared in 75 regular season games with 43 starts and has recorded 111 receptions for 1,297 yards (11.7 avg.) with 13 touchdowns and has posted at least 30 catches in each of his last two campaigns. In 2022, the former Jesuit High School and LSU standout set career-highs in receptions (33) and receiving yards (420), while adding two touchdowns.
- Moreau got on the scoreboard for the first time as a Saint on Oct. 8 at New England with a fourth quarter six-yard grab. He has 20 grabs for 190 yards to rank second among Saints tight ends in receptions and receiving yardage, with one scoring grab.

JIMMY GRAHAM

• New Orleans' third round draft choice in 2010 after playing four years of basketball and just one year of football at the University of Miami (Fla.). Graham broke out in his second year with the Saints totaling 99 catches for 1,310 yards with 11 touchdowns and went on to lead the team in receiving for four consecutive seasons. Graham's production has been among the top 10 in NFL history at the tight end position in all three major categories: receptions, yards, and receiving touchdowns. Graham posts career totals of 719 receptions, 8,545 yards, and 89 touchdowns. His 89 receiving touchdowns rank 4th all time among NFL tight ends, while his 55 touchdowns as a Saint rank 2nd in franchise history. He and Kansas City's Travis Kelce are the only two tight ends in NFL history to have multiple seasons of 1,200plus receiving yards and 10- plus receiving touchdowns. Graham returns to New Orleans, the location of his most personal and team success, after playing in seven campaigns with three other teams and is tied for the team lead with four scoring grabs

RECEIVING LEADER

Graham's 89 career touchdown receptions rank fourth among tight ends all-time, his 719 receptions seventh and his 8,545 receiving yards eighth.

CAREER TE RECEIVING TD TOTALS

Tight End	Rec.	Yds.	Avg.	TD
1. Antonio Gates	955	11,841	12.4	116
2. Tony Gonzalez	1,325	15,127	11.4	111
3. Rob Gronkowski	621	9,286	15.0	92
4. Jimmy Graham	719	8,545	11.9	89
5t. Jason Witten	1,228	13,04	6 10.6	74
5t. Travis Kelce	907	11,32	8 12.5	74

RECEPTIONS BY A TE IN SAINTS HISTORY (SINGLE SEASON)

Tight End, Year	Rec. Yds. Avg.	TD
1. Jimmy Graham, 2011	99 1,310 13.2	11
2. Jimmy Graham, 2013	86 1,215 14.1	16
3t. Jimmy Graham, 2014	85 889 10.5	10
3t. Jimmy Graham, 2012	85 982 11.6	9

RECEPTIONS BY A TIGHT END IN SAINTS HISTORY (ALL-TIME)

Tight End	Rec. Yds. Avg.	TD
1. Jimmy Graham	392 4,792 12.3	55
2. Hoby Brenner	267 3,849 14.4	21

TOUCHDOWN RECEPTIONS IN TEAM HISTORY BY A TIGHT END

	Tight End	Rec.	Yds. Avg.	TD
1.	Jimmy Graham	392	4,792 12.2	55
2.	Henry Childs	207	3,224 15.6	27

RECEIVING YARDS BY A TE IN TEAM HISTORY (ALL-TIME)

Tight End	Rec. Yds. Avg.	TD
1. Jimmy Graham	392 4,791 12.1	55
2. Hoby Brenner	267 3.849 14.4	21

DEFENSIVE LINE

CAMERON JORDAN

•New Orleans' first choice in the 2011 NFL Draft (24th overall) out of California, Jordan enjoyed another standout season in 2022, recording 66 tackles, a club-best 8.5 sacks for a loss of 67.5 yards, a team-high 12 stops for loss and 14 quarterback hits, two passes defensed and two forced fumbles to tie for the team lead.

JORDAN SACK NOTES

• In 2023, Jordan has started every contest and has recorded 41 tackles (19 solo), two sacks, three passes defensed and one fumble recovery.

Jordan is now ranked first on the club's all-time sack list (117.5) and 23rd on the NFL's list.

SAINTS ALL-TIME SACK LEADERS

(Since 1982)

Rk. Player, Years No		
1.	Cameron Jordan, 2011-	117.5
2.	Rickey Jackson, 1982-93	115.0
3.	Wavne Martin, 1989-99	82.5

JORDAN SACK NOTES

After recording only one sack as a rookie in 2011, Jordan immediately picked up his production with eight takedowns in 2012. Jordan's 116.5 sacks since his second season (2012), leads the NFL over that span.

MOST SACKS IN THE NFL SINCE 2012

Rk. Player, Team	No.
1. Cameron Jordan, NO	116.5
2t. Von Miller, DenLAR-Buf.	112
2t. Chandler Jones, NE-AriLV	112

With his three-sack performance on Jan. 1, 2023 at Philadelphia, Jordan became the sixth player since sacks became an official statistic in 1982 to record at least seven takedowns in 11 consecutive seasons, joining Reggie White (14 consecutive seasons), Chris Doleman (13), John Randle (12), Derrick Thomas (11) and Robert Mathis (11).

Jordan's 71 quarterback takedowns since 2017 are ranked second in the NFC and fifth in the NFL.

MOST SACKS IN THE NFL SINCE 2017

Rk. Player, Team	No.
1. T.J. Watt, Pit.	94.5
2. Myles Garrett, Cle.	88.5
3. Aaron Donald, LAR	83
4. Chris Jones, KC	72.5
5.Cameron Jordan, NO	71

Jordan's 117.5 career sacks are ranked second among active players.

LEADING ACTIVE NFL PLAYERS IN SACKS

Rk. Player	No.
1. Von Miller	123.5
2. Cameron Jordan	117.5
3. Aaron Donald	111.0

MULTI-SACK GAMES

Jordan has posted 117.5 career sacks and is the only active player to have 90 takedowns and 50 passes defensed. During this time, the Saints own a 57-23 regular season record when he corrals a signal-caller, and they boast a 24-3 mark in a multi-sack performance in the regular season,

including a three-sack performance on Jan. 1, 2023 at Philadelphia that made him the franchise's all-time leader in sacks, the same opponent of his first three-sack performance in 2012. With the three-takedown performance against the Eagles, Jordan's 27 multi-sack games are tied for first in franchise record books with Pro Football Hall of Fame linebacker Rickey Jackson's 27, with both of them leading the franchise with six performances of at least three sacks.

CAMERON JORDAN'S MULTIPLE SACK GAMES

<u>Date</u>	<u>Opp.</u>	<u>Tackles</u>	<u>Solo</u>	Asst.	<u>Sacks</u>	<u>Yards</u>
11/5/12	2 vs. Phi.	3	3	3	3	21
9/22/13	3 vs. Arz.	. 7	3	4	2	14
11/21/	13 @ Atl.	7	3	4	2.5	10.5
12/8/13	3 vs. Ca	r. 5	3	2	2	19
10/26/	14 vs. GE	3 4	3	1	2	15
12/28/	14 @ TI	3 6	4	2	1.5	9
10/15/	15 vs. Atl	. 7	6	1	3	12
10/25/	15 @ Ind	d. 3	2	1	2	12
10/15/	17 vs. De	t. 5	4	1	2	12
11/5/17	vs. TB	7	5	2	1.5	9
11/26/	17 @ LA	R 4	4	0	2	20
12/24/	17 vs. Atl	. 3	3	0	2	10
9/16/18	3 vs. Cle	. 2	2	0	2	11
9/23/18	3 at Atl.	5	4	1	2	8
11/22/	18 vs. Atl.	4	4	0	2	9
11/29/	18 @ Da	l. 7	3	4	2	10
12/9/18	3 @ TB.	4	4	0	2	21
10/13/	19 @Jax.	4	3	1	2	12
10/20/	19 @Chi.	2	2	0	2	16
11/17/	19@TB	3	1	2	1.5	12
11/28/	19@Atl.	5	1	6	4	19
11/22/2	20 vs.Atl.	4	0	4	3	14
12/19/2	21 at TB	5	0	5	2	13
12/27/2	21 vs. Mia	a. 4	2	6	2	9
1/2/22	vs. Car.	8	6	2	3.5	21.5
10/9/22	2 vs. Sea	. 3	3	0	2	23
1/1/23	at Phi.	5	5	0	3	16

JORDAN SACK NOTES				<u>Sacks</u>	<u>Yards</u>
Cameron Jordan has posted 117.5 sacks overall, first in			Indianapolis	2.0	12.0
club record books and 23rd in NFL records. Below is a			Denver	2.0	5.0
breakdown of them		Tennessee	1.5	3.5	
BY CONFERENCE			Pittsburgh	1.5	3.5
	<u>Sacks</u>	<u>Yards</u>	New England	1.5	9.0
NFC	98.0	647.5	Buffalo	1.0	13.0
NFC SOUTH	53.5	362.0	N.Y. Giants	1.0	6.0
NFC WEST	14.5	117.5	Cincinnati	1.0	2.0
NFC NORTH	14.0	97.0	Las Vegas	0.5	2.5
NFC EAST	12.0	71.0			
AFC	23.5	132.5	Sacking Chicago QB Tyson Bagent on Nov. 5, Jordan has now dropped 47 different players.		
AFC SOUTH	7.5	42.5			
AFC EAST	6.5	50.0	BY PL		
AFC WEST	5.0	23.5		<u>Sacks</u>	<u>Yards</u>
AFC NORTH	4.5	16.5	Matt Ryan	23.0	118.0
			Jameis Winston	10.0	70.5
BY TE	AM		Cam Newton	8.0	74.0
	<u>Sacks</u>	<u>Yards</u>	Gardner Minshew	5.0	28.0
Atlanta	23.0	118.0	Jared Goff	4.0	37.0
Tampa Bay	17.0	131.5	Matthew Stafford	4.0	23.0
Carolina	13.5	112.5	Tom Brady	4.0	24.0
Philadelphia	7.0	39.0	Sam Darnold	3.5	21.5
Arizona	5.0	39.0	Josh Freeman	3.0	23.0
Chicago	4.5	23.0	Carson Palmer	3.0	23.0
L.A. Rams	4.0	37.0	Michael Vick	3.0	21.0
Detroit	4.0	23.0	Geno Smith	3.0	28.0
Minnesota	3.5	26.5	Kirk Cousins	2.5	24.5
Seattle	3.0	28.0	Mitchell Trubisky	2.5	20.5
San Francisco	2.5	13.5	Colin Kaepernick	2.5	13.5
L.A. Chargers	2.5	16.0	Ryan Tannehill	2.5	12.5
Green Bay	2.0	15.0	Dak Prescott	2.0	10.0
Cleveland	2.0	11.0	Tyrod Taylor	2.0	11.0
Dallas	2.0	10.0	Kyler Murray	2.0	16.0
Washington	2.0	16.0	Andrew Luck	2.0	12.0
Houston	2.0	15.0	Josh McCown	1.5	9.0
Miami	2.0	19.0	Baker Mayfield	1.0	10.0
Jacksonville 2.0 12.0		12.0	CONTINUED O	N NEXT PAGE	

JORDAN SACK NOTES

	<u>Sacks</u>	<u>Yards</u>
Brian Hoyer	1.0	10.0
Jacoby Brissett	1.0	0.0
Ben Roethlisberger	1.0	0.0
Jay Cutler	1.0	10.0
Thad Lewis	1.0	13.0
Kendall Hinton	1.0	1.0
Teddy Bridgewater	1.0	7.0
Eli Manning	1.0	6.0
Trevor Siemian	1.0	4.0
Sam Bradford	1.0	5.0
Andy Dalton	1.0	2.0
Alex Smith	1.0	6.0
Jalen Hurts	1.0	2.0
Philip Rivers	1.0	7.0
Tua Tagovailoa	1.0	9.0
Deshaun Watson	1.0	5.0
Will Grier	1.0	7.0
Nick Foles	1.0	8.0
Tyson Bagent	1.0	4.0
Justin Herbert	0.5	4.0
Derek Carr	0.5	2.5
Kenny Pickett	0.5	3.5
Mac Jones	0.5	4.0

MR. 200

Dec. 24, 2022 at Cleveland, Jordan played in his 200th career game (regular season/postseason combined) in a Black and Gold uniform, moving him into third place on the club's games played list. The following week at Philadelphia, Jan. 1, 2023, Jordan also started his 200th career game, joining Drew Brees as only the second player to start 200 games in Black and Gold uniform. On Sept. 24 at Green Bay, Jordan played in his 206th game, passing Thomas Morstead for sole possession of second in club record books. Oct. 29, at Indianapolis, Jordan became only the second Saint, first defensive Saint and 57th NFL defensive lineman to play in 200 career regular season contests. Nov. 5 vs. Chicago, he became only the second Saint to start 200 career regular season. On Sunday's regular sea-

son finale vs. Atlanta, Jordan is expected to appear in his 209th career regular season contest, moving into a tie for 33rd all-time among league defensive linemen with Randy White.

MOST GAMES PLAYED IN SAINTS HISTORY (REGULAR SEASON AND POSTSEASON COMBINED)

Rk. Player	No.
1. Drew Brees	245
2. Cameron Jordan	219
3. Thomas Morstead	205
4. Morten Andersen	200

MOST GAMES PLAYED IN SAINTS HISTORY (REGULAR SEASON)

Rk. Player	No.
1. Drew Brees	228
2. Cameron Jordan	208
3. Morten Andersen	196

MOST GAMES STARTED IN SAINTS HISTORY (REGULAR SEASON)

R	Rk. Player	
1.	Drew Brees	228
2.	Cameron Jordan	207

VERSATILE DEFENDER

Jordan's the only NFL defender to record at least 300 tackles, 60 sacks, 75 stops for loss and 90 quarterback hits since 2017. Since 2017, Jordan has posted 381 stops, 71 sacks, 89 tackles for loss and 130 quarterback hits.

FOUR IN A ROW

Jordan's had three consecutive contests of at least one sack in 2013, 2014, 2016, 2017-19 and 2021-22. With at least one sack in the final four contests of 2021, Jordan did so twice in a season for the first time. In the 2021 finale at Atlanta, when Jordan dropped Falcons QB Matt Ryan for the 23rd time, he finished the campaign with least one takedown in four consecutive games for the second time in his career, which matched a stretch from Oct. 6-27, 2019. In the Oct. 9, 2021 win vs. Seattle, with two sacks of QB Geno Smith, Jordan recorded takedowns in three consecutive games for the ninth season with his three-game streak in the 2022 campaign.

Falcons vs. Saints: Week 18

TACKLES FOR LOSS

Jordan's 89 tackles for loss since 2017 rank second in the NFC and is fourth in the NFL over that period.

MOST TACKLES FOR LOSS IN THE NFL SINCE 2017

Rk	. Player, Team	No.
1.	Aaron Donald, LAR	119
2.	T.J. Watt, Pit.	104
3.	Myles Garrett, Cle.	94
4.	Cameron Jordan, NO	89

IRON MAN

Until missing the Dec. 12, 2021 contest at the New York Jets on the Reserve/COVID-19 list, Jordan had enjoyed the longest active games played streak among position players and the longest games started streak. Missing one contest in 2022 (eye), Jordan's played in at least 16 games in each of his 12 previous seasons, missing only two contests.

CONSECUTIVE REGULAR SEASON GAMES PLAYED BY ACTIVE DEFENSIVE LINEMEN THROUGH DEC. 9, 2021

Rk.	. DL	Team	No.
1.	Cameron Jordan	NO	172
2t.	DaQuan Jones	Car.	60
2t.	B.J. Hill	Cin.	60

CONSECUTIVE REGULAR SEASON GAMES PLAYED BY ACTIVE POSITION PLAYERS THROUGH DEC. 9, 2021

Rk	. Defensive Player	Team	No.
1.	Cameron Jordan	NO	172
2.	Demario Davis	NYJ-NO	156

CONSECUTIVE REGULAR SEASON GAMES STARTED AMONG ACTIVE DEFENSIVE ENDS THROUGH 12/9/21

Rk	. Defensive End	Team	No.
1.	Cameron Jordan	NO	157
2.	Maxx Crosby	LV.	36

In the 2020 regular season finale, Jordan's consecutive games started streak became the longest in Saints records.

MOST CONSECUTIVE REGULAR SEASON GAMES STARTED BY NEW ORLEANS SAINTS PLAYERS

Rk. Saint		Dates	No.
1.	Cameron Jordan	(1/2/12-12/2/21)	157
2.	Wayne Martin	(9/19/91-1/2/99)	144
3.	Jahri Evans	(9/10/06-9/15/13)	114

MOST CONSECUTIVE REGULAR SEASON GAMES PLAYED BY NEW ORLEANS SAINTS PLAYERS

Rk	. Saint	Dates	No.
1.	Cameron Jordan	(9/8/11-12/2/21)	172
2.	Jim Dombrowski	(10/25/87-11/3/96)	148

PRO BOWL LEADER

With eight Pro Bowl appearances as a Saint, no defensive player has more selections than Jordan in franchise record books and Jordan is ranked second in team records

SAINTS ALL-TIME PRO BOWL SELECTIONS

Rk. Saint	Pro Bowl Selections
1. Drew Brees	12
2. Cameron Jordan	8
3 . William Roaf	7

YEAR BY YEAR

In addition to being the franchise's all-time sack leader, Jordan has led the Saints in takedowns a franchise-best nine times (2012-13, 2015-19, 2021-22).

MOST SEASONS LEADING NEW ORLEANS SAINTS IN SACKS

Seasons	Sacks
9	117.5
5	115
5	76.5
	9 5

Falcons vs. Saints: Week 18

LINEBACKERS

DEMARIO DAVIS

- This dependable and sure-tackling defender joined the New Orleans Saints in 2018 after spending his first six National Football League seasons with the New York Jets and Cleveland Browns. For his career, the Brandon, Miss. native has appeared in 193 career regular season games with 179 starts for the Jets (2012-15, 2017), Cleveland (2016) and the Saints (2018-), recording 1,326 stops (854 solo), 42.5 sacks, three interceptions, 55 passes defensed, four forced fumbles, eight fumble recoveries and 24 special teams tackles. In 2023, Davis joined Bobby Wagner and Lavonte David as only the third active NFL player with 1,300.
- •In 2018, Davis opened all 16 contests and led the team with 110 stops (74 solo), five sacks to lead the linebackers, four passes defensed, two forced fumbles and one fumble recovery. Davis' abilities to diagnose and tackle played a key role in New Orleans ranking second in the NFL in opponent rushing yards per game and opponent rushing yards per play. Participating in the postseason for the first time, Davis led the defense with 22 stops (15 solo), an interception in the NFC Championship and a pass defense.
- •In 2019, he posted 111 stops, ranked first on the club, four sacks, one interception and 11 passes defensed to help spur the league's fourth-ranked run defense.
- •In 2020, Davis filled up the stat sheet with a team-leading 119 tackles (74 solo), four sacks and six passes defensed, becoming the first Saint to lead the team in tackles in three consecutive seasons since Jonathan Vilma (2008-10).

2020 NEW ORLEANS SAINTS TACKLE LEADERS

Rk	. Saint	No.
1.	Demario Davis	119
2.	Malcolm Jenkins	91
3.	C.J. Gardner-Johnson	65

•In 2021 Davis led the team in tackles for the fourth consecutive season with 105 stops (70 solo), three sacks and seven passes defensed, With 105 stops in 2021, Davis became the first Saint to reach the century mark in four consecutive seasons since S Roman Harper (2008-12) and joined Joe Federspeil as only the second Saint to exceed

100 stops in four consecutive seasons.

2021 NEW ORLEANS SAINTS TACKLE LEADERS

Rk. Saint				
1.	Demario Davis	105		
2.	Malcolm Jenkins	79		
3.	Marcus Williams	74		

• In 2022, Davis led the team in stops for the fifth straight season as he posted 109 tackles (53 solo), a career-high 6.5 sacks, one interception, six passes defensed and one fumble recovery as he was selected to the Pro Bowl Games for the first time in his career.

2022 NEW ORLEANS SAINTS TACKLE LEADERS

Rk. Saint					
1.	Demario Davis	109			
2.	Tyrann Mathieu	91			
3.	Pete Werner	79			

• In 2023, Davis has started every contest and again leads the Black and Gold in tackles with 112 stops (68 solo), ranked second with 6.5 sacks and adding one forced fumble, one fumble recovery and four passes defensed. He joined Federspiel only the second Saint to have 100 stops in six straight seasons, has done so in his last seven campaigns and his tenth season overall of his 12-year National Football League career.

2023 NEW ORLEANS SAINTS TACKLE LEADERS

Rk. Saint					
1. De	mario Davis	112			
2. Pet	e Werner	89			
3t. Car	l Granderson	74			
3t. Alc	ontae Taylor	74			
5. Tyra	ınn Mathieu	72			

CONSECUTIVE SEASONS W/ 100 TACKLES BY A SAINT

(SAINTS DID NOT TRACK TACKLES BEFORE 1975)

Player	Consec. Seasons	Tackles
Demario Davis	6 (2018-23)	666
Joe Federspiel	6 (1975-80)	818
Roman Harper	5 (2008-12)	573

Davis is one of the NFL's three leading active tacklers.

ACTIVE NFL TACKLE LEADERS

Player	Seasons	Tackles
Bobby Wagner*	12 (2012-)	1,690
Lavonte David	12 (2012-)	1,648
Demario Davis	12 (2012-)	1,326

IRON MAN

Davis who had never missed a game in his career until December 27, 2021 vs. Miami due to COVID-19 protocols, ranks as one of the league's most durable defenders, while pl ying one of the game's most physically demanding positions. His 158 consecutive games played streak was the longest in the NFL by a position player and his 79 straight games started were the most at his position. In 2022, Davis was one of three Black and Gold starting defenders to open every contest, joining safety Tyrann Mathieu and defensive tackle David Onyemata. More impressive, he was the only linebacker in the NFL to play in every defensive snap for his teams.

PETE WERNER

- New Orleans selected this three-year starter from Ohio State in the second round of the 2021 NFL Draft. The Indianapolis native finished his college career playing in 47 career games with 35 starts, recording 185 tackles (111 solo), 16 stops for loss, four sacks, 11 passes defensed, four forced fumbles and two fumble recoveries. Werner helped power the Buckeyes to the College Football Playoff championship game as a senior in 2020, when he was voted by Big Ten coaches as a first-team All-Conference selection and a Butkus Award semifinalist, posting 54 tackles, 2.5 stops for loss, one sack and two forced fumbles. Werner made his second career start Oct. 3 vs. the Giants and recorded a ten tackles. With 13 stops in Week Five at Washington, he became the first Saints rookie defender to reach double-digit totals in back-to-back games. He ranked fifth on the team with 59 tackles.
- Werner enjoyed a standout 2022 season, appearing in 12 games with 11 starts at weakside linebacker and ranked third on the team and second at the linebacker position, despite missing five games, with 79 tackles (55 solo), three stop for loss, three passes defensed, two forced fumbles and one special teams tackle.
- Werner got off to an impressive start for the 2023 season, finishing second on the team with eight stops in the Sept.

10 season-opening win over Tennessee, one stop for loss and a split sack, his first career takedown. He recorded his first career interception this on October 8 in a 34-0 shutout at New England. Leading or tying for the team lead in stops in the last three contests, Werner is ranked second on the team with 89 stops, a split sack, one interception, one pass defense and two fumble recoveries, the most recent which took place in the first half of the Dec. 10 28-6 win over Carolina.

SECONDARY

S TYRANN MATHIEU

•This versatile, hard-hitting, playmaking safety and New Orleans native returned home, signing after the draft and brings extensive experience to the secondary. Mathieu was selected by the Arizona Cardinals in the third round (69th overall) in the 2013 NFL Draft out of LSU and has played for the Cardinals (2013-17), Houston Texans (2018), Kansas City Chiefs (2019-21) and now the Saints. In 11 NFL seasons, he has played in 162 regular season games with 153 starts and has posted career totals of 769 tackles (633 solo), 42 stops for loss, ten sacks for a loss of 78 yards, 32 interceptions for 427 returns yards, four brought back for touchdowns, 98 passes defensed, four forced fumbles, seven fumble recoveries and five special teams stops. Mathieu has been selected to three Pro Bowls, three Associated Press All-Pro teams and the Pro Football Hall of Fame's 2010's All-Decade Team.

SECONDARY

Mathieu came to New Orleans after starting all 16 games he played in for Kansas City in 2021 and recording 76 tackles, one sack, a career-high three fumble recoveries, one sack and two interceptions to earn his second consecutive Pro Bowl selection. With a team-leading three picks and one fumble recovery, adding up to a team-best four takeaways to go with a career-high 91 tackles (club-best 64 solo) to rank third on the team and first in the secondary.

Mathieu's 32 picks since coming into the league in 2013 are tied for second in the National Football League after recording two picks for the fourth time in his career on November 26 at Atlanta. With three interceptions in 2023, Mathieu is second on the team.

NFL INTERCEPTION LEADERS (2013-PRESENT)

Interceptions
33
32
32

CB PAULSON ADEBO

- New Orleans' third round selection (76th overall) in the 2021 NFL Draft out of Stanford, Adebo overcame not playing college football in 2020 to make significant contributions to the Saints secondary in his first season with the club. The Texas native finished his college career playing in 22 games with 21 starts for Stanford and recording 97 tackles, 34 passes defensed and eight interceptions, earning All-Pac 12 honors in both 2018 and 2019.
- Adebo showed his development by opening opposite Lattimore in the 2021 regular season opening win vs. Green Bay and returning a pick 33 yards in the third quarter to become the first Saints defender to have an interception in his NFL debut since LB James Allen vs. Tampa Bay on September 8, 2002. He then added a second pick in the Week Five win at Washington. With a pick in the regular season finale at Atlanta, Adebo finished his rookie campaign ranked fifth on the club with 63 tackles (54 solo), tied for first with three picks and added eight passes defensed and two special teams stops.
- Adebo fought off injuries in 2022 and played in 13 games with 12 starts to lead the team's corners with 60 tackles (51 solo) and added seven passes defensed for the NFL's second-ranked club in opponent passing yards per game.
- •Sharpened by an extensive training camp competition, Adebo is enjoying a standout campaign despite missing two contests with a hamstring injury. Following a two interception, three total takeaway performance in The November 5 24-17 win over Chicago that earned him NFC Defensive Player of the Week, Adebo has 69 tackles, four interceptions, 17 passes defensed, two forced fumbles and two fumble recoveries, also adding a pick on a two-point attempt in Sunday's 23-13 win at Tampa Bay. Adebo's four interceptions are tied for seventh in the NFL, while his six total takeaways are tied for second in the league with Baltimore Ravens S Geno Stone and Buffalo CB Rasul Douglas. His team-leading pass defense total for the team leading the NFL in passes defensed is tied for third in the league.

CB ALONTAE TAYLOR

.•Selected by the Saints in the second round (49th overall) of the 2022 NFL Draft out of Tennessee, Taylor shook off early injuries to play in 13 games with nine starts and posted 45 tackles (38 solo) and a club-best 11 passes defensed.

 Moving to the nickel position in 2023, Taylor has 74 tackles to lead defensive backs, his first career interception at Tampa Bay this past Sunday and a career-high 13 passes defensed playing in the nickel, ranked third on the team.

NOSE FOR THE BALL

Taylor's pass defense total was ranked fourth among NFL rookies.

2022 NFL ROOKIE PASS DEFENSED LEADERS

(Press Box Stats)

Rk	x. Rookie, Team	PD
1.	Sauce Gardner, NYJ	20
2.	Tariq Woolen, Sea.	16
3.	Martin Emerson Jr., Cle.	15
4.	Alontae Taylor, NO	11

He was the first rookie since Lattimore to lead the Saints in pass breakups (11), and only the fourth rookie in team history to do so (Saints did not track passes defensed before 1980).

NEW ORLEANS SAINTS ROOKIES TO LEAD DEFENSE IN PASSES DEFENSED

Player, Season	PD
Marshon Lattimore, 2017	18
Robert Massey, 1989	18
Dave Waymer, 1980	18
Alontae Taylor, 2022	11

S JORDAN HOWDEN

.• Originally a fifth round draft pick of the Saints out of the University of Minnesota, Howden has moved into the starting lineup following injuries in the secondary to Marcus Maye and has appeared in all 15 games with six starts, recording 41 tackles (22 solo), one sack, one forced fumble and five passes defensed. The San Diego, Calif. native enjoyed a breakout performance on Dec. 10 vs. Carolina with a team-high ten tackles, one sack, one forced fumble and one pass defensed.

• 2011

HOW THE SAINTS WERE BUILT

DRAFT DE Cameron Jordan (1a) 2015 DRAFT Andrus Peat (1a) • 2017 DRAFT RB Alvin Kamara (3a) **FREE AGENTS** LS Zach Wood (FA) WAIVERS QB Taysom Hill (GB) • 2018 **FREE AGENTS** Demario Davis (UFA-NYJ) DB J.T. Gray (Rookie FA) • 2019 DRAFT C/G Erik McCoy (2) **FREE AGENTS** DE Carl Granderson (Rookie FA) • 2020 C/G Cesar Ruiz (1) LB Zack Baun (3a) **FREE AGENTS** OL James Hurst (FA) TE Juwan Johnson (Rookie FA) QB Jameis Winston (UFA-TB) 2021 DRAFT LB Pete Werner (2) CB Paulson Adebo (3) T Landon Young (6) **FREE AGENTS** DE Tanoh Kpassagnon (UFA-KC) **WAIVERS** FB Adam Prentice (Den.)

• 2022 DRAFT WR Chris Olave (1a) T Trevor Penning (1b) CB Alontae Taylor (2) LB D'Marco Jackson (5) **FREE AGENTS** WR Keith Kirkwood (FA) S Tyrann Mathieu (FA) WR Rashid Shaheed (Rookie FA) LB Nephi Sewell (Rookie FA) LB Ty Summers (FA) CB Isaac Yiadom (FA) • 2023 DRAFT DT Bryan Bresee (1) DE Isaiah Foskey (2) **RB Kendre Miller (3)** QB Jake Haener (4b) DB Jordan Howden (5) WR A.T. Perry (6) FREE AGENTS S Johnathan Abram (UFA-Sea.) S Ugo Amadi (FA) WR Lynn Bowden (FA) QB Derek Carr (FA) OL Cameron Erving (FA) G/C Max Garcia (FA) TE Jimmy Graham (FA) K Blake Grupe (Rookie FA) P Lou Hedley (Rookie FA) DB Lonnie Johnson Jr. (UFA-Ten.) TE Foster Moreau (FA) DT PJ Mustipher (FA) DE Kyle Phillips (FA) DT Khalen Saunders (UFA-KC) DT Nathan Shepherd (UFA-NYJ) RB Jamaal Williams (UFA-GB) WAIVERS

LB Monty Rice (Ten.)

77 CAMERON ERVING T

HEIGHT: 6-5 WEIGHT: 315

COLLEGE: FLORIDA STATE

JOINED SAINTS: FA-23

NFL EXPERIENCE: 9

BORN: 8/23/92

NFL CAREER – Erving has played in 97 regular-season games with 57 starts and in three postseason games with two starts and was a member of the Chiefs team that won Super Bowl LIV. He was originally selected by Cleveland in the first round (19th overall) of the 2015 NFL Draft out of Florida State. This versatile lineman has opened contests at all five offensive line positions. After signing with New Orleans to the practice squad following the start of the regular season, he has played in two contests with one start at right tackle. In 2022, he appeared in 11 games for Caroli-

CAREER TRANSACTIONS – Signed by the New Orleans Saints to the active roster, 12/30/23; Elevated by the Saints to the active roster (standard), 12/21/23; Elevated by the Saints to the active roster (standard), 12/16/23; Elevated by BORN: 10/9/91 the Saints to the active roster, 10/19/23; Signed to the Saints practice squad, 10/4/23; Released by the Carolina Panthers, 8/29/23; Re-signed by Panthers to a one-year contract, 5/9/23; Placed by Carolina on Injured Reserve, 1/5/22; Activated by Carolina from Injured Reserve, 12/11/21; Placed by Carolina on Injured Reserve, 11/8/21; Signed by Panthers to a two-year contract (UFA-Dal.), 3/18/21; Placed by Dallas Cowboys on Injured Reserve, 12/10/21; Activated by Cowboys from Injured Reserve, 10/24/20; Placed by Cowboys on Injured Reserve, 9/15/20; Signed by Cowboys to one-year contract, 5/6/20; Traded to Kansas City from Cleveland, 8/30/17; Signed by Browns to a four-year contract, 5/15/15; Selected by Browns in the first round (19th overall) of the 2015 NFL Draft.

2022 - Saw action in 11 games for Carolina. 2021 - Dealing with various injuries, started in nine games at left tackle for Panthers, prior to finishing the season on Injured Reserve. 2020 - Started five games with six appearances at tackle for Dallas, despite battling injury with two stints on Injured Reserve with knee injuries. 2019 - Played in 13 games with eight starts at left tackle for Kansas City. Part of an offensive line that allowed just 25.0 sacks, thirdfewest in the NFL. Played as reserve lineman in Chiefs victory in Super Bowl LIV. 2018 - Started 13 games with 14 games played as Kansas City led the NFL with 425.6 yards per game. 2017 - Traded to Kansas City in the preseason of 2017 from Cleveland...Played in 13 games with four starts, three at right guard and one at left tackle. 2016

- Played and started all 13 games he played in, 12 at center and one at right tackle for Cleveland. 2015 – Played in 16 games for Cleveland in his rookie campaign, making two starts at left guard and two starts at right guard.

COLLEGE – Played in 55 games at Florida State, making 42 consecutive starts, including every one of Florida State's 29-game winning streak that stretched over the course of the 2013 and 2014 seasons...Two-time winner of the Jacobs Blocking Trophy given to the ACC's top lineman...Earned All-America honors in 2013...All-ACC as both a center and left tackle in consecutive seasons...Started career as defensive lineman.

PERSONAL - Moultrie, Ga. native attended Colquitt County (Ga.) HS.

73 MAX GARCIA G/C

HEIGHT: 6-4 WEIGHT: 309

COLLEGE: FLORIDA

JOINED SAINTS: FA-23

NFL EXPERIENCE: 9

NFL CAREER - Garcia has played in 105 regular-season games with 59 starts and in 4 postseason games with one start and was a member of the Broncos team that won Super Bowl 50 in his rookie season after he was selected by Denver in the fourth round of the NFL Draft out of Florida. This versatile lineman has started 46 games at right guard, nine at left guard and four at center in the regular season with his lone playoff start coming at right guard, allowing him to compete at all three interior positions after signing with New Orleans at the start of training camp. In 2022, he appeared in 12 games with seven starts at right guard for Arizona.

CAREER TRANSACTIONS – Signed by the New Orleans Saints to a one-year contract, 7/25/23; Signed off the Giants' practice squad by the Arizona Cardinals, 9/10/22; Signed to the Giants practice squad, 9/2/22; Released by the Giants, 8/31/22; Signed by the Giants to a one-year contract (UFA-Arz.), 3/28/22; Re-signed by Arizona to a one-year contract, 3/25/21; Re-signed by Arizona to a oneyear contract, 3/24/20; Activated by Arizona off PUPL, 11/6/19; Placed by Arizona on PUPL, 8/31/19; Signed by the Cardinals to a one-year contract (UFA-Den.), 3/14/19; Placed by Denver on Injured Reserve, 11/20/18; Signed by the Broncos to a four-year contract, 5/13/15; Selected by the Broncos in the fourth round (133rd overall) of the 2015 NFL Draft. CONTINUED ON NEXT PAGE

CONTINUED FROM PREVIOUS PAGE-MAX GARCIA

2022 - Spent the season with the Cardinals after being signed off Giants practice squad in week one. Appeared in 12 games with five starts at RG and two at LG, allowing only one sack...Received first start of season in Thursday Night victory vs. New Orleans, Oct. 22, when Cardinals rushed for 127 yards and two TDs. 2021 - Appeared in 15 games for Arizona with 11 starts, including seven at RG and four at C. Opened NFC Wild Card Playoff loss at L.A. Rams at RG, 1/17/22. **2020** – Appeared in 14 games for the Cardinals, seeing the majority of his snaps on special teams. 2019 - Appeared in seven games for Arizona after starting the season on PUP from a knee injury the prior season, seeing the majority of his snaps on special teams. 2018 – Saw action in nine games for the Denver Broncos, starting his last four appearances, allowing only one sack... Suffered a season-ending knee injury vs. Houston, Nov. 4. 2017 – Played and started all 16 games for Broncos at RG. 2016 – Played and started all 16 games at LG for Denver. **2015** – Played in 16 games for Denver in rookie campaign, making five starts, including last three regular season contests at LG. Played in all three postseason contests.

COLLEGE – Began his collegiate career at Maryland before transferring Florida...Played in 39 games with 37 starts at the two schools...Started at LT, G and C...In 2014, voted second-team All-SEC after starting all 13 games at center following offseason transition from T to LG...Twice named SEC Lineman of the week...In his first season with Florida in 2013, started all 12 games and saw action at both LT and G...Redshirted in 2012...Started 12 games at LT for Maryland in 2011...Majored in Family, Youth and Community Sciences.

PERSONAL – Attended Norcross (Ga.) HS, where he was named honorable mention Class 5A All-Georgia as a senior...Also competed in the shot put and discus events and traveled to Australia in the summer of 2009 to compete in a World Track meet.

80 JIMMY GRAHAM TE

HEIGHT: 6-7 WEIGHT: 265

COLLEGE: MIAMI (Fla.)
JOINED SAINTS: FA-23
NFL EXPERIENCE: 13

IN E EXI EINENGE.

BORN: 11/24/86

NFL CAREER – New Orleans' third round draft choice in 2010 after playing four years of basketball and just one year of football at the University of Miami (Fla.). Graham broke out in his second year with the Saints totaling 99

catches for 1,310 yards with 11 touchdowns and went on to lead the team in receiving for four consecutive seasons. Graham's production has been among the top 10 in NFL history at the tight end position in all three major categories: receptions, yards, and receiving touchdowns. Graham posts career totals of 713 receptions, 8,506 yards, and 85 touchdowns. His 85 receiving touchdowns rank 4th all time among NFL tight ends, while his 51 touchdowns as a Saint rank 2nd in franchise history. He and Kansas City's Travis Kelce are the only two tight ends in NFL history to have multiple seasons of 1200- plus receiving yards and 10- plus receiving touchdowns. Graham returns to New Orleans, the location of his most personal and team success

HONORS – 2020: Team nominee for Walter Payton NFL Man of the Year; 2017: Pro Bowl; 2016: Pro Bowl; 2014: Pro Bowl; 2013: Pro Bowl; First-team *AP* All-Pro; All-Pro (CBSSports.com, ESPN.com, *Sports Illustrated* and *The Sporting News*); PFWA All-NFL and All-NFC; NFC Offensive Player of the Week (Week 3); NFC Offensive Player of the Month (September). 2012: NFC Offensive Player of the Week (Week 10); 2011: Pro Bowl starter; Second-team *Associated Press* All-Pro; *Pro Football Weekly*/PFWA All-NFC; Ed Block Courage Award (Saints recipient).

CAREER TRANSACTIONS – Signed to one-year contract by Saints, 7/25/23; Signed to a two-year contract with the Bears. 3/18/20; Released by Packers, 3/12/2020; Signed to a three-year contract with Packers (UFA-Sea.), 3/16/18; Placed by Seahawks on Injured Reserve, 11/30/15; Traded to the Seahawks in exchange for C Max Unger and a first round draft pick, 3/10 2015; Re-signed to a four- year contract by the Saints, 7/15/14; Designated franchise player by New Orleans, 3/3/14; Agreed to terms on a four-year contract with New Orleans, 7/28/10; Selected by Saints in the third round (95th overall) of the 2010 NFL Draft.

2021 - Appeared in 15 games with six starts totaling 14 receptions for 167 yards (11.9 avg.) and three touchdowns in second season in Chicago...Caught a season-long 28yard pass at Pittsburgh, Nov. 8... Recorded a season-high 34 yards on two receptions and a touchdown against Detroit, Nov. 25...Posted two receptions for 30 yards and a touchdown in a win at Seattle, Dec. 26. 2020 - Appeared in all 16 games with 15 starts in his first season with Chicago; led the Bears with eight receiving touchdowns and was third on the team with 50 receptions for 456 yards...Walter Payton Man of the Year team nominee...Hauled in a season-high six catches for 60 yards and two touchdowns at Atlanta, Sept. 27...Posted six catches for 55 yards and a touchdown at Tennessee, Nov. 8...Recorded a seasonhigh 69 yards on four receptions, including a season-long 30 yard reception to go along with two touchdowns at Jacksonville, Dec. 27. The two TD receptions marked his 17th career multi-touchdown game. Reeled in two passes for 25 yards, including a 19-yard touchdown reception in the NFC Wild Card playoff at New Orleans, 1/10/21.

CONTINUED ON NEXT PAGE

CONTINUED FROM PREVIOUS PAGE-JIMMY GRAHAM

2019 - Appeared in all 16 games with ten starts in final season with Green Bay, racking up 38 receptions for 447 yards and three TDs...Posted a season-high six catches for 61 yards and a TD vs Philadelphia, Sept. 26...Recorded four catches for 65 yards and a TD against Detroit, Oct. 14... Played in both playoff games: Caught three passes for 49 yards in a divisional round victory against Seattle, 1/12/20...Had four receptions for 59 yards, including a long of 42 yards, in NFC Championship at San Francisco, 1/19/20. **2018** - Appeared in all 16 games with 12 starts in his first season with Packers. Second on team with 55 receptions for 636 yards and two touchdowns...Recorded ninth-most receiving yards and catches among NFL tight ends. Led team in receiving with 95 yards on six catches against Minnesota, Sept. 16...Posted season-high 104 yards on five receptions vs. San Francisco, Oct. 15, his first 100 yard receiving game since 2016; Season-high 54 yard grab at the end of the first quarter...Hauled in season high eight receptions for 50 yards against Arizona, Dec. 2. 2017 Played in all 16 games with 10 starts posting 57 receptions for 527 yards and 10 touchdowns in final season in Seattle...Led all NFL tight ends in TD receptions and earned fifth Pro Bowl selection...All 10 of his receiving touchdowns came inside the red zone, most in league... Recorded a season-high 72 yards on seven catches at Tennessee, Sept. 24... Hauled in two touchdowns on six receptions at Arizona, Nov. 9...Tied season-high with seven catches for 58 yards and one touchdown against Atlanta, Nov. 20. **2016** - Appeared in all 16 games with 15 starts, setting Seattle tight end records with 65 receptions for 923 yards...ranked No. 1 among NFL tight ends in yards per catch with a career-high 14.2 average and No. 3 in receiving yards...Tied for second among NFL tight ends with three games of 100-plus receiving yards...Was selected to his fourth career Pro Bowl...Started both playoff games totaling six receptions for 59 yards and a touchdown...Recorded six catches for 100 yards and a TD against San Francisco, Sept. 25... Eclipsed the 100-yard mark for the second straight game reeling in game highs with six catches and 113 yards at New York Jets, Oct. 2... Led the Seahawks with six receptions for 89 yards against Atlanta, Oct. 16...Posted a season-high eight catches for 103 yards and two touchdowns vs. Buffalo, Nov. 7, becoming the first TE in team history with eight-plus catches, 100plus yards, and two TD catches in a game...Hauled in six passes for 63 yards and touchdown against Carolina, Dec. 4. 2015 - Started all 11 games he appeared in; his first season with the Seahawks was cut short (knee)...Caught 48 passes for 605 yards and two TDs...Recorded six receptions for 51 yards and one TD in Seahawks debut at St. Louis, Sept. 13...Led team with seven receptions for 83

yards and a touchdown against Chicago, Sept. 27...Posted season-high eight catches and tied franchise single-game record for a TE with 140 yards receiving vs. Carolina, Oct. 18...Team highs with seven receptions for 75 yards at Dallas, Nov. 1...Tied for second on team with four catches for 75 yards including a 36-yard reception against Pittsburgh, Nov. 29. 2014 - Appeared in 16 games with 13 starts. Led team in receiving for fourth consecutive season and finished second in NFL in receiving among TEs with 85 catches for 889 yards and 10 TDs. Led team with eight receptions for 82 yards at Atlanta, Sept. 7... Tied career-high with 10 receptions for 118 yards and two TDs at Cleveland, Sept.14, his 10th multiple touchdown game and 13th career game with 100+ yards...Team-high eight receptions for game-high 86 yards and a TD at Dallas, Sept. 28...Second on team with five receptions for 59 yards and a 22-yard TD vs. Green Bay, Oct. 26...Had game-high seven receptions for 83 yards with a TD at Carolina, Oct. 30...Led team and tied career-high with 10 receptions for 76 yards and two TDs vs. San Francisco, Nov. 9...Hauled in six receptions for 47 yards and two TDs vs. Baltimore, Nov. 24...Tied for team lead with five receptions for game-high 87 yards at Chicago, Dec. 15...Tied for team lead with six receptions for 53 yards and a TD vs. Atlanta, Dec. 21. 51st career TD, gaining sole possession of second place on team's all-time list. First Saint to have three seasons with double-digit TD grabs...Started and led team with game-high six receptions for 54 yards at Tampa Bay, Dec. 28. 2013 - Enjoyed one of the most prolific campaigns for a TE, leading team in receiving for third consecutive season with 86 receptions for 1,215 yards (14.1 avg.) with team-record 16 TDs, second-highest receiving TD total for a tight end all-time, which led the NFL in scoring grabs, second in scoring among non -kickers...Led TDs in virtually every receiving category, while overall, ranked 13th in NFL in receptions, 15th in receiving yardage and tied for 11th in third down receptions (25). Tied club record for 100-yard receiving games (6), tied for most in NFL records for a TE...Started and caught four receptions for 45 yards and a TD vs. Atlanta, Sept. 8... Started and finished with ten receptions for career-high 179 yards with a TD at Tampa Bay, Sept. 15...Started and caught nine passes for game-high 134 yards and two TDs vs. Arizona, Sept. 22, earning NFC Offensive Player of the Week...Capped month hauling in four passes for 100 yards and two TDs as he became the first Saints TE to be named NFC Offensive Player of the Month, as his 413 receiving yards over the final three games of month is tied with Shannon Sharpe (1996) and Dave Kocourek (1961) for highest total by a TE in a three-game span.

CONTINUED ON NEXT PAGE

CONTINUED FROM PREVIOUS PAGE-JIMMY GRAHAM

2013 (cont) - At Chicago, Oct. 6, hauled in ten receptions for 135 yards (13.5 avg.), as he tied NFL-record streak of four consecutive games with over 100-yards receiving by a TE. 548 receiving yards during streak were the most by a TE over any four-game span in a single season...Caught three passes for 37 yards and two TDs vs. Buffalo, Oct. 27...Started and posted nine receptions for 116 yards with two TDs to lead team in catches, yardage and TDs at N.Y. Jets, Nov. 3... Caught five passes for 59 yards vs. Dallas, Nov. 10...Started and caught teamleading six passes for 41 yards vs. San Francisco, Nov. 17...Started and led team in receiving, catching five passes for 100 yards, including a 44-yard TD at Atlanta, Nov. 21. With sixth 100-yard receiving game of season, tied franchise record and NFL single-season mark for a tight end (Tony Gonzalez – 2000, 04)...Led team in receiving with 42 yards, while hauling in a TD to set then-team-mark with 12 scores at Seattle, Dec. 2...Had six receptions for 58 yards with two TDs, surpassing the 1,000 yards receiving mark for second time in three seasons vs. Carolina, Dec. 8... Started and tied for team receiving lead with five grabs for 73 yards, including a five-yard TD at Carolina, Dec. 22... Started and caught five passes for 71 yards and a TD vs. Tampa Bay, Dec. 29...In two postseason contests with one start, recorded four receptions for 52 yards (13.0 avg.). **2012** – Played in 15 games with nine starts and led team in receiving with 85 receptions for 982 yards with nine TDs. Third on team in receiving yardage and second in TD receptions. Tied for 13th in the NFL in receiving, third at his position. Among tight ends, yardage total ranked second and touchdown total tied for second. With at least one touchdown in the first three games, carrying over from the last three contests of 2011, Graham's six-game streak of touchdown receptions set a team record, while he tied for the longest streak in touchdowns. The six-game touchdown reception streak tied for second-longest among TEs since the 1970 AFL-NFL merger. 2012 - Vs. Washington, Sept. 9, started and tied for team-lead with six receptions for 85 yards (14.2 avg.) with a TD...Started at Carolina, Sept. 16 and caught seven passes for 71 yards with a TD...Started and hauled in four receptions for 16 yards with a TD vs. Kansas City, Sept. 23...Made seven receptions for 76 yards at Green Bay, Sept. 30...Inactive (ankle) at Tampa Bay, Oct. 21...At Denver, Oct. 28, made five receptions for 63 yards with a TD...Vs. Philadelphia, Nov. 5, led team with eight receptions for 72 yards and a TD...Most explosive game of career to date vs. Atlanta, Nov. 11, when he caught seven passes for 146 yards (20.9 avg.) and tied career-best with two TDs. Yardage total highest by Saints TE in a game. Named NFC Offensive Player of the Week for first time...Started and led team in receptions with six catches for 29 yards and a TD at Oakland, Nov. 18... Caught four passes for 59 yards (14.8 avg.) at Atlanta, Nov. 29...Finished with five receptions for 56 yards at N.Y. Giants, Dec. 9...Started and recorded five receptions for 69 yards (13.8 avg.) vs. Tampa Bay, Dec. 16...Hauled in seven passes for 88 yards at Dallas, Dec. 23, but his biggest play was when he recovered a fumble by Margues Colston in overtime that set up the game-winning field goal...In finale vs. Carolina, Dec. 30, led team in receiving with nine catches for 115 yards and a TD. 2011 – Enjoyed the most

prolific season by a TE in franchise history to date in all categories. Played in all 16 games with 11 starts, leading team in catches, yardage and scoring grabs with a thenclub record 99 receptions for 1,310 yards (13.2 avg.) with 11 touchdowns as he was selected a Pro Bowl starter, second-team AP All-Pro and the team winner of the Ed Block Courage Award. Receiving touchdown total was tied for first in club record books at the time. Yardage total ranked fourth. Yardage total was ranked second all-time in NFL history for tight ends, while receptions total tied for third and scoring grab total was then tied for eighth. Also set team record for a tight end with seven or more receptions in seven games and at least six in 10 contests and set a club mark for all Saints by having at least 50 yards receiving in 14 games (now tied with Michael Thomas-2019). Contributed to an offense that produced an NFL-record 7,474 net yards and club record 416 first downs...In postseason, finished with 12 receptions for 158 yards (16.6 avg.) with a team-best three TDs...In NFL opener at Green Bay, Sept. 8, had four receptions for 56 yards, including a fourth quarter five-yard TD grab...Finished with six receptions for 79 yards (13.2 avg.) in home opener vs. Chicago, Sept. 18...Had first career 100-yard game, when he finished with four grabs for a team-best 100 yards (25.0 avg.) with a TD vs. Houston, Sept. 25. Fourth quarter 27-yard scoring grab ignited a 23-point fourth quarter...Set careerhighs in catches (has equaled four additional times), yardage (since broken) and receiving long at Jacksonville, Oct. 2, when he grabbed ten balls for 132 yards (13.2 avg.), including a 59-yard grab, with one TD...Became first Saints TE to have three straight 100-yard games when he led New Orleans in receiving and yardage with eight grabs for 129 yards at Carolina, Oct. 9... Became the first Saint and only the second TE since the 1970 AFL-NFL merger to have four straight games of 100 yards receiving when he had seven grabs for a game-high 124 yards at Tampa Bay, Oct. 16. This capped a four-game period where Graham had 29 receptions for 485 yards with two TDs...Caught two TDs as part of six receptions for 54 yards vs. Indianapolis, Oct. 23, his second career multiple-TD game...Finished with seven receptions for 82 yards, including a second quarter 21-yard scoring grab at Atlanta, Nov. 13...Had second two-TD performance of the season and third of his career to date as he tied for the team lead with eight catches for 84 yards vs. N.Y. Giants, Nov. 28...Caught eight passes for 89 yards on Sunday night vs. Detroit, Dec. 4, to become the first Saints tight end to surpass 1,000 yards receiving... Shook off an early fumble to record seven receptions for 70 yards with a second quarter one-yard TD at Minnesota, Dec. 18...Had four receptions for 42 yards, including a second quarter nine-yard TD near the end of the first half to give New Orleans a 21-10 halftime lead vs. Atlanta, Dec. 26. It was the tenth TD grab of the season for Graham, giving him the club record for a tight end...Vs. Carolina, 1/1/12, Graham had eight receptions for 97 yards and a TD. For a brief moment, Graham held the NFL record for receiving yards in a season by a TE (1,310) before New England's Rob Gronkowski caught a 23-yard pass in the final two minutes at Buffalo to up his season total to 1,327.

CONTINUED FROM PREVIOUS PAGE-JIMMY GRAHAM

2011 (Cont.) - In NFL postseason debut in the NFC Wild Card Playoff victory vs. Detroit, third quarter three-yard TD grab opened up a 24-14 lead. Tied for team lead in receiving with seven catches for 55 yards. Reception total was the highest by a Saints tight end in a postseason contest... ham finished with five receptions for 103 yards with two TDs, the latter two being franchise playoff records for a tight end. Graham's 66-yard fourth guarter scoring reception, the longest for a Saints tight end in a postseason contest, had given New Orleans a lead with under two minutes left...In the Pro Bowl, finished with five receptions for 74 yards, including a second quarter two-yard touchdown pass from Drew Brees. 2010 - Appeared in 15 games with five starts and had 31 receptions for 356 yards with five touchdowns...Added a three-yard rush and a special teams tackle...Reception and yardage total third all-time among Saints rookie tight ends and receiving touchdown total second...Caught four of his touchdowns in a three-week span from weeks 15-17...Recorded one special teams stop and made an athletic play to save a ball on a punt from going out of bounds that was recovered by LS Jason Kyle to set up a touchdown vs. Atlanta, Sept. 26...Converted a third HEIGHT: 6-4 WEIGHT: 277 down with a three-yard rush vs. Carolina, Oct. 3...Made first career start in two-tight end set at Arizona, Oct. 10... Made first career catch, an 11-yard grab at Tampa Bay, Oct. 17...Caught four passes for 38 yards and recovered a fumble on a Saints punt return and advanced ball 20 yards vs. Cleveland, Oct. 24...Started and had three receptions for 49 yards, including his first career touchdown, a 19-yard NFL CAREER - Phillips was originally signed by the Jets grab, at Carolina, Nov. 7 field goal...Filled in for an injured Jeremy Shockey and had five receptions for 72 yards vs. Seattle, Nov. 21...Caught three passes for 72 yards, including a career-long 52-yard grab to set up a field goal 23 stops for loss and a pass defense. In 2019, snared a before halftime at Cincinnati, Dec. 5...Had five receptions roster spot and played in 15 games with four starts. He recfor 29 yards, including 18-yard and one-yard touchdown grabs in first multiple-score game at Baltimore, Dec. 19... Started in three-TE set and had game-winning six-yard touchdown with 3:24 left on Monday night at Atlanta, Dec. 27...Started and had two receptions for 15 yards, including a four-yard touchdown in regular season finale vs. Tampa Bay, 1/2/11, before departing with a season-ending ankle Activated by the Jets off Reserve/Non-Football Injury injury.

COLLEGE — Appeared in 13 games with one start in a multiple-TD set in only season of college football and made 17 receptions for 213 yards (12.5 avg.) with five touchdowns...Appeared in 120 games with 39 starts for basketball team as a four-year letterwinner and averaged 4.2 points per game and 4.2 rebounds per game, while his 104 blocked shots ranked eighth in school history when he fin-

ished his career...Two-time Academic All-ACC...Earned business degree with a double major in marketing and management.

PERSONAL – Attended Charis Preparatory (Goldsboro, N.C.) Academy, where he played basketball, football, baseball and tennis...On the hardwood, earned All-American In the NFC Divisional playoff loss at San Francisco, Gra-honorable mention from Street & Smith Magazine, in addition to garnering All-State and conference and team Most Valuable Player honors...As a senior, averaged 20.7 points, 13.8 rebounds and 4.6 blocks per game...During his junior season, grabbed 15.1 rebounds and scored an average of 18.2 points per game...Earned his pilot's license in 2012; has earned several ratings and flies aerobatics, seaplanes and helicopters...The only two NFL games Graham had ever attended prior to being drafted by the Saints was a 2008 New Orleans-Oakland contest at the Superdome and Super Bowl XLIV...A former foster child, has provided both financial and in-person support to Boys Town Louisiana...Supported Second Harvest Food Bank of Greater New Orleans and the Toys for Tots program.

91 KYLE PHILLIPS DE

COLLEGE: TENNESSEE

JOINED SAINTS: FA-23

NFL EXPERIENCE: 4

BORN: 10/20/95

as a rookie free agent in 2019, out of Tennessee. Nashville native played in 29 games with eight starts for Jets (2019-21) and has career totals of 68 tackles (44 solo), 2.5 sacks, orded 42 tackles, including a team-leading 18 for loss (coaches stats) to go with 1.5 sacks. In 2021, Returned to action from a season-ending ankle injury in 2020 and finished with 15 tackles, one sack and two stops for loss in 2021.

CAREER TRANSACTIONS – Signed by Saints, 7/31/23; (COVID-19), 1/6/22; Placed by the Jets on Reserve/Non-Football Injury (COVID-19), 1/2/22; Activated off PUP, 11/17/21; Placed by the Jets on PUP, 8/31/21; Placed by the Jets on Injured Reserve (ankle), 10/28/20; Signed by New York Jets as undrafted free agent, 5/10/19.

CONTINUED ON NEXT PAGE

CONTINUED FROM PREVIOUS PAGE-KYLE PHILLIPS

2021 – Appeared in seven games for Jets with one start, recording 15 tackles with a stop for loss and a sack...

Dropped Taysom Hill for a nine-yard loss vs. New Orleans, Dec. 12, to go with three tackles (two solo). 2020 – Appeared in seven games for Jets, recording 11 tackles with three stops for loss. Week Seven ankle injury sidelined Phillips for rest of season. 2019 – Appeared in 15 games for the Jets with four starts, recording 42 tackles (31 solo), 1.5 sacks and a pass defense. Became one of two undrafted rookies to start at least four games for Jets. Had teamleading 18 tackles for loss.

COLLEGE – In his four years at Tennessee, Phillips appeared in 41 games with 21 starts on the defensive line and recorded 114 total tackles, including 16 for loss, 8.0 sacks, nine passes defensed, one interception returned for a touchdown and one forced and recovered fumble during that time...As senior (2018), posted career-best 56 tackles and finished second on team in sacks (five) and tackles for loss (eight) after appearing in all 12 games and added four passes defensed, a forced fumble, a recovered fumble and a blocked kick...Three-time Academic All-SEC selection was named a semifinalist for the second annual Jason Witten Collegiate Man of the Year Award following his senior year, presented to a Division I football player that demonstrates leadership, sportsmanship and integrity on and off the field. Additionally, Phillips took part in a 13-day study abroad trip to Vietnam after he was inducted into the 2016-17 VOLeaders Academy Class...Graduated with a degree in Communication Studies.

PERSONAL – Attended Hillsboro (Nashville, Tenn.) HS, where as a senior he recorded 58 tackles (22.5 for loss) with 13 sacks and was named All-Midstate as well as one of *The Tennessean...*Four-star recruit and played in the 2015 All-American Bowl...Mother, Theresa, served as athletic director of Tennessee State from 2002-19, previously serving as their women's basketball coach from 1989-2000 after a playing career at Vanderbilt...In his time with Jets, Was selected by the Jets equipment staff as the 2019 Bill Hampton Award winner, which is given annually to a Jets rookie who displays the most friendly, courteous, and neat behavior in the locker room.

59 MONTY RICE LB

HEIGHT:6-0 WEIGHT:233

COLLEGE: GEORGIA

JOINED SAINTS: WAI-23 (TEN.)

NFL EXPERIENCE: 4

BORN: 1/8/99

NFL CAREER – Rice was originally drafted in the third round (92nd overall) by the Tennessee Titans in the 2021 NFL Draft. He appeared in 35 games with 10 starts for the Titans (2021-23) and has career totals of 128 tackles (70 solo), five tackles for loss, and two passes defended.

CAREER TRANSACTIONS – Awarded off waivers by New Orleans, 12/6/23. Waived by Tennessee, 12/5/23. Activated from Injured Reserve by Tennessee, 10/8/22; Placed on Injured Reserve by Tennessee, 8/24/22; Reinstated from Reserve/COVID-19 by Tennessee, 1/10/22; Placed on Reserve/COVID-19 by Tennessee, 1/4/22; Placed on Injured Reserve by Tennessee, 11/30/21; Signed a four year contract with the Titans, 7/26/21. Drafted in the third round (92nd overall) by the Titans, 4/30/21.

2023- Appeared in 12 games totaling 17 tackles, including a team-high nine special teams stops. Led the team with a career-best three special teams tackles at Pittsburgh, Nov. 2. Played linebacker and finished with a team leading eight tackles and a stop for loss at Jacksonville, Nov. 19... 2022 - Played in 13 games with six starts at linebacker, finishing fourth on the team in tackles with a career-high 63, four tackles for loss, and three special teams stops. Missed first four games before making his debut Oct. 9 at Washington. Started at linebacker and totaled 12 stops and a tackle for loss against Jacksonville, Dec. 11. Led the team with a career-best 13 tackles, stop for loss, and two quarterback pressures. 2021- Appeared in 10 games with four starts at linebacker as a rookie and registered 30 tackles and six special teams stops. Made his first career start at Indianapolis and posted seven tackles and a pass defensed, Oct. 10. Led the team with 10 tackles against New Orleans, Nov. 14.

COLLEGE – In four seasons at Georgia (2017-20), Rice appeared in 47 games with 28 starts, totaling 219 tackles, 10.5 stops for loss, two sacks, five passes defended, three forced fumbles and a fumble recovery returned for a touchdown. As a senior, he was a finalist for the Butkus Award, given to the nation's best linebacker. Earned All-SEC first-team honors by the Associated Press and All- America second-team recognition by the Athletic. As a junior, led Georgia in tackles with 89 while adding 14 pressures and three tackles for loss...Majored in sociology.

PERSONAL – A Native of Huntsville, Rice attended James Clemens High School where he earned Alabama Sports Writers Association Class 7A first team defense recognition. Posted 137 tackles and four interceptions, a blocked punt for touchdown, and three offensive touchdowns as a senior. Rated a four-star prospect and no. 9 inside linebacker in the country on his way to a scholarship from the University of Georgia.

NEW ORLEANS SAINTS AL	PHARE	TICAL	ROST	ER (as of 1	/1/24)		
No. Name	Pos.	Ht.	Wt.	Born	Exp.	College	H.S. Hometown
24 Abram, Johnathan	S .	6-0	205	10/25/96	5	Mississippi State	Columbia, Miss.
29 Adebo, Paulson	СВ	6-1	192	7/3/99	3	Stanford	Mansfield, Texas
0 Amadi, Ugo	S	5-9	201	5/16/97	5	Oregon	Nashville, Tenn.
53 Baun, Zack 5 Bowden Jr., Lynn	LB WR	6-3 6-1	225 204	12/30/96 10/14/97	4 3	Wisconsin Kentucky	Brown Deer, Wis. Warren, Ohio
90 Bresee, Bryan	DT	6-5	305	10/6/01	R	Clemson	Damascus, Md.
4 Carr, Derek	QB	6-3	215	3/28/91	10	Fresno State	Bakersfield, Calif.
11 Dantzler Sr., Cameron 56 Davis, Demario	DB LB	6-2 6-2	188 248	9/3/98 1/11/89	4 12	Mississippi State Arkansas State	Hammond, La. Brandon, Miss.
77 Erving, Cameron	T	6-5	315	8/23/92	9	Florida State	Norman Park, Ga.
55 Foskey, Isaiah	DE	6-5	265	10/30/00	R	Notre Dame	Concord, Calif.
73 Garcia, Max 80 Graham, Jimmy	G TE	6-4 6-7	309 265	11/9/91 10/24/86	9 13	Florida Miami (Fla.)	Norcross, Ga. Goldsboro, N.C.
96 Granderson, Carl	DE	6-5	261	12/18/96	5	Wyoming	Sacramento, Calif.
48 Gray, J.T.	DB	6-0	202	1/18/96	6	Mississippi State	Clarksdale, Miss.
19 Grupe, Blake 3 Haener, Jake	K QB	5-7 6-1	156 200	11/5/98 3/10/99	R R	Notre Dame Fresno State	Sedalia, Mo. Danville, Calif.
39 Hedley, Lou	P	6-4	220	6/27/93	R	Miami (Fla.)	Mandurah, Au.
7 Hill, Taysom	QB	6-2	221	8/23/90	7	Brigham Young	Pocatello, Idaho
31 Howden, Jordan	DB	6-0	209	5/14/00	R	Minnesota	San Diego, Calif.
74 Hurst, James 52 Jackson, D'Marco	OL LB	6-5 6-1	310 233	12/17/91 7/20/98	10 2	North Carolina Appalachian State	Plainfield, Ind. Spartanburg, S.C.
83 Johnson, Juwan	TE	6-4	231	9/13/96	4	Oregon	Glassboro, N.J.
28 Johnson Jr., Lonnie	СВ	6-2	213	11/4/95	5	Kentucky	Gary, Ind.
94 Jordan, Cameron 41 Kamara, Alvin	DE RB	6-4 5-10	287 215	7/10/89 7/25/95	13 7	California Tennessee	Chandler, Ariz. Atlanta, Ga.
18 Kirkwood, Keith	WR	6-3	210	12/26/94	4	Temple	Neptune Township, N.J.
92 Kpassagnon, Tanoh	DE	6-7	289	6/14/94	7	Villanova	Ambler, Pa.
32 Mathieu, Tyrann 78 McCoy, Erik	S C/G	5-9 6-4	190 303	5/13/92 8/27/97	11 5	LSU Texas A&M	New Orleans, La. Lufkin, Texas
25 Miller, Kendre	RB	6-0	220	6/11/02	R	TCU	Mount Enterprise, Texas
87 Moreau, Foster	TE	6-4	250	5/6/97	5	LSU	New Orleans, La.
54 Mustipher, P.J.	DT WR	6-4	315	11/10/99	R	Penn State	Owings Mills, Md.
12 Olave, Chris 75 Peat, Andrus	G/T	6-0 6-7	187 316	6/27/00 11/4/93	2 9	Ohio State Stanford	San Marcos, Calif. Tempe, Ariz
70 Penning, Trevor	T	6-7	325	5/15/99	2	Northern Iowa	Mason City, Iowa
17 Perry, A.T.	WR	6-5	205	10/26/99	R	Wake Forest	Lake Worth, Fla.
91 Phillips, Kyle 46 Prentice, Adam	DE FB	6-4 6-0	277 245	5/5/97 1/16/97	4 3	Tennessee South Carolina	Nashville, Tenn. Clovis, Calif.
59 Rice, Monty	LB	6-0	233	1/8/1999	3	Georgia	Huntsville, Ala.
51 Ruiz, Cesar	C/G	6-4	316	6/14/99	4	Michigan	Camden, N.J.
99 Saunders, Khalen	DT LB	6-0	324	8/9/96	5 1	Western Illinois	St. Louis, Mo.
45 Sewell, Nephi 22 Shaheed, Rashid	WR/RS	6-0 6-0	228 180	12/19/98 8/31/98	2	Utah Weber State	St. George, Utah San Diego, Calif.
93 Shepherd, Nathan	DT	6-4	315	10/9/93	6	Fort Hays State	Ajax, Ontario, Canada
42 Summers, Ty	LB	6-1	241	12/31/95 12/3/98	5 2	TCU	San Antonio, Texas
1 Taylor, Alontae 20 Werner, Pete	CB LB	6-1 6-3	199 242	6/5/98	3	Tennessee Ohio State	Manchester, Tenn. Indianapolis, Ind.
21 Williams, Jamaal	RB	6-0	224	4/3/95	7	Brigham Young	Fontana, Calif.
2 Winston, Jameis	QB LS	6-4 6-3	231 255	1/6/94	9 7	Florida State Southern Methodist	Hueytown, Ala. Rowlett, Texas
49 Wood, Zach 27 Yiadom, Isaac	CB	6-1	188	1/10/93 2/20/96	6	Boston College	Worcester, Mass.
67 Young, Landon	Т	6-7	321	8/21/97	3	Kentucky	Lexington, Ky.
Players on Active Roster: (53)							
Practice Squad: (15)		0.5	06:	0.10=10.5		-	w
10 Callaway, Marquez 88 Davis, Shaq	WR WR	6-2 6-5	204 215	3/27/98 2/8/00	4 R	Tennessee South Carolina State	Warner Robins, Ga. Summerville, S.C.
68 Evans II, Mark	OL	6-4	295	10/11/99	R	Arkansas Pine Bluff	Houston, Texas
95 Heflin, Jack	DT	6-3	304	3/8/98	2	lowa	Prophetstown, III.
30 Hicks, Faion 89 Hudson, Tommy	DB TE	5-10 6-5	192 255	9/2/98 2/22/97	1 2	Wisconsin Arizona State	Pembroke Pines, Fla. San Jose, Calif.
86 Jacobson, Michael	TE	6-7	244	4/4/97	1	Iowa State	Waukee, Iowa
38 Jean-Charles, Shemar	DB	5-10	184	6/20/98	3	Appalachian State	Miramar, Fla.
85 Kirklin, Jontre 62 Kraemer, Tommy	WR G	6-0 6-6	184 316	10/9/98 4/16/98	1 3	LSU Notre Dame	Lutcher, La. Cincinnati, Ohio
57 Lalos, Niko	DE	6-5	269	6/25/97	2	Dartmouth	Akron, Ohio
33 Mims, Jordan	RB	6-0	205	6/16/99	R	Fresno State	Atherton, Calif.
58 Orji, Anfernee 76 Penisini, John	LB NT	6-2 6-2	230 325	10/6/00 5/31/97	R 3	Vanderbilt Utah	Rockwall, Texas West Jordan, Utah
26 Robinson, James	RB	5-9	219	8/9/98	4	Illinois State	Rockford, III.
Reserve/Injured: (10)	DF		06-	4146155	_		W.F
26 Benjamin, Eno 50 Dowell, Andrew	RB LB	5-9 6-1	207 225	4/13/99 11/16/96	3 4	Arizona State Michigan State	Wylie, Texas Lakewood, Ohio
23 Lattimore, Marshon	CB	6-0	192	5/20/96	7	Ohio State	Cleveland, Ohio
6 Maye, Marcus	S	6-0	207	3/9/93	7	Florida	Melbourne, Fla.
71 Ramczyk, Ryan	T DL	6-6	314 290	4/22/94	7 4	Wisconsin Texas	Stevens Point, Wis.
97 Roach, Malcolm 64 Saldiveri, Nick	OL	6-3 6-6	316	6/9/98 8/14/00	4 R	Old Dominion	Baton Rouge, La. Monroe. N.C.
13 Thomas, Michael	WR	6-3	212	3/3/93	8	Ohio State	Woodland Hills, Calif.
98 Turner, Payton 59 Turner, Trai	DE G	6-6 6-3	270 320	1/7/99 6/14/93	3 9	Houston LSU	Houston, Texas New Orleans, La.
Practice Squad Injured: (1)	J	J-J	520	JI 1713J	J	200	now Oncario, La.
43 Connelly, Ryan	LB	6-2	234	10/3/95	4	Wisconsin	Eden Prairie, Minn.

HEAD COACH: DENNIS ALLEN. Assistants: Clancy Barone (Tight Ends), Bob Bicknell (Senior Offensive Assistant), Kodi Burns (Wide Receivers), Kevin Carberry (Assistant Offensive Line), Pete Carmichael (Offensive Coordinator), Ronald Curry (Passing Game Coordinator)/Quarterbacks), Jahri Evans (Offensive Assistant), Phil Galiano (Assistant Special Teams), Matt Giordano (Defensive Assistant), Peter Giunta (Senior Defensive Assistant), Todd Grantham (Defensive Line), Adam Gristick (Defensive Assistant), Michael Hodges (Linebackers), Doug Marrone (Offensive Line), Mike Martinez (Assistant to the Head Coach), Kevin Petry (Offensive Assistant), Darren Rizzi (Assistant Head Coach/Special Teams Coordinator), Marcus Robertson (Secondary), Joel Thomas (Running Backs), Jordan Traylor (Offensive Assistant), D.J. Williams (Offensive Assistant), Joe Woods (Defensive Coordinator), Brian Young (Pass Rush Specialist).

NEW ORLEANS SAINTS NU	IMERIC	AL RO	STER	(as.c	of 1/2	1/24)						
No. Name	Pos.	Ht.	Wt.			College	H.S. Hometown	How Acquired	GP	GS	DNP	IA
0 Ugo Amadi	S	5-9	201	26	5	Oregon	Nashville, Tenn.	FA-23	16	0	0	0
1 Alontae Taylor	СВ	6-1	199	25	2	Tennessee	Manchester, Tenn.	D2-22	16	12	0	0
2 Jameis Winston 3 Jake Haener	QB QB	6-4 6-1	231 200	30 24	9 R	Florida State Fresno State	Hueytown, Ala. Danville, Calif.	UFA-20 (TB) D4b-23	6 0	0	10 0	9
4 Derek Carr	QB	6-3	215	32	10	Fresno State	Bakersfield, Calif.	FA-23	16	16	0	0
5 Lynn Bowden Jr.	WR	6-1	204	26	3	Kentucky	Warren, Ohio	FA-23	14	3	0	1
7 Taysom Hill	QB	6-2	221	33	7	Brigham Young	Pocatello, Idaho	WAI-17 (GB)	15	6	0	1
11 Cameron Dantzler Sr.	DB	6-2	188	25	4	Mississippi State	Hammond, La.	FA-23	2	0	2	4
12 Chris Olave 17 A.T. Perrv	WR WR	6-0 6-5	187 205	23 24	2 R	Ohio State Wake Forest	San Marcos, Calif. Lake Worth, Fla.	D1a-22 D6-23	15 9	11 3	0	1 7
18 Keith Kirkwood	WR	6-3	210	29	4	Temple	Neptune Township, N.J.	FA-22	13	4	0	2
19 Blake Grupe	K	5-7	156	25	R	Notre Dame	Sedalia, Mo.	FA-23	16	0	0	0
20 Pete Werner	LB	6-3	242	25	3	Ohio State	Indianapolis, Ind.	D2-21	15	15	0	1
21 Jamaal Williams 22 Rashid Shaheed	RB WR/RS	6-0	224 180	28 25	7 2	Brigham Young Weber State	Fontana, Calif. San Diego, Calif.	UFA-23 (DET) FA-22	12 14	4 9	0	0
24 Johnathan Abram	S	6-0	205	27	5	Mississippi State	Columbia, Miss.	UFA-23 (SEA)	8	2	0	0
25 Kendre Miller	RB	6-0	220	21	R	TCU	Mount Enterprise, Texas	D3-23	7	0	0	9
27 Isaac Yiadom	CB	6-1	188	27	6	Boston College	Worcester, Mass.	FA-22	16	6	0	0
28 Lonnie Johnson Jr.	СВ	6-2	213	28	5	Kentucky	Gary, Ind.	UFA-23 (TEN)	12	0	0	4
29 Paulson Adebo	CB DB	6-1	192	24 23	3 R	Stanford Minnesota	Mansfield, Texas	D3-21	14	14 7	0	2 1
31 Jordan Howden 32 Tyrann Mathieu	S	6-0 5-9	209 190	23 31	11	LSU	San Diego, Calif. New Orleans, La.	D5-23 UFA-22 (KC)	15 16	16	0	0
39 Lou Hedley	P	6-4	220	30	R	Miami (Fla.)	Mandurah, Au.	FA-23	16	0	0	0
41 Alvin Kamara	RB	5-10	215	28	7	Tennessee	Atlanta, Ga.	D3a-17	13	12	0	0
42 Ty Summers	LB	6-1	241	28	5	TCU	San Antonio, Texas	FA-22	14	0	0	1
45 Nephi Sewell 46 Adam Prentice	LB FB	6-0 6-0	228 245	25 26	1	Utah South Carolina	St. George, Utah Clovis, Calif.	FA-22 WAI-21 (DEN)	16 12	0 1	0	0
48 J.T. Gray	DB	6-0	202	27	6	Mississippi State	Clarksdale, Miss.	FA-18	13	0	0	3
49 Zach Wood	LS	6-3	255	30	7	Southern Methodist	Rowlett, Texas	FA-17	16	0	0	0
51 Cesar Ruiz	C/G	6-4	316	24	4	Michigan	Camden, N.J.	D1-20	15	15	0	1
52 D'Marco Jackson 53 Zack Baun	LB LB	6'1 6-3	233 225	25 27	2 4	Appalachian State Wisconsin	Spartanburg, S.C.	D5-22 D3a-20	16 16	0 7	0	0
54 P.J. Mustipher	DT	6-4	315	24	R	Penn State	Brown Deer, Wis. Owings Mills, Md.	FA-23	3	0	0	1
55 Isaiah Foskey	DE	6-5	265	23	R	Notre Dame	Concord, Calif.	D2-23	9	0	0	7
56 Demario Davis	LB	6-2	248	34	12	Arkansas State	Brandon, Miss.	UFA-18 (NYJ)	16	16	0	0
59 Monty Rice	LB	6-0	233	25	3	Georgia	Huntsville, Ala.	WAI-23 (TEN)	0	0	0	4
67 Landon Young 70 Trevor Penning	T T	6-7 6-7	321 325	26 24	3 2	Kentucky Northern Iowa	Lexington, Ky. Mason City, Iowa	D6-21 D1b-22	13 16	4 5	0	3
73 Max Garcia	Ġ	6-4	309	32	9	Florida	Norcross, Ga.	FA-23	16	2	0	0
74 James Hurst	OL	6-5	310	32	10	North Carolina	Plainfield, Ind.	FA-20	14	14	0	2
75 Andrus Peat	G/T	6-7	316	30	9	Stanford	Tempe, Ariz.	D1a-15	15	11	0	1
77 Cameron Erving	Т	6-5	315	31	9	Florida State	Norman Parl, Ga.	FA-23	2	1	2	0
78 Erik McCoy	C/G	6-4 6-7	303	26 37	5	Texas A&M	Lufkin, Texas	D2-19	16	16 0	0	0 4
80 Jimmy Graham 83 Juwan Johnson	TE TE	6- <i>1</i>	265 231	37 27	13 4	Miami (Fla.) Oregon	Goldsboro, N.C. Glassboro, N.J.	FA-23 FA-20	12 12	10	1	3
87 Foster Moreau	TE	6-4	250	26	5	LSU	New Orleans, La.	FA-23	14	11	0	2
90 Bryan Bresee	DT	6-5	305	22	R	Clemson	Damascus, Md.	D1-23	16	1	0	0
91 Kyle Phillips	DE	6-4	277	26	4	Tennessee	Nashville, Tenn.	FA-23	5	0	1	9
92 Tanoh Kpassagnon 93 Nathan Shepherd	DE DT	6-7 6-4	289 315	29 30	7 6	Villanova Fort Hays State	Ambler, Pa. Ajax, Ontario, Canada	UFA-21 (KC) UFA-23 (NYJ)	16 16	0 16	0	0
94 Cameron Jordan	DE	6-4	287	34	13	California	Chandler, Ariz.	D1a-11	16	16	0	0
96 Carl Granderson	DE	6-5	261	27	5	Wyoming	Sacramento, Calif.	FA-19	16	16	0	0
99 Khalen Saunders	DT	6-0	324	27	5	Western Illinois	St. Louis, Mo.	UFA-23 (KC)	16	16	0	0
Players on Active Roster: (53)												
Practice Squad: (15)						_						
10 Marquez Callaway	WR	6-2	204	25	4	Tennessee	Warner Robins, Ga.	FA-23	3	0	0	0
26 James Robinson 30 Faion Hicks	RB DB	5-9 5-10	219 192	25 25	4 1	Illinois State Wisconsin	Rockford, III. Pembroke Pines, Fla.	FA-23 FA-23	0	0	0	0
33 Jordan Mims	RB	6-0	205	24	R	Fresno State	Atherton, Calif.	FA-23	1	0	0	0
38 Shemar Jean-Charles	DB	5-10	184	25	3	Appalachian State	Miramar, Fla.	FA-23	2	0	0	0
57 Niko Lalos	DE	6-5	269	26	2	Dartmouth	Akron, Ohio	FA-23	0	0	0	0
58 Anfernee Orji 62 Tommy Kraemer	LB G	6-2 6-6	230 316	23 25	R 3	Vanderbilt Notre Dame	Rockwall, Texas Cincinnati, Ohio	FA-23 FA-23	0	0	0	0
68 Mark Evans II	OL	6-4	295	24	R	Arkansas Pine Bluff	Houston, Texas	FA-23	0	0	0	0
76 John Penisini	NT	6-2	325	26	3	Utah	West Jordan, Utah	FA-23	0	0	0	0
85 Jontre Kirklin	WR	6-0	184	25	1	LSU Laura Stata	Lutcher, La.	FA-23	0	0	0	0
86 Michael Jacobson 88 Shaq Davis	TE WR	6-7 6-5	244 215	26 23	1 R	Iowa State South Carolina State	Waukee, Iowa Summerville, S.C.	FA-23 FA-23	0	0	0	0
89 Tommy Hudson	TE	6-5	255	26	2	Arizona State	San Jose, Calif.	FA-23 FA-23	0	0	0	0
95 Jack Heflin	DT	6-3	304	25	2	lowa	Prophetstown, III.	FA-23	1	0	0	0
Reserve/Injured: (10) 6 Marcus Maye	S	6-0	207	30	7	Florida	Melbourne, Fla.	UFA-22 (NYJ)	7	7	1	1
13 Michael Thomas	WR	6-3	212	30	8	Ohio State	Woodland Hills, Calif.	D2a-16	10	7	0	0
23 Marshon Lattimore	СВ	6-0	192	27	7	Ohio State	Cleveland, Ohio	D1a-17	10	10	0	0
26 Eno Benjamin	RB	5-9	207	24	3	Arizona State	Wylie, Texas	WAI-22 (HOU)	0	0	0	0
50 Andrew Dowell	LB	6-1	225	27	4	Michigan State	Lakewood, Ohio	FA-19	0	0	0	0
59 Trai Turner 64 Nick Saldiveri	G OL	6-3 6-6	320 316	30 23	9 R	LSU Old Dominion	New Orleans, La. Monroe. N.C.	FA-23 D4a-23	0 4	0	0 1	0 7
71 Ryan Ramczyk	T	6-6	314	29	7	Wisconsin	Stevens Point, Wis.	D1b-17	12	12	0	3
97 Malcolm Roach	DL	6-3	290	25	4	Texas	Baton Rouge, La.	FA-20	12	0	0	0
98 Payton Turner	DE	6-6	270	25	3	Houston	Houston, Texas	D1-21	1	0	0	0
Practice Squad Injured: (1) 43 Ryan Connelly	LB	6-2	234	28	4	Wisconsin	Eden Prairie, Minn.	FA-23	1	0	0	0

HEAD COACH: DENNIS ALLEN. Assistants: Clancy Barone (Tight Ends), Bob Bicknell (Senior Offensive Assistant), Kodi Burns (Wide Receivers), Kevin Carberry (Assistant Offensive Line), Pete Carmichael (Offensive Coordinator), Ronald Curry (Passing Game Coordinator/Quarterbacks), Jahri Evans (Offensive Assistant), Phil Galiano (Assistant Special Teams), Matt Giordano (Defensive Assistant), Peter Giunta (Senior Defensive Assistant), Todd Grantham (Defensive Line), Adam Gristick (Defensive Assistant), Michael Hodges (Linebackers), Doug Marrone (Offensive Line), Mike Martinez (Assistant to the Head Coach), Kevin Petry (Offensive Assistant), Darren Rizzi (Assistant Head Coach/Special Teams Coordinator), Marcus Robertson (Secondary), Joel Thomas (Running Backs), Jordan Traylor (Offensive Assistant), D.J. Williams (Offensive Assistant), Joe Woods (Defensive Coordinator), Brian Young (Pass Rush Specialist).

New Orleans Saints Unofficial Depth Chart (as of 1/1/24)

OFFENSE

WR	22 Rashid Shaheed	17 <u>A.T. Perry</u>		
LT	75 Andrus Peat	70 Trevor Penning		
LG	74 James Hurst			
С	78 Erik McCoy	73 Max Garcia		
RG	51 Cesar Ruiz			
RT	67 Landon Young	77 Cameron Irving		
TE	83 Juwan Johnson	87 Foster Moreau	80 Jimmy Graham	
WR	12 Chris Olave	18 Keith Kirkwood	5 Lynn Bowden Jr.	
QB	4 Derek Carr	2 Jameis Winston	7 Taysom Hill	3 <u>Jake Haener</u>
RB	41 Alvin Kamara	21 Jamaal Williams	25 <u>Kendre Miller</u>	
FB	46 Adam Prentice			
DEFENSE				
RDE	96 Carl Granderson	55 <u>Isaiah Foskey</u>	91 Kyle Phillips	
DT	99 Khalen Saunders	54 P.J. Mustipher		
DT	93 Nathan Shepherd	90 Bryan Bresee		
LDE	94 Cameron Jordan	92 Tanoh Kpassagnon		
WILL	20 Pete Werner	45 Nephi Sewell		
MLB	56 Demario Davis	52 D'Marco Jackson	59 Monty Rice	
SAM	53 Zack Baun	42 Ty Summers		
LCB	29 Paulson Adebo			
SS	31 <u>Jordan Howden</u>	48 J.T. Gray	24 Johnathan Abram	
FS	32 Tyrann Mathieu	28 Lonnie Johnson Jr.	0 Ugo Amadi	
RCB	27 Isaac Yiadom	1 Alontae Taylor		
SPECIAL TEA	AMS			
P	39 Lou Hedley			

P 39	Lou Hedley
	Blake Grupe
KO 19	Blake Grupe
LS 49	Zach Wood
H 39	Lou Hedley
PR 22	Rashid Shaheed
KR 22	2 Rashid Shaheed

```
NEW ORLEANS SAINTS / WEEK 17 / THROUGH SUNDAY, DECEMBER 31, 2023
WON 8, LOST 8
                                                 * RUSHING
                                                                            No. Yds
                                                                                       Avg Long TD
                                        70,024
                                                                           180
                                                                                 694
                                                                                       3.9
                                                                                            17
                                                                                                  5
09/10 W 16-15
                                                 Kamara
                  Tennessee
09/18 W 20-17
                  at Carolina
                                        72,709
                                                 Hill
                                                                             75
                                                                                 350
                                                                                       4.7
                                                                                             21
                                                                                                  4
                  at Green Bay
09/24 L 17-18
                                        78,043
                                                 Williams
                                                                             92
                                                                                 280
                                                                                       3.0
                                                                                             17
                                        70,003
10/01 L 9-26
                  Tampa Bay
                                                                             28
                                                                                  83
                                                                                       3.0
                                                                                             10
                                                                                                  0
                                                 Miller
10/08 W 34- 0
                  at New England
                                        64,628
                                                                             21
                                                                                  70
                                                                                       3.3
                                                                                             19
                                                                                                  2
                                                 Jones
                                                            TM
10/15 L 13-20
                  at Houston
                                        71,810
                                                                             7
                                                                                  37
                                                                                       5.3
                                                                                             12
                                                 Shaheed
                                        70,009
10/19 L 24-31
                  Jacksonville
                                                 Bowden
                                                                             4
                                                                                  34
                                                                                       8.5
                                                                                             29
                                                                                                  \cap
10/29 W 38-27
                  at Indianapolis
                                        65,427
                                                 Carr
                                                                             31
                                                                                  34
                                                                                       1.1
                                                                                             10
                                                                                                  0
11/05 W 24-17
                                                                                       6.0
                                                                                             7
                  Chicago
                                        70,006
                                                 Prentice
                                                                             2
                                                                                  12
                                                                                                  0
11/12 L 19-27
                  at Minnesota
                                        66,933
                                                 Robinson LG
                                                                              1
                                                                                   2
                                                                                       2.0
                                                                                             2
                                                                                                  \cap
                                                                              5
11/26 L 15-24
                  at Atlanta
                                        70,166
                                                 Winston
                                                                                  -6
                                                                                       -1.2
                                                                                             -1
                                                                                                  0
12/03 T. 28-33
                                                                                             29
                  Detroit
                                        70,003
                                                 TEAM
                                                                           445 1588
                                                                                       3 6
                                                                                                 11
12/10 W 28- 6
                  Carolina
                                        70,009
                                                 OPPONENTS
                                                                           437 1960
                                                                                             48
                                                                                                 10
                                                                                       4.5
12/17 W 24- 6
                  N.Y. Giants
                                        70,038
                                                 * RECEIVING
                                                                            No. Yds
                                                                                       Avg Long
                                                                                                 TD
12/21 L 22-30
                  at L.A. Rams \,
                                        73,228
                                                 Olave
                                                                             84 1067
                                                                                      12.7
                                                                                             51
                                                                                                  4
12/31 W 23-13
                  at Tampa Bay
                                        65,471
                                                                             75
                                                                                 466
                                                                                       6.2
                                                                                             25
                                                 Kamara
                                                                                                  1
                                                                             43
                                                                                 654
01/07
                  Atlanta
                                                 Shaheed
                                                                                      15.2
                                                                                             58t
                                                                                                  4
                       N.O.
                                                 Thomas
                                                                             39
                                                                                 448
                                                                                      11.5
                                                                                             31
                                                                                                  1
                                   Opp.
                           310
                                       286
TOTAL FIRST DOWNS
                                                 J. Johnson
                                                                             34
                                                                                       9.6
                           100
                                        97
                                                                             29
  Rushing
                                                 Hill
                                                                                 263
                                                                                       9.1
                                                                                             36
                                                                                                  2
  Passing
                           186
                                       156
                                                 Moreau
                                                                             2.0
                                                                                 190
                                                                                       9.5
                                                                                             23
                                                                                                  1
                            24
                                        33
                                                 Williams
                                                                            15
                                                                                 54
                                                                                       3.6
                                                                                             12
  Penalty
                                    74/215
  3rd Down: Made/Att
                        88/225
                                                                             10
                                                                                  78
                                                 Rowden
                                                                                       7.8
                                                                                             17
                                                                                                  \cap
                            39.1
                                        34.4
                                                                              9
                                                                                                  2
  3rd Down Pct.
                                                 Perrv
                                                                                 193
                                                                                      21.4
                                                                                             44
  4th Down: Made/Att
                          8/18
                                     11/25
                                                 Miller
                                                                                      12.3
                                                                                                  Ω
                                                                                 111
                                                                                             33
                                                                              6
  4th Down Pct.
                           44.4
                                       44.0
                                                 Graham
                                                                                  39
                                                                                       6.5
                                                                                             12
                                                                                                  4
POSSESSION AVG.
                         31:00
                                     29:00
                                                 Kirkwood
                                                                              5
                                                                                  37
                                                                                       7.4
                                                                                             13
TOTAL NET YARDS
                          5332
                                      5173
                                                                                       5.3
                                                                                                  0
                                                 Jones
                                                             ΤМ
                                                                              4
                                                                                  21
                                                                                             10
  Avg. Per Game
                           333.3
                                       323.3
                                                 Prentice
                                                                              2
                                                                                  12
                                                                                       6.0
                                                                                             7
                                                                                                  0
 Total Plays
                          1055
                                       994
                                                 Robinson
                                                             LG
                                                                              1
                                                                                  -2
                                                                                      -2.0
                                                                                             -2
                                                                                                  0
                           5.1
                                                 TEAM
                                                                           384 3961
                                                                                             58t
  Avg. Per Plav
                                        5.2
                                                                                      10.3
                                                                                                 2.4
                          1588
NET YARDS RUSHING
                                      1960
                                                 OPPONENTS
                                                                            308 3450
                                                                                      11.2
                                                                                             54
                                                                                                 20
  Avg. Per Game
                           99.3
                                       122.5
                                                 * INTERCEPTIONS
                                                                           No. Yds
                                                                                      Ava
                                                                                           Long
                                                                                                 TD
  Total Rushes
                           445
                                       437
                                                 Adebo
                                                                             4
                                                                                 32
                                                                                      8.0
                                                                                             27
                                                                                                  0
NET YARDS PASSING
                          3744
                                      3213
                                                 Mathieu
                                                                             3
                                                                                 48
                                                                                     16.0
                                                                                             27t
                           234.0
                                       200.8
                                                                                 5
                                                                                             5
                                                                                                  0
  Avg. Per Game
                                                Mave
                                                                             2
                                                                                      2.5
  Sacked/Yards Lost
                        32/217
                                    33/237
                                                 Baun
                                                                             1
                                                                                 10
                                                                                     10.0
                                                                                             10
                                                                                                  0
  Gross Yards
                          3961
                                     3450
                                                 Abram
                                                                                 0
                                                                                     0.0
                                                                                             0
                       578/384
  Att./Completions
                                   524/308
                                                 L. Johnson
                                                                                  0
                                                                                      0.0
                                                                                              0
                                                                                                  0
                                                                             1
  Completion Pct.
                            66.4
                                        58.8
                                                 Lattimore
                                                                             1
                                                                                  0
                                                                                      0.0
                                                                                                  0
                                                                                              0
  Had Intercepted
                            11
                                        16
                                                 Tavlor
                                                                             1
                                                                                  Ω
                                                                                      0.0
                                                                                             Ω
                                                                                                  Ω
                         71/42.8
                                    68/44.6
PUNTS/AVERAGE
                                                 Werner
                                                                             1
                                                                                  \cap
                                                                                      0.0
                                                                                              \cap
                                                                                                  \cap
                         71/39.6
                                     68/38.9
                                                                                  0
NET PUNTING AVG.
                                                 Yiadom
                                                                             1
                                                                                      0.0
                                                                                              0
                                                                                                  0
PENALTIES/YARDS
                        93/831
                                    94/700
                                                 TEAM
                                                                           16
                                                                                 95
                                                                                      5.9
                                                                                             27t
                                                                                                  1
                                     15/10
FUMBLES/BALL LOST
                          11/7
                                                 OPPONENTS
                                                                           11
                                                                               181
                                                                                     16.5
                                                                                             92t
                                                                                                  2
TOUCHDOWNS
                             38
                                        32
                                                 * PUNTING
                                                                     No. Yds Avg
                                                                                    Net TB In Lg
                                                                                                  В
                                                 Hedley
                                                                     71 3041 42.8 39.6 4 30 62 0
                             11
                                        10
  Rushing
                             24
                                        20
                                                 TEAM
                                                                     71 3041 42.8 39.6 4 30 62 0
  Passing
                             3
                                         2
                                                 OPPONENTS
                                                                     68 3036 44.6 38.9
                                                                                         1 27 63 0
  Returns
* SCORE BY PERIODS
                                                * PUNT RETURNS
                       01
                           Q2
                               Q3 Q4
                                        OT PTS
                                                                         Ret FC Yds Avg Long TD
                                                                                       14.0 76t 1
                       67 101
                               77 109
                                         0 354
                                                 Shaheed
                                                                          23 22
                                                                                  321
                       78
                          104
                               35
                                    93
                                         0 310
                                                                                   53
                                                                                        7.6
OPPONENTS
                                                 Bowden
                                                                              1
                                                                                              16
                                                                                                  0
                                    FG S
* SCORING
                TD-Ru-Pa-Rt K-PAT
                                           PTS
                                                 TEAM
                                                                           30 23
                                                                                  374
                                                                                       12.5
                                                                                              76t 1
                          0 34/34 28/35 0 118
                                                                           27 23 151
                                                                                       5.6 14
                0 0
                      0
                                                 OPPONENTS
Grupe
                                                                           No. Yds
                    5
                                         0
                                            42
                                                 * KICKOFF RETURNS
Kamara
                 6
                          0
                                                                                      Avg Long
                                                                                                 ΤЪ
                       1
Hill
                       2
                          0
                                         0
                                             36
                                                 Shaheed
                                                                           18
                                                                                384
                                                                                     21.3
                                                                                             28
                                                                                                  0
                 6
                    4
Shaheed
                    0
                       4
                                         0
                                             30
                                                 Bowden
                                                                             3
                                                                                64
                                                                                     21.3
                                                                                             28
                          1
                                                 Hill
                                                                                 18
                                                                                     18.0
                       4
                          0
                                         0
                                            26
                                                                                             18
                                                                                                  0
Olave
                 4
                    \cap
                                                                            1
                    0
                       4
                          0
                                         0
                                             24
                                                 TEAM
                                                                            22
                                                                                466
                                                                                     21.2
                                                                                             28
                                                                                                  0
Graham
                 4
                                                                               225
                                                                                     18.8
J. Johnson
                 4
                    0
                       4
                          0
                                         0
                                            24
                                                 OPPONENTS
                                                                           12
                                                                                             24
                                                                                                  0
                                                                     1-19 20-29 30-39 40-49 50+
Jones TM
                 2
                    2
                       0
                          0
                                         0
                                            12
                                                 * FIELD GOALS
                       2
                                                                                        8/10
                                                                                               6/9
Perrv
                 2
                    0
                          0
                                         0
                                             12
                                                 Grupe
                                                                     0/0 8/10
                                                                                 6/6
                                                                     0/ 0 8/10
                                                                                 6/6
                                                                                       8/10
                                                                                               6/ 9
                       0
                                         0
Jackson
                 1
                    0
                          1
                                             6
                                                 TEAM
                1
                                                                     0/ 0 10/10 8/ 8 6/10 5/ 6
Kirkwood
                    0
                       1
                          0
                                         0
                                              6
                                                 OPPONENTS
Mathieu
                 1
                    0
                       0
                          1
                                         0
                                              6
                                                 Grupe: (26G, 33G, 52G) (28G, 23G) (25G, 46N) (37G, 32G,
                          0
                                                 44G) (54G, 53G) (52N, 48G, 45G, 29N) (51N, 23G, 35G, 42G)
Moreau
                 1
                    0
                       1
                                         0
                                              6
                                                 (27G) (55G, 47N) (48G) (25G, 52G, 41G, 45G, 39G, 54N) ()
                1 0 1
                                              6
Thomas
                          0
                                         0
TEAM
                38 11 24
                          3 34/34 28/35 0 354
                                                 (29N) (50G) () (45G, 28G, 38G)
                          2 27/27 29/34 0 310 OPP: (50G,27G,31G,45G,29G)(52G,54G,36G)(38G)
                32 10 20
OPPONENTS
                                                 (51G, 28G) (48N) (24G, 22G) (43G) (20G, 42G) (40N, 31G)
2-Pt Conv: Kamara 3, Olave, TM 4-4, OPP 2-5
SACKS: Granderson 8.5, D. Davis 6.5,
                                                 (40G, 33G, 54N) (39G) (26G, 32G) (47G, 29G, 41N) (56G,
Bresee 4.5, Kpassagnon 3.5, Baun 2, Jordan 2, 40G) (20G,47N,22G,32G) ()
Shepherd 2, Howden 1, Maye 1, Taylor 1,
Foskey 0.5, Werner 0.5, TM 33, OPP 32
FUM/LOST: Carr 6/3, Baun 1/1, Hill 1/1, Prentice 1/1, Shaheed 1/1, Williams 1/0
* PASSING
                           Att Cmp Yds Cmp% Yds/Att TD TD% Int Int% Long Sack/Lost Rating
                                 353 3614
                                                              4.0 8
Carr
                           520
                                           67.9 6.95 21
                                                                       1.5
                                                                            58t 29/ 201
                                                                                             94.7
                                                                                             57.4
                                  25
                                      264
                                           53.2
                                                  5.62
                                                         2
                                                              4.3
                                                                   3
                                                                             30
Winston
                             47
                                                                       6.4
                                                                                   2/
                                                                                       13
                            11
                                       83
                                           54.5
                                                  7.55
                                                         1
                                                              9.1 0
                                                                       0.0
                                                                             44
                                                                                   1/
Hill
                                   6
                                                                                       3
                                                                                           109.3
                                                                                  32/ 217
TEAM
                           578
                                 384 3961
                                           66.4
                                                 6.85
                                                        24
                                                              4.2 11
                                                                       1.9
                                                                            58t
                                                                                             91.9
OPPONENTS
                           524
                                 308 3450
                                           58.8
                                                 6.58
                                                        20
                                                              3.8 16
                                                                       3.1
                                                                             54
                                                                                  33/ 237
```

New Orleans Saints 2023 Defensive Stats

				Regular	Defens	ive Pl	ays						Spec	ial Te	eams		N	liscella	aneou	S
Name	TKL	AST	TOT	SACK	YDS	TFL	QH	IN	PD	FF	FR	TKL	AST	FF	FR	BL	TKL	AST	FF	FR
Davis, Demario	68	44	112	6.5	38.5	10	12	0	4	1	1	0	0	0	0	0	0	0	0	0
Werner, Pete	58	31	89	0.5	4	4	1	1	1	0	2	0	0	0	0	0	0	0	0	0
Taylor, Alontae	55	19	74	1	14	5	1	1	13	1	0	0	0	0	0	0	0	0	0	0
Granderson, Carl	40	34	74	8.5	55	13	19	0	1	1	1	0	0	0	0	0	0	0	0	0
Mathieu, Tyrann	49	23	72	0	0	0	1	3	8	0	0	0	0	0	0	0	0	0	0	0
Adebo, Paulson	56	13	69	0	0	0	0	4	17	2	2	0	0	0	0	0	0	0	0	0
Saunders, Khalen	24	30	54	0	0	1	2	0	1	0	0	0	0	0	0	0	0	0	0	0
Lattimore, Marshon	39	9	48	0	0	2	0	1	8	0	0	0	0	0	0	0	0	0	0	0
Shepherd, Nathan	23	24	47	2	13	3	7	0	0	0	0	0	0	0	0	0	0	0	0	0
Howden, Jordan	22	19	41	1	12	0	1	0	5	1	0	0	0	0	0	0	0	0	0	0
Jordan, Cameron	19	22	41	2	8	3	6	0	3	0	1	0	0	0	0	0	0	0	0	0
Roach, Malcolm	13	26	39	0	0	3	1	0	3	0	0	0	0	0	0	0	0	0	0	0
Maye, Marcus	27	10	37	1	0	3	0	2	2	0	0	0	0	0	0	0	0	0	0	0
Yiadom, Isaac	19	11	30	0	0	0	0	1	14	0	1	5	1	0	0	0	0	0	0	0
Baun, Zack	18	8	26	2	15	4	4	1	2	0	0	1	1	0	0	0	0	0	0	0
Bresee, Bryan	12	12	24	4.5	42	7	9	0	6	0	0	0	0	0	0	0	0	0	0	0
Kpassagnon, Tanoh	11	6	17	3.5	24	4	9	0	2	0	0	0	0	0	0	0	0	0	0	0
Sewell, Nephi	7	3	10	0	0	2	0	0	0	0	0	4	1	1	0	0	0	0	0	0
Abram, Johnathan	10	5 5	15	0	0	1	0	1	1	1	0	0	2	0	0	0	0	0	0	0
Foskey, Isaiah	5	5	10	0.5	1.5	1	1	0	1	0	0	0	0	0	0	0	0	0	0	0
Amadi, Ugo	3	1	4	0.5	0	0	0	0	2	0	0	1	0	0	0	0	0	0	0	0
Johnson Jr., Lonnie	3	1 1	4	0	0	0	0	1	2	0	0	5	0	0	1	0	0	0	0	0
Mustipher, P.J.	1	3	4	0	0	0	0	0	0	0	0	0	0	0	0	0	0	0	0	0
Phillips, Kyle	1	ა 2	3	0	0	0	0	0	0	0	0	0	0	0	0	0	0	0	0	0
Pierre-Paul, Jason	1	<u> </u>	3 2	0	0	0	0	0	0	0	0	0	0	0	0	0	0	0	0	0
Gray, J.T.	0	1 1	1	0	0	0	0	0	0	0	0	6	4	0	0	0	0	0	0	0
Heflin, Jack	0	1 1	1 1	0	0	0	0	0	0	0	0	0	0	0	0	0	0	0	0	0
Turner, Payton	0	1 1	1	0	0	0	0	0	0	0	0	0	0	0	0	0	0	0	0	0
Hill, Taysom	0	0	0	0	0	0	0	0	0	0	0	2	0	0	0	0	0	0	0	0
Jackson, D'Marco	0	0	0	-	•							2	6	-	1			-	•	0
·	-	0	-	0	0 0	0 0	0 0	0 0	0 0	0 0	0	0	2	0 0	1	0 0	0	0 0	0	-
Wood, Zach	0	0	0	0 0	0	0	0	0	0	0	0	1	2 1	0	0	0	0	0	0 0	0
Summers, Ty	·	·	·	•	•	•	•	•	•		0	1		•	•	•	_	•		•
Kirkwood, Keith	0	0	0	0	0	0	0	0	0	0	0	0	0	0	0	0	0	0	0	0
Mims, Jordan	0	0	0	0	0	0	0	0	0	0	0	0	1	0	0	0	0	0	0	0
Prentice, Adam	0	0	0	0	0	0	0	0	0	0	0	1	4	0	0	0	0	0	0	0
Carr, Derek	0	0	0	0	0	0	0	0	0	0	0	0	0	0	0	0	0	1	0	0
Erving, Cameron	0	0	0	0	0	0	0	0	0	0	0	0	0	0	0	0	0	0	0	1
Hurst, James	0	0	0	0	0	0	0	0	0	0	0	0	0	0	0	0	1	0	0	0
Johnson, Juwan	0	0	0	0	0	0	0	0	0	0	0	0	0	0	0	0	1	0	0	0
Jones Jr., Tony	0	0	0	0	0	0	0	0	0	0	0	0	0	0	0	0	1	0	0	0
Kamara, Alvin	0	0	0	0	0	0	0	0	0	0	0	0	0	0	0	0	0	1	0	0
McCoy, Erik	0	0	0	0	0	0	0	0	0	0	0	0	0	0	0	0	1	0	0	0
Olave, Chris	0	0	0	0	0	0	0	0	0	0	0	0	0	0	0	0	1	0	0	0
Perry, A.T.	0	0	0	0	0	0	0	0	0	0	0	0	0	0	0	0	1	0	0	1
Ruiz, Cesar	0	0	0	0	0	0	0	0	0	0	0	0	0	0	0	0	0	0	0	1
Thomas, Michael	0	0	0	0	0	0	0	0	0	0	0	0	0	0	0	0	1	0	0	0
Williams, Jamaal	0	0	0	0	0	0	0	0	0	0	0	0	0	0	0	0	0	0	0	1
Totals Defense: TKL: tackle, A	584	365	949	33	227	66	74		96	7	8	29	23	0	2	0	7	2	0	4

Defense: TKL: tackle, AST: assist, TOT: total, INT: interception, PD: pass defense, FF: forced fumble, FR: fumble recovery

Special Teams: BL: kicks blocked.

				2023	New	Orlea	ns Sa	ints	Gam	e Par	ticip	ation	1					
	9/10	9/18	9/24	10/1	10/8	10/15	10/19	10/29	11/5	11/12	11/26	12/3	12/10	12/17	12/21	12/31	1/7	Regular Season
Name Abram. Johnathan	TEN	@CAR	@GB	TB ST	@NE	@HOU PS	JAX	@IND	CHI	@MIN	@ATL	DET	CAR	NYG PS	@LAR	@TB	ATL	GP-GS-DNP-IA
Adebo, Paulson	PS ST	PS ST	PL IA	IA	PL ST	ST	PS ST	PS ST	PS ST	PS ST	PS ST	PL ST	PL ST	ST	PL ST	ST		7-2-0-0 14-14-0-2
Amadi, Ugo	PL	PL	PL	PL	PL	PL	PL	PL	PL	PL	PL	PL	PL	PL	PL	PL		16-0-0-0
Baun, Zack	ST	ST	PL	ST	PL	ST	PL	PL	ST	PL	PL	ST	PL	PL	PL	PL		16-6-0-0
Benjamin, Eno Bowden Jr., Lynn	IR PS	IR IA	IR PL	IR PL	IR PL	IR PL	IR PL	IR PL	IR PL	IR PL	IR PL	IR PL	IR ST	IR ST	IR ST	IR PL		0-0-0-0 14-3-0-1
Bresee, Bryan	PL	PL	PL	PL	PL	PL	PL	PL	PL	PL	PL	PL	PL	PL	PL	PL		16-0-0-0
Callaway, Marquez	XXX	XXX	XXX	XXX	XXX	XXX	XXX	XXX	XXX	XXX	PS	PL	PL	PL	PS	PS		3-0-0-0
Carr, Derek	ST	ST	ST	ST	ST	ST	ST	ST	ST	ST	ST	ST	ST	ST	ST	ST		16-16-0-0
Connelly, Ryan Dantzler. Cameron	PL XXX	IR VVV	IR PL	IR	IR PS	IR PS	IR PS	PS PS	PS PS	IR PS	IR DNP	IR IA	IR DNP	IR IA	IR IA	IR IA		1-0-0-0 2-0-2-4
Dantzier, Cameron Davis, Demario	ST	XXX ST	ST	PL ST	ST	ST	ST	ST	ST	ST	ST	ST	ST	ST	ST	ST		16-16-0-0
Davis, Shaq	PS	PS	PS	PS	PS	IR	IR	IR	IR	IR	IR	IR	PS	PS	PS	PS		0-0-0-0
Dowell, Andrew	IR	IR	IR	IR	IR	IR	IR	IR	IR	IR	IR	IR	IR	IR	IR	IR		0-0-0-0
Erving, Cameron	XXX	XXX	XXX	XXX	PS	PS	ST	PS	PS	PS	PS	PS	PS	DNP	DNP	PL		2-1-2-0
Evans II, Mark Foskey, Isaiah	XXX IA	XXX PL	XXX PL	PS PL	PS PL	PS PL	PS PL	PS PL	PS PL	PS IA	PS IA	PS PL	PS IA	PS IA	PS IA	PS IA		0-0-0-0 9-0-0-7
Garcia, Max	PL	PL	PL	PL	PL	ST	ST	ST	PL		16-3-0-0							
Graham, Jimmy	PL	PL	PL	ST	PL	PL	PL	IA	IA	IA	IA	PL	PL	PL	PL	PL		12-1-0-4
Granderson, Carl	ST	ST	ST	ST	ST	ST	ST	ST	ST	ST	ST	ST	ST	ST	ST	ST		16-16-0-0
Gray, J.T. Grupe, Blake	IA PL	PL PL	PL PL	PL PL	PL PL	IA PL	IA PL	PL PL		13-0-0-3 16-0-0-0								
Haener, Jake	SUSP	SUSP	SUSP	SUSP	SUSP	SUSP	RE	IA		0-0-0-9								
Hedley, Lou	PL	PL	PL	PL	PL	PL	PL	PL	PL	PL	PL	PL	PL	PL	PL	PL		16-0-0-0
Heflin, Jack	PS	PS	PS	PS	PS	PS	PS	PS	PS	PS	PS	PS	PL	PS	PS	PS		2-0-0-0
Hicks, Faion	XXX	PS	PS	PS et	PS PL	PS	PS	PS	PS	PS	PS	PS DI	PS IA	PS	PS	PS PL	\vdash	0-0-0-0
Hill, Taysom Holtz, J.P.	PL XXX	ST	PL XXX	ST	XXX	ST PL	ST PS	ST	PL XXX	ST	PL XXX	PL XXX	XXX	PL XXX	PL XXX	XXX		15-6-0-1 1-0-0-0
Howden, Jordan	PL	PL	ST	IA	ST	PL	PL	ST	PL	PL	PL	ST	ST	ST	ST	PL		15-7-0-1
Hudson, Tommy	PS	PS	PS	PS	PS	PS	PS	PS	PS	PS	PS	PS	PS	PS	PS	PS		0-0-0-0
Hurst, James	ST	ST	ST	ST	ST	ST	IA Di	IA	ST	lacksquare	14-14-0-2							
Jackson, D'Marco Jacobson, Michael	PL XXX	PL PS	PL PS	PL PS	PL PS	PL PS	PL PS	PL PS	PL PS	PL PS	PL PS	PL PS	PL PS	PL PS	PL PS	PL PS	 	16-0-0-0 0-0-0-0
Jean-Charles, Shemar	XXX	XXX	XXX	XXX	XXX	XXX	XXX	XXX	XXX	XXX	XXX	PS	PS	PS	PL	PL		2-0-0-0
Johnson Jr., Lonnie	PL	PL	PL	PL	IA	IA	PL	IA	IA		12-0-0-4							
Johnson, Anthony	PS	PS	PS	PS	PS	XXX	XXX	XXX	XXX	XXX	XXX	XXX	XXX	XXX	XXX	XXX		0-0-0-0
Johnson, Juwan	ST PL	ST PL	ST	DNP PL	IA XXX	IA XXX	IA	ST	ST	ST	ST	ST	PL XXX	PL XXX	ST	ST		12-10-1-3 4-1-0-0
Jones Jr., Tony Jordan, Cameron	ST	ST	ST	ST	ST	ST	ST	ST	ST	ST	ST	ST	ST	ST	ST	ST		16-16-0-0
Kamara, Alvin	SUSP	SUSP	SUSP	ST	ST	ST	ST	ST	ST	ST	ST	ST	ST	PL	ST	ST		13-12-0-0
Kirklin, Jontre	PS	XXX	XXX	XXX	XXX	PS	PS	PS	PS	PS	PS	PS	PS	PS	PS	PS		0-0-0-0
Kirkwood, Keith	PL	PL	ST	ST	PL	PL	PL	IA	IA	XXX	PL	PL	ST	ST	PL	PL		13-4-0-2
Kraamar Tommy	PL PS	PL PS	PL PS	PL PS	PL PL	PL PS	PL PL	PL PS		16-0-0-0 2-0-0-0								
Kraemer, Tommy Lalos, Niko	PS	PS	PS	PS	PS	PS	PS	PS	PS	PS	PS	PS	PS	PS	PS	PS		0-0-0-0
Lattimore, Marshon	ST	ST	ST	ST	ST	ST	ST	ST	ST	ST	IR	IR	IR	IR	IR	IR		10-10-0-0
Litteton, Cory	XXX	XXX	XXX	XXX	XXX	XXX	XXX	XXX	PS	XXX		0-0-0-0						
Luton, Jake	XXX	XXX	XXX	IA	ST	IA ST	XXX		0-0-0-3 16-16-0-0									
Mathieu, Tyrann Maye, Marcus	ST	ST	SUSP	SUSP	SUSP	ST	ST	ST	ST	ST	ST	ST	ST IR	ST IR	ST IR	ST IR		7-7-1-1
McCoy, Erik	ST	ST	ST	ST	ST	ST	ST	ST	ST	ST	ST	ST	ST	ST	ST	ST		16-16-0-0
Merritt, Kirk	PL	IA	PS	XXX	XXX	XXX	XXX	XXX	XXX	XXX	XXX	XXX	XXX	XXX	XXX	XXX		1-0-0-1
Miller, Kendre Mims, Jordan	IA PS	IA PS	PL PS	PL PS	PL PS	PL PL	PL XXX	PL	PL PS	IA DC	IA PS	IA DC	IA PS	IA	IA PS	IA		7-0-0-9 1-0-0-0
Moreau, Foster	ST	ST	IA	IA	ST	PL	ST	PS ST	PL	PS PL	PL	PS ST	ST	PS ST	ST	PS PL		14-9-0-2
Mustipher, P.J.	XXX	XXX	XXX	XXX	XXX	XXX	XXX	XXX	XXX	XXX	XXX	XXX	IA	PL	PL	PL		3-0-0-1
Norton, Storm	PS	PS	PS	XXX	XXX	XXX	XXX	XXX	XXX	XXX	XXX	XXX	XXX	XXX	XXX	XXX		0-0-0-0
Olave, Chris	ST	PL	PL	ST	ST	ST	ST	ST	ST	ST	ST	ST	PL	IA DC	PL	ST	$oxed{oxed}$	15-11-0-1
Orji, Anfernee Peat, Andrus	PS PL	PS PL	PS PL	PS ST	PS IA	PS PL	PS ST	\vdash	0-0-0-0 15-11-0-1									
Penning, Trevor	ST	ST	ST	ST	ST	PL	PL	PL	PL	PL	PL	PL	PL	PL	PL	PL		16-5-0-0
Perry, A.T.	IA	IA	IA	IA	IA	IA	IA	PL	PL	PL	PL	ST	ST	ST	PL	PL		9-3-0-7
Phillips, Kyle	PS	IA VVV	IA VVV	IA VVV	IA VVV	IA VVV	IA VVV	IA	IA VVV	PL	IA	DNP	PL	PL	PL	PL	\vdash	5-0-1-9
Pierre Paul, Jason Prentice, Adam	XXX PL	XXX PL	ST	XXX PL	XXX PL	XXX IR	XXX IR	XXX IR	XXX IR	XXX PL	PL PL	XXX PL	XXX PL	XXX PL	XXX PL	XXX PL	\vdash	1-0-0-0 12-1-0-0
Ramczyk, Ryan	ST	ST	ST	ST	ST	ST	IA	ST	ST	ST	ST	ST	ST	IA	IA	IR		12-12-0-3
Rice, Monty	XXX	XXX	XXX	XXX	XXX	XXX	XXX	XXX	XXX	XXX	XXX	XXX	IA	IA	IA	IA		0-0-0-3
Roach, Malcolm	PL	PL	PL	PL	PL	PL	PL	PL	PL	PL	PL	PL	IR CT	IR	IR	IR	igsquare	12-0-0-0
Ruiz, Cesar Saldiveri, Nick	ST	ST	ST	IA PL	ST PL	ST PL	ST PL	ST	ST	ST	ST	ST	ST IR	ST IR	ST IR	ST IR	\vdash	15-15-0-1 4-0-1-7
Saunders, Khalen	ST	ST	ST	ST	ST	ST	ST	ST	ST	ST	ST	ST	ST	ST	ST	ST		16-16-0-0
Seibert, Austin	XXX	XXX	XXX	XXX	XXX	XXX	XXX	XXX	XXX	XXX	XXX	PS	XXX	XXX	XXX	XXX		0-0-0-0
Sewell, Nephi	PL	PL	PL	PL	PL	PL	PL	PL	PL	PL	PL	PL	PL	PL	PL	PL	lacksquare	16-0-0-0
Shaheed, Rashid Shepherd, Nathan	PL ST	PL ST	ST ST	PL ST	ST	ST ST	PL ST	PL ST	ST	PL ST	ST	IA ST	IA ST	PL ST	ST	ST	 	14-7-0-2 16-16-0-0
Smith, Jaylon	PS	PS	PS	PS	PS	PS	DNP	PS	XXX		0-0-1-0							
Smith, Tre'Quan	IR	IR	IR	XXX	XXX	XXX	XXX	XXX	XXX	XXX	XXX	XXX	XXX	XXX	XXX	XXX		0-0-0-0
Sorensen, Daniel	XXX	XXX	XXX	PS	PS	PL	PS	PS	PS	PS	PS	PS	XXX	XXX	XXX	XXX		1-0-0-0
Summers, Ty	XXX	PL	PL et	PL et	PL et	PL	PL	PL	IA DI	PL	PL	PL	PL et	PL	PL et	PL ST		14-0-0-1 16-12-0-0
Taylor, Alontae Thomas, Michael	PL ST	PL ST	ST PL	ST PL	ST	PL ST	ST	ST PL	PL ST	ST	ST IR	ST IR	ST IR	ST IR	ST IR	IR		16-12-0-0
Turner, Payton	PL	IR	IR	IR	IR	IR	IR	IR	IR	IR	IR IR	IR IR	IR IR	IR IR	IR IR	IR IR		1-0-0-0
Turner, Trai	IR	IR	IR	IR	IR	IR	IR	IR	IR	IR	IR	IR	IR	IR	IR	IR		0-0-0-0
Werner, Pete	ST	ST	ST	ST	ST	ST	ST	ST	ST	ST	ST	IA	ST	ST	ST	ST		15-15-0-1
Williams, Jamaal Willis, Jordan	ST	ST	IR XXX	IR XXX	IR XXX	IR XXX	PL XXX	PL XXX	PL XXX	PL PS	PL XXX	PL XXX	PL XXX	ST	PL XXX	ST		12-4-0-0 0-0-0-0
Willis, Jordan Winston, Jameis	DNP	DNP	PL XXX	PL	PL	DNP	DNP	DNP	DNP	PS PL	DNP	PL	PL	DNP	DNP	DNP		6-0-10-0
Wood, Zach	PL	PL	PL	PL	PL	PL	PL	PL	PL	PL	PL	PL	PL	PL	PL	PL		16-0-0-0
Yiadom, Isaac	PL	PL	ST	PL	PL	PL	PL	PL	PL	PL	ST	ST	ST	ST	ST	ST		16-7-0-0
Young, Landon	PL	PL	PL	PL	IA	IA	IA	PL	PL	PL	ST	PL	PL	ST	ST	ST		13-4-0-3
				TE	GENL	,												

| CEGEND | | CEGEND | | CEGEND | | CEGEND | | CEGEND | | CEGEND | | CEGEND | | CEGEND | | CEGEND | | CEGEND | | CEGEND | | CEGEND | | CEGEND | | CEGEND | | CEGEND | | CEGEND | | CEGEND | | CEGEND | | CEGEND | | CEGEND | | CEGEND | | CEGEND | | CEGEND | | CEGEND | | CEGEND | | CEGEND | | CEGEND | | CEGEND | | CEGEND | | CEGEND | | CEGEND | | CEGEND | | CEGEND | | CEGEND | | CEGEND | | CEGEND | | CEGEND | | CEGEND | | CEGEND | | CEGEND | | CEGEND | | CEGEND | | CEGEND | | CEGEND | | CEGEND | | CEGEND | | CEGEND | | CEGEND | | CEGEND | | CEGEND | | CEGEND | | CEGEND | | CEGEND | | CEGEND | | CEGEND | | CEGEND | | CEGEND | | CEGEND | | CEGEND | | CEGEND | | CEGEND | | CEGEND | | CEGEND | | CEGEND | | CEGEND | | CEGEND | | CEGEND | | CEGEND | | CEGEND | | CEGEND | | CEGEND | | CEGEND | | CEGEND | | CEGEND | | CEGEND | | CEGEND | | CEGEND | | CEGEND | | CEGEND | | CEGEND | | CEGEND | | CEGEND | | CEGEND | | CEGEND | | CEGEND | | CEGEND | | CEGEND | | CEGEND | | CEGEND | | CEGEND | | CEGEND | | CEGEND | | CEGEND | | CEGEND | | CEGEND | | CEGEND | | CEGEND | | CEGEND | | CEGEND | | CEGEND | | CEGEND | | CEGEND | | CEGEND | | CEGEND | | CEGEND | | CEGEND | | CEGEND | | CEGEND | | CEGEND | | CEGEND | | CEGEND | | CEGEND | | CEGEND | | CEGEND | | CEGEND | | CEGEND | | CEGEND | | CEGEND | | CEGEND | | CEGEND | | CEGEND | | CEGEND | | CEGEND | | CEGEND | | CEGEND | | CEGEND | | CEGEND | | CEGEND | | CEGEND | | CEGEND | | CEGEND | | CEGEND | | CEGEND | | CEGEND | | CEGEND | | CEGEND | | CEGEND | | CEGEND | | CEGEND | | CEGEND | | CEGEND | | CEGEND | | CEGEND | | CEGEND | | CEGEND | | CEGEND | | CEGND |

2023 New Orleans Saints Game-By-Game Starters

Date	Орр.	WR	LT	LG	С	RG	RT	TE	WR	QB	RB	FB
9/10	TEN	Thomas	Penning	Hurst	McCoy	Ruiz	Ramczyk	Johnson	Olave	Carr	Williams	Moreau (TE)
9/18	@CAR	Thomas	Penning	Hurst	McCoy	Ruiz	Ramczyk	Johnson	Hill (TE)	Carr	Williams	Moreau (TE)
9/24	@GB	Kirkwood	Penning	Hurst	McCoy	Ruiz	Ramczyk	Johnson	Shaheed	Carr	Jones Jr.	Prentice
10/1	TB	Kirkwood	Penning	Peat	McCoy	Hurst	Ramczyk	Graham	Olave	Carr	Kamara	Hill (TE)
10/8	@NE	Thomas	Penning	Hurst	McCoy	Ruiz	Ramczyk	Moreau	Olave	Carr	Kamara	Shaheed (WR)
10/15	@HOU	Thomas	Hurst	Garcia	McCoy	Ruiz	Ramczyk	Hill	Olave	Carr	Kamara	Shaheed (WR)
10/19	JAX	Thomas	Peat	Garcia	McCoy	Ruiz	Irving	Hill	Olave	Carr	Kamara	Moreau (TE)
10/29	@IND	Hill (TE)	Peat	Garcia	McCoy	Ruiz	Ramczyk	Johnson	Olave	Carr	Kamara	Moreau (TE)
11/5	CHI	Thomas	Peat	Hurst	McCoy	Ruiz	Ramczyk	Johnson	Olave	Carr	Kamara	Shaheed (WR)
11/12	@MIN	Thomas	Peat	Hurst	McCoy	Ruiz	Ramczyk	Johnson	Olave	Carr	Kamara	Hill (TE)
11/26	@ATL	Shaheed	Peat	Hurst	McCoy	Ruiz	Ramczyk	Johnson	Olave	Carr	Kamara	Young (T)
12/3	DET	Perry	Peat	Hurst	McCoy	Ruiz	Ramczyk	Moreau	Kirkwood	Carr	Kamara	Bowden (WR)
12/10	CAR	Perry	Peat	Hurst	McCoy	Ruiz	Ramczyk	Moreau	Kirkwood	Carr	Kamara	Bowden (WR)
12/17	NYG	Perry	Peat	Hurst	McCoy	Ruiz	Young	Moreau	Kirkwood	Carr	Williams	Bowden (WR)
12/21	@LAR	Bowden	Peat	Hurst	McCoy	Ruiz	Young	Johnson	Shaheed	Carr	Kamara	Moreau (TE)
12/31	@TB	Shaheed	Peat	Hurst	McCoy	Ruiz	Young	Johnson	Olave	Carr	Kamara	Williams (RB)
TBD	ATL											

							DEFENSE					
Date	Орр.	LDE	LDT	RDT	RDE	WLB	MLB	SAM	LCB	RCB	SS	FS
9/10	TEN	Jordan	Saunders	Shepherd	Granderson	Werner	Davis	Baun	Adebo	Lattimore	Maye	Mathieu
9/18	@CAR	Jordan	Saunders	Shepherd	Granderson	Werner	Davis	Baun	Adebo	Lattimore	Maye	Mathieu
9/24	@GB	Jordan	Saunders	Shepherd	Granderson	Werner	Davis	Taylor (CB)	Yiadom	Lattimore	Howden	Mathieu
10/1	TB	Jordan	Saunders	Shepherd	Granderson	Werner	Davis	Baun	Taylor	Lattimore	Abram	Mathieu
10/8	@NE	Jordan	Saunders	Shepherd	Granderson	Werner	Davis	Taylor (CB)	Adebo	Lattimore	Howden	Mathieu
10/15	@HOU	Jordan	Saunders	Shepherd	Granderson	Werner	Davis	Baun	Adebo	Lattimore	Maye	Mathieu
10/19	JAX	Jordan	Saunders	Shepherd	Granderson	Werner	Davis	Taylor (CB)	Adebo	Lattimore	Maye	Mathieu
10/29	@IND	Jordan	Saunders	Shepherd	Granderson	Werner	Davis	Taylor (CB)	Adebo	Lattimore	Howden	Mathieu
11/5	CHI	Jordan	Saunders	Shepherd	Granderson	Werner	Davis	Baun	Adebo	Lattimore	Maye	Mathieu
11/12	@MIN	Jordan	Saunders	Shepherd	Granderson	Werner	Davis	Taylor (CB)	Adebo	Lattimore	Maye	Mathieu
11/26	@ATL	Jordan	Saunders	Shepherd	Granderson	Werner	Davis	Taylor (CB)	Adebo	Yiadom	Maye	Mathieu
12/3	DET	Jordan	Saunders	Shepherd	Granderson	Baun	Davis	Taylor (CB)	Adebo	Yiadom	Howden	Mathieu
12/10	CAR	Jordan	Saunders	Shepherd	Granderson	Werner	Davis	Taylor (CB)	Adebo	Yiadom	Howden	Mathieu
12/17	NYG	Jordan	Saunders	Shepherd	Granderson	Werner	Davis	Taylor (CB)	Adebo	Yiadom	Howden	Mathieu
12/21	@LAR	Jordan	Saunders	Shepherd	Granderson	Werner	Davis	Taylor (CB)	Adebo	Yiadom	Howden	Mathieu
12/31	@TB	Jordan	Saunders	Shepherd	Granderson	Werner	Davis	Taylor (CB)	Adebo	Yiadom	Abram	Mathieu
TBD	ATL					•						

					INACTIV	ES			
Date	Орр.	Inactive	Inactive	Inactive	Inactive	Inactive	Inactive	Inactive	Inactive
9/10	TEN	Perry	Miller	Gray	Foskey	Saldiveri			
9/18	@CAR	Perry	Miller	Merritt	Phillips	Saldiveri	Bowden		
9/24	@GB	Adebo	Perry	Moreau	Phillips	Saldiveri			
10/1	TB	Adebo	Perry	Moreau	Phillips	Ruiz	Howden	Luton	
10/8	@NE	Johnson	Perry	Johnson Jr.	Young	Peat	Phillips	Luton	
10/15	@HOU	Johnson	Perry	Johnson Jr.	Phillips	Young	Gray	Luton	
10/19	JAX	Johnson	Perry	Gray	Hurst	Young	Phillips	Ramczyk	
10/29	@IND	Haener	Kirkwood	Hurst	Graham	Phillips			
11/5	CHI	Haener	Kirkwood	Summers	Graham	Saldiveri	Phillips		
11/12	@MIN	Haener	Miller	Saldiveri	Foskey	Graham			
11/26	@ATL	Haener	Miller	Saldiveri	Foskey	Graham	Phillips		
12/3	DET	Haener	Miller	Saldiveri	Dantzler	Maye	Werner	Shaheed	
12/10	CAR	Haener	Miller	Hill	Foskey	Mustipher	Rice	Shaheed	
12/17	NYG	Haener	Miller	Dantzler	Foskey	Rice	Olave	Ramczyk	
12/21	@LAR	Haener	Miller	Dantzler	Johnson	Foskey	Rice	Ramczyk	
12/31	@TB	Haener	Dantzler	Miller	Johnson	Foskey	Rice		
TBD	ATL.								

2023 New Orleans Saints Game-By-Game

																	s	aint	s																			
			First D	owns			Offense		N	et Rushi	ing			Net P	assing				Fu	mb.	Pe	en.		Punts	5			Ret	urns				TD's		PAT	FG	2P	ТОР
Game	Pts	т	R	Pa	Pe	Att	Yards	Avg.	Att	Yards	Avg.	Α	С	Yds	TD	Int	Sk	Yds	#	Lst	#	Yds	#	Yds	Avg.	Р	Yds	ко	Yds	Int	Yds	Ru	Pa	Ret	M/A	M/A	M/A	
TEN	16	15	2	12	1	64	351	5.5	27	69	2.6	33	23	282	1	1	4	23	2	1	7	45	5	241	48.2	2	6	5	110	3	5	0	1	0	1/1	3/3	0/0	28:40
@CAR	20	23	10	11	2	74	341	4.6	33	134	4.1	37	22	207	0	1	4	29	0	0	3	32	5	210	42.0	1	16	2	47	0	0	2	0	0	2/2	2/2	0/0	32:49
@GB	17	15	5	9	1	60	252	4.2	22	77	3.5	34	23	175	1	0	4	29	0	0	7	102	7	293	41.9	1	76	2	32	1	0	0	1	1	2/2	1/2	0/0	27:25
тв	9	16	4	9	3	61	197	3.2	19	70	3.7	39	24	127	0	1	3	13	2	2	7	58	4	162	40.5	2	45	2	39	1	0	0	0	0	0/0	3/3	0/0	28:49
@NE	34	17	6	11	0	70	304	4.3	42	136	3.2	26	18	168	2	0	2	15	0	0	12	86	7	307	43.9	3	22	1	18	2	27	1	2	1	4/4	2/2	0/0	39:34
енои	13	24	9	13	2	78	430	5.5	25	89	3.6	51	33	341	1	1	2	16	1	1	7	83	3	126	42.0	0	0	1	19	1	10	0	1	0	1/1	2/4	0/0	31:33
JAX	24	25	8	15	2	87	407	4.7	31	112	3.6	55	33	295	1	1	1	6	1	0	3	34	4	169	42.3	0	0	0	0	0	0	1	1	0	1/1	3/4	1/1	36:10
gND	38	24	10	12	2	66	511	7.7	36	161	4.5	29	20	350	2	0	1	4	1	1	8	73	4	158	39.5	4	46	0	0	1	27	3	2	0	5/5	1/1	0/0	30:09
СНІ	24	18	6	11	1	62	301	4.9	27	87	3.2	35	26	214	3	0	0	0	0	0	1	5	4	164	41.0	2	20	1	24	3	5	0	3	0	3/3	1/2	0/0	29:20
gmin	19	16	4	10	2	61	280	4.6	15	65	4.3	43	26	215	2	2	3	17	1	0	9	74	6	279	46.5	2	22	2	54	0	0	0	2	0	0/0	1/1	2/2	26:54
@ATL	15	22	6	13	3	67	444	6.6	28	148	5.3	38	24	296	0	1	1	8	2	1	6	50	1	46	46.0	1	6	0	0	2	21	0	0	0	0/0	5/6	0/0	31:34
DET	28	23	10	12	1	67	362	5.4	36	113	3.1	29	19	249	1	1	2	18	1	1	6	50	4	180	45.0	5	30	1	18	0	0	3	1	0	4/4	0/0	0/0	32:10
CAR	28	14	5	8	1	52	207	4.0	25	97	3.9	26	18	110	2	1	1	9	0	0	3	30	5	200	40.0	2	23	1	28	0	0	1	2	1	4/4	0/1	0/0	25:10
NYG	24	20	7	11	2	58	296	5.1	28	87	3.1	29	23	209	3	0	1	9	0	0	6	58	4	167	41.8	3	35	2	36	0	0	0	3	0	3/3	1/1	0/0	33:27
gLAR.	22	18	2	16	0	58	339	5.8	16	35	2.2	40	27	304	3	1	2	15	0	0	3	20	2	71	35.5	0	0	0	0	0	0	0	3	0	2/2	0/0	1/1	25:42
етв	23	20	6	13	1	70	310	4.4	35	108	3.1	34	25	202	2	0	1	6	0	0	5	31	6	268	44.7	2	27	2	41	0	0	0	2	0	2/2	3/3	0/0	36:38
ATL	0	0	0	0	0	0	0	0.0	0	0	0.0	0	0	0	0	0	0	0	0	0	0	0	0	0	0.0	0	0	0	0	0	0	0	0	0	0/0	0/0	0/0	00:00
Totals	354	310	100	186	24	1055	5332	5.1	445	1588	3.6	578	384	3744	24	11	32	217	11	7	93	831	71	3041	42.8	30	374	22	466	14	95	11	24	3	32/32	25/32	4/4	30:38

																	Opp	one	nts																			
			First D	owns			Offense		N	et Rushi	ng			Net P	assing	,			Fu	mb.	Pe	n.		Punts	s			Ret	urns				TD's	_	PAT	FG	2P	ТОР
Game	Pts	т	R	Pa	Pe	Att	Yards	Avg.	Att	Yards	Avg.	Α	С	Yds	TD	Int	Sk	Yds	#	Lst	#	Yds	#	Yds	Avg.	Р	Yds	ко	Yds	Int	Yds	Ru	Pa F	et	M/A	M/A	M/A	
TEN	15	16	5	8	3	59	285	4.8	22	104	4.7	34	16	181	0	3	3	17	0	0	6	45	3	107	35.7	4	37	0	0	1	10	0	0)	0/0	5/5	0/0	31:20
@CAR	17	14	4	8	2	56	239	4.3	19	100	5.3	33	22	139	1	0	4	14	1	1	6	35	5	239	47.8	2	15	0	0	1	11	0	1)	0/0	3/3	1/1	27:11
@GB	18	21	5	13	3	71	340	4.8	26	95	3.7	44	22	245	1	1	1	14	1	0	11	90	4	153	38.3	3	4	1	24	0	0	1	1)	1/1	1/1	1/1	32:35
тв	26	21	6	13	2	67	353	5.3	33	114	3.5	33	25	239	3	1	1	7	0	0	11	91	4	190	47.5	1	7	0	0	1	4	0	3)	2/2	2/2	0/1	31:11
@NE	0	8	1	4	3	51	156	3.1	18	45	2.5	31	15	111	0	2	2	21	2	1	5	30	8	353	44.1	2	1	2	42	0	0	0	0)	0/0	0/1	0/0	20:26
енои	20	19	7	9	3	60	297	5.0	31	120	3.9	27	13	177	2	1	2	22	0	0	3	29	5	237	47.4	0	0	1	18	1	0	0	2)	2/2	2/2	0/0	28:27
JAX	31	18	7	9	2	56	330	5.9	26	113	4.3	30	21	217	1	0	0	0	2	2	5	42	5	224	44.8	2	9	0	0	1	24	2	1	1	4/4	1/1	0/0	23:50
gND	27	19	6	10	3	67	371	5.5	24	164	6.8	41	23	207	2	1	2	0	0	0	6	30	5	258	51.6	1	7	0	0	0	0	1	2)	3/3	2/2	0/0	29:51
СНІ	17	20	7	13	0	64	368	5.8	32	156	4.9	30	18	212	2	3	2	8	3	2	8	71	2	95	47.5	0	0	0	0	0	0	0	2)	2/2	1/2	0/0	30:40
gmin	27	23	8	12	3	68	388	5.7	33	125	3.8	34	23	263	1	0	1	5	0	0	5	35	6	258	43.0	2	12	0	0	2	4	2	1)	3/3	2/3	0/0	33:06
@ATL	24	25	15	9	1	62	396	6.4	41	228	5.6	21	13	168	1	2	0	0	0	0	5	35	2	91	45.5	1	9	2	43	1	92	1	1	1	3/3	1/1	0/0	28:26
DET	33	18	7	9	2	56	347	6.2	30	142	4.7	25	16	205	2	0	1	8	1	0	6	45	5	254	50.8	2	13	3	58	1	13	2	2)	3/3	2/2	0/1	27:50
CAR	6	16	11	4	1	79	303	3.8	39	204	5.2	36	13	99	0	0	4	38	3	2	4	27	2	86	43.0	2	1	2	37	1	2	0	0)	0/0	2/3	0/0	34:50
NYG	6	12	3	7	2	61	193	3.2	16	60	3.8	38	22	133	0	0	7	57	0	0	5	32	5	238	47.6	2	15	0	0	0	0	0	0)	0/0	2/2	0/0	26:33
guar.	30	23	4	18	1	67	458	6.8	32	133	4.2	34	24	325	2	0	1	3	0	0	3	25	2	46	23.0	0	0	1	3	1	21	1	2)	3/3	3/4	0/0	34:18
@ТВ	13	12	1	10	2	50	349	7.0	15	57	3.8	32	22	292	2	2	2	17	2	2	5	38	5	207	41.3	2	21	0	0	0	0	0	2)	1/1	0/0	0/1	23:22
ATL	0	0	0	0	0	0	0	0.0	0	0	0.0	0	0	0	0	0	0	0	0	0	0	0	0	0	0.0	0	0	0	0	0	0	0	0)	0/0	0/0	0/0	00:00
Totals	310	285	97	156	33	994	5173	5.2	437	1960	4.5	523	308	3213	20	16	33	231	15	10	94	700	68	3036	44.6	26	151	12	225	11	181	10	20	2 :	26/26	29/34	2/4	29:22

2023 SUPERLATIVES

NEW ORLEANS SAINTS				
Category		High		Low
POINTS	38	at IND, 10/29/23	9	vs TB, 10/1/23
TOTAL FIRST DOWNS	25	vs JAX, 10/19/23	14	vs CAR, 12/10/23
RUSHING FIRST DOWNS	10	3x, Last vs DET, 12/3/23	2	2x, Last at LAR, 12/21/23
PASSING FIRST DOWNS	16	at LAR, 12/21/23	8	vs CAR, 12/10/23
PENALTY FIRST DOWNS	3	2x, Last at ATL, 11/26/23	0	2x, Last at LAR, 12/21/23
3RD DOWN CONVERSIONS	8	at TB, 12/31/23	3	2x, Last vs CAR, 12/10/23
4TH DOWN CONVERSIONS	4	vs JAX, 10/19/23	0	9x, Last at LAR, 12/21/23
TOTAL NET YARDS	511	at IND, 10/29/23	207	vs CAR, 12/10/23
TOTAL PLAYS	87	vs JAX, 10/19/23	52	vs CAR, 12/10/23
NET RUSHING YARDS	161	at IND, 10/29/23	35	at LAR, 12/21/23
RUSHING ATTEMPTS	42	at NE, 10/8/23	15	at MIN, 11/12/23
NET PASSING YARDS	350	at IND, 10/29/23	110	vs CAR, 12/10/23
PASS ATTEMPTS	55	vs JAX, 10/19/23	26	at NE, 10/8/23
PASS COMPLETIONS	33	2x, Last vs JAX, 10/19/23	18	2x, Last vs CAR, 12/10/23
INTERCEPTIONS	2	at MIN, 11/12/23	0	6x, Last at TB, 12/31/23
TIMES SACKED	4	3x, Last at GB, 9/24/23	0	vs CHI, 11/5/23
PUNTS	7	2x, Last at NE, 10/8/23	1	at ATL, 11/26/23
PENALTIES	12	at NE, 10/8/23	1	vs CHI, 11/5/23
PENALTY YARDS	102	at GB, 9/24/23	5	vs CHI, 11/5/23
FUMBLES	2	3x, Last at ATL, 11/26/23	0	8x, Last at TB, 12/31/23
FUMBLES LOST	2	vs TB, 10/1/23	0	10x, Last at TB, 12/31/23
TOUCHDOWNS	5	at IND, 10/29/23	0	2x, Last at ATL, 11/26/23
RUSHING	3	2x, Last vs DET, 12/3/23	0	9x, Last at TB, 12/31/23
PASSING	3	3x, Last at LAR, 12/21/23	0	3x, Last at ATL, 11/26/23
RETURNS	1	3x, Last vs CAR, 12/10/23	0	13x, Last at TB, 12/31/23
TIME OF POSSESSION	39:24	at NE, 10/8/23	25:10	vs CAR, 12/10/23

OPPONENTS					
Category		High		Low	
POINTS	33	vs DET, 12/3/23	0	at NE, 10/8/23	
TOTAL FIRST DOWNS	25	at ATL, 11/26/23	8	at NE, 10/8/23	
RUSHING FIRST DOWNS	15	at ATL, 11/26/23	1	2x, Last at TB, 12/31/23	
PASSING FIRST DOWNS	18	at LAR, 12/21/23	4	2x, Last vs CAR, 12/10/23	
PENALTY FIRST DOWNS	3	6x, Last at MIN, 11/12/23	0	vs CHI, 11/5/23	
3RD DOWN CONVERSIONS	8	3x, Last vs CAR, 12/10/23	1	at NE, 10/8/23	
4TH DOWN CONVERSIONS	3	vs NYG, 12/17/23	0	6x, Last at ATL, 11/26/23	
TOTAL NET YARDS	458	at LAR, 12/21/23	156	at NE, 10/8/23	
TOTAL PLAYS	79	vs CAR, 12/10/23	51	at NE, 10/8/23	
NET RUSHING YARDS	228	at ATL, 11/26/23	45	at NE, 10/8/23	
RUSHING ATTEMPTS	41	at ATL, 11/26/23	15	at TB, 12/31/23	
NET PASSING YARDS	325	at LAR, 12/21/23	111	at NE, 10/8/23	
PASS ATTEMPTS	44	at GB, 9/24/23	21	at ATL, 11/26/23	
PASS COMPLETIONS	25	vs TB, 10/1/23	13	3x, Last vs CAR, 12/10/23	
INTERCEPTIONS	3	2x, Last vs CHI, 11/5/23	0	6x,Last at LAR, 12/21/23	
TIMES SACKED	7	vs NYG, 12/17/23	0	vs JAX, 10/19/23	
PUNTS	8	at NE, 10/8/23	2	3x, Last at LAR, 12/21/23	
PENALTIES	11	2x, Last vs TB, 10/1/23	3	2x, Last at LAR, 12/21/23	
PENALTY YARDS	91	vs TB, 10/1/23	25	at LAR, 12/21/23	
FUMBLES	3	2x, Last vs CAR, 12/10/23	0	8x, Last at LAR, 12/21/23	
FUMBLES LOST	2	4x, Last at TB, 12/31/23	0	10x, Last at LAR, 12/21/23	
TOUCHDOWNS	4	2x, Last vs DET, 12/3/23	0	4x, Last vs NYG, 12/17/23	
RUSHING	2	3x, Last vs DET, 12/3/23	0	7x, Last at TB, 12/31/23	
PASSING	3	vs TB, 10/1/23	0	4x, Last vs NYG, 12/17/23	
RETURNS	1	2x, Last at ATL, 11/26/23	0	13x, Last at LAR, 12/21/23	
TIME OF POSSESSION	34:50	vs CAR, 12/10/23	20:26	at NE, 10/8/23	

2023 NEW ORLEANS SAINTS	& OPPONENT	INDIVIDUAL GAME SUPERLATIVES				
CATEGORY	SAINTS			OPPON	NENTS	
PASS ATTEMPTS	55	Derek Carr	vs JAX, 10/19/23	44	Jordan Love	at GB, 9/24/23
PASS COMPLETIONS	33	Derek Carr	vs JAX, 10/19/23	25	Baker Mayfield	vs TB, 10/1/23
GROSS PASSING YARDS	353	Derek Carr	at HOU, 10/15/23	328	Matthew Stafford	at LAR, 12/21/23
COMPLETION PERCENTAGE	82.1%	Derek Carr	vs NYG, 12/17/23	78.1%	Baker Mayfield	vs TB, 10/1/23
TOUCHDOWN PASSES	3	Derek Carr (2x)	2x, Last at LAR, 12/21/23	3	Baker Mayfield	vs TB, 10/1/23
PASSES HAD INTERCEPTED	2	Jameis Winston	at MIN, 11/12/23	3	R. Tannehill/ T. Bagent	2x, Last vs CHI, 11/5/23
RUSHING ATTEMPTS	22	Alvin Kamara	at NE, 10/8/23	23	Chuba Hubbard	vs CAR, 12/10/23
YARDS RUSHING	80	Alvin Kamara	at NE, 10/8/23	104	Kyren Williams	at LAR, 12/21/23
RUSHING TOUCHDOWNS	2	T. Jones Jr./ T. Hill/ A. Kamara	3x, Last vs DET, 12/3/23	2	Travis Etienne	vs JAX, 10/19/23
LONGEST RUN FROM SCRIMMAGE	29	Lynn Bowden Jr.	at ATL, 11/26/23	48	Miles Sanders	vs CAR, 12/10/23
RECEPTIONS	13	Alvin Kamara	vs TB, 10/1/23	11	T.J. Hockenson	at MIN, 11/12/23
RECEIVING YARDS	153	Rashid Shaheed	at IND, 10/29/23	164	Puka Nacua	at LAR, 12/21/23
RECEIVING TOUCHDOWNS		C. Olave (4x)/ F. Moreau/ M. Thomas/A. Kamara/ J. Johnson (4x), T. H	14x, Last at TB, 12/31/23	2	Cole Kmet	vs CHI, 11/5/23
LONGEST PASS RECEPTION	58	Rashid Shaheed	at IND, 10/29/23	48	Sam LaPorta	vs DET, 12/3/23
TOTAL YARDS FROM SCRIMMAGE	153	A. Kamara/R. Shaheed	2x, Last at IND, 10/29/23	180	Puka Nacua	at LAR, 12/21/23
FIELD GOALS	5	Blake Grupe	at ATL, 11/26/23	5	Nick Folk	vs TEN, 9/10/23
LONGEST FIELD GOAL ATTEMPT	55	Blake Grupe	vs CHI. 11/5/23	54	Eddie Pineiro	at CAR, 9/18/23
LONGEST FIELD GOAL MADE	55	Blake Grupe	vs CHI, 11/5/23	54	Eddie Pineiro	at CAR, 9/18/23
PUNTS	7	Lou Hedley (2x)	2x, Last at NE, 10/8/23	8	Bryce Baringer	at NE, 10/8/23
LONGEST PUNT	62	Lou Hedley	vs JAX, 10/19/23	63	J. Camarda/ C. Johnston	2x, Last at HOU, 10/15/23
LONGEST PUNT RETURN	76	Rashid Shaheed	at GB, 9/24/23	14	Kearis Jackson	vs TEN, 9/10/23
LONGEST KICKOFF RETURN	28	R. Shaheed/ L. Bowden	2x, Last vs CAR, 12/10/23	24	K. Nixon/ R. Blackshear	2x, Last vs CAR, 12/10/23
TACKLES	12	Demario Davis	at IND, 10/29/23	15	B. Cashman/ T. Edwards	2x, Last vs CHI, 11/5/23
INTERCEPTIONS	2	P. Adebo/ T. Mathieu	2x, Last at ATL, 11/26/23	1	I. Delaney/ S. Nelson/ F. Oluokun/ B. Murphy, M. Blackmon/ J. Bates	9x, Last at LAR, 12/21/23
LONGEST INTERCEPTION RETURN	27	T. Mathieu/ P. Adebo	2x, Last at IND, 10/29/23	92	Jessie Bates	at ATL, 11/26/23
LONGEST FUMBLE RETURN	8	D'Marco Jackson	vs CAR, 12/10/23	0	A. Hooker/ V. Vea, A. Winfield/ A. Huggins/ J. Paschal	4x, Last vs DET, 12/3/23

2023 BIG GAME

NTS						
300-Yard Passers		100-Yard Rushers			100-Yard Receivers	
Derek Carr vs TN, 9/10/23	305			112	Chris Olave	vs TEN, 9/10/23
Derek Carr at HOU, 10/15/23	353			104	Chris Olave	at GB, 9/24/23
Derek Carr vs JAX, 10/19/23	301			153	Rashid Shaheed	at IND, 10/29/23
Derek Carr at IND, 10/29/23	310			114	Chris Olave	at ATL, 11/26/23
Derek Carr at ATL, 11/26/23	304			119	Chris Olave	vs DET, 12/3/23
Derek Carr at LAR, 12/21/23	319			123	Chris Olave	at LAR, 12/21/23
PONENTS						
300-Yard Passers		100-Yard Rushers			100-Yard Receivers	
Matthew Stafford at LAR, 12/21/23	328	Kyren Williams at LAR, 12/21/23	104	114	Chris Godwin	vs TB, 10/1/23
Baker Mayfield at TB, 12/31/23	309			134	T.J. Hockenson	at MIN, 11/12/23
				140	Sam LaPorta	vs DET, 12/3/23
				164	Puka Nacua	at LAR, 12/21/23

2023 NEW ORLEANS SAINTS SUPPLEMENTAL STATISTICS

DRIVE ENGINEERING

SAIN	rs														
Date	Opp.	Drives	TD	FG	Miss FG	Punt	Bk Punt	Fumble	INT	Downs	Safety	Half	Game	Off.Pts.	Score Pct.
9/10	TEN	12	1	3	0	5	0	1	1	0	0	0	0	16	33.3%
9/18	@CAR	11	2	2	0	5	0	0	1	0	0	0	1	20	36.4%
9/24	@GB	10	1	1	1	7	0	0	0	0	0	0	0	10	20.0%
10/1	TB	11	0	3	0	4	0	2	1	0	0	1	0	9	27.3%
10/8	@NE	14	3	2	0	7	0	0	0	0	0	1	1	27	35.7%
10/15	@HOU	10	1	2	2	3	0	0	1	1	0	0	0	13	30.0%
10/19	JAX	14	2	3	1	4	0	0	1	2	0	1	0	24	35.7%
10/29	@IND	12	5	1	0	4	0	1	0	0	0	1	0	38	50.0%
11/5	CHI	11	2	1	1	2	0	2	3	0	0	0	0	17	27.3%
11/12	@MIN	13	2	1	0	6	0	0	2	0	0	1	1	19	23.1%
11/26	@ATL	10	0	5	1	1	0	1	1	0	0	1	0	15	50.0%
12/3	DET	12	4	0	0	4	0	1	1	1	0	1	0	28	33.3%
12/10	CAR	11	3	0	1	5	0	0	1	0	0	0	1	21	27.3%
12/17	NYG	9	3	1	0	4	0	0	0	0	0	0	1	24	44.4%
12/21	@LAR	10	3	0	0	2	0	0	1	3	0	0	1	22	30.0%
12/31	@TB	12	2	3	0	6	0	0	0	0	0	0	1	23	41.7%
TBD	ATL	0	0	0	0	0	0	0	0	0	0	0	0	0	#DIV/0!
To	tals	182	34	28	7	69	0	8	14	7	0	7	7	326	34.1%

OPPO	DNENTS	3													
Date	Opp.	Drives	TD	FG	Miss FG	Punt	Bk Punt	Fumble	INT	Downs	Safety	Half	Game	Off.Pts.	Score Pct.
9/10	TEN	12	0	5	0	3	1	0	3	0	0	0	0	15	41.7%
9/18	@CAR	11	1	3	0	5	0	1	0	0	0	1	0	17	36.4%
9/24	@GB	12	2	1	0	4	0	0	1	2	0	1	1	18	25.0%
10/1	TB	11	3	2	0	0	0	0	1	0	0	0	1	26	45.5%
10/8	@NE	14	0	0	1	8	0	1	2	2	0	0	0	0	0.0%
10/15	@HOU	12	2	2	0	5	0	0	1	0	0	1	1	20	33.3%
10/19	JAX	12	3	1	0	5	0	1	0	1	0	0	1	24	33.3%
10/29	@IND	12	3	2	0	5	0	0	1	0	0	0	1	27	41.7%
11/5	CHI	11	3	1	1	4	0	0	0	1	0	1	1	24	36.4%
11/12	@MIN	12	3	2	1	6	0	0	0	0	0	0	0	27	41.7%
11/26	@ATL	9	2	1	0	2	0	0	2	1	0	0	1	17	33.3%
12/3	DET	12	4	2	0	5	0	0	0	0	0	0	1	33	50.0%
12/10	CAR	12	0	2	1	2	0	2	0	5	0	0	0	6	16.7%
12/17	NYG	9	0	2	0	5	0	0	0	2	0	0	0	6	22.2%
12/21	@LAR	10	3	3	1	2	0	0	0	0	0	0	1	30	60.0%
12/31	@TB	12	2	0	0	5	0	2	2	0	0	1	0	13	16.7%
TBD	ATL	0	0	0	0	0	0	0	0	0	0	0	0	0	#DIV/0!
To	tals	183	31	29	5	66	1	7	13	14	0	5	9	303	32.8%

INSIDE THE RED ZONE

SAINI Date		No.	TD	FG	MFG	INT	Fumble	Dawna	Punt	Half	Fuel Dear	C	TD0/	Score Pct.	Points
	Орр.		עו					Downs			End Reg		TD%		
9/10	TEN	4	1	2	0	0	0	0	0	0	0	1	25%	75%	13
9/18	@CAR	4	2	2	0	0	0	0	0	0	0	0	50%	!00%	20
9/24	@GB	2	1	1	0	0	0	0	0	0	0	0	50%	100%	10
10/1	TB	2	0	2	0	0	0	0	0	0	0	0	0%	100%	6
10/8	@NE	4	3	0	0	0	0	0	0	0	0	1	75%	75%	21
10/15	@HOU	3	0	1	1	0	0	1	0	0	0	0	0%	33.33%	3
10/19	JAX	5	2	2	0	0	0	1	0	0	0	0	40%	80%	21
10/29	@IND	4	3	1	0	0	0	0	0	0	0	0	75%	100%	24
11/5	CHI	5	3	0	0	0	0	1	0	0	1	0	60%	60%	21
11/12	@MIN	2	2	0	0	0	0	0	0	0	0	0	100%	100%	16
11/26	@ATL	5	0	3	0	1	1	0	0	0	0	0	0%	60%	9
12/3	DET	4	4	0	0	0	0	0	0	0	0	0	100%	100%	28
12/10	CAR	4	3	0	1	0	0	0	0	0	0	0	75%	75%	21
12/17	NYG	2	2	0	0	0	0	0	0	0	0	0	100%	100%	14
12/21	@LAR	1	1	0	0	0	0	0	0	0	0	0	100%	100%	7
12/31	@TB	3	1	2	0	0	0	0	0	0	0	0	33%	100%	13
TBD	ATL	0	0	0	0	0	0	0	0	0	0	0	0	0	0
To	tals	54	28	16	2	1	1	3	0	0	1	2	51.9%	81.5%	247

OPPC	NENTS	6													
Date	Opp.	No.	TD	FG	MFG	INT	Fumble	Downs	Punt	Half	End Reg	Game	TD%	Score Pct.	Points
9/10	TEN	3	0	3	0	0	0	0	0	0	0	0	0%	100%	9
9/18	@CAR	3	1	1	0	0	1	0	0	0	0	0	33.33%	66.67%	11
9/24	@GB	3	2	0	0	0	0	1	0	0	0	0	66.67%	66.67%	15
10/1	TB	4	3	1	0	0	0	0	0	0	0	0	75%	100%	26
10/8	@NE	0	0	0	0	0	0	0	0	0	0	0	0	0	0
10/15	@HOU	4	2	2	0	0	0	0	0	0	0	0	50%	100%	20
10/19	JAX	2	2	0	0	0	0	0	0	0	0	0	100%	100%	14
10/29	@IND	3	2	1	0	0	0	0	0	0	0	0	66.67%	100%	17
11/5	CHI	4	2	1	1	0	0	1	0	0	0	1	50%	75%	17
11/12	@MIN	3	2	1	0	0	0	0	0	0	0	0	66.67%	100%	17
11/26	@ATL	2	1	0	0	1	0	0	0	0	0	0	50%	50%	7
12/3	DET	5	3	2	0	0	0	0	0	0	0	0	60%	100%	27
12/10	CAR	2	0	1	1	0	0	0	0	0	0	0	0%	50%	3
12/17	NYG	0	0	0	0	0	0	0	0	0	0	0			0
12/21	@LAR	6	3	3	0	0	0	0	0	0	0	0	50%	100%	30
12/31	@TB	0	0	0	0	0	0	0	0	0	0	0			0
TBD	ATL	0	0	0	0	0	0	0	0	0	0	0	0	0	
To	tals	44	23	16	2	1	1	2	0	0	0	1	52.3%	88.6%	213

2023 NEW ORLEANS SAINTS SCORING PLAYS

			LAYS	Div	W	W	0.1.	
PP TEN	Qtr	Time			Yards	Time	Saints	: (
	1		B. Grupe 26 yd. Field Goal	9	67	3:22	3	+
TEN	2	7:37	B. Grupe 33 yd. Field Goal	7	14	2:17	6	+
EN	3	9:25	B. Grupe 52 yd. Field Goal	7 5	60	3:30	9 16	4
TEN	3		R. Shaheed 19 yd. pass from D. Carr		33	1:45		4
AR	1		B. Grupe 28 yd. Field Goal	15	65	6:28	3	4
AR	2	9:52	B. Grupe 23 yd. Field Goal	12	51	4:23	6	4
CAR	3	2:56	T. Jones Jr. 2 yd run T. Jones Jr. 2 yd run	10	75 79	6:14 2:16	13 20	4
CAR	_							4
GB	1	6:40	J. Graham 8 yd. pass from D. Carr	9	56	4:04	7	4
GB	2	10:30	R. Shaheed 76 yd. Punt Return				14	4
GB	2	0:06	B. Grupe 25 yd. Field Goal	14	82	4:24	17	4
TB	1			11	56	5:40	3	4
TB	3		B. Grupe 32 yd. Field Goal	12	57	7:09	6	4
TB	4		B. Grupe 44 yd. Field Goal	14	49	5:02	9	4
NE	1		T. Mathieu 27 yd. interception return				7	4
NE	2	14:23	A. Kamara 2 yd. run	8	62	4:16	14	4
NE	2		C. Olave 5 yd. pass from D. Carr	5	59	2:35	21	4
NE	3	11:34	B. Grupe 54 yd. Field Goal	4	6	2:26	24	
NE	4		F. Moreau 6 yd pass from D. Carr	6	31	3:04	31	1
NE	4	5:43	B. Grupe 53 yd. Field Goal	4	2	1:32	34	1
HOU	1		R. Shaheed 34 yd. pass from D. Carr	9	75	3:28	7	1
HOU	2	0:18	B. Grupe 48 yd. Field Goal	13	46	2:38	10	1
HOU	3		B. Grupe 45 yd. Field Goal	10	48	4:44	13	1
JAX	1	1:26	B. Grupe 23 yd. Field Goal	6	12	2:10	3	
JAX	2	1:57	B. Grupe 35 yd. Field Goal	8	29	3:44	6	I
JAX	3	9:49	B. Grupe 42 yd. Field Goal	11	52	5:11	9	1
JAX	4	14:21	T. Hill 1 yd. run	16	75	7:26	16	T
JAX	4	6:38	M. Thomas 17 yd. Pass from D. Carr (D. Carr- A. Kamara Pass)	3	53	0:51	24	1
IND	1	3:44	A. Kamara 18 yd. Pass from D. Carr	7	75	3:12	7	Ī
IND	2	7:28	T. Hill 20 vd. run	8	75	4:11	14	t
IND	2	5:42	R. Shaheed 58 yd. Pass from D. Carr	2	63	0:42	21	1
IND	3	0:07	A. Kamara 16 yd. run	7	71	3:37	28	t
IND	4		T. Hill 1 yd. run	8	76	3:53	35	t
IND	4		B. Grupe 27 yd. Field Goal	9	58	3:24	38	t
CHI	1	0:44	C. Olave 8 yd. Pass from D. Carr	10	45	5:04	7	1
CHI	2	6:05	T. Hill 2 yd. Pass from D. Carr	11	75	6:47	14	t
CHI	3		B. Grupe 55 yd. Field Goal	4	2	1:16	17	t
CHI	4		J. Johnson 3 yd. Pass from T. Hill	5	47	2:54	24	t
MIN	1	1:19	B. Grupe 48 vd. Field Goal	10	46	4.58	3	t
MIN	3	5:26	C. Olave 14 yd. Pass from J. Winston (A. Kamara Run)	10	75	4:43	11	t
MIN	4	11:40	A. Perry 15 yd. Pass from J. Winston (A. Kamara Run)	9	56	3:15	19	t
ATL	1		B. Grupe 25 yd. Field Goal	10	77	3:58	3	t
ATL	2		B. Grupe 52 yd. Field Goal	7	41	2:30	6	t
ATL	2		B. Grupe 41 yd. Field Goal	12	52	5:02	9	t
ATL	3	3:27	B. Grupe 45 yd. Field Goal	14	65	8:13	12	t
ΔΤΙ	4	6:24	B. Grupe 39 yd. Field Goal	8	54	3:33	15	t
DET	2	9:08	J. Graham 6 yd. Pass from D. Carr	13	84	6:39	7	t
DET	3		A. Kamara 2 vd. run	10	75	4:56	14	t
DET	3	4-34	T. Hill 1 vd. run	7	62	3:37	21	t
DET	4	7:30	A. Kamara 1 yd. run	12	75	6:37	28	+
CAR	2		A. Kamara 9 yd. run	6	44	3:12	7	t
CAR	2				***	3.12	14	+
CAR	4	5:59	D. Jackson 8 yd. fumble return C. Olave 7 vd. Pass from D. Carr	5	64	2:13	21	4
CAR	4		U. Olave 7 yd. Pass from D. Carr J. Graham 4 yd. Pass from D. Carr	4	24	2:13 0:58	28	+
							7	+
NYG	3	0:29	K. Kirkwood 7 yd. pass from D. Carr	11	68	6:35 6:21	14	4
NYG		8:39	J. Johnson 23 yd. Pass from D. Carr					4
NYG	3	4:17	B. Grupe 50 yd. Field Goal	5 11	25	2:03 7:02	17 24	+
NYG		10:47	J. Graham 1 yd. Pass from D. Carr		65			4
LAR	2	2:28	R. Shaheed 45 yd. Pass from D. Carr	3	63	1:25	7	4
LAR	4	6:33	J. Johnson 5 yd. Pass from D. Carr	12	75	6:11	14	4
LAR	4		A. Perry 35 yd. Pass from D. Carr (D. Carr- C. Olave Pass)	2	35	0:40	22	4
TB	1	7:04	J. Johnson 4 yd. Pass from D. Carr	14	73	7:56	7	1
TB	2	1:53	T. Hill 22 yd. Pass from D. Carr	8	60	3:47	14	1
TB	2	0:09	B. Grupe 45 yd. Field Goal	7	19	1:25	17	1
TB	3	4:25	B. Grupe 28 yd. Field Goal	7	45	3:05	20	J
TR	4	3:48	B. Grupe 38 yd. Field Goal	9	43	4:02	23	T
			4 pass, 11 rush, 3 return, 0 safeties), 28 FGs - 354 pts					

Opp /s TEN	Qtr 1	13:40 3:07	N. Folk 50 vd. Field Goal	4	Yards -8	Time 1:16	Saints	
s TEN s TEN s TEN s TEN s TEN st CAR	1							3
rs TEN rs TEN rs TEN rt CAR	-		N. Folk 27 yd. Field Goal	11	66	7:11	3	6
s TEN s TEN at CAR	2	1:40	N. Folk 31 yd. Field Goal	7	57	2:49	6	9
t CAR	4		N. Folk 45 yd. Field Goal	12	48	5:11	16	12
	4	2:17	N. Folk 29 yd. Field Goal	9	62	4:25	16	15
	1	7:04	E. Piniero 52 vd. Field Goal	9	31	4.53	0	3
CAR	3	9:10	E. Piniero 54 vd. Field Goal	4	5	1:15	6	6
CAR	4	5:30	E. Pineiro 36 vd. Field Goal	11	62	7:17	13	9
CAR	4	1:16	A. Thielen 3 yd. pass from B. Young (B. young- A. Thielen Pass)	11	75	1:58	20	17
t GB	4	11:00		7	46	1:50	17	3
t GB	4	6:58	J. Love 1 vd. run (J. Love- S. Toure Pass)	7	80	1:29	17	11
t GB	4	2:56	R. Doubs 8 yd. pass from J. Love	9	80	2:27	17	18
s TB	2	5:19	C. Otton 4 yd. pass from B. Mayfield	17	87	8:51	3	7
s TB	2	0:19	T. Palmer 1 yd. pass from B. Mayfield	2	6	0:10	3	14
s TB	4	13:31	C. McLaughlin 51 yd. Field Goal	6	42	2:18	6	10
s TB	4	3:44	D. Thompkins 5 vd. pass from B. Mayfield (Pass Failed)	10	75	4:45	9	2
TB	4	2:24	C. McLaughlin 28 yd. Field Goal	4	9	0:58	9	2
HOU	1	3:41	D. Schultz 1 yd. pass from C.J. Stroud	6	59	2:15	0	7
HOU	2	10:28	K. Fairbairn 24 vd. Field Goal	11	70	4:45	7	1
HOU	2	2:56	R. Woods 6 yd. pass from C.J. Stroud	10	65	6:11	7	1
HOU	3	7:01	K. Fairbaim 22 yd. Field Goal	6	46	2:09	10	2
s JAX	1	9:44	T. Etienne 2 yd. run	10	75	5:16	0	-
JAX	2		T. Etienne 17 vd. run	7	75	3:17	3	1
JAX	2	0:32	B. McManus 43 vd. Field Goal	10	50	1:25	6	1
s JAX	3	6:47	F. Oluokun 24 vd. Interception return	10	50	1:20	9	2
s JAX	4	3:08	C. Kirk 44 yd. pass from T. Lawrence	2	46	0:37	24	3
IND	1	6:56	M. Pittman 10 yd. Pass from G. Minshew	7	81	4:19	0	
IND	2			9	73	3:55	7	
IND	2		M. Gay 20 yd. Field Goal		30	2:36	7	1
t IND		11:39	Z. Moss 1 yd. run	6				
IND	4	0:21	M. Gay 42 yd. Field Goal	13	51 75	5:21 2:30	21 35	21
			A. Ogletree 33 yd. Pass from G. Minshew					
CHI	_1_	11:21	C. Kmet 18 yd. Pass from T. Bagent	9	75	3:39	0	7
: CHI	2	12:52	C. Kmet 9 yd. Pass from T. Begent	6 13	75 62	2:52 8:16	7	1/
		3:27	C. Santos 31 yd. Field Goal					
MIN	_1_	10:47	G. Joseph 40 yd. Field Goal	8	53	4:13	0	3
MIN	2	10:14	T. Chandler 2 yd. run	11	75	6:05	3	1
MIN	2	3:30	J. Dobbs 7 yd. run	9	82	4:41	3	1
MIN	2	0:16	T. Hockenson 28 yd. Pass from J. Dobbs	7	76	1:31	3	2
MIN	3			7	49	2:47	3	2
t ATL	1	1:46	J. Bates 92 yd. Interception return				3	ï
t ATL	2	8:56	B. Robinson 10 yd. run	10	78	5:20	6	1
ATL	4	9:57	B. Robinson 26 yd, pass from D. Ridder	9	95	5:03	12	2
ATL	4	1:47	Y. Koo 39 yd. Field Goal	10	54	4:37	15	2
s DET	1		D. Montgomery 2 yd. run	7	80	3:45	0	
s DET	1	10:24	S. LaPorta 13 yd. Pass from J. Godd	3	17	0:40	0	1
s DET	1	8:15	A. St. Brown 25 yd. Pass from J. Goff	3	54	1:19	0	2
s DET	2	0:08	R. Patterson 26 yd. Field Goal	12	62	5:16	7	2
s DET	3	0:00	R. Patterson 32 yd. Field Goal	7	65	4:34	21	2
s DET	4	14:07	J. Williams 19 yd. run (Pass Failed)	2	26	0:49	21	3
s CAR	2	9:16	E. Pineiro 47 yd. Field Goal	12	46	5:39	7	- 2
s CAR	3	4:57	E. Pineiro 29 yd. Field Goal	12	75	6:16	14	Ī
s NYG	1	10:00	R. Bullock 56 yd. Field Goal	9	37	5:00	0	
NYG	2	0:00	J. Gillan 40 yd. Field Goal	13	39	2:55	7	_
LAR	1	2:28	P. Nacua 2 yd. Pass from M. Stafford	14	95	7:56	0	
LAR	2	10:23	L. Havrisik 20 yd. Field Goal	7	50	3:09	0	1
t LAR	2	0:21	D. Robinson 4 yd. Pass from M. Stafford	5	58	0:35	7	-1
t LAR	3	11:10	L. Havrisik 22 yd. Field Goal	10	72	3:50	7	2
t LAR	3	5:42	K. Williams 10 yd. run	5	41	2:45	7	2
t LAR	4		L. Havrisik 32 yd. Field Goal	9	56	4:55	7	3
t TB	4	7:50	T. Palmer 22 yd. Pass from B. Mayfield	8	91	2:40	20	7
t TB	4	1:37	C. Godwin 47 yd. Pass from B. Mayfield (pass failed)	2	54	0:15	23	1

GOAL-TO-GO SITUATIONS

SAINTS									_			_			
Date	Орр.	No.	TD	FG	MFG	INT	Fumble	Downs	Punt	Half	End Reg	Game	TD%	Score Pct.	Points
9/10	TEN	1	0	0	0	0	0	0	0	0	0	1	0.0%	0.0%	0
9/18	@CAR	3	2	1	0	0	0	0	0	0	0	0	66.7%	100.0%	17
9/24	@GB	1	0	1	0	0	0	0	0	0	0	0	0.0%	100.0%	3
10/1	TB	0	0	0	0	0	0	0	0	0	0	0			0
10/8	@NE	3	3	0	0	0	0	0	0	0	0	0	100.0%	100.0%	21
10/15	@HOU	0	0	0	0	0	0	0	0	0	0	0			0
10/19	JAX	3	1	1	0	0	0	1	0	0	0	0	33.3%	66.7%	10
10/29	@IND	2	1	1	0	0	0	0	0	0	0	0	50.0%	100.0%	10
11/5	CHI	4	3	0	0	0	0	0	0	0	0	1	75.0%	75.0%	21
11/12	@MIN	0	0	0	0	0	0	0	0	0	0	0			0
11/26	@ATL	1	0	1	0	0	0	0	0	0	0	0	0.0%	100.0%	3
12/3	DET	4	4	0	0	0	0	0	0	0	0	0	100.0%	100.0%	28
12/10	CAR	2	2	0	0	0	0	0	0	0	0	0	100.0%	100.0%	14
12/17	NYG	1	1	0	0	0	0	0	0	0	0	0	100.0%	100.0%	7
12/21	@LAR	0	0	0	0	0	0	0	0	0	0	0			0
12/31	@TB	1	1	0	0	0	0	0	0	0	0	0	100.0%	100.0%	7
TBD	ATL														
Tota	ıls	26	18	5	0	0	0	1	0	0	0	2	69.2%	88.5%	141

OPPONE	NTS														
Date	Орр.	No.	TD	FG	MFG	INT	Fumble	Downs	Punt	Half	End Reg	Game	TD%	Score Pct.	Points
9/10	TEN	0	0	0	0	0	0	0	0	0	0	0			0
9/18	@CAR	1	1	0	0	0	0	0	0	0	0	0	100.0%	100.0%	8
9/24	@GB	1	1	0	0	0	0	0	0	0	0	0	100.0%	100.0%	8
10/1	TB	3	3	0	0	0	0	0	0	0	0	0	100.0%	100.0%	20
10/8	@NE	0	0	0	0	0	0	0	0	0	0	0			0
10/15	@HOU	3	2	1	0	0	0	0	0	0	0	0	66.7%	100.0%	17
10/19	JAX	2	2	0	0	0	0	0	0	0	0	0	100.0%	100.0%	14
10/29	@IND	1	1	0	0	0	0	0	0	0	0	0	100.0%	100.0%	7
11/5	CHI	1	1	0	0	0	0	0	0	0	0	0	100.0%	100%	7
11/12	@MIN	1	1	0	0	0	0	0	0	0	0	0	100.0%	100.0%	7
11/26	@ATL	1	0	0	0	1	0	0	0	0	0	0	0.0%	0.0%	0
12/3	DET	1	1	0	0	0	0	0	0	0	0	0	100.0%	100.0%	7
12/10	CAR	1	0	1	0	0	0	0	0	0	0	0	0.0%	100.0%	3
12/17	NYG	0	0	0	0	0	0	0	0	0	0	0			0
12/21	@LAR	2	1	1	0	0	0	0	0	0	0	0	50.0%	100.0%	10
12/31	@TB	0	0	0	0	0	0	0	0	0	0	0			0
TBD	ATL														
Tota	S	18	14	3	0	1	0	0	0	0	0	0	77.8%	94.4%	108

		TAKE	WAYS		GIVE	AWAYS	5		
		INT	Fum	Total	INT	Fum	Total	+/-	Rec
9/10	TEN	3	0	3	1	1	2	1	W
9/18	@CAR	0	1	1	1	0	1	0	W
9/24	@GB	1	0	1	0	0	0	1	L
10/1	TB	1	0	1	1	2	3	-2	L
10/8	@NE	2	1	3	0	0	0	3	W
10/15	@HOU	1	0	1	1	1	2	-1	L
10/19	JAX	0	2	2	1	0	1	1	L
10/29	@IND	1	0	1	0	1	1	0	W
11/5	CHI	3	2	5	0	0	0	5	W
11/12	@MIN	0	0	0	2	0	2	-2	L
11/26	@ATL	2	0	2	1	1	2	0	L
12/3	DET	0	0	0	1	1	2	-2	L
12/10	CAR	0	2	2	1	0	1	1	W
12/17	NYG	0	0	0	0	0	0	0	W
12/21	@LAR	0	0	0	1	0	1	-1	L
12/31	@TB	2	2	4	0	0	0	4	W
TBD	ATL								
Total	s	16	10	26	11	7	18	8	(8-8)

3rd DOWN CONVERSIONS											
SAINTS											
3rd &	Made	Att.	Percent								
1	15	21	71.4%								
2	9	15	60.0%								
3	11	20	55.0%								
4	8	16	50.0%								
5	5	18	27.8%								
6	8	24	33.3%								
7	10	21	47.6%								
8	9	22	40.9%								
9	3	18	16.7%								
10+	10	50	20.0%								
Totals	88	225	39.1%								

BLOCKS				
	FGs	PATs	Punts	Total
Saints	0	0	1	1
Opp.	0	0	0	0

OPPONE	NIS		
3rd &	Made	Att.	Percent
1	12	20	60.0%
2	4	19	21.1%
3	4	11	36.4%
4	8	15	53.3%
5	6	18	33.3%
6	11	22	50.0%
7	9	22	40.9%
8	3	13	23.1%
9	5	13	38.5%
10+	12	62	19.4%
Totals	74	215	34.4%

 Made
 Att.
 Pct.

 Saints
 8
 18
 44.4%

 Opp.
 11
 25
 44.0%

SCORING BY QUARTERS

SAINTS								OPPONE	NTS						
Date	Орр.	1st	2nd	3rd	4th	OT	Total	Date	Орр.	1st	2nd	3rd	4th	OT	Total
9/10	TEN	3	3	10	0		16	9/10	TEN	6	3	0	6		15
9/18	@CAR	3	3	7	7		20	9/18	@CAR	3	0	3	11		17
9/24	@GB	7	10	0	0		17	9/24	@GB	0	0	0	18		18
10/1	TB	3	0	3	3		9	10/1	TB	0	14	0	12		26
10/8	@NE	7	14	3	10		34	10/8	@NE	0	0	0	0		0
10/15	@HOU	7	3	3	0		13	10/15	@HOU	7	10	3	0		20
10/19	JAX	3	3	3	15		24	10/19	JAX	7	10	7	7		31
10/29	@IND	7	14	7	10		38	10/29	@IND	7	13	0	7		27
11/5	CHI	7	7	3	7		24	11/5	CHI	7	7	3	0		17
11/12	@MIN	3	0	8	8		19	11/12	@MIN	3	21	3	0		27
11/26	@ATL	3	6	3	3		15	11/26	@ATL	7	7	0	10		24
12/3	DET	0	7	14	7		28	12/3	DET	21	3	3	6		33
12/10	CAR	0	14	0	14		28	12/10	CAR	0	3	3	0		6
12/17	NYG	7	0	10	7		24	12/17	NYG	3	3	0	0		6
12/21	@LAR	0	7	0	15		22	12/21	@LAR	7	10	10	3		30
12/31	@TB	7	10	3	3		23	12/31	@TB	0	0	0	13		13
TBD	ATL						0	TBD	ATL						0
Totale		67	101	77	100	-	354	Totale		78	104	35	a3	0	310

2023 NEW ORLEANS SAINTS TURNOVER TABLE

nn		IVEAWAYS Turnover	Spot*	Result
pp s TEN	2	R. Tannehill intercepted by M. Lattimore	NO 41	Punt
S TEN	3	R. Tannehill intercepted by M. Maye	NO 1	Field Goal
s TEN	3	R. Tannehill intercepted by W. Maye	TEN 33	Touchdown
CAR		B. Young fumble (C. Granderson), recovered by P. Adebo	NO 23	Punt
t GB		J. Love intercepted by L. Johnson Jr.	NO 38	Punt
s TB	2	B. Mayfield intercepted by I. Yiadom	NO 1	Fumble
t NE	1	M. Jones intercepted by T. Mathieu, returned for 27 yd. Touchdown	NE 27	Touchdown
t NE	3	M. Jones fumble (aborted), recovered by C. Jordan	NE 29	Field Goal
t NE	3	M. Jones intercepted by P. Werner	NE 31	Touchdown
t HOU	1	C.J. Stroud intercepted by Z. Baun	NO 45	Fumble
s JAX	1	C. Kirk fumble (P. Adebo), recovered by C. Granderson	NO 40	Punt
s JAX	1	T. Campbell muff punt, recovered by C. Oranderson	JAX 19	Field Goal
t IND	3	G. Minshew intercepted by P. Adebo	NO 2	Touchdown
	+		-	
s CHI	1	T. Bagent intercepted by P. Adebo	50	Touchdown
s CHI	3	D. Moore fumble (P. Adebo), recovered by P. Adebo	CHI 39	Field Goal
s CHI	+	T. Bagent intercepted by M. Maye	CHI 38	Downs
s CHI s CHI	4	T. Bagent intercepted by P. Adebo T. Bagent fumble (D. Davis), recovered by P. Werner	CHI 46 CHI 20	Punt End of Game
	+			
t ATL	2	D. Ridder intercepted by T. Mathieu	NO 1 NO 28	End of Half
t ATL	+	D. Ridder intercepted by T. Mathieu		Fumble
s CAR	1	B. Young fumble (J. Howden), recovered by P. Werner	CAR 37	Punt
s CAR		J. Hekker fumble (N. Sewell), recovered by D. Jackson , returned for 8 yd. Touchdown	CAR 8	Touchdown
t TB	2	B. Mayfield intercepted by A. Taylor	NO 2	Punt
t TB	3	R. White fumble (J. Abram), recovered by D. Davis	NO 25	Field Goal
t TB	4	B. Mayfield intercepted by J. Abram	No 46	Punt
t TB	4	T. Palmer fymble, recovered by I. Yiadom	NO 13	Punt
				Punt
aints Ta	keav	vay Totals: 26 Takeaways (16 interceptions, 9 fumbles, 1 muffed kicks), 57 points (6 l		Punt
aints Ta	ikeav GIVE	vay Totals: 26 Takeaways (16 interceptions, 9 fumbles, 1 muffed kicks), 57 points (6 l	IDs, 5 FG)	Punt
aints Ta AINTS Opp	ikeav GIVE	vay Totals: 26 Takeaways (16 interceptions, 9 fumbles, 1 muffed kicks), 57 points (6 TAWAYS Turnover	CDs, 5 FG) Spot*	Result
aints Ta AINTS Opp s TEN	keav GIVE Qtr	vay Totals: 26 Takeaways (16 interceptions, 9 fumbles, 1 muffed kicks), 57 points (6 TAWAYS Turnover	Spot*	Result Field Goal
aints Ta AINTS Opp s TEN s TEN	keav GIVI= Qtr 1	vay Totals: 26 Takeaways (16 interceptions, 9 fumbles, 1 muffed kicks), 57 points (6 TAWAYS Turnover R. Shaheed fumble (A. Hooker), recovered by A. Hooker D. Carr intercepted by A. Hooker	Spot* NO 24 TEN 12	Result Field Goal End of Half
aints Ta AINTS Opp s TEN s TEN t CAR	GIVE Qtr 1 2	vay Totals: 26 Takeaways (16 interceptions, 9 fumbles, 1 muffed kicks), 57 points (6 TAWAYS Turnover R. Shaheed fumble (A. Hooker), recovered by A. Hooker D. Carr intercepted by A. Hooker D. Carr intercepted by V. Bell	Spot* NO 24 TEN 12 NO 37	Result Field Goal End of Half Fumble
Faints Ta FAINTS Opp S TEN S TEN t CAR S TB	GIVE Qtr 1 2 2	vay Totals: 26 Takeaways (16 interceptions, 9 fumbles, 1 muffed kicks), 57 points (6 Takeaways) Turnover R. Shaheed fumble (A. Hooker), recovered by A. Hooker D. Carr intercepted by A. Hooker D. Carr intercepted by V. Bell A. Prentice fumble (A. Winfield), recovered by A. Winfield	Spot* NO 24 TEN 12 NO 37 NO 6	Result Field Goal End of Half Fumble Touchdown
aints Ta AINTS Opp s TEN s TEN t CAR s TB s TB	GIVE Qtr 1 2	vay Totals: 26 Takeaways (16 interceptions, 9 fumbles, 1 muffed kicks), 57 points (6 Takeaways) Turnover R. Shaheed fumble (A. Hooker), recovered by A. Hooker D. Carr intercepted by A. Hooker D. Carr intercepted by V. Bell A. Prentice fumble (A. Winfield), recovered by A. Winfield D. Carr fumble (V. Vea), recovered by L. Hall	Spot* NO 24 TEN 12 NO 37	Result Field Goal End of Half Fumble Touchdown Field Goal
aints Ta AINTS Opp s TEN s TEN t CAR s TB s TB	GIVE Qtr 1 2 2 4	vay Totals: 26 Takeaways (16 interceptions, 9 fumbles, 1 muffed kicks), 57 points (6 Takeaways (16 interceptions, 9 fumbles, 1 muffed kicks), 57 points (6 Takeaways (16 interceptions), 12 furnover R. Shaheed fumble (A. Hooker), recovered by A. Hooker D. Carr intercepted by A. Hooker D. Carr intercepted by V. Bell A. Prentice fumble (A. Winfield), recovered by A. Winfield D. Carr fumble (V. Vea), recovered by L. Hall J. Winston intercepted by D. Delaney	Spot* NO 24 TEN 12 NO 37 NO 6 NO 19 TB 42	Result Field Goal End of Half Fumble Touchdown Field Goal End of Game
AINTS PPP S TEN S TEN t CAR S TB S TB S TB	GIVE Qtr 1 2 2 4	vay Totals: 26 Takeaways (16 interceptions, 9 fumbles, 1 muffed kicks), 57 points (6 Takeaways (16 interceptions, 9 fumbles, 1 muffed kicks), 57 points (6 Takeaways (16 interceptions), recovered by A. Hooker R. Shaheed fumble (A. Hooker), recovered by A. Hooker D. Carr intercepted by V. Bell A. Prentice fumble (A. Winfield), recovered by A. Winfield D. Carr fumble (V. Vea), recovered by L. Hall J. Winston intercepted by D. Delaney Z. Baun fumble (N. Collins), recovered by T. Howard	Spot* NO 24 TEN 12 NO 37 NO 6 NO 19 TB 42	Result Field Goal End of Half Fumble Touchdown Field Goal End of Game Touchdown
AINTS PPP S TEN T CAR T	Qtr 1 2 2 4 4 1 4	vay Totals: 26 Takeaways (16 interceptions, 9 fumbles, 1 muffed kicks), 57 points (6 Takeaways) Turnover R. Shaheed fumble (A. Hooker), recovered by A. Hooker D. Carr intercepted by A. Hooker D. Carr intercepted by V. Bell A. Prentice fumble (A. Winfield), recovered by A. Winfield D. Carr fumble (V. Vea), recovered by L. Hall J. Winston intercepted by D. Delaney Z. Baun fumble (N. Collins), recovered by T. Howard D. Carr intercepted by S. Nelson	Spot* NO 24 TEN 12 NO 37 NO 6 NO 19 TB 42 HOU 45 HOU 2	Result Field Goal End of Half Fumble Touchdown Field Goal End of Game Touchdown End of Game
AINTS PPP S TEN S TEN T CAR S TB S TB T B T HOU T HOU S JAX		vay Totals: 26 Takeaways (16 interceptions, 9 fumbles, 1 muffed kicks), 57 points (6 Takeaways) Turnover R. Shaheed fumble (A. Hooker), recovered by A. Hooker D. Carr intercepted by A. Hooker D. Carr intercepted by V. Bell A. Prentice fumble (A. Winfield), recovered by A. Winfield D. Carr fumble (V. Vea), recovered by L. Hall J. Winston intercepted by D. Delaney Z. Baun fumble (N. Collins), recovered by T. Howard D. Carr intercepted by S. Nelson D. Carr intercepted by F. Oluokun, returned for 24 yd. Touchdown	Spot* NO 24 TEN 12 NO 37 NO 6 NO 19 TB 42 HOU 45 HOU 2 NO 24	Result Field Goal End of Half Fumble Touchdown Field Goal End of Game Touchdown End of Game Touchdown
aints Ta AINTS Opp S TEN S TEN t CAR S TB S TB S TB t HOU t HOU S JAX t IND	Qtr 1 2 2 4 4 1 4 3 2	vay Totals: 26 Takeaways (16 interceptions, 9 fumbles, 1 muffed kicks), 57 points (6 Takeaways) Turnover R. Shaheed fumble (A. Hooker), recovered by A. Hooker D. Carr intercepted by A. Hooker D. Carr intercepted by V. Bell A. Prentice fumble (A. Winfield), recovered by A. Winfield D. Carr fumble (V. Vea), recovered by L. Hall J. Winston intercepted by D. Delaney Z. Baun fumble (N. Collins), recovered by T. Howard D. Carr intercepted by S. Nelson D. Carr intercepted by F. Oluokun, returned for 24 yd. Touchdown D. Carr fumble (D. Buckner), recovered by D. Odeyingbo	Spot* NO 24 TEN 12 NO 37 NO 6 NO 19 TB 42 HOU 45 HOU 2 NO 30	Result Field Goal End of Half Fumble Touchdown Field Goal End of Game Touchdown End of Game Touchdown Touchdown
aints Ta	Qtr 1 2 2 4 4 1 4 3 2 4	vay Totals: 26 Takeaways (16 interceptions, 9 fumbles, 1 muffed kicks), 57 points (6 Takeaways) Turnover R. Shaheed fumble (A. Hooker), recovered by A. Hooker D. Carr intercepted by A. Hooker D. Carr intercepted by V. Bell A. Prentice fumble (A. Winfield), recovered by A. Winfield D. Carr fumble (V. Vea), recovered by L. Hall J. Winston intercepted by D. Delaney Z. Baun fumble (N. Collins), recovered by T. Howard D. Carr intercepted by S. Nelson D. Carr intercepted by F. Oluokun, returned for 24 yd. Touchdown D. Carr fumble (D. Buckner), recovered by D. Odeyingbo J. Winston intercepted by M. Blackmon	Spot* NO 24 TEN 12 NO 37 NO 6 NO 19 TB 42 HOU 45 HOU 2 NO 30 MIN 18	Result Field Goal End of Half Fumble Touchdown Field Goal End of Game Touchdown End of Game Touchdown Touchdown Punt
aints Ta		vay Totals: 26 Takeaways (16 interceptions, 9 fumbles, 1 muffed kicks), 57 points (6 Takeaways) Turnover R. Shaheed fumble (A. Hooker), recovered by A. Hooker D. Carr intercepted by A. Hooker D. Carr intercepted by V. Bell A. Prentice fumble (A. Winfield), recovered by A. Winfield D. Carr fumble (V. Vea), recovered by L. Hall J. Winston intercepted by D. Delaney Z. Baun fumble (N. Collins), recovered by T. Howard D. Carr intercepted by S. Nelson D. Carr intercepted by F. Oluokun, returned for 24 yd. Touchdown D. Carr fumble (D. Buckner), recovered by D. Odeyingbo J. Winston intercepted by M. Blackmon J. Winston intercepted by B. Murphy	Spot* NO 24 TEN 12 NO 37 NO 6 NO 19 TB 42 HOU 45 HOU 2 NO 24 NO 30 MIN 18 MIN 9	Result Field Goal End of Half Fumble Touchdown Field Goal End of Game Touchdown End of Game Touchdown Touchdown Punt
paints TavalINTS ppp s TEN s TEN t CAR s TB s TB t HOU t HOU s JAX t IND t MIN t MIN t ATL		vay Totals: 26 Takeaways (16 interceptions, 9 fumbles, 1 muffed kicks), 57 points (6 Takeaways) Turnover R. Shaheed fumble (A. Hooker), recovered by A. Hooker D. Carr intercepted by A. Hooker D. Carr intercepted by V. Bell A. Prentice fumble (A. Winfield), recovered by A. Winfield D. Carr fumble (V. Vea), recovered by L. Hall J. Winston intercepted by D. Delaney J. Baun fumble (N. Collins), recovered by T. Howard D. Carr intercepted by S. Nelson D. Carr intercepted by F. Oluokun, returned for 24 yd. Touchdown D. Carr fumble (D. Buckner), recovered by D. Odeyingbo J. Winston intercepted by M. Blackmon J. Winston intercepted by B. Murphy D. Carr intercepted by J. Bates, returned for 92 yd. Touchdown	Spot* NO 24 TEN 12 NO 37 NO 6 NO 19 TB 42 HOU 45 HOU 2 NO 30 MIN 18 MIN 9 ATL 8	Result Field Goal End of Half Fumble Touchdown Field Goal End of Game Touchdown End of Game Touchdown Touchdown Punt Punt Touchdown
aints Ta		vay Totals: 26 Takeaways (16 interceptions, 9 fumbles, 1 muffed kicks), 57 points (6 Takeaways) Turnover R. Shaheed fumble (A. Hooker), recovered by A. Hooker D. Carr intercepted by A. Hooker D. Carr intercepted by V. Bell A. Prentice fumble (A. Winfield), recovered by A. Winfield D. Carr fumble (V. Vea), recovered by L. Hall J. Winston intercepted by D. Delaney Z. Baun fumble (N. Collins), recovered by T. Howard D. Carr intercepted by S. Nelson D. Carr intercepted by F. Oluokun, returned for 24 yd. Touchdown D. Carr fumble (D. Buckner), recovered by D. Odeyingbo J. Winston intercepted by M. Blackmon J. Winston intercepted by B. Murphy D. Carr intercepted by J. Bates, returned for 92 yd. Touchdown T. Hill fumble (J. Bates), recovered by A. Huggins	Spot* NO 24 TEN 12 NO 37 NO 6 NO 19 TB 42 HOU 45 HOU 2 NO 30 MIN 18 MIN 9 ATL 8 ATL 5	Result Field Goal End of Half Fumble Touchdown Field Goal End of Game Touchdown End of Game Touchdown Touchdown Punt Punt Touchdown Touchdown
aints Ta AINTS DPP S TEN S TEN t CAR S TB S TB T B T HOU T H	Reave Color Colo	vay Totals: 26 Takeaways (16 interceptions, 9 fumbles, 1 muffed kicks), 57 points (6 Takeaways) Turnover R. Shaheed fumble (A. Hooker), recovered by A. Hooker D. Carr intercepted by A. Hooker D. Carr intercepted by V. Bell A. Prentice fumble (A. Winfield), recovered by A. Winfield D. Carr fumble (V. Vea), recovered by L. Hall J. Winston intercepted by D. Delaney Z. Baun fumble (N. Collins), recovered by T. Howard D. Carr intercepted by S. Nelson D. Carr intercepted by F. Oluokun, returned for 24 yd. Touchdown D. Carr fumble (D. Buckner), recovered by D. Odeyingbo J. Winston intercepted by M. Blackmon J. Winston intercepted by B. Murphy D. Carr intercepted by J. Bates, returned for 92 yd. Touchdown T. Hill fumble (J. Bates), recovered by A. Huggins D. Carr intercepted by B. Branch	Spot* NO 24 TEN 12 NO 37 NO 6 NO 19 TB 42 HOU 45 HOU 2 NO 30 MIN 18 MIN 9 ATL 8 ATL 5 NO 30	Result Field Goal End of Half Fumble Touchdown Field Goal End of Game Touchdown End of Game Touchdown Touchdown Punt Punt Touchdown Touchdown Touchdown Touchdown Touchdown
aints Ta AINTS PP s TEN t CAR s TB s TB s TB t HOU t HOU t HOU t MIN t MIN t ATL t ATL s DET s DET		vay Totals: 26 Takeaways (16 interceptions, 9 fumbles, 1 muffed kicks), 57 points (6 Takeaways) Turnover R. Shaheed fumble (A. Hooker), recovered by A. Hooker D. Carr intercepted by A. Hooker D. Carr intercepted by V. Bell A. Prentice fumble (A. Winfield), recovered by A. Winfield D. Carr fumble (V. Vea), recovered by L. Hall J. Winston intercepted by D. Delaney Z. Baun fumble (N. Collins), recovered by T. Howard D. Carr intercepted by F. Oluokun, returned for 24 yd. Touchdown D. Carr fumble (D. Buckner), recovered by D. Odeyingbo J. Winston intercepted by M. Blackmon J. Winston intercepted by B. Murphy D. Carr intercepted by J. Bates, returned for 92 yd. Touchdown T. Hill fumble (J. Bates), recovered by A. Huggins D. Carr intercepted by B. Branch D. Carr fumble, recovered by J. Paschal	Spot* NO 24 TEN 12 NO 37 NO 6 NO 19 TB 42 HOU 45 HOU 24 NO 30 MIN 18 MIN 9 ATL 8 ATL 5 NO 30 NO 26	Result Field Goal End of Half Fumble Touchdown Field Goal End of Game Touchdown End of Game Touchdown Punt Punt Touchdown Touchdown Touchdown Touchdown Touchdown Touchdown Touchdown Touchdown
aints Ta AINTS PPP S TEN S TEN S TB		vay Totals: 26 Takeaways (16 interceptions, 9 fumbles, 1 muffed kicks), 57 points (6 Takeaways) Turnover R. Shaheed fumble (A. Hooker), recovered by A. Hooker D. Carr intercepted by A. Hooker D. Carr intercepted by V. Bell A. Prentice fumble (A. Winfield), recovered by A. Winfield D. Carr fumble (V. Vea), recovered by L. Hall J. Winston intercepted by D. Delaney Z. Baun fumble (N. Collins), recovered by T. Howard D. Carr intercepted by S. Nelson D. Carr intercepted by F. Oluokun, returned for 24 yd. Touchdown D. Carr fumble (D. Buckner), recovered by D. Odeyingbo J. Winston intercepted by M. Blackmon J. Winston intercepted by B. Murphy D. Carr intercepted by J. Bates, returned for 92 yd. Touchdown T. Hill fumble (J. Bates), recovered by A. Huggins D. Carr intercepted by B. Branch D. Carr fumble, recovered by J. Paschal D. Carr intercepted by D. Brown	Spot* NO 24 TEN 12 NO 37 NO 6 NO 19 TB 42 HOU 45 HOU 2 NO 30 MIN 18 MIN 9 ATL 8 ATL 5 NO 30 NO 26 NO 47	Result Field Goal End of Half Fumble Touchdown Field Goal End of Game Touchdown End of Game Touchdown Touchdown Punt Punt Touchdown
aints Ta		vay Totals: 26 Takeaways (16 interceptions, 9 fumbles, 1 muffed kicks), 57 points (6 Takeaways) Turnover R. Shaheed fumble (A. Hooker), recovered by A. Hooker D. Carr intercepted by A. Hooker D. Carr intercepted by V. Bell A. Prentice fumble (A. Winfield), recovered by A. Winfield D. Carr fumble (V. Vea), recovered by L. Hall J. Winston intercepted by D. Delaney Z. Baun fumble (N. Collins), recovered by T. Howard D. Carr intercepted by F. Oluokun, returned for 24 yd. Touchdown D. Carr fumble (D. Buckner), recovered by D. Odeyingbo J. Winston intercepted by M. Blackmon J. Winston intercepted by B. Murphy D. Carr intercepted by J. Bates, returned for 92 yd. Touchdown T. Hill fumble (J. Bates), recovered by A. Huggins D. Carr intercepted by B. Branch D. Carr fumble, recovered by J. Paschal	Spot* NO 24 TEN 12 NO 37 NO 6 NO 19 TB 42 HOU 45 HOU 24 NO 30 MIN 18 MIN 9 ATL 8 ATL 5 NO 30 NO 26	Result Field Goal End of Half Fumble Touchdown Field Goal End of Game Touchdown End of Game Touchdown Punt Punt Touchdown Touchdown Touchdown Touchdown Touchdown Touchdown Touchdown Touchdown
aints Ta AINTS DPP S TEN S TEN T CAR S TB T HOU		vay Totals: 26 Takeaways (16 interceptions, 9 fumbles, 1 muffed kicks), 57 points (6 Takeaways) Turnover R. Shaheed fumble (A. Hooker), recovered by A. Hooker D. Carr intercepted by A. Hooker D. Carr intercepted by V. Bell A. Prentice fumble (A. Winfield), recovered by A. Winfield D. Carr fumble (V. Vea), recovered by L. Hall J. Winston intercepted by D. Delaney Z. Baun fumble (N. Collins), recovered by T. Howard D. Carr intercepted by S. Nelson D. Carr intercepted by F. Oluokun, returned for 24 yd. Touchdown D. Carr fumble (D. Buckner), recovered by D. Odeyingbo J. Winston intercepted by M. Blackmon J. Winston intercepted by B. Murphy D. Carr intercepted by J. Bates, returned for 92 yd. Touchdown T. Hill fumble (J. Bates), recovered by A. Huggins D. Carr intercepted by B. Branch D. Carr fumble, recovered by J. Paschal D. Carr intercepted by D. Brown	Spot* NO 24 TEN 12 NO 37 NO 6 NO 19 TB 42 HOU 45 HOU 2 NO 30 MIN 18 MIN 9 ATL 8 ATL 5 NO 30 NO 26 NO 47	Result Field Goal End of Half Fumble Touchdown Field Goal End of Game Touchdown End of Game Touchdown Touchdown Punt Punt Touchdown
aints Ta AINTS DPP S TEN S TEN T CAR S TB T HOU		vay Totals: 26 Takeaways (16 interceptions, 9 fumbles, 1 muffed kicks), 57 points (6 Takeaways) Turnover R. Shaheed fumble (A. Hooker), recovered by A. Hooker D. Carr intercepted by A. Hooker D. Carr intercepted by V. Bell A. Prentice fumble (A. Winfield), recovered by A. Winfield D. Carr fumble (V. Vea), recovered by L. Hall J. Winston intercepted by D. Delaney Z. Baun fumble (N. Collins), recovered by T. Howard D. Carr intercepted by S. Nelson D. Carr intercepted by F. Oluokun, returned for 24 yd. Touchdown D. Carr fumble (D. Buckner), recovered by D. Odeyingbo J. Winston intercepted by M. Blackmon J. Winston intercepted by B. Murphy D. Carr intercepted by J. Bates, returned for 92 yd. Touchdown T. Hill fumble (J. Bates), recovered by A. Huggins D. Carr intercepted by B. Branch D. Carr fumble, recovered by J. Paschal D. Carr intercepted by D. Brown	Spot* NO 24 TEN 12 NO 37 NO 6 NO 19 TB 42 HOU 45 HOU 2 NO 30 MIN 18 MIN 9 ATL 8 ATL 5 NO 30 NO 26 NO 47	Result Field Goal End of Half Fumble Touchdown Field Goal End of Game Touchdown End of Game Touchdown Touchdown Punt Punt Touchdown
aints Ta AINTS DPP S TEN S TEN T CAR S TB T HOU		vay Totals: 26 Takeaways (16 interceptions, 9 fumbles, 1 muffed kicks), 57 points (6 Takeaways) Turnover R. Shaheed fumble (A. Hooker), recovered by A. Hooker D. Carr intercepted by A. Hooker D. Carr intercepted by V. Bell A. Prentice fumble (A. Winfield), recovered by A. Winfield D. Carr fumble (V. Vea), recovered by L. Hall J. Winston intercepted by D. Delaney Z. Baun fumble (N. Collins), recovered by T. Howard D. Carr intercepted by S. Nelson D. Carr intercepted by F. Oluokun, returned for 24 yd. Touchdown D. Carr fumble (D. Buckner), recovered by D. Odeyingbo J. Winston intercepted by M. Blackmon J. Winston intercepted by B. Murphy D. Carr intercepted by J. Bates, returned for 92 yd. Touchdown T. Hill fumble (J. Bates), recovered by A. Huggins D. Carr intercepted by B. Branch D. Carr fumble, recovered by J. Paschal D. Carr intercepted by D. Brown	Spot* NO 24 TEN 12 NO 37 NO 6 NO 19 TB 42 HOU 45 HOU 2 NO 30 MIN 18 MIN 9 ATL 8 ATL 5 NO 30 NO 26 NO 47	Result Field Goal End of Half Fumble Touchdown Field Goal End of Game Touchdown End of Game Touchdown Touchdown Punt Punt Touchdown
aints Ta AINTS DPP S TEN S TEN T CAR S TB T HOU		vay Totals: 26 Takeaways (16 interceptions, 9 fumbles, 1 muffed kicks), 57 points (6 Takeaways) Turnover R. Shaheed fumble (A. Hooker), recovered by A. Hooker D. Carr intercepted by A. Hooker D. Carr intercepted by V. Bell A. Prentice fumble (A. Winfield), recovered by A. Winfield D. Carr fumble (V. Vea), recovered by L. Hall J. Winston intercepted by D. Delaney Z. Baun fumble (N. Collins), recovered by T. Howard D. Carr intercepted by S. Nelson D. Carr intercepted by F. Oluokun, returned for 24 yd. Touchdown D. Carr fumble (D. Buckner), recovered by D. Odeyingbo J. Winston intercepted by M. Blackmon J. Winston intercepted by B. Murphy D. Carr intercepted by J. Bates, returned for 92 yd. Touchdown T. Hill fumble (J. Bates), recovered by A. Huggins D. Carr intercepted by B. Branch D. Carr fumble, recovered by J. Paschal D. Carr intercepted by D. Brown	Spot* NO 24 TEN 12 NO 37 NO 6 NO 19 TB 42 HOU 45 HOU 2 NO 30 MIN 18 MIN 9 ATL 8 ATL 5 NO 30 NO 26 NO 47	Result Field Goal End of Half Fumble Touchdown Field Goal End of Game Touchdown End of Game Touchdown Touchdown Punt Punt Touchdown
aints Ta AINTS DPP S TEN S TEN T CAR S TB T HOU		vay Totals: 26 Takeaways (16 interceptions, 9 fumbles, 1 muffed kicks), 57 points (6 Takeaways) Turnover R. Shaheed fumble (A. Hooker), recovered by A. Hooker D. Carr intercepted by A. Hooker D. Carr intercepted by V. Bell A. Prentice fumble (A. Winfield), recovered by A. Winfield D. Carr fumble (V. Vea), recovered by L. Hall J. Winston intercepted by D. Delaney Z. Baun fumble (N. Collins), recovered by T. Howard D. Carr intercepted by S. Nelson D. Carr intercepted by F. Oluokun, returned for 24 yd. Touchdown D. Carr fumble (D. Buckner), recovered by D. Odeyingbo J. Winston intercepted by M. Blackmon J. Winston intercepted by B. Murphy D. Carr intercepted by J. Bates, returned for 92 yd. Touchdown T. Hill fumble (J. Bates), recovered by A. Huggins D. Carr intercepted by B. Branch D. Carr fumble, recovered by J. Paschal D. Carr intercepted by D. Brown	Spot* NO 24 TEN 12 NO 37 NO 6 NO 19 TB 42 HOU 45 HOU 2 NO 30 MIN 18 MIN 9 ATL 8 ATL 5 NO 30 NO 26 NO 47	Result Field Goal End of Half Fumble Touchdown Field Goal End of Game Touchdown End of Game Touchdown Touchdown Punt Punt Touchdown

				2023	New	Orlea	ns Sa	ints	Gam	e Par	ticip	ation	1					
	9/10	9/18	9/24	10/1	10/8	10/15	10/19	10/29	11/5	11/12	11/26	12/3	12/10	12/17	12/21	12/31	1/7	Regular Season
Name Abram. Johnathan	TEN	@CAR	@GB	TB ST	@NE	@HOU PS	JAX	@IND	CHI	@MIN	@ATL	DET	CAR	NYG PS	@LAR	@TB	ATL	GP-GS-DNP-IA
Adebo, Paulson	PS ST	PS ST	PL IA	IA	PL ST	ST	PS ST	PS ST	PS ST	PS ST	PS ST	PL ST	PL ST	ST	PL ST	ST		7-2-0-0 14-14-0-2
Amadi, Ugo	PL	PL	PL	PL	PL	PL	PL	PL	PL	PL	PL	PL	PL	PL	PL	PL		16-0-0-0
Baun, Zack	ST	ST	PL	ST	PL	ST	PL	PL	ST	PL	PL	ST	PL	PL	PL	PL		16-6-0-0
Benjamin, Eno Bowden Jr., Lynn	IR PS	IR IA	IR PL	IR PL	IR PL	IR PL	IR PL	IR PL	IR PL	IR PL	IR PL	IR PL	IR ST	IR ST	IR ST	IR PL		0-0-0-0 14-3-0-1
Bresee, Bryan	PL	PL	PL	PL	PL	PL	PL	PL	PL	PL	PL	PL	PL	PL	PL	PL		16-0-0-0
Callaway, Marquez	XXX	XXX	XXX	XXX	XXX	XXX	XXX	XXX	XXX	XXX	PS	PL	PL	PL	PS	PS		3-0-0-0
Carr, Derek	ST	ST	ST	ST	ST	ST	ST	ST	ST	ST	ST	ST	ST	ST	ST	ST		16-16-0-0
Connelly, Ryan Dantzler. Cameron	PL XXX	IR VVV	IR PL	IR	IR PS	IR PS	IR PS	PS PS	PS PS	IR PS	IR DNP	IR IA	IR DNP	IR IA	IR IA	IR IA		1-0-0-0 2-0-2-4
Dantzier, Cameron Davis, Demario	ST	XXX ST	ST	PL ST	ST	ST	ST	ST	ST	ST	ST	ST	ST	ST	ST	ST		16-16-0-0
Davis, Shaq	PS	PS	PS	PS	PS	IR	IR	IR	IR	IR	IR	IR	PS	PS	PS	PS		0-0-0-0
Dowell, Andrew	IR	IR	IR	IR	IR	IR	IR	IR	IR	IR	IR	IR	IR	IR	IR	IR		0-0-0-0
Erving, Cameron	XXX	XXX	XXX	XXX	PS	PS	ST	PS	PS	PS	PS	PS	PS	DNP	DNP	PL		2-1-2-0
Evans II, Mark Foskey, Isaiah	XXX IA	XXX PL	XXX PL	PS PL	PS PL	PS PL	PS PL	PS PL	PS PL	PS IA	PS IA	PS PL	PS IA	PS IA	PS IA	PS IA		0-0-0-0 9-0-0-7
Garcia, Max	PL	PL	PL	PL	PL	ST	ST	ST	PL		16-3-0-0							
Graham, Jimmy	PL	PL	PL	ST	PL	PL	PL	IA	IA	IA	IA	PL	PL	PL	PL	PL		12-1-0-4
Granderson, Carl	ST	ST	ST	ST	ST	ST	ST	ST	ST	ST	ST	ST	ST	ST	ST	ST		16-16-0-0
Gray, J.T. Grupe, Blake	IA PL	PL PL	PL PL	PL PL	PL PL	IA PL	IA PL	PL PL		13-0-0-3 16-0-0-0								
Haener, Jake	SUSP	SUSP	SUSP	SUSP	SUSP	SUSP	RE	IA		0-0-0-9								
Hedley, Lou	PL	PL	PL	PL	PL	PL	PL	PL	PL	PL	PL	PL	PL	PL	PL	PL		16-0-0-0
Heflin, Jack	PS	PS	PS	PS	PS	PS	PS	PS	PS	PS	PS	PS	PL	PS	PS	PS		2-0-0-0
Hicks, Faion	XXX	PS	PS	PS et	PS PL	PS	PS	PS	PS	PS	PS	PS DI	PS IA	PS	PS	PS PL	\vdash	0-0-0-0
Hill, Taysom Holtz, J.P.	PL XXX	ST	PL XXX	ST	XXX	ST PL	ST PS	ST	PL XXX	ST	PL XXX	PL XXX	XXX	PL XXX	PL XXX	XXX		15-6-0-1 1-0-0-0
Howden, Jordan	PL	PL	ST	IA	ST	PL	PL	ST	PL	PL	PL	ST	ST	ST	ST	PL		15-7-0-1
Hudson, Tommy	PS	PS	PS	PS	PS	PS	PS	PS	PS	PS	PS	PS	PS	PS	PS	PS		0-0-0-0
Hurst, James	ST	ST	ST	ST	ST	ST	IA Di	IA	ST	lacksquare	14-14-0-2							
Jackson, D'Marco Jacobson, Michael	PL XXX	PL PS	PL PS	PL PS	PL PS	PL PS	PL PS	PL PS	PL PS	PL PS	PL PS	PL PS	PL PS	PL PS	PL PS	PL PS	 	16-0-0-0 0-0-0-0
Jean-Charles, Shemar	XXX	XXX	XXX	XXX	XXX	XXX	XXX	XXX	XXX	XXX	XXX	PS	PS	PS	PL	PL		2-0-0-0
Johnson Jr., Lonnie	PL	PL	PL	PL	IA	IA	PL	IA	IA		12-0-0-4							
Johnson, Anthony	PS	PS	PS	PS	PS	XXX	XXX	XXX	XXX	XXX	XXX	XXX	XXX	XXX	XXX	XXX		0-0-0-0
Johnson, Juwan	ST PL	ST PL	ST	DNP PL	IA XXX	IA XXX	IA	ST	ST	ST	ST	ST	PL XXX	PL XXX	ST	ST		12-10-1-3 4-1-0-0
Jones Jr., Tony Jordan, Cameron	ST	ST	ST	ST	ST	ST	ST	ST	ST	ST	ST	ST	ST	ST	ST	ST		16-16-0-0
Kamara, Alvin	SUSP	SUSP	SUSP	ST	ST	ST	ST	ST	ST	ST	ST	ST	ST	PL	ST	ST		13-12-0-0
Kirklin, Jontre	PS	XXX	XXX	XXX	XXX	PS	PS	PS	PS	PS	PS	PS	PS	PS	PS	PS		0-0-0-0
Kirkwood, Keith	PL	PL	ST	ST	PL	PL	PL	IA	IA	XXX	PL	PL	ST	ST	PL	PL		13-4-0-2
Kraamar Tommy	PL PS	PL PS	PL PS	PL PS	PL PL	PL PS	PL PL	PL PS		16-0-0-0 2-0-0-0								
Kraemer, Tommy Lalos, Niko	PS	PS	PS	PS	PS	PS	PS	PS	PS	PS	PS	PS	PS	PS	PS	PS		0-0-0-0
Lattimore, Marshon	ST	ST	ST	ST	ST	ST	ST	ST	ST	ST	IR	IR	IR	IR	IR	IR		10-10-0-0
Litteton, Cory	XXX	XXX	XXX	XXX	XXX	XXX	XXX	XXX	PS	XXX		0-0-0-0						
Luton, Jake	XXX	XXX	XXX	IA	ST	IA ST	XXX		0-0-0-3 16-16-0-0									
Mathieu, Tyrann Maye, Marcus	ST	ST	SUSP	SUSP	SUSP	ST	ST	ST	ST	ST	ST	ST	ST IR	ST IR	ST IR	ST IR		7-7-1-1
McCoy, Erik	ST	ST	ST	ST	ST	ST	ST	ST	ST	ST	ST	ST	ST	ST	ST	ST		16-16-0-0
Merritt, Kirk	PL	IA	PS	XXX	XXX	XXX	XXX	XXX	XXX	XXX	XXX	XXX	XXX	XXX	XXX	XXX		1-0-0-1
Miller, Kendre Mims, Jordan	IA PS	IA PS	PL PS	PL PS	PL PS	PL PL	PL XXX	PL	PL PS	IA DC	IA PS	IA DC	IA PS	IA	IA PS	IA		7-0-0-9 1-0-0-0
Moreau, Foster	ST	ST	IA	IA	ST	PL	ST	PS ST	PL	PS PL	PL	PS ST	ST	PS ST	ST	PS PL		14-9-0-2
Mustipher, P.J.	XXX	XXX	XXX	XXX	XXX	XXX	XXX	XXX	XXX	XXX	XXX	XXX	IA	PL	PL	PL		3-0-0-1
Norton, Storm	PS	PS	PS	XXX	XXX	XXX	XXX	XXX	XXX	XXX	XXX	XXX	XXX	XXX	XXX	XXX		0-0-0-0
Olave, Chris	ST	PL	PL	ST	ST	ST	ST	ST	ST	ST	ST	ST	PL	IA DC	PL	ST	$oxed{oxed}$	15-11-0-1
Orji, Anfernee Peat, Andrus	PS PL	PS PL	PS PL	PS ST	PS IA	PS PL	PS ST	\vdash	0-0-0-0 15-11-0-1									
Penning, Trevor	ST	ST	ST	ST	ST	PL	PL	PL	PL	PL	PL	PL	PL	PL	PL	PL		16-5-0-0
Perry, A.T.	IA	IA	IA	IA	IA	IA	IA	PL	PL	PL	PL	ST	ST	ST	PL	PL		9-3-0-7
Phillips, Kyle	PS	IA VVV	IA VVV	IA VVV	IA VVV	IA VVV	IA VVV	IA	IA VVV	PL	IA	DNP	PL	PL	PL	PL	\vdash	5-0-1-9
Pierre Paul, Jason Prentice, Adam	XXX PL	XXX PL	ST	XXX PL	XXX PL	XXX IR	XXX IR	XXX IR	XXX IR	XXX PL	PL PL	XXX PL	XXX PL	XXX PL	XXX PL	XXX PL	\vdash	1-0-0-0 12-1-0-0
Ramczyk, Ryan	ST	ST	ST	ST	ST	ST	IA	ST	ST	ST	ST	ST	ST	IA	IA	IR		12-12-0-3
Rice, Monty	XXX	XXX	XXX	XXX	XXX	XXX	XXX	XXX	XXX	XXX	XXX	XXX	IA	IA	IA	IA		0-0-0-3
Roach, Malcolm	PL	PL	PL	PL	PL	PL	PL	PL	PL	PL	PL	PL	IR CT	IR	IR	IR	igsquare	12-0-0-0
Ruiz, Cesar Saldiveri, Nick	ST	ST	ST	IA PL	ST PL	ST PL	ST PL	ST	ST	ST	ST	ST	ST IR	ST IR	ST IR	ST IR	\vdash	15-15-0-1 4-0-1-7
Saunders, Khalen	ST	ST	ST	ST	ST	ST	ST	ST	ST	ST	ST	ST	ST	ST	ST	ST		16-16-0-0
Seibert, Austin	XXX	XXX	XXX	XXX	XXX	XXX	XXX	XXX	XXX	XXX	XXX	PS	XXX	XXX	XXX	XXX		0-0-0-0
Sewell, Nephi	PL	PL	PL	PL	PL	PL	PL	PL	PL	PL	PL	PL	PL	PL	PL	PL	lacksquare	16-0-0-0
Shaheed, Rashid Shepherd, Nathan	PL ST	PL ST	ST ST	PL ST	ST	ST ST	PL ST	PL ST	ST	PL ST	ST	IA ST	IA ST	PL ST	ST	ST	├	14-7-0-2 16-16-0-0
Smith, Jaylon	PS	PS	PS	PS	PS	PS	DNP	PS	XXX		0-0-1-0							
Smith, Tre'Quan	IR	IR	IR	XXX	XXX	XXX	XXX	XXX	XXX	XXX	XXX	XXX	XXX	XXX	XXX	XXX		0-0-0-0
Sorensen, Daniel	XXX	XXX	XXX	PS	PS	PL	PS	PS	PS	PS	PS	PS	XXX	XXX	XXX	XXX		1-0-0-0
Summers, Ty	XXX	PL	PL et	PL et	PL et	PL	PL et	PL	IA DI	PL	PL	PL	PL et	PL	PL et	PL ST		14-0-0-1 16-12-0-0
Taylor, Alontae Thomas, Michael	PL ST	PL ST	ST PL	ST PL	ST	PL ST	ST	ST PL	PL ST	ST	ST IR	ST IR	ST IR	ST IR	ST IR	IR		16-12-0-0
Turner, Payton	PL	IR	IR	IR	IR	IR	IR	IR	IR	IR	IR IR	IR IR	IR IR	IR IR	IR IR	IR IR		1-0-0-0
Turner, Trai	IR	IR	IR	IR	IR	IR	IR	IR	IR	IR	IR	IR	IR	IR	IR	IR		0-0-0-0
Werner, Pete	ST	ST	ST	ST	ST	ST	ST	ST	ST	ST	ST	IA	ST	ST	ST	ST		15-15-0-1
Williams, Jamaal Willis, Jordan	ST	ST	IR XXX	IR XXX	IR XXX	IR XXX	PL XXX	PL XXX	PL XXX	PL PS	PL XXX	PL XXX	PL XXX	ST	PL XXX	ST		12-4-0-0 0-0-0-0
Willis, Jordan Winston, Jameis	DNP	DNP	PL XXX	PL	PL	DNP	DNP	DNP	DNP	PS PL	DNP	PL	PL	DNP	DNP	DNP		6-0-10-0
Wood, Zach	PL	PL	PL	PL	PL	PL	PL	PL	PL	PL	PL	PL	PL	PL	PL	PL		16-0-0-0
Yiadom, Isaac	PL	PL	ST	PL	PL	PL	PL	PL	PL	PL	ST	ST	ST	ST	ST	ST		16-7-0-0
Young, Landon	PL	PL	PL	PL	IA	IA	IA	PL	PL	PL	ST	PL	PL	ST	ST	ST		13-4-0-3
				TE	GENL	,												

| CEGEND | | CEGEND | | CEGEND | | CEGEND | | CEGEND | | CEGEND | | CEGEND | | CEGEND | | CEGEND | | CEGEND | | CEGEND | | CEGEND | | CEGEND | | CEGEND | | CEGEND | | CEGEND | | CEGEND | | CEGEND | | CEGEND | | CEGEND | | CEGEND | | CEGEND | | CEGEND | | CEGEND | | CEGEND | | CEGEND | | CEGEND | | CEGEND | | CEGEND | | CEGEND | | CEGEND | | CEGEND | | CEGEND | | CEGEND | | CEGEND | | CEGEND | | CEGEND | | CEGEND | | CEGEND | | CEGEND | | CEGEND | | CEGEND | | CEGEND | | CEGEND | | CEGEND | | CEGEND | | CEGEND | | CEGEND | | CEGEND | | CEGEND | | CEGEND | | CEGEND | | CEGEND | | CEGEND | | CEGEND | | CEGEND | | CEGEND | | CEGEND | | CEGEND | | CEGEND | | CEGEND | | CEGEND | | CEGEND | | CEGEND | | CEGEND | | CEGEND | | CEGEND | | CEGEND | | CEGEND | | CEGEND | | CEGEND | | CEGEND | | CEGEND | | CEGEND | | CEGEND | | CEGEND | | CEGEND | | CEGEND | | CEGEND | | CEGEND | | CEGEND | | CEGEND | | CEGEND | | CEGEND | | CEGEND | | CEGEND | | CEGEND | | CEGEND | | CEGEND | | CEGEND | | CEGEND | | CEGEND | | CEGEND | | CEGEND | | CEGEND | | CEGEND | | CEGEND | | CEGEND | | CEGEND | | CEGEND | | CEGEND | | CEGEND | | CEGEND | | CEGEND | | CEGEND | | CEGEND | | CEGEND | | CEGEND | | CEGEND | | CEGEND | | CEGEND | | CEGEND | | CEGEND | | CEGEND | | CEGEND | | CEGEND | | CEGEND | | CEGEND | | CEGEND | | CEGEND | | CEGEND | | CEGEND | | CEGEND | | CEGEND | | CEGEND | | CEGEND | | CEGEND | | CEGEND | | CEGEND | | CEGEND | | CEGEND | | CEGEND | | CEGEND | | CEGEND | | CEGEND | | CEGEND | | CEGEND | | CEGEND | | CEGEND | | CEGEND | | CEGEND | | CEGEND | | CEGEND | | CEGEND | | CEGEND | | CEGEND | | CEGND |

2023 New Orleans Saints Game-By-Game Starters

Date	Орр.	WR	LT	LG	С	RG	RT	TE	WR	QB	RB	FB
9/10	TEN	Thomas	Penning	Hurst	McCoy	Ruiz	Ramczyk	Johnson	Olave	Carr	Williams	Moreau (TE)
9/18	@CAR	Thomas	Penning	Hurst	McCoy	Ruiz	Ramczyk	Johnson	Hill (TE)	Carr	Williams	Moreau (TE)
9/24	@GB	Kirkwood	Penning	Hurst	McCoy	Ruiz	Ramczyk	Johnson	Shaheed	Carr	Jones Jr.	Prentice
10/1	TB	Kirkwood	Penning	Peat	McCoy	Hurst	Ramczyk	Graham	Olave	Carr	Kamara	Hill (TE)
10/8	@NE	Thomas	Penning	Hurst	McCoy	Ruiz	Ramczyk	Moreau	Olave	Carr	Kamara	Shaheed (WR)
10/15	@HOU	Thomas	Hurst	Garcia	McCoy	Ruiz	Ramczyk	Hill	Olave	Carr	Kamara	Shaheed (WR)
10/19	JAX	Thomas	Peat	Garcia	McCoy	Ruiz	Irving	Hill	Olave	Carr	Kamara	Moreau (TE)
10/29	@IND	Hill (TE)	Peat	Garcia	McCoy	Ruiz	Ramczyk	Johnson	Olave	Carr	Kamara	Moreau (TE)
11/5	CHI	Thomas	Peat	Hurst	McCoy	Ruiz	Ramczyk	Johnson	Olave	Carr	Kamara	Shaheed (WR)
11/12	@MIN	Thomas	Peat	Hurst	McCoy	Ruiz	Ramczyk	Johnson	Olave	Carr	Kamara	Hill (TE)
11/26	@ATL	Shaheed	Peat	Hurst	McCoy	Ruiz	Ramczyk	Johnson	Olave	Carr	Kamara	Young (T)
12/3	DET	Perry	Peat	Hurst	McCoy	Ruiz	Ramczyk	Moreau	Kirkwood	Carr	Kamara	Bowden (WR)
12/10	CAR	Perry	Peat	Hurst	McCoy	Ruiz	Ramczyk	Moreau	Kirkwood	Carr	Kamara	Bowden (WR)
12/17	NYG	Perry	Peat	Hurst	McCoy	Ruiz	Young	Moreau	Kirkwood	Carr	Williams	Bowden (WR)
12/21	@LAR	Bowden	Peat	Hurst	McCoy	Ruiz	Young	Johnson	Shaheed	Carr	Kamara	Moreau (TE)
12/31	@TB	Shaheed	Peat	Hurst	McCoy	Ruiz	Young	Johnson	Olave	Carr	Kamara	Williams (RB)
TBD	ATL											

							DEFENSE					
Date	Орр.	LDE	LDT	RDT	RDE	WLB	MLB	SAM	LCB	RCB	SS	FS
9/10	TEN	Jordan	Saunders	Shepherd	Granderson	Werner	Davis	Baun	Adebo	Lattimore	Maye	Mathieu
9/18	@CAR	Jordan	Saunders	Shepherd	Granderson	Werner	Davis	Baun	Adebo	Lattimore	Maye	Mathieu
9/24	@GB	Jordan	Saunders	Shepherd	Granderson	Werner	Davis	Taylor (CB)	Yiadom	Lattimore	Howden	Mathieu
10/1	TB	Jordan	Saunders	Shepherd	Granderson	Werner	Davis	Baun	Taylor	Lattimore	Abram	Mathieu
10/8	@NE	Jordan	Saunders	Shepherd	Granderson	Werner	Davis	Taylor (CB)	Adebo	Lattimore	Howden	Mathieu
10/15	@HOU	Jordan	Saunders	Shepherd	Granderson	Werner	Davis	Baun	Adebo	Lattimore	Maye	Mathieu
10/19	JAX	Jordan	Saunders	Shepherd	Granderson	Werner	Davis	Taylor (CB)	Adebo	Lattimore	Maye	Mathieu
10/29	@IND	Jordan	Saunders	Shepherd	Granderson	Werner	Davis	Taylor (CB)	Adebo	Lattimore	Howden	Mathieu
11/5	CHI	Jordan	Saunders	Shepherd	Granderson	Werner	Davis	Baun	Adebo	Lattimore	Maye	Mathieu
11/12	@MIN	Jordan	Saunders	Shepherd	Granderson	Werner	Davis	Taylor (CB)	Adebo	Lattimore	Maye	Mathieu
11/26	@ATL	Jordan	Saunders	Shepherd	Granderson	Werner	Davis	Taylor (CB)	Adebo	Yiadom	Maye	Mathieu
12/3	DET	Jordan	Saunders	Shepherd	Granderson	Baun	Davis	Taylor (CB)	Adebo	Yiadom	Howden	Mathieu
12/10	CAR	Jordan	Saunders	Shepherd	Granderson	Werner	Davis	Taylor (CB)	Adebo	Yiadom	Howden	Mathieu
12/17	NYG	Jordan	Saunders	Shepherd	Granderson	Werner	Davis	Taylor (CB)	Adebo	Yiadom	Howden	Mathieu
12/21	@LAR	Jordan	Saunders	Shepherd	Granderson	Werner	Davis	Taylor (CB)	Adebo	Yiadom	Howden	Mathieu
12/31	@TB	Jordan	Saunders	Shepherd	Granderson	Werner	Davis	Taylor (CB)	Adebo	Yiadom	Abram	Mathieu
TBD	ATL					•						

					INACTIV	ES			
Date	Орр.	Inactive	Inactive	Inactive	Inactive	Inactive	Inactive	Inactive	Inactive
9/10	TEN	Perry	Miller	Gray	Foskey	Saldiveri			
9/18	@CAR	Perry	Miller	Merritt	Phillips	Saldiveri	Bowden		
9/24	@GB	Adebo	Perry	Moreau	Phillips	Saldiveri			
10/1	TB	Adebo	Perry	Moreau	Phillips	Ruiz	Howden	Luton	
10/8	@NE	Johnson	Perry	Johnson Jr.	Young	Peat	Phillips	Luton	
10/15	@HOU	Johnson	Perry	Johnson Jr.	Phillips	Young	Gray	Luton	
10/19	JAX	Johnson	Perry	Gray	Hurst	Young	Phillips	Ramczyk	
10/29	@IND	Haener	Kirkwood	Hurst	Graham	Phillips			
11/5	CHI	Haener	Kirkwood	Summers	Graham	Saldiveri	Phillips		
11/12	@MIN	Haener	Miller	Saldiveri	Foskey	Graham			
11/26	@ATL	Haener	Miller	Saldiveri	Foskey	Graham	Phillips		
12/3	DET	Haener	Miller	Saldiveri	Dantzler	Maye	Werner	Shaheed	
12/10	CAR	Haener	Miller	Hill	Foskey	Mustipher	Rice	Shaheed	
12/17	NYG	Haener	Miller	Dantzler	Foskey	Rice	Olave	Ramczyk	
12/21	@LAR	Haener	Miller	Dantzler	Johnson	Foskey	Rice	Ramczyk	
12/31	@TB	Haener	Dantzler	Miller	Johnson	Foskey	Rice		
TBD	ATL.								

2023 New Orleans Saints Game-By-Game

																	s	aint	s																			
			First D	owns			Offense		N	et Rushi	ing			Net P	assing				Fu	mb.	Pe	en.		Punts	5			Ret	urns				TD's		PAT	FG	2P	TOP
Game	Pts	т	R	Pa	Pe	Att	Yards	Avg.	Att	Yards	Avg.	Α	С	Yds	TD	Int	Sk	Yds	#	Lst	#	Yds	#	Yds	Avg.	Р	Yds	ко	Yds	Int	Yds	Ru	Pa	Ret	M/A	M/A	M/A	
TEN	16	15	2	12	1	64	351	5.5	27	69	2.6	33	23	282	1	1	4	23	2	1	7	45	5	241	48.2	2	6	5	110	3	5	0	1	0	1/1	3/3	0/0	28:40
@CAR	20	23	10	11	2	74	341	4.6	33	134	4.1	37	22	207	0	1	4	29	0	0	3	32	5	210	42.0	1	16	2	47	0	0	2	0	0	2/2	2/2	0/0	32:49
@GB	17	15	5	9	1	60	252	4.2	22	77	3.5	34	23	175	1	0	4	29	0	0	7	102	7	293	41.9	1	76	2	32	1	0	0	1	1	2/2	1/2	0/0	27:25
тв	9	16	4	9	3	61	197	3.2	19	70	3.7	39	24	127	0	1	3	13	2	2	7	58	4	162	40.5	2	45	2	39	1	0	0	0	0	0/0	3/3	0/0	28:49
@NE	34	17	6	11	0	70	304	4.3	42	136	3.2	26	18	168	2	0	2	15	0	0	12	86	7	307	43.9	3	22	1	18	2	27	1	2	1	4/4	2/2	0/0	39:34
енои	13	24	9	13	2	78	430	5.5	25	89	3.6	51	33	341	1	1	2	16	1	1	7	83	3	126	42.0	0	0	1	19	1	10	0	1	0	1/1	2/4	0/0	31:33
JAX	24	25	8	15	2	87	407	4.7	31	112	3.6	55	33	295	1	1	1	6	1	0	3	34	4	169	42.3	0	0	0	0	0	0	1	1	0	1/1	3/4	1/1	36:10
gND	38	24	10	12	2	66	511	7.7	36	161	4.5	29	20	350	2	0	1	4	1	1	8	73	4	158	39.5	4	46	0	0	1	27	3	2	0	5/5	1/1	0/0	30:09
СНІ	24	18	6	11	1	62	301	4.9	27	87	3.2	35	26	214	3	0	0	0	0	0	1	5	4	164	41.0	2	20	1	24	3	5	0	3	0	3/3	1/2	0/0	29:20
gmin	19	16	4	10	2	61	280	4.6	15	65	4.3	43	26	215	2	2	3	17	1	0	9	74	6	279	46.5	2	22	2	54	0	0	0	2	0	0/0	1/1	2/2	26:54
@ATL	15	22	6	13	3	67	444	6.6	28	148	5.3	38	24	296	0	1	1	8	2	1	6	50	1	46	46.0	1	6	0	0	2	21	0	0	0	0/0	5/6	0/0	31:34
DET	28	23	10	12	1	67	362	5.4	36	113	3.1	29	19	249	1	1	2	18	1	1	6	50	4	180	45.0	5	30	1	18	0	0	3	1	0	4/4	0/0	0/0	32:10
CAR	28	14	5	8	1	52	207	4.0	25	97	3.9	26	18	110	2	1	1	9	0	0	3	30	5	200	40.0	2	23	1	28	0	0	1	2	1	4/4	0/1	0/0	25:10
NYG	24	20	7	11	2	58	296	5.1	28	87	3.1	29	23	209	3	0	1	9	0	0	6	58	4	167	41.8	3	35	2	36	0	0	0	3	0	3/3	1/1	0/0	33:27
gLAR.	22	18	2	16	0	58	339	5.8	16	35	2.2	40	27	304	3	1	2	15	0	0	3	20	2	71	35.5	0	0	0	0	0	0	0	3	0	2/2	0/0	1/1	25:42
етв	23	20	6	13	1	70	310	4.4	35	108	3.1	34	25	202	2	0	1	6	0	0	5	31	6	268	44.7	2	27	2	41	0	0	0	2	0	2/2	3/3	0/0	36:38
ATL	0	0	0	0	0	0	0	0.0	0	0	0.0	0	0	0	0	0	0	0	0	0	0	0	0	0	0.0	0	0	0	0	0	0	0	0	0	0/0	0/0	0/0	00:00
Totals	354	310	100	186	24	1055	5332	5.1	445	1588	3.6	578	384	3744	24	11	32	217	11	7	93	831	71	3041	42.8	30	374	22	466	14	95	11	24	3	32/32	25/32	4/4	30:38

																	Opp	one	nts																			
			First D	owns			Offense		N	et Rushi	ng			Net P	assing	,			Fu	mb.	Pe	n.		Punts	s			Ret	urns				TD's	_	PAT	FG	2P	ТОР
Game	Pts	т	R	Pa	Pe	Att	Yards	Avg.	Att	Yards	Avg.	Α	С	Yds	TD	Int	Sk	Yds	#	Lst	#	Yds	#	Yds	Avg.	Р	Yds	ко	Yds	Int	Yds	Ru	Pa F	et	M/A	M/A	M/A	
TEN	15	16	5	8	3	59	285	4.8	22	104	4.7	34	16	181	0	3	3	17	0	0	6	45	3	107	35.7	4	37	0	0	1	10	0	0)	0/0	5/5	0/0	31:20
@CAR	17	14	4	8	2	56	239	4.3	19	100	5.3	33	22	139	1	0	4	14	1	1	6	35	5	239	47.8	2	15	0	0	1	11	0	1)	0/0	3/3	1/1	27:11
@GB	18	21	5	13	3	71	340	4.8	26	95	3.7	44	22	245	1	1	1	14	1	0	11	90	4	153	38.3	3	4	1	24	0	0	1	1)	1/1	1/1	1/1	32:35
тв	26	21	6	13	2	67	353	5.3	33	114	3.5	33	25	239	3	1	1	7	0	0	11	91	4	190	47.5	1	7	0	0	1	4	0	3)	2/2	2/2	0/1	31:11
@NE	0	8	1	4	3	51	156	3.1	18	45	2.5	31	15	111	0	2	2	21	2	1	5	30	8	353	44.1	2	1	2	42	0	0	0	0)	0/0	0/1	0/0	20:26
енои	20	19	7	9	3	60	297	5.0	31	120	3.9	27	13	177	2	1	2	22	0	0	3	29	5	237	47.4	0	0	1	18	1	0	0	2)	2/2	2/2	0/0	28:27
JAX	31	18	7	9	2	56	330	5.9	26	113	4.3	30	21	217	1	0	0	0	2	2	5	42	5	224	44.8	2	9	0	0	1	24	2	1	1	4/4	1/1	0/0	23:50
gND	27	19	6	10	3	67	371	5.5	24	164	6.8	41	23	207	2	1	2	0	0	0	6	30	5	258	51.6	1	7	0	0	0	0	1	2)	3/3	2/2	0/0	29:51
СНІ	17	20	7	13	0	64	368	5.8	32	156	4.9	30	18	212	2	3	2	8	3	2	8	71	2	95	47.5	0	0	0	0	0	0	0	2)	2/2	1/2	0/0	30:40
gmin	27	23	8	12	3	68	388	5.7	33	125	3.8	34	23	263	1	0	1	5	0	0	5	35	6	258	43.0	2	12	0	0	2	4	2	1)	3/3	2/3	0/0	33:06
@ATL	24	25	15	9	1	62	396	6.4	41	228	5.6	21	13	168	1	2	0	0	0	0	5	35	2	91	45.5	1	9	2	43	1	92	1	1	1	3/3	1/1	0/0	28:26
DET	33	18	7	9	2	56	347	6.2	30	142	4.7	25	16	205	2	0	1	8	1	0	6	45	5	254	50.8	2	13	3	58	1	13	2	2)	3/3	2/2	0/1	27:50
CAR	6	16	11	4	1	79	303	3.8	39	204	5.2	36	13	99	0	0	4	38	3	2	4	27	2	86	43.0	2	1	2	37	1	2	0	0)	0/0	2/3	0/0	34:50
NYG	6	12	3	7	2	61	193	3.2	16	60	3.8	38	22	133	0	0	7	57	0	0	5	32	5	238	47.6	2	15	0	0	0	0	0	0)	0/0	2/2	0/0	26:33
guar.	30	23	4	18	1	67	458	6.8	32	133	4.2	34	24	325	2	0	1	3	0	0	3	25	2	46	23.0	0	0	1	3	1	21	1	2)	3/3	3/4	0/0	34:18
@ТВ	13	12	1	10	2	50	349	7.0	15	57	3.8	32	22	292	2	2	2	17	2	2	5	38	5	207	41.3	2	21	0	0	0	0	0	2)	1/1	0/0	0/1	23:22
ATL	0	0	0	0	0	0	0	0.0	0	0	0.0	0	0	0	0	0	0	0	0	0	0	0	0	0	0.0	0	0	0	0	0	0	0	0)	0/0	0/0	0/0	00:00
Totals	310	285	97	156	33	994	5173	5.2	437	1960	4.5	523	308	3213	20	16	33	231	15	10	94	700	68	3036	44.6	26	151	12	225	11	181	10	20	2 :	26/26	29/34	2/4	29:22

2023 SUPERLATIVES

NEW ORLEANS SAINTS				
Category		High		Low
POINTS	38	at IND, 10/29/23	9	vs TB, 10/1/23
TOTAL FIRST DOWNS	25	vs JAX, 10/19/23	14	vs CAR, 12/10/23
RUSHING FIRST DOWNS	10	3x, Last vs DET, 12/3/23	2	2x, Last at LAR, 12/21/23
PASSING FIRST DOWNS	16	at LAR, 12/21/23	8	vs CAR, 12/10/23
PENALTY FIRST DOWNS	3	2x, Last at ATL, 11/26/23	0	2x, Last at LAR, 12/21/23
3RD DOWN CONVERSIONS	8	at TB, 12/31/23	3	2x, Last vs CAR, 12/10/23
4TH DOWN CONVERSIONS	4	vs JAX, 10/19/23	0	9x, Last at LAR, 12/21/23
TOTAL NET YARDS	511	at IND, 10/29/23	207	vs CAR, 12/10/23
TOTAL PLAYS	87	vs JAX, 10/19/23	52	vs CAR, 12/10/23
NET RUSHING YARDS	161	at IND, 10/29/23	35	at LAR, 12/21/23
RUSHING ATTEMPTS	42	at NE, 10/8/23	15	at MIN, 11/12/23
NET PASSING YARDS	350	at IND, 10/29/23	110	vs CAR, 12/10/23
PASS ATTEMPTS	55	vs JAX, 10/19/23	26	at NE, 10/8/23
PASS COMPLETIONS	33	2x, Last vs JAX, 10/19/23	18	2x, Last vs CAR, 12/10/23
INTERCEPTIONS	2	at MIN, 11/12/23	0	6x, Last at TB, 12/31/23
TIMES SACKED	4	3x, Last at GB, 9/24/23	0	vs CHI, 11/5/23
PUNTS	7	2x, Last at NE, 10/8/23	1	at ATL, 11/26/23
PENALTIES	12	at NE, 10/8/23	1	vs CHI, 11/5/23
PENALTY YARDS	102	at GB, 9/24/23	5	vs CHI, 11/5/23
FUMBLES	2	3x, Last at ATL, 11/26/23	0	8x, Last at TB, 12/31/23
FUMBLES LOST	2	vs TB, 10/1/23	0	10x, Last at TB, 12/31/23
TOUCHDOWNS	5	at IND, 10/29/23	0	2x, Last at ATL, 11/26/23
RUSHING	3	2x, Last vs DET, 12/3/23	0	9x, Last at TB, 12/31/23
PASSING	3	3x, Last at LAR, 12/21/23	0	3x, Last at ATL, 11/26/23
RETURNS	1	3x, Last vs CAR, 12/10/23	0	13x, Last at TB, 12/31/23
TIME OF POSSESSION	39:24	at NE, 10/8/23	25:10	vs CAR, 12/10/23

OPPONENTS					
Category		High		Low	
POINTS	33	vs DET, 12/3/23	0	at NE, 10/8/23	
TOTAL FIRST DOWNS	25	at ATL, 11/26/23	8	at NE, 10/8/23	
RUSHING FIRST DOWNS	15	at ATL, 11/26/23	1	2x, Last at TB, 12/31/23	
PASSING FIRST DOWNS	18	at LAR, 12/21/23	4	2x, Last vs CAR, 12/10/23	
PENALTY FIRST DOWNS	3	6x, Last at MIN, 11/12/23	0	vs CHI, 11/5/23	
3RD DOWN CONVERSIONS	8	3x, Last vs CAR, 12/10/23	1	at NE, 10/8/23	
4TH DOWN CONVERSIONS	3	vs NYG, 12/17/23	0	6x, Last at ATL, 11/26/23	
TOTAL NET YARDS	458	at LAR, 12/21/23	156	at NE, 10/8/23	
TOTAL PLAYS	79	vs CAR, 12/10/23	51	at NE, 10/8/23	
NET RUSHING YARDS	228	at ATL, 11/26/23	45	at NE, 10/8/23	
RUSHING ATTEMPTS	41	at ATL, 11/26/23	15	at TB, 12/31/23	
NET PASSING YARDS	325	at LAR, 12/21/23	111	at NE, 10/8/23	
PASS ATTEMPTS	44	at GB, 9/24/23	21	at ATL, 11/26/23	
PASS COMPLETIONS	25	vs TB, 10/1/23	13	3x, Last vs CAR, 12/10/23	
INTERCEPTIONS	3	2x, Last vs CHI, 11/5/23	0	6x,Last at LAR, 12/21/23	
TIMES SACKED	7	vs NYG, 12/17/23	0	vs JAX, 10/19/23	
PUNTS	8	at NE, 10/8/23	2	3x, Last at LAR, 12/21/23	
PENALTIES	11	2x, Last vs TB, 10/1/23	3	2x, Last at LAR, 12/21/23	
PENALTY YARDS	91	vs TB, 10/1/23	25	at LAR, 12/21/23	
FUMBLES	3	2x, Last vs CAR, 12/10/23	0	8x, Last at LAR, 12/21/23	
FUMBLES LOST	2	4x, Last at TB, 12/31/23	0	10x, Last at LAR, 12/21/23	
TOUCHDOWNS	4	2x, Last vs DET, 12/3/23	0	4x, Last vs NYG, 12/17/23	
RUSHING	2	3x, Last vs DET, 12/3/23	0	7x, Last at TB, 12/31/23	
PASSING	3	vs TB, 10/1/23	0	4x, Last vs NYG, 12/17/23	
RETURNS	1	2x, Last at ATL, 11/26/23	0	13x, Last at LAR, 12/21/23	
TIME OF POSSESSION	34:50	vs CAR, 12/10/23	20:26	at NE, 10/8/23	

2023 NEW ORLEANS SAINTS	& OPPONENT	INDIVIDUAL GAME SUPERLATIVES				
CATEGORY	SAINTS			OPPON	NENTS	
PASS ATTEMPTS	55	Derek Carr	vs JAX, 10/19/23	44	Jordan Love	at GB, 9/24/23
PASS COMPLETIONS	33	Derek Carr	vs JAX, 10/19/23	25	Baker Mayfield	vs TB, 10/1/23
GROSS PASSING YARDS	353	Derek Carr	at HOU, 10/15/23	328	Matthew Stafford	at LAR, 12/21/23
COMPLETION PERCENTAGE	82.1%	Derek Carr	vs NYG, 12/17/23	78.1%	Baker Mayfield	vs TB, 10/1/23
TOUCHDOWN PASSES	3	Derek Carr (2x)	2x, Last at LAR, 12/21/23	3	Baker Mayfield	vs TB, 10/1/23
PASSES HAD INTERCEPTED	2	Jameis Winston	at MIN, 11/12/23	3	R. Tannehill/ T. Bagent	2x, Last vs CHI, 11/5/23
RUSHING ATTEMPTS	22	Alvin Kamara	at NE, 10/8/23	23	Chuba Hubbard	vs CAR, 12/10/23
YARDS RUSHING	80	Alvin Kamara	at NE, 10/8/23	104	Kyren Williams	at LAR, 12/21/23
RUSHING TOUCHDOWNS	2	T. Jones Jr./ T. Hill/ A. Kamara	3x, Last vs DET, 12/3/23	2	Travis Etienne	vs JAX, 10/19/23
LONGEST RUN FROM SCRIMMAGE	29	Lynn Bowden Jr.	at ATL, 11/26/23	48	Miles Sanders	vs CAR, 12/10/23
RECEPTIONS	13	Alvin Kamara	vs TB, 10/1/23	11	T.J. Hockenson	at MIN, 11/12/23
RECEIVING YARDS	153	Rashid Shaheed	at IND, 10/29/23	164	Puka Nacua	at LAR, 12/21/23
RECEIVING TOUCHDOWNS		C. Olave (4x)/ F. Moreau/ M. Thomas/A. Kamara/ J. Johnson (4x), T. H	14x, Last at TB, 12/31/23	2	Cole Kmet	vs CHI, 11/5/23
LONGEST PASS RECEPTION	58	Rashid Shaheed	at IND, 10/29/23	48	Sam LaPorta	vs DET, 12/3/23
TOTAL YARDS FROM SCRIMMAGE	153	A. Kamara/R. Shaheed	2x, Last at IND, 10/29/23	180	Puka Nacua	at LAR, 12/21/23
FIELD GOALS	5	Blake Grupe	at ATL, 11/26/23	5	Nick Folk	vs TEN, 9/10/23
LONGEST FIELD GOAL ATTEMPT	55	Blake Grupe	vs CHI. 11/5/23	54	Eddie Pineiro	at CAR, 9/18/23
LONGEST FIELD GOAL MADE	55	Blake Grupe	vs CHI, 11/5/23	54	Eddie Pineiro	at CAR, 9/18/23
PUNTS	7	Lou Hedley (2x)	2x, Last at NE, 10/8/23	8	Bryce Baringer	at NE, 10/8/23
LONGEST PUNT	62	Lou Hedley	vs JAX, 10/19/23	63	J. Camarda/ C. Johnston	2x, Last at HOU, 10/15/23
LONGEST PUNT RETURN	76	Rashid Shaheed	at GB, 9/24/23	14	Kearis Jackson	vs TEN, 9/10/23
LONGEST KICKOFF RETURN	28	R. Shaheed/ L. Bowden	2x, Last vs CAR, 12/10/23	24	K. Nixon/ R. Blackshear	2x, Last vs CAR, 12/10/23
TACKLES	12	Demario Davis	at IND, 10/29/23	15	B. Cashman/ T. Edwards	2x, Last vs CHI, 11/5/23
INTERCEPTIONS	2	P. Adebo/ T. Mathieu	2x, Last at ATL, 11/26/23	1	I. Delaney/ S. Nelson/ F. Oluokun/ B. Murphy, M. Blackmon/ J. Bates	9x, Last at LAR, 12/21/23
LONGEST INTERCEPTION RETURN	27	T. Mathieu/ P. Adebo	2x, Last at IND, 10/29/23	92	Jessie Bates	at ATL, 11/26/23
LONGEST FUMBLE RETURN	8	D'Marco Jackson	vs CAR, 12/10/23	0	A. Hooker/ V. Vea, A. Winfield/ A. Huggins/ J. Paschal	4x, Last vs DET, 12/3/23

2023 BIG GAME

NTS						
300-Yard Passers		100-Yard Rushers			100-Yard Receivers	
Derek Carr vs TN, 9/10/23	305			112	Chris Olave	vs TEN, 9/10/23
Derek Carr at HOU, 10/15/23	353			104	Chris Olave	at GB, 9/24/23
Derek Carr vs JAX, 10/19/23	301			153	Rashid Shaheed	at IND, 10/29/23
Derek Carr at IND, 10/29/23	310			114	Chris Olave	at ATL, 11/26/23
Derek Carr at ATL, 11/26/23	304			119	Chris Olave	vs DET, 12/3/23
Derek Carr at LAR, 12/21/23	319			123	Chris Olave	at LAR, 12/21/23
PONENTS						
300-Yard Passers		100-Yard Rushers			100-Yard Receivers	
Matthew Stafford at LAR, 12/21/23	328	Kyren Williams at LAR, 12/21/23	104	114	Chris Godwin	vs TB, 10/1/23
Baker Mayfield at TB, 12/31/23	309			134	T.J. Hockenson	at MIN, 11/12/23
				140	Sam LaPorta	vs DET, 12/3/23
				164	Puka Nacua	at LAR, 12/21/23

2023 NEW ORLEANS SAINTS SUPPLEMENTAL STATISTICS

DRIVE ENGINEERING

SAINT															
Date	Opp.	Drives	TD	FG	Miss FG	Punt	Bk Punt	Fumble	INT	Downs	Safety	Half	Game	Off.Pts.	Score Pct.
9/10	TEN	12	1	3	0	5	0	1	1	0	0	0	0	16	33.3%
9/18	@CAR	11	2	2	0	5	0	0	1	0	0	0	1	20	36.4%
9/24	@GB	10	1	1	1	7	0	0	0	0	0	0	0	10	20.0%
10/1	TB	11	0	3	0	4	0	2	1	0	0	1	0	9	27.3%
10/8	@NE	14	3	2	0	7	0	0	0	0	0	1	1	27	35.7%
10/15	@HOU	10	1	2	2	3	0	0	1	1	0	0	0	13	30.0%
10/19	JAX	14	2	3	1	4	0	0	1	2	0	1	0	24	35.7%
10/29	@IND	12	5	1	0	4	0	1	0	0	0	1	0	38	50.0%
11/5	CHI	11	2	1	1	2	0	2	3	0	0	0	0	17	27.3%
11/12	@MIN	13	2	1	0	6	0	0	2	0	0	1	1	19	23.1%
11/26	@ATL	10	0	5	1	1	0	1	1	0	0	1	0	15	50.0%
12/3	DET	12	4	0	0	4	0	1	1	1	0	1	0	28	33.3%
12/10	CAR	11	3	0	1	5	0	0	1	0	0	0	1	21	27.3%
12/17	NYG	9	3	1	0	4	0	0	0	0	0	0	1	24	44.4%
12/21	@LAR	10	3	0	0	2	0	0	1	3	0	0	1	22	30.0%
12/31	@TB	12	2	3	0	6	0	0	0	0	0	0	1	23	41.7%
TBD	ATL	0	0	0	0	0	0	0	0	0	0	0	0	0	#DIV/0!
Tot	tals	182	34	28	7	69	0	8	14	7	0	7	7	326	34.1%

	OPPONENTS.														
Date	Орр.	Drives	TD	FG	Miss FG	Punt	Bk Punt	Fumble	INT	Downs	Safety	Half	Game	Off.Pts.	Score Pct.
9/10	TEN	12	0	5	0	3	1	0	3	0	0	0	0	15	41.7%
9/18	@CAR	11	1	3	0	5	0	1	0	0	0	1	0	17	36.4%
9/24	@GB	12	2	1	0	4	0	0	1	2	0	1	1	18	25.0%
10/1	TB	11	3	2	0	0	0	0	1	0	0	0	1	26	45.5%
10/8	@NE	14	0	0	1	8	0	1	2	2	0	0	0	0	0.0%
10/15	@HOU	12	2	2	0	5	0	0	1	0	0	1	1	20	33.3%
10/19	JAX	12	3	1	0	5	0	1	0	1	0	0	1	24	33.3%
10/29	@IND	12	3	2	0	5	0	0	1	0	0	0	1	27	41.7%
11/5	CHI	11	3	1	1	4	0	0	0	1	0	1	1	24	36.4%
11/12	@MIN	12	3	2	1	6	0	0	0	0	0	0	0	27	41.7%
11/26	@ATL	9	2	1	0	2	0	0	2	1	0	0	1	17	33.3%
12/3	DET	12	4	2	0	5	0	0	0	0	0	0	1	33	50.0%
12/10	CAR	12	0	2	1	2	0	2	0	5	0	0	0	6	16.7%
12/17	NYG	9	0	2	0	5	0	0	0	2	0	0	0	6	22.2%
12/21	@LAR	10	3	3	1	2	0	0	0	0	0	0	1	30	60.0%
12/31	@TB	12	2	0	0	5	0	2	2	0	0	1	0	13	16.7%
TBD	ATL	0	0	0	0	0	0	0	0	0	0	0	0	0	#DIV/0!
To	tals	183	31	29	5	66	1	7	13	14	0	5	9	303	32.8%

INSIDE THE RED ZONE

SAIN															
Date	Opp.	No.	TD	FG	MFG	INT	Fumble	Downs	Punt	Half	End Reg	Game	TD%	Score Pct.	Points
9/10	TEN	4	1	2	0	0	0	0	0	0	0	1	25%	75%	13
9/18	@CAR	4	2	2	0	0	0	0	0	0	0	0	50%	!00%	20
9/24	@GB	2	1	1	0	0	0	0	0	0	0	0	50%	100%	10
10/1	TB	2	0	2	0	0	0	0	0	0	0	0	0%	100%	6
10/8	@NE	4	3	0	0	0	0	0	0	0	0	1	75%	75%	21
10/15	@HOU	3	0	1	1	0	0	1	0	0	0	0	0%	33.33%	3
10/19	JAX	5	2	2	0	0	0	1	0	0	0	0	40%	80%	21
10/29	@IND	4	3	1	0	0	0	0	0	0	0	0	75%	100%	24
11/5	CHI	5	3	0	0	0	0	1	0	0	1	0	60%	60%	21
11/12	@MIN	2	2	0	0	0	0	0	0	0	0	0	100%	100%	16
11/26	@ATL	5	0	3	0	1	1	0	0	0	0	0	0%	60%	9
12/3	DET	4	4	0	0	0	0	0	0	0	0	0	100%	100%	28
12/10	CAR	4	3	0	1	0	0	0	0	0	0	0	75%	75%	21
12/17	NYG	2	2	0	0	0	0	0	0	0	0	0	100%	100%	14
12/21	@LAR	1	1	0	0	0	0	0	0	0	0	0	100%	100%	7
12/31	@TB	3	1	2	0	0	0	0	0	0	0	0	33%	100%	13
TBD	ATL	0	0	0	0	0	0	0	0	0	0	0	0	0	0
To	tals	54	28	16	2	1	1	3	0	0	1	2	51.9%	81.5%	247

OPPO	OPPONENTS														
Date	Opp.	No.	TD	FG	MFG	INT	Fumble	Downs	Punt	Half	End Reg	Game	TD%	Score Pct.	Points
9/10	TEN	3	0	3	0	0	0	0	0	0	0	0	0%	100%	9
9/18	@CAR	3	1	1	0	0	1	0	0	0	0	0	33.33%	66.67%	11
9/24	@GB	3	2	0	0	0	0	1	0	0	0	0	66.67%	66.67%	15
10/1	TB	4	3	1	0	0	0	0	0	0	0	0	75%	100%	26
10/8	@NE	0	0	0	0	0	0	0	0	0	0	0	0	0	0
10/15	@HOU	4	2	2	0	0	0	0	0	0	0	0	50%	100%	20
10/19	JAX	2	2	0	0	0	0	0	0	0	0	0	100%	100%	14
10/29	@IND	3	2	1	0	0	0	0	0	0	0	0	66.67%	100%	17
11/5	CHI	4	2	1	1	0	0	1	0	0	0	1	50%	75%	17
11/12	@MIN	3	2	1	0	0	0	0	0	0	0	0	66.67%	100%	17
11/26	@ATL	2	1	0	0	1	0	0	0	0	0	0	50%	50%	7
12/3	DET	5	3	2	0	0	0	0	0	0	0	0	60%	100%	27
12/10	CAR	2	0	1	1	0	0	0	0	0	0	0	0%	50%	3
12/17	NYG	0	0	0	0	0	0	0	0	0	0	0			0
12/21	@LAR	6	3	3	0	0	0	0	0	0	0	0	50%	100%	30
12/31	@TB	0	0	0	0	0	0	0	0	0	0	0			0
TBD	ATL	0	0	0	0	0	0	0	0	0	0	0	0	0	
To	tals	44	23	16	2	1	1	2	0	0	0	1	52.3%	88.6%	213

2023 NEW ORLEANS SAINTS SCORING PLAYS

			LAYS	Div	W	W	0.1.	
PP TEN	Qtr	Time			Yards	Time	Saints	: (
	1		B. Grupe 26 yd. Field Goal	9	67	3:22	3	+
TEN	2	7:37	B. Grupe 33 yd. Field Goal	7	14	2:17	6	+
EN	3	9:25	B. Grupe 52 yd. Field Goal	7 5	60	3:30	9 16	4
TEN	3		R. Shaheed 19 yd. pass from D. Carr		33	1:45		4
AR	1		B. Grupe 28 yd. Field Goal	15	65	6:28	3	4
AR	2	9:52	B. Grupe 23 yd. Field Goal	12	51	4:23	6	4
CAR	3	2:56	T. Jones Jr. 2 yd run T. Jones Jr. 2 yd run	10	75 79	6:14 2:16	13 20	4
CAR	_							4
GB	1	6:40	J. Graham 8 yd. pass from D. Carr	9	56	4:04	7	4
GB	2	10:30	R. Shaheed 76 yd. Punt Return				14	4
GB	2	0:06	B. Grupe 25 yd. Field Goal	14	82	4:24	17	4
TB	1			11	56	5:40	3	4
TB	3		B. Grupe 32 yd. Field Goal	12	57	7:09	6	4
TB	4		B. Grupe 44 yd. Field Goal	14	49	5:02	9	4
NE	1		T. Mathieu 27 yd. interception return				7	4
NE	2	14:23	A. Kamara 2 yd. run	8	62	4:16	14	4
NE	2		C. Olave 5 yd. pass from D. Carr	5	59	2:35	21	4
NE	3	11:34	B. Grupe 54 yd. Field Goal	4	6	2:26	24	
NE	4		F. Moreau 6 yd pass from D. Carr	6	31	3:04	31	1
NE	4	5:43	B. Grupe 53 yd. Field Goal	4	2	1:32	34	1
HOU	1		R. Shaheed 34 yd. pass from D. Carr	9	75	3:28	7	1
HOU	2	0:18	B. Grupe 48 yd. Field Goal	13	46	2:38	10	1
HOU	3		B. Grupe 45 yd. Field Goal	10	48	4:44	13	1
JAX	1	1:26	B. Grupe 23 yd. Field Goal	6	12	2:10	3	
JAX	2	1:57	B. Grupe 35 yd. Field Goal	8	29	3:44	6	I
JAX	3	9:49	B. Grupe 42 yd. Field Goal	11	52	5:11	9	1
JAX	4	14:21	T. Hill 1 yd. run	16	75	7:26	16	T
JAX	4	6:38	M. Thomas 17 yd. Pass from D. Carr (D. Carr- A. Kamara Pass)	3	53	0:51	24	1
IND	1	3:44	A. Kamara 18 yd. Pass from D. Carr	7	75	3:12	7	Ī
IND	2	7:28	T. Hill 20 vd. run	8	75	4:11	14	t
IND	2	5:42	R. Shaheed 58 yd. Pass from D. Carr	2	63	0:42	21	1
IND	3	0:07	A. Kamara 16 yd. run	7	71	3:37	28	t
IND	4		T. Hill 1 yd. run	8	76	3:53	35	t
IND	4		B. Grupe 27 yd. Field Goal	9	58	3:24	38	t
CHI	1	0:44	C. Olave 8 yd. Pass from D. Carr	10	45	5:04	7	1
CHI	2	6:05	T. Hill 2 yd. Pass from D. Carr	11	75	6:47	14	t
CHI	3		B. Grupe 55 yd. Field Goal	4	2	1:16	17	t
CHI	4		J. Johnson 3 yd. Pass from T. Hill	5	47	2:54	24	t
MIN	-1	1:19	B. Grupe 48 vd. Field Goal	10	46	4.58	3	t
MIN	3	5:26	C. Olave 14 yd. Pass from J. Winston (A. Kamara Run)	10	75	4:43	11	t
MIN	4	11:40	A. Perry 15 yd. Pass from J. Winston (A. Kamara Run)	9	56	3:15	19	t
ATL	1		B. Grupe 25 yd. Field Goal	10	77	3:58	3	t
ATL	2		B. Grupe 52 yd. Field Goal	7	41	2:30	6	t
ATL	2		B. Grupe 41 yd. Field Goal	12	52	5:02	9	t
ATL	3	3:27	B. Grupe 45 yd. Field Goal	14	65	8:13	12	t
ΔΤΙ	4	6:24	B. Grupe 39 yd. Field Goal	8	54	3:33	15	t
DET	2	9:08	J. Graham 6 yd. Pass from D. Carr	13	84	6:39	7	t
DET	3		A. Kamara 2 vd. run	10	75	4:56	14	t
DET	3	4-34	T. Hill 1 vd. run	7	62	3:37	21	t
DET	4	7:30	A. Kamara 1 yd. run	12	75	6:37	28	+
CAR	2		A. Kamara 9 yd. run	6	44	3:12	7	t
CAR	2				***	3.12	14	+
CAR	4	5:59	D. Jackson 8 yd. fumble return C. Olave 7 vd. Pass from D. Carr	5	64	2:13	21	+
CAR	4		U. Olave 7 yd. Pass from D. Carr J. Graham 4 yd. Pass from D. Carr	4	24	2:13 0:58	28	+
							7	+
NYG	3	0:29	K. Kirkwood 7 yd. pass from D. Carr	11	68	6:35 6:21	14	+
NYG		8:39	J. Johnson 23 yd. Pass from D. Carr					4
NYG	3	4:17	B. Grupe 50 yd. Field Goal	5 11	25	2:03 7:02	17 24	+
NYG		10:47	J. Graham 1 yd. Pass from D. Carr		65			4
LAR	2	2:28	R. Shaheed 45 yd. Pass from D. Carr	3	63	1:25	7	4
LAR	4	6:33	J. Johnson 5 yd. Pass from D. Carr	12	75	6:11	14	4
LAR	4		A. Perry 35 yd. Pass from D. Carr (D. Carr- C. Olave Pass)	2	35	0:40	22	4
TB	1	7:04	J. Johnson 4 yd. Pass from D. Carr	14	73	7:56	7	1
TB	2	1:53	T. Hill 22 yd. Pass from D. Carr	8	60	3:47	14	1
TB	2	0:09	B. Grupe 45 yd. Field Goal	7	19	1:25	17	1
TB	3	4:25	B. Grupe 28 yd. Field Goal	7	45	3:05	20	ſ
TR	4	3:48	B. Grupe 38 yd. Field Goal	9	43	4:02	23	T
			4 pass, 11 rush, 3 return, 0 safeties), 28 FGs - 354 pts					

Орр	Qtr	Time	G PLAYS	Diave	Yards	Time	Saints	Ore
vs TEN	utr 1	13:40	N. Folk 50 vd. Field Goal	Plays	-8	1:16	Saints 0	3
vs TEN	1	3:07	N. Folk 50 yd. Field Goal N. Folk 27 yd. Field Goal	11	-8 66	1:16 7:11	3	6
vs TEN	2	1:40	N. Folk 31 yd. Field Goal	7	57	2:49	6	9
vs TEN	4		N. Folk 45 yd. Field Goal	12	48	5:11	16	12
vs TEN	4	2:17	N. Folk 29 yd. Field Goal	9	62	4:25	16	15
at CAR	1	7:04	E. Piniero 52 vd. Field Goal	9	31	4:53	0	3
at CAR	3	9:10	E. Piniero 52 yd. Field Goal E. Piniero 54 yd. Field Goal	4	5	4:53 1:15	6	6
at CAR	4	5:30	E. Pineiro 36 yd. Field Goal	11	62	7:17	13	9
at CAR	4	1:16	A. Thielen 3 yd. pass from B. Young (B. young- A. Thielen Pass)	11	75	1:58	20	17
at GB	4	11:00	A Carlson 38 yd. Field Goal	7	46	1:50	17	3
at GB	4	6:58	J. Love 1 vd. run (J. Love- S. Toure Pass)	7	80	1:29	17	11
at GB	4	2:56	R. Doubs 8 yd. pass from J. Love	9	80	2:27	17	18
vs TB	2	5:19	C. Otton 4 vd. pass from B. Mayfield	17	87	8:51	3	7
vs TB	2	0:19	T. Palmer 1 yd. pass from B. Mayfield	2	6	0:10	3	14
vs TB	4	13:31	C. McLaughlin 51 yd. Field Goal	6	42	2:18	6	17
vs TB	4	3:44	D. Thompkins 5 vd. pass from B. Mayfield (Pass Failed)	10	75	4:45	9	23
vs TB	4	2:24	C. McLaughlin 28 yd. Field Goal	4	9	0:58	9	26
at HOU	1	3:41	D. Schultz 1 yd. pass from C.J. Stroud	6	59	2:15	0	7
at HOU	2	10:28	K. Fairbairn 24 vd. Field Goal	11	70	4:45	7	10
at HOU	2	2:56	R. Woods 6 yd. pass from C.J. Stroud	10	65	6:11	7	17
at HOU	3	7:01	K. Fairbairn 22 yd. Field Goal	6	46	2:09	10	20
vs JAX	1	9:44	T. Etienne 2 yd. run	10	75	5:16	0	7
vs JAX	2	13:09	T. Etienne 17 vd. run	7	75	3:17	3	14
vs JAX	2	0:32	B. McManus 43 yd. Field Goal	10	50	1:25	6	17
vs JAX	3	6:47	F. Oluokun 24 yd. Interception return				9	24
vs JAX	4	3:08	C. Kirk 44 yd. pass from T. Lawrence	2	46	0:37	24	31
at IND	-1	6:56	M. Pittman 10 yd. Pass from G. Minshew	7	81	4:19	0	7
at IND	2	14:49	M. Gay 20 yd. Field Goal	9	73	3:55	7	10
at IND	2	11:39	Z. Moss 1 yd. run	6	30	2:36	7	17
at IND	2	0:21	M. Gay 42 yd. Field Goal	13	51	5:21	21	20
at IND	4	8:19	A. Ogletree 33 yd. Pass from G. Minshew	6	75	2:30	35	27
vs CHI	1	11:21	C. Kmet 18 yd. Pass from T. Bagent	9	75	3:39	0	7
vs CHI	2	12:52	C. Kmet 9 yd. Pass from T. Begent	6	75	2:52	7	14
vs CHI	3	3:27	C. Santos 31 yd. Field Goal	13	62	8:16	17	17
at MIN	1	10:47	G. Joseph 40 yd. Field Goal	8	53	4:13	0	3
at MIN	2	10:14	T. Chandler 2 yd. run	11	75	6:05	3	10
at MIN	2	3:30	J. Dobbs 7 yd. run	9	82	4:41	3	17
at MIN	2	0:16	T. Hockenson 28 yd. Pass from J. Dobbs	7	76	1:31	3	24
at MIN	3	10:09	G. Joseph 33 yd. Field Goal	7	49	2:47	3	27
at ATL	1	1:46	J. Bates 92 yd. Interception return				3	7
at ATL	2	8:56	B. Robinson 10 yd. run	10	78	5:20	6	14
at ATL at ATL	4	9:57	B. Robinson 26 yd, pass from D. Ridder Y. Koo 39 yd. Field Goal	9	95 54	5:03 4:37	12 15	21
	_	11:47		7			10	7
vs DET	1		D. Montgomery 2 yd. run	3	80	3:45 0:40		14
vs DET	1	10:24	S. LaPorta 13 yd. Pass from J. Godd		17		0	
vs DET	1 2	8:15 0:08	A. St. Brown 25 yd. Pass from J. Goff	3	54 62	1:19 5:16	7	21
vs DET			R. Patterson 26 yd. Field Goal	12		4:34	21	27
vs DET	3	0:00	R. Patterson 32 yd. Field Goal J. Williams 19 yd. run (Pass Failed)	2	65 26	0:49	21	33
vs CAR	2	9:16		12	46	5:39	7	3
vs CAR	3	4:57	E. Pineiro 47 yd. Field Goal E. Pineiro 29 yd. Field Goal	12	75	6:16	14	6
vs NYG	1	10:00	R. Bullock 56 vd. Field Goal	9	37	5:00	0	3
vs NYG	2	0:00	J. Gillan 40 vd. Field Goal	13	39	2:55	7	6
at LAR	1	2:28	P. Nacua 2 yd. Pass from M. Stafford	14	95	7:56	0	7
at LAR	2	10:23	L. Havrisik 20 yd. Field Goal	7	50	3:09	0	10
at LAR	2	0:21	D. Robinson 4 yd. Pass from M. Stafford	5	58	0:35	7	17
at LAR	3	11:10	L. Havrisik 22 vd. Field Goal	10	72	3:50	7	20
at LAR	3	5:42	K. Williams 10 vd. run	5	41	2:45	7	27
at LAR	4	12:44		9	56	4:55	7	30
	4	7:50	T. Palmer 22 vd. Pass from B. Mayfield	8	91	2:40	20	7
at TB at TB	4	1:37	C. Godwin 47 yd. Pass from B. Mayfield (pass failed)	2	54	0:15	23	13

GOAL-TO-GO SITUATIONS

SAINTS	_							_	_			_			
Date	Орр.	No.	TD	FG	MFG	INT	Fumble	Downs	Punt	Half	End Reg	Game	TD%	Score Pct.	Points
9/10	TEN	1	0	0	0	0	0	0	0	0	0	1	0.0%	0.0%	0
9/18	@CAR	3	2	1	0	0	0	0	0	0	0	0	66.7%	100.0%	17
9/24	@GB	1	0	1	0	0	0	0	0	0	0	0	0.0%	100.0%	3
10/1	TB	0	0	0	0	0	0	0	0	0	0	0			0
10/8	@NE	3	3	0	0	0	0	0	0	0	0	0	100.0%	100.0%	21
10/15	@HOU	0	0	0	0	0	0	0	0	0	0	0			0
10/19	JAX	3	1	1	0	0	0	1	0	0	0	0	33.3%	66.7%	10
10/29	@IND	2	1	1	0	0	0	0	0	0	0	0	50.0%	100.0%	10
11/5	CHI	4	3	0	0	0	0	0	0	0	0	1	75.0%	75.0%	21
11/12	@MIN	0	0	0	0	0	0	0	0	0	0	0			0
11/26	@ATL	1	0	1	0	0	0	0	0	0	0	0	0.0%	100.0%	3
12/3	DET	4	4	0	0	0	0	0	0	0	0	0	100.0%	100.0%	28
12/10	CAR	2	2	0	0	0	0	0	0	0	0	0	100.0%	100.0%	14
12/17	NYG	1	1	0	0	0	0	0	0	0	0	0	100.0%	100.0%	7
12/21	@LAR	0	0	0	0	0	0	0	0	0	0	0			0
12/31	@TB	1	1	0	0	0	0	0	0	0	0	0	100.0%	100.0%	7
TBD	ĂTL														
Tota	ls	26	18	5	0	0	0	1	0	0	0	2	69.2%	88.5%	141

OPPONE	NTS														
Date	Орр.	No.	TD	FG	MFG	INT	Fumble	Downs	Punt	Half	End Reg	Game	TD%	Score Pct.	Points
9/10	TEN	0	0	0	0	0	0	0	0	0	0	0			0
9/18	@CAR	1	1	0	0	0	0	0	0	0	0	0	100.0%	100.0%	8
9/24	@GB	1	1	0	0	0	0	0	0	0	0	0	100.0%	100.0%	8
10/1	TB	3	3	0	0	0	0	0	0	0	0	0	100.0%	100.0%	20
10/8	@NE	0	0	0	0	0	0	0	0	0	0	0			0
10/15	@HOU	3	2	1	0	0	0	0	0	0	0	0	66.7%	100.0%	17
10/19	JAX	2	2	0	0	0	0	0	0	0	0	0	100.0%	100.0%	14
10/29	@IND	1	1	0	0	0	0	0	0	0	0	0	100.0%	100.0%	7
11/5	CHI	1	1	0	0	0	0	0	0	0	0	0	100.0%	100%	7
11/12	@MIN	1	1	0	0	0	0	0	0	0	0	0	100.0%	100.0%	7
11/26	@ATL	1	0	0	0	1	0	0	0	0	0	0	0.0%	0.0%	0
12/3	DET	1	1	0	0	0	0	0	0	0	0	0	100.0%	100.0%	7
12/10	CAR	1	0	1	0	0	0	0	0	0	0	0	0.0%	100.0%	3
12/17	NYG	0	0	0	0	0	0	0	0	0	0	0			0
12/21	@LAR	2	1	1	0	0	0	0	0	0	0	0	50.0%	100.0%	10
12/31	@TB	0	0	0	0	0	0	0	0	0	0	0			0
TBD	ATL														
Tota	als	18	14	3	0	1	0	0	0	0	0	0	77.8%	94.4%	108

		TAKE	WAYS		GIVE	AWAYS	5		
		INT	Fum	Total	INT	Fum	Total	+/-	Rec
9/10	TEN	3	0	3	1	1	2	1	W
9/18	@CAR	0	1	1	1	0	1	0	W
9/24	@GB	1	0	1	0	0	0	1	L
10/1	TB	1	0	1	1	2	3	-2	L
10/8	@NE	2	1	3	0	0	0	3	W
10/15	@HOU	1	0	1	1	1	2	-1	L
10/19	JAX	0	2	2	1	0	1	1	L
10/29	@IND	1	0	1	0	1	1	0	W
11/5	CHI	3	2	5	0	0	0	5	W
11/12	@MIN	0	0	0	2	0	2	-2	L
11/26	@ATL	2	0	2	1	1	2	0	L
12/3	DET	0	0	0	1	1	2	-2	L
12/10	CAR	0	2	2	1	0	1	1	W
12/17	NYG	0	0	0	0	0	0	0	W
12/21	@LAR	0	0	0	1	0	1	-1	L
12/31	@TB	2	2	4	0	0	0	4	W
TBD	ATL								
Total	s	16	10	26	11	7	18	8	(8-8)

3rd DOWN	CONVE	RSIONS	
SAINTS			
3rd &	Made	Att.	Percent
1	15	21	71.4%
2	9	15	60.0%
3	11	20	55.0%
4	8	16	50.0%
5	5	18	27.8%
6	8	24	33.3%
7	10	21	47.6%
8	9	22	40.9%
9	3	18	16.7%
10+	10	50	20.0%
Totals	88	225	39.1%

/	OPPONE	115		
	3rd &	Made	Att.	Pe
/	1	12	20	60 21
	2	4	19	21
8)	3	4	11	36
	4	8	15	53
	5	6	18	33
	6	11	22	50
	7	9	22	40 23
	8	3	13	23
	9	5	13	38
	10+	12	62	19
	Totals	74	215	34

BLOCKS				
	FGs	PATs	Punts	Tota
Saints	0	0	1	1
Opp.	0	0	0	0

4th DOW	N CONVE	EKSIU	NS
	Made	Att.	Pct.
Saints	8	18	44.4%
Орр.	11	25	44.0%

SCORING BY QUARTERS

SAINTS								OPPONE	NTS						
Date	Орр.	1st	2nd	3rd	4th	ОТ	Total	Date	Орр.	1st	2nd	3rd	4th	OT	Total
9/10	TEN	3	3	10	0		16	9/10	TEN	6	3	0	6		15
9/18	@CAR	3	3	7	7		20	9/18	@CAR	3	0	3	11		17
9/24	@GB	7	10	0	0		17	9/24	@GB	0	0	0	18		18
10/1	TB	3	0	3	3		9	10/1	TB	0	14	0	12		26
10/8	@NE	7	14	3	10		34	10/8	@NE	0	0	0	0		0
10/15	@HOU	7	3	3	0		13	10/15	@HOU	7	10	3	0		20
10/19	JAX	3	3	3	15		24	10/19	JAX	7	10	7	7		31
10/29	@IND	7	14	7	10		38	10/29	@IND	7	13	0	7		27
11/5	CHI	7	7	3	7		24	11/5	CHI	7	7	3	0		17
11/12	@MIN	3	0	8	8		19	11/12	@MIN	3	21	3	0		27
11/26	@ATL	3	6	3	3		15	11/26	@ATL	7	7	0	10		24
12/3	DET	0	7	14	7		28	12/3	DET	21	3	3	6		33
12/10	CAR	0	14	0	14		28	12/10	CAR	0	3	3	0		6
12/17	NYG	7	0	10	7		24	12/17	NYG	3	3	0	0		6
12/21	@LAR	0	7	0	15		22	12/21	@LAR	7	10	10	3		30
12/31	@TB	7	10	3	3		23	12/31	@TB	0	0	0	13		13
TBD	ATL						0	TBD	ATL						0
Totals	1	67	101	77	109	0	354	Totals	1	78	104	35	93	0	310

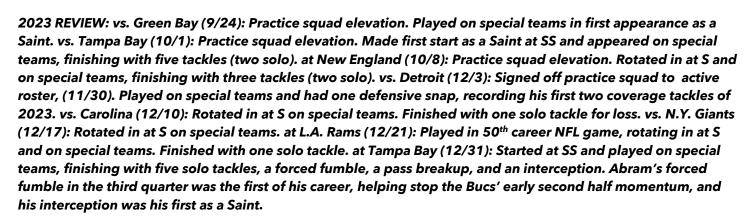
2023 NEW ORLEANS SAINTS TURNOVER TABLE

nn		IVEAWAYS	Cnot*	Pocult
pp TEN		Turnover D. Tannakill intercented by M. Lettimore	Spot*	Result
TEN	2	R. Tannehill intercepted by M. Lattimore	NO 41	Punt
s TEN s TEN	3	R. Tannehill intercepted by M. Maye R. Tannehill intercepted by P. Adebo	NO 1 TEN 33	Field Goal Touchdown
			NO 23	Punt
t CAR		B. Young fumble (C. Granderson), recovered by P. Adebo		
t GB		J. Love intercepted by L. Johnson Jr.	NO 38	Punt
s TB	2	B. Mayfield intercepted by I. Yiadom	NO 1	Fumble
t NE	1	M. Jones intercepted by T. Mathieu, returned for 27 yd. Touchdown	NE 27	Touchdown
t NE	3	M. Jones fumble (aborted), recovered by C. Jordan	NE 29	Field Goal
t NE	3	M. Jones intercepted by P. Werner	NE 31	Touchdown
t HOU	1	C.J. Stroud intercepted by Z. Baun	NO 45	Fumble
s JAX	1	C. Kirk fumble (P. Adebo), recovered by C. Granderson	NO 40	Punt
s JAX	1	T. Campbell muff punt, recovered by L. Johnson	JAX 19	Field Goal
t IND	3	G. Minshew intercepted by P. Adebo	NO 2	Touchdown
s CHI	1	T. Bagent intercepted by P. Adebo	50	Touchdown
s CHI	3	D. Moore fumble (P. Adebo), recovered by P. Adebo	CHI 39	Field Goal
s CHI	4	T. Bagent intercepted by M. Maye	CHI 38	Downs
s CHI	4	T. Bagent intercepted by P. Adebo	CHI 46	Punt
s CHI	4	T. Bagent fumble (D. Davis), recovered by P. Werner	CHI 20	End of Game
t ATL		D. Ridder intercepted by T. Mathieu	NO 1	End of Half
t ATL	3	D. Ridder intercepted by T. Mathieu	NO 28	Fumble
s CAR		B. Young fumble (J. Howden), recovered by P. Werner	CAR 37	Punt
s CAR	2	J. Hekker fumble (N. Sewell), recovered by D. Jackson , returned for 8 yd. Touchdown	CAR 8	Touchdown
t TB	2	B. Mayfield intercepted by A. Taylor	NO 2	Punt
t TB	3	R. White fumble (J. Abram), recovered by D. Davis	NO 25	Field Goal
t TB	4	B. Mayfield intercepted by J. Abram	No 46	Punt
t TB	4	T. Palmer fymble, recovered by I. Yiadom	NO 13	Punt
		I and the second		
aints Ta	keav	 vay Totals: 26 Takeaways (16 interceptions, 9 fumbles, 1 muffed kicks), 57 points (6 T	Ds, 5 FG)	
aints Ta			Ds, 5 FG)	
AINTS (GIVE		Ds, 5 FG) Spot*	Result
AINTS (GIVE	AWAYS Turnover		Result Field Goal
AINTS (pp s TEN	Qtr	AWAYS	Spot*	
AINTS (pp s TEN s TEN	Qtr 1 2	AWAYS Turnover R. Shaheed fumble (A. Hooker), recovered by A. Hooker D. Carr intercepted by A. Hooker	Spot* NO 24 TEN 12	Field Goal
AINTS (pp s TEN s TEN t CAR	Qtr 1 2 2	AWAYS Turnover R. Shaheed fumble (A. Hooker), recovered by A. Hooker D. Carr intercepted by A. Hooker D. Carr intercepted by V. Bell	Spot* NO 24 TEN 12 NO 37	Field Goal End of Half Fumble
AINTS (pp s TEN s TEN t CAR s TB	Qtr 1 2 2	AWAYS Turnover R. Shaheed fumble (A. Hooker), recovered by A. Hooker D. Carr intercepted by A. Hooker D. Carr intercepted by V. Bell A. Prentice fumble (A. Winfield), recovered by A. Winfield	Spot* NO 24 TEN 12 NO 37 NO 6	Field Goal End of Half Fumble Touchdown
AINTS (ppp s TEN s TEN t CAR s TB s TB	Qtr	AWAYS Turnover R. Shaheed fumble (A. Hooker), recovered by A. Hooker D. Carr intercepted by A. Hooker D. Carr intercepted by V. Bell A. Prentice fumble (A. Winfield), recovered by A. Winfield D. Carr fumble (V. Vea), recovered by L. Hall	Spot* NO 24 TEN 12 NO 37 NO 6 NO 19	Field Goal End of Half Fumble Touchdown Field Goal
AINTS () pp s TEN s TEN t CAR s TB s TB s TB	Qtr 1 2 2 4	AWAYS Turnover R. Shaheed fumble (A. Hooker), recovered by A. Hooker D. Carr intercepted by A. Hooker D. Carr intercepted by V. Bell A. Prentice fumble (A. Winfield), recovered by A. Winfield D. Carr fumble (V. Vea), recovered by L. Hall J. Winston intercepted by D. Delaney	Spot* NO 24 TEN 12 NO 37 NO 6 NO 19 TB 42	Field Goal End of Half Fumble Touchdown Field Goal End of Game
AINTS (PPP S TEN S	Qtr 1 2 2 4	AWAYS Turnover R. Shaheed fumble (A. Hooker), recovered by A. Hooker D. Carr intercepted by A. Hooker D. Carr intercepted by V. Bell A. Prentice fumble (A. Winfield), recovered by A. Winfield D. Carr fumble (V. Vea), recovered by L. Hall J. Winston intercepted by D. Delaney Z. Baun fumble (N. Collins), recovered by T. Howard	Spot* NO 24 TEN 12 NO 37 NO 6 NO 19 TB 42 HOU 45	Field Goal End of Half Fumble Touchdown Field Goal End of Game Touchdown
pp s TEN s TEN t CAR s TB s TB s TB t HOU t HOU	Qtr 1 2 2 2 4 4 4	AWAYS Turnover R. Shaheed fumble (A. Hooker), recovered by A. Hooker D. Carr intercepted by A. Hooker D. Carr intercepted by V. Bell A. Prentice fumble (A. Winfield), recovered by A. Winfield D. Carr fumble (V. Vea), recovered by L. Hall J. Winston intercepted by D. Delaney Z. Baun fumble (N. Collins), recovered by T. Howard D. Carr intercepted by S. Nelson	Spot* NO 24 TEN 12 NO 37 NO 6 NO 19 TB 42 HOU 45 HOU 2	Field Goal End of Half Fumble Touchdown Field Goal End of Game Touchdown End of Game
AINTS (PPP STEN STEN STEN STEN STEN STEN STEN STEN	Qtr 1 2 2 4 4 4 1 4 3	AWAYS Turnover R. Shaheed fumble (A. Hooker), recovered by A. Hooker D. Carr intercepted by A. Hooker D. Carr intercepted by V. Bell A. Prentice fumble (A. Winfield), recovered by A. Winfield D. Carr fumble (V. Vea), recovered by L. Hall J. Winston intercepted by D. Delaney Z. Baun fumble (N. Collins), recovered by T. Howard D. Carr intercepted by S. Nelson D. Carr intercepted by F. Oluokun, returned for 24 yd. Touchdown	Spot* NO 24 TEN 12 NO 37 NO 6 NO 19 TB 42 HOU 45 HOU 2 NO 24	Field Goal End of Half Fumble Touchdown Field Goal End of Game Touchdown End of Game Touchdown
AINTS (PPP STEN STEN STEN STEN STEN STEN STEN STEN	Qtr 1 2 2 4 4 1 4 3 2	AWAYS Turnover R. Shaheed fumble (A. Hooker), recovered by A. Hooker D. Carr intercepted by A. Hooker D. Carr intercepted by V. Bell A. Prentice fumble (A. Winfield), recovered by A. Winfield D. Carr fumble (V. Vea), recovered by L. Hall J. Winston intercepted by D. Delaney Z. Baun fumble (N. Collins), recovered by T. Howard D. Carr intercepted by S. Nelson D. Carr intercepted by F. Oluokun, returned for 24 yd. Touchdown D. Carr fumble (D. Buckner), recovered by D. Odeyingbo	Spot* NO 24 TEN 12 NO 37 NO 6 NO 19 TB 42 HOU 45 HOU 2 NO 24 NO 30	Field Goal End of Half Fumble Touchdown Field Goal End of Game Touchdown End of Game Touchdown Touchdown
AINTS (PPP S TEN S TEN S TEN S TEN S TB S T	Qtr 1 2 2 4 4 1 4 3 2 4	AWAYS Turnover R. Shaheed fumble (A. Hooker), recovered by A. Hooker D. Carr intercepted by A. Hooker D. Carr intercepted by V. Bell A. Prentice fumble (A. Winfield), recovered by A. Winfield D. Carr fumble (V. Vea), recovered by L. Hall J. Winston intercepted by D. Delaney Z. Baun fumble (N. Collins), recovered by T. Howard D. Carr intercepted by S. Nelson D. Carr intercepted by F. Oluokun, returned for 24 yd. Touchdown D. Carr fumble (D. Buckner), recovered by D. Odeyingbo J. Winston intercepted by M. Blackmon	Spot* NO 24 TEN 12 NO 37 NO 6 NO 19 TB 42 HOU 45 HOU 2 NO 24 NO 30 MIN 18	Field Goal End of Half Fumble Touchdown Field Goal End of Game Touchdown End of Game Touchdown Touchdown Touchdown Punt
AINTS PP S TEN S TEN t CAR S TB S TB S TB t HOU t HOU t HOU s JAX t IND t MIN t MIN	Qtr 1 2 2 4 4 1 4 3 2 4 4	AWAYS Turnover R. Shaheed fumble (A. Hooker), recovered by A. Hooker D. Carr intercepted by A. Hooker D. Carr intercepted by V. Bell A. Prentice fumble (A. Winfield), recovered by A. Winfield D. Carr fumble (V. Vea), recovered by L. Hall J. Winston intercepted by D. Delaney Z. Baun fumble (N. Collins), recovered by T. Howard D. Carr intercepted by S. Nelson D. Carr intercepted by F. Oluokun, returned for 24 yd. Touchdown D. Carr fumble (D. Buckner), recovered by D. Odeyingbo J. Winston intercepted by M. Blackmon J. Winston intercepted by B. Murphy	Spot* NO 24 TEN 12 NO 37 NO 6 NO 19 TB 42 HOU 45 HOU 2 NO 24 NO 30 MIN 18 MIN 9	Field Goal End of Half Fumble Touchdown Field Goal End of Game Touchdown End of Game Touchdown Touchdown Touchdown Punt Punt
AINTS (PP) S TEN S TEN E CAR S TB S TB E HOU E HOU E HOU E MIN E MIN E MIN E ATL	Qtr 1 2 2 4 4 4 3 2 4 4 1 1	AWAYS Turnover R. Shaheed fumble (A. Hooker), recovered by A. Hooker D. Carr intercepted by A. Hooker D. Carr intercepted by V. Bell A. Prentice fumble (A. Winfield), recovered by A. Winfield D. Carr fumble (V. Vea), recovered by L. Hall J. Winston intercepted by D. Delaney Z. Baun fumble (N. Collins), recovered by T. Howard D. Carr intercepted by S. Nelson D. Carr intercepted by F. Oluokun, returned for 24 yd. Touchdown D. Carr fumble (D. Buckner), recovered by D. Odeyingbo J. Winston intercepted by M. Blackmon J. Winston intercepted by B. Murphy D. Carr intercepted by J. Bates, returned for 92 yd. Touchdown	Spot* NO 24 TEN 12 NO 37 NO 6 NO 19 TB 42 HOU 45 HOU 2 NO 24 NO 30 MIN 18 MIN 9 ATL 8	Field Goal End of Half Fumble Touchdown Field Goal End of Game Touchdown End of Game Touchdown Touchdown Touchdown Punt Punt Touchdown
AINTS PPP S TEN S TEN S TEN S TB	Qtr 1 2 2 4 4 4 1 1 3 3	AWAYS Turnover R. Shaheed fumble (A. Hooker), recovered by A. Hooker D. Carr intercepted by A. Hooker D. Carr intercepted by V. Bell A. Prentice fumble (A. Winfield), recovered by A. Winfield D. Carr fumble (V. Vea), recovered by L. Hall J. Winston intercepted by D. Delaney Z. Baun fumble (N. Collins), recovered by T. Howard D. Carr intercepted by S. Nelson D. Carr intercepted by F. Oluokun, returned for 24 yd. Touchdown D. Carr fumble (D. Buckner), recovered by D. Odeyingbo J. Winston intercepted by M. Blackmon J. Winston intercepted by B. Murphy D. Carr intercepted by J. Bates, returned for 92 yd. Touchdown T. Hill fumble (J. Bates), recovered by A. Huggins	Spot* NO 24 TEN 12 NO 37 NO 6 NO 19 TB 42 HOU 45 HOU 24 NO 30 MIN 18 MIN 9 ATL 8 ATL 5	Field Goal End of Half Fumble Touchdown Field Goal End of Game Touchdown End of Game Touchdown Touchdown Punt Punt Touchdown Touchdown
AINTS PPP S TEN S TEN S TEN S TB	Qtr 1 2 2 2 4 4 4 1 3 2 4 4 4 1 3 1 1	AWAYS Turnover R. Shaheed fumble (A. Hooker), recovered by A. Hooker D. Carr intercepted by A. Hooker D. Carr intercepted by V. Bell A. Prentice fumble (A. Winfield), recovered by A. Winfield D. Carr fumble (V. Vea), recovered by L. Hall J. Winston intercepted by D. Delaney Z. Baun fumble (N. Collins), recovered by T. Howard D. Carr intercepted by S. Nelson D. Carr intercepted by F. Oluokun, returned for 24 yd. Touchdown D. Carr fumble (D. Buckner), recovered by D. Odeyingbo J. Winston intercepted by M. Blackmon J. Winston intercepted by B. Murphy D. Carr intercepted by J. Bates, returned for 92 yd. Touchdown T. Hill fumble (J. Bates), recovered by A. Huggins D. Carr intercepted by B. Branch	Spot* NO 24 TEN 12 NO 37 NO 6 NO 19 TB 42 HOU 45 HOU 2 NO 30 MIN 18 MIN 9 ATL 8 ATL 5 NO 30	Field Goal End of Half Fumble Touchdown Field Goal End of Game Touchdown End of Game Touchdown Touchdown Punt Punt Touchdown Touchdown Touchdown Touchdown Touchdown Touchdown
AINTS PPP S TEN S TEN S TEN S TB	Otr 1 2 2 2 4 4 4 1 3 2 4 4 4 1 3 3 1 4	AWAYS Turnover R. Shaheed fumble (A. Hooker), recovered by A. Hooker D. Carr intercepted by A. Hooker D. Carr intercepted by V. Bell A. Prentice fumble (A. Winfield), recovered by A. Winfield D. Carr fumble (V. Vea), recovered by L. Hall J. Winston intercepted by D. Delaney Z. Baun fumble (N. Collins), recovered by T. Howard D. Carr intercepted by S. Nelson D. Carr intercepted by F. Oluokun, returned for 24 yd. Touchdown D. Carr fumble (D. Buckner), recovered by D. Odeyingbo J. Winston intercepted by M. Blackmon J. Winston intercepted by B. Murphy D. Carr intercepted by J. Bates, returned for 92 yd. Touchdown T. Hill fumble (J. Bates), recovered by A. Huggins D. Carr intercepted by B. Branch D. Carr fumble, recovered by J. Paschal	Spot* NO 24 TEN 12 NO 37 NO 6 NO 19 TB 42 HOU 45 HOU 2 NO 30 MIN 18 MIN 9 ATL 8 ATL 5 NO 30 NO 26	Field Goal End of Half Fumble Touchdown Field Goal End of Game Touchdown End of Game Touchdown Touchdown Punt Punt Touchdown Touchdown Touchdown Touchdown Touchdown Touchdown Touchdown Touchdown
AINTS PP S TEN S TEN C CAR S TB S TB S TB S HOU S HOU S JAX S IND S JAX S JAX S IND S JAX	Qtr 1 2 2 2 4 4 1 3 1 4 2 2 2 4 4 1 3 1 4 2 2 2 4 4 4 1 3 1 4 2 2 4 4 4 5 6 7 7 7 7 7 7 7 7 7	AWAYS Turnover R. Shaheed fumble (A. Hooker), recovered by A. Hooker D. Carr intercepted by A. Hooker D. Carr intercepted by V. Bell A. Prentice fumble (A. Winfield), recovered by A. Winfield D. Carr fumble (V. Vea), recovered by L. Hall J. Winston intercepted by D. Delaney Z. Baun fumble (N. Collins), recovered by T. Howard D. Carr intercepted by S. Nelson D. Carr intercepted by F. Oluokun, returned for 24 yd. Touchdown D. Carr fumble (D. Buckner), recovered by D. Odeyingbo J. Winston intercepted by M. Blackmon J. Winston intercepted by B. Murphy D. Carr intercepted by J. Bates, returned for 92 yd. Touchdown T. Hill fumble (J. Bates), recovered by A. Huggins D. Carr intercepted by B. Branch D. Carr fumble, recovered by J. Paschal D, Carr intercepted by D. Brown	Spot* NO 24 TEN 12 NO 37 NO 6 NO 19 TB 42 HOU 45 HOU 2 NO 30 MIN 18 MIN 9 ATL 8 ATL 5 NO 30 NO 26 NO 47	Field Goal End of Half Fumble Touchdown Field Goal End of Game Touchdown End of Game Touchdown Touchdown Touchdown Punt Punt Touchdown Touchdown Touchdown Touchdown Touchdown Touchdown
AINTS PPP S TEN S TEN S TEN S TB	Otr 1 2 2 2 4 4 4 1 3 2 4 4 4 1 3 3 1 4	AWAYS Turnover R. Shaheed fumble (A. Hooker), recovered by A. Hooker D. Carr intercepted by A. Hooker D. Carr intercepted by V. Bell A. Prentice fumble (A. Winfield), recovered by A. Winfield D. Carr fumble (V. Vea), recovered by L. Hall J. Winston intercepted by D. Delaney Z. Baun fumble (N. Collins), recovered by T. Howard D. Carr intercepted by S. Nelson D. Carr intercepted by F. Oluokun, returned for 24 yd. Touchdown D. Carr fumble (D. Buckner), recovered by D. Odeyingbo J. Winston intercepted by M. Blackmon J. Winston intercepted by B. Murphy D. Carr intercepted by J. Bates, returned for 92 yd. Touchdown T. Hill fumble (J. Bates), recovered by A. Huggins D. Carr intercepted by B. Branch D. Carr fumble, recovered by J. Paschal	Spot* NO 24 TEN 12 NO 37 NO 6 NO 19 TB 42 HOU 45 HOU 2 NO 30 MIN 18 MIN 9 ATL 8 ATL 5 NO 30 NO 26	Field Goal End of Half Fumble Touchdown Field Goal End of Game Touchdown End of Game Touchdown Touchdown Punt Punt Touchdown Touchdown Touchdown Touchdown Touchdown Touchdown Touchdown
AINTS PPP S TEN S TEN S TEN S TB	Qtr 1 2 2 2 4 4 1 3 1 4 2 2 2 4 4 1 3 1 4 2 2 2 4 4 4 1 3 1 4 2 2 4 4 4 5 6 7 7 7 7 7 7 7 7 7	AWAYS Turnover R. Shaheed fumble (A. Hooker), recovered by A. Hooker D. Carr intercepted by A. Hooker D. Carr intercepted by V. Bell A. Prentice fumble (A. Winfield), recovered by A. Winfield D. Carr fumble (V. Vea), recovered by L. Hall J. Winston intercepted by D. Delaney Z. Baun fumble (N. Collins), recovered by T. Howard D. Carr intercepted by S. Nelson D. Carr intercepted by F. Oluokun, returned for 24 yd. Touchdown D. Carr fumble (D. Buckner), recovered by D. Odeyingbo J. Winston intercepted by M. Blackmon J. Winston intercepted by B. Murphy D. Carr intercepted by J. Bates, returned for 92 yd. Touchdown T. Hill fumble (J. Bates), recovered by A. Huggins D. Carr intercepted by B. Branch D. Carr fumble, recovered by J. Paschal D, Carr intercepted by D. Brown	Spot* NO 24 TEN 12 NO 37 NO 6 NO 19 TB 42 HOU 45 HOU 2 NO 30 MIN 18 MIN 9 ATL 8 ATL 5 NO 30 NO 26 NO 47	Field Goal End of Half Fumble Touchdown Field Goal End of Game Touchdown End of Game Touchdown Touchdown Touchdown Punt Punt Touchdown Touchdown Touchdown Touchdown Touchdown Touchdown
AINTS PPP S TEN S TEN S TEN S TB	Qtr 1 2 2 2 4 4 1 3 1 4 2 2 2 4 4 1 3 1 4 2 2 2 4 4 4 1 3 1 4 2 2 4 4 4 5 6 7 7 7 7 7 7 7 7 7	AWAYS Turnover R. Shaheed fumble (A. Hooker), recovered by A. Hooker D. Carr intercepted by A. Hooker D. Carr intercepted by V. Bell A. Prentice fumble (A. Winfield), recovered by A. Winfield D. Carr fumble (V. Vea), recovered by L. Hall J. Winston intercepted by D. Delaney Z. Baun fumble (N. Collins), recovered by T. Howard D. Carr intercepted by S. Nelson D. Carr intercepted by F. Oluokun, returned for 24 yd. Touchdown D. Carr fumble (D. Buckner), recovered by D. Odeyingbo J. Winston intercepted by M. Blackmon J. Winston intercepted by B. Murphy D. Carr intercepted by J. Bates, returned for 92 yd. Touchdown T. Hill fumble (J. Bates), recovered by A. Huggins D. Carr intercepted by B. Branch D. Carr fumble, recovered by J. Paschal D, Carr intercepted by D. Brown	Spot* NO 24 TEN 12 NO 37 NO 6 NO 19 TB 42 HOU 45 HOU 2 NO 30 MIN 18 MIN 9 ATL 8 ATL 5 NO 30 NO 26 NO 47	Field Goal End of Half Fumble Touchdown Field Goal End of Game Touchdown End of Game Touchdown Touchdown Touchdown Punt Punt Touchdown Touchdown Touchdown Touchdown Touchdown Touchdown
AINTS PPP S TEN S TEN S TEN S TB	Qtr 1 2 2 2 4 4 1 3 1 4 2 2 2 4 4 1 3 1 4 2 2 2 4 4 4 1 3 1 4 2 2 4 4 4 5 6 7 7 7 7 7 7 7 7 7	AWAYS Turnover R. Shaheed fumble (A. Hooker), recovered by A. Hooker D. Carr intercepted by A. Hooker D. Carr intercepted by V. Bell A. Prentice fumble (A. Winfield), recovered by A. Winfield D. Carr fumble (V. Vea), recovered by L. Hall J. Winston intercepted by D. Delaney Z. Baun fumble (N. Collins), recovered by T. Howard D. Carr intercepted by S. Nelson D. Carr intercepted by F. Oluokun, returned for 24 yd. Touchdown D. Carr fumble (D. Buckner), recovered by D. Odeyingbo J. Winston intercepted by M. Blackmon J. Winston intercepted by B. Murphy D. Carr intercepted by J. Bates, returned for 92 yd. Touchdown T. Hill fumble (J. Bates), recovered by A. Huggins D. Carr intercepted by B. Branch D. Carr fumble, recovered by J. Paschal D, Carr intercepted by D. Brown	Spot* NO 24 TEN 12 NO 37 NO 6 NO 19 TB 42 HOU 45 HOU 2 NO 30 MIN 18 MIN 9 ATL 8 ATL 5 NO 30 NO 26 NO 47	Field Goal End of Half Fumble Touchdown Field Goal End of Game Touchdown End of Game Touchdown Touchdown Touchdown Punt Punt Touchdown Touchdown Touchdown Touchdown Touchdown Touchdown
	Qtr 1 2 2 2 4 4 1 3 1 4 2 2 2 4 4 1 3 1 4 2 2 2 4 4 4 1 3 1 4 2 2 4 4 4 5 6 7 7 7 7 7 7 7 7 7	AWAYS Turnover R. Shaheed fumble (A. Hooker), recovered by A. Hooker D. Carr intercepted by A. Hooker D. Carr intercepted by V. Bell A. Prentice fumble (A. Winfield), recovered by A. Winfield D. Carr fumble (V. Vea), recovered by L. Hall J. Winston intercepted by D. Delaney Z. Baun fumble (N. Collins), recovered by T. Howard D. Carr intercepted by S. Nelson D. Carr intercepted by F. Oluokun, returned for 24 yd. Touchdown D. Carr fumble (D. Buckner), recovered by D. Odeyingbo J. Winston intercepted by M. Blackmon J. Winston intercepted by B. Murphy D. Carr intercepted by J. Bates, returned for 92 yd. Touchdown T. Hill fumble (J. Bates), recovered by A. Huggins D. Carr intercepted by B. Branch D. Carr fumble, recovered by J. Paschal D, Carr intercepted by D. Brown	Spot* NO 24 TEN 12 NO 37 NO 6 NO 19 TB 42 HOU 45 HOU 2 NO 30 MIN 18 MIN 9 ATL 8 ATL 5 NO 30 NO 26 NO 47	Field Goal End of Half Fumble Touchdown Field Goal End of Game Touchdown End of Game Touchdown Touchdown Touchdown Punt Punt Touchdown Touchdown Touchdown Touchdown Touchdown Touchdown
AINTS PPP S TEN S TEN S TEN S TB	Qtr 1 2 2 2 4 4 1 3 1 4 2 2 2 4 4 1 3 1 4 2 2 2 4 4 4 1 3 1 4 2 2 4 4 4 5 6 7 7 7 7 7 7 7 7 7	AWAYS Turnover R. Shaheed fumble (A. Hooker), recovered by A. Hooker D. Carr intercepted by A. Hooker D. Carr intercepted by V. Bell A. Prentice fumble (A. Winfield), recovered by A. Winfield D. Carr fumble (V. Vea), recovered by L. Hall J. Winston intercepted by D. Delaney Z. Baun fumble (N. Collins), recovered by T. Howard D. Carr intercepted by S. Nelson D. Carr intercepted by F. Oluokun, returned for 24 yd. Touchdown D. Carr fumble (D. Buckner), recovered by D. Odeyingbo J. Winston intercepted by M. Blackmon J. Winston intercepted by B. Murphy D. Carr intercepted by J. Bates, returned for 92 yd. Touchdown T. Hill fumble (J. Bates), recovered by A. Huggins D. Carr intercepted by B. Branch D. Carr fumble, recovered by J. Paschal D, Carr intercepted by D. Brown	Spot* NO 24 TEN 12 NO 37 NO 6 NO 19 TB 42 HOU 45 HOU 2 NO 30 MIN 18 MIN 9 ATL 8 ATL 5 NO 30 NO 26 NO 47	Field Goal End of Half Fumble Touchdown Field Goal End of Game Touchdown End of Game Touchdown Touchdown Touchdown Punt Punt Touchdown Touchdown Touchdown Touchdown Touchdown Touchdown
AINTS PP S TEN S TEN C CAR S TB S TB S TB S HOU S HOU S JAX S IND S JAX S JAX S IND S JAX	Qtr 1 2 2 2 4 4 1 3 1 4 2 2 2 4 4 1 3 1 4 2 2 2 4 4 4 1 3 1 4 2 2 4 4 4 5 6 7 7 7 7 7 7 7 7 7	AWAYS Turnover R. Shaheed fumble (A. Hooker), recovered by A. Hooker D. Carr intercepted by A. Hooker D. Carr intercepted by V. Bell A. Prentice fumble (A. Winfield), recovered by A. Winfield D. Carr fumble (V. Vea), recovered by L. Hall J. Winston intercepted by D. Delaney Z. Baun fumble (N. Collins), recovered by T. Howard D. Carr intercepted by S. Nelson D. Carr intercepted by F. Oluokun, returned for 24 yd. Touchdown D. Carr fumble (D. Buckner), recovered by D. Odeyingbo J. Winston intercepted by M. Blackmon J. Winston intercepted by B. Murphy D. Carr intercepted by J. Bates, returned for 92 yd. Touchdown T. Hill fumble (J. Bates), recovered by A. Huggins D. Carr intercepted by B. Branch D. Carr fumble, recovered by J. Paschal D, Carr intercepted by D. Brown	Spot* NO 24 TEN 12 NO 37 NO 6 NO 19 TB 42 HOU 45 HOU 2 NO 30 MIN 18 MIN 9 ATL 8 ATL 5 NO 30 NO 26 NO 47	Field Goal End of Half Fumble Touchdown Field Goal End of Game Touchdown End of Game Touchdown Touchdown Touchdown Punt Punt Touchdown Touchdown Touchdown Touchdown Touchdown Touchdown

24 Johnathan Abram

Pos.: S Ht.: 6-0 Wt.: 205 Exp.: 5 College: Mississippi State

Regular Season Career GP/GS: (51/38); 2023: (8/2)



ADDITIONAL STATS: Special Teams Tackles - (2020, 7), (2021, 2), (2022, 2), (2023, 2); Total: 13.

CAREER HIGHS: Tackles – 13, at Carolina (9/13/20); Solo Tackles – 9 (2x), last vs. LA Chargers (9/11/22); Forced Fumbles – 1, at Tampa Bay (12/31/23); Fumble Recoveries – 1 (2x), last vs. Philadelphia (10/24/21); Special Teams Tackles – 3, at LA Chargers (11/8/20); Passes Defensed – 1 (15x), last at Tampa Bay (12/31/23); Interceptions – 1 (4x), last at Tampa Bay (12/31/23).

24 S J	hnathan A	Abran	1										
Date	Орр.	GP	ST	Solo	Ast	Total	Sack/Yds		INT.	Yds	PD	FF	FR
9/24	@GB	Χ		0	0	0	0.0	0.0	0	0	0	0	0
10/1	TB	Χ	Χ	1	4	5	0.0	0.0	0	0	0	0	0
10/8	@ NE	Х		2	1	3	0.0	0.0	0	0	0	0	0
12/3	DET	Х		0	0	0	0.0	0.0	0	0	0	0	0
12/10	CAR	Х		1	0	1	0.0	0.0	0	0	0	0	0
12/17	NYG	Х		0	0	0	0.0	0.0	0	0	0	0	0
12/21	@LAR	Х		1	0	1	0.0	0.0	0	0	0	0	0
12/31	@TB	Χ	Χ	5	0	5	0.0	0.0	1	0	1	1	0
2023	Season	8	2	10	5	15	0.0	0.0	1	0	1	1	0
Saint	s Career	8	2	10	5	15	0.0	0.0	1	0	1	1	0
Caree	r Totals	51	38	172	99	271	0.0	0.0	4	35	15	1	2

29 Paulson Adebo

Pos.: CB Ht.: 6-1 Wt.: 192 Exp.: 3 College: Stanford

Regular Season Career GP/GS: (44/43); 2023: (14/14)

2023 REVIEW: vs. Tennessee (9/10): Started at LCB. Recorded two solo tackles, a pass defense, and delivered a crucial second half interception, as the secondary helped force Ryan Tannehill to have a career-low 28.8 passer rating. at Carolina (9/18): Started at LCB and recorded four tackles (three solo) and had first career fumble recovery off a strip sack by Carl Granderson. at Green Bay (9/24): Inactive (hamstring). vs. Tampa Bay (10/1):





Inactive (hamstring). at New England (10/8): Started at LCB, recording three solo tackles and two pass breakups. Helped lead the defense to a 34-0 shutout win against the Patriots with New Orleans surrendering only 111 net passing yards. at Houston (10/15): Started at LCB, recording one solo tackle. vs. Jacksonville (10/19): Started at LCB. Finished with a team-high seven tackles (five solo), two pass breakups, and forced his first career fumble. at Indianapolis (10/29): Started at LCB. Finished with three solo tackles, a 31-yard interception return, and a careerhigh three pass breakups. Adebo's third quarter interception, the fifth of his career, set-up a key touchdown drive to help the Saints pull away from Indianapolis. vs. Chicago (11/5): Started at LCB and had a career day, finishing with seven tackles (five solo), two interceptions, three passes defensed, a forced fumble and a fumble recovery. Adebo's two interceptions marked a single-game career best, bringing his total to four interceptions on the 2023 season, also marking a career-high. Contest marked the first time in his career that Adebo has recorded an interception in back to back weeks. Adebo also set a new career mark in passes defensed in a season with 11 total after nine weeks of action. Adebo's efforts helped lead the defense to force five turnovers for the first time since 2020 finale at Carolina. Named NFC Defensive Player of the Week. at Minnesota (11/12): Started at LCB, finishing with nine tackles (five solo) and two passes defensed. at Atlanta (11/26): Started at LCB, recorded four solo tackles. vs. Detroit (12/3): Started at LCB, finishing with eight tackles (six solo) with a pass breakup. vs. Carolina (12/10): Started at LCB, recording five solo tackles. vs. N.Y. Giants (12/17): Started at LCB, finished with two solo tackles and two pass breakups. at L.A. Rams (12/21): Started at LCB, finishing with a team-leading and career-high ten tackles (career-high nine solo) and a pass breakup. at Tampa Bay (12/31): Started at LCB, recording four tackles (three solo) and one pass breakup.

ADDITIONAL STATS: Special Teams Tackles - (2021, 3); Total: 3.

CAREER HIGHS: Tackles – 10, at L.A. Rams (12/21/23); Solo Tackles – 9, at L.A. Rams (12/21/23); Special Teams Tackles – 1 (3x), last vs. Miami (12/27/21); Passes Defensed – 3 (2x), vs. Chicago (11/5/23) and at Indianapolis (10/29/23); Interceptions – 2, vs. Chicago (11/5/23); Forced Fumbles – 1 (2x), vs. Chicago (11/5/23) and vs. Jacksonville (10/19/23); Fumble Recoveries – 1 (2x), vs. Chicago (11/5/23) and at Carolina (9/18/23).

29 CB	Paulson A	debo											
Date	Орр.	GP	ST	Solo	Ast	Total	Sac	k/Yds	INT	/Yds	PD	FF	FR
9/10	TEN	X	X	2	0	2	0.0	0.0	1	0	1	0	0
9/18	@ CAR	X	X	3	1	4	0.0	0.0	0	0	0	0	1
9/24	@GB						ı	nactive	,				
10/1	TB						ı	nactive	•				
10/8	@ NE	X	X	3	0	3	0.0	0.0	0	0	2	0	0
10/15	@ HOU	X	X	1	0	1	0.0	0.0	0	0	0	0	0
10/19	JAX	X	X	5	2	7	0.0	0.0	0	0	2	1	0
10/29	@ IND	X	X	3	0	3	0.0	0.0	1	31	3	0	0
11/5	СНІ	X	X	5	2	7	0.0	0.0	2	5	3	1	1
11/12	@ MIN	X	X	5	4	9	0.0	0.0	0	0	2	0	0
11/26	@ATL	X	X	4	0	4	0.0	0.0	0	0	0	0	0
12/3	DET	X	X	6	2	8	0.0	0.0	0	0	1	0	0
12/10	CAR	X	X	5	0	5	0.0	0.0	0	0	0	0	0
12/17	NYG	X	X	2	0	2	0.0	0.0	0	0	1	0	0
12/21	@LAR	X	X	9	1	10	0.0	0.0	0	0	1	0	0
12/31	@TB	X	X	3	1	4	0.0	0.0	0	0	1	0	0
2023	Season	14	14	56	13	69	0.0	0.0	4	36	17	2	2
Caree	er Totals	44	43	161	31	192	0.0	0.0	7	86	32	2	2

0 Ugo Amadi

Pos.: S Ht.: 5-9 Wt.: 205 Exp.: 5 College: Oregon



Regular Season Career GP/GS: (66/12); 2023: (16/0)

2023 REVIEW: vs. Tennessee (9/10): Rotated in at nickel in his first game action with the Saints and recorded one pass defense. at Carolina (9/18): Played on special teams. at Green Bay (9/24): Played on special teams. vs. Tampa Bay (10/1): Played on special teams. at New England (10/8): Played at S and on special teams. at Houston (10/15): Appeared on special teams. vs. Jacksonville (10/19): Rotated in at S and appeared on special teams, recording first tackle on season. at Indianapolis (10/29): Rotated in at S and appeared on special teams. Registered second pass breakup on season. vs. Chicago (11/5): Rotated in at S and appeared on special teams. at Minnesota (11/12): Played on special teams. at Atlanta (11/26): Rotated in at S and appeared on special teams. vs. Detroit (12/3): Appeared on special teams. vs. Carolina (12/10): Played on special teams and recorded one tackle, his first special teams stop of the season. vs. N.Y. Giants (12/17): Played on special teams. at L.A. Rams (12/21): Rotated in at defense and played on special teams. Finished with a season-high three defensive stops (two solo) and one special teams tackle. at Tampa Bay (12/31): Played on special teams.

ADDITIONAL STATS: Special Teams Tackles – (2019, 10), (2020, 5), (2021, 3), (2022, 1), (2023, 2); Total: 21; Special Fumble Recoveries – (2019, 1); Total: 1.

CAREER HIGHS: Tackles – 9, vs. Jacksonville (10/31/21); Solo Tackles – 8 (2x), last vs. Jacksonville (10/31/21); Special Teams Tackles – 2, vs. Arizona (12/22/19); Passes Defensed – 2 (4x), last at Houston (12/21/21); Interceptions – 1, vs. Detroit (1/2/22); Forced Fumbles – 1 (2x), last vs. New Orleans (10/25/21).

0.611-	a Amad:												
_	o Amadi	CD	CT	C	Α	T		LAC L	LINET	A/ L	20		
Date	Орр.	GP	ST				_	k/Yds		/Yds	PD	FF	FR
9/10	TEN	Χ		0	0	0	0.0	0.0	0	0	1	0	0
9/18	@CAR	Χ		0	0	0	0.0	0.0	0	0	0	0	0
9/24	@GB	Χ		0	0	0	0.0	0.0	0	0	0	0	0
10/1	ТВ	Х		0	0	0	0.0	0.0	0	0	0	0	0
10/8	@ NE	Χ		0	0	0	0.0	0.0	0	0	0	0	0
10/15	@HOU	Χ		0	0	0	0.0	0.0	0	0	0	0	0
10/19	JAX	Χ		1	0	1	0.0	0.0	0	0	0	0	0
10/29	@IND	Χ		0	0	0	0.0	0.0	0	0	1	0	0
11/5	CHI	Χ		0	0	0	0.0	0.0	0	0	0	0	0
11/12	@MIN	Χ		0	0	0	0.0	0.0	0	0	0	0	0
11/26	@ATL	Χ		0	0	0	0.0	0.0	0	0	0	0	0
12/3	DET	Х		0	0	0	0.0	0.0	0	0	0	0	0
12/10	CAR	Χ		0	0	0	0.0	0.0	0	0	0	0	0
12/17	NYG	Х		0	0	0	0.0	0.0	0	0	0	0	0
12/21	@LAR	Χ		2	1	3	0.0	0.0	0	0	0	0	0
12/31	@TB	Χ		0	0	0	0.0	0.0	0	0	0	0	0
2023	Season	16	0	3	1	4	0.0	0.0	0	0	2	0	0
Saint	s Career	16	0	3	1	4	0.0	0.0	0	0	2	0	0
Caree	er Totals	66	12	95	21	116	0.0	0.0	1	12	15	2	0

53 Zack Baun

Pos.: LB Ht.: 6-3 Wt.: 225 Exp.: 4 College: Wisconsin



Regular Season Career GP/GS: (61/14); 2023: (16/6)

2023 REVIEW: vs. Tennessee (9/10): Started at SLB and played on special teams. Put his hands on the ball to set up a one-yard punt. at Carolina (9/18): Started at SLB and played on special teams. at Green Bay (9/24): Rotated in at SLB and on special teams. vs. Tampa Bay (10/1): Started at SLB and played on special teams. Finished with four tackles (three solo). at New England (10/8): Played in 50th NFL game, rotating in at LB and on special teams. at Houston (10/15): Started at SLB, finishing with five tackles (two solo), his first career pass breakup, and recorded his first career interception off QB C.J. Stroud, also losing a fumble on the interception return. vs. Jacksonville (10/19): Rotated in at LB and on special teams. Finished with three tackles (two solo). at Indianapolis (10/29): Rotated in at LB and saw action on special teams. vs. Chicago (11/5): Started at SLB and saw action on special teams. Finished with two solo tackles. at Minnesota (11/12): Rotated in at LB and on special teams, finishing with two tackles. at Atlanta (11/26): Rotated in at LB and on special teams. Finished with two tackles (one solo) including one stop for loss. vs. Detroit (12/3): Started at SLB and on special teams. Recorded one tackle, first career NFL sack, and a special teams stop. vs. Carolina (12/10): Rotated in at SLB and special teams. Finished with two solo tackles, including one stop for loss and a QB hit. vs. N.Y. Giants (12/17): Rotated in at SLB and special teams, finishing with one solo tackle. at L.A. Rams (12/21): Rotated in at SLB and special teams, finishing with one solo tackle. at Tampa Bay (12/31): Rotated in at SLB and on special teams, recording three solo tackles, one stop for loss, a sack, two QB hits, a pass breakup, and one special teams tackle.

ADDITIONAL STATS: Special Teams Tackles – (2020, 4), (2021, 8) (2022, 8), (2023, 2); Total: 22; Blocked Field Goal Recoveries – (2021, 1).

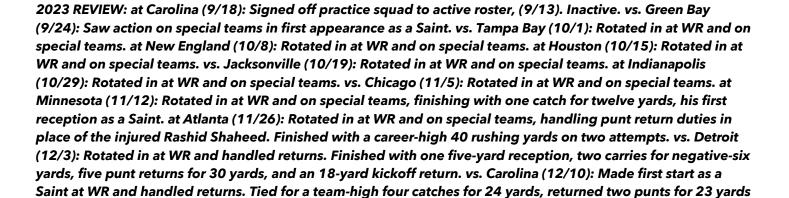
CAREER HIGHS: Tackles – 7 (2x), last vs. Miami (12/27/21); Solo Tackles – 6, last vs. Miami (12/27/21); Sacks – 1 (2x), last at Tampa Bay (12/31/23); Special Teams Tackles – 2 (3x), last vs. Cincinnati (10/16/22); Passes Defensed – 1 (2x), last at Tampa Bay (12/31/23); Interceptions – 1, at Houston (10/15/23).

53 LB 2	Zack Baun												
Date	Орр.	GP	ST	Solo	Ast	Total	Sac	k/Yds	INT.	/Yds	PD	FF	FR
9/10	TEN	Χ	Х	0	0	0	0.0	0.0	0	0	0	0	0
9/18	@CAR	Χ	Χ	0	0	0	0.0	0.0	0	0	0	0	0
9/24	@GB	Χ		0	0	0	0.0	0.0	0	0	0	0	0
10/1	TB	Χ	Χ	3	1	4	0.0	0.0	0	0	0	0	0
10/8	@ NE	Χ		0	0	0	0.0	0.0	0	0	0	0	0
10/15	@HOU	Χ	Х	2	3	5	0.0	0.0	1	10	1	0	0
10/19	JAX	Χ		2	1	3	0.0	0.0	0	0	0	0	0
10/29	@IND	Χ		0	0	0	0.0	0.0	0	0	0	0	0
11/5	CHI	Χ	Χ	2	0	2	0.0	0.0	0	0	0	0	0
11/12	@MIN	Χ		0	2	2	0.0	0.0	0	0	0	0	0
11/26	@ATL	Χ		1	1	2	0.0	0.0	0	0	0	0	0
12/3	DET	Χ	Χ	1	0	1	1.0	8.0	0	0	0	0	0
12/10	CAR	Χ		2	0	2	0.0	0.0	0	0	0	0	0
12/17	NYG	Χ		1	0	1	0.0	0.0	0	0	0	0	0
12/21	@LAR	Χ		1	0	1	0.0	0.0	0	0	0	0	0
12/31	@ТВ	Χ		3	0	3	1.0	7.0	0	0	1	0	0
2023	Season	16	6	18	8	26	2.0	15.0	1	10	2	0	0
Caree	er Totals	61	14	43	21	64	2.0	15.0	1	10	2	0	0

5 Lynn Bowden Jr.

Pos.: WR Ht.: 6-1 Wt.: 204 Exp.: 3 College: Kentucky

Regular Season Career GP/GS: (25/7); 2023: (14/3)



ADDITIONAL STATS: Rushing Yards – (2020, 32), (2023, 40); Total: 72; Punt Return Yards – (2023, 53); Total: 53; Kick Return Yards – (2023, 64); Total: 64.

and a kickoff for 28 yards. vs. N.Y. Giants (12/17): Started at WR and handled kick returns. Caught three passes for a season-best 31 yards and returned one kick 18 yards. at L.A. Rams (12/21): Started. at Tampa Bay (12/31): Rotated in on offense in his 25th career NFL game and played on special teams, catching one pass for six yards.

CAREER HIGHS: Receptions – 8, at Buffalo (1/3/21); Receiving Yards – 82, vs. Kansas City (12/13/20); Long Reception – 22, vs. Kansas City (12/13/22); Rushing Yards – 40, at Atlanta (11/26/23); Long Rush – 29, at Atlanta (11/26/23); Punt Returns – 5, vs. Detroit (12/3/23); Punt Return Yards – 30, vs. Detroit (12/3/23); Long Punt Return – 16, vs. Detroit (9/24/23); Kickoff Returns – 2, vs. Carolina (12/10/23); Kickoff Return Yards – 18, vs.



Detroit (12/3/23); Long Kickoff Return – 28, vs. Carolina (12/10/23); All-Purpose Yards (Rushing, Receiving, Kickoff Return, Punt Return) – 82, vs. Kansas City (12/13/20).

5 WR L	ynn Bow	den Jr	·.					
					Rec	eiving		
Date	Opp.	GP	ST	Rec	Yds	Avg.	Lg	TD
9/18	@CAR			ı	nactive)		
9/24	@GB	X		0	0	0.0	0	0
10/1	ТВ	Χ		0	0	0.0	0	0
10/8	@NE	Χ		0	0	0.0	0	0
10/15	@HOU	Χ		0	0	0.0	0	0
10/19	JAX	X		0	0	0.0	0	0
10/29	@IND	Χ		0	0	0.0	0	0
11/5	CHI	X		0	0	0.0	0	0
11/12	@MIN	Х		1	12	12.0	12	0
11/26	@ATL	Х		0	0	0.0	0	0
12/3	DET	Х		1	5	5.0	5	0
12/10	CAR	Х	Х	4	24	6.0	15	0
12/17	NYG	Χ	Х	3	31	10.3	17	0
12/21	@LAR	Х	Х	0	0	0.0	0	0
12/31	@ТВ	Х		1	6	6.0	6	0
2023 8	eason	14	3	10	78	7.8	17	0
Saints	Career	14	3	10	78	7.8	17	0
Career	Totals	25	7	38	289	7.6	22	0

90 Bryan Bresee

Pos.: DT Ht.: 6-5 Wt.: 305 Exp.: R College: Clemson

Regular Season Career GP/GS: (16/0); 2023: (16/0)

2023 REVIEW: vs. Tennessee (9/10): Rotated in at DT and on special teams in debut, recording an assisted tackle, two QB hurries and a half-sack. at Carolina (9/18): Rotated in at DT and on special teams and registered a QB hurry. at Green Bay (9/24): Played at DT and on special teams. Registered two solo tackles and a pass defense. vs. Tampa Bay (10/1): Rotated in at DT and on special teams, finishing with four tackles (three solo), three stops for loss, a QB hit and his first full sack. at New England (10/8): Rotated in at DT. at Houston (10/15): Rotated in at DT. vs. Jacksonville (10/19): Rotated in at DT, finishing with a pass breakup. at Indianapolis (10/29): Rotated in at DT, recording two tackles (one solo) and a season-high two pass breakups. vs. Chicago (11/5): Rotated at DT, finishing with three tackles (one solo) and a pass breakup. at Minnesota (11/12): Rotated at DT and on special teams, finishing with a solo tackle for loss. at Atlanta (11/26): Rotated in at DT and on special teams, recording three tackles and a pass breakup. vs. Detroit (12/3): Rotated in at DT and on special teams, finishing with two tackles (one solo). vs. Carolina (12/10): Rotated in at DT and on special teams, finishing with two QB hits. vs. N.Y. Giants (12/17): Rotated in at DT and on special teams, recording one tackles for loss, and a career-high two sacks. at L.A. Rams (12/21): Rotated in at DT and on special teams, recording one tackle. at Tampa Bay (12/31): Rotated in at DT and on special teams, recording two tackles (one solo), a tackle for loss, QB hit, and a sack. Bresee now has 4.5 sacks on the season.



CAREER HIGHS: Tackles – 4, vs. Tampa Bay (10/1/23); Solo Tackles – 3, vs. Tampa Bay (10/1/23); Tackles For Loss – 3, vs. Tampa Bay (10/1/23); Sacks – 2, vs. N.Y. Giants (12/17/23); Passes Defensed – 2, at Indianapolis (10/29/23).

90 DT	Bryan Bre	see											
Date	Орр.	GP	ST	Solo	Ast	Total	Sac	k/Yds	INT.	/Yds	PD	FF	FR
9/10	TEN	Χ		0	1	1	0.5	4.0	0	0	0	0	0
9/18	@CAR	Χ		0	0	0	0.0	0.0	0	0	0	0	0
9/24	@GB	Χ		2	0	2	0.0	0.0	0	0	1	0	0
10/1	TB	Χ		3	1	4	1.0	7.0	0	0	0	0	0
10/8	@ NE	Χ		0	0	0	0.0	0.0	0	0	0	0	0
10/15	@HOU	Χ		0	0	0	0.0	0.0	0	0	0	0	0
10/19	JAX	Χ		0	0	0	0.0	0.0	0	0	1	0	0
10/29	@IND	Χ		1	1	2	0.0	0.0	0	0	2	0	0
11/5	CHI	Χ		1	2	3	0.0	0.0	0	0	1	0	0
11/12	@MIN	Χ		1	0	1	0.0	0.0	0	0	0	0	0
11/26	@ATL	Χ		0	3	3	0.0	0.0	0	0	1	0	0
12/3	DET	Χ		1	1	2	0.0	0.0	0	0	0	0	0
12/10	CAR	Χ		0	0	0	0.0	0.0	0	0	0	0	0
12/17	NYG	Х		2	1	3	2.0	21.0	0	0	0	0	0
12/21	@LAR	Χ		0	1	1	0.0	0.0	0	0	0	0	0
12/31	@TB	Χ		1	1	2	1.0	10.0	0	0	0	0	0
2023	Season	16	0	12	12	24	4.5	42.0	0	0	6	0	0
Caree	r Totals	16	0	12	12	24	4.5	42.0	0	0	6	0	0

10 Marquez Callaway

Pos.: WR Ht.: 6-2 Wt.: 204 Exp.: 4 College: Tennessee

Regular Season Career GP/GS: (45/17); 2023: (3/0)

2023 REVIEW: Signed to practice squad, (11/20). vs. Detroit (12/3): Gameday practice squad elevation. Rotated in on offense. vs. Carolina (12/10): Gameday elevation off the practice squad. Appeared on special teams. vs. N.Y. Giants (12/17): Gameday practice squad elevation. Rotated in at WR and on special teams.

ADDITIONAL STATS: Punt Return Yards – (2021, 122), (2022, 27); Total: 149; Special Teams Tackles – (2020, 1); Special Teams Fumble Recoveries – 2, vs. San Francisco (11/15/20).

CAREER HIGHS: Receptions – 8, vs. Carolina (10/25/20); Receiving Yards – 112, at Tampa Bay (12/19/21); Long Reception – 58, vs. N.Y. Giants (10/3/21); Receiving TDs – 2, at Washington (10/10/21); Punt Returns – 6, vs. L.A. Chargers (10/12/20); Long Punt Return – 19 (2x), last at Denver (11/29/20); Kickoff Returns – 2, vs. L.A. Chargers (10/12/20); Kickoff Return Yards – 57, vs. L.A. Chargers (10/12/20); All Purpose Yards – 160, vs. L.A. Chargers (10/12/20); All Purpose Yards – 160, vs. L.A. Chargers (10/12/20); Special Teams Tackles – 1, vs. Atlanta (11/22/20); Special Teams Fumble Recoveries – 2, vs. San Francisco (11/15/20).

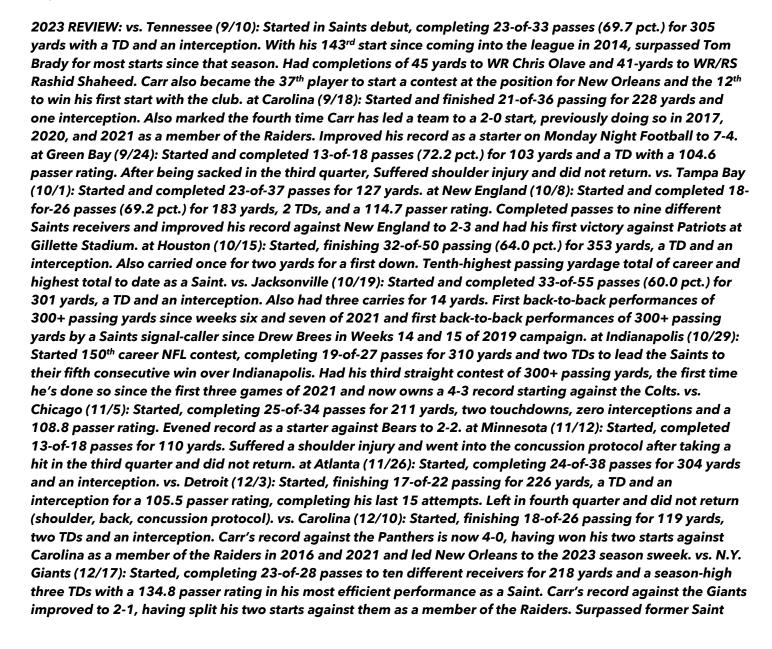


10 WR	Marque	z Cal	lawa	y				
					Rec	eiving	l	
Date	Орр.	GP	ST	Rec	Yds	Avg.	Lg	TD
12/3	DET	Х		0	0	0.0	0	0
12/10	CAR	Х		0	0	0.0	0	0
12/17	NYG	Х		0	0	0.0	0	0
2023 5	Season	3	0	0	0	0.0	0	0
Career	Totals	45	17	83	1,069	12.9	58	7

4 Derek Carr

Pos.: QB Ht.: 6-3 Wt.: 215 Exp.: 10 College: Fresno State







Kerry Collins in career completions, moving into the top 20 (3,503). Joined Peyton Manning (1998-2010) and Russell Wilson (2012-21) as only the third quarterback to pass for 3,000 yards in each of his first ten seasons. at L.A. Rams (12/21): Started, finishing 27-of-40 passing for 319 yards, three TDs, an interception and a 106.1 passer rating. Is now ranked 25th all-time with 38,639 passing yards, surpassing former Saints QB Andy Dalton for 25th all-time. Carr's second quarter 45-yard TD pass to Shaheed gives him 300 completions of 25 yards or more since coming into the NFL since 2014. 39th career 300-yard passing game. at Tampa Bay (12/31): Started, finishing 24-of-32 passing for 197 yards, two TDs, and a 111.1 passer rating. Win brings Carr's career record against Tampa Bay to 2-2. Carr's two TD passes brought his season total to 21 in 2023, his ninth 20-TD season since coming into the league in 2014. Now tied for the most 20 passing TD seasons over that period with Wilson and Tom Brady. Also joined Dan Marino (10), Peyton Manning (10), Wilson (10) and Matt Ryan (9) as only the fifth quarterback to have nine seasons of at least 20 TD passes in their first ten campaigns. Career touchdown pass total (238) surpassed Jim Kelly for 31st all-time.

CAREER HIGHS: Attempts – 59, at Tampa Bay (10/30/16); Completions – 40, at Tampa Bay (10/30/16); Completion Pct. – 91.20 (31-for-34), vs. Philadelphia (10/24/21); Passing Yards – 513, at Tampa Bay (10/30/16); Long Pass – 87, at LA Chargers (12/31/17); Interceptions – 3 (4x), last at Pittsburgh (12/24/22); Passing TDs – 4 (6x), last vs. Cleveland (9/30/18); Passer Rating – 140.2, vs. San Francisco (12/7/14); Rushes – 7 (2x), last vs. Denver (10/2/22); Rushing Yards – 58, vs. Houston (9/14/14); Long Rush – 41, vs. Houston (9/14/14); Rushing TDs – 1 (6x), last vs. Miami (12/26/20).

	erek Carr						Passing							Rushing		
Date	Орр.	GP	ST	Comp	Att	Pct.	Yards	TD	INT	Lg	Rating	Att	Yds	Avg.	Lg	TD
9/10	TEN	Х	Х	23	33	69.7%	305	1	1	45	96.1	3	4	1.3	7	0
9/18	@CAR	Х	Х	21	36	58.3%	228	0	1	45	65.5	3	-4	-0.8	-1	0
	@GB	Х	Х	13	18	72.2%	103	1	0	27	104.6	0	0	0.0	0	0
10/1	ТВ	Х	Х	23	37	62.2%	127	0	0	20	68.2	2	1	0.5	2	0
10/8	@NE	Х	Х	18	26	69.2%	183	2	0	33	114.7	2	4	2.0	5	0
10/15	@HOU	Х	Х	32	50	64.0%	353	1	1	51	83.2	1	2	2.0	2	0
10/19	JAX	Х	Х	33	55	60.0%	301	1	1	21	73.4	3	14	4.7	10	0
10/29	@IND	Х	Х	19	27	70.4%	310	2	0	58t	133.3	1	-1	-1.0	-1	0
11/5	СНІ	Х	Х	25	34	73.5%	211	2	0	31	108.8	3	3	1.0	4	0
11/12	@MIN	Х	Х	13	18	72.2%	110	0	0	23	87.7	1	10	10.0	10	0
11/26	@ATL	Х	Х	24	38	63.2%	304	0	1	51	77.1	2	7	3.5	8	0
12/3	DET	Х	Х	17	22	77.3%	226	1	1	33	105.5	2	-1	-0.5	0	0
12/10	CAR	Х	Х	18	26	69.2%	119	2	1	44	88.5	0	0	0.0	0	0
12/17	NYG	Х	Х	23	28	82.1%	218	3	0	23	134.8	3	-4	-1.3	-1	0
12/21	@LAR	Х	Х	27	40	67.5%	319	3	1	45t	106.1	2	2	1.0	3	0
12/31	@ТВ	Х	Х	24	32	75.0%	197	2	0	32	111.1	3	-3	-1.0	-1	0
2023	Season	16	16	353	520	67.9%	3,614	21	8	58t	93.6	31	34	1.1	10	0
Saints	S Career	16	16	353	520	67.9%	3,614	21	8	58t	93.6	31	34	1.1	10	0
Caree	r Totals	158	158	3,554	5,478	64.9%	38,836	238	107	87	91.9	309	879	2.8	41	6

43 Ryan Connelly

Pos.: LB Ht.: 6-2 Wt.: 234 Exp.: 4 College: Wisconsin



Regular Season Career GP/GS: (32/3); 2023: (1/1)

2023 REVIEW: vs. Tennessee (9/10): Gameday elevation from the practice squad. Rotated in at LB and on special teams. Placed on Practice Squad Injured Reserve (knee), 9/13.

ADDITIONAL STATS: Special Teams Tackles - (2020, 5), (2021, 3); Total: 8.

43 LB I	Ryan Conne	elly											
Date	Орр.	GP	ST	Solo	Ast	Total	Sac	k/Yds	INT.	Yds	PD	FF	FR
9/10	TEN	Χ		0	0	0	0.0	0.0	0	0	0	0	0
2023	Season	1	0	0	0	0	0.0	0.0	0	0	0	0	0
Saints	Career	1	0	0	0	0	0.0	0.0	0	0	0	0	0
Caree	Career Totals		3	11	10	21	1.0	2.0	2	18	2	0	0

11 Cameron Dantzler

Pos.: CB Ht.: 6-2 Wt.: 188 Exp.: 4 College: Mississippi State



Regular Season Career GP/GS: (37/26); 2023: (2/0)

2023 REVIEW: vs. Green Bay (9/24): Signed to practice squad, (9/20). Gameday practice squad elevation. Played on special teams. vs. Tampa Bay (10/1): Gameday practice squad elevation. Appeared on special teams. vs. Atlanta (11/26): Signed off practice squad to active roster, (11/21). Dressed but did not play. vs. Detroit (12/3): Inactive. vs. Carolina (12/10): Dressed but did not play. vs. N.Y. Giants (12/17): Inactive. at L.A. Rams (12/21): Inactive. at Tampa Bay (12/31): Inactive. Waived, 1/1.

CAREER HIGHS: Tackles – 7, at Tampa Bay (9/22/19); Solo Tackles – 3 (2x), last vs. Washington (9/29/19); Interceptions – 1 (2x), last vs. Washington (9/29/19); Passes Defensed – 3, at New Orleans (10/2/22-London).

11 CB (Cameron Da	ntzler											
Date	Орр.	GP	ST	Solo	Ast	Total	Sac	k/Yds	INT	/Yds	PD	FF	FR
9/24	@GB	Χ		0	0	0	0.0	0.0	0	0	0	0	0
10/1	TB	Χ		0	0	0	0.0	0.0	0	0	0	0	0
11/26	@ATL					Dre	essed	but did	not	play			
12/3	DET							nactive	•				
12/10	CAR		Inactive Dressed but did not play										
12/17	NYG							nactive)				
12/21	@LAR							nactive	•				
12/31	@TB							nactive	•				
2023	Season	2	0	0	0	0	0.0	0.0	0	0	0	0	0
Saints	s Career	2	0	0	0	0	0.0	0.0	0	0	0	0	0
Caree	r Totals	37	26	125	23	148	0.0	0.0	3	0	17	3	2

56 Demario Davis

Pos.: LB Ht.: 6-2 Wt.: 248 Exp.: 12 College: Arkansas

Regular Season Career GP/GS: (193/179); 2023: (16/16)



2023 REVIEW: vs. Tennessee (9/10): Started at MLB, recording a team-high ten tackles (nine solo), including a stop for loss. at Carolina (9/18): Started at MLB and tied for a team-high with seven tackles (four solo), a fourth quarter third down sack/stop for loss, and a QB hurry. Led the way for the Saints defense to hold Carolina to 17 points, marking the tenth consecutive game in which the defense held an opponent to less than 20 points, a franchise record. at Green Bay (9/24): Started at MLB and recorded three tackles (one solo) and a QB hurry. vs. Tampa Bay (10/1): Started at MLB and finished with five tackles (two solo). at New England (10/8): Started at MLB and finished with six tackles (three solo) and one pass defense. Helped lead Saints defense to a 34-0 shutout win over Patriots, where they surrendered only 156 total net yards. at Houston (10/15): Started at MLB, finishing with a team-high seven tackles (four solo), two stops for loss, two QB hurries, a pass breakup, and a sack. vs. Jacksonville (10/19): Started at MLB, recording four tackles (three solo). at Indianapolis (10/29): Started at MLB and led the team in tackles, recording a season-high 13 stops (six solo), one quarterback hit and one pass defense. vs. Chicago (11/5): Started at MLB, finishing with team-high nine tackles (seven solo), a stop for loss/QB hit/sack/forced fumble. Fourth quarter sack/forced fumble was his first of 2023, helping clinch a victory. at Minnesota (11/12): Started at MLB, tying for a team-high nine tackles (six solo) with a sack. at Atlanta (11/26): Started at MLB, recording six tackles (four solo). vs. Detroit (12/3): Made his 175th career start at MLB and had a special teams snap, recording four tackles (three solo). vs. Carolina (12/10): Started at MLB, finishing with nine tackles (five solo), a stop for loss, pass defense, three QB hits and a season-best 1.5 sacks. Now has 1,306 career tackles, joining LB Bobby Wagner and LB Lavonte David among active players with 1,300 career stops. vs. N.Y. Giants (12/17): Started at MLB, finishing with a team-high ten tackles (eight solo), two stops for loss, one QB hit, and a sack, marking the first time this season he's recorded double digit stops and a sack in back-to back weeks. Tenth season and seventh consecutive campaign where he's hit century mark in tackles. at L.A. Rams (12/21): Started at MLB, recording six tackles (two solo). at Tampa Bay (12/31): Started at MLB, finishing with four tackles (one solo), a stop for loss, and recovered a fumble, his first of 2023, which helped set up a drive that led to a Blake Grupe field goal.

ADDITIONAL STATS: Special Teams Tackles – (2012, 16); (2013, 6); (2014, 2); Total: 24.

CAREER HIGHS: Tackles – 15, vs. Kansas City (12/20/20); Solo Tackles – 11 (2x), vs. Pittsburgh (11/9/14) and vs. Miami (9/24/17); Sacks – 2 (4x), last vs. Cincinnati (10/16/22); Interceptions – 1 (3x), last at Tampa Bay (12/5/22); Passes Defensed – 4, at Tampa Bay (11/17/19); Forced Fumbles – 1 (3x), last vs. Atlanta (11/22/18); Fumble Recoveries – 1 (8x), last at Tampa Bay (12/31/23).

MINI BIOS &

56 LB	Demario D	avis											
Date	Орр.	GP	ST	Solo	Ast	Total	Sac	k/Yds	INT.	/Yds	PD	FF	FR
9/10	TEN	Χ	Χ	9	1	10	0.0	0.0	0	0	0	0	0
9/18	@CAR	Χ	Χ	4	3	7	1.0	5.0	0	0	0	0	0
9/24	@GB	Χ	Χ	1	2	3	0.0	0.0	0	0	0	0	0
10/1	TB	Χ	Χ	2	3	5	0.0	0.0	0	0	0	0	0
10/8	@NE	Χ	Χ	3	3	6	0.0	0.0	0	0	1	0	0
10/15	@HOU	Х	Χ	4	3	7	1.0	12.0	0	0	1	0	0
10/19	JAX	Χ	Χ	3	1	4	0.0	0.0	0	0	0	0	0
10/29	@IND	Х	Х	6	7	13	0.0	0.0	0	0	1	0	0
11/5	CHI	Х	Х	7	2	9	1.0	4.0	0	0	0	1	0
11/12	@MIN	Χ	Х	6	3	9	1.0	5.0	0	0	0	0	0
11/26	@ATL	Х	Χ	4	2	6	0.0	0.0	0	0	0	0	0
12/3	DET	Х	Х	3	1	4	0.0	0.0	0	0	0	0	0
12/10	CAR	Х	Х	5	4	9	1.5	14.5	0	0	1	0	0
12/17	NYG	Х	Χ	8	2	10	1.0	8.0	0	0	0	0	0
12/21	@LAR	Х	Х	2	4	6	0.0	0.0	0	0	0	0	0
12/31	@TB	Χ	Х	1	3	4	0.0	0.0	0	0	0	0	1
2023	Season	16	16	68	44	112	6.5	48.5	0	0	4	1	1
Saints	S Career	97	97	425	241	666	29.0	222.0	2	5	38	3	3
Caree	r Totals	193	179	854	472	1326	42.5	313.5	3	5	55	4	8

77 Cameron Erving

Pos.: T Ht.: 6-5 Wt.: 315 Exp.: 9 College: Florida State

Regular Season Career GP/GS: (97/57); 2023: (2/1)

2023 REVIEW: Signed to the practice squad, (10/4). vs. Jacksonville (10/19): Gameday elevation off the practice squad. Made his first start as a Saint at RT, recovering one fumble. vs. N.Y. Giants (12/17): Gameday elevation off the practice squad. Dressed but did not play. at L.A. Rams (12/21): Gameday elevation off the practice squad. Dressed but did not play. at Tampa Bay (12/31): Signed off the practice squad to the active roster, (12/30). Rotated in at RT after Landon Young left the game in the second quarter with a knee injury. Also saw action on special teams.

55 Isaiah Foskey

Pos.: DE Ht.: 6-5 Wt.: 265 Exp.: R College: Notre Dame

Regular Season Career GP/GS: (9/0); 2023: (9/0)



2023 REVIEW: vs. Tennessee (9/10): Inactive. at Carolina (9/18): Played on defense and special teams in NFL debut. at Green Bay (9/24): Rotated in at DE and played on special teams. Recorded first NFL stats, finishing with four tackles (three solo). vs. Tampa Bay (10/1): Played on defense and on special teams, recording three tackles (one solo). at New England (10/8): Played on defense and special teams, recording one assisted tackle. at Houston (10/15): Rotated in at DE and saw action on special teams. vs. Jacksonville (10/19): Rotated in at DE and appeared on special teams. at Indianapolis (10/29): Rotated in at DE and saw action on special teams, finishing with one pass breakup, the first of his career. Also recorded the first half-sack of his career. vs. Chicago (11/5): Rotated in at DE and saw action on special teams. Left the game in the first quarter (thigh) and did not return. at Minnesota (11/12): Inactive. at Atlanta (11/26): Inactive. vs. Detroit (12/3): Rotated in at DE and saw action on

special teams, finishing with one solo tackle. vs. Carolina (12/10): Inactive (quad). vs. N.Y. Giants (12/17): Inactive (quad). at L.A. Rams (12/21): Inactive (quad). at Tampa Bay (12/31): Inactive.

CAREER HIGHS: Tackles -4, at Green Bay (9/24/23); Solo Tackles -3, at Green Bay (9/24/23); Sacks -0.5, at Indianapolis (10/29/23); Passes Defensed -1, at Indianapolis (10/29/23).

55 DE	Isaiah Fosl	key											
Date	Орр.	GP	ST	Solo	Ast	Total	Sac	k/Yds	INT.	/Yds	PD	FF	FR
9/10	TEN			-				nactive	•				
9/18	@CAR	Χ		0	0	0	0.0	0.0	0	0	0	0	0
9/24	@GB	Χ		3	1	4	0.0	0.0	0	0	0	0	0
10/1	TB	Χ		1	2	3	0.0	0.0	0	0	0	0	0
10/8	@ NE	Χ		0	1	1	0.0	0.0	0	0	0	0	0
10/15	@ HOU	Χ		0	0	0	0.0	0.0	0	0	0	0	0
10/19	JAX	Χ		0	0	0	0.0	0.0	0	0	0	0	0
10/29	@IND	Χ		0	1	1	0.5	1.5	0	0	1	0	0
11/5	CHI	Х		0	0	0	0.0	0.0	0	0	0	0	0
11/12	@MIN							nactive)				
11/26	@ATL							nactive	•				
12/3	DET	Х		1	0	1	0.0	0.0	0	0	0	0	0
12/10	CAR							nactive	•				
12/17	NYG							nactive	•				
12/21	@LAR							nactive	•				
12/31	@TB							nactive	•				
2023	Season	9	0	5	5	10	0.5	1.5	0	0	1	0	0
Caree	er Totals	9	0	5	5	10	0.5	1.5	0	0	1	0	0

73 Max Garcia

Pos.: G Ht.: 6-4 Wt.: 309 Exp.: 9 College: Florida

Regular Season Career GP/GS: (121/62); 2023: (16/3)

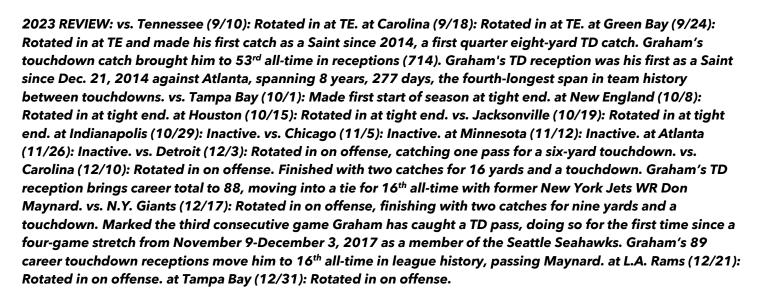
2023 REVIEW: vs. Tennessee (9/10): Played on special teams. at Carolina (9/18): Played on special teams. at Green Bay (9/24): Played on special teams. vs. Tampa Bay (10/1): Rotated in at RG and on special teams. at New England (10/8): Rotated in at T in jumbo package, RG and on special teams. at Houston (10/15): Made first start as Saint at LG and played on special teams. vs. Jacksonville (10/19): Started at LG. at Indianapolis (10/29): Started at LG, blocking for a unit that gained a season-high 511 total net yards and 161 yards rushing. vs. Chicago (11/5): Played on special teams. at Minnesota (11/12): Played on special teams. at Atlanta (11/26): Rotated in at C in place of an injured Erik McCoy and on special teams. vs. Detroit (12/3): Played on special teams and rotated in at T in jumbo package. vs. Carolina (12/10): Played on special teams. vs. N.Y. Giants (12/17): Rotated in at T in jumbo package and on special teams. at L.A. Rams (12/21): Rotated in at T in jumbo package and on special teams.



80 Jimmy Graham

Pos.: TE Ht.: 6-7 Wt.: 265 Exp.: 13 College: Miami (Fla.)

Regular Season Career GP/GS: (196/133); 2023: (12/1)



CAREER HIGHS: Receptions – 10 (5x), last vs. San Francisco (11/9/14); Receiving Yards – 179, at Tampa Bay (9/15/13); Long Reception – 59, at Jacksonville (10/2/11); Receiving TDs – 2 (17x), last at Jacksonville (12/27/20).

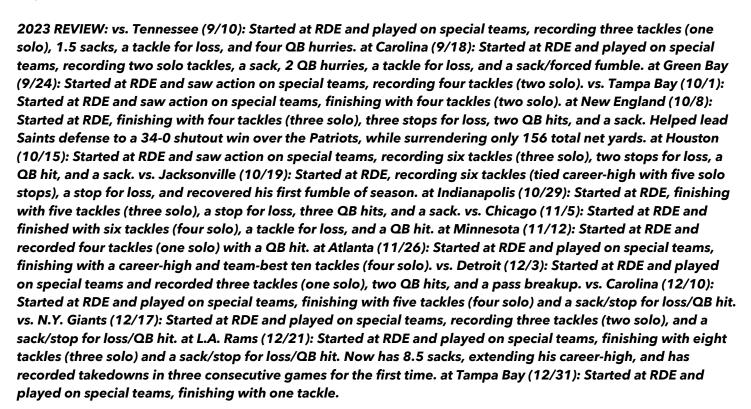
80 TE Ji	immy Gra	aham						
					Rec	eiving		
Date	Орр.	GP	ST	Rec	Yds	Avg.	Lg	TD
9/10	TEN	Х		0	0	0.0	0	0
9/18	@CAR	Х		0	0	0.0	0	0
9/24	@GB	Х		1	8	8.0	8	1
10/1	ТВ	Х	Х	0	0	0.0	0	0
10/8	@NE	Х		0	0	0.0	0	0
10/15	@HOU	Х		0	0	0.0	0	0
10/19	JAX	Х		0	0	0.0	0	0
10/29	@IND			lr	nactive			
11/5	CHI			lr	nactive			
11/12	@MIN			lr	nactive			
11/26	@ATL			lr	nactive			
12/3	DET	Х		1	6	6.0	6	1
12/10	CAR	Х		2	16	8.0	12	1
12/17	NYG	Х		2	9	4.5	7	1
12/21	@LAR	Х		0	0	0.0	0	0
12/31	@ТВ	Х		0	0	0.0	0	0
2023 S	eason	12	1	6	39	6.5	12	4
Saints	Career	90	51	387	4,760	12.3	59	59
Career	Totals	196	133	714	8,545	11.9	59	89



96 Carl Granderson

Pos.: DE Ht.: 6-5 Wt.: 261 Exp.: 5 College: Wyoming

Regular Season Career GP/GS: (70/23); 2023: (16/16)



ADDITIONAL STATS: Blocked Field Goals - (2021, 1); Total: 1; Special Teams Tackles - (2021, 1); Total: 1.

CAREER HIGHS: Tackles – 10, at Atlanta (11/26/23); Solo Tackles – 5 (2x), vs. Jacksonville (10/19/23) and vs. Cleveland (12/24/22); Tackles for Loss – 3 (2x), last at New England (10/8/23); Sacks – 2, at Carolina (1/3/21). Forced Fumbles – 1 (3x), vs. Tampa Bay (9/13/20), at Atlanta (12/6/20) and at Carolina (9/18/23); Fumble Recoveries – 1 (2x), vs. Jacksonville (10/19/23) and at Tampa Bay (12/5/22); Passes Defensed – 1 (2x), vs. Detroit (12/3/23) and vs. Green Bay, (9/27/20). Blocked Field Goals – 1, at Carolina (9/19/21).



96 DE	Carl Grand	dersor	1										
Date	Орр.	GP	ST	Solo	Ast	Total	Sac	k/Yds	INT	Yds	PD	FF	FR
9/10	TEN	Χ	Х	1	2	3	1.5	9.0	0	0	0	0	0
9/18	@CAR	Χ	Χ	2	0	2	1.0	3.0	0	0	0	1	0
9/24	@GB	Χ	Х	2	2	4	0.0	0.0	0	0	0	0	0
10/1	ТВ	Χ	Χ	2	2	4	0.0	0.0	0	0	0	0	0
10/8	@ NE	Χ	Χ	3	1	4	1.0	13.0	0	0	0	0	0
10/15	@ HOU	Х	Х	3	3	6	1.0	10.0	0	0	0	0	0
10/19	JAX	Χ	Х	5	1	6	0.0	0.0	0	0	0	0	1
10/29	@IND	Χ	Х	3	2	5	1.0	3.0	0	0	0	0	0
11/5	CHI	Χ	Х	4	2	6	0.0	0.0	0	0	0	0	0
11/12	@MIN	Χ	Х	1	3	4	0.0	0.0	0	0	0	0	0
11/26	@ATL	Χ	Х	4	6	10	0.0	0.0	0	0	0	0	0
12/3	DET	Χ	Χ	1	2	3	0.0	0.0	0	0	1	0	0
12/10	CAR	Х	Х	4	1	5	1.0	6.0	0	0	0	0	0
12/17	NYG	Χ	Х	2	1	3	1.0	8.0	0	0	0	0	0
12/21	@LAR	Χ	Х	3	5	8	1.0	3.0	0	0	0	0	0
12/31	@TB	Х	Х	0	1	1	0.0	0.0	0	0	0	0	0
2023	Season	16	16	40	34	74	8.5	55.0	0	0	1	1	1
Caree	er Totals	70	23	99	76	175	23.0	151.5	0	0	2	3	2

48 J.T. Gray

Pos.: DB Ht.: 6-0 Wt.: 202 Exp.: 6 College: Mississippi State



2023 REVIEW: vs. Tennessee (9/10): Inactive (shoulder). at Carolina (9/18): Made season debut on special teams, recording one tackle. at Green Bay (9/24): Played on special teams and recorded two tackles. vs. Tampa Bay (10/1): Played at S and on special teams, finishing with one assisted stop. at New England (10/8): Played on special teams before departing in third quarter (hamstring). at Houston (10/15): Inactive (hamstring). vs. Jacksonville (10/19): Inactive (hamstring). at Indianapolis (10/29): Played on special teams, recording one stop. vs. Chicago (11/5): Played on special teams. at Minnesota (11/12): Played on special teams at Atlanta (11/26): Played on special teams, finishing with two stops. vs. Detroit (12/3): Played on special teams and had one defensive snap, recording a coverage stop. vs. Carolina (12/10): Played on special teams and recorded two stops. vs. N.Y. Giants (12/17): Played on special teams and recorded one stop, bringing season total to 10. Reached double-digit special teams stops for fourth time in career and third consecutive season. Joins 49ers S George Odum (2020-2023) as the second player with at least ten coverage stops each of the last three seasons. at L.A. Rams (12/21): Played on special teams. Got his hands on a punt, which went for only eight yards. at Tampa Bay (12/31): Played on special teams.

ADDITIONAL STATS: Special Teams Tackles – (2018, 2); (2019, 16); (2020, 7), (2021, 19), (2022, 12), (2023, 10); Total: 66; Special Teams Fumble Recoveries – (2019, 1); Total: 1.

CAREER HIGHS: Tackles – 2 (2x), last at Carolina (9/25/22); Solo Tackles – 1 (6x), last vs. Carolina (1/8/23); Passes Defensed – 1, at Carolina (1/3/21); Sacks – 1 (2x), vs Seattle (10/9/22) and vs. Carolina (1/8/23); Special Teams Tackles – 3 (2x), last vs. Minnesota (10/2/2); Blocked Punts – 1, at Chicago (10/20/19); Special Teams Fumble Recoveries – 1, vs. Carolina (11/24/19).



48 DB	J.T. Gray														
Date	Орр.	GP	ST	Solo	Ast	Total	Sac	k/Yds	INT.	Yds	PD	FF	FR		
9/10	TEN							nactive)						
9/18	@CAR	Χ		0	0	0	0.0	0.0	0	0	0	0	0		
9/24	@GB	Χ		0	0	0	0.0	0.0	0	0	0	0	0		
10/1	ТВ	Χ		0	1	1	0.0	0.0	0	0	0	0	0		
10/8	@ NE	Χ		0	0	0	0.0	0.0	0	0	0	0	0		
10/15	@HOU		Inactive												
10/19	JAX		Inactive												
10/29	@IND	Χ		0	0	0	0.0	0.0	0	0	0	0	0		
11/5	CHI	Χ		0	0	0	0.0	0.0	0	0	0	0	0		
11/12	@MIN	Χ		0	0	0	0.0	0.0	0	0	0	0	0		
11/26	@ATL	Χ		0	0	0	0.0	0.0	0	0	0	0	0		
12/3	DET	Χ		0	0	0	0.0	0.0	0	0	0	0	0		
12/10	CAR	Χ		0	0	0	0.0	0.0	0	0	0	0	0		
12/17	NYG	Χ		0	0	0	0.0	0.0	0	0	0	0	0		
12/21	@LAR	Χ		0	0	0	0.0	0.0	0	0	0	0	0		
12/31	@TB	Χ		0	0	0	0.0	0.0	0	0	0	0	0		
2023	Season	13	0	0	1	1	0.0	0.0	0	0	0	0	0		
Caree	er Totals	80	0	6	5	11	2.5	12.5	0	0	1	0	0		

19 Blake Grupe

Pos.: K Ht.: 5-7 Wt.: 156 Exp.: R College: Notre Dame

Regular Season Career GP: (16); 2023: (16)

2023 REVIEW: vs. Tennessee (9/10): Handled kicking duties in his NFL debut. Finished a perfect three-for-three on FG attempts, with a long of 52 yards, and made lone extra point attempt. Became first Saints rookie to kick three field goals in NFL debut. Had all five kickoffs sail through the end zone for touchbacks. at Carolina (9/18): Handled kicking duties. Finished a perfect two-for-two on FG attempts and made both PAT attempts. Also had all five kickoffs sail through the end zone for touchbacks. at Green Bay (9/24): Handled kicking duties. Finished one-for-two on FG attempts and made both PAT attempts. Also had three of his four kickoffs sail through the end zone for touchbacks. vs. Tampa Bay (10/1): Handled kicking duties. Finished three-of-three on FG attempts with a long of 44 yards. Also had all four of his kickoffs sail through the end zone for touchbacks. at New England (10/8): Handled the kicking duties. Finished two-for-two on field goal attempts with a long of 54 yards, setting a new career-long, and went a perfect 4-for-4 on PAT attempts. Also had five kickoffs sail through the end zone for touchbacks. First Saint since John Carney (9/26/04 at St. Louis) to kick two field goals of at least 50 yards in a contests, fifth Saint over and sixth occurrence in franchise history. Selected as NFC Special Teams Player of the Week. at Houston (10/15): Handled kicking duties. Finished two-for-four on field goal attempts with a long of 48 yards, and one-for-one on his lone PAT. Had three kickoffs sail through the end zone for touchbacks. vs. Jacksonville (10/19): Handled kicking duties. Finished three-for-four on field goal attempts with a long of 42 yards, and one-for-one on lone PAT. Had six kickoffs sail through the end zone for touchbacks. at Indianapolis (10/29): Handled kicking duties. Drilled Ione 27-yard FG attempt and all five PAT attempts. Also had season-high seven kickoffs sail through the end zone for touchbacks. vs. Chicago (11/5): Handled kicking duties. Finished one-of-two on field goal attempts with a career-long of 55 yards, and made all three PAT attempts. Had five kickoffs sail through the end zone for touchbacks. at Minnesota (11/12): Handled kicking duties. Made lone FG attempt from 48 yards out. Had all four kickoffs sail through the end zone for touchbacks. at Atlanta (11/26): Handled kicking duties and finished career-best five-of-six on field goal attempts with a long of 52 yards. Had four of his kickoffs sail through the end zone for touchbacks. Five field goal performance tied a



club record, marking the ninth time in franchise history a kicker has made five field goals in a game, the first time it's been done since John Carney made five at St. Louis (9/26/04). Became first Saints rookie kicker to make five field goals. vs. Detroit (12/3): Handled kicking duties. Finished four-for-four on his PAT attempts and had two kickoffs go for touchbacks. vs. Carolina (12/10): Handled kicking duties. Missed lone FG attempt and went four-for-four on PATs. Had three kickoffs go for touchbacks. vs. N.Y. Giants (12/17): Handled kicking duties. Made lone 50-yard FG attempt, three-for-three on PATs, and had five kickoffs sail through the end zone for touchbacks. Joined former Saints K Wil Lutz to become only the second player in franchise history to score 100 points in his rookie season. at L.A. Rams (12/21): Handled kicking duties. Finished two-for-two on PAT attempts. at Tampa Bay (12/31): Handled kicking duties. Finished three-for-three on field goal attempts and two-for-two on PATs. Sunday's performance brought Grupe's field goals made to 28, tying the rookie record set by Lutz in 2016. Also had all six kickoffs sail through the end zone for touchbacks.

ADDITIONAL STATS: Touchbacks – (2023, 67); Total: 67.

CAREER HIGHS: Field Goals Made – 5, at Atlanta (11/26/23); Field Goal Attempts – 6, last at Atlanta (11/26/23); Longest Field Goal Made – 55, vs. Chicago (11/5/23); PATs – 5, at Indianapolis (10/29/23); PATs Attempted – 5, at Indianapolis (10/29/23); Points – 15, at Atlanta (11/26/23); Touchbacks – 7, at Indianapolis (10/29/23).

19 K Bla	ke Grupe																			
				F	ield Goals			1-	19	20-	-29	30)-39	40	-49	50	0+	PA	ιTs	
Date	Орр.	GP	M	Α	Pct.	Lg	Blk	M	Α	M	Α	М	Α	M	Α	M	Α	M	Α	Pts
9/10	TEN	Х	3	3	100.0%	52	0	0	0	1	1	1	1	0	0	1	1	1	1	10
	@CAR	Х	2	2	100.0%	28	0	0	0	2	2	0	0	0	0	0	0	2	2	8
9/24	@GB	Х	1	2	50.0%	25	0	0	0	1	1	0	0	0	1	0	0	2	2	5
10/1	ТВ	Х	3	3	100.0%	44	0	0	0	0	0	2	2	1	1	0	0	0	0	9
10/8	@NE	Х	2	2	100.0%	54	0	0	0	0	0	0	0	0	0	2	2	4	4	10
10/15	@HOU	Х	2	4	50.0%	48	0	0	0	0	1	0	0	2	2	0	1	1	1	7
10/19		Х	3	4	75.0%	42	0	0	0	1	1	1	1	1	1	0	1	1	1	10
10/29	@IND	Х	1	1	100.0%	27	0	0	0	1	1	0	0	0	0	0	0	5	5	8
11/5	CHI	Х	1	2	50.0%	55	0	0	0	0	0	0	0	0	1	1	1	3	3	6
	@MIN	Х	1	1	100.0%	48	0	0	0	0	0	0	0	1	1	0	0	0	0	3
11/26	@ATL	Х	5	6	83.3%	52	0	0	0	1	1	1	1	2	2	1	1	0	0	15
12/3	DET	Х	0	0	0.0%	0	0	0	0	0	0	0	0	0	0	0	0	4	4	4
12/10	CAR	Х	0	1	0.0%	0	0	0	0	0	1	0	0	0	0	0	0	4	4	4
12/17	NYG	Х	1	1	100.0%	50	0	0	0	0	0	0	0	0	0	1	1	2	2	5
	@LAR	Х	0	0	0.0%	0	0	0	0	0	0	0	0	0	0	0	0	2	2	2
12/31	@TB	Х	3	3	100.0%	45	0	0	0	1	1	1	1	1	1	0	0	2	2	11
2023 \$	Season	16	28	35	80.0%	55	0	0	0	8	10	6	6	8	10	6	8	33	33	117
Caree	r Totals	16	28	35	80.0%	55	0	0	0	8	10	6	6	8	10	6	8	33	33	117

3 Jake Haener

Pos.: QB Ht.: 6-1 Wt.: 200 Exp.: R College: Fresno State

€

Regular Season Career GP: (0); 2023: (0)

2023 REVIEW: vs. Tennessee (9/10): Placed on Reserve/Suspended by Commissioner list, (9/8). vs. Jacksonville (10/19): Activated off Reserve/Suspended By Commissioner, (10/16), with team holding roster exemption through Week Seven. at Indianapolis (10/29): Inactive. vs. Chicago (11/5): Inactive. at Minnesota (11/12): Inactive. at Atlanta (11/26): Inactive. vs. Detroit (12/3): Inactive. vs. Carolina (12/10): Inactive. vs. N.Y. Giants (12/17): Inactive. at L.A. Rams (12/21): Inactive. at Tampa Bay (12/31): Inactive.

	ake Haene						Passing						F	Rushing			
Date	Орр.	GP	ST	Comp	Att	Pct.	Yards	TD	INT	Lg	Rating	Att	Yds	Avg.	Lg	TD	
9/10	TEN		•			Re	serve/Suspe	nded b	y Com	missi	oner						
9/18	@CAR					Re	serve/Suspe	nded b	y Com	missi	oner						
9/24	@GB					Re	serve/Suspe	nded b	y Com	missi	oner						
10/1	тв					Re	serve/Suspe	nded b	y Com	missi	oner						
10/8	@NE					Re	serve/Suspe	nded b	y Com	missi	oner						
10/15	@HOU					Re	serve/Suspe	nded b	y Com	missi	oner						
10/19	JAX				Reserve/Suspended by Commissioner Roster Exemption Inactive												
10/29	@IND			· · · · · · · · · · · · · · · · · · ·													
11/5	СНІ							Inactiv	е								
11/12	@MIN							Inactiv	е								
11/26	@ATL							Inactiv	е								
12/3	DET							Inactiv	е								
12/10	CAR							Inactiv	е								
12/17	NYG							Inactiv	е								
12/21	@LAR							Inactiv	е								
12/31	@ТВ							Inactiv	е					_			
2023	Season	0	0	0	0	#DIV/0!	0	0	0	0	0.0	0	0	#DIV/0!	0	0	
Caree	r Totals	0	0	0	0	#DIV/0!	0	0	0	0	0.0	0	0	#DIV/0!	0	0	

39 Lou Hedley

Pos.: P Ht.: 6-4 Wt.: 220 Exp.: R College: Miami (Fla.)

Regular Season Career GP: (16); 2023: (16)

241 yards (48.2 avg., 40.2 net) with a long of 52 yards and one downed inside the 20-yard line. at Carolina (9/18): Handled punting and holding duties. Punted five times for 210 yards (42.0 avg., 35.0 net) with a long of 49 and two downed inside-the-20. at Green Bay (9/24): Handled punting and holding duties. Punted seven times for 293 yards (41.9 avg., 41.2 net) with a long of 49 and two downed inside-the-20. vs. Tampa Bay (10/2): Handled punting and holding duties. Punted four times for 162 yards (40.5 avg., 38.8 net) with three downed inside-the-20 and a long of 52. at New England (10/8): Handled punting and holding duties. Punted seven times for 307 yards (43.9 gross, 40.9 net), three downed inside-the-20 and had a long of 55. at Houston (10/15): Handled punting and holding duties. Punted three times for 126 yards (42.0 gross/net) with a long of 43. vs. Jacksonville (10/19): Handled punting and holding duties. Punted four times for 169 yards (42.3 gross, 42.0 net) with a career-long of 62, with two downed inside-the-20. at Indianapolis (10/29): Handled punting and holding duties. Punted four times for 158 yards (39.5 gross, 37.8 net) with a long of 47 and a season-best four downed inside-the-20. vs. Chicago (11/5): Handled punting and holding duties. Punted four times for 164 yards (41.0 avg. gross/net) with a long of 48 and three punts downed inside-the-20. at Minnesota (11/12): Handled punting and holding duties. Punted six times for 279 yards (46.5 gross, 41.2 net) with a long of 48 with one downed inside-the-20. at Atlanta (11/26): Handled punting and holding duties. Punted once for 46 yards (37.2 net). vs. Detroit (12/3): Handled punting and holding duties. Punted four times for 180 yards (45.0 gross, 36.8 net) with a long of 49. vs. Carolina (12/10): Handled punting and holding duties. Punted five times for 200

yards (40.0 gross, 39.8 net) with a long of 46 and three downed inside-the-20. vs. N.Y. Giants (12/17): Handled

2023 REVIEW: vs. Tennessee (9/10): Handled punting and holding duties in NFL debut. Punted five times for



punting and holding duties. Punted four times for 167 yards (41.8 gross, 38.0 net) with a long of 47 and two downed inside-the-20. at L.A. Rams (12/21): Handled punting and holding duties. Punted twice for 71 yards (35.5 gross/net) with a long of 39 and one downed inside-the-20. at Tampa Bay (12/31): Handled punting and holding duties. Punted six times for 268 yards (44.7 gross, 41.2 net) with a long of 51 and three downed inside-the-20. Hedley's performance Sunday brought his total punts downed inside-the-20 to 30, tying Thomas Morstead's mark in 2019 for second most all-time in franchise history.

CAREER HIGHS: Punts – 7 (2x), at New England (10/8/23) and at Green Bay (9/24/23); Yards – 307, at New England (10/8/23); Gross Punting Average – 48.2, at Tennessee (9/10/23); Net Punting Average – 42.0, at Houston (10/15/23). Punts Inside the 20-Yard Line – 4, at Indianapolis (10/29/23); Longest Punt – 62, vs. Jacksonville (10/19/23).

39 P Lo	u Hedley									
Date	Opp.	GP	No	Yds	Avg	Net	TB	In20	Lg	Blk
9/10	TEN	Χ	5	241	48.2	40.2	0	1	52	0
9/18	@CAR	Х	5	210	42.0	35.0	1	2	49	0
9/24	@GB	Х	7	293	41.9	41.2	0	2	49	0
10/1	ТВ	Х	4	162	40.5	38.8	0	3	52	0
10/8	@NE	Х	7	307	43.9	40.9	1	3	55	0
10/15	@HOU	Х	3	126	42.0	42.0	0	0	43	0
10/19	JAX	Х	4	169	42.3	42.0	0	2	62	0
10/29	@IND	Χ	4	158	39.5	37.8	0	4	47	0
11/5	СНІ	Х	4	164	41.0	41.0	0	3	48	0
11/12	@MIN	Х	6	279	46.5	41.2	1	1	48	0
11/26	@ATL	Χ	1	46	46.0	37.2	0	0	46	0
12/3	DET	Х	4	180	45.0	36.8	1	0	49	0
12/10	CAR	Х	5	200	40.0	39.8	0	3	46	0
12/17	NYG	Х	4	167	41.8	38.0	0	2	47	0
12/21	@LAR	Х	2	71	35.5	35.5	0	1	39	0
12/31	@TB	Х	6	268	44.7	41.2	0	3	51	0
2023	Season	16	71	3,041	42.8	39.3	4	30	62	0
Caree	r Totals	16	71	3,041	42.8	39.3	4	30	62	0

95 Jack Heflin

Pos.: DT Ht.: 6-3 Wt.: 304 Exp.: 2 College: Iowa

Regular Season Career GP/GS: (5/0); 2023: (0/0)

squad. Rotated in at DT, finishing with one tackle.

2023 REVIEW: Signed to the practice squad, (8/30). vs. Carolina (12/10): Gameday elevation off the practice

95 DT J	ack Heflir	1											
Date	Орр.	G	ST	Solo	Ast	Total	Sac	k/Yds	INT	/Yds	PD	FF	FR
12/10	CAR	Χ		0	1	1	0	0	0	0	0	0	0
2023 9	Season	1	0	0	1	1	0.0	0.0	0	0	0	0	0
Saints	Career	1	0	0	1	1	0.0	0.0	0	0	0	0	0
Caree	^r Totals	6	0	0	2	2	0.0	0.0	0	0	0	0	0



7 Taysom Hill

Pos.: QB Ht.: 6-2 Wt.: 221 Exp.: 7 College: Brigham Young

Regular Season Career GP/GS: (96/40); 2023: (15/6)



ADDITIONAL STATS: Special Teams Tackles – (2017, 4), (2018, 6), (2019, 2), (2021, 1); (2023, 2); Total: 15; Blocked Punts – (2018, 1); Total: 1.



CAREER HIGHS: Passing Attempts – 41, vs. Dallas (12/2/21); Completions – 28, at Philadelphia (12/13/20); Passing Yards – 291, at Philadelphia (12/13/20); Long Completion – 70, vs. Dallas (12/2/21); Passing TDs – 2 (3x), last vs. Dallas (12/2/21); Interceptions – 4, vs. Dallas (12/2/21); Receptions – 7, at Houston (10/15/23); Receiving Yards – 63, vs. Arizona (10/27/19); Long Reception – 45, at Carolina (12/29/19); Receiving TDs – 1 (11x), last vs. Chicago (11/5/23); Rushes – 14, at Atlanta (12/6/20); Rushing Yards – 112, vs. Seattle (10/9/22); Long Rush – 60, vs. Seattle (10/9/22); Rushing TDs – 3, vs. Seattle (10/9/22); Kickoff Returns – 3 (2x), vs. Seattle (10/9/22) and at Atlanta (9/23/18); Kickoff Return Yards – 69, vs. Seattle (10/9/22); Long Kickoff Return – 47, vs. Cleveland (10/6/18); Special Teams Tackles – 2 (2x), last at Baltimore (10/21/18); Special Teams Fumble Recoveries – 1, vs. Seattle (10/9/22); Total: 1; Blocked Punts – 1, at Tampa Bay (12/9/18).

7 QB Ta	aysom Hi	II																			
					R	ushing				Rec	eiving						Pas	sing			
Date	Орр.	GP	ST	Att	Yds	Avg.	Lg	TD	Rec	Yds	Avg.	Lg	TD	Comp	Att	Pct.	Yards	TD	INT	Lg	Rating
9/10	TEN	X		3	4	1.3	4	0	0	0	0.0	0	0	0	0	0%	0	0	0	0	0
9/18	@CAR	X	Х	9	75	8.3	19	0	1	-1	-1.0	-1	0	1	1	100%	8	0	0	8	100
9/24	@GB	X		4	12	3.0	6	0	1	9	9.0	9	0	0	0	0%	0	0	0	0	0
10/1		X	Х	4	10	2.5	4	0	1	7	7.0	7	0	1	1	100%	13	0	0	13	118.8
10/8	@NE	X		3	19	6.3	12	0	1	1	1.0	1	0	0	0	0%	0	0	0	0	0
10/15	@HOU	X	Х	1	2	2.0	2	0	7	49	7.0	11	0	1	1	100%	4	0	0	4	83.3
10/19	JAX	X	Х	5	18	3.6	6	1	4	50	12.5	19	1	0	0	0%	0	0	0	0	0
10/29	@IND	X	Х	9	63	7.0	20	2	1	14	14.0	14	0	1	2	50%	44	0	0	44	95.8
11/5	CHI	X		11	52	4.7	14	0	4	13	3.3	6	1	1	1	100%	3	1	0	3t	118.8
11/12	@MIN	X	Х	1	6	6.0	6	0	2	17	8.5	11	0	0	0	0%	0	0	0	0	0
11/26	@ATL	X		7	26	3.7	10	0	2	55	27.5	36	0	0	0	0%	0	0	0	0	0
12/3	DET	X		13	59	4.5	21	1	2	15	7.5	18	0	0	2	0%	0	0	0	0	39.6
12/10	CAR											Ina	activ	е							
12/17	NYG	X		1	1	1.0	1	0	1	4	4.0	4	0	0	1	0%	0	0	0	0	0
	@LAR	X		2	2	1.0	3	0	0	0	0.0	0	0	0	0	0%	0	0	0	0	0
12/31	@ТВ	Χ		2	1	0.5	2	0	2	30	15.0	22t	1	1	2	50%	11	0	0	11	66.7
2023 S	eason	15	6	75	350	4.7	21	4	29	263	9.1	36	3	6	11	55%	83	1	0	44	118.8
Career	Totals	96	40	392	2,108	5.4	60t	27	72	728	10.1	45t	12	191	298	64.1%	2,348	11	8	70t	89.6

84 J.P. Holtz

Pos.: TE Ht.: 6-3 Wt.: 255 Exp.: 5 College: Pittsburgh

Regular Season Career GP/GS: (51/10); 2023: (1/0)

2023 REVIEW: at Houston (10/15): Signed to the practice squad, (10/11). Gameday elevation from the practice squad. Rotated in at FB. Released from the practice squad, (10/23).

84 TE .	J.P. Holtz	2						
					Rec	eiving	l	
Date	Орр.	GP	ST	Rec	Yds	Avg.	Lg	TD
10/15	@HOU	Х		0	0	0.0	0	0
2023 9	Season	1	0	0	0	0.0	0	0
Saints	Career	7	2	0	0	0.0	0	0
Career	· Totals	51	10	7	91	13.0	30	0



31 Jordan Howden

Pos.: DB Ht.: 6-0 Wt.: 209 Exp.: R College: Minnesota



Regular Season Career GP/GS: (16/7); 2023: (16/7)

2023 REVIEW: vs. Tennessee (9/10): Rotated in at S and played on special teams. at Carolina (9/18): Rotated in at S and played on special teams. at Green Bay (9/24): Made his first career start at SS. Recorded four tackles (one solo). vs. Tampa Bay (10/1): Inactive (finger). at New England (10/8): Started at SS and played on special teams, finishing with one solo tackle and two pass breakups, including one to set up an interception. Helped lead the Saints to a 34-0 shutout win at New England, surrendering only 111 net passing yards. at Houston (10/15): Rotated in at S and played on special teams. Finished with two tackles (one solo). vs. Jacksonville (10/19): Rotated in at S and played on special teams, finishing with one tackle. at Indianapolis (10/29): Started at SS and appeared on special teams. Finished with a season-high eight tackles (four solo) and a pass breakup. vs. Chicago (11/5): Rotated in at S and played on special teams. at Minnesota (11/12): Played on special teams. at Atlanta (11/26): Rotated in at S and played on special teams, finishing with one assisted tackle. vs. Detroit (12/3): Started at SS and played on special teams, finishing with four tackles (three solo) and a QB hit. vs. Carolina (12/10): Started at SS and played on special teams, finishing with a season-high ten tackles (seven solo), a pass breakup, and recorded his first career sack and forced his first career fumble. vs. N.Y. Giants (12/17): Started at SS and played on special teams, recording four tackles (three solo). at L.A. Rams (12/21): Started at SS and played on special teams, finishing with six tackles (two solo) and a pass breakup. at Tampa Bay (12/31): Rotated in at S and played on special teams.

CAREER HIGHS: Tackles – 10, vs. Carolina (12/10/23); Solo Tackles – 7, vs. Carolina (12/10/23); Passes Defensed – 2, at New England, (10/29/23); Sacks – 1, vs. Carolina (12/10/23); Forced Fumbles – 1, vs. Carolina (12/10/23).

31 DB	Jordan Ho	wden											
Date	Орр.	GP	ST	Solo	Ast	Total	Sac	k/Yds	INT	/Yds	PD	FF	FR
9/10	TEN	Χ		0	0	0	0.0	0.0	0	0	0	0	0
9/18	@CAR	Χ		0	0	0	0.0	0.0	0	0	0	0	0
9/24	@GB	Χ	Χ	1	3	4	0.0	0.0	0	0	0	0	0
10/1	TB							nactive)				
10/8	@ NE	Χ	Χ	1	0	1	0.0	0.0	0	0	2	0	0
10/15	@HOU	Χ		1	1	2	0.0	0.0	0	0	0	0	0
10/19	JAX	Χ		0	1	1	0.0	0.0	0	0	0	0	0
10/29	@IND	Χ	X	4	4	8	0.0	0.0	0	0	1	0	0
11/5	CHI	Χ		0	0	0	0.0	0.0	0	0	0	0	0
11/12	@MIN	Χ		0	0	0	0.0	0.0	0	0	0	0	0
11/26	@ATL	Χ		0	1	1	0.0	0.0	0	0	0	0	0
12/3	DET	Χ	X	3	1	4	0.0	0.0	0	0	0	0	0
12/10	CAR	Χ	X	7	3	10	1.0	12.0	0	0	1	1	0
12/17	NYG	Χ	X	3	1	4	0.0	0.0	0	0	0	0	0
12/21	@LAR	Χ	Χ	2	4	6	0.0	0.0	0	0	1	0	0
12/31	@TB	Χ		0	0	0	0.0	0.0	0	0	0	0	0
2023	Season	16	7	22	19	41	1.0	12.0	0	0	5	1	0
Caree	r Totals	16	7	22	19	41	1.0	12.0	0	0	5	1	0

74 James Hurst

Pos.: OL Ht.: 6-5 Wt.: 310 Exp.: 10 College: North Carolina

Regular Season Career GP/GS: (149/94); 2023: (14/14)

2023 REVIEW: vs. Tennessee (9/10): Started at LG and played on special teams. at Carolina (9/18): Started at LG and played on special teams, blocking for a rushing attack that gained 134 yards and two touchdowns. at Green Bay (9/24): Started at LG and played on special teams. Moved to RG for the remainder of the contest during the second quarter after Cesar Ruiz left (concussion). vs. Tampa Bay (10/1): Started at RG and played on special teams. at New England (10/8): Started at LG and played on special teams. at Houston (10/15): Started at LT and played on special teams. Left the game with an ankle injury in the second quarter. vs. Jacksonville (10/19): Inactive (ankle). at Indianapolis (10/29): Inactive (ankle). vs. Chicago (11/5): Returned to action and started at LG and played on special teams. at Minnesota (11/12): Started at LG and played on special teams. at Atlanta (11/26): Started at LG and played on special teams. vs. Detroit (12/3): Started at LG and played on special teams. vs. Carolina (12/10): Started at LG and played on special teams. at LG and played on special teams.

52 D'Marco Jackson

Pos.: LB Ht.: 6-1 Wt.: 233 Exp.: 2 College: Appalachian State

Regular Season Career GP/GS: (16/0); 2023: (16/0)

2023 REVIEW: vs. Tennessee (9/10): Played on special teams in NFL debut, recording two tackles. at Carolina (9/18): Saw action on special teams. Recovered the onside kick at the end of the game to help New Orleans seal victory and start 2-0 for the first time since 2013. at Green Bay (9/24): Played on special teams. vs. Tampa Bay (10/1): Played on special teams and recorded one tackle. at New England (10/8): Played on special teams and recorded two tackles. at Houston (10/15): Played on special teams. vs. Jacksonville (10/19): Played on special teams. at Indianapolis (10/29): Played on special teams. vs. Chicago (11/5): Played on special teams. at Minnesota (11/12): Played on special teams. Recorded one tackle. at Atlanta (11/26): Played on special teams. vs. Detroit (12/3): Played on special teams. vs. Carolina (12/10): Played on special teams. Recovered a fumble forced by LB Nephi Sewell on a punt attempt and returned it for first career touchdown. vs. N.Y. Giants (12/17): Played on special teams. at L.A. Rams (12/21): Played on special teams. at Tampa Bay (12/31): Played on special teams, recording one tackle.

ADDITIONAL STATS: Special Teams Tackles – (2023, 8); Total: 8; Special Teams Fumble Recoveries – (2023, 1); Total: 1.





52 LB I	D'Marco Ja	acksor	1										
Date	Орр.	GP	ST	Solo	Ast	Total	Sac	k/Yds	INT	/Yds	PD	FF	FR
9/10	TEN	Χ		0	0	0	0.0	0.0	0	0	0	0	0
9/18	@CAR	Χ		0	0	0	0.0	0.0	0	0	0	0	0
9/24	@GB	Χ		0	0	0	0.0	0.0	0	0	0	0	0
10/1	ТВ	Χ		0	0	0	0.0	0.0	0	0	0	0	0
10/8	@ NE	Х		0	0	0	0.0	0.0	0	0	0	0	0
10/15	@HOU	Χ		0	0	0	0.0	0.0	0	0	0	0	0
10/19	JAX	Х		0	0	0	0.0	0.0	0	0	0	0	0
10/29	@IND	Х		0	0	0	0.0	0.0	0	0	0	0	0
11/5	CHI	Χ		0	0	0	0.0	0.0	0	0	0	0	0
11/12	@MIN	Χ		0	0	0	0.0	0.0	0	0	0	0	0
11/26	@ATL	Х		0	0	0	0.0	0.0	0	0	0	0	0
12/3	DET	Χ		0	0	0	0.0	0.0	0	0	0	0	0
12/10	CAR	Χ		0	0	0	0.0	0.0	0	0	0	0	0
12/17	NYG	Χ		0	0	0	0.0	0.0	0	0	0	0	0
12/21	@LAR	Χ		0	0	0	0.0	0.0	0	0	0	0	0
12/31	@TB	Χ		0	0	0	0.0	0.0	0	0	0	0	0
2023	Season	16	0	0	0	0	0.0	0.0	0	0	0	0	0
Caree	er Totals	16	0	0	0	0	0.0	0.0	0	0	0	0	0

38 Shemar Jean-Charles

Pos.: CB Ht.: 5-10 Wt.: 184 Exp.: 3 College: Appalachian State

Regular Season Career GP/GS: (27/0); 2023: (7/0)

2023 REVIEW: Signed to practice squad (11/29). at L.A. Rams (12/21): Practice squad elevation. Played on special teams. at Tampa Bay (12/31): Gameday elevation from the practice squad. Played on special teams.

ADDITIONAL STATS: Special Teams Tackles - (2021, 6), (2022, 3), (2023, 3); Total: 12.

CAREER HIGHS: Tackles - 1 (3x), last at Jacksonville (11/12/23); Solo Tackles - 1 (3x), last at Jacksonville (11/12/23)

38 CB Shen	nar Je	an-Ch	arle	s									
Date O	pp.	GP	ST	Solo	Ast	Total	Sac	k/Yds	INT.	Yds	PD	FF	FR
12/21 @ L	٩R	Χ		0	0	0	0.0	0.0	0	0	0	0	0
12/31 @ TE	3	Χ		0	0	0	0.0	0.0	0	0	0	0	0
2023 Seas	on	7	0	1	0	1	0.0	0.0	0	0	0	0	0
Saints Car	eer	2	0	0	0	0	0.0	0.0	0	0	0	0	0
Career To	tals	27	0	3	0	3	0.0	0.0	0	0	0	0	0

83 Juwan Johnson

Pos.: TE Ht.: 6-4 Wt.: 233 Exp.: 4 College: Oregon

Regular Season Career GP/GS: (49/28); 2023: (12/10)



2023 REVIEW: vs. Tennessee (9/10): Started, catching three passes for 36 yards. at Carolina (9/18): Started. Caught two passes for 13 yards. at Green Bay (9/24): Started. Caught two passes for 12 yards. vs. Tampa Bay

(10/1): Dressed but did not play (calf). at New England (10/8): Inactive (calf). at Houston (10/15): Inactive (calf). vs. Jacksonville (10/19): Inactive (calf). at Indianapolis (10/29): Started. Finished with one catch for five yards. vs. Chicago (11/5): Started. Finished with five receptions for 29 yards and a touchdown. Five receptions tied a single-game career best. at Minnesota (11/12): Started, finished with one three-yard catch. at Atlanta (11/26): Mad 25th career start, finishing with four receptions for 45 yards. vs. Detroit (12/3): Started on offense. vs. Carolina (12/10): Rotated in on offense. Finished with two receptions for 10 yards. vs. N.Y. Giants (12/17): Rotated in on offense and special teams. Finished with two receptions for 38 yards and a TD. at L.A. Rams (12/21): Started and saw action on special teams, finishing with four receptions for 48 yards and a TD. at Tampa Bay (12/31): Started and saw action on special teams. Had a career day on offense, leading the team in receiving with eight receptions for 90 yards and a TD, including a season-long 32-yard reception. Johnson now has TD receptions in three consecutive weeks and surpassed the 1,000 yard mark in career receiving yards (1,025).

ADDITIONAL STATS: Special Teams Tackles – (2022, 1); Total: 1.

CAREER HIGHS: Receptions – 8, at Tampa Bay (12/31/23); Receiving Yards – 90, at Tampa Bay (12/31/23); Long Reception – 41, vs. Baltimore (11/7/22); TD Receptions – 2 (3x), last vs. Atlanta (12/18/22). Special Teams Tackles - 1, at Carolina (9/25/22).

83 TE J	uwan Joh	nson											
					Rec	eiving							
Date	Орр.	GP	ST	Rec	Yds	Avg.	Lg	TD					
9/10	TEN	Х	Х	3	36	12.0	27	0					
9/18	@CAR	X	X	2	13	6.5	8	0					
9/24	@GB	X	Х	2	12	6.0	7	0					
10/1	ТВ		Dre	ssed	but did	not p	lay						
10/8	@NE Inactive												
10/15	@HOU			I	nactive	!							
10/19	JAX			I	nactive	!							
10/29	@IND	X	Х	1	5	5.0	5	0					
11/5	CHI	X	Х	5	29	5.8	14	1					
11/12	@MIN	X	Х	1	3	3.0	3	0					
11/26	@ATL	X	Х	4	45	11.3	23	0					
12/3	DET	X	Х	0	0	0.0	0	0					
12/10	CAR	X		2	10	5.0	7	0					
12/17	NYG	X		2	28	14.0	23t	1					
12/21	@LAR	X	X	4	48	12.0	20	1					
12/31	@ТВ	Х	X	8	90	11.3	32	1					
2023 S	Season	12	10	34	319	9.4	27	4					
Career	Totals	49	28	93	1,025	11.0	42	15					

28 Lonnie Johnson Jr.

Pos.: CB Ht.: 6-2 Wt.: 213 Exp.: 5 College: Kentucky

Regular Season Career GP/GS: (68/19); 2023: (12/0)



2023 REVIEW: vs. Tennessee (9/10): Saw action on special teams in his Saints debut, recording one tackle. at Carolina (9/18): Saw action on special teams, recording one tackle. at Green Bay (9/24): Saw action on special teams and rotated in at safety. Recorded one assisted tackle, one pass defense, and an interception, the first of his Saints tenure. vs. Tampa Bay (10/1): Rotated in at safety and also saw action on special teams, recording one

pass defense. Left with a hamstring injury in the second quarter. at New England (10/8): Inactive (hamstring). at Houston (10/15): Inactive (hamstring). vs. Jacksonville (10/19): Saw action on special teams, finishing with a fumble recovery. at Indianapolis (10/29): Rotated in at FS and saw action on special teams. vs. Chicago (11/5): Saw action at S and on special teams. at Minnesota (11/12): Saw action at S and on special teams. Finished with one solo tackle. at Atlanta (11/26): Saw action at S and on special teams. Finished with one special teams tackle. vs. Detroit (12/3): Played in the secondary and on special teams. vs. Carolina (12/10): Saw action at S and on special teams. Recorded one solo tackle and two special teams tackles. vs. N.Y. Giants (12/17): Saw action at S and on special teams, recording one solo tackle. Injured his knee late in the fourth quarter and did not return. at L.A. Rams (12/21): Inactive (knee). at Tampa Bay (12/31): Inactive (knee).

ADDITIONAL STATS: Special Teams Tackles – (2019, 3); (2020, 6), (2021, 4), (2022, 2); (2023, 5); Total: 20; Special Teams Fumble Recoveries – (2023, 1); Total: 1.

CAREER HIGHS: Tackles – 11, vs. Cincinnati (12/27/20); Solo Tackles – 7 (2x), at Indianapolis (10/20/19) and at Indianapolis (12/20/20); Interceptions – 1 (4x), last at Green Bay (9/24/23); Long Interception Return – 32, at Buffalo (10/3/21); Passes Defensed – 2, at Kansas City (10/13/19); Special Teams Tackles – 2 (2x), last at Chicago (12/13/20); Special Teams Fumble Recoveries – 1, vs. Jacksonville (10/19/23).

28 CB Lonnie Johnson Jr.													
Date	Орр.	GP	ST	Solo	Ast	Total	Sac	k/Yds	INT.	/Yds	PD	FF	FR
9/10	TEN	Χ		0	0	0	0.0	0.0	0	0	0	0	0
9/18	@CAR	Χ		0	0	0	0.0	0.0	0	0	0	0	0
9/24	@GB	Χ		0	1	1	0.0	0.0	1	0	1	0	0
10/1	TB	Χ		0	0	0	0.0	0.0	0	0	1	0	0
10/8	@ NE							nactive)				
10/15	@HOU							nactive)				
10/19	JAX	Χ		0	0	0	0	0	0	0	0	0	0
10/29	@IND	Χ		0	0	0	0.0	0.0	0	0	0	0	0
11/5	CHI	Х		0	0	0	0.0	0.0	0	0	0	0	0
11/12	@MIN	Χ		1	0	1	0.0	0.0	0	0	0	0	0
11/26	@ATL	Χ		0	0	0	0.0	0.0	0	0	0	0	0
12/3	DET	Χ		0	0	0	0.0	0.0	0	0	0	0	0
12/10	CAR	Х		1	0	1	0.0	0.0	0	0	0	0	0
12/17	NYG	Χ		1	0	1	0.0	0.0	0	0	0	0	0
12/21	@LAR							nactive)				
12/31	@TB							nactive	•				
2023	Season	12	0	3	1	4	0.0	0.0	1	0	2	0	0
Saints	Career	12	0	3	1	4	0.0	0.0	1	0	2	0	0
Caree	r Totals	68	19	125	47	172	0.0	0.0	4	47	15	0	0

34 Tony Jones Jr.

Pos.: RB Ht.: 5-11 Wt.: 224 Exp.: 3 College: Notre Dame

Regular Season Career GP/GS: (22/6); 2023: (4/1)

£

2023 REVIEW: vs. Tennessee (9/10): Played at RB, rushing one time for five yards. at Carolina (9/18): Played at RB after a hamstring injury to Jamaal Williams, rushing 12 times for 34 yards with two TDs, the first two scores of his NFL career. at Green Bay (9/24): Signed off the practice squad to the active roster, (9/20). Made his first start of season, rushing eight times for 31 yards. He also had a career-best day as a pass catcher, hauling in four passes for 21 yards. vs. Tampa Bay (10/1): Rotated in at RB and saw action on special teams. Waived, (10/7).

ADDITIONAL STATS: Miscellaneous Tackles – (2023, 1); Total: 1.

CAREER HIGHS: Rushes – 16, vs. Buffalo (11/25/21); Rushing Yards – 50, vs. Green Bay (9/12/21); Long Rush – 19, at Green Bay (9/24/23); Rushing TDs – 2, at Carolina (9/18/23); Receptions – 4, at Green Bay (9/24/23); Receiving Yards – 21, at Green Bay (9/24/23); Long Reception – 19, at N.Y. Jets (12/12/21).

34 RB	34 RB Tony Jones Jr.													
					F	Rushing			Receiving					
Date	Орр.	GP	ST	Att	Yds	Avg.	Lg	TD	Rec	Yds	Avg.	Lg	TD	
9/10	TEN	X		1	5	5.0	5	0	0	0	0.0	0	0	
9/18	@CAR	Х		12	34	2.8	6	2	0	0	0.0	0	0	
9/24	@GB	Х	Х	8	31	3.9	19	0	4	21	5.3	10	0	
10/1	ТВ	X		0	0	0.0	0	0	0	0	0.0	0	0	
2023 8	2023 Season 4				70	3.3	19	2	4	21	5.3	10	0	
Saints Career 1		18	6	80	233	2.9	19	2	11	62	5.6	19	0	
Career Totals 22 6			6	88	249	2.8	19	2	14	80	5.7	19	0	

94 Cameron Jordan

Pos.: DE Ht.: 6-4 Wt.: 287 Exp.: 13 College: California

Regular Season Career GP/GS: (208/207); 2023: (16/16)

2023 REVIEW: vs. Tennessee (9/10): Started at LDE, recording five tackles (2 solo), a half sack, two pass defenses and a QB hurry, leading a defensive line that forced Titans QB Ryan Tannehill into a career-low 28.8 passer rating. at Carolina (9/18): Started at LDE and played in his 205th career game (regular season/postseason combined), moving him into a tie with P Thomas Morstead for second place on the team's games played list. Finished Monday night's contest with four tackles (one solo) along with a QB hurry. at Green Bay (9/24): Started at LDE. Sunday's contest marked Jordan's 206th game as a Saint (regular season/postseason combined), passing Morstead for sole possession of second place on the franchise's all-time games played list. Also made his 195th regular season appearance in Green Bay, putting him in a tie for third with Pro Football Hall of Fame LB Rickey Jackson for regular season games played by a Saint. vs. Tampa Bay (10/1): Started at LDE and registered four tackles (four solo) and a QB hit. Made his 196th regular season appearance, the most by a Saints defender and tied for second in franchise history with Pro Football Hall of Fame K Morten Andersen. at New England (10/8): Started at LDE, recording two tackles, a half sack, a QB hit, and a fumble recovery, his first of the 2023 campaign. Patriots QB Mac Jones is the 46^{th} player Jordan has dropped. Helped lead Saints defense to a 34-0 shutout win, surrendering only 156 total net yards. at Houston (10/15): Started at LDE, recording two tackles (one solo) with one stop for loss, reaching 750 career stops. vs. Jacksonville (10/19): Started at LDE, recording two assisted tackles and a pass breakup. at Indianapolis (10/29): Started at LDE in 200th career regular season game, becoming the second Saint in franchise history along with QB Drew Brees (228) to reach the milestone. Also became only the 57th defensive lineman to appear in 200 career regular season contests. Finished with five tackles (three solo). vs. Chicago (11/5): Started at LDE, finishing with seven tackles (three solo). Joined Drew Brees (228) as only the second Saint to start 200 career regular season games and only the 57th defensive lineman to appear in 200 contests. With his sack of Chicago QB Tyson Bagent, Jordan has sacked 47 different quarterbacks. at Minnesota (11/12): Started at LDE, recorded two solo tackles. at Atlanta (11/26): Stared at LDE, recording one tackle. Left game (shin) in fourth quarter and did not return. vs. Detroit (12/3): Started at LDE, finishing with two tackles (one solo) with a stop for loss. vs. Carolina (12/10): Started at LDE,



finishing with two solo tackles. vs. N.Y. Giants 12/17): Started at LDE. at L.A. Rams (12/21): Started at LDE and had one special teams snap, recording two tackles (one solo). at Tampa Bay (12/31): Started at LDE and had one special teams snap, finishing with one tackle.

ADDITIONAL STATS: Blocked Field Goals - (2015, 1); Total: 1.

CAREER HIGHS: Tackles – 13, vs. Washington (9/9/12); Sacks – 4, at Atlanta (11/28/19); Interceptions – 1 (2x), last vs. Detroit (10/15/17); Long Interception Return – 6, at Pittsburgh (11/30/14); Interception Return TDs – 1, vs. Detroit (10/15/17); Passes Defensed – 4, vs. N.Y. Jets (12/17/17); Forced Fumbles – 1 (15x), last at Philadelphia (1/1/23); Fumble Recoveries – 1 (11x), last at New England (10/8/23); Blocked Field Goals – 1, vs. Atlanta (1/3/16).

94 DE	94 DE Cameron Jordan												
Date	Орр.	GP	ST	Solo	Ast	Total	Sack	:/Yds	INT	/Yds	PD	FF	FR
9/10	TEN	Χ	Х	2	3	5	0.5	0.0	0	0	2	0	0
9/18	@CAR	Χ	Х	1	3	4	0.0	0.0	0	0	0	0	0
9/24	@GB	Χ	Χ	0	0	0	0.0	0.0	0	0	0	0	0
10/1	ТВ	Χ	Χ	3	1	4	0.0	0.0	0	0	0	0	0
10/8	@ NE	Χ	Х	0	2	2	0.5	4.0	0	0	0	0	1
10/15	@HOU	Χ	Х	1	1	2	0.0	0.0	0	0	0	0	0
10/19	JAX	Х	Х	0	2	2	0.0	0.0	0	0	1	0	0
10/29	@IND	Х	Х	3	2	5	0.0	0.0	0	0	0	0	0
11/5	CHI	Х	Х	3	4	7	1.0	4.0	0	0	0	0	0
11/12	@MIN	Х	Х	2	0	2	0.0	0.0	0	0	0	0	0
11/26	@ATL	Х	Х	0	1	1	0.0	0.0	0	0	0	0	0
12/3	DET	Х	Х	1	1	2	0.0	0.0	0	0	0	0	0
12/10	CAR	Х	Х	2	0	2	0.0	0.0	0	0	0	0	0
12/17	NYG	Х	Х	0	0	0	0.0	0.0	0	0	0	0	0
12/21	@LAR	Х	Х	1	1	2	0.0	0.0	0	0	0	0	0
12/31	@TB	Х	Х	0	1	1	0.0	0.0	0	0	0	0	0
2023	Season	16	16	19	22	41	2.0	8.0	0	0	3	0	1
Caree	er Totals	208	207	478	296	774	117.5	779.5	2	6	63	15	11

41 Alvin Kamara

Pos.: RB Ht.: 5-10 Wt.: 215 Exp.: 7 College: Tennessee

Regular Season Career GP/GS: (101/70); 2023: (13/12)

(10/1): Activated off the Suspension list, (9/25). Started at RB in his season debut, rushing 11 times for 51 yards and caught a team-high 13 passes for 33 yards. Moved past WR Quinn Early into tenth place in club record books in receiving yardage (3,786). at New England (10/8): Started at RB, rushing 22 times for 80 yards, a TD, and also caught three passes for 17 yards. With his rushing TD, Kamara became the Saints all-time leader with 73 career touchdowns, passing RB Deuce McCallister and joined RB Mark Ingram II as the second Saint in franchise history to record 50 rushing touchdowns. at Houston (10/15): Started at RB, rushing 19 times for 68 yards and caught seven passes for 36 yards. Became franchise's all-time all-purpose yardage (9,831) leader,

2023 REVIEW: vs. Tennessee (9/10): Placed on Reserve/Suspended by Commissioner, (9/3). vs. Tampa Bay

franchise history to record 50 rushing touchdowns. at Houston (10/15): Started at RB, rushing 19 times for 68 yards and caught seven passes for 36 yards. Became franchise's all-time all-purpose yardage (9,831) leader, surpassing WR Marques Colston. vs. Jacksonville (10/19): Started at RB, rushing 17 times for 62 yards and caught twelve passes for 91 yards, as well as a two-point conversion reception in the fourth quarter. With a 153 total yards from scrimmage effort, Kamara now has 45 games with at least 100 yards from scrimmage since entering the league in 2017, good for second in the NFL. For the first time in his career, Kamara has recorded



double-digit receptions in multiple contests in the same season, with 13 against Tampa Bay and 12 against Jacksonville. Additionally, Kamara's two-point conversion reception was the fifth of his career, making him the franchise leader in that category, passing RB Mark Ingram II. at Indianapolis (10/29): Started, rushing 17 times for 59 yards and a TD. Also caught four passes for 51 yards and a TD, racking up 110 all-purpose yards. After his first quarter touchdown reception, Kamara surpassed 10,000 all-purpose yards for his career, extending his club record, and became the ninth Saint in franchise history to record 4,000 career receiving yards. Kamara has also recorded eleven games with a rushing and receiving touchdown, moving into a tie with Pro Football Hall of Fame RB Jim Brown for fifth all-time in NFL history. vs. Chicago (11/5): Started, rushing nine times for 26 yards and caught four passes for 44 yards. at Minnesota (11/12): Started, finishing with nine rushes for 42 yards and caught seven passes for 33 yards. Converted both two-point attempts to help the Saints pull within one possession in the second half. With seven career successful two-point attempts, tied for first in NFL records with Pro Football Hall of Fame RB Marshall Faulk. at Atlanta (11/26): Started, finishing with 15 carries for 69 yards and four receptions for 50 yards. vs. Detroit (12/3): Started, finishing with 14 carries for 51 yards and 2 TDS, along with a team-high six receptions for 58 yards. Kamara's two rushing touchdowns set a new club career record (53), surpassing Ingram. Surpassed Colston to become team's leader in yards from scrimmage (9,807). vs. Carolina (12/10): Started, finishing with 12 carries for 56 yards and a TD and caught three passes for -11 yards. Kamara now has 493 career receptions, surpassing PFHOF RB Walter Payton for 18th all-time. vs. N.Y. Giants (12/17): Led the team in rushing, finishing with 16 carries for 66 yards and caught five passes for 44 yards. Kamara surpassed 1,000 yards from scrimmage for the season (1,076), becoming just the 16th RB in #NFL history to have 1,000+ scrimmage yds in each of their first 7 seasons. Eight of those RB's reaching the PFHOF. Kamara became only the second player in Saints history to record six seasons with at least 65 grabs. He joins Colston, who notched seven seasons with at least 65 receptions. at L.A. Rams (12/21): Started, rushing nine times for 19 yards and had five receptions for 16 yards in his 100th career NFL game. Kamara became the 63rd Saint to appear in 100 contests. Kamara also extended his career reception total to 503, becoming the 17th running back in NFL history with 500 catches. at Tampa Bay (12/31): Started, finishing with 10 carries for 45 yards and caught two passes for four yards. Kamara became first player in franchise history to accumulate 10,000 career yards from scrimmage (10,048). With two catches on the day, Now has 75 receptions in 2023, leading NFL running backs. This season is Kamara's fifth campaign with at least 75 receptions, moving him into a tie with Colston and Joe Horn for the most in franchise history. Kamara left the game in the third quarter with an ankle injury and did not return.

ADDITIONAL STATS: Kickoff Returns for Touchdowns – (2017, 1); Total: 1; Two-Point Conversions – (2017, 1), (2018, 3), (2023, 3); Total: 7.

CAREER HIGHS: Receptions – 15, at Atlanta (9/23/18); Receiving Yards – 139, vs. Green Bay (9/27/20); Long Reception – 54, vs. Seattle (10/9/22); Receiving TDs – 2 (2x), vs. Green Bay (9/27/20) and vs. Las Vegas (10/30/22); Rushes – 30, at Atlanta (1/9/22); Rushing Yards – 155, vs. Minnesota (12/25/20); Long Rush – 74, at L.A. Rams (11/26/17); Rushing TDs – 6-Tied NFL Record, vs. Minnesota (12/25/20); Total TDs – 6 - Tied NFL Record, vs. Minnesota (12/25/20); Punt Returns – 3 (4x), last at Washington (10/10/21); Punt Return Yards – 32, at Tampa Bay (11/17/19); Long Punt Return – 27, at Tampa Bay (11/17/19); Kickoff Returns – 4, at Tampa Bay (12/31/17); Kickoff Return Yards – 155, at Tampa Bay (12/31/17); Long Kickoff Return – 106t, at Tampa Bay (12/31/17); Total TDs – 6-Tied NFL Record, vs. Minnesota (12/25/20).

41 RB A	41 RB Alvin Kamara												
					Rushing Receiving								
Date	Орр.	GP	ST	Att	Yds	Avg.	Lg	TD	Rec	Yds	Avg.	Lg	TD
9/10	TEN		Reserve/Suspended by Commissioner										
9/18	@CAR		Reserve/Suspended by Commissioner										
9/24	@GB				Resei	rve/Su	spend	ded by	y Comr	nissione	r		
10/1	ТВ	Χ	Х	11	51	4.6	13	0	13	33	2.5	12	0
10/8	@NE	Χ	Х	22	80	3.6	10	1	3	17	5.7	12	0
10/15	@HOU	Χ	Х	19	68	3.6	13	0	7	36	5.1	15	0
10/19	JAX	Χ	Х	17	62	3.6	17	0	12	91	7.6	21	0
10/29	@IND	Χ	Х	17	59	3.5	16t	1	4	51	12.8	25	1
11/5	CHI	Χ	Х	9	26	2.9	13	0	4	44	11.0	17	0
11/12	@MIN	Χ	Х	9	42	4.7	9	0	7	33	4.7	13	0
11/26	@ATL	Χ	Х	15	69	4.6	16	0	4	50	12.5	20	0
12/3	DET	Χ	Х	14	51	3.6	16	2	6	58	9.7	13	0
12/10	CAR	Χ	Х	12	56	4.7	9t	1	3	-11	-3.7	5	0
12/17	NYG	Χ		16	66	4.1	15	0	5	44	8.8	17	0
12/21	@LAR	Χ	Χ	9	19	2.1	5	0	5	16	3.2	9	0
12/31	@ТВ	Χ	Χ	10	45	4.5	13	0	2	4	2.0	5	0
2023 5	Season	13	13 12 180 694 3.9 17 5 75 466 6.2 25									1	
Career	· Totals	101	70	1,315	5,829	4.4	74	54	505	4,219	8.4	54	23

18 Keith Kirkwood

Pos.: WR Ht.: 6-3 Wt.: 210 Exp.: 4 College: Temple

Regular Season Career GP/GS: (31/6); 2023: (13/4)



ADDITIONAL STATS: Special Teams Tackles – (2018, 1), (2023, 1); Total: 2.

CAREER HIGHS: Receptions – 3 (2x), last at N.Y. Giants (10/24/21); Receiving Yards – 45, at Cincinnati (11/18/18); Long Reception – 42, at Cincinnati (11/11/18); Receiving TDs – 1 (3x), last vs. N.Y. Giants (12/17/23); Special Teams Tackles – 1, at Cincinnati (11/18/18).



18 WR	18 WR Keith Kirkwood												
					Rec	eiving							
Date	Орр.	GP	ST	Rec	Yds	Avg.	Lg	TD					
9/10	TEN	Х		0	0	0.0	0	0					
9/18	@CAR	Х		0	0	0.0	0	0					
9/24	@GB	Х	Х	0	0	0.0	0	0					
10/1	ТВ	X	Х	0	0	0.0	0	0					
10/8	@NE	Х		1	1	1.0	1	0					
10/15	@HOU	Х		0	0	0.0	0	0					
10/19	JAX	Х		0	0	0.0	0	0					
10/29	@IND	Inactive											
11/5	CHI			I	nactive	!							
11/26	@ATL	Х		2	20	10.0	13	0					
12/3	DET	Х		0	0	0.0	0	0					
12/10	CAR	Х	Х	0	0	0.0	0	0					
12/17	NYG	Х	Х	1	7	7.0	7t	1					
12/21	@LAR	Х		1	9	9.0	9	0					
12/31	@ТВ	Х		0	0	0.0	0	0					
2023 8	eason	13	4	5	37	7.4	13	1					
Saints	Career	28	6	21	277	13.2	42	3					
Career	Totals	31	6	24	294	12.3	42	3					

92 Tanoh Kpassagnon

Pos.: DE Ht.: 6-7 Wt.: 289 Exp.: 7 College: Villanova

Regular Season Career GP/GS: (100/34); 2023: (16/0)

2023 REVIEW: vs. Tennessee (9/10): Rotated in along the defensive line and saw action on special teams. Finished with one solo tackle and two QB hurries. at Carolina (9/18): Rotated in along the defensive line and saw action on special teams. Finished Monday night contest with one tackle. at Green Bay (9/24): Rotated along the defensive line and saw action on special teams. vs. Tampa Bay (10/1): Rotated along the defensive line and saw action on special teams, at New England (10/8): Rotated along the defensive line and on special teams, recording two tackles (one solo), a half-sack, and a QB hit. at Houston (10/15): Rotated along the defensive line and saw time on special teams. vs. Jacksonville (10/19): Rotated along the defensive line and appeared on special teams. at Indianapolis (10/29): Rotated along the defensive line and saw action on special teams. Recorded one tackle and a pass breakup, his first of the 2023 season. vs. Chicago (11/5): Rotated along the defensive line and saw action on special teams, finishing with one tackle. at Minnesota (11/12): Rotated along the defensive line and on special teams, finishing with one solo tackle, one QB hit, and one pass breakup. at Atlanta (11/26): Rotated along the defensive line and on special teams. vs. Detroit (12/3): Rotated along the defensive line and on special teams, recording two tackles (one solo) with a stop for loss. vs. Carolina (12/10): Rotated along the defensive line and on special teams, finishing with two solo tackles. vs. N.Y. Giants (12/17): Rotated along the defensive line and played on special teams. Played his best game as a Saint, finishing with six tackles (tied a career-best five solo stops), three tackles for loss, four QB hits, and a career-high three sacks, his first multi-sack performance since the 2017 season as a member of the Kansas City Chiefs. at L.A. Rams (12/21): Rotated along the defensive line and saw action on special teams. at Tampa Bay (12/31): Rotated along the defensive line and saw action on special teams in his 100th career NFL game, recording one pass breakup.

ADDITIONAL STATS: Special Teams Tackles - (2017, 1); Total: 1; Blocked Field Goals - (2019, 1); Total: 1.



CAREER HIGHS: Tackles – 7, at Denver (12/31/17); Solo Tackles – 5 (2x), vs. N.Y. Giants (12/17/23) and vs. Baltimore (11/7/22); Sacks – 3, vs. N.Y. Giants (12/17/23); Passes Defensed – 1 (9x), last at Minnesota (11/12/23); Forced Fumbles – 1, at Oakland (11/29/18); Fumble Recoveries – 1, at Tennessee (11/10/19); Special Teams Tackles – 1, at N.Y. Jets (12/3/17).

92 DE	92 DE Tanoh Kpassagnon												
Date	Орр.	GP	ST	Solo	Ast	Total	Sac	k/Yds	INT.	/Yds	PD	FF	FR
9/10	TEN	Χ		1	0	1	0.0	0.0	0	0	0	0	0
9/18	@CAR	Χ		0	1	1	0.0	0.0	0	0	0	0	0
9/24	@GB	Χ		0	0	0	0.0	0.0	0	0	0	0	0
10/1	ТВ	Χ		0	0	0	0.0	0.0	0	0	0	0	0
10/8	@NE	Χ		1	1	2	0.5	4.0	0	0	0	0	0
10/15	@HOU	Χ		0	0	0	0.0	0.0	0	0	0	0	0
10/19	JAX	Χ		0	0	0	0.0	0.0	0	0	0	0	0
10/29	@IND	Χ		0	1	1	0.0	0.0	0	0	1	0	0
11/5	CHI	Χ		0	1	1	0.0	0.0	0	0	0	0	0
11/12	@MIN	Χ		1	0	1	0.0	0.0	0	0	1	0	0
11/26	@ATL	Х		0	0	0	0.0	0.0	0	0	0	0	0
12/3	DET	Χ		1	1	2	0.0	0.0	0	0	0	0	0
12/10	CAR	Χ		2	0	2	0.0	0.0	0	0	0	0	0
12/17	NYG	Χ		5	1	6	3.0	20.0	0	0	0	0	0
12/21	@LAR	Χ		0	0	0	0.0	0.0	0	0	0	0	0
12/31	@TB	Χ		0	0	0	0.0	0.0	0	0	1	0	0
2023	Season	16	0	11	6	17	3.5	24.0	0	0	3	0	0
Saints	Career	39	10	40	23	63	9.5	75.0	0	0	5	1	0
Caree	r Totals	100	34	91	46	137	16.5	142.0	0	0	10	2	1

62 Tommy Kraemer

Pos.: G Ht.: 6-6 Wt.: 316 Exp.: 3 College: Notre Dame

Regular Season Career GP/GS: (11/3); 2023: (2/0)

2023 REVIEW: at New England (10/8): Signed off practice squad to active roster, 10/7. Rotated in at LG and on special teams in Saints debut. Waived, 10/10. Re-signed to practice squad, 10/11. vs. Jacksonville (10/19): Signed off practice squad to active roster, 10/19. Appeared on special teams. Waived, 10/20. Re-signed to practice squad, 10/24.

23 Marshon Lattimore

Pos.: CB Ht.: 6-0 Wt.: 192 Exp.: 7 College: Ohio State

Regular Season Career GP/GS: (90/90); 2023: (10/10)

2023 REVIEW: vs. Tennessee (9/10): Started, recording two solo tackles, four passes defensed, and an interception, the 15th of his career to move into a tie for eighth in club record books. at Carolina (9/18): Started, recording five tackles (three solo) along with a pass breakup. at Green Bay (9/24): Started, recording seven tackles (four solo) and one pass defense. vs. Tampa Bay (10/1): Started, finishing with five solo tackles. at New England (10/8): Started, finishing with five tackles (four solo). Helped lead defense to a 34-0 shutout win, where they gave up only 111 net passing yards. at Houston (10/15): Started, recording a team-high six solo tackles with a stop for loss. vs. Jacksonville (10/19): Started, finished with two tackles (one solo) and a pass defense. at



Indianapolis (10/29): Started, finishing with a season-best nine solo tackles, one stop for loss, and a pass breakup. vs. Chicago (11/5): Started, finishing with three tackles (two solo). at Minnesota (11/12): Started, finished with four tackles (three solo). Left in the fourth quarter (right ankle). Placed on Injured Reserve, (11/25).

CAREER HIGHS: Tackles – 12, at Seattle (9/22/19); Solo Tackles – 10, at. Seattle (9/22/19); Interceptions – 1 (15x), last vs. Tennessee (9/10/23); Long Interception Return – 33, at Atlanta (12/7/17); Passes Defensed – 6, at Washington (10/10/21); Forced Fumbles – 1 (5x), last at Tampa Bay (11/29/18); Fumble Recoveries – 1 (5x), last at Tampa Bay (12/19/21).

23 CB	Marshon I	.attim	ore										
Date	Орр.	GP	ST	Solo	Ast	Total	Sac	k/Yds	INT	/Yds	PD	FF	FR
9/10	TEN	Χ	Х	2	0	2	0.0	0.0	1	0	4	0	0
9/18	@CAR	Χ	Х	3	2	5	0.0	0.0	0	0	1	0	0
9/24	@GB	Χ	Х	4	ფ	7	0.0	0.0	0	0	1	0	0
10/1	ТВ	Χ	Х	5	0	5	0.0	0.0	0	0	0	0	0
10/8	@ NE	Χ	Х	4	1	5	0.0	0.0	0	0	0	0	0
10/15	@HOU	Χ	Х	6	0	6	0.0	0.0	0	0	0	0	0
10/19	JAX	Χ	Х	1	1	2	0.0	0.0	0	0	1	0	0
10/29	@IND	Х	Х	9	0	9	0.0	0.0	0	0	1	0	0
11/5	CHI	Х	Х	2	1	3	0.0	0.0	0	0	0	0	0
11/12	@MIN	Χ	Х	3	1	4	0.0	0.0	0	0	0	0	0
11/26	@ATL						Rese	erve/Inj	ured				
12/3	DET						Rese	erve/lnj	ured				
12/10	CAR						Rese	erve/Inj	ured				
12/17	NYG						Rese	erve/Inj	ured				
12/21	@LAR						Rese	erve/Inj	ured				
12/31	@TB						Rese	erve/Inj	ured				
2023	Season	10	10	39	9	48	0.0	0.0	1	0	8	0	0
Caree	er Totals	90	90	304	71	375	0.0	0.0	15	145	86	5	5

54 Cory Littleton

Pos.: LB Ht.: 6-3 Wt.: 225 Exp.: 8 College: Washington

Regular Season Career GP/GS: (117/71); 2023: (7/0)

2023 REVIEW: Signed to practice squad, (11/2). vs. Chicago (11/5): Gameday practice squad elevation. Saw action on special teams. Signed off the practice squad by Houston, (11/8).

54 LB (Cory Little	ton											
Date	Орр.	GP	ST	Solo	Ast	Total	Sac	k/Yds	INT	/Yds	PD	FF	FR
11/5	CHI	Х		0	0	0	0.0	0.0	0	0	0	0	0
2023	Season	7	0	0	1	0	0.0	0.0	0	0	0	0	0
Saints	Career	1	0	0	1	1	0.0	0.0	0	0	0	0	0
Caree	r Totals	117	71	320	199	519	9.5	76.5	6	82	32	3	5



16 Jake Luton

Pos.: QB Ht.: 6-6 Wt.: 224 Exp.: 1 College: Oregon State



Regular Season Career GP/GS: (3/3); 2023: (0/0)

2023 REVIEW: vs. Tampa Bay (10/1): Signed off Carolina practice squad to active roster, (9/26). Inactive. at New England (10/8): Inactive. at Houston (10/15): Inactive. Waived, (10/16).

16 QB.	Jake Luton															
							Passing						F	Rushing		
Date	Орр.	GP	ST	Comp	Att	Pct.	Yards	TD	INT	Lg	Rating	Att	Yds	Avg.	Lg	TD
10/1	ТВ							Inactiv	e							
10/8	@NE							Inactiv	e e							
10/15	@HOU							Inactiv	e e							
2023	Season	0	0	0	0	#DIV/0!	0	0	0	0	0.0	0	0	#DIV/0!	0	0
Saints	s Career	0	0	0	0	#DIV/0!	0	0	0	73t	0.0	0	0	#DIV/0!	0	0
Caree	r Totals	3	3	60	110	54.5%	624	2	6	73t	54.5	1	13	13.0	13	0

32 Tyrann Mathieu

Pos.: S Ht.: 5-9 Wt.: 190 Exp.: 11 College: Louisiana State

€

Regular Season Career GP/GS: (162/153); 2023: (16/16)

2023 REVIEW: vs. Tennessee (9/10): Started at FS in the season opener and recorded five tackles (3 solo) to surpass 700 career stops. at Carolina (9/18): Started at FS and recorded five tackles (three solo) to help lead the Saints defense to hold Carolina to 17 points, marking the tenth consecutive game in which the defense held an opponent to less than 20 points, a franchise record. at Green Bay (9/24): Started at FS, recording four tackles (two solo) and one pass defense. vs. Tampa Bay (10/1): Started at FS in his 150th regular season appearance, finishing with five tackles (three solo). at New England (10/8): Started at FS, recording one tackle, defending one pass and had an interception returned 27 yards for a TD. Mathieu's pick-six was his first TD as a Saint and marked the second consecutive contest against the Patriots that the Saints have recorded an interception returned for a touchdown after Malcolm Jenkins did so in the last contest against the Patriots on Sept. 26, 2021. The last time the Saints defense accomplished this feat against was Tampa Bay, when Marcus Williams had a 55yard int return on Nov. 17, 2019 and Janoris Jenkins had a 36-yard return on Sept. 13, 2020. Helped lead the Saints defense to a 34-0 shutout win, while surrendering only 111 net passing yards. at Houston (10/15): Started at FS and recorded three tackles (two solo) with a pass defense. vs. Jacksonville (10/19): Started at FS and finished with three solo tackles. at Indianapolis (10/29): Started at FS, finishing with four tackles (one solo). vs. Chicago (11/5): Started at FS, recording six tackles (five solo) and a pass defense. at Minnesota (11/12): Started at FS, finishing with eight tackles (seven solo). at Atlanta (11/26): Started at FS, recording four tackles (three solo), one QB hit, two passes defensed, and two interceptions. Mathieu's two interceptions off QB Desmond Ridder marked the fourth time in his career that he has recorded multiple picks in a game, his last being in 2021 as a member of Kansas City, with this his first as a Saint. vs. Detroit (12/3): Started at FS, recording one tackle. vs. Carolina (12/10): Made his 150th career start at FS, finishing with six tackles (five solo) and a pass defense. vs. N.Y. Giants (12/17): Started at FS, recording three solo tackles. at L.A. Rams (12/21): Started at FS, finishing with a season-high nine tackles (six solo) with a pass defense. at Tampa Bay (12/31): Started at FS, finishing with five tackles (three solo).

MINI BIOS &

ADDITIONAL STATS: Special Teams Tackles – (2013, 1), (2017, 4); Total: 5.

CAREER HIGHS: Tackles – 13, at San Francisco (11/25/15); Solo Tackles – 11 (2x), at San Francisco (11/25/15) and vs. San Francisco (10/1/17); Tackles for Loss - 3, vs. Baltimore (10/26/15); Sacks - 1 (11x), last vs. Atlanta (12/18/22); Interceptions - 2 (4x), last at Atlanta (11/26/23); Interceptions Returned for Touchdowns - 1 (4x), last at New England (10/8/23); Passes Defensed – 3 (5x), last at Baltimore (9/19/21); Forced Fumbles – 1 (5x), last vs. Carolina (1/8/23); Fumble Recoveries - 1 (7x), last at Atlanta (9/11/22); Special Teams Tackles - 1 (5x), last at Seattle (12/31/17).

32 S T	yrann Mat	hieu											
Date	Орр.	GP	ST	Solo	Ast	Total	Sac	k/Yds	11	VT/Yds	PD	FF	FR
9/10	TEN	Χ	Χ	3	2	5	0.0	0.0	0	0	0	0	0
9/18	@CAR	Х	Χ	3	2	5	0.0	0.0	0	0	0	0	0
9/24	@GB	Χ	Χ	2	2	4	0.0	0.0	0	0	1	0	0
10/1	TB	Х	Χ	3	2	5	0.0	0.0	0	0	0	0	0
10/8	@ NE	Χ	Χ	0	1	1	0.0	0.0	1	27	1	0	0
10/15	@ HOU	Х	Χ	2	1	3	0.0	0.0	0	0	1	0	0
10/19	JAX	Х	Χ	3	0	3	0.0	0.0	0	0	0	0	0
10/29	@IND	Х	Χ	1	3	4	0.0	0.0	0	0	0	0	0
11/5	CHI	Х	Х	5	1	6	0.0	0.0	0	0	1	0	0
11/12	@MIN	Х	Χ	7	1	8	0.0	0.0	0	0	0	0	0
11/26	@ATL	Х	Χ	3	1	4	0.0	0.0	2	18	2	0	0
12/3	DET	Х	Χ	0	1	1	0.0	0.0	0	0	0	0	0
12/10	CAR	Χ	Χ	5	1	6	0.0	0.0	0	0	1	0	0
12/17	NYG	Χ	Χ	3	0	3	0.0	0.0	0	0	0	0	0
12/21	@LAR	Х	Χ	6	3	9	0.0	0.0	0	0	1	0	0
12/31	@TB	Х	Χ	3	2	5	0.0	0.0	0	0	0	0	0
2023	Season	16	16	49	23	72	0.0	0.0	3	45	8	0	0
Saints	s Career	33	33	113	50	163	1.0	0.0	6	89	16	1	1
Caree	r Totals	162	153	633	136	769	11.0	78.0	32	424	98	5	7

6 Marcus Maye

Regular Season Career GP/GS: (77/77); 2023: (7/7)

Pos.: S Ht.: 6-0 Wt.: 207 Exp.: 7 College: Florida



2023 REVIEW: vs. Tennessee (9/10): Started at SS, recording six tackles (five solo), one pass defense, and a crucial interception to stop the Titans offensive momentum. at Carolina (9/18): Started at SS and tied a teamhigh with seven tackles (team-high six solo) and a sack, helping lead Saints defense to hold Carolina to 17 points, marking the tenth consecutive game in which the defense held an opponent to less than 20 points, a franchise record. at Green Bay (9/24): Placed on Reserve/Suspended by Commissioner, (9/20). at Houston (10/15): Activated, (10/9). Started at SS and recorded four tackles (two solo). vs. Jacksonville (10/19): Started at SS, finishing with three tackles. at Indianapolis (10/29): Dressed but did not play (illness). vs. Chicago (11/5): Started at SS, finishing with three solo tackles, a pass breakup, and an interception. Helped lead Saints defense to force five turnovers for the first time since the 2020 finale at Carolina. at Minnesota (11/12): Started at SS, recording six solo tackles with one tackle for loss. at Atlanta (11/26): Started at SS, recording eight tackles (five solo) with two tackles for loss. vs. Detroit (12/3): Inactive (shoulder). Placed on Injured Reserve, (12/9).

MINI BIOS &

CAREER HIGHS: Tackles - 12, at New England (10/24/21); Solo Tackles - 8 (3x), last at Tampa Bay (12/5/22); Sacks – 2, at Buffalo (9/13/20); Tackles for Loss – 2 (3x), last at Atlanta (11/26/23); Interceptions – 1 (8x), last vs. Chicago (11/5/23); Passes Defensed – 2 (5x), last vs. Atlanta (12/18/22); Forced Fumbles – 1 (5x), last at Atlanta (9/11/22); Fumble Recoveries – 1, vs. Las Vegas (12/6/20).

6 S Ma	arcus Maye	е											
Date	Орр.	GP	ST	Solo	Ast	Total	Sac	k/Yds	INT	Yds	PD	FF	FR
9/10	TEN	Χ	Х	5	1	6	0.0	0.0	1	5	1	0	0
9/18	@CAR	Χ	Х	6	1	7	1.0	0.0	0	0	0	0	0
9/24	@GB				Res	erve/S	usper	nded by	/ Cor	nmis	sioner	-	-
10/1	TB				Res	erve/S	usper	nded by	/ Cor	nmis	sioner		
10/8	@NE				Res	erve/S	usper	nded by	/ Cor	nmis	sioner		
10/15	@HOU	Χ	Х	2	2	4	0.0	0.0	0	0	0	0	0
10/19	JAX	Χ	Х	0	3	3	0.0	0.0	0	0	0	0	0
10/29	@IND					Dre	essed	but did	not	play			
11/5	CHI	Χ	Х	3	0	3	0.0	0.0	1	0	1	0	0
11/12	@MIN	Χ	Х	6	0	6	0.0	0.0	0	0	0	0	0
11/26	@ATL	Χ	Х	5	თ	8	0.0	0.0	0	0	0	0	0
12/3	DET							nactive)				
12/10	CAR						Rese	erve/Inj	ured				
12/17	NYG						Rese	erve/lnj	ured				
12/21	@LAR						Rese	erve/Inj	ured				
12/31	@TB					•	Rese	erve/Inj	ured				
2023	Season	7	7	27	10	37	1.0	0.0	2	5	2	0	0
Saints	S Career	17	17	69	28	97	1.0	0.0	2	5	4	1	0
Caree	r Totals	77	77	290	115	405	4.5	19.0	8	153	28	5	1

78 Erik McCoy

Pos.: C/G Ht.: 6-4 Wt.: 315 Exp.: 5 College: Texas A&M

Regular Season Career GP/GS: (73/73); 2023: (16/16)

2023 REVIEW: vs. Tennessee (9/10): Started at C and played on special teams. at Carolina (9/18): Started at C and played on special teams, blocking for a rushing attack that gained 134 yards and two touchdowns. at Green Bay (9/24): Started at C and played on special teams. vs. Tampa Bay (10/1): Started at C. at New England (10/8): Started at C and played on special teams. at Houston (10/15): Started at C and played on special teams. vs. Jacksonville (10/19): Started at C and played on special teams. at Indianapolis (10/29): Started at C and played on special teams, blocking for a unit that gained a season-high 511 total net yards and 161 rushing yards. vs. Chicago (11/5): Started at C and played on special teams. at Minnesota (11/12): Started at C and played on special teams. at Atlanta (11/26): Started at C and played on special teams. vs. Detroit (12/3): Started at C and played on special teams. vs. Carolina (12/10): Started at C and played on special teams. vs. N.Y. Giants (12/17):

Started at C and played on special teams. at L.A. Rams (12/21): Started at C and played on special teams. at

ADDITIONAL STATS: Miscellaneous Tackles – (2023, 1); Total: 1.

Tampa Bay (12/31): Started at C and played on special teams.



33 Kirk Merritt

Pos.: RB Ht.: 6-1 Wt.: 214 Exp.: 1 College: Arkansas State

Regular Season Career GP/GS: (8/0); 2023: (1/0)

2023 REVIEW: vs. Tennessee (9/10): Saw action on special teams. at Carolina (9/18): Inactive. Waived, (9/19). Re-signed to the practice squad, (9/21). Practice Squad contract terminated, (9/26).

33 RB F	Kirk Meri	itt											
					F	Rushing				Rec	eiving		
Date	Opp.	GP	ST	Att	Yds	Avg.	Lg	TD	Rec	Yds	Avg.	Lg	TD
9/10	TEN	Χ		0	0	0.0	0	0	0	0	0.0	0	0
9/18	@CAR						Ina	ctive	9				
2023 S	Season	1	0	0	0	0.0	0	0	0	0	0.0	0	0
Saints	Career	5	0	0	0	0.0	0	0	0	0	0.0	0	0
Career	Totals	8	0	0	0	0.0	0	0	1	13	13.0	13	0

25 Kendre Miller

Pos.: RB Ht.: 6-0 Wt.: 220 Exp.: R College: TCU

Regular Season Career GP/GS: (7/0); 2023: (7/0)

2023 REVIEW: vs. Tennessee (9/10): Inactive (hamstring). at Carolina (9/18): Inactive (hamstring). at Green Bay (9/24): In NFL debut led team in rushing with nine attempts for 34 yards. Caught a pass for no gain. vs. Tampa Bay (10/1): Finished with one carry for three yards and a five-yard reception. at New England (10/8): Played at RB, rushing 12 times for 37 yards and tied for team-high in receptions with four catches for 53 yards. at Houston (10/15): Rushed twice for -1 yard and caught one pass for 13 yards. vs. Jacksonville (10/19): Rotated in at RB. at Indianapolis (10/29): Played at RB, rushing three times for 10 yards and caught one pass for nine yards. vs. Chicago (11/5): Rotated in at RB, rushing one time for no gain and caught one pass for 31 yards. Left the game in the fourth quarter with an ankle injury and did not return. at Minnesota (11/12): Inactive (ankle). at Atlanta (11/26): Inactive (ankle). vs. Detroit (12/3): Inactive (ankle). vs. Carolina (12/10): Inactive (ankle). vs. N.Y. Giants (12/17): Inactive (ankle). at L.A. Rams (12/21): Inactive (ankle). at Tampa Bay (12/31): Inactive (ankle).

CAREER HIGHS: Rushes – 12, at New England (10/8/23); Rushing Yards – 37, at New England (10/8/23); Long Rush – 10, at Green Bay (9/24/23); Receptions – 4, at New England (10/8/23); Receiving Yards – 53, at New England (10/8/23); Long Reception – 33, at New England (10/8/23).





25 RB K	Kendre M	liller											
					ı	Rushing				Rec	eiving		
Date	Орр.	GP	ST	Att	Yds	Avg.	Lg	TD	Rec	Yds	Avg.	Lg	TD
9/10	TEN						Inact	ive					
9/18	@CAR						Inact	ive					
9/24	@GB	Χ		9	34	3.8	10	0	1	0	0.0	0	0
10/1	TB	Χ		1	3	3.0	3	0	1	5	5.0	5	0
10/8	@NE	Х		12	37	3.1	8	0	4	53	13.3	33	0
10/15	@HOU	Χ		2	-1	-0.5	3	0	1	13	13.0	13	0
10/19	JAX	Х		0	0	0.0	0	0	0	0	0.0	0	0
10/29	@IND	Χ		3	10	3.3	7	0	1	9	9.0	9	0
11/5	СНІ	Х		1	0	0.0	0	0	1	31	31.0	31	0
11/12	@MIN						Inact	ive					
11/26	@ATL						Inact	ive					
12/3	DET						Inact	ive					
12/10	CAR						Inact	ive					
12/17	NYG						Inact	ive					
12/21	@LAR						Inact	ive					
12/31	@ТВ						Inact	ive					
2023 S	Season	7	0	28	83	3.0	10	0	9	111	12.3	33	0
Career	Totals	7	0	28	83	3.0	10	0	9	111	12.3	33	0

33 Jordan Mims

Pos.: RB Ht.: 6-0 Wt.: 205 Exp.: R College: Fresno State

Regular Season Career GP/GS: (1/0); 2023: (1/0)

2023 REVIEW: at Houston (10/15): Signed off the practice squad to the active roster, (10/14). Saw action on special teams and recorded one tackle. Waived, (10/19). Re-signed to the practice squad, (10/23).

ADDITIONAL STATS: Special Teams Tackles – (2023, 1); Total: 1.

33 RB	Jordan N	/lims												
					ı	Rushing	J			Rec	eiving			
Date	Орр.	GP	ST	Att	Yds									
10/15	@HOU	Х		0	0	0.0	0	0	0	0	0.0	0	0	
2023 5	Season	0	0	0	0.0	0	0	0	0	0.0	0	0		
Career	Totals	1	0	0	0	0.0	0	0	0	0	0.0	0	0	

87 Foster Moreau

Pos.: TE Ht.: 6-4 Wt.: 250 Exp.: 5 College: Louisiana State

Regular Season Career GP/GS: (75/43); 2023: (14/9)

2023 REVIEW: vs. Tennessee (9/10): Started. at Carolina (9/18): Started and caught two passes for 20 yards, his first receptions as a member of the Black and Gold. at Green Bay (9/24): Inactive (ankle). vs. Tampa Bay (10/1): Inactive (ankle). at New England (10/8): Started, catching one pass for a six-yard TD, his first as a Saint. at Houston (10/15): Rotated in at TE, finishing with four receptions for 33 yards. vs. Jacksonville (10/19): Started, recording three catches for 33 yards. at Indianapolis (10/29): Started. vs. Chicago (11/5): Rotated in on offense, finishing with one catch for a season-long 23 yards. at Minnesota (11/12): Rotated in on offense and on special



teams. at Atlanta (11/26): Rotated in on offense and special teams. vs. Detroit (12/3): Started and played on special teams, finishing with two catches for 27 yards. vs. Carolina (12/10): Started and played on special teams, finishing with two catches for eight yards. vs. N.Y. Giants (12/17): Started and played on special teams, finishing with three receptions for 13 yards. at L.A. Rams (12/21): Started and played on special teams, catching one pass for 13 yards. at Tampa Bay (12/31): Rotated in on offense and on special teams, catching one pass for 13 yards.

ADDITIONAL STATS: Special Teams Tackles - (2019, 3), (2020, 2), (2021, 2); Total: 7.

CAREER HIGHS: Receptions – 7, at Cleveland (12/20/21); Receiving Yards – 67, vs. Denver (12/26/21); Long Reception – 47t, vs. Indianapolis (12/13/20); Receiving TDs – 1 (13x), last at New England (10/8/23).

87 TE F	oster Mo	reau						
					Rec	eiving		
Date	Орр.	GP	ST	Rec	Yds	Avg.	Lg	TD
9/10	TEN	Х	Х	0	0	0.0	0	0
9/18	@CAR	X	Х	2	20	10.0	14	0
9/24	@GB			I	nactive	,		
10/1	ТВ			ı	nactive)		
10/8	@NE	X	Х	1	6	6.0	6t	1
10/15	@HOU	Х		4	33	8.3	17	0
10/19	JAX	X	Х	3	33	11.0	18	0
10/29	@IND	X	Х	0	0	0.0	0	0
11/5	CHI	X		1	23	23.0	23	0
11/12	@MIN	Х		0	0	0.0	0	0
11/26	@ATL	X		0	0	0.0	0	0
12/3	DET	X	Х	2	28	14.0	19	0
12/10	CAR	X	Х	2	8	4.0	7	0
12/17	NYG	X	Х	3	13	4.3	8	0
12/21	@LAR	Х	Х	1	13	13.0	13	0
12/31	@ТВ	Х		1	13	13.0	13	0
2023 5	Season	14	9	20	190	9.5	23	1
Saints	Career	14	9	20	190	9.5	23	1
Career	Totals	75	43	111	1,297	11.7	47t	13

54 P.J. Mustipher

Pos.: DT Ht.: 6-4 Wt.: 318 Exp.: R College: Penn State

Regular Season Career GP/GS: (2/0); 2023: (2/0)

2023 REVIEW: Signed off Denver practice squad to active roster, (12/9). vs. Carolina (12/10): Inactive. vs. N.Y. Giants (12/17): Made NFL debut, rotating at DT. at L.A. Rams (12/21): Rotated at DT. Finished with three tackles. at Tampa Bay (12/31): Rotated in at DT and on special teams, recording one solo tackle.

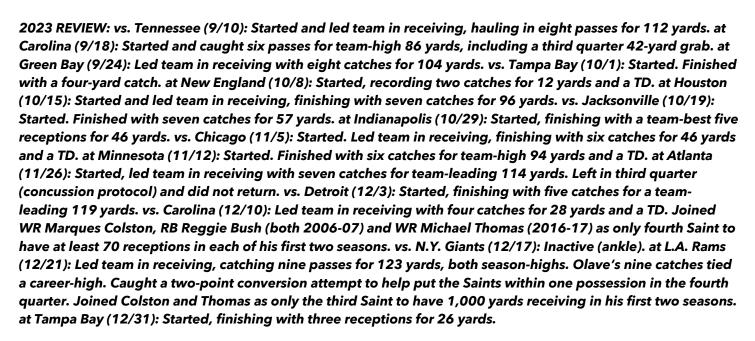




12 Chris Olave

Pos.: WR Ht.: 6-0 Wt.: 187 Exp.: 2 College: Ohio State

Regular Season Career GP/GS: (30/21); 2023: (15/12)



ADDITIONAL STATS: Two-Point Conversions – (2022, 1), (2023, 1); Total: 2.

CAREER HIGHS: Receptions – 9 (2x), last at L.A. Rams (12/21/23); Receiving Yards – 147, at Carolina (9/25/22); Long Reception – 53, vs. L.A. Rams (11/20/22); Receiving TDs – 1 (8x), last vs. Carolina (12/10/23).



3 MINI BIOS &

12 WR	Chris Ola	ve						
					Rec	eiving		
Date	Орр.	GP	ST	Rec	Yds	Avg.	Lg	TD
9/10	TEN	Х	Х	8	112	14.0	45	0
9/18	@CAR	X	Х	6	86	14.3	42	0
9/24	@GB	Χ		8	104	13.0	28	0
10/1	TB	Χ	Х	1	4	4.0	4	0
10/8	@NE	Х	Х	2	12	6.0	7	1
10/15	@HOU	X	Х	7	96	13.7	24	0
10/19	JAX	Х	Х	7	57	8.1	14	0
10/29	@IND	X	Х	5	46	9.2	15	0
11/5	CHI	Х	Х	6	46	7.7	14	1
11/12	@MIN	X	Х	6	94	15.7	26	1
11/26	@ATL	X	Х	7	114	16.3	51	0
12/3	DET	Х	Х	5	119	23.8	33	0
12/10	CAR	X		4	28	7.0	8	1
12/17	NYG			I	nactive)		
12/21	@LAR	Х		9	123	13.7	28	0
12/31	@ТВ	Χ	Х	3	26	8.7	14	0
2023 S	Season	15	12	84	1067	12.7	51	4
Career	Totals	30	21	156	2,109	13.5	53t	8

75 Andrus Peat

Pos.: G/T Ht.: 6-7 Wt.: 316 Exp.: 9 College: Stanford

Regular Season Career GP/GS: (110/101); 2023: (15/11)

2023 REVIEW: vs. Tennessee (9/10): Played on special teams. at Carolina (9/18): Saw action on offense and special teams. at Green Bay (9/24): Played along offensive line and on special teams. Shifted to LG in second quarter after Cesar Ruiz left game. vs. Tampa Bay (10/1): Made first start of 2023 campaign at LG. Left game in third quarter (concussion). at New England (10/8): Inactive (concussion). at Houston (10/15): Rotated in at LG and on special teams in 100th career NFL game. vs. Jacksonville (10/19): Started at LT for first time since 2018. at Indianapolis (10/29): Started at LT, blocking for a unit that gained a season-high 511 total net yards and 161 yards rushing. vs. Chicago (11/5): Started at LT. at Minnesota (11/12): Started at LT and played on special teams. at Atlanta (11/26): Started at LT and played on special teams. vs. Detroit (12/3): Started at LT and played on special teams. Left (hand) and returned. vs. Carolina (12/10): Started at LT and played on special teams. vs. N.Y. Giants (12/17): Started at LT and played on special teams. at L.A. Rams (12/21): Made his 100th career start, playing at LT and on special teams. at Tampa Bay (12/31): Started at LT and played on special teams.

70 Trevor Penning

Pos.: T Ht.: 6-7 Wt.: 325 Exp.: 2 College: Northern Iowa Regular Season Career GP/GS: (22/6); 2023: (16/5)



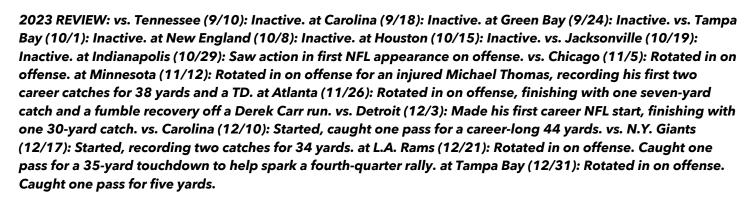
2023 REVIEW: vs. Tennessee (9/10): Started at LT. at Carolina (9/18): Started at LT. at Green Bay (9/24): Started at LT. vs. Tampa Bay (10/1): Started at LT. at New England (10/8): Started at LT. at Houston (10/15): Played at LT after James Hurst left in second quarter. vs. Jacksonville (10/19): Rotated at T in jumbo package and played on special teams. at Indianapolis (10/29): Rotated at T in jumbo package and played on special teams. vs. Chicago

(11/5): Played on special teams. at Minnesota (11/12): Rotated at T in jumbo package and played on special teams. at Atlanta (11/26): Played on special teams. vs. Detroit (12/3): Played on special teams. vs. Carolina (12/10): Played on special teams. vs. N.Y. Giants (12/17): Played on special teams. at L.A. Rams (12/21): Played on special teams. at Tampa Bay (12/31): Played on special teams.

17 A.T. Perry

Pos.: WR Ht.: 6-5 Wt.: 205 Exp.: R College: Wake Forest

Regular Season Career GP/GS: (9/3); 2023: (9/3)



ADDITIONAL STATS: Miscellaneous Fumble Recoveries - (2023, 1); Total: 1.

CAREER HIGHS: Receptions – 2, at Minnesota (11/12/23); Receiving Yards – 44, vs. Carolina (12/10/23); Long Reception – 44, vs. Carolina (12/20/23); Receiving TDs – 1 (2x), last at L.A. Rams (12/21/23).

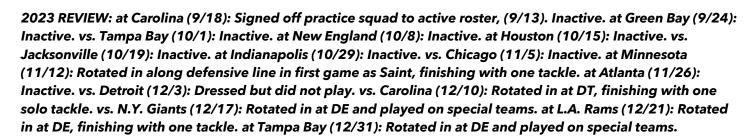
17 WR	A.T. Perr	у											
					Rec	eiving							
Date	Opp.	GP	ST	Rec	Yds	Avg.	Lg	TD					
9/10	TEN			ı	nactive)							
9/18	@CAR			I	nactive)							
9/24	@GB			I	nactive)							
10/1	ТВ			ı	nactive)							
10/8 @NE Inactive													
10/15 @HOU Inactive													
10/19	JAX	Inactive											
10/29	@IND	Х		0	0	0.0	0	0					
11/5	CHI	Х		0	0	0.0	0	0					
11/12	@MIN	Х		2	38	19.0	26	1					
11/26	@ATL	Х		1	7	7.0	7	0					
12/3	DET	Х	Х	1	30	30.0	30	0					
12/10	CAR	Х	Х	1	44	44.0	44	0					
12/17	NYG	Х	Х	2	34	17.0	18	0					
12/21	@LAR	Х		1	35	35.0	35t	1					
12/31	@ТВ	Х		1	5	5.0	5	0					
2023 5	eason	9	3	9	193	21.4	44	2					
Career	Totals	9	3	9	193	21.4	44	2					



91 Kyle Phillips

Pos.: DE Ht.: 6-4 Wt.: 277 Exp.: 4 College: Tennessee

Regular Season Career GP/GS: (34/8); 2023: (5/0)



CAREER HIGHS: Tackles – 7 (2x), vs. Dallas (10/13/19) and vs. New England (10/21/19); Solo Tackles – 4, vs. New England (10/21/19); Sacks – 1, vs. New York Jets (12/12/21); Passes Defensed – 1, at Philadelphia (10/6/19).

91 DE	Kyle Phillip	os											
Date	Орр.	GP	ST	Solo	Ast	Total	Sac	k/Yds	INT	Yds	PD	FF	FR
9/18	@CAR							nactive	•		,		
9/24	@GB							nactive	;				
10/1	TB							nactive	;				
10/8	@ NE							nactive	;				
10/15	@HOU							nactive	;				
10/19	JAX							nactive	;				
10/29	@IND							nactive	,				
11/5	CHI							nactive	;				
11/12	@MIN	Χ		0	1	1	0.0	0.0	0	0	0	0	0
11/26	@ATL							nactive	,				
12/3	DET					Dre	essed	but did	not	play			
12/10	CAR	Χ		1	0	1	0.0	0.0	0	0	0	0	0
12/17	NYG	Х		0	0	0	0.0	0.0	0	0	0	0	0
12/21	@LAR	Χ		0	1	1	0.0	0.0	0	0	0	0	0
12/31	@TB	Х		0	0	0	0.0	0.0	0	0	0	0	0
2023	Season	5	0	1	2	3	0.0	0.0	0	0	0	0	0
Saints	S Career	5	0	1	2	3	0.0	0.0	0	0	0	0	0
Caree	er Totals	34	8	35	33	68	2.5	14.0	0	0	1	0	0

54 Jason Pierre-Paul

Pos.: DE Ht.: 6-5 Wt.: 270 Exp.: 14 College: South Florida

Regular Season Career GP/GS: (180/150); 2023: (1/0)

2023 REVIEW: Signed to the practice squad, (11/16). at Atlanta (11/26): Gameday elevation from the practice squad. Made his Saints debut, finishing with two tackles (one solo). Signed to Miami active roster, (11/27).






54 DE J	ason Pierre	-Paul											
Date	Орр.	GP	ST	Solo	Ast	Total	Sac	k/Yds	INT	Yds	PD	FF	FR
11/26	@ATL	Χ		1	1	2	0.0	0.0	0	0	0	0	0
2023	Season	1	0	1	1	2	0.0	0.0	0	0	0	0	0
Saints	s Career	1	0	1	1	2	0.0	0.0	0	0	0	0	0
Caree	er Totals	180	150	448	174	622	94.5	638.5	5	70	66	21	10

46 Adam Prentice

Pos.: RB Ht.: 6-0 Wt.: 245 Exp.: 3 College: South Carolina





ADDITIONAL STATS: Miscellaneous Tackles – (2021, 1); Total: 1; Special Teams Tackles – (2021, 1); (2022, 3) (2023, 5); Total: 9.

CAREER HIGHS: Receptions – 1, (9x) last at Tampa Bay (12/31/23); Receiving Yards – 10, vs. Buffalo (11/25/21); Long Reception – 10, vs. Buffalo (11/25/21); Rushes – 2, at Cleveland (12/24/22); Rushing Yards – 7, at Tampa Bay (12/31/23); Long Rush – 7, vs. Tampa Bay (12/31/23); Yards From Scrimmage – 14, at Tampa Bay (12/31/23).



46 RB A	Adam Pre	ntice											
					F	Rushing				Rec	eiving		
Date	Орр.	GP	ST	Att	Yds	Avg.	Lg	TD	Rec	Yds	Avg.	Lg	TD
9/10	TEN	Χ		0	0	0.0	0	0	0	0	0.0	0	0
9/18	@CAR	Χ		0	0	0.0	0	0	0	0	0.0	0	0
9/24	@GB	Х	X	0	0	0.0	0	0	0	0	0.0	0	0
10/1	ТВ	Х		1	5	5.0	5	0	0	0	0.0	0	0
10/8	@NE	Х		0	0	0.0	0	0	0	0	0.0	0	0
10/15	@HOU					Res	erve/	Inju	ed				
10/19	JAX					Res	erve/	Injur	ed				
10/29	@IND					Res	erve/	Injur	ed				
11/5	CHI					Res	erve/	Inju	ed				
11/12	@MIN	Х		0	0	0.0	0	0	0	0	0.0	0	0
11/26	@ATL	Х		0	0	0.0	0	0	0	0	0.0	0	0
12/3	DET	Χ		0	0	0.0	0	0	0	0	0.0	0	0
12/10	CAR	Χ		0	0	0.0	0	0	0	0	0.0	0	0
12/17	NYG	Х		0	0	0.0	0	0	0	0	0.0	0	0
12/21	@LAR	Χ		0	0	0.0	0	0	0	0	0.0	0	0
12/31	@ТВ	Χ		1	7	7.0	7	0	1	7	7.0	7	0
2023 S	eason	12	1	2	12	6.0	5	0	1	7	7.0	0	0
Career	Totals	30	6	9	26	2.9	5	0	7	32	4.6	0	0

71 Ryan Ramcyzk

Pos.: T Ht.: 6-6 Wt.: 314 Exp.: 7 College: Wisconsin

Regular Season Career GP/GS: (101/101); 2023: (12/12)

2023 REVIEW: vs. Tennessee (9/10): Started at RT. at Carolina (9/18): Started at RT, blocking for a rushing attack that gained 134 yards and two TDs. at Green Bay (9/24): Started at RT. vs. Tampa Bay (10/1): Started at RT. at New England (10/8): Started at RT. at Houston (10/15): Started at RT. Left game at end of fourth quarter after being evaluated for a concussion. vs. Jacksonville (10/19): Inactive (concussion). at Indianapolis (10/29): Started at RT, blocking for a unit that gained a season-high 511 total net yards and 161 yards rushing. vs. Chicago (11/5): Started at RT. at Minnesota (11/12): Started at RT. at Atlanta (11/26): Started at RT. vs. Detroit (12/3): Made his 100th career NFL start at RT. vs. Carolina (12/10): Started at RT. vs. N.Y. Giants (12/17): Inactive (knee). at L.A. Rams (12/21): Inactive (knee). Placed on Injured Reserve, (12/30).

59 Monty Rice

Pos.: LB Ht.: 6-0 Wt.: 233 Exp.: 3 College: Georgia

Regular Season Career GP/GS: (35/10); 2023: (12/0)

2023 REVIEW: Awarded off waivers via Tennessee, (12/7). vs. Carolina (12/10): Inactive. vs. N.Y. Giants (12/17): Inactive. at L.A. Rams (12/21): Inactive. at Tampa Bay (12/31): Inactive.

ADDITIONAL STATS: Special Teams Tackles - (2022, 3), (2023, 5); Total: 8.

CAREER HIGHS: Tackles – 13, vs. Dallas (12/29/22); Solo Tackles – 8, vs. Dallas (12/29/22); Special Teams Tackles – 3, at Pittsburgh (11/2/23); Passes Defensed – 1 (2x), last at L.A. Chargers (12/18/22).

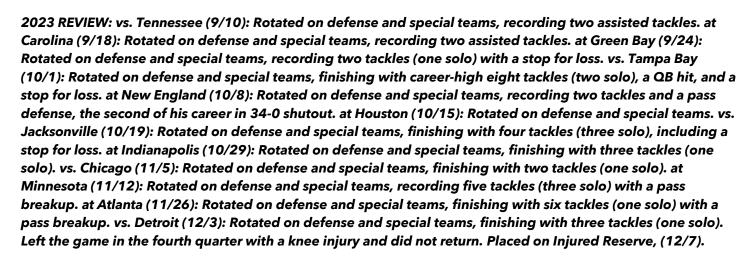


59 LB I	Monty Rice	e											
Date	Орр.	GP	ST	Solo	Ast	Total	Sac	k/Yds	INT.	/Yds	PD	FF	FR
12/10	CAR							nactive	9			-	
12/17	NYG							nactive	9				
12/21	@LAR							nactive	9				
12/31	@TB							nactive	9				
2023	Season	12	0	0	0	0	0.0	0.0	0	0	0	0	0
Saints	Career	0	0	0	0	0	0.0	0.0	0	0	0	0	0
Caree	r Totals	35	10	59	51	110	0.0	0.0	0	0	2	0	0

97 Malcolm Roach

Pos.: DL Ht.: 6-3 Wt.: 290 Exp.: 4 College: Texas

Regular Season Career GP/GS: (41/5); 2023: (12/0)



CAREER HIGHS: Tackles – 8, vs. Tampa Bay (10/1/23); Solo Tackles – 5, at Pittsburgh (11/13/22); Sacks – 1, at Pittsburgh (11/13/22); Interceptions – 1, at Carolina (9/19/21); Passes Defensed – 1 (4x), last at Atlanta (11/26/23).



MINI BIOS &

97 DL I	Malcolm R	loach											
Date	Орр.	GP	ST	Solo	Ast	Total	Sac	k/Yds	INT.	Yds	PD	FF	FR
9/10	TEN	Χ		0	2	2	0.0	0.0	0	0	0	0	0
9/18	@CAR	Χ		0	2	2	0.0	0.0	0	0	0	0	0
9/24	@GB	Χ		1	1	2	0.0	0.0	0	0	0	0	0
10/1	ТВ	Χ		2	6	8	0.0	0.0	0	0	0	0	0
10/8	@ NE	Χ		0	2	2	0.0	0.0	0	0	1	0	0
10/15	@HOU	Х		0	0	0	0.0	0.0	0	0	0	0	0
10/19	JAX	Χ		3	1	4	0.0	0.0	0	0	0	0	0
10/29	@IND	Χ		1	2	3	0.0	0.0	0	0	0	0	0
11/5	CH	Χ		1	1	2	0.0	0.0	0	0	0	0	0
11/12	@MIN	Χ		3	2	5	0.0	0.0	0	0	1	0	0
11/26	@ATL	Χ		1	5	6	0.0	0.0	0	0	1	0	0
12/3	DET	Χ		1	2	3	0.0	0.0	0	0	0	0	0
12/10	CAR					-	Rese	erve/Inj	ured			-	
12/17	NYG						Rese	erve/Inj	ured				
12/21	@LAR		•	•	·		Rese	erve/Inj	ured	•	•	•	·
12/31	@TB						Rese	erve/Inj	ured				
2023	Season	12	0	13	26	39	0.0	0.0	0	0	3	0	0
Caree	r Totals	41	5	38	53	91	1.0	3.0	1	5	4	0	0

51 Cesar Ruiz

Pos.: C/G Ht.: 6-4 Wt.: 316 Exp.: 4 College: Michigan

Regular Season Career GP/GS: (60/54); 2023: (14/14)

2023 REVIEW: vs. Tennessee (9/10): Started at RG. at Carolina (9/18): Started at RG. at Green Bay (9/24): Started at RG. Left the game in second quarter after suffering a concussion. vs. Tampa Bay (10/1): Inactive (concussion). at New England (10/8): Started at RG in his 50th career NFL game. at Houston (10/15): Started at RG and also saw action at RT after Ryan Ramczyk exited (concussion). vs. Jacksonville (10/19): Started at RG. at Indianapolis (10/29): Started at RG, blocking for a unit that gained a season-high 511 total net yards and 161 yards rushing. vs. Chicago (11/5): Started at RG. at Minnesota (11/12): Started at RG. at Atlanta (11/26): Made his 50th career start at RG. vs. Detroit (12/3): Started at RG. vs. Carolina (12/10): Started at RG. vs. N.Y. Giants (12/17): Started at RG and played on special teams. at L.A. Rams (12/21): Started at RG and played on special teams. at Tampa Bay (12/31): Started at RG and played on special teams.

64 Nick Saldiveri

Pos.: OL Ht.: 6-6 Wt.: 316 Exp.: R College: Old Dominion

Regular Season Career GP/GS: (4/0); 2023: (4/0)



2023 REVIEW: vs. Tennessee (9/10): Inactive. at Carolina (9/18): Inactive. at Green Bay (9/24): Inactive. vs. Tampa Bay (10/1): Made his NFL debut, appearing on special teams. at New England (10/8): Appeared on offense for the first time at T in the jumbo package and rotated in on special teams. at Houston (10/15): Played at RG late in the fourth quarter and also saw action on special teams. vs. Jacksonville (10/19): Rotated in at T in the jumbo package and also saw action on special teams. at Indianapolis (10/29): Dressed but did not play. vs. Chicago (11/5): Inactive. at Minnesota (11/12): Inactive. at Atlanta (11/26): Inactive. vs. Detroit (12/3): Inactive. Placed on Injured Reserve (shoulder), (12/9).

99 Khalen Saunders

Pos.: DT Ht.: 6-0 Wt.: 324 Exp.: 5 College: Western Illinois



Regular Season Career GP/GS: (54/21); 2023: (16/16)

2023 REVIEW: vs. Tennessee (9/10): Started at DT in his Saints debut and recorded one solo tackle. at Carolina (9/18): Started at DT and recorded four tackles (three solo). at Green Bay (9/24): Started at DT, recording four tackles and a QB hurry. vs. Tampa Bay (10/1): Started at DT, recording five assisted tackles. at New England (10/8): Started at DT, recording two tackles (1 solo). Helped lead the Saints defense to a 34-0 shutout where they gave up only 45 rushing yards on 18 attempts (2.5 avg.). at Houston (10/15): Started at DT and recorded five tackles (three solo). vs. Jacksonville (10/19): Started at DT and saw action at FB on offense in the red zone package. Finished with one solo tackle. at Indianapolis (10/29): Started at DT and saw action at FB on offense in the goal line package. Paved the way for a key fourth-quarter TD run by Taysom Hill. vs. Chicago (11/5): Started at DT and saw action at FB on offense in the goal line package. Finished with five tackles (two solo), tying a season-high. at Minnesota (11/12): Started at DT, finishing with two solo tackles, a QB hit, and a tackle for loss. at Atlanta (11/26): Started at DT, recording five tackles (two solo). vs. Detroit (12/3): Started at DT and rotated in at FB in his 50th career NFL appearance, finishing with four tackles (one solo). vs. Carolina (12/10): Started at DT, finishing with five tackles (two solo). vs. N.Y. Giants (12/17): Started at DT, recording three tackles (two solo) and a pass breakup, his first as a Saint. at L.A. Rams (12/21): Started at DT, finishing with four tackles (two solo).

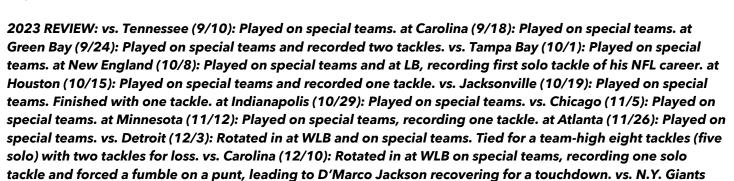
CAREER-HIGHS: Tackles -8, at Indianapolis (9/5/22); Solo Tackles -3 (4x), last vs. Carolina (12/10/23); Sacks -1 (4x), last vs. Denver (1/1/23); Interceptions -0; Passes Defensed -1 (3x), last vs. N.Y. Giants (12/17/23).

99 DT	Khalen Sa	under	s										
Date	Орр.	GP	ST	Solo	Ast	Total	Sac	k/Yds	INT.	Yds	PD	FF	FR
9/10	TEN	Χ	Χ	1	0	1	0.0	0.0	0	0	0	0	0
9/18	@CAR	Χ	Χ	3	1	4	0.0	0.0	0	0	0	0	0
9/24	@GB	Χ	Χ	0	4	4	0.0	0.0	0	0	0	0	0
10/1	TB	Χ	Χ	0	5	5	0.0	0.0	0	0	0	0	0
10/8	@ NE	Χ	Χ	1	1	2	0.0	0.0	0	0	0	0	0
10/15	@HOU	Х	Χ	3	2	5	0.0	0.0	0	0	0	0	0
10/19	JAX	Х	Х	1	0	1	0.0	0.0	0	0	0	0	0
10/29	@IND	Х	Χ	0	0	0	0.0	0.0	0	0	0	0	0
11/5	CHI	Х	Χ	2	3	5	0.0	0.0	0	0	0	0	0
11/12	@MIN	Х	Χ	2	0	2	0.0	0.0	0	0	0	0	0
11/26	@ATL	Х	Х	2	3	5	0.0	0.0	0	0	0	0	0
12/3	DET	Х	Х	1	3	4	0.0	0.0	0	0	0	0	0
12/10	CAR	Х	Х	2	3	5	0.0	0.0	0	0	0	0	0
12/17	NYG	Х	Х	2	1	3	0.0	0.0	0	0	1	0	0
12/21	@LAR	Х	Х	2	2	4	0.0	0.0	0	0	0	0	0
12/31	@TB	Х	Χ	2	2	4	0.0	0.0	0	0	0	0	0
2023	Season	16	16	24	30	54	0.0	0.0	0	0	1	0	0
Saints	S Career	16	16	24	30	54	0.0	0.0	0	0	1	0	0
Caree	r Totals	54	21	64	71	135	4.5	22.5	0	0	3	0	0

45 Nephi Sewell

Pos.: LB Ht.: 6-0 Wt.: 228 Exp.: 1 College: Utah

Regular Season Career GP/GS: (20/0); 2023: (16/0)



ADDITIONAL STATS: Special Teams Tackles – (2023, 5); Total: 5; Special Teams Forced Fumbles – (2023, 1); Total: 1.

(12/17): Played on special teams. at L.A. Rams (12/21): Rotated in at WLB and on special teams. at Tampa Bay

(12/31): Played on defense and special teams. Left game in second quarter (knee) and did not return.

CAREER HIGHS: Tackles -8, vs. Detroit (12/3/23); Solo Tackles -5, vs. Detroit (12/3/23); Tackles for Loss -2, vs. Detroit (12/3/23); Special Teams Tackles -2, at Green Bay (9/24/22).

45 LB	Nephi Sew	rell											
Date	Орр.	GP	ST	Solo	Ast	Total	Sac	k/Yds	INT.	/Yds	PD	FF	FR
9/10	TEN	Χ		0	0	0	0.0	0.0	0	0	0	0	0
9/18	@CAR	Χ		0	0	0	0.0	0.0	0	0	0	0	0
9/24	@GB	Χ		0	0	0	0.0	0.0	0	0	0	0	0
10/1	ТВ	Χ		0	0	0	0.0	0.0	0	0	0	0	0
10/8	@ NE	Χ		1	0	1	0.0	0.0	0	0	0	0	0
10/15	@ HOU	Χ		0	0	0	0.0	0.0	0	0	0	0	0
10/19	JAX	Χ		0	0	0	0.0	0.0	0	0	0	0	0
10/29	@IND	Х		0	0	0	0.0	0.0	0	0	0	0	0
11/5	CHI	Χ		0	0	0	0.0	0.0	0	0	0	0	0
11/12	@MIN	Х		0	0	0	0.0	0.0	0	0	0	0	0
11/26	@ATL	Χ		0	0	0	0.0	0.0	0	0	0	0	0
12/3	DET	Χ		5	3	8	0.0	0.0	0	0	0	0	0
12/10	CAR	Х		1	0	1	0.0	0.0	0	0	0	0	0
12/17	NYG	Х		0	0	0	0.0	0.0	0	0	0	0	0
12/21	@LAR	Х		0	0	0	0.0	0.0	0	0	0	0	0
12/31	@TB	Х		0	0	0	0.0	0.0	0	0	0	0	0
2023	Season	16	0	7	3	10	0.0	0.0	0	0	0	0	0
Caree	r Totals	20	0	7	3	10	0.0	0.0	0	0	0	0	0



22 Rashid Shaheed

Pos.: WR Ht.: 6-0 Wt.: 180 Exp.: 2 College: Weber State

Regular Season Career GP/GS: (26/13); 2023: (14/7)



2023 REVIEW: vs. Tennessee (9/10): Rotated in at WR and handled return duties. Caught five passes for 89 yards with a TD, rushed two times for 11 yards, returned two punts for six yards and five kickoffs for 110 yards for career-high 216 all-purpose yards. at Carolina (9/18): Rotated in at WR and handled return duties, catching four passes for 63 yards, returning two kicks for 47 yards and returning a punt for 16 yards. at Green Bay (9/24): Started and handled return duties. Rushed once for no gain, returned two kicks for 32 yards, and returned one punt for a 76-yard touchdown. Shaheed's punt return TD was the first by a Saint since a 53-yard return by Deonte Harty at Seattle in 2019. Shaheed's punt return was also the third longest in franchise history behind Michael Lewis (Oct. 13, 2002 at Washington) and Tyrone Hughes (Dec. 26, 1993 at Philadelphia), who are tied for the franchise lead with 83-yard TD returns. vs. Tampa Bay (10/1): Rotated at WR and handled return duties. Caught three passes for 33 yards, returned two kicks for 39 yards, and two punts for 45 yards, including a 29yard run back. at New England (10/8): Rotated in at WR and handled return duties. Finished with two catches for 28 yards, returned three punts for 22 yards, and had a 18-yard kickoff return. at Houston (10/15): Started and handled return duties. Finished with two catches for 85 yards, including a 51-yard TD, along with a career-high two carries for 18 yards and one 19-yard kick return. Led Saints with 122 all-purpose yards. vs. Jacksonville (10/19): Rotated in at WR and handled return duties. Caught four passes for 28 yards and rushed once for four yards. at Indianapolis (10/29): Had best offensive performance of career, recording three catches for 153 yards and a TD, with all catches going for over 40 yards. Became the third Saint ever to record over 150 receiving yards on just three receptions, joining WR's Keith Poole and Eric Martin, his 51.0 yards per catch average third in club history. Returned four punts for 46 yards for a total of 199 all-purpose yards. vs. Chicago (11/5): Started and handled return duties. Recorded three receptions for 22 yards, returned two punts 20 yards and brought back a kickoff for 24 yards. at Minnesota (11/12): Started and handled return duties. Finished with five receptions for 24 yards, returned two punts for 22 yards, and returned two kickoffs for 54 yards. at Atlanta (11/26): Started and handled return duties. Finished with two receptions for nine yards and had one six-yard punt return. Left in second quarter (leg) and did not return. vs. Detroit (12/3): Inactive (quad). vs. Carolina (12/10): Inactive (quad). vs. N.Y. Giants (12/17): Rotated in at WR and handled the punt return duties in his first game back from injury. Finished with three catches for 36 yards and returned three punts for 35 yards. at L.A. Rams (12/21): Started and handled return duties, catching five passes for 70 yards with a TD. Shaheed's 45-yard TD reception was his 5th reception of 40+ air yards this season, which leads the NFL and is the most by a Saints receiver since ESPN began tracking air yards in 2006. Also carried once for four yards and had three punt returns for 35 yards. at Tampa Bay (12/31): Started and handled return duties, finishing with two receptions for 14 yards, two punt returns for 27 yards, and two kickoff returns for 41 yards.

ADDITIONAL STATS: Punt Returns TDs - (2023, 1); Total: 1.

CAREER HIGHS: Receptions – 6, vs. Philadelphia (1/1/23); Receiving Yards – 153, at Indianapolis (10/29/23); Long Reception – 68t, vs. Atlanta (12/18/22); Receiving TDs – 1 (5x), last at Indianapolis (10/29/23); Rushing Attempts – 2, at Houston (10/15/23), Rushing Yards – 44, vs. Cincinnati (10/16/22); Punt Returns – 4 (2x), last at Indianapolis (10/29/23); Punt Return Yards – 76, at Green Bay (9/24/23); Long Punt Return – 76t, at Green Bay (9/24/23); Kickoff Returns – 4, at Pittsburgh (11/13/22);

Long Kickoff Return – 31, at Pittsburgh (11/13/22); All-Purpose Yards (Rushing, Receiving, Kickoff Return, Punt Return) – 216, vs. Tennessee (9/10/23).

22 WR	Rashid Sh	aheed																					
						Rushing				Rec	eiving				Punt	Return	ıs			Kicko	ff Retu	ırns	
Date	Орр.	GP	ST	Att	Yds	Avg.	Lg	TD	Rec	Yds	Avg.	Lg	TD	Ret	Yds	Avg.	Lg	TD	Ret	Yds	Avg.	Lg	TD
9/10	TEN	Х		2	11	5.5	6	0	5	89	17.8	41	1	2	6	3.0	6	0	5	110	22.0	27	0
	@CAR	Х		0	0	0.0	0	0	4	63	15.8	45	0	1	16	16.0	16	0	2	47	23.5	25	0
9/24	@GB	Х	Х	1	0	0.0	0	0	0	0	0.0	0	0	1	76	76.0	76t	1	2	32	16.0	17	0
10/1	ТВ	Х		0	0	0.0	0	0	3	33	11.0	12	0	2	45	22.5	29	0	2	39	19.5	22	0
	@NE	Х	Χ	0	0	0.0	0	0	2	28	14.0	25	0	3	22	7.3	12	0	1	18	18.0	18	0
10/15	@HOU	X	Χ	2	18	9.0	12	0	2	85	42.5	51	1	0	0	0.0	0	0	1	19	19.0	19	0
10/19	JAX	X		1	4	4.0	4	0	4	28	7.0	12	0	0	0	0.0	0	0	0	0	0.0	0	0
10/29	@IND	X		0	0	0.0	0	0	3	153	51.0	58t	1	4	46	11.5	15	0	0	0	0.0	0	0
11/5	CHI	Х	Х	0	0	0.0	0	0	3	22	7.3	12	0	2	20	10.0	14	0	1	24	24.0	24	0
11/12	@MIN	Х		0	0	0.0	0	0	5	24	4.8	15	0	2	22	11.0	12	0	2	54	27.0	28	0
11/26	@ATL	Х	Χ	0	0	0.0	0	0	2	9	4.5	5	0	1	6	6.0	6	0	0	0	0.0	0	0
12/3	DET											Ina	ctiv	Э									
12/10	CAR											Ina	ctiv	Э									
12/17	NYG	X		0	0	0.0	0	0	3	36	12.0	19	0	3	35	11.7	14	0	0	0	0.0	0	0
12/21	@LAR	X	Χ	1	4	4.0	4	0	5	70	14.0	45t	1	0	0	0.0	0	0	0	0	0.0	0	0
12/31	@TB	X	X	0	0	0.0	0	0	2	14	7.0	9	0	2	27	13.5	16	0	2	41	20.5	27	0
2023	Season	14	7	7	37	5.3	12	0	43	654	15.2	58t	4	23	321	14.0	76t	1	18	384	21.3	28	0
Caree	r Totals	26	13	11	94	8.5	44t	1	71	1,142	16.1	68t	6	43	514	12.0	76t	1	32	704	22.0	31	0

93 Nathan Shepherd

Pos.: DT Ht.: 6-4 Wt.: 315 Exp.: 6 College: Fort Hayes State

Regular Season Career GP/GS: (89/28); 2023: (16/16)

2023 REVIEW: vs. Tennessee (9/10): Started. at Carolina (9/18): Started, recording two tackles, two QB hurries, a stop for loss, and a sack. at Green Bay (9/24): Started, recording one tackle. vs. Tampa Bay (10/1): Started, recording four tackles (one solo). at New England (10/8): Started, recording two tackles (one solo). at Houston (10/15): Started. Finished with four tackles (one solo). vs. Jacksonville (10/19): Started. Recorded a solo tackle. at Indianapolis (10/29): Started, finishing with three tackles, and a half-sack. vs. Chicago (11/5): Started, finishing with five tackles (three solo). at Minnesota (11/12): Started, finishing with three tackles (two solo). at Atlanta (11/26): Started, finishing with two tackles (one solo). vs. Detroit (12/3): Started, finished with five tackles (two solo). vs. Carolina (12/10): Started, recording a career-high seven tackles (career-high four solo), a half-sack, and a QB hit. vs. N.Y. Giants (12/17): Started, finishing with three solo tackles. at L.A. Rams (12/21): Started, recording four tackles (two solo). at Tampa Bay (12/31): Started and had one special teams snap, finishing with one solo tackle, including one stop for loss.

CAREER HIGHS: Tackles – 7, vs. Carolina (12/10/23); Solo Tackles – 4, vs. Carolina (12/10/23); Tackles for Loss – 3, vs. N.Y. Giants (11/10/19); Sacks – 1 (6x), last at Carolina (9/18/23).



93 DT	Nathan Sh	ephe	r d										
Date	Орр.	GP	ST	Solo	Ast	Total	Sac	k/Yds	INT.	Yds	PD	FF	FR
9/10	TEN	Χ	Χ	0	0	0	0.0	0.0	0	0	0	0	0
9/18	@CAR	Χ	Χ	1	1	2	1.0	6.0	0	0	0	0	0
9/24	@GB	Χ	Χ	0	1	1	0.0	0.0	0	0	0	0	0
10/1	ТВ	Χ	Χ	1	3	4	0.0	0.0	0	0	0	0	0
10/8	@ NE	Χ	Χ	1	1	2	0.0	0.0	0	0	0	0	0
10/15	@HOU	Х	Х	1	3	4	0.0	0.0	0	0	0	0	0
10/19	JAX	Χ	Χ	1	0	1	0.0	0.0	0	0	0	0	0
10/29	@IND	Χ	Х	0	3	3	0.5	1.5	0	0	0	0	0
11/5	CHI	Χ	Χ	3	2	5	0.0	0.0	0	0	0	0	0
11/12	@MIN	Χ	Χ	2	1	3	0.0	0.0	0	0	0	0	0
11/26	@ATL	Χ	Х	1	1	2	0.0	0.0	0	0	0	0	0
12/3	DET	Χ	Χ	2	3	5	0.0	0.0	0	0	0	0	0
12/10	CAR	Χ	Χ	4	3	7	0.5	5.5	0	0	0	0	0
12/17	NYG	Χ	Х	3	0	3	0.0	0.0	0	0	0	0	0
12/21	@LAR	Χ	Χ	2	2	4	0.0	0.0	0	0	0	0	0
12/31	@TB	Χ	Χ	1	0	1	0.0	0.0	0	0	0	0	0
2023	Season	16	16	23	24	47	2.0	13.0	0	0	0	0	0
Saints	Career	16	16	23	24	47	2.0	13.0	0	0	0	0	0
Caree	r Totals	89	28	75	76	151	8.0	68.0	0	0	0	0	0

54 Jaylon Smith

Pos.: LB Ht.: 6-2 Wt.: 240 Exp.: 7 College: Notre Dame

Regular Season Career GP/GS: (87/69); 2023: (0/0)

2023 REVIEW: Signed to the practice squad, (8/30). vs. Jacksonville (10/19): Gameday elevation from the practice squad. Dressed but did not play. Signed off the practice squad to Raiders active roster, (11/2).

54 LB Jaylon S	mith											
Date Opp.	GP	ST	Solo	Ast	Total	Sac	k/Yds	INT.	Yds	PD	FF	FR
10/19 JAX					Dre	essed	but dic	not	play			
2023 Season	0	0	0	0	0	0.0	0.0	0	0	0	0	0
Saints Career	0	0	0	0	0	0.0	0.0	0	0	0	0	0
Career Totals	87	69	376	248	624	11.0	67.5	2	43	21	6	6

26 Daniel Sorensen

Pos.: S Ht.: 6-1 Wt.: 208 Exp.: 10 College: BYU

Regular Season Career GP/GS: (130/41); 2023: (2/0)

2023 REVIEW: Signed to practice squad, 9/27. at New England (10/8): Practice squad elevation. Rotated on special teams. at Houston (10/15): Practice squad elevation. Played on special teams. Practice squad contract terminated, 12/5.



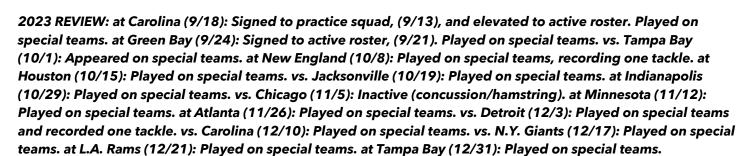


26 S D	aniel Sor	ensen											
Date	Орр.	GP	ST	Solo	Ast	Total	Sac	k/Yds	INT.	Yds	PD	H	FR
10/8	@ NE	Х		0	0	0	0.0	0.0	0	0	0	0	0
10/15	@ HOU	Х		0	0	0	0.0	0.0	0	0	0	0	0
2023	Season	2	0	0	0	0	0.0	0.0	0	0	0	0	0
Saints	Career	19	2	10	7	17	0.0	0.0	2	50	3	0	0
Caree	r Totals	130	41	298	97	395	4.5	38.0	14	303	36	4	4

42 Ty Summers

Pos.: LB Ht.: 6-1 Wt.: 241 Exp.: 5 College: TCU

Regular Season Career GP/GS: (66/1); 2023: (14/0)



ADDITIONAL STATS: Special Teams Tackles - (2019, 4), (2020, 12), (2021, 5), (2022, 6), (2023, 2); Total: 29.

CAREER HIGHS: Tackles – 9, at New Orleans (9/27/20); Solo Tackles – 6 (2x), at New Orleans (9/27/20) and at Atlanta (10/5/20); Special Teams Tackles – 3, vs. Carolina (12/19/20); Passes Defensed – 1, vs. Tennessee (12/27/20); Fumble Recoveries – 1, at Arizona (10/28/21).

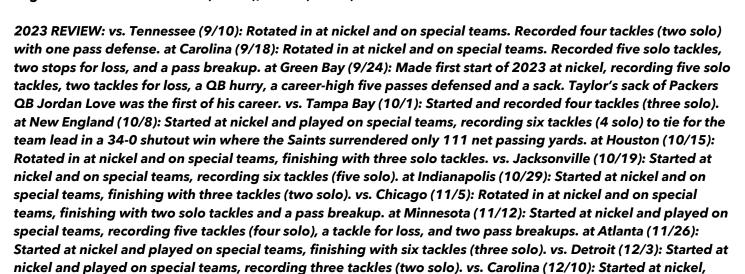
42 LB 1	Ty Summe	rs											
Date	Орр.	GP	ST	Solo	Ast	Total	Sac	k/Yds	INT	/Yds	PD	FF	FR
9/18	@CAR	Χ		0	0	0	0.0	0.0	0	0	0	0	0
9/24	@GB	Χ		0	0	0	0.0	0.0	0	0	0	0	0
10/1	TB	Χ		0	0	0	0.0	0.0	0	0	0	0	0
10/8	@ NE	Х		0	0	0	0.0	0.0	0	0	0	0	0
10/15	@HOU	Χ		0	0	0	0.0	0.0	0	0	0	0	0
10/19	JAX	Χ		0	0	0	0.0	0.0	0	0	0	0	0
10/29	@IND	Χ		0	0	0	0.0	0.0	0	0	0	0	0
11/5	CHI							nactive	•				
11/12	@MIN	Х		0	0	0	0.0	0.0	0	0	0	0	0
11/26	@ATL	Χ		0	0	0	0.0	0.0	0	0	0	0	0
12/3	DET	Χ		0	0	0	0.0	0.0	0	0	0	0	0
12/10	CAR	Χ		0	0	0	0.0	0.0	0	0	0	0	0
12/17	NYG	Х		0	0	0	0.0	0.0	0	0	0	0	0
12/21	@LAR	Х		0	0	0	0.0	0.0	0	0	0	0	0
12/31	@TB	Х		0	0	0	0.0	0.0	0	0	0	0	0
2023	Season	14	0	0	0	0	0.0	0.0	0	0	0	0	0
Saints	s Career	17	0	0	0	0	0.0	0.0	0	0	0	0	0
Caree	er Totals	66	1	23	8	31	0.0	0.0	0	0	1	0	1



1 Alontae Taylor

Pos.: CB Ht.: 6-1 Wt.: 199 Exp.: 2 College: Tennessee

Regular Season Career GP/GS: (29/21); 2023: (16/12)



ADDITIONAL STATS: Special Teams Tackles - (2022, 1); Total: 1.

CAREER HIGHS: Tackles – 8, at Tampa Bay (12/5/22); Solo Tackles – 6 (2x), last at Tampa Bay (12/5/22); Tackles for Loss – 2 (2x), last at Green Bay (9/24/23); Interceptions – 1, at Tampa Bay (12/31/23); Passes Defensed – 5, at Green Bay (9/24/23); Sacks – 1, at Green Bay (9/24/23); Special Teams Tackles – 1, at Cleveland (12/24/22).

finishing with six tackles (three solo), two pass breakups, and forced first fumble of NFL career. vs. N.Y. Giants (12/17): Started at nickel, recording six tackles (four solo) with one tackle for loss. at L.A. Rams (12/21): Started at nickel and had one special teams snap, finishing with six tackles (five solo). at Tampa Bay (12/31): Started at

nickel, recording four tackles (three solo), one pass breakup, and an interception, the first of his career.



1 CB A	lontae Tay	/lor											
Date	Орр.	GP	ST	Solo	Ast	Total	Sac	k/Yds	INT	/Yds	PD	FF	FR
9/10	TEN	Χ		2	2	4	0.0	0.0	0	0	1	0	0
9/18	@CAR	Χ		5	0	5	0.0	0.0	0	0	1	0	0
9/24	@GB	Χ	Х	5	0	5	1.0	14.0	0	0	5	0	0
10/1	TB	Χ	Х	3	1	4	0.0	0.0	0	0	0	0	0
10/8	@ NE	Χ	Х	4	2	6	0.0	0.0	0	0	0	0	0
10/15	@HOU	Χ		3	0	3	0.0	0.0	0	0	0	0	0
10/19	JAX	Χ	Х	5	1	6	0.0	0.0	0	0	0	0	0
10/29	@IND	Χ	Х	2	1	3	0.0	0.0	0	0	0	0	0
11/5	CHI	Х		2	0	2	0.0	0.0	0	0	1	0	0
11/12	@MIN	Χ	Х	4	1	5	0.0	0.0	0	0	2	0	0
11/26	@ATL	Х	Х	3	3	6	0.0	0.0	0	0	0	0	0
12/3	DET	Χ	Х	2	1	3	0.0	0.0	0	0	0	0	0
12/10	CAR	Χ	Х	3	3	6	0.0	0.0	0	0	2	0	0
12/17	NYG	Х	Х	4	2	6	0.0	0.0	0	0	0	0	0
12/21	@LAR	Χ	Х	5	1	6	0.0	0.0	0	0	0	0	0
12/31	@ТВ	Χ	Х	3	1	4	0.0	0.0	1	0	1	0	0
2023	Season	16	12	55	19	74	1.0	14.0	1	0	13	0	0
Caree	er Totals	29	21	93	26	119	1.0	14.0	1	0	24	0	0

13 Michael Thomas

Pos.: WR Ht.: 6-3 Wt.: 212 Exp.: 8 College: Ohio State

Regular Season Career GP/GS: (83/72); 2023: (10/7)

2023 REVIEW: vs. Tennessee (9/10): Started. Recorded five catches for 61 yards. at Carolina (9/18): Started. Recorded team-high seven receptions for 55 yards. With second reception, surpassed Eric Martin to move into second place all-time in team history (538). at Green Bay (9/24): Caught six passes for 50 yards. vs. Tampa Bay (10/1): Caught four passes for a team-high 53 yards. at New England (10/8): Started, leading team in receiving with four receptions for 65 yards. at Houston (10/15): Started, catching five passes for 45 yards. vs. Jacksonville (10/19): Started, finishing with three receptions for 42 yards, including a 17-yard TD grab. at Indianapolis (10/29): Caught four passes for 68 yards. vs. Chicago (11/5): Started. at Minnesota (11/12): Started, caught one pass for nine yards. Left with a knee injury suffered in first quarter. Placed on Injured Reserve, (11/21).



13 WR Michael Thomas										
					Rec	eiving				
Date	Opp.	GP	ST	Rec	Yds	Avg.	Lg	TD		
9/10	TEN	X	Х	5	61	12.2	25	0		
9/18	@CAR	X	Х	7	55	7.9	19	0		
9/24	@GB	Χ		6	50	8.3	18	0		
10/1	TB	Χ		4	53	13.3	20	0		
10/8	@NE	Χ	Х	4	65	16.3	26	0		
10/15	@HOU	Χ	Х	5	45	9.0	16	0		
10/19	JAX	Χ	Х	3	42	14.0	17t	1		
10/29	@IND	Χ		4	68	17.0	31	0		
11/5	CHI	X X 0 0 0.0 0 0						0		
11/12	@MIN	Χ	Х	1	9	9.0	9	0		
11/26	@ATL			Rese	erve/Inj	ured				
12/3	DET			Reserve/Injured						
12/10	CAR			Rese	erve/Inj	ured				
12/17	NYG			Rese	erve/Inj	ured				
12/21	@LAR		Rese	erve/Inj	ured					
12/31	@TB		Rese	erve/Inj	ured					
2023 5	2023 Season 10 7				448	11.5	31	1		
Career	Totals	83	72	565	6,569	11.6	72t	36		

98 Payton Turner

Pos.: DE Ht.: 6-6 Wt.: 270 Exp.: 3 College: Houston

Regular Season Career GP/GS: (14/0); 2023: (1/0)

2023 REVIEW: vs. Tennessee (9/10): Rotated in at DE and saw action on special teams. Recorded one tackle before a toe injury in the second quarter knocked him out of the game. Placed on Injured Reserve, (9/13).

ADDITIONAL STATS: Blocked Field Goals – (2022, 1); Total: 1.

CAREER HIGHS: Tackles – 5 (2x), at Carolina (9/19/21) and at Pittsburgh (11/13/22); Solo Tackles – 4, at Carolina (9/19/21) and at Pittsburgh (11/13/22); Sacks – 2, vs. Las Vegas (10/30/22).



98 DE	Payton Tu	rner											
Date	Орр.	GP	ST	Solo	Ast	Total	Sac	k/Yds	INT	Mds	PD	FF	FR
9/10	TEN	1	0	0	1	1	0.0	0.0	0	0	0	0	0
9/18	@CAR	Reserve/Injured											
9/24	@GB						Rese	erve/lnj	ured				
10/1	TB						Rese	erve/lnj	ured				
10/8	@ NE						Rese	erve/lnj	ured				
10/15	@HOU						Rese	erve/Inj	ured				
10/19	JAX						Rese	erve/lnj	ured				
10/29	@IND		Reserve/Injured										
11/5	CHI						Rese	erve/lnj	ured				
11/12	@MIN						Rese	erve/lnj	ured				
11/26	@ATL						Rese	erve/lnj	ured				
12/3	DET						Rese	erve/Inj	ured				
12/10	CAR						Rese	erve/lnj	ured				
12/17	NYG						Rese	erve/lnj	ured				
12/21	@LAR	Reserve/Injured											
12/31	12/31 @ TB Reserve/Injured												
2023	Season	1	0	0	1	1	0.0	0.0	0	0	0	0	0
Career Totals 14 0 20 9 29 3.0 19.0 0 0 11 0					0	0							

20 Pete Werner

Pos.: LB Ht.: 6-3 Wt.: 242 Exp.: 3 College: Ohio State

₹

Regular Season Career GP/GS: (42/34); 2023: (15/15)

2023 REVIEW: vs. Tennessee (9/10): Started at WLB, recording eight tackles (three solo), a half-sack, his first career takedown and a QB hurry. at Carolina (9/18): Started at WLB, tying a team-high seven tackles (three solo), helping lead the Saints defense to hold Carolina to 17 points, marking tenth consecutive game in which the defense held an opponent to less than 20 points, a franchise record. at Green Bay (9/24): Started at WLB, recording a team-high 11 tackles (seven solo). vs. Tampa Bay (10/1): Started at WLB, tying for a team-high eight tackles (five solo). at New England (10/8): Started at WLB, recording three tackles (two solo), one pass defense, and an interception, the first of his career. Helped lead Saints defense to a 34-0 shutout, surrendering only 156 total net yards. at Houston (10/15): Started at WLB and finished with six tackles (four solo). vs. Jacksonville (10/19): Started at WLB, finishing with four tackles. at Indianapolis (10/29): Started at WLB, recording three tackles (two solo). vs. Chicago (11/5): Started at WLB, finishing with three solo stops and a fumble recovery. Werner's fourth quarter fumble recovery was first of career and sealed the win over the Bears. at Minnesota (11/12): Started at WLB, recording six tackles (three solo) with a stop for loss. at Atlanta (11/26): Started at WLB, finishing with eight tackles (seven solo). vs. Detroit (12/3): Inactive (shoulder/oblique). vs. Carolina (12/10): Started at WLB, recorded two solo tackles and recovered his second fumble of season off a Jordan Howden sack. vs. N.Y. Giants (12/17): Started at WLB, finishing with six tackles (three solo). at L.A. Rams (12/21): Started at WLB, recording five tackles (two solo) with two stops for loss. at Tampa Bay (12/31): Started at WLB, finishing with a team-high nine tackles (eight solo), including one tackle for loss.

ADDITIONAL STATS: Special Teams Tackles – (2021, 2), (2022, 1); Total: 3.

CAREER HIGHS: Tackles – 13, at Washington (10/10/21); Solo Tackles – 11, at Atlanta (9/11/22); Passes

Defensed – 1 (3x), last vs. Las Vegas (10/30/22); Interceptions – 1, at New England (10/8/23); Forced Fumbles – 1 (2x), last vs. Seattle (10/9/22); Fumble Recoveries – 1 (2x), vs. Carolina (12/10/23) and vs. Chicago (11/5/23).

20 LB F	ete Wernei	r											
Date	Орр.	GP	ST	Solo	Ast	Total	Sac	k/Yds	INT.	/Yds	PD	FF	FR
9/10	TEN	Χ	Χ	3	5	8	0.5	4.0	0	0	0	0	0
9/18	@CAR	Χ	Х	3	4	7	0.0	0.0	0	0	0	0	0
9/24	@GB	Χ	Х	7	4	11	0.0	0.0	0	0	0	0	0
10/1	TB	Χ	Х	5	3	8	0.0	0.0	0	0	0	0	0
10/8	@ NE	Χ	Х	2	1	3	0.0	0.0	1	0	1	0	0
10/15	@HOU	Χ	Х	4	2	6	0.0	0.0	0	0	0	0	0
10/19	JAX	Χ	Х	4	0	4	0.0	0.0	0	0	0	0	0
10/29	@IND	Χ	Х	2	1	3	0.0	0.0	0	0	0	0	0
11/5	CHI	Χ	Х	3	0	3	0.0	0.0	0	0	0	0	1
11/12	@MIN	Χ	Χ	3	3	6	0.0	0.0	0	0	0	0	0
11/26	@ATL	Χ	Χ	7	1	8	0.0	0.0	0	0	0	0	0
12/3	DET						I	nactive)				
12/10	CAR	Χ	Х	2	0	2	0.0	0.0	0	0	0	0	1
12/17	NYG	Χ	Х	3	3	6	0.0	0.0	0	0	0	0	0
12/21	@LAR	Χ	Х	2	3	5	0.0	0.0	0	0	0	0	0
12/31	@TB	Χ	Х	8	1	9	0.0	0.0	0	0	0	0	0
2023	Season	15	15	58	31	89	0.5	4.0	1	0	1	0	2
Caree	er Totals	42	34	149	78	227	0.5	4.0	1	0	4	2	2

21 Jamaal Williams

Pos.: RB Ht.: 6-0 Wt.: 224 Exp.: 7 College: Brigham Young

Æ

Regular Season Career GP/GS: (102/43); 2023: (12/3)

2023 REVIEW: vs. Tennessee (9/10): Started in Saints debut. Rushed 18 times for 45 yards and caught two passes for seven yards. at Carolina (9/18): Started and rushed nine times for 29 yards before leaving the game (hamstring) in second quarter. at Green Bay (9/24): Placed on Injured Reserve (hamstring), (9/23). vs.

Jacksonville (10/19): Activated off Injured Reserve, (10/19). Rotated in at RB, rushing five times for 14 yards. at Indianapolis (10/29): Rotated in at RB, rushing six times for 30 yards and caught one pass for eight yards. vs.

Chicago (11/5): Rotated in at RB, rushing three times for six yards and caught two passes for six yards. at Minnesota (11/12): Rotated in at RB, rushing four times for seven yards and caught one pass for three yards. at Atlanta (11/26): Rotated in at RB, rushing two times for six yards and caught two passes for four yards. vs.

Detroit (12/3): Rotated in at RB, rushing five times for 10 yards and caught a six-yard pass. vs. Carolina (12/10): Rotated in at RB, rushing 11 times for 43 yards. vs. N.Y. Giants (12/17): Rotated in at RB in 100th career game, rushing eight times for 24 yards and caught a two-yard pass. at L.A. Rams (12/21): Rotated in at RB, rushing two times for eight yards and caught a five-yard pass. at Tampa Bay (12/31): Started, leading team in rushing with 58 yards on 19 attempts and caught four passes for 19 yards. Williams carried the load after Alvin Kamara exited in the third quarter (ankle), recording season-highs in rushes, rushing yards, yards from scrimmage, receptions, and receiving yards. Also recorded season-longs with a 17-yard rush and a 12-yard reception.

ADDITIONAL STATS: Two-Point Conversions – (2020, 2), (2022, 1); Total: 3.

CAREER HIGHS: Receptions – 8 (2x), vs. Atlanta (10/5/20) and vs. San Francisco (9/12/21); Receiving Yards – 95, vs. Atlanta (10/5/20); Long Reception – 54t, at Pittsburgh (11/26/17); Receiving TDs – 1 (8x), last at Indianapolis (11/22/20); Rushes – 24, vs. Green Bay (11/6/22); Rushing Yards – 144, vs. Chicago (1/1/23); Long Rush – 58,

vs. Chicago (1/1/23); Rushing TDs – 3, at N.Y. Giants (11/20/22); Total TDs – 3, at N.Y. Giants (11/20/22); Total Yards From Scrimmage – 157, vs. Chicago (1/1/23).

21 RB Jamaal Williams													
					Rı	ushing				Rec	eiving		
Date	Орр.	GP	ST	Att	Yds	Avg.	Lg	D	Rec	Yds	Avg.	Lg	TD
9/10	TEN	X	X	18	45	2.5	11	0	2	7	3.5	5	0
9/18	@CAR	X	X	9	29	3.2	7	0	0	0	0.0	0	0
9/24	@GB					Resei	ve/Ir	ijure	d				
10/1	ТВ					Resei	ve/Ir	ijure	d				
10/8	@NE					Resei	ve/Ir	ijure	d				
10/15	@HOU					Resei	ve/Ir	ijure	d				
10/19	JAX	Х		5	14	2.8	4	0	0	0	0.0	0	0
10/29	@IND	Х		6	30	5.0	10	0	1	8	8.0	8	0
11/5	CHI	Х		3	6	2.0	3	0	2	6	3.0	4	0
11/12	@MIN	Χ		4	7	1.8	3	0	1	3	3.0	3	0
11/26	@ATL	Х		2	6	3.0	3	0	2	4	2.0	4	0
12/3	DET	Χ		5	10	2.0	4	0	1	6	6.0	6	0
12/10	CAR	Х		11	43	3.9	12	0	0	0	0.0	0	0
12/17	NYG	Х		8	24	3.0	8	0	1	2	2.0	2	0
12/21	@LAR	Х		2	8	4.0	4	0	1	5	5.0	5	0
12/31	@ТВ	Х	Х	19	58	3.1	17	0	4	13	3.3	12	0
2023 S	eason	12	3	92	280	3.0	17	0	15	54	3.6	12	0
Saints	Career	12	3	92	280	3.0	17	0	15	54	3.6	12	0
Career	Totals 102 43 1,007 3,932 3.9 58 30 175 1,245 7.1 54t							8					

2 Jameis Winston

Pos.: QB Ht.: 6-4 Wt.: 231 Exp.: 9 College: Florida State

Æ

Regular Season Career GP/GS: (92/80); 2023: (6/0)

2023 REVIEW: vs. Tennessee (9/10): Dressed but did not play. at Carolina (9/18): Dressed but did not play. at Green Bay (9/24): Saw first action of 2023 after Derek Carr suffered shoulder injury in third quarter. Finished 10-of-16 for 101 yards with a 80.5 passer rating. vs. Tampa Bay (10/1): Rotated in at QB, throwing an interception in only attempt. at New England (10/8): Played QB in fourth quarter. Had three kneel downs for -4 yards. at Houston (10/15): Dressed but did not play. vs. Jacksonville (10/19): Dressed but did not play. at Indianapolis (10/29): Dressed but did not play. vs. Chicago (11/5): Dressed but did not play. at Minnesota (11/12): Relieved an injured Carr in third quarter. Finished 13-of-25 passing for 122 yards, two TDs and two interceptions. at Atlanta (11/26): Dressed but did not play. vs. Detroit (12/3): Relieved an injured Carr in fourth quarter. Finished 2-of-5 for 41 yards. vs. Carolina (12/10): Handled the closing knee-downs. vs. N.Y. Giants (12/17): Dressed but did not play. at L.A. Rams (12/21): Dressed but did not play. at Tampa Bay (12/31): Dressed but did not play.

CAREER HIGHS: Attempts – 58, vs. L.A. Rams (9/25/16); Completions – 36, vs L.A. Rams (9/25/16); Completion Pct. – 80.0 (16-for-20), at Chicago (9/30/18); Passing Yards – 458, at Detroit (12/15/19); Long Pass – 72, at Washington (10/10/21); Consecutive Completions – 12 (2x), last vs. N.Y. Giants (10/3/21); Interceptions – 5, vs. Carolina (10/13/19); Passing TDs – 5 (2x), last vs. Green Bay (9/12/21); Passer Rating – 131.6, at Philadelphia (11/22/15); Rushes – 10, vs. Cleveland (10/21/18); Rushing Yards – 55, vs. Cleveland (10/21/18); Long Rush – 26, vs. Arizona (11/10/19); Rushing TDs – 1 (11x), last vs. Carolina (9/19/21).

2 QB Ja	ameis Wins	ston														
							Passing						F	Rushing		
Date	Орр.	GP	ST	Comp	Att	Pct.	Yards	TD	INT	Lg	Rating	Att	Yds	Avg.	Lg	TD
9/10	TEN				Dressed but did not play											
9/18	@CAR						Dressed	but di	d not p	olay						
9/24	@GB	X		10	16	62.5%	101	0	0	28	80.5	0	0	0.0	0	0
10/1	ТВ	Х		0	1	0.0%	0	0	1	0	0.0	0	0	0.0	0	0
10/8	@NE	Х		0	0	0.0%	0	0	0	0	0.0	3	-4	-1.3	-1	0
10/15	@HOU						Dressed	but di	d not p	olay					·	
10/19	JAX						Dressed	but di	d not p	olay						
10/29	@IND				Dressed but did not play											
11/5	СНІ						Dressed	but di	d not p	olay						
11/12	@MIN	Х		13	25	52.0%	122	2	2	26	59.1	0	0	0.0	0	0
11/26	@ATL						Dressed	but di	d not p	olay						
12/3	DET	Х		2	5	40.0%	69	0	0	30	69.6	0	0	0.0	0	0
12/10	CAR	Х		0	0	0.0%	0	0	0	0	0.0	2	-2	-1.0	-1	0
12/17	NYG						Dressed	but di	d not p	olay						
12/21	@LAR						Dressed	but di	d not p	olay						
12/31	@ТВ						Dressed	but di	d not p	olay						
2023	Season	6	0	25	47	53.2%	292	2	3	30	57.4	5	-6	-1.2	0	0
Saints	s Career	20	10	200	334	59.9%	2,395	20	11	72t	87.7	50	170	3.4	20	1
Caree	r Totals	92	80	1,763	2,882	61.2%	22,132	141	99	72t	87.0	298	1,214	4.1	26	11

49 Zach Wood

Pos.: LS Ht.: 6-3 Wt.: 255 Exp.: 7 College: Southern Methodist

Regular Season Career GP: (114); 2023: (16)

2023 REVIEW: vs. Tennessee (9/10): Handled snapping duties and recorded a special teams tackle. at Carolina (9/18): Handled snapping duties in 100th career game. at Green Bay (9/24): Handled snapping duties. vs. Tampa Bay (10/1): Handled snapping duties and recorded a special teams tackle. at New England (10/8): Handled snapping duties. at Houston (10/15): Handled snapping duties. vs. Jacksonville (10/19): Handled snapping duties. at Indianapolis (10/29): Handled snapping duties. vs. Chicago (11/5): Handled snapping duties. at Minnesota (11/12): Handled snapping duties. at Atlanta (11/26): Handled snapping duties. vs. Detroit (12/3): Handled snapping duties in 110th career appearance. vs. Carolina (12/10): Handled snapping duties. at Tampa Bay (12/31): Handling snapping duties.

ADDITIONAL STATS: Special Teams Tackles - (2018, 1), (2022, 4), (2023, 2); Total: 7.

27 Isaac Yiadom

Pos.: CB Ht.: 6-1 Wt.: 188 Exp.: 6 College: Boston College

Regular Season Career GP/GS: (86/27); 2023: (16/7)

2023 REVIEW: vs. Tennessee (9/10): Rotated in at CB and on special teams. Recorded one special teams tackle and a pass defense, which led to an interception. at Carolina (9/18): Played on defense and special teams. at





Green Bay (9/24): Made first start as a Saint at CB and played on special teams. Recorded five tackles (two solo), a career-best four passes defensed and a special teams stop. vs. Tampa Bay (10/1): Rotated in at CB and on special teams. Finished with six tackles (five solo), defended two passes, and had first interception as Saint. at New England (10/8): Rotated in at CB and on special teams, recording a coverage tackle. at Houston (10/15): Rotated in at CB and on special teams, recording one solo tackle and a coverage stop. vs. Jacksonville (10/19): Rotated in at CB and on special teams, recording a solo tackle. at Indianapolis (10/29): Rotated in at CB and on special teams, recording a tackle. Downed a third quarter punt at the Colts three-yard line. vs. Chicago (11/5): Rotated in at CB and on special teams. Downed a fourth quarter punt at the Bears two-yard line. at Minnesota (11/12): Rotated in at CB and played on special teams. at Atlanta (11/26): Started at CB and appeared on special teams, finishing with one tackle and one coverage stop. vs. Detroit (12/3): Started at CB and appeared on special teams, recording three solo tackles and a coverage stop. vs. Carolina (12/10): Started at CB and played on special teams, finishing with two tackles (one solo) with three pass breakups. vs. N.Y. Giants (12/17): Started and played on special teams, recording three tackles (two solo) and three pass breakups. Yiadom has finished with three pass breakups in back-to back weeks. at L.A. Rams (12/21): Started at CB and played on special teams, finishing with seven tackles (four solo). at Tampa Bay (12/31): Started at CB and played on special teams, recording one pass defense and first career fumble recovery.

ADDITIONAL STATS: Special Teams Tackles – (2018, 6), (2019, 5), (2020, 1), (2021, 3), (2022, 2), (2023, 6); Total: 26.

CAREER HIGHS: Tackles – 8 (3x), last vs. Tampa Bay (11/2/20); Solo Tackles – 8, at Tampa Bay (11/2/20); Sacks – 0.5, at Washington (11/8/20); Passes Defensed – 4, at Green Bay (9/24/23); Forced Fumbles – 1, at L.A. Rams (10/4/20); Fumble Recoveries – 1, at Tampa Bay (12/31/23); Interceptions – 1 (2x), last vs. Tampa Bay (10/1/23).

27 CB	Isaac Yiad	om											
Date	Орр.	GP	ST	Solo	Ast	Total	Sac	k/Yds	INT.	/Yds	PD	FF	FR
9/10	TEN	Χ		0	0	0	0.0	0.0	0	0	1	0	0
9/18	@CAR	Χ		0	0	0	0.0	0.0	0	0	0	0	0
9/24	@GB	Χ	Х	2	3	5	0.0	0.0	0	0	4	0	0
10/1	ТВ	Χ		5	1	6	0.0	0.0	1	0	2	0	0
10/8	@ NE	Χ		0	0	0	0.0	0.0	0	0	0	0	0
10/15	@HOU	Χ		1	0	1	0.0	0.0	0	0	0	0	0
10/19	JAX	Χ		1	0	1	0.0	0.0	0	0	0	0	0
10/29	@IND	Χ		0	1	1	0.0	0.0	0	0	0	0	0
11/5	E	Χ		0	0	0	0.0	0.0	0	0	0	0	0
11/12	@MIN	Χ		0	0	0	0.0	0.0	0	0	0	0	0
11/26	@ATL	Χ	Х	0	1	1	0.0	0.0	0	0	0	0	0
12/3	DET	Χ	X	3	0	3	0.0	0.0	0	0	0	0	0
12/10	CAR	Χ	X	1	1	2	0.0	0.0	0	0	ფ	0	0
12/17	NYG	Χ	Х	2	1	3	0.0	0.0	0	0	3	0	0
12/21	@LAR	Χ	Χ	4	3	7	0.0	0.0	0	0	0	0	0
12/31	@TB	Χ	Χ	0	0	0	0.0	0.0	0	0	1	0	1
2023	Season	16	7	19	11	30	0.0	0.0	1	0	14	0	1
Saints	s Career	22	7	19	11	30	0.0	0.0	1	0	14	0	1
Caree	r Totals	86	27	95	42	137	0.5	7.5	2	4	26	1	1



Regular Season Career GP/GS: (39/7); 2023: (13/4)

2023 REVIEW: vs. Tennessee (9/10): Played on special teams. at Carolina (9/18): Played on offense and special teams. at Green Bay (9/24): Played at T in jumbo package and on special teams. vs. Tampa Bay (10/1): Played at T in jumbo package and on special teams. at New England (10/8): Inactive (hip). at Houston (10/15): Inactive (hip). vs. Jacksonville (10/19): Inactive (hip). at Indianapolis (10/29): Rotated at T in jumbo package and on special teams in return from injury. vs. Chicago (11/5): Rotated at T in jumbo package and on special teams. at Minnesota (11/12): Rotated in at T in jumbo package and played on special teams. at Atlanta (11/26): Started at T in jumbo package and played on special teams. vs. Detroit (12/3): Rotated in on offense at LT, in jumbo package, and on special teams. vs. Carolina (12/10): Rotated in at T in jumbo package and played on special teams. vs. N.Y. Giants (12/17): Started at RT in place of injured Ryan Ramczyk and played on special teams. at L.A. Rams (12/21): Started at RT and played on special teams. at Tampa Bay (12/31): Started at RT and played on special teams. Left the game in second quarter (knee) and did not return.



10 11

19

29 30

31 32

35 41

44

49

60

64

67

69

70

71

92

94

96

97

15

81

84

89

95

3

91

Yaya Diaby Rachaad White RB Kyle Trask QB Chase McLaughlin Jake Camarda Baker Mayfield Shaquil Barrett OLB LB SirVocea Dennis Joe Trvon-Shovinka OLB Trey Palmer WR John Wolford OB Mike Evans WR Chris Godwin David Moore WR Chase Edmonds RB Rvan Neal S Carlton Davis III CB Kaevon Merriweather S Zyon McCollum CB Christian Izien Dee Delaney DB Antoine Winfield Jr. S DB Josh Haves CB Jamel Dean Ko Kieft TE Sean Tucker RB Devin White Cam Gill OLB NT Vita Vea J.J. Russell LB K.J. Britt LB Lavonte David LB Deadrin Senat DT Markees Watts Nick Leverett OL Aaron Stinnie G Luke Goedeke G Cody Mauch С Robert Hainsey Matt Feiler G Brandon Walton OL Justin Skule Tristan Wirfs DL Patrick O'Connor WR **Deven Thompkins** TE Payne Durham TE Logan Hall DL DL William Gholston DL Calijah Kancey

PRACTICE SQUAD

Greg Gaines

Zach Triner

Anthony Nelson

PRACTICE SQUAD	
Richard LeCounte III	S
Keenan Isaac	CB
Raleigh Webb	WR
Patrick Laird	RB
Cephus Johnson III	WR
Jose Ramirez	OLB
Quandre Mosely	CB
Derrek Pitts Jr.	CB
Vi Jones	LB
Silas Dzansi	Т
Luke Haggard	OL
Logan Stenberg	OL
Ryan Miller	WR
Tanner Taula	TE
David Wells	TE

DΙ

LS

KO

INJURED RESERVE

C.J. Brewer

Russell Gage Jr.	WR
Rakim Jarrett	WR
Ryan Jensen	С
Mike Greene	DL



VS.

SAINTS

DUOCANTEDO DETENCE

SUNDAY, DECEMBER 31, 2023 - 1:00 P.M. ET RAYMOND JAMES STADIUM

	BUCCANEERS OFFENSE						
WR	13	Mike Evans	<u>10</u>	Trey Palmer	19	David Moore	
WR	14	Chris Godwin	83	Deven Thompkins			
LT	78	Tristan Wirfs	77	Justin Skule			
LG	64	Aaron Stinnie	71	Matt Feiler			
С	70	Robert Hainsey					
RG	69	Cody Mauch	60	Nick Leverett			
RT	67	Luke Goedeke	73	Brandon Walton			
TE	41	Ko Kieft					
TE	88	Cade Otton	<u>87</u>	Payne Durham			
QB	6	Baker Mayfield	2	Kyle Trask	11	John Wolford	
RB	1	Rachaad White	22	Chase Edmonds	<u>44</u>	Sean Tucker	

			SA	INTS DEFENSE		
RDE	96	Carl Granderson	<u>55</u>	Isaiah Foskey	91	Kyle Phillips
DT	99	Khalen Saunders	54	P.J. Mustipher		
DT	93	Nathan Shepherd	90	Bryan Bresee		
LDE	94	Cameron Jordan	92	Tanoh Kpassagnon		
WILL	.20	Pete Werner	45	Nephi Sewell		
MLB	56	Demario Davis	52	D'Marco Jackson	59	Monty Rice
SAM	53	Zack Baun	42	Ty Summers		
LCB	29	Paulson Adebo	11	Cameron Dantzler Sr.		
SS	31	Jordan Howden	48	J.T. Gray	24	Johnathan Abram
FS	32	Tyrann Mathieu	28	Lonnie Johnson Jr.	0	Ugo Amadi
RCB	27	Isaac Yiadom	1	Alontae Taylor		

DUCCANEERS SPECIALISTS	
ılin	

DUCCANEEDS SDECIALISTS

PR 83 Deven Thompkins 10 Trey Palmer KR 83 Deven Thompkins 1 Rachaad White

5 Jake Camarda

Chase McLaugh

Jake Camarda

Jake Camarda

DOCOVILETIO	NONONOIATION
lake Camarda kuh-MARD-uh	Ko Kieft KEEFT
avonte Davidluh-VAWN-tay	Cody Mauch m(OW)k
SirVocea Dennissir-VAH-see-ay	Chase McLaughlin mick-LOFF-lin
/aya Diaby dee-AW-bee	Kaevon Merriweatherkay-vawn
Silas Dzansi (PS)JAN-zee	Cade Otton AWT-in
Matt Feiler FILE-er	Derrek Pitts (PS) duh-REEK
William Gholston GOAL-ston	Justin Skule SCH00L
uke Goedeke GED-uh-kee	Tanner Taula (PS)t(OW)la
Christian Izien IZ-ee-en	Zach Triner TRINN-er
Rakim Jarrett (IR)rah-KIMM	Joe Tryon-Shoyinka try-on shoh-YEEN-kuh
/i Jones (PS)VY	Vita VeaVEET-uh, VAY-uh

..KAN-see John Wolford

..WOHL-ferd

RUCCANFERS PRONUNCIATION

	RACCANFIK DELENSE									
DL	94	Calijah Kancey	79	Patrick O'Connor						
NT	50	Vita Vea	96	Greg Gaines	56	Deadrin Senat				
DL	90	Logan Hall	92	William Gholston						
OLB	0	Yaya Diaby	9	Joe Tryon-Shoyinka	58	Markees Watts				
LB	45	Devin White	52	K.J. Britt	51	J.J. Russell				
LB	54	Lavonte David	8	SirVocea Dennis						
OLB	7	Shaquil Barrett	98	Anthony Nelson	49	Cam Gill				
СВ	35	Jamel Dean	27	Zyon McCollum						
СВ	24	Carlton Davis III	29	Christian Izien	32	Josh Hayes				
s	31	Antoine Winfield Jr.	<u>26</u>	Kaevon Merriweather						
s	23	Ryan Neal	30	Dee Delaney						

			SA	INTS OFFENSE		
WR	22	Rashid Shaheed	<u>17</u>	A.T. Perry		
LT	75	Andrus Peat	70	Trevor Penning	67	Landon Young
LG	74	James Hurst				
С	78	Erik McCoy	73	Max Garcia		
RG	51	Cesar Ruiz				
RT	71	Ryan Ramczyk	67	Landon Young		
TE	83	Juwan Johnson	87	Foster Moreau	80	Jimmy Graham
WR	12	Chris Olave	18	Keith Kirkwood	5	Lynn Bowden Jr.
QВ	4	Derek Carr	2	Jameis Winston	7	Taysom Hill
					3	Jake Haener
RB	41	Alvin Kamara	21	Jamaal Williams	<u>25</u>	Kendre Miller
FB	46	Adam Prentice				

SAINTS SPECIALISTS

P	39	Lou Hedley
K	<u>19</u>	Blake Grupe
ко	<u>19</u>	Blake Grupe
н	39	Lou Hedley
LS	49	Zach Wood
PR	22	Rashid Shaheed
KR	22	Rashid Shaheed
	K KO H LS	K 19 KO 19 H 39 LS 49

Rookie

OFFICIALS

Referee - Land Clark - 130 Umpire - Paul King - 121 Down Judge - Tom Stephan - 68 Line Judge - Brian Bolinger - 40 Field Judge - Jabir Walker - 26 Side Judge - Dominique Pender - 114 Back Judge - Brad Freeman - 88

SAINTS PRONUNCIATION

SAINTS PRO	NUNCIATION
Paulson Adebo uh-DEE-boh	Foster Moreau Muh-ROH
Ugo Amadi00-goh, ah-MAH-dee	Chris Olave oh-LAH-vay
Zack Baun BAWN	Andrus Peat ANN-druss, PEET
Bryan Bresee bruh-ZEE	Ryan RamczykRAM-check
Demario Davisduh-MAR-ee-oh	Cesar Ruiz SEE-zarr, ROO-eez
Isaiah Foskey FAW-skee	Khalen SaundersKAWL-en
Blake Grupe GROOP-ee	Name to Constitution of the Constitution of th
Jake Haener HAY-ner	Nephi Sewell NEE-fy, SOO-uhl
Alvin Kamara kuh-MAIR-Uh	Rashid Shaheed
Tanoh Kpassagnon	rah-SHEED, shah-HEED
TAWN-oh, PASS-en-yoh	Alontae Tayloruh-LAWN-tay
Tyrann Mathieu Ty-ren MATH-you	Isaac Viadom VFAH-dumm



SAINTS

Ugo Amadi

51

52

53

54 55

56

59 67

83 87

90 91

92 93

94 96 99

10

26

30

88

S CB QB QB QB WR QB DB WR

WR K LB RB WR/RS S RB CB CB CB

SPRBBSC/GBBTEBBTTTGOL/T/GTETTTDEBT

WR

RB

DB RB DE LB G OL NT T WR TE WR TE DT

S WR CB RB LB LB

OL DL DE

ogo Amadi
Alontae Taylor
Jameis Winston
Jake Haener
Derek Carr
Lynn Bowden Jr.
Taysom Hill
Cameron Dantzler Sr
Chris Olave
A.T. Perry
Keith Kirkwood
Blake Grupe
Pete Werner
Jamaal Williams
Rashid Shaheed
Johnathan Abram
Kendre Miller
Isaac Yiadom
Lonnie Johnson Jr.
Paulson Adebo
Jordan Howden
Tyrann Mathieu
Lou Hedley
Alvin Kamara
Ty Summers
Nephi Sewell
Adam Prentice
J.T. Gray
Zach Wood
Cesar Ruiz
D'Marco Jackson
Zack Baun
P.J. Mustipher
Isaiah Foskey
Demario Davis
Monty Rice
Landon Young
Trevor Penning
Ryan Ramczyk
Max Garcia
James Hurst
Andrus Peat
Erik McCoy
Jimmy Graham
Juwan Johnson
Foster Moreau
Bryan Bresee
Kyle Phillips
Tanoh Kpassagnon
Nathan Shepherd
Cameron Jordan
Carl Granderson
Khalen Saunders

PRACTICE SQUAD

Marquez Callaway
James Robinson
Faion Hicks
Jordan Mims
Shemar Jean-Charle
Niko Lalos
Anfernee Orji
Tommy Kraemer
Mark Evans II
John Penisini
Cameron Erving
Jontre Kirklin
Michael Jacobson
Shaq Davis
Tommy Hudson
Jack Heflin

INJURED RESERVE

Marcus Maye
Michael Thomas
Marshon Lattimore
Eno Benjamin
Ryan Connelly (PS)
Andrew Dowell
Trai Turner
Nick Saldiveri
Malcolm Roach
Payton Turner

	BUCCANEEK2	
52 5 5 4 2 4 3 5 3 0 8 7 2 2 1 3 7 1 9 6 2 9 9 4 1 6 7 0 9 0 2 2 9 9 4 1 6 6 9 6 2 7 4 6 6 9 6 8 7 2 9 7 6 8 3 2 9 7 9 4 4 5 0 7 3 5 8 5 5 1 3 1 7 8 1 1 7 8 1 1 7 8 1 1	Britt, K.J. Camarda, Jake David, Lavonte Davis III, Carlton Dean, Jamel Delaney, Dee Dennis, SirVocea Diaby, Yaya Durham, Payne Edmonds, Chase Evans, Mike Feiler, Matt Gaines, Greg Gholston, William Gill, Cam Godwin, Chris Goedeke, Luke Hainsey, Robert Hall, Logan Hayes, Josh Izien, Christian Kancey, Calijah Kieft, Ko Leverett, Nick Mauch, Cody Mayfield, Baker McCollum, Zyon McLaughlin, Chase Merriweather, Kaevon Moore, David Neal, Ryan Nelson, Anthony O'Connor, Patrick Otton, Cade Palmer, Trey Russell, J.J. Senat, Deadrin Skule, Justin Stinnie, Aaron Thompkins, Deven Trask, Kyle Triner, Zach Tryon-Shoyinka, Joe Tucker, Sean Vea, Vita Walton, Brandon Watts, Markees White, Devin White, Rachaad Winfield Jr., Antoine Wirfs, Tristan Wolford, John	LB P LB CB CB DLB CB LB CB CB LB CB
95 61 72 16 28 53 25 15 81 34 38 33 74 84 17	Brewer, C.J. Dzansi, Silas Haggard, Luke Isaac, Keenan Johnson III, Cephus Jones, Vi Laird, Patrick LeCounte III, Richard Miller, Ryan Mosely, Quandre Pitts Jr., Derrek Ramirez, Jose Stenberg, Logan Taula, Tanner Webb, Raleigh Wells, David	DL T OL CB WR LB RB S WR CB CB OLB OL TE WR TE
3 91	Gage Jr., Russell	WR

91

18

66

Greene, Mike

Jarrett, Rakim

Jensen, Ryan

DL

WR

С

TAMPA RAY RUCCANFERS

	IAMBA RAA RACCANFEK2								
NO.	NAME	POS.	HT.	WT.	AGE	EXP.	COLLEGE		
0	Yaya Diaby	OLB	6-4	270	24	R	Louisville		
1	Rachaad White	RB	6-0	214	24	2	Arizona State		
2	Kyle Trask	QB	6-5	236	25	3	Florida		
4	Chase McLaughlin	K	6-0	190	27	5	Illinois		
5	Jake Camarda	Р	6-1	193	24	2	Georgia		
6	Baker Mayfield	QB	6-1	215	28	6	Oklahoma		
7	Shaquil Barrett	OLB	6-2	250	31	10	Colorado State		
8	SirVocea Dennis	LB	6-1	230	23	R	Pittsburgh		
9	Joe Tryon-Shoyinka	OLB	6-5	259	24	3	Washington		
10	Trey Palmer	WR	6-1	190	22	R	Nebraska		
11	John Wolford	QB	6-1	218	28	4	Wake Forest		
13	Mike Evans	WR	6-5	231	30	10	Texas A&M		
14	Chris Godwin	WR	6-1	209	27	7	Penn State		
19	David Moore	WR	6-0	219	28	5	East Central		
22	Chase Edmonds	RB	5-9	201	27	6	Fordham		
23	Ryan Neal	S	6-3	200	28	4	Southern Illinois		
24	Carlton Davis III	СВ	6-1	206	26	6	Auburn		
26	Kaevon Merriweather	S	6-0	212	24	R	lowa		
27	Zyon McCollum	СВ	6-2	199	24	2	Sam Houston State		
29	Christian Izien	S	5-10	200	23	R	Rutgers		
30	Dee Delaney	DB	5-11	200	28	3	Miami (Fla.)		
31	Antoine Winfield Jr.	S	5-9	203	25	4	Minnesota		
32	Josh Hayes	DB	6-0	190	24	R	Kansas State		
35	Jamel Dean	СВ	6-1	206	27	5	Auburn		
41	Ko Kieft	TE	6-5	265	25	2	Minnesota		
44	Sean Tucker	RB	5-10	205	22	R	Syracuse		
45	Devin White	LB	6-0	237	25	5	LSU		
49	Cam Gill	OLB	6-3	240	26	4	Wagner		
50	Vita Vea	NT	6-4	347	28	6	Washington		
51	J.J. Russell	LB	6-1	225	25	2	Memphis		
52	K.J. Britt	LB	6-0	235	24	3	Auburn		
54	Lavonte David	LB	6-1	233	33	12	Nebraska		
56	Deadrin Senat	DT	6-1	305	29	5	USF		
58	Markees Watts	OLB	6-1	240	24	R	Charlotte		
60	Nick Leverett	OL	6-4	310	26	3	Rice		
64	Aaron Stinnie	G	6-3	312	29	6	James Madison		
67	Luke Goedeke	Т	6-5	312	25	2	Central Michigan		
69	Cody Mauch	G	6-6	303	24	R	North Dakota State		
70	Robert Hainsey	С	6-4	306	25	3	Notre Dame		
71	Matt Feiler	G	6-6	330	31	7	Bloomsburg		
73	Brandon Walton	OL	6-5	300	25	2	Florida Atlantic		
77	Justin Skule	Т	6-6	315	27	4	Vanderbilt		
78	Tristan Wirfs	Т	6-5	320	24	4	lowa		
79	Patrick O'Connor	DL	6-4	270	30	5	Eastern Michigan		
83	Deven Thompkins	WR	5-8	155	24	2	Utah State		
87	Payne Durham	TE	6-5	255	23	R	Purdue		
88	Cade Otton	TE	6-5	247	24	2	Washington		
90	Logan Hall	DL	6-6	283	23	2	Houston		
92	William Gholston	DL	6-6	281	32	11	Michigan State		
94	Calijah Kancey	DL	6-0	280	22	R	Pittsburgh		
96	Greg Gaines	DL	6-1	312	27	5	Washington		
97	Zach Triner	LS	6-3	245	32	5	Assumption		
98	Anthony Nelson	OLB	6-7	271	26	5	lowa		

Head Coach: Todd Bowles

Assistant Coaches: Harold Goodwin (assistant head coach/run game coordinator); Keith Armstrong (special teams coordinator); Dave Canales (offensive coordinator); Larry Foote (inside linebackers/pass game coordinator); Bacy Rodgers (defensive line/run game coordinator); Tim Atkins (assistant secondary); Cory Bichey (assistant strength & conditioning); Mike Chiurco (defensive assistant); George Edwards (outside linebackers); Sarah Evans (senior manager of coaching operations); Joey Fitzgerald (defensive quality control); Joe Gilbert (offensive line); Brad Idzik (wide receivers); Maral Javadifar (director of rehabilitation/performance coach); Rashad Johnson (assistant secondary); Jeff Kastl (offensive quality control); Thaddeus Lewis (quarterbacks); Tom Moore (senior offensive assistant); Skip Peete (running backs); Anthony Piroli (head strength & conditioning); Nick Rapone (safeties); David Raih (senior offensive analyst); Kevin Ross (cornerbacks); Jordan Somerville (assistant quarterbacks); Keith Tandy (defensive/special teams assistant); John Van Dam (tight ends); Chad Wade (assistant strength & conditioning); DeAndre Ward (assistant strength & conditioning)

NEW ORLEANS SAINTS

NO.	NAME	POS.	HT.	WT.	AGE	EXP.	COLLEGE
0	Ugo Amadi	S	5-9	201	26	5	Oregon
1	Alontae Taylor	СВ	6-1	199	25	2	Tennessee
2	Jameis Winston	QB	6-4	231	29	9	Florida State
3	Jake Haener	QB	6-1	200	24	R	Fresno State
4	Derek Carr	QB	6-3	215	32	10	Fresno State
5	Lynn Bowden Jr.	WR	6-1	204	26	3	Kentucky
7	Taysom Hill	QB	6-2	221	33	7	Brigham Young
11	Cameron Dantzler Sr.	DB	6-2	188	25	4	Mississippi State
12	Chris Olave	WR	6-0	187	23	2	Ohio State
17	A.T. Perry	WR	6-5	205	24	R	Wake Forest
18	Keith Kirkwood	WR	6-3	210	29	4	Temple
19	Blake Grupe	K	5-7	156	25	R	Notre Dame
20	Pete Werner	LB	6-3	242	25	3	Ohio State
21	Jamaal Williams	RB	6-0	224	28	7	Brigham Young
22	Rashid Shaheed	WR/RS	6-0	180	25	2	Weber State
24	Johnathan Abram	S	6-0	205	27	5	Mississippi State
25	Kendre Miller	RB	6-0	220	21	R	TCU
27	Isaac Yiadom	СВ	6-1	188	27	6	Boston College
28	Lonnie Johnson Jr.	СВ	6-2	213	28	5	Kentucky
29	Paulson Adebo	СВ	6-1	192	24	3	Stanford
31	Jordan Howden	DB	6-0	209	23	R	Minnesota
32	Tyrann Mathieu	S	5-9	190	31	11	LSU
39	Lou Hedley	Р	6-4	220	30	R	Miami (Fla.)
41	Alvin Kamara	RB	5-10	215	28	7	Tennessee
42	Ty Summers	LB	6-1	241	28	5	TCU
45	Nephi Sewell	LB	6-0	228	25	1	Utah
46	Adam Prentice	FB	6-0	245	26	3	South Carolina
48	J.T. Gray	DB	6-0	202	27	6	Mississippi State
49	Zach Wood	LS	6-3	255	30	7	Southern Methodist
51	Cesar Ruiz	C/G	6-4	316	24	4	Michigan
52	D'Marco Jackson	LB	6'1	233	25	2	Appalachian State
53	Zack Baun	LB	6-3	225	27	4	Wisconsin
54	P.J. Mustipher	DT	6-4	315	24	R	Penn State
55	Isaiah Foskey	DE	6-5	265	23	R	Notre Dame
56	Demario Davis	LB	6-2	248	34	12	Arkansas State
59	Monty Rice	LB	6-0	233	24	3	Georgia
67	Landon Young	Т	6-7	321	26	3	Kentucky
70	Trevor Penning	Т	6-7	325	24	2	Northern Iowa
71	Ryan Ramczyk	Т	6-6	314	29	7	Wisconsin
73	Max Garcia	G	6-4	309	32	9	Florida
74	James Hurst	OL	6-5	310	32	10	North Carolina
75	Andrus Peat	G/T	6-7	316	30	9	Stanford
78	Erik McCoy	C/G	6-4	303	26	5	Texas A&M
80	Jimmy Graham	TE	6-7	265	37	13	Miami (Fla.)
83	Juwan Johnson	TE	6-4	231	27	4	Oregon
87	Foster Moreau	TE	6-4	250	26	5	LSU
90	Bryan Bresee	DT	6-5	305	22	R	Clemson
91	Kyle Phillips	DE	6-4	277	26	4	Tennessee
92	Tanoh Kpassagnon	DE	6-7	289	29	7	Villanova
93	Nathan Shepherd	DT	6-4	315	30	6	Fort Hays State
94	Cameron Jordan	DE	6-4	287	34	13	California
96	Carl Granderson	DE	6-5	261	27	5	Wyoming
99	Khalen Saunders	DT	6-0	324	27	5	Western Illinois
	al Occade Describe						

Head Coach: Dennis Allen

Assistant Coaches: Clancy Barone (tight ends); Bob Bicknell (senior offensive assistant); Kodi Burns (wide receivers); Kevin Carberry (assistant offensive line); Pete Carmichael (offensive coordinator); Ronald Curry (passing game coordinator/quarterbacks); Jahri Evans (offensive assistant); Phil Galiano (assistant special teams); Matt Giordano (defensive assistant); Peter Giunta (senior defensive assistant); Todd Grantham (defensive line); Adam Gristick (defensive assistant); Michael Hodges (linebackers); Doug Marrone (offensive line); Mike Martinez (assistant to the head coach); Kevin Petry (offensive assistant); Darren Rizzi (assistant head coach/special teams coordinator); Marcus Robertson (secondary); Joel Thomas (running backs); Jordan Traylor (offensive assistant); D.J. Williams (offensive assistant); Joe Woods (defensive coordinator); Brian Young (pass rush specialist)

SAINTS

4	Abram, Johnathan	s
9	Adebo, Paulson	CB
	Amadi, Ugo	S
3	Baun, Zack	LB
	Bowden Jr., Lynn	WR
0	Bresee, Bryan	DT
	Carr, Derek	QB
1	Dantzler Sr., Cameron	n DB
6	Davis, Demario	LB
5	Foskey, Isaiah	DE
3	Garcia, Max	G
0	Graham, Jimmy	TE
6	Granderson, Carl	DE
8	Gray, J.T.	DB
9	Grupe, Blake	K
	Haener, Jake	QB
9	Hedley, Lou	Р
	Hill, Taysom	QB
1	Howden, Jordan	DB
4	Hurst, James	OL
2	Jackson, D'Marco	LB
3	Johnson, Juwan	TE
8	Johnson Jr., Lonnie	CB
4	Jordan, Cameron	DE
1	Kamara, Alvin	RB
3	Kirkwood, Keith	WR
2	Kpassagnon, Tanoh	DE
2	Mathieu, Tyrann	S
8	McCoy, Erik	C/G
5	Miller, Kendre	RB
7	Moreau, Foster	TE
4	Mustipher, P.J.	DT
2	Olave, Chris	WR
5	Peat, Andrus	G/T
0	Penning, Trevor	Т
7	Perry, A.T.	WR
1	Phillips, Kyle	DE
6	Prentice, Adam	FB
1	Ramczyk, Ryan	Т
9	Rice, Monty	LB
1	Ruiz, Cesar	C/G
9	Saunders, Khalen	DT
5	Sewell, Nephi	LB
2	Shaheed, Rashid	WR/RS
3	Shepherd, Nathan	DT
2	Summers, Ty	LB
_	Taylor, Alontae	СВ
0	Werner, Pete	LB
1	Williams, Jamaal	RB
_	Winston, Jameis	QB
9	Wood, Zach	LS
7	Yiadom, Isaac	CB
7	Young, Landon	Т
	DD 4 OTIOT COLLET	
	PRACTICE SQUAD	

10	Callaway, Marquez	WR
88	Davis, Shaq	WR
77	Erving, Cameron	Т
68	Evans II, Mark	OL
95	Heflin, Jack	DT
30	Hicks, Faion	DB
89	Hudson, Tommy	TE
86	Jacobson, Michael	TE
38	Jean-Charles, Shemar	DB
85	Kirklin, Jontre	WR
62	Kraemer, Tommy	G
57	Lalos, Niko	DE
33	Mims, Jordan	RB
58	Orji, Anfernee	LB
76	Penisini, John	NT
26	Robinson, James	RB

26

43

50

23

6

97

64

13

98

59

INJURED RESERVE	
Benjamin, Eno	RB
Connelly, Ryan (PS)	LB
Dowell, Andrew	LB
Lattimore, Marshon	CB
Maye, Marcus	S
Roach, Malcolm	DL
Saldiveri, Nick	OL
Thomas, Michael	WR
Turner, Payton	DE
Turner, Trai	G

National Football League Game Summary

NFL Copyright © 2023 by The National Football League. All rights reserved. This summary and play-by-play is for the express purpose of assisting media in their

coverage of the game; any other use of this material is prohibited without the written permission of the National Football League. Start Time: 1:02 PM EST Date: Sunday, 12/31/2023 **New Orleans Saints at Tampa Bay Buccaneers** at Raymond James Stadium, Tampa, FL Game Day Weather -Game Weather: Clear Temp: 66° F (18.9° C) Humidity: 58%, Wind: SW 5 mph Open Stadium on Natural Grass Outdoor Weather: Clear Officials Referee: Clark, Land (130) Umpire: King, Paul (121) Down Judge: Stephan, Tom (68) Line Judge: Bolinger, Brian (40) Field Judge: Walker, Jabir (26) Side Judge: Pender, Dominique (114) Back Judge: Freeman, Brad (88) Replay Official: Hubbell, Bob (0) Lineups **New Orleans Saints Tampa Bay Buccaneers** Offense Offense Defense Defense WR 22 R.Shaheed DE 96 C.Granderson WR 13 M.Evans DL 94 C.Kancev NT 50 V.Vea IT 75 A.Peat 99 K.Saunders WR 14 C.Godwin 74 J.Hurst 93 N.Shepherd 88 C.Otton 90 L.Hall DI LDE 78 T.Wirfs 0 Y.Diaby C 78 E.McCoy 94 C.Jordan ΙT OI B RG 51 C.Ruiz WILL 20 P.Werner LG 64 A.Stinnie 45 D.White MLB 56 D.Davis C 70 R.Hainsey 54 L.David RT 67 L.Young LB 83 J.Johnson CB 1 A.Tavlor RG 69 C.Mauch OLB 9 J.Trvon WR 29 P.Adebo 12 C.Olave LCB RT 67 L.Goedeke CB 35 J.Dean OB 4 D.Carr RCB 27 I.Yiadom WR 10 T.Palmer CB 27 Z.McCollum RB 21 J.Williams SS 24 J.Abram QB 6 B.Mayfield S 31 A.Winfield 41 A.Kamara FS 32 T.Mathieu RB 1 R.White 23 R.Neal **Substitutions Substitutions** S 0 U.Amadi, WR 5 L.Bowden, QB 7 T.Hill, WR 17 A.Perry, WR 18 K.Kirkwood, K 4 C.McLaughlin, P 5 J.Camarda, LB 8 S.Dennis, WR 19 D.Moore, RB 22 K 19 B.Grupe, DB 31 J.Howden, CB 38 S.Jean-Charles, P 39 L.Hedley, LB 42 C.Edmonds, S 26 K.Merriweather, S 29 C.Izien, DB 30 D.Delaney, DB 32 T.Summers, LB 45 N.Sewell, FB 46 A.Prentice, DB 48 J.Gray, LS 49 Z.Wood, LB J.Hayes, DB 38 D.Pitts, OLB 49 C.Gill, LB 52 K.Britt, OLB 58 M.Watts, G 71 52 D.Jackson, LB 53 Z.Baun, DT 54 P.Mustipher, OT 70 T.Penning, G 73 M.Feiler, T 77 J.Skule, DL 79 P.O'Connor, WR 83 D.Thompkins, TE 87 M.Garcia, G 77 C.Erving, TE 80 J.Graham, TE 87 F.Moreau, DT 90 B.Bresee, P.Durham, TE 89 D.Wells, DL 92 W.Gholston, DL 96 G.Gaines, LS 97 Z.Triner, DE 91 K.Phillips, DE 92 T.Kpassagnon OLB 98 A.Nelson Did Not Play -Did Not Play -QB 2 J.Winston QB 2 K.Trask, RB 44 S.Tucker, G 60 N.Leverett Not Active Not Active QB 3 J.Haener, CB 11 C.Dantzler, RB 25 K.Miller, CB 28 L.Johnson, DE 55 OLB 7 S.Barrett, 3QB 11 J.Wolford, CB 24 C.Davis, TE 41 K.Kieft, LB 51 I.Foskey, OLB 59 M.Rice J.Russell, DL 56 D.Senat, OL 73 B.Walton Field Goals (made () & missed) = B.Grupe (45)(28)(38)2 3 OT 1 4 **Total** 7 10 3 3 0 23 VISITOR: **New Orleans Saints** n n n 13 0 13 HOME: Tampa Bay Buccaneers Scoring Plays Time Play Description (Extra Point) (Drive Info) Visitor **Team** Otr Home 7:04 J.Johnson 4 yd. pass from D.Carr (B.Grupe kick) (14-73, 7:56) Saints 1 7 n 2 1:53 T.Hill 22 yd. pass from D.Carr (B.Grupe kick) (8-60, 3:47) 14 0 Saints 2 Saints 0:09 B.Grupe 45 yd. Field Goal (7-19, 1:25) 17 0 Saints 3 4:25 B.Grupe 28 yd. Field Goal (7-45, 3:05) 20 n 4 7:50 T.Palmer 22 yd. pass from B.Mayfield (C.McLaughlin kick) (8-91, 2:40) 20 7 **Buccaneers** Saints 3:48 B.Grupe 38 yd. Field Goal (9-43, 4:02) 23 7

1:37 C.Godwin 47 yd. pass from B.Mayfield (pass failed) (2-54, 0:15)

Buccaneers

Paid Attendance: 65,471

Time: 3:01

13

23

New Orleans Saints vs Tampa Bay Buccaneers 12/31/2023 at Raymond James Stadium

Final Individual Statistics

New Orleans Saints										Tampa Bay Buccaneers										
RUSHING			ATT	YDS	AVG		LG	TD	RUSH	IING	•	. чр	,	ATT	YDS	AVG	LG	TD		
J.Williams			19	58	3.1		17	0	R.Whi	te				11	42	3.8	16	0		
A.Kamara			10	45	4.5		13	0	C.Edm					3	16	5.3	10	0		
A.Prentice			1	7	7.0		7	0	B.May					1	-1	-1.0	-1	0		
T.Hill			2	1	0.5		2	0	- /											
D.Carr			3	-3	-1.0		-1	0												
Total			35	108	3.1		17	0	Total					15	57	3.8	16	0		
PASSING	ATT	СМР	YDS	SK/YD	TD	LG	IN	RT	PASS	ING		ATT	СМР	YDS	SK/YD	TD I	LG IN	RT		
D.Carr	32	24	197	1/6	2	32	0	111.1	B.May	field		33	22	309	2/17	2	54 2	91.6		
T.Hill	2	1	11	0/0	0	11	0	66.7												
Total	34	25	208	1/6	2	32	0	108.5	Total			33	22	309	2/17	2	54 2	91.6		
PASS RECEIVING		TAR	REC	YDS	AVG		LG	TD	PASS	RECE	IVING		TAR	REC	YDS	AVG	LG	TD		
J.Johnson		12	8	90	11.3		32	1	C.Edn	nonds			6	5	40	8.0	14	0		
J.Williams		4	4	13	3.3		12	0	T.Paln	ner			5	4	84	21.0	54	1		
C.Olave		6	3	26	8.7		14	0	R.Whi	te			4	4	24	6.0	7	0		
T.Hill		2	2	30	15.0		22	1	C.God	lwin			5	3	81	27.0	47	1		
R.Shaheed		3	2	14	7.0		9	0	M.Eva	ns			4	3	70	23.3	35	0		
A.Kamara		2	2	4	2.0		5	0	C.Otto	on			6	2	10	5.0	6	0		
F.Moreau		1	1	13	13.0		13	0	D.Tho	mpkins	S		2	1	0	0.0	0	0		
A.Prentice		1	1	7	7.0		7	0	D.Mod	ore			1	0	0	0.0	0	0		
L.Bowden		1	1	6	6.0		6	0												
A.Perry		2	1	5	5.0		5	0												
Total		34	25	208	8.3		32	2	Total				33	22	309	14.0	54	2		
INTERCEPTIONS			NO	YDS	AVG		LG	TD	INTE	RCEPT	TIONS			NO	YDS	AVG	LG	TD		
A.Taylor			1	0	0.0		0	0												
J.Abram			1	0	0.0		0	0												
Total			2	0	0.0		0	0	Total					0	0	0	0	0		
PUNTING	NO	YDS	AVG	NET	ТВ	I	N20	LG	PUNT	ING		NO	YDS	AVG	NET	ТВ	IN20	LG		
L.Hedley	6	268	44.7	41.2	0		3	51	J.Cam	arda		5	207	41.4	36.0	0	1	51		
Total	6	268	44.7	41.2	0		3	51	Total			5	207	41.4	36.0	0	1	51		
PUNT RETURNS		NO	YDS	AVG	FC		LG	TD	PUNT	RETU	JRNS		NO	YDS	AVG	FC	LG	TD		
R.Shaheed		2	27	13.5	0		16	0	D.Tho	mpkins	5		2	21	10.5	1	12	0		
[DOWNED]		1	0	0.0	0		0	0	[OUT	OF BO	UNDS]		3	0	0.0	0	0	0		
[OUT OF BOUNDS]		2	0	0.0	0		0	0												
Total		2	27	13.5	0		16	0	Total				2	21	10.5	1	12	0		
KICKOFF RETURNS		NO	YDS	AVG	FC		LG	TD	KICK	OFF R	ETURNS		NO	YDS	AVG	FC	LG	TD		
R.Shaheed		2	41	20.5	0		27	0	[TOU	CHBAC	K]		6	0	0.0	0	0	0		
Total		2	41	20.5	0		27	0	Total				0	0	0.0	0	0	0		
New Orleans	s Saints	;																		
FUMBLES					LOS		OV	VN-REC			FORCED	OPP	-REC	YDS	TD	OUT-	·BDS			
J.Abram				0)	0		0	0	0	1		0	0	0		0			
D.Davis				0)	0		0	0	0	0		1	20	0		0			
I.Yiadom				0)	0		0	0	0	0		1	0	0		0			
Total				0)	0		0	0	0	1		2	20	0		0			
Tampa Bay Buccaneers				FUM	LOS	:T	01	VN-REC	VDC	TD	FORCED	ODP)_DEC	YDS	TD	OUT-	.BDC			
FUMBLES							UV					UPP	P-REC			001-	-			
T.Palmer				1		1		0		0	0		0	0	0		0			
R.White				1		1		0		0	0		0	0	0		0			
Total				2		2		0	0	0	0		0	0	0		0			

Final Team Statistics

	Visitor Saints	Home Buccaneers
TOTAL FIRST DOWNS	20	13
By Rushing	6	1
By Passing	13	10
By Penalty	1	2
THIRD DOWN EFFICIENCY	8-18-44.4%	2-8-25.0%
FOURTH DOWN EFFICIENCY	0-0-0.0%	1-1-100.0%
TOTAL NET YARDS	310	349
Total Offensive Plays (inc. times thrown passing)	70	50
Average gain per offensive play	4.4	7.0
NET YARDS RUSHING	108	57
Total Rushing Plays	35	15
Average gain per rushing play	3.1	3.8
Tackles for a loss-number and yards	4-5	2-3
NET YARDS PASSING	202	292
Times thrown - yards lost attempting to pass	1-6	2-17
Gross yards passing	208	309
PASS ATTEMPTS-COMPLETIONS-HAD INTERCEPTED	34-25-0	33-22-2
Avg gain per pass play (inc.# thrown passing)	5.8	8.3
KICKOFFS Number-In End Zone-Touchbacks	6-6-6	3-0-0
PUNTS Number and Average	6-44.7	5-41.4
Had Blocked	0	0
FGs - PATs Had Blocked	0-0	0-0
Net Punting Average	41.2	36.0
TOTAL RETURN YARDAGE (Not Including Kickoffs)	27	21
No. and Yards Punt Returns	2-27	2-21
No. and Yards Kickoff Returns	2-41	0-0
No. and Yards Interception Returns	2-0	0-0
PENALTIES Number and Yards	5-31	5-38
FUMBLES Number and Lost	0-0	2-2
TOUCHDOWNS	2	2
Rushing	0	0
Passing	2	2
EXTRA POINTS Made-Attempts	2-2	1-2
Kicking Made-Attempts	2-2	1-1
Passing Made-Attempts	0-0	0-1
FIELD GOALS Made-Attempts	3-3	0-0
RED ZONE EFFICIENCY	1-3-33%	0-0-0%
GOAL TO GO EFFICIENCY	1-1-100%	0-0-0%
SAFETIES	0	0
FINAL SCORE	23	13
TIME OF POSSESSION	36:38	23:22

New Orleans Saints vs Tampa Bay Buccaneers 12/31/2023 at Raymond James Stadium

Ball Possession And Drive Chart

New Orleans Saints

#	Time Recd	Time Lost		How Ball Obtained	Drive Began	# Play	Yds Gain	Yds Pen	Net Yds	1st Down	Last Scrm	How Given Up
1	15:00	7:04	7:56	Kickoff	NO 27	14	73	0	73	6	* TB 4	Touchdown
2	4:47	2:41	2:06	Punt	NO 32	3	9	0	9	0	NO 41	Punt
3	11:56	7:24	4:32	Interception	NO 2	7	41	-1	40	2	NO 42	Punt
4	5:40	1:53	3:47	Punt	NO 40	8	60	0	60	4	TB 22	Touchdown
5	1:34	0:09	1:25	Punt	TB 46	7	19	0	19	1	TB 27	Field Goal
6	14:01	11:57	2:04	Punt	NO 34	3	10	-5	5	0	NO 39	Punt
7	7:30	4:25	3:05	Fumble	NO 45	7	31	14	45	3	* TB 10	Field Goal
8	1:22	13:00	3:22	Punt	NO 19	6	18	0	18	1	NO 37	Punt
9	11:28	10:30	0:58	Interception	NO 46	3	2	0	2	0	NO 48	Punt
10	7:50	3:48	4:02	Kickoff	NO 37	9	48	-5	43	3	* TB 20	Field Goal
11	3:36	1:52	1:44	Fumble	NO 13	3	2	0	2	0	NO 15	Punt
12	1:37	0:00	1:37	Kickoff	TB 49	3	-3	0	-3	0	NO 49	End of Game

(400) Average NO 33

Tamna	Bay	Buccaneers

	pa sa	,										
#	Time Recd	Time Lost		How Ball Obtained	Drive Began	# Play	Yds Gain	Yds Pen	Net Yds	1st Down	Last Scrm	How Given Up
1	7:04	4:47		Kickoff	TB 25	3	8	0	8	0	TB 33	Punt
2	2:41	11:56		Punt	TB 11	9	42	11	53	3	NO 36	Interception
3	7:24	5:40	1:44	Punt	TB 19	3	2	-5	-3	0	TB 16	Punt
4	1:53	1:34	0:19	Kickoff	TB 25	3	-7	0	-7	0	TB 18	Punt
5	0:09	0:00	0:09	Kickoff	TB 25	1	-1	0	-1	0	TB 25	End of Half
6	15:00	14:01	0:59	Kickoff	TB 25	3	4	0	4	0	TB 29	Punt
7	11:57	7:30	4:27	Punt	TB 22	7	61	-10	51	2	NO 43	Fumble
8	4:25	1:22		Kickoff	TB 25	5	20	0	20	1	TB 45	Punt
9	13:00	11:28		Punt	TB 24	5	21	0	21	2	TB 45	Interception
10	10:30	7:50	2:40	Punt	TB 9	8	91	0	91	4	NO 22	Touchdown
11	3:48	3:36	0:12	Kickoff	TB 25	1	54	0	54	0	TB 25	Fumble
12	1:52	1:37	0:15	Punt	TB 46	2	54	0	54	1	NO 47	Touchdown

(281) Average TB 23

^{*} inside opponent's 20

Time of	Possession by Quarter	1st	2nd	3rd	4th	ОТ	Total
Visitor	New Orleans Saints	10:02	9:44	6:31	10:21		36:38
Home	Tampa Bay Buccaneers	4:58	5:16	8:29	4:39		23:22

Saints: 2 - NO 32

Buccaneers: 6 - TB 25

Kickoff Drive No.-Start Average

Final Defensive Statistics

New Orleans Saints		Regular Defensive Plays										S	pecial ⁻		Misc						
	TKL	AST	СОМВ	SK	/ YDS	TFL	Q	IN	PD	FF	FR	TKL	AST	FF	FR	BL	TKL	AST	FF	FR	
P.Werner	8	1	9	0	0	1	0	0	0	0	0	0	0	0	0	0	0	0	0	0	
J.Abram	5	0	5	0	0	0	0	1	1	1	0	0	0	0	0	0	0	0	0	0	
T.Mathieu	3	2	5	0	0	0	0	0	0	0	0	0	0	0	0	0	0	0	0	0	
P.Adebo	3	1	4	0	0	0	0	0	1	0	0	0	0	0	0	0	0	0	0	0	
A.Taylor	3	1	4	0	0	0	0	1	1	0	0	0	0	0	0	0	0	0	0	0	
K.Saunders	2	2	4	0	0	0	0	0	0	0	0	0	0	0	0	0	0	0	0	0	
D.Davis	1	3	4	0	0	1	0	0	0	0	1	0	0	0	0	0	0	0	0	0	
Z.Baun	3	0	3	1	7	1	2	0	1	0	0	1	0	0	0	0	0	0	0	0	
B.Bresee	1	1	2	1	10	1	1	0	0	0	0	0	0	0	0	0	0	0	0	0	
P.Mustipher	1	0	1	0	0	0	0	0	0	0	0	0	0	0	0	0	0	0	0	0	
N.Shepherd	1	0	1	0	0	1	0	0	0	0	0	0	0	0	0	0	0	0	0	0	
C.Jordan	0	1	1	0	0	0	0	0	0	0	0	0	0	0	0	0	0	0	0	0	
C.Granderson	0	1	1	0	0	0	0	0	0	0	0	0	0	0	0	0	0	0	0	0	
I.Yiadom	0	0	0	0	0	0	0	0	1	0	1	0	0	0	0	0	0	0	0	0	
T.Kpassagnon	0	0	0	0	0	0	0	0	1	0	0	0	0	0	0	0	0	0	0	0	
A.Prentice	0	0	0	0	0	0	0	0	0	0	0	0	1	0	0	0	0	0	0	0	
D.Jackson	0	0	0	0	0	0	0	0	0	0	0	0	1	0	0	0	0	0	0	0	
Total	31	13	44	2	17	5	3	2	6	1	2	1	2	0	0	0	0	0	0	0	

TKL = Tackle AST = Assist COMB = Combined QH=QB Hit IN = Interception PD = Pass Defense FF = Forced Fumble FR = Fumble Recovery

Tampa Bay Buccaneers		Regular Defensive Plays										S	pecial ⁻	Team	S		Misc					
	TKL	AST	СОМВ	SK	/ YDS	TFL	QH	IN	PD	FF	FR	TKL	AST	FF	FR	BL	TKL	AST	FF	FR		
L.David	5	6	11	0	0	0	0	0	0	0	0	0	0	0	0	0	0	0	0	0		
D.White	5	2	7	0	0	1	0	0	1	0	0	0	0	0	0	0	0	0	0	0		
Z.McCollum	5	2	7	0	0	0	0	0	0	0	0	0	0	0	0	0	0	0	0	0		
A.Winfield	5	2	7	0	0	0	0	0	0	0	0	0	0	0	0	0	0	0	0	0		
V.Vea	3	3	6	0	0	0	0	0	0	0	0	0	0	0	0	0	0	0	0	0		
A.Nelson	3	1	4	0	0	1	0	0	1	0	0	0	0	0	0	0	0	0	0	0		
W.Gholston	2	2	4	0	0	0	0	0	0	0	0	0	0	0	0	0	0	0	0	0		
L.Hall	0	4	4	0	0	0	0	0	0	0	0	0	0	0	0	0	0	0	0	0		
C.Kancey	3	0	3	0	0	0	0	0	0	0	0	0	0	0	0	0	0	0	0	0		
K.Merriweather	2	1	3	0	0	0	0	0	0	0	0	1	0	0	0	0	0	0	0	0		
J.Dean	1	2	3	0	0	0	0	0	1	0	0	0	0	0	0	0	0	0	0	0		
C.Izien	1	2	3	0	0	0	0	0	0	0	0	0	0	0	0	0	0	0	0	0		
J.Tryon	1	2	3	0	0	0	0	0	0	0	0	0	0	0	0	0	0	0	0	0		
C.Gill	0	3	3	0	0	0	0	0	0	0	0	0	0	0	0	0	0	0	0	0		
M.Watts	2	0	2	1	6	1	0	0	0	0	0	0	0	0	0	0	0	0	0	0		
Y.Diaby	2	0	2	0	0	2	0	0	0	0	0	0	0	0	0	0	0	0	0	0		
K.Britt	1	1	2	0	0	0	0	0	0	0	0	0	2	0	0	0	0	0	0	0		
P.O'Connor	1	1	2	0	0	1	0	0	0	0	0	0	0	0	0	0	0	0	0	0		
G.Gaines	1	0	1	0	0	0	0	0	0	0	0	0	0	0	0	0	0	0	0	0		
D.Delaney	1	0	1	0	0	1	0	0	0	0	0	0	0	0	0	0	0	0	0	0		
R.Neal	1	0	1	0	0	0	0	0	0	0	0	0	0	0	0	0	0	0	0	0		
S.Dennis	0	0	0	0	0	0	0	0	0	0	0	1	0	0	0	0	0	0	0	0		
J.Camarda	0	0	0	0	0	0	0	0	0	0	0	1	0	0	0	0	0	0	0	0		
D.Moore	0	0	0	0	0	0	0	0	0	0	0	0	1	0	0	0	1	0	0	0		
C.Otton	0	0	0	0	0	0	0	0	0	0	0	0	0	0	0	0	1	0	0	0		
L.Goedeke	0	0	0	0	0	0	0	0	0	0	0	0	0	0	0	0	1	0	0	0		
T.Palmer	0	0	0	0	0	0	0	0	0	0	0	0	0	0	0	0	1	0	0	0		
Total	45	34	79	1	6	7	0	0	3	0	0	3	3	0	0	0	4	0	0	0		

New Orleans Saints vs Tampa Bay Buccaneers 12/31/2023 at Raymond James Stadium

First Half Summary

PERIOD SCORES

TIME OF POSSESSION

		Scoring Flays —	
		Scoring Plays	
Buccaneers	0 0 = 0	Buccaneers	10:14
Saints	7 10 = 17	Saints	19:46

Team	Qtr	Time	Play Description (Extra Point) (Drive Info)	Visitor	Home
Saints	1	7:04	J.Johnson 4 yd. pass from D.Carr (B.Grupe kick) (14-73, 7:56)	7	0
Saints	2	1:53	T.Hill 22 yd. pass from D.Carr (B.Grupe kick) (8-60, 3:47)	14	0
Saints	2	0:09	B.Grupe 45 yd. Field Goal (7-19, 1:25)	17	0

	New Orleans Saints	Tampa Bay Buccaneers
TOTAL FIRST DOWNS	13	3
First Downs Rushing-Passing-by Penalty	4 - 9 - 0	0 - 1 - 2
THIRD DOWN EFFICIENCY	6-9-66.7%	1-4-25.0%
TOTAL NET YARDS	202	44
Total Offensive Plays	38	19
NET YARDS RUSHING	57	8
NET YARDS PASSING	145	36
Gross Yards Passing	151	43
Times thrown-yards lost attempting to pass	1-6	1-7
Pass Attempts-Completions-Had Intercepted	22 - 18 - 0	10 - 5 - 1
Punts-Number and Average	2 - 43.5	3 - 41.0
Penalties-Number and Yards	3 - 21	3 - 14
Fumbles-Number and Lost	0 - 0	0 - 0
Red Zone Efficiency	1-1-100%	0-0-0%
Average Drive Start	NO 31	TB 21

	Ne	w Orlea	ans Sai	ints					Tampa Bay Buccaneers											
RUSHING			ATT	YDS	AV	G	LG	TD.	RUSHING			ATT	YDS	AV	G	LG	TD			
A.Kamara			10	45	4.	.5	13	0	R.White			6	11	1.	.8	5	0			
J.Williams			5	12	2.	.4	7	0	B.Mayfield			1	-1	-1.	.0	-1	0			
									C.Edmonds			1	-2	-2.	.0	-2	0			
Total			15	57	3.	.8	13	0	Total			8	8	1.	.0	5	0			
PASSING	ATT	СМР	YDS	SK/YD	TD	LG	IN	RT	PASSING	ATT	СМР	YDS	SK/YD	TD	LG	IN	RT			
D.Carr	21	17	140	1/6	2	32	0	126.2	B.Mayfield	10	5	43	1/7	0	33	1	22.1			
T.Hill	1	1	11	0/0	0	11	0	112.5												
Total	22	18	151	1/6	2	32	0	125.6	Total	10	5	43	1/7	0	33	1	22.1			
PASS RECEIVING		TAR	REC	YDS	AV	G	LG	TD	PASS RECEIVING		TAR	REC	YDS	AV	G	LG	TD			
J.Johnson		7	6	70	11.	.7	32	1	M.Evans		2	2	35	17.	.5	33	0			
T.Hill		2	2	30	15.	.0	22	. 1	C.Otton		3	1	4	4.	.0	4	0			
R.Shaheed		2	2	14	7.	.0	9	0	C.Edmonds		2	1	4	4.	.0	4	0			
C.Olave		4	2	12	6.	.0	11	. 0	D.Thompkins		1	1	0	0.	.0	0	0			
A.Kamara		2	2	4	2.	.0	5	0	C.Godwin		1	0	0	0.	.0	0	0			
F.Moreau		1	1	13	13.	.0	13	0	T.Palmer		1	0	0	0.	.0	0	0			
L.Bowden		1	1	6	6.	.0	6	0												
A.Perry		2	1	5	5.	.0	5	0												
J.Williams		1	1	-3	-3.	.0	-3	0												
Total		22	18	151	8.	.4	32	2	Total		10	5	43	8.	.6	33	0			

New Orleans Saints			R			Spe	Misc													
	TKL	AST	СОМВ	SK	/ YDS	TFL	Q	IN	PD	FF	FR	TKL	AST	FF	FR	BL	TKL	AST	FF	FR
P.Werner	2	1	3	0	0	1	0	0	0	0	0	0	0	0	0	0	0	0	0	0
Z.Baun	2	0	2	1	7	1	2	0	0	0	0	0	0	0	0	0	0	0	0	0
K.Saunders	1	1	2	0	0	0	0	0	0	0	0	0	0	0	0	0	0	0	0	0
A.Taylor	1	1	2	0	0	0	0	1	1	0	0	0	0	0	0	0	0	0	0	0
Total	6	3	9	1	7	2	2	1	1	0	0	0	0	0	0	0	0	0	0	0

New Orleans Saints vs Tampa Bay Buccaneers 12/31/2023 at Raymond James Stadium

First Half Summary

Tampa Bay Buccaneers			R	egular			S	pecial '	Misc											
	TKL	AST	СОМВ	SK	/ YDS	TFL	QH	IN	PD	FF	FR	TKL	AST	FF	FR	BL	TKL	AST	FF	FR
A.Winfield	4	1	5	0	0	0	0	0	0	0	0	0	0	0	0	0	0	0	0	0
L.David	3	2	5	0	0	0	0	0	0	0	0	0	0	0	0	0	0	0	0	0
D.White	3	2	5	0	0	1	0	0	0	0	0	0	0	0	0	0	0	0	0	0
Z.McCollum	4	0	4	0	0	0	0	0	0	0	0	0	0	0	0	0	0	0	0	0
Total	14	5	19	0	0	1	0	0	0	0	0	0	0	0	0	0	0	0	0	0

Play By Play First Quarter 12/31/2023

TB wins the coin toss and elects to defer. NO elects to Receive, and TB elects to defend the south goal.

J.Camarda kicks 52 yards from TB 35 to NO 13. R.Shaheed to NO 27 for 14 yards (S.Dennis, K.Britt).

New Orleans Saints at 15:00, (1st play from scrimmage 14:56)

1-10-NO 27	(14:56) (Shotgun) D.Carr pass short right to J.Johnson to NO 31 for 4 yards (Z.McCollum).	
2-6-NO 31	(14:17) (Shotgun) T.Hill pass short right to J.Johnson pushed ob at NO 42 for 11 yards (K.Merriweather).	P1
<u>1-10-NO 42</u>	(13:45) D.Carr pass incomplete short left to C.Olave.	
2-10-NO 42	(13:40) A.Kamara right guard to TB 45 for 13 yards (A.Winfield, C.Izien).	R2
<u>1-10-TB 45</u>	(13:03) (Shotgun) J.Williams right guard to TB 47 for -2 yards (D.White).	
2-12-TB 47	(12:26) D.Carr pass short left to R.Shaheed to TB 42 for 5 yards (C.Izien).	
3-7-TB 42	(11:40) (Shotgun) D.Carr pass short right to C.Olave to TB 31 for 11 yards (Z.McCollum).	P3
<u>1-10-TB 31</u>	(11:02) J.Williams right guard to TB 27 for 4 yards (Z.McCollum).	
2-6-TB 27	(10:22) (Shotgun) J.Williams up the middle to TB 20 for 7 yards (L.David; D.White).	R4
<u>1-10-TB 20</u>	(9:42) D.Carr pass short right to T.Hill pushed ob at TB 12 for 8 yards (K.Merriweather).	
2-2-TB 12	(9:06) A.Kamara left tackle to TB 9 for 3 yards (P.O'Connor; A.Nelson).	R5
<u>1-9-TB 9</u>	(8:31) (Shotgun) A.Kamara left guard to TB 3 for 6 yards (G.Gaines, A.Winfield).	
2-3-TB 3	(7:48) A.Kamara up the middle to TB 4 for -1 yards (P.O'Connor, C.Gill).	
3-4-TB 4	(7:08) (Shotgun) D.Carr pass short left to J.Johnson for 4 yards, TOUCHDOWN.	P6
	B.Grupe extra point is GOOD, Center-Z.Wood, Holder-L.Hedley.	

Timeout at 07:04.

NO 7 TB 0, 14 plays, 73 yards, 7:56 drive, 7:56 elapsed

B.Grupe kicks 65 yards from NO 35 to end zone, Touchback.

Tampa Bay Buccaneers at 7:04

1-10-TB 25	(7:04) (Shotgun) R.White right guard to TB 30 for 5 yards (D.Davis; C.Jordan).
2-5-TB 30	(6:27) (Shotgun) B.Mayfield pass short middle to C.Otton to TB 34 for 4 yards (P.Werner).
3-1-TB 34	(5:41) (Shotgun) R.White left guard to TB 33 for -1 yards (P.Werner).
4-2-TB 33	(4:59) J.Camarda punts 51 yards to NO 16, Center-Z.Triner. R.Shaheed to NO 32 for 16 yards (K.Britt; D.Moore).

Timeout at 04:47.

New Orleans Saints at 4:47

1-10-NO 32	(4:47) A.Kamara up the middle to NO 35 for 3 yards (V.Vea).
2-7-NO 35	$ (4:12) \ (Shotgun) \ D. Carr \ pass \ short \ left \ to \ A. Kamara \ to \ NO \ 40 \ for \ 5 \ yards \ (L. David). $
3-2-NO 40	(3:30) (Shotgun) D.Carr pass short right to C.Olave to NO 41 for 1 yard (L.David).
4-1-NO 41	(2:49) L.Hedley punts 48 yards to TB 11, Center-Z.Wood, out of bounds.

Timeout at 02:41.

Tampa Bay Buccaneers at 2:41

1-10-TB 11	(2:41) (Shotgun) B.Mayfield pass incomplete short left to C.Otton (I.Yiadom).	
2-10-TB 11	(2:37) (Shotgun) R.White right tackle to TB 12 for 1 yard (J.Abram).	
3-9-TB 12	(1:58) (Shotgun) B.Mayfield sacked at TB 6 for -6 yards (B.Bresee).	
	PENALTY on NO-B.Bresee, Face Mask, 15 yards, enforced at TB 12 - No Play.	X1
<u>1-10-TB 27</u>	(1:34) (Shotgun) R.White up the middle to TB 28 for 1 yard (B.Bresee; P.Werner).	
2-9-TB 28	(:54) (Shotgun) B.Mayfield pass short middle to D.Thompkins pushed ob at TB 28 for no gain (T.Mathieu).	
3-9-TB 28	(:15) (Shotgun) B.Mayfield pass deep right to M.Evans to NO 39 for 33 yards (P.Adebo).	P2

END OF QUARTER		Time	First Downs				Efficiencies		
	Score	Poss	R	P	X	T	3 Down	4 Down	
New Orleans Saints	7	10:02	3	3	0	6	2/3	0/0	
Tampa Bay Buccaneers	0	4:58	0	1	1	2	1/2	0/0	

Second Quarter Play By Play 12/31/2023 Tampa Bay Buccaneers continued. 1-10-NO 39 (15:00) (Shotgun) R. White up the middle to NO 37 for 2 yards (P. Mustipher, A. Taylor). 2-8-NO 37 (14:24) (Shotgun) B.Mayfield pass short right to R.White to NO 26 for 11 yards (C.Jordan). PENALTY on TB-C.Mauch, Ineligible Downfield Pass, 4 yards, enforced at NO 37 - No Play. 2-12-NO 41 (13:52) (Shotgun) B.Mayfield pass short right to M.Evans to NO 39 for 2 yards (A.Taylor). 3-10-NO 39 (13:10) (Shotgun) PENALTY on TB-M.Evans, False Start, 5 yards, enforced at NO 39 - No Play. 3-15-NO 44 (12:48) (Shotgun) B.Mayfield pass incomplete short left to D.Moore (I.Yiadom). X3 PENALTY on NO-P.Adebo, Illegal Contact, 5 yards, enforced at NO 44 - No Play. 1-10-NO 39 (12:42) (Shotgun) J.Skule reported in as eligible. R.White up the middle to NO 36 for 3 yards (K.Saunders). (12:03) (Shotgun) B.Mayfield pass deep left intended for T.Palmer INTERCEPTED by A.Taylor at NO 2. A.Taylor to NO 2 for no gain (C.Otton). 2-7-NO 36 NO-N.Sewell was injured during the play. Timeout at 11:56. New Orleans Saints at 11:56 1-10-NO 2 (11:56) M.Garcia reported in as eligible. PENALTY on NO-D.Carr, False Start, 1 yard, enforced at NO 2 - No Play. 1-11-NO 1 (11:56) J.Williams up the middle to NO 1 for no gain (J.Dean). 2-11-NO 1 (11:18) J.Williams right tackle to NO 4 for 3 yards (V.Vea; W.Gholston). NO-L.Young was injured during the play. Timeout at 11:05. 3-8-NO 4 (10:57) D.Carr pass deep middle to J.Johnson to NO 36 for 32 yards (A.Winfield). **P7** (10:16) A.Kamara right guard to NO 47 for 11 yards (D.White). R8 1-10-NO 36 1-10-NO 47 (9:33) M.Garcia reported in as eligible. A.Kamara right end pushed ob at TB 49 for 4 yards (A.Winfield). 2-6-TB 49 (8:55) (Shotgun) D.Carr pass short left to J.Williams to NO 48 for -3 yards (Y.Diaby). 3-9-NO 48 (8:10) (Shotgun) D.Carr sacked ob at NO 42 for -6 yards (M.Watts). 4-15-NO 42 (7:32) L.Hedley punts 39 yards to TB 19, Center-Z.Wood, fair catch by D.Thompkins. Timeout at 07:24. Tampa Bay Buccaneers at 7:24 1-10-TB 19 (7:24) J.Skule reported in as eligible. B.Mayfield pass short right to C.Edmonds to TB 23 for 4 yards (Z.Baun, K.Saunders). 2-6-TB 23 (6:50) (No Huddle) C.Edmonds up the middle to TB 21 for -2 yards (N.Shepherd). 3-8-TB 21 (6:11) (Shotgun) PENALTY on TB-R. Hainsey, False Start, 5 yards, enforced at TB 21 - No Play. 3-13-TB 16 (5:56) (Shotgun) B.Mayfield pass incomplete short right to C.Edmonds [Z.Baun]. 4-13-TB 16 (5:50) J.Camarda punts 44 yards to NO 40, Center-Z.Triner, downed by TB-J.Hayes. Timeout at 05:40. New Orleans Saints at 5:40 1-10-NO 40 P9 (5:40) D.Carr pass short right to J.Johnson ran ob at TB 48 for 12 yards (Z.McCollum). 1-10-TB 48 (5:08) (Shotgun) A.Kamara up the middle to TB 45 for 3 yards (L.David; K.Merriweather). 2-7-TB 45 (4:24) (Shotgun) D.Carr pass incomplete short right to A.Perry. 3-7-TB 45 (4:21) (Shotgun) D.Carr pass short middle to F.Moreau to TB 32 for 13 yards (D.White). P10 1-10-TB 32 (3:43) A.Kamara right tackle to TB 32 for no gain (C.Kancey). 2-10-TB 32 (3:04) A.Kamara right end to TB 29 for 3 yards (A.Nelson). Timeout #1 by NO at 02:16. 3-7-TB 29 (2:16) (Shotgun) D.Carr pass short left to J.Johnson to TB 22 for 7 yards (M.Watts). P11 Two-Minute Warning 1-10-TB 22 (2:00) (Shotgun) D.Carr pass deep left to T.Hill for 22 yards, TOUCHDOWN. P12 B.Grupe extra point is GOOD, Center-Z.Wood, Holder-L.Hedley. NO 14 TB 0, 8 plays, 60 yards, 3:47 drive, 13:07 elapsed B.Grupe kicks 65 yards from NO 35 to end zone, Touchback. Tampa Bay Buccaneers at 1:53 1-10-TB 25 (1:53) (Shotgun) B.Mayfield pass incomplete short right to C.Otton (P.Adebo). 2-10-TB 25 (1:50) (Shotgun) B.Mayfield pass incomplete short right to C.Godwin. 3-10-TB 25 (1:45) (Shotgun) B.Mayfield sacked at TB 18 for -7 yards (Z.Baun).

Timeout #2 by NO at 01:39.

(1:39) J.Camarda punts 28 yards to TB 46, Center-Z.Triner, out of bounds.

4-17-TB 18

New Orleans Saints vs Tampa Bay Buccaneers at Raymond James Stadium

Timeout at 01:34.

New Orleans Saints at 1:34

NO 17 TB 0, 7 plays, 19 yards, 1:25 drive, 14:51 elapsed				
4-6-TB 27	(:14) B.Grupe 45 yard field goal is GOOD, Center-Z.Wood, Holder-L.Hedley.			
3-6-TB 27	(:18) (No Huddle, Shotgun) D.Carr pass incomplete short left to J.Johnson.			
2-11-TB 32	2 (:46) (Shotgun) D.Carr pass short left to A.Perry to TB 27 for 5 yards (L.David).			
<u>1-10-TB 31</u>	1 (:52) (Shotgun) D.Carr pass short left to A.Kamara pushed ob at TB 32 for -1 yards (D.Delaney, J.Dean).			
3-4-TB 40	(:57) (Shotgun) D.Carr pass short left to R.Shaheed pushed ob at TB 31 for 9 yards (A.Winfield).	P13		
2-4-TB 40	(1:00) (No Huddle, Shotgun) D.Carr pass incomplete short right to C.Olave.			
1-10-TB 46	6 (1:34) (Shotgun) D.Carr pass short right to L.Bowden to TB 40 for 6 yards (L.Hall; D.White).			

B.Grupe kicks 65 yards from NO 35 to end zone, Touchback.

Tampa Bay Buccaneers at 0:09

1-10-TB 25 (:09) B.Mayfield kneels to TB 24 for -1 yards.

END OF QUARTER		First Downs				Efficiencies		
	Score	Poss	R	P	X	T	3 Down	4 Down
New Orleans Saints	17	9:44	1	6	0	7	4/6	0/0
Tampa Bay Buccaneers	0	5:16	0	0	1	1	0/2	0/0

Third Quarter Play By Play 12/31/2023

TB elects to Receive, and NO elects to defend the North goal.

B.Grupe kicks 65 yards from NO 35 to end zone, Touchback.

Tampa Bay Buccaneers at 15:00

1-10-TB 25	(15:00) (Shotgun) B.Mayfield pass incomplete deep right to C.Otton.
2-10-TB 25	(14:57) (Shotgun) R.White up the middle to TB 29 for 4 yards (K.Saunders; D.Davis).
3-6-TB 29	(14:14) (Shotgun) B.Mayfield pass incomplete deep right to M.Evans.
4-6-TB 29	(14:07) J.Camarda punts 37 yards to NO 34, Center-Z.Triner, out of bounds.

Timeout at 14:01.

New Orleans Saints at 14:01

1-10-NO 34	(14:01) PENALTY on NO-C.Erving, False Start, 5 yards, enforced at NO 34 - No Play.
1-15-NO 29	(14:01) (Shotgun) D.Carr pass short right to J.Williams to NO 30 for 1 yard (Z.McCollum, J.Tryon).
2-14-NO 30	(13:28) J.Williams right tackle to NO 32 for 2 yards (C.Kancey, L.David).
3-12-NO 32	(12:49) (Shotgun) D.Carr pass short right to A.Prentice to NO 39 for 7 yards (D.White, Z.McCollum).
4-5-NO 39	(12:08) L.Hedley punts 48 yards to TB 13, Center-Z.Wood. D.Thompkins to TB 22 for 9 yards (Z.Baun).

Timeout at 11:57.

Tampa Bay Buccaneers at 11:57

1-10-TB 22	(11:57) (Shotgun) R.White right tackle to TB 26 for 4 yards (P.Werner).	
	PENALTY on TB-L.Goedeke, Offensive Holding, 10 yards, enforced at TB 22 - No Play.	
1-20-TB 12	(11:31) (Shotgun) B.Mayfield pass short left to R.White to TB 19 for 7 yards (P.Werner).	
2-13-TB 19	(10:57) (Shotgun) R.White up the middle to TB 23 for 4 yards (P.Werner, C.Granderson).	
3-9-TB 23	(10:19) (Shotgun) B.Mayfield pass short right to T.Palmer to TB 33 for 10 yards (A.Taylor).	P4
<u>1-10-TB 33</u>	(9:35) (Shotgun) R.White left guard to TB 39 for 6 yards (Z.Baun, D.Davis).	
2-4-TB 39	(9:01) (Shotgun) C.Edmonds left end ran ob at TB 49 for 10 yards (P.Werner).	R5
<u>1-10-TB 49</u>	(8:24) (Shotgun) C.Edmonds left guard to NO 43 for 8 yards (T.Mathieu).	
2-2-NO 43	(7:46) (Shotgun) R.White right end to NO 27 for 16 yards (J.Abram). FUMBLES (J.Abram), RECOVERED by NO-D.Davis at NO 25. D.Davis to NO 45 for 20 yards (L.Goedeke).	
Timeout at 07:30		

Timeout at 07:30.

New Orleans Saints at 7:30

Timeout at 04:25		
4-6-TB 10	(4:29) B.Grupe 28 yard field goal is GOOD, Center-Z.Wood, Holder-L.Hedley.	
3-9-TB 13	(5:09) (Shotgun) D.Carr pass short left to J.Williams to TB 10 for 3 yards (V.Vea; C.Izien).	
2-10-TB 14	(5:47) J.Williams up the middle to TB 13 for 1 yard (L.David).	
<u>1-10-TB 14</u>	(5:53) D.Carr pass incomplete short right to C.Olave.	
	PENALTY on TB-A.Nelson, Horse Collar Tackle, 14 yards, enforced at TB 28.	X16
2-9-TB 40	(6:11) (Shotgun) D.Carr pass short left to J.Williams to TB 28 for 12 yards (A.Nelson).	P15
<u>1-10-TB 41</u>	(6:51) J.Williams left end to TB 40 for 1 yard (L.Hall; C.Gill).	
1-10-NO 45	(7:30) D.Carr pass short left to C.Olave to TB 41 for 14 yards (R.Neal).	P14

Timeout at 04:25.

NO 20 TB 0, 7 plays, 45 yards, 1 penalty, 3:05 drive, 10:35 elapsed

B.Grupe kicks 65 yards from NO 35 to end zone, Touchback.

Tampa Bay Buccaneers at 4:25

 	41.00	
4-9-TB 45	(1:34) J.Camarda punts 47 yards to NO 8, Center-Z.Triner. R.Shaheed to NO 19 for 11 yards (K.Merriweather).	
3-13-TB 41	(2:12) (Shotgun) B.Mayfield pass short right to R.White pushed ob at TB 45 for 4 yards (J.Abram).	
2-3-NO 49	(2:54) (No Huddle, Shotgun) B.Mayfield sacked at TB 41 for -10 yards (B.Bresee).	
<u>1-10-TB 44</u>	(3:21) (No Huddle, Shotgun) B.Mayfield pass short right to R.White pushed ob at NO 49 for 7 yards (P.Werner).	
2-9-TB 26	(3:48) (Shotgun) B.Mayfield pass short middle to C.Godwin to TB 44 for 18 yards (A.Taylor).	P6
1-10-TB 25	(4:25) (Shotgun) R.White right guard to TB 26 for 1 yard (K.Saunders).	

New Orleans Saints at 1:22

1-10-NO 19	(1:22) J.Williams up the middle to NO 19 for no gain (K.Britt, V.Vea).
2-10-NO 19	(:43) (Shotgun) J. Williams up the middle to NO 25 for 6 yards (J.Tryon, L.David).

New Orleans Saints vs Tampa Bay Buccaneers at Raymond James Stadium

END OF QUARTER		Time	First Downs				Efficiencies	
	Score	Poss	R	P	\mathbf{X}	T	3 Down	4 Down
New Orleans Saints	20	6:31	0	2	1	3	0/2	0/0
Tampa Bay Buccaneers	0	8:29	1	2	0	3	1/3	0/0

Fourth Quarter Play By Play 12/31/2023 New Orleans Saints continued. 3-4-NO 25 (15:00) (Shotgun) D.Carr pass short right to J.Johnson pushed ob at NO 33 for 8 yards (L.David). P17 Penalty on TB-L.David, Defensive Holding, declined. 1-10-NO 33 (14:38) M.Garcia reported in as eligible. J.Williams right tackle to NO 36 for 3 yards (C.Kancey). 2-7-NO 36 (13:52) J.Williams up the middle to NO 37 for 1 yard (V.Vea). (13:11) (Shotgun) D.Carr pass incomplete deep right to J.Johnson. 3-6-NO 37 4-6-NO 37 (13:06) L.Hedley punts 39 yards to TB 24, Center-Z.Wood, out of bounds. Timeout at 13:00. Tampa Bay Buccaneers at 13:00 1-10-TB 24 (13:00) (Shotgun) B.Mayfield pass short right to C.Edmonds to TB 29 for 5 yards (P.Werner). 2-5-TB 29 (12:38) (No Huddle, Shotgun) B.Mayfield pass short right to C.Otton to TB 35 for 6 yards (P.Werner). P7 1-10-TB 35 (12:13) (No Huddle, Shotgun) B.Mayfield pass incomplete short left to D.Thompkins. 2-10-TB 35 (12:08) (No Huddle, Shotgun) B.Mayfield pass short left to C.Edmonds ran ob at TB 45 for 10 yards (T.Mathieu). **P8** 1-10-TB 45 (11:34) (Shotgun) B.Mayfield pass short right intended for D.Moore INTERCEPTED by J.Abram (T.Kpassagnon) at NO 46. J.Abram to NO 46 for no gain (D.Moore). Timeout at 11:28. New Orleans Saints at 11:28 1-10-NO 46 (11:28) M.Garcia reported in as eligible. D.Carr pass incomplete short left to R.Shaheed (J.Dean). 2-10-NO 46 (11:24) (Shotgun) T.Hill left end to NO 48 for 2 yards (W.Gholston). 3-8-NO 48 (10:43) (Shotgun) D.Carr pass incomplete short middle to J.Johnson (D.White). 4-8-NO 48 (10:38) L.Hedley punts 43 yards to TB 9, Center-Z.Wood, out of bounds. Tampa Bay Buccaneers at 10:30 1-10-TB 9 (10:30) (Shotgun) B.Mayfield pass deep right to M.Evans pushed ob at TB 44 for 35 yards (P.Adebo). P9 1-10-TB 44 (10:01) (Shotgun) B.Mayfield pass incomplete short right to C.Otton. 2-10-TB 44 (9:55) (Shotgun) B.Mayfield pass short right to C.Edmonds to NO 42 for 14 yards (T.Mathieu; P.Adebo). P10 1-10-NO 42 (9:25) (No Huddle, Shotgun) B.Mayfield pass incomplete short middle to C.Godwin (Z.Baun). NO-T.Kpassagnon was injured during the play. 2-10-NO 42 (9:19) (Shotgun) B.Mayfield pass short left to T.Palmer to NO 44 for -2 yards (D.Davis). 3-12-NO 44 (8:57) (No Huddle, Shotgun) B.Mayfield pass short middle to R.White to NO 38 for 6 yards (J.Abram). 4-6-NO 38 (8:20) (Shotgun) B.Mayfield pass short middle to C.Godwin to NO 22 for 16 yards (P.Adebo, T.Mathieu). P11 1-10-NO 22 (7:56) (No Huddle, Shotgun) B.Mayfield pass deep middle to T.Palmer for 22 yards, TOUCHDOWN. P12 C.McLaughlin extra point is GOOD, Center-Z.Triner, Holder-J.Camarda. NO 20 TB 7, 8 plays, 91 yards, 2:40 drive, 7:10 elapsed J.Camarda kicks 55 yards from TB 35 to NO 10. R.Shaheed to NO 37 for 27 yards (J.Camarda). New Orleans Saints at 7:50, (1st play from scrimmage 7:44) 1-10-NO 37 (7:44) D.Carr pass short right to J.Johnson to NO 49 for 12 yards (A.Winfield, L.David). P18 1-10-NO 49 (7:01) M.Garcia reported in as eligible. J.Williams right end to TB 34 for 17 yards (Z.McCollum; A.Winfield). R19 1-10-TB 34 (6:16) J.Williams up the middle to TB 31 for 3 yards (K.Britt; L.Hall). 2-7-TB 31 (5:34) (Shotgun) T.Hill pass incomplete short right to J.Johnson (A.Nelson). 3-7-TB 31 (5:30) (Shotgun) A.Prentice up the middle to TB 24 for 7 yards (D.White). R20 Timeout #1 by NO at 04:49. 1-10-TB 24 (4:49) (Shotgun) M.Garcia and T.Penning reported in as eligible. T.Hill left guard to TB 25 for -1 yards (Y.Diaby, L.David). Timeout #1 by TB at 04:45. 2-11-TB 25 (4:45) M.Garcia reported in as eligible. J.Williams left guard to TB 20 for 5 yards (W.Gholston). Timeout #2 by TB at 04:36. 3-6-TB 20 (4:36) (Shotgun) J.Williams up the middle to TB 15 for 5 yards (J.Tryon; L.Hall). Timeout #2 by NO at 03:51. 4-1-TB 15 (3:51) (Field Goal formation) PENALTY on NO-A.Peat, False Start, 5 yards, enforced at TB 15 - No Play. 4-6-TB 20 (3:51) B.Grupe 38 yard field goal is GOOD, Center-Z.Wood, Holder-L.Hedley. NO 23 TB 7, 9 plays, 43 yards, 4:02 drive, 11:12 elapsed

Tampa Bay Buccaneers at 3:48

B.Grupe kicks 65 yards from NO 35 to end zone, Touchback.

New Orleans Saints vs Tampa Bay Buccaneers at Raymond James Stadium

(3:48) (Shotgun) B.Mayfield pass deep left to T.Palmer to NO 21 for 54 yards. FUMBLES, RECOVERED by NO-I.Yiadom at NO 13. I.Yiadom 1-10-TB 25 to NO 13 for no gain (T.Palmer).

New Orleans Saints at 3:36

(3:36) M.Garcia reported in as eligible. J.Williams up the middle to NO 12 for -1 yards (A.Nelson, J.Dean).

2-11-NO 12 (2:53) J.Williams left tackle to NO 12 for no gain (V.Vea).

Timeout #3 by TB at 02:49.

3-11-NO 12 (2:49) J.Williams up the middle to NO 15 for 3 yards (C.Gill; W.Gholston).

(2:04) L.Hedley punts 51 yards to TB 34, Center-Z.Wood. D.Thompkins to TB 46 for 12 yards (A.Prentice; D.Jackson). 4-8-NO 15

Two-Minute Warning

2-3-NO 47

1-10-NO 13

Tampa Bay Buccaneers at 1:52

1-10-TB 46 (1:52) (Shotgun) B.Mayfield pass short right to C.Edmonds pushed ob at NO 47 for 7 yards (J.Abram).

(1:47) (Shotgun) B.Mayfield pass deep right to C.Godwin for 47 yards, TOUCHDOWN.

TWO-POINT CONVERSION ATTEMPT. B. Mayfield pass to C. Godwin is complete. ATTEMPT SUCCEEDS.

PENALTY on NO-T.Mathieu, Roughing the Passer, 15 yards, enforced between downs.

The Replay Official reviewed the illegal touch pass ruling, and the play was REVERSED.

TWO-POINT CONVERSION ATTEMPT. B.Mayfield pass to C.Godwin is complete. ATTEMPT SUCCEEDS.

Penalty on NO-T.Mathieu, Roughing the Passer, offsetting, enforced at NO 2 - No Play.

Penalty on TB-C.Godwin, Illegal Touch Pass, offsetting.

TWO-POINT CONVERSION ATTEMPT. B.Mayfield pass to M.Evans is incomplete. ATTEMPT FAILS. DEFENSIVE TWO-POINT ATTEMPT.

P.Adebo intercepted the try attempt. ATTEMPT FAILS.

NO 23 TB 13, 2 plays, 54 yards, 0:15 drive, 13:23 elapsed

J.Camarda kicks onside 14 yards from TB 35 to TB 49. F.Moreau (didn't try to advance) to TB 49 for no gain.

New Orleans Saints at 1:37, (1st play from scrimmage 1:36)

1-10-TB 49 (1:36) D.Carr kneels to 50 for -1 yards. 2-11-50 (:58) D.Carr kneels to NO 49 for -1 yards. 3-12-NO 49 (:31) D.Carr kneels to NO 48 for -1 yards.

END OF QUARTER		Time	ime First Downs				Efficiencies		
	Score	Poss	R	P	X	T	3 Down	4 Down	
New Orleans Saints	23	10:21	2	2	0	4	2/7	0/0	
Tampa Bay Buccaneers	13	4:39	0	7	0	7	0/1	1/1	

P13

Miscellaneous Statistics Report

New Orleans Saints vs Tampa Bay Buccaneers 12/31/2023 at Raymond James Stadium

Ten Longest Plays for New Orleans Saints

Yards	Qtr	Play Start	Play Description
32	2	3-8-NO 4	(10:57) D.Carr pass deep middle to J.Johnson to NO 36 for 32 yards (A.Winfield).
26	3	2-9-TB 40	(6:11) (Shotgun) D.Carr pass short left to J.Williams to TB 28 for 12 yards (A.Nelson). PENALTY on TB-A.Nelson, Horse Collar Tackle, 14 yards, enforced at TB 28.
22	2	1-10-TB 22	(2:00) (Shotgun) D.Carr pass deep left to T.Hill for 22 yards, TOUCHDOWN.
17	4	1-10-NO 49	(7:01) M.Garcia reported in as eligible. J.Williams right end to TB 34 for 17 yards (Z.McCollum; A.Winfield).
14	3	1-10-NO 45	(7:30) D.Carr pass short left to C.Olave to TB 41 for 14 yards (R.Neal).
13	1	2-10-NO 42	(13:40) A.Kamara right guard to TB 45 for 13 yards (A.Winfield, C.Izien).
13	2	3-7-TB 45	(4:21) (Shotgun) D.Carr pass short middle to F.Moreau to TB 32 for 13 yards (D.White).
12	2	1-10-NO 40	(5:40) D.Carr pass short right to J.Johnson ran ob at TB 48 for 12 yards (Z.McCollum).
12	4	1-10-NO 37	(7:44) D.Carr pass short right to J.Johnson to NO 49 for 12 yards (A.Winfield, L.David).
11	1	2-6-NO 31	(14:17) (Shotgun) T.Hill pass short right to J.Johnson pushed ob at NO 42 for 11 yards (K.Merriweather).

Ten Longest Plays for Tampa Bay Buccaneers

Yards	Qtr	Play Start	Play Description
47	4	2-3-NO 47	(1:47) (Shotgun) B.Mayfield pass deep right to C.Godwin for 47 yards, TOUCHDOWN.
35	4	1-10-TB 9	(10:30) (Shotgun) B.Mayfield pass deep right to M.Evans pushed ob at TB 44 for 35 yards (P.Adebo).
33	1	3-9-TB 28	(:15) (Shotgun) B.Mayfield pass deep right to M.Evans to NO 39 for 33 yards (P.Adebo).
22	4	1-10-NO 22	(7:56) (No Huddle, Shotgun) B.Mayfield pass deep middle to T.Palmer for 22 yards, TOUCHDOWN.
18	3	2-9-TB 26	(3:48) (Shotgun) B.Mayfield pass short middle to C.Godwin to TB 44 for 18 yards (A.Taylor).
16	4	4-6-NO 38	(8:20) (Shotgun) B.Mayfield pass short middle to C.Godwin to NO 22 for 16 yards (P.Adebo, T.Mathieu).
14	4	2-10-TB 44	(9:55) (Shotgun) B.Mayfield pass short right to C.Edmonds to NO 42 for 14 yards (T.Mathieu; P.Adebo).
10	3	3-9-TB 23	(10:19) (Shotgun) B.Mayfield pass short right to T.Palmer to TB 33 for 10 yards (A.Taylor).
10	3	2-4-TB 39	(9:01) (Shotgun) C.Edmonds left end ran ob at TB 49 for 10 yards (P.Werner).
10	4	2-10-TB 35	(12:08) (No Huddle, Shotgun) B.Mayfield pass short left to C.Edmonds ran ob at TB 45 for 10 yards (T.Mathieu).

Touchdown Sco	ring Information	Offense	Defense	Special Teams	
VISITOR	New Orleans Saints	2	0	0	
HOME	Tampa Bay Buccaneers	2	0	0	

Player Scoring Information

Club	Player	TD	Rush TD	Rec K TD	O TD	Punt In TD	t TD	Fum TD	Misc TD	FG	ХP	2Pt Rush	2Pt Rec	Sfty	Points
NO	B.Grupe	0	0	0	0	0	0	0	0	3	2	0	0	0	11
NO	J.Johnson	0	0	1	0	0	0	0	0	0	0	0	0	0	6
NO	T.Hill	0	0	1	0	0	0	0	0	0	0	0	0	0	6
TB	T.Palmer	0	0	1	0	0	0	0	0	0	0	0	0	0	6
TB	C.Godwin	0	0	1	0	0	0	0	0	0	0	0	0	0	6
TB	C.McLaughlin	0	0	0	0	0	0	0	0	0	1	0	0	0	1

Possession Detail	First H	alf	Second I	Half	Game		
	Visitor	Home	Visitor	Home	Visitor	Home	
Largest Lead	17	0	20	0	20	0	
Drives Leading	4	0	7	0	11	0	
Time of Possession Leading	11:50	0:00	16:52	0:00	28:42	0:00	
Largest Deficit	0	-17	0	-20	0	-20	
Drives Trailing	0	5	0	7	0	12	
Time of Possession Trailing	0:00	10:14	0:00	13:08	0:00	23:22	
Times Score Tied Up		0		0		0	
Lead Changes		1		0		1	



POSTGAME NOTES AND QUOTES

GREG BENSEL * SENIOR VICE PRESIDENT OF COMMUNICATIONS

NEW ORLEANS SAINTS VS TAMPA BAY BUCCANEERS SUNDAY, DECEMBER 31, 2023 • RAYMOND JAMES STADIUM SAINTS POSTGAME NOTES

- The New Orleans Saints defeated the Tampa Bay Buccaneers 23-13 Sunday.
- With the win, the Saints improve to 8-8 on the year. They move into a tie for first place in the NFC South with the Buccaneers. For the Saints to win the NFC South, they will need to defeat the Atlanta Falcons in Week 18 at the Caesars Superdome and the Buccaneers will have to lose to or tie the Carolina Panthers in Charlotte.
- The Saints improve to 40-24 all time against Tampa Bay, including 19-10 on the road. They have won six of their last seven contests at Raymond James Stadium.
- The Buccaneers became the second team the Saints have 40 wins against, joining the Atlanta Falcons.
- The Saints outgained Tampa Bay on the ground 108-57.
- The Saints outgained the Buccaneers 202-44 in the first half. They held the ball for 19:46 compared to just 10:14 for Tampa.
- 42 of Tampa's 44 yards in the first half came on one drive. Outside of that nine-play, 42-yard drive, the Bucs totaled three yards on 10 plays. The 44 net yards surrendered were the lowest first half total given up by New Orleans in 2023.
- The Saints converted 13 first downs and allowed just three to the Buccaneers in the first half.
- New Orleans allowed the Bucs to complete just two of eight (25.0%) third-down attempts.
- The Saints dominated time of possession, 36:38-23:22. They ran 70 offensive plays to Tampa's 50.
- New Orleans won the turnover battle 4-0, forcing two fumbles and intercepting Buccaneers QB Baker Mayfield twice. It was the first time Mayfield was picked off twice in a contest this season
- QB **Derek Carr** completed 24-of-32 passes for 197 yards and two touchdowns, zero interceptions and a 111.1 passer rating.
- Carr surpassed Jim Kelly to move into 31st all the all-time passing touchdown list, tossing his 238th score in the second quarter.
- TE **Juwan Johnson** had a monster day, tallying six catches for 70 yards and a touchdown in the first half alone. Johnson finished with a career-high eight catches for a career-best 90 yards, including a season-long 32-yard grab and the score.
- RB **Alvin Kamara** carried the ball 10 times for 45 yards (4.5 avg.) before leaving the game at halftime with an ankle injury. Combined with two receptions for four yards, Kamara surpassed the 10,000-yard total yards from scrimmage mark, the first Saint to ever do so (10,048).
- RB **Jamaal Williams** carried the load in the second half, totaling 19 attempts for a season-high 58 yards, also catching four passes for 13 yards for a team-best 71 total yards from scrimmage.
- TE **Taysom Hill** completed one pass for 11 yards, carried the ball twice for one yard and caught two passes for 30 yards and, including a 22-yard touchdown. It is Hill's fourth-career game with a touchdown catch and a pass completion.
- WR/RS Rashid Shaheed had two catches for 14 yards, returned two punts for 27 yards and two kickoffs for 41 yards for 82 all-purpose yards.
- The New Orleans offensive line surrendered only one sack.
- LB **Pete Werner** led the Saints with nine tackles (eight solo).
- Rookie DT Bryan Bresee finished with two tackles (one solo) and one sack.
- LB Zack Baun finished with three solo tackles, one sack, one pass defense and one special teams stop.

- DB Johnathan Abram recorded his first career forced fumble and first interception of the season to go with one pass defense. He finished with five solo tackles on the afternoon.
- LB **Demaro Davis** finished the game with four tackles (one solo), one stop for loss and one fumble recovery.
- CB Alontae Taylor recorded his first career interception in the second quarter, picking off Mayfield at the Saints two-yard line.
- CB **Paulson Adebo** finished with four tackles (three solo) and one pass defense and also intercepted a two-point attempt late in the contest to secure a 23-12 victory with 1:37 left.
- P **Lou Hedley** pinned his 30th punt of the season inside of the 20, moving into second place for most punts inside the 20-yard line in Saints history.
- K Blake Grupe went a perfect three-for-three on field goals, connected on both PAT attempts and had all six kickoffs sail through the end zone for touchbacks. He is now tied with Wil Lutz (2016) for the most field goals by a rookie in New Orleans history.



BUCCANEERS POSTGAME QUOTES 12-31-23

HEAD COACH TODD BOWLES

(On what went wrong today)

"Our coaches have to come up with a better gameplan on both sides of the ball, and the players have to play it better. We were off kilter from the start. They (New Orleans) did a good job manufacturing a drive down the field keeping us off balance. They did a good job getting turnovers. They did what they were supposed to do, and came in here to do it, and we didn't."

(On the lack of pressure on Saints QB Derek Carr)

"We had to stop it because the ball was coming out pretty quick. He wasn't holding the ball long enough for us to get the pass rush, so we tried to cover. I didn't think in the first half we tackled well when the ball was dumped down there. I thought they cleaned it up some in the second half."

(On the sense of urgency coming into today's game with a chance to clinch the NFC South division title)

"[There] was still urgency – they just played better than us, you know? They played better than us, they executed better than us, they won the turnover battle. Usually when you do those types of things in the games that we play against them, you win the game."

(On not getting WR Mike Evans more involved)

"They did a good job of taking away Mike and Chris [Godwin] early on. They disguised it well and ran guys over to him. If it looked like he was there, it wasn't there. And they did a good job beating us up front at the line of scrimmage on both sides of the ball."

(On how well can the Buccaneers put today's loss behind them and move forward to getting a win next week against Carolina)

"We have to. It'll sink in today. Obviously, we know we have to win next week. We weren't trying to bring it to next week. Obviously, we wanted to win the one today. We didn't win the one today. We have to come back on Tuesday, and we have to be really focused. We've got to be ready, and we have to execute. [It] doesn't matter who we played today – a good team, a bad team, a college team, a high school team – we wouldn't have won the game."

(On the status of QB Baker Mayfield)

"He went back out there. Obviously, it was a late hit. I've got to look at the film again to see what happened to him, but he went back out there after he got hurt. So, we'll see how he feels."

(On the productivity of Saints tight ends Juwan Johnson and Taysom Hill) "Like I said, we didn't tackle well underneath coverage. We had leverage – we didn't tackle well."



(On his message to the team)

"We definitely stunk it up as coaches. We stunk it up as players. We didn't play up to our standard. We're trying to win our division and we didn't win one. We have another chance next week and we [need to] come back Tuesday ready to work. By any means necessary, we have to show up Sunday."

(On why he thinks the Saints defense has found success against the Buccaneers at Raymond James Stadium the last few years)

"It's not just us. They play like that against everybody if you watch them. They have a hell of a defense. They have some guys over there that can make plays. Dennis (Allen) does a good job scheming us up. We've just got to do a better job of executing."

QUARTERBACK BAKER MAYFIELD

(On how he feels after the late hit towards the end of that game)

"Ribs don't feel too great right now. X-rays, as of right now, are negative so that's good but we'll do more exams to see what's really bugging me. But, don't have anything right now besides just sore."

(On how this is the second game that he's been hit late by the Saints)

"Yeah, it was one of those late scramble plays that – you know, last second throwing the ball the Chris [Godwin], obviously. Yeah, they're going to take hits. They're a physical team. They played that way today. They hit us right in the mouth from the get-go. So, not exactly the mentality that we wanted to come out with. Needed to be the more physical team and we weren't today."

(On why the offense had trouble clicking today)

"I think there's many reasons. But, starting with physicality like I just mentioned. We have just got to execute better. I think there was – I think when we look back at the tape, a lot of little things and the things we were doing well, we didn't today. And it starts – you know, timing on some of the past game stuff up front and the run game. Like I said, they were more physical today and they threw us off our tempo."

(On if the Buccaneers didn't have the same urgency as they did in recent games) "I wouldn't say that. I think we prepared great all week. I think mentality-wise, preparation – we were great. We just did not come out and bring it to Sunday. Did not translate. And so, can't have that. We've got to be able to show up when we need it. But luckily, we have one more game to seal this thing. Once again, back's against the wall. So, somewhere we've been before and we've got to get it fixed and move forward."

(On his message to the team this week)

"Same thing. One-game-at-a-time mentality. It doesn't change for us. We've got to win this next game in Carolina to win the division and go from there. All you need is to get a chance to get in and we're still sitting right where we need to be. Obviously, would've loved to have done it today with two games left, but it didn't happen. So, one-game mentality and our season is on the line."



(On what was different to cause four turnovers this game)

"Yeah, the first one – I've got to give Trey [Palmer] a better chance to run under it. One-on-one ball – Alontae Taylor made a hell of a play, to be honest with you. And the other one, just a horrible throw. I didn't get my feet over to the right side. I think I'll see the footwork on that when I watch the film and see if that was probably the main issue. And then we've just got to take care of it. Obviously, Rachaad [White] was trying to make a big play. They swarm to the ball. They're a physical defense. They rallied to the ball so we've got to take care of it too."

(On how hard it was for things to work today)

"Yeah, it's just one of those days where nothing seems to get going. And then when we had a chance – yeah, couldn't get it. One of those days where you look at it and see the things that went wrong and be like 'Alright, we've got to get it fixed. Here's where it went wrong' and move on."

(On needed to bounce back quickly)

"Yeah, everything we did to bounce back from our midseason lull – we put ourselves in a position to win the division, so it's still right in front of us. This hurts because, like I said, we would have loved to have done it at home. But, didn't get it done so we'll have to next week on the road."

(On if a win against the Panthers will be sentimental for him)

"My mentality playing against the Panthers – the guys in the locker room are great. For other reasons, I'll be extremely motivated to play. Obviously, the division is on the line. There's many things. Everyone in our locker room should be motivated, not just me, personally."

(On how tough it is to play with sore ribs as a quarterback.)

"It'll get easier throughout the week. The first few days are always the worst. I've had a few broken ribs here and there and obviously, like I said, nothing showed to that extent as of right now so yeah, I'll be able to deal with it and go from there."

LINEBACKER LAVONTE DAVID

(On the disappointment of today's performance and result)

"Very disappointing. It was like we didn't know what was at stake. We came out very flat on both sides of the ball. It's something that we've got to take to the chin. They came out and beat us. We've definitely got to get better. Learn from it and get better next week."

(On what the Saints did right today)

"You've got to give them their props, they won the game. But at the end of the day, we didn't play our best on both sides of the ball. We came out very flat and [weren't] executing. It's disappointing for me to say, but we [weren't] ready today. I don't know for what reason. With everything at stake, we weren't ready today. I wasn't ready as a leader to get everybody ready and going. We're definitely going to have to get ready for next week. That's the good thing about it is we've got another opportunity next week and we're going to learn from this one."



(On what needs to be corrected to be ready to go next week vs. the Carolina Panthers) "It's just knowing you only get these opportunities once in a lifetime. All these opportunities don't come around often. You have to know what's at stake. We've just got to be better. You can't take this stuff for granted. We worked so hard to get here and we just let it go like that. We can't allow that to happen. We've got to learn from this, look ourselves in the mirror this week, be better, come out better next week and have a better showing."

(On getting the sense of urgency back)

"It's a one-game season. We can get it back ASAP – we've just got to go back to the drawing board. Get back to us being us. [The things that] had us on that four-game winning streak – us playing with swagger and us executing on both sides of the ball. We've got to get back to that."

WIDE RECEIVER MIKE EVANS

(On how much the magnitude of this game weighed on his mind)

"Not mine. It didn't weigh on my mind at all. I was coming out here hoping we would play some great ball like we have been. The Saints stopped us. They played great today."

(On if he thought the loss was due to self-inflicted errors)

"It was definitely a lot of self-inflicted errors, but they definitely were the more physical team today. A lot of cloud coverage over top of me for the majority of the game. I was able to make some plays when I got one-on-one [coverage], but it wasn't much."

(On regaining momentum going into a must win game next week)

"Keep working. You know we wanted to win this one really bad, and it didn't happen. Fortunately, for us, we have a chance to clinch the division next week against a very scrappy team. I know their record doesn't show it, but they're really scrappy, so we have to come with it next week."

(On if there is something the Saints do that makes it difficult to move the ball) They're very sound. They're smart on defense. When they play zone, they're talking out there, they're communicating. They're very physical and they're nasty."

RUNNING BACK RACHAAD WHITE

(On trying to create momentum after falling behind early in the game) "That is just very hard. That is just very rare – we had zero [points] going into the fourth quarter. Sometimes you [have] to just charge it to the game. Like, you just have them days at the end of the day. Unfortunately for us, we had a bad game at a bad time."

(On having another opportunity next week to win the NFC South)

"And that's all we can ask for. That's all you can ask for in life is an opportunity, so we are going to do our best to do what we need to do this week to prepare. We know Carolina [are not] going to be pushovers either. Like you said, it's a division game, and they [are] going to come out swinging. We just have to make sure we swing first."



(On how he plans to personally hit the reset button)

"Honestly, everything I was just saying. You have got to understand that it happened. You [are not always] going to have a great game or a good game. I was on a good stretch. I was on a good run and now defenses are on me. I have to do a better job at just looking, seeing how people are going to play me, and things like that. But, also understanding that losses come with the game and come with the territory. Like you said, we have another huge opportunity. That's all that matters is the next opportunity."

(On the message after the game)

"The message was really just look in the mirror. At the end of the day, you [have] to reassess. You [have] to look at the mistakes you made. After you look at that, you have to keep pushing, you have to keep fighting. I mean, we can't really dwell. So yes, after we correct what needs to be corrected, you [have] to move on to the next opportunity."

SAFETY ANTOINE WINFIELD JR.

(On the mindset of the team heading into next week)

"[The] mindset [is] win and we're in. We know it's a must win for us to get into the playoffs and that's going to be our mindset, right there."

(On his thoughts following Sunday's loss)

"Just get better and get ready for next week. That's all I'm thinking about – just making sure we are prepared next week to go ahead and win because, you know, it's a big game for us."

(On why the team came out flat on Sunday)

"It just happens – it's football. They came out and executed, and we didn't. So that's just what happened today."

-BUCCANEERS-



SAINTS POSTGAME QUOTES 12-31-23

HEAD COACH DENNIS ALLEN

Opening Statement:

"Happy New Year to everybody. Good team win for our football team. [I] still feel like there were some things we could have done better. [I] still felt like there were a few things that we left out there on the field, but I thought, particularly in the first half, we played really well in the first half in all three phases. I thought the field position (battle) was a big part of the game. I think the takeaways in the game were a big part of the game. I think we ran the ball a little bit better offensively, which opened up some things in the passing game. We did a good job on third down, converting on third down. Look, there are lot of good things that we did. Obviously the first drive of the game, taking it down there, being able to score points, putting seven on the board I thought was big for our football team. I am proud of the way that our guys continue to compete. I'm proud of the way our guys continue to fight, and I'm proud of the way that they played today. Now we [have] to digest this and then get ready for Atlanta."

(On if this game was a hard effort performance to pull off after the state of the team following last week's loss)

"I think state of the team is probably...I'm sure everybody has their own opinions about the state of the team, right? But I've never questioned the mindset of our team. I've never questioned the toughness of our team. I have never questioned the [competitiveness] of our team. Look, this game we play is hard. It's not easy. There are some times that you have to fight back after a tough loss, but I told the team last night we've got to handle hard well, and I thought our guys did that today."

(On how he feels about how his team responded to his message about doing hard well) "Look, it's positive. I think when we have faced some adversity, I think our guys are generally respondent. We knew our backs were against the wall and we knew that if we didn't take care of business today, that it did not matter what happened anywhere else. We knew that we had to win this game, and I think our guys had the mindset that we were coming in here to win. And that's what they did."

(On S Johnathan Abram's performance)

"I thought he played really well. I was extremely proud of him, happy for him. The way he played — great effort play on the strip to cause the fumble that Demario [Davis] recovered. There [were] a number of things he did well, obviously that play stands out, but here's a guy that's been kind of on the practice squad, then he's on the roster. [He] probably hadn't gotten as many opportunities as he would like, but he's one of the ones that's got probably the most time on the iPad in terms of studying what the opponents are doing. He works extremely hard at it, and he got his opportunity, and he performed well."



(On what went into the decision of Abram playing)

"Well I think...look, primarily it was because we had a rookie player (Jordan Howden) that missed the early part of the week practice and I think, particularly for a young player, I think you've got to practice to be able to play and play well. And look, it doesn't really matter how he gets the opportunity, it's about taking advantage of the opportunity and I thought he did a good job of that."

(On TE Juwan Johnson's performance)

"I thought he played really well today. Here's another guy that... look, we have had a number of guys that have kind of gotten challenged a little bit, and they have responded to the challenge. Juwan Johnson being one of them. I think the last couple of weeks Juwan has really responded to it and performed well. Obviously, the touchdown was a big play in the game. The third down catch down the middle of the field was a huge play in the game — it changes field position. He catches the boot, I guess it was the fourth quarter there, and gets us in some good field position, so I thought he played well. I thought he played through a little bit of a shoulder injury and came back out and played and competed, so I was really proud of him."

(On the first half being the best the team has played collectively on both sides of the ball) "Yeah, look, it's been a long season, so I think there have been some times where I feel like our team's played really well in a lot of spurts. But yes, I do. I feel like that was all three phases, I think, that contributed to us being able to get out to that lead in the first half."

(On QB Derek Carr taking a different approach)

"Well, I think A, he' s feeling a little bit better. Obviously, he's had a couple of things that have nagged him throughout the season, and I think he's probably...Look, nobody is 100% healthy at this time of the year, but I think he's closer to that now than maybe where he was a month or a month-and-a-half ago. So yeah, I think he's been performing much better over the last month or six weeks of the season. I think a lot of that is health related."

(On if the team's performance today is in line with his expectations for the team) "Still not perfect, but it's been improved. We're guaranteed one more opportunity to go and prove it a little bit more and that's what we're going to focus on."

(On CB Alontae Taylor's performance today)

"Alontae was awesome today, really. Again, that's the enjoyment I get out of coaching – when the guy hits a rough patch and you challenge him. Look, he got benched. That is hard, that's hard to take [but] he responded the right way. You guys asked me, 'How is he going to respond?' I think he responded the right way. I think he did that today, so I was extremely proud of him."

(On the use of tight ends today)

"The fact that we used the tight ends says we felt like there was something maybe we could hopefully take advantage of. And again, look you never know exactly how the game is going to play out. I mean, we kind of have an idea of what they may try to do and yet we don't have a contract with them, they can kind of do whatever they want to do and we have to be able to react to it. In this game, there are some things that I think that they were trying to do to obviously take away some of our receivers. So, the tight ends played a little bit of a bigger role – specifically, Juwan [Johnson]."



(On Johnson's Confidence in himself)

"You guys have heard this because I got it from one of my mentors, but confidence is born from demonstrated ability. That's the same thing for us as coaches – when we see you do it, we have more confidence that you can do it again. When you as a player see yourself do it, you have more confidence that you can do it again. So, I think all of those things work together. But yeah, certainly we have confidence in him and throwing him the football."

(On RB Alvin Kamara's injury)

"Yeah, so he sprained his ankle...I think it was on the sideline over there, in the first half right before the end of the half, when he got tackled on their sideline over there. [He] kind of came in, got it looked at, came out after the half to try to test it out, and just didn't feel like he was going to be able to be functional enough to help us win."

(On if it was a high-ankle sprain)

"I don't know that. I know it's an ankle sprain, I haven't gotten into all of the details as to what it is."

(On the players that got pulled out for knee injuries)

"Nephi [Sewell] has a pretty significant knee injury that he is going to miss significant time with. Landon [Young], I think it's the same knee he hurt earlier in the training camp, so very similar situation with him. I have to get all my injury report, but I know that was a couple that were pretty significant."

(On T Cameron Erving stepping in and replacing T Landon Young)

"Obviously, when you're watching the offense, it's much more difficult to see everything that's happening inside. Usually, if I don't hear his name being said, then I'm assuming he's doing some pretty decent things. I didn't hear his name [being] called out a lot so, nothing stood out to me like, 'Ah, that was not good.' So, I'm assuming that he at least stepped in and did a decent job."

(On the key to slowing down the Buccaneers offense)

"The biggest thing for this game was we had to win the line of scrimmage. We had to win the line of scrimmage on offense, had to win the line of scrimmage on defense. Our OL [Offensive Line] and our DL [Defensive Line] had to play well for us for us to have a chance to win this game. Like I said earlier, it wasn't perfect, but I thought, overall, we were able to make enough plays up-front on both sides of the ball to do enough to win the line of scrimmage, to give ourselves a chance to win."

(On what went wrong in the final minutes)

"We can't let the ball get over our heads. We didn't play as well as we needed to in those two instances. That's why when you look at the game you say, 'Well it wasn't perfect.' So, we've got to go back, make the corrections, [and] fix that because that's inexcusable to let the ball go over your head. When you get in those situations, you have been playing well for such a long time during it one way, don't change how you are playing. There's that fine line of, 'Well am I just going to play soft and easy and let them throw the ball underneath? Or am I going to play the way I've been playing for the last 58 minutes?' So, we'll look at it and our guys will learn from it."



QUARTERBACK DEREK CARR

(On the need to start fast) "We needed to start fast against this team. They're leading the division—excellent on defense. Coach [Dennis Allen] challenged us this week, individually [and] as a team—certain units. So, getting that score early, I think just lit everybody up. [TE] Juwan [Johnson] made a great, tough catch—tight window. Had to take a hit for us, he did, and I think that ignited everybody. I really do. The belief—it's one thing to keep being positive. But, when it comes to fruition, I think the belief gets higher."

(On his on-field connection with TE Juwan Johnson) "I thought we began to do things nice and see certain things and then he gets hurt. Then you saw Taysom [Hill] step up and fill that role—how many catches he's had—can't remember-the Houston game and so on and so forth. But, making big plays for me and for us-especially down in the red zone again today. I think you've seen that position and role get filled by Taysom and other guys. Then, Juwan comes back healthy and his role is his role. When the plays are dialed to him, he's able to make those plays. None bigger than the one down the middle to get us out of [being] backed up. To catch that and make a front flip, one of the best safeties in the league hitting him, that was unbelievable."

(On if his early chemistry in training camp with Juwan Johnson affects their play now) "Yeah, absolutely. [Juwan Johnson] is another guy, that when the defense is doing their thing and I'm doing my extra work, he's down there catching balls for me. He's down there working with me – getting me extra reps. We threw that route, I think, three or four times extra on that left side in practice. We felt like we didn't really like it and we needed to work on it. Man, he catches it – catches a touchdown today. So, we're always working at that chemistry. It's never perfect. This is NFL football – it's never going to be perfect. But, we definitely rely on all those reps we've had together, for sure."

(On Dennis Allen saying his play has been better since he has been healthier) "You know me, man. I can't make an excuse or because I have been playing well. 'Oh, yeah. My shoulder – I feel better.' I do feel better – I can always be honest with you. I do feel better. But, I'll let [Dennis Allen] and other guys [can] talk on that."

(On the touchdown pass to Taysom Hill) "Well, he did a great job of using help to get a pick. Taysom's so fast that he got the guy in a trail position and I was able to not overthrow him – just give him a ball that he can react to. He made an outstanding play and I'm thankful he landed in the end zone."

(On being able to get Adam Prentice a carry after his fumble in the first meeting) "Yeah, that was awesome. I'm not going to lie to you, when I went to hand that ball [off], that's usually [Alvin Kamara] back there. When I went [back], I was like, 'Adam!' — and he took off. It was a huge run for us to take some time off of the clock. But, I know for his confidence, too, he was probably thinking of the last time he played these guys. I even told [running backs coach] Joel [Thomas] on the sideline that was huge for [Prentice] to be in there for that play and have that opportunity to show — because I'm sure he was thinking of the last game. Just like I was thinking of the last game. I think I was fresh off the Green Bay game. I was very frustrated with certain things with things I could and couldn't do. So, it's always good to win a division game to get back at somebody and get a win because they got after us the first time."



(On players stepping up to combat the loss of Landon Young and Alvin Kamara) "Those are two guys, you know, again you can't just replace guys. Landon and AK are great teammates, great players, great people for our locker room and for our team and I thought that Cam [Erving] stepped up huge for us coming in in that role. He has done that before for us in the season and he's played well. I thought he did a great job. I thought Jamaal [Williams] stepping up - that's no shock to me – Jamaal is one of the best running backs - power running backs that you are going to find. And he's one of the most enthusiastic – he's a different cat, but he's one of my favorite teammates I have ever had because of his love for, not only the game, but his love for his teammates. You know, he tells us all the time 'I'm going to run through someone's face for y'all, this ain't for me.' You know, and when you have a guy like that you can always go to bat with him and Taysom [Hill] could probably talk about him even more, you know, with the years they spent together, but the short time I have been with him, he brightens my day every time I see him and to see him get a lot of carries, make some tough yards for us today, against a really good run defense, I thought he did a good job."

(On Jonathan Abrams's successful performance)

"I was so happy. You know, we obviously were together with the Raiders. I've seen his development, I've seen his growth, and I'm more proud of who he's become off the field and the type of man he's become, the type of father he wants to be. You know, as much growth as he's made on the field, off the field he's done even better and I'm so proud of that because he's worked hard at it. I thank God for him because he's a great teammate, you know, even though on the scout team sometimes he's a saboteur and it is what it is because that's Jon. You know, but when he got his chance he made a lot of great plays."

(On team "playoff mentality" mindset)

"We're still alive playing for something – job's not done. You know, one of my favorite - my favorite athlete of all time, that is one of his most famous quotes. You know, 'job's not finished.' So until we run out of time I'm going to keep believing, I'm going to keep working. We can't feel satisfied because we have to win. You know, we came in with the expectation to win, we had to win, we did, it feels good, but we have to play another team that we didn't beat this year. And so I'm looking forward to that matchup and we'll start on them as soon as we can."

(On success against the Buccaneers defensive pressure)

"That was some of the most - that was the saw capital of the world today. They were bringing every form of corner, nickel, you know, safeties, and, you know, base linebackers, SAM, WILL, inside pressure, outside pressure, picks, stunts, and our guys didn't give up a sack. I know it says one on that sheet, that was my fault I thought I threw it away. So I want to credit our offensive line with an amazing job that they did. You know, our two offensive line coaches with the plan that they gave us. Because, you know, when they give us a plan and we go out there and execute it, it's awesome when you come away with those results. Because that's really tough to do against this team. They have a lot of disguises, they hide their pressures better than anybody else, they do a fantastic job, and they've played a lot of football together, you can tell. So, to come out of that with one sack, which was my fault, but none by the offensive line, that's an amazing feat that they had and they deserve a lot of credit.



SAFETY JOHNATHAN ABRAM

(On studying week in and week out.)

"I'm gradually growing as a player and I mean, the only way that you have any real thing, in life, is you have to put the time and effort in. So, I mean, that's kind of why I prepare the same because I never know – or anybody never knows – when your moment is going to come. So, first, I'll got to thank God for the moment. He gave me the opportunity to showcase everything that I've been learning because I haven't been the guy to soak in the moment of me being on the practice squad and any of those things. So, I kind of just show up the same, I study the same. So, from those moments, I study hard just so I can try to help the guys in the room make plays. So, when I was over there with the iPad and the pencil, I was taking notes. You know, charting the routes and things of that nature to try to help them be a step faster. Just trying to do my 1/11th."

(On what he saw this week that allowed them to lock-in this game.)

"Well, the coaches have done an amazing job of giving us the information of what they like to do and preparing us for really good gameplan to take away what they do best and make them play with their left hand. So, I think that was the biggest thing."

(On being a player waiting for his opportunity.)

"It's like any other thing in life. You've just got to put your faith in God and know that he will bring you through on the other side because it's not something easy to handle. We all want to be out there. We all want what we want out of life. Sometimes that doesn't align with what God has in store for you. So, you kind of just have to trust in Him and just do your part, just do your work and know that God is going to bring you through."

QUARTERBACK TAYSOM HILL

(On his touchdown reception)

"Yeah, I mean Derek [Carr] described it very well. We came out, we knew it was man [coverage], and that's what you're kind of hoping for when you're in my position. We had a nice natural pick and Derek gave me a good ball. That was it."

(On getting the tight ends involved and what it does for their offense)

"I don't know. I guess, typically, at the tight end role, you're catching balls over the middle and some of those balls typically end up being high-percentage throws. I look at some of the receptions we had in that room today and I felt like a lot of them moved the chains, so that was fun to see. And I think it was also one of those things [where] you don't know who it's going to be when you are playing the Saints offensively – is it going to be outside, 'Sheed' (Rashid Shaheed), Chris [Olave], Lynn [Bowden Jr.], A.T. [Perry], or are we going to have the guys inside in the tight end room and running backs? So, we have a lot of weapons and [there were] a lot of opportunities for the tight ends today."

(On if this was their most complete game of the season)

"Yeah, I think that's fair-offensive, defensive, special teams. It felt like it was a really clean game-defense forced four turnovers. You have a defense that creates four turnovers, and we don't turn it over. Special teams played a clean game, and man, it was great from every aspect."



TIGHT END JUWAN JOHNSON

(On how conversations with Dennis Allen challenging him)

"They were tough conversations. Whether I liked it or not, I had to receive it. He's our head coach and he challenged me and that's something I had to take full on. He knows I haven't had the year I necessarily wanted, haven't been performing the way I wanted to. He challenged me and those are some tough times, it's been a rough couple of weeks. I've leaned on my family, I've leaned on my teammates, I've leaned on the coaches, a bunch in the last few weeks and its really paid off. God is good. I'm at this point right now. I'm preforming now to what my capabilities are. There is still meat left on the bone. I still feel like there is more that I could be doing. I missed the pass later on in the second quarter that could have got us into some scoring positions, so there is definitely still meat on the bone that I can get. I feel like I'm just only touching the surface and there is more for me to do."

(On how he capitalized on an opportunity to prevail during the game) "The opportunity was given, and I just had to capitalize on it. That's really what it was,

"The opportunity was given, and I just had to capitalize on it. That's really what it was, just opportunity, preparation, attitude, just all of it kind of mixed together. Obviously, it is what it is, but right now the opportunities are given and I'm just trying to capitalize on them."

(On his attitude towards being challenged by Coach Dennis Allen)

"Whatever is private, always comes to light. The gameplan will reflect it, whatever the case might be. I was challenged and it was really about my attitude. It was really about how my teammates would see it, and that's really how the approach that I had. If I'm being challenged, they are going to see me and see how I react to it. That's something I really wanted to show my teammates, how I reacted to it and how I took it. It only caused me to work harder, it only caused me to study a bit harder, stay a little bit longer, show up a little bit earlier. It's just the attitude I have to have. I know I'm a guy that tries to do all the right things. When you try to do all the right things, it's a matter of doing the right things, better. So that's the one thing I try to do."

(On what went right during Sunday's game)

"Everything was clicking, everything worked out. The defense was playing lights out and the offense was playing really well. Just from the first drive, we were hitting on all cylinders. That's the good thing about it. When we have two positive plays starting off, to start the drive, just any drive, it's really going to end up being a positive outcome. That is what we tried to do, get first downs. Just try to have positive plays. There weren't a lot of negative plays in that first drive. So the way it happened, scored a touchdown, we were seven up, so we are feeling good, and have the defense feeling good, knowing that they could play from ahead.