

RAIDERS

NOVEMBER 22, 2015 10:00 A.M. PT | FORD FIELD



OAKLAND RAIDERS WEEKLY RELEASE

1220 HARBOR BAY PARKWAY | ALAMEDA, CA 94502 | RAIDERS.COM

WEEK 11 | NOVEMBER 22, 2015 | 10:00 A.M. PT | FORD FIELD





IINS



The Oakland Raiders will head out on the road for another game in the Eastern Time Zone as they travel to face the Detroit Lions on Sunday, Nov. 22 at 10:00 a.m. PT at Ford Field. The Lions are one of the Raiders' more unfamiliar opponents in the league, as the two teams have only faced off 11 times in their history. This week marks the first of two straight road games for the Silver and Black, as they will head to Tennessee to take on the Titans next week. It marks the second straight week the Raiders will play an NFC North opponent and third time this season. Oakland has not played in Detroit since 2003. Last week, the Raiders fell at home against the Minnesota Vikings, 14-30. The Lions won a divisional match-up on the road against the Green Bay Packers, 18-16.

The Raiders hosted the Vikings last Sunday at the Coliseum in a game that came down to the final minutes. The Raiders' defense held the Vikings to just 122 net passing yards and posted four sacks, with DE Khalil Mack, LB Aldon Smith, DE Mario Edwards Jr. and LB Curtis Lofton each recording one. QB Derek **Carr** threw for over 300 yards - for the third straight game - on 29-of-43 passing and connected on two touchdowns. WR Andre Holmes hauled in his fourth touchdown reception of the season on a 34-yard throw from Carr and TE Clive Walford caught his third touchdown of the year. WR Amari Cooper led the team in receiving, adding 79 yards and five receptions to his record-setting rookie totals. The Raiders' rushing attack was paced by RB Latavius Murray, who led the way with 48 rushing yards on 12 carries. FB/RB Jamize Olawale provided a spark, posting a career-high 59 total yards (35 receiving and 24 rushing), including 4.8 yards per carry.

Next week, the Raiders will travel to Tennessee after Thanksgiving to play the Titans. The Lions will host their annual Thanksgiving Day game against the Philadelphia Eagles on Thursday.

5 SCHEDULE/RESULTS 7 () | |

| REGULAR SEAS | 5 0N (4-5) | | |
|---------------------|--------------------------|------------|------|
| Sun., Sept. 13 | CINCINNATI BENGALS | L, 13-33 | 0-1 |
| Sun., Sept. 20 | BALTIMORE RAVENS | W, 37-33 | 1-1 |
| Sun., Sept. 27 | at Cleveland Browns | W, 27-20 | 2-1 |
| Sun., Oct. 4 | at Chicago Bears | L, 20-22 | 2-2 |
| Sun., Oct. 11 | DENVER BRONCOS | L, 10-16 | 2-3 |
| Sun., Oct. 18 | Bye Week | | |
| Sun., Oct. 25 | at San Diego Chargers | W, 37-29 | 3-3 |
| Sun., Nov. 1 | NEW YORK JETS | W, 34-20 | 4-3 |
| Sun., Nov. 8 | at Pittsburgh Steelers | L, 35-38 | 4-4 |
| Sun., Nov. 15 | MINNESOTA VIKINGS | L, 14-30 | 4-5 |
| Sun., Nov. 22 | at Detroit Lions | 10:00 a.m. | CBS |
| Sun., Nov. 29 | at Tennessee Titans | 10:00 a.m. | CBS |
| Sun., Dec. 6 | KANSAS CITY CHIEFS | 1:05 p.m. | CBS |
| Sun., Dec. 13 | at Denver Broncos | 1:05 p.m. | CBS |
| Sun., Dec. 20 | GREEN BAY PACKERS | 1:05 p.m. | FOX |
| Thu., Dec. 24 | SAN DIEGO CHARGERS | 5:25 p.m. | NFLN |
| Sun., Jan. 3, 2016 | at Kansas City Chiefs | 10:00 a.m. | CBS |

Date: Sunday, November 22 Kickoff: 10:00 a.m. PT Site: Ford Field (2002) Capacity/Surface: 65,000/FieldTurf Regular Season: Raiders lead, 6-5



POINTS AWAY

Despite the hostile environments, the Raiders have managed to put up 29.8 points per game away from O.co Coliseum this year, a number that ranks third in the NFL. They have also averaged 391.0 yards per game, good for fifth in the league. Here is a look at the top three teams in the league in terms of points per game this season:

| <u>Rank</u> | <u>Team</u> | Road Points/Game | Road Rcd. |
|-------------|-------------|------------------|-----------|
| 1. | Arizona | 35.2 | 4-1 |
| 2. | New England | 32.8 | 4-0 |
| 3. | Oakland | 29.8 | 2-2 |

•**I**•`

TELEVISION CBS



RADIO

Raiders Radio Network (23 stations) Flagship: 95.7 The Game Play-by-play: Greg Papa Color Analyst: Tom Flores Sideline: Lincoln Kennedy

Play-by-play: Andrew Catalon

Producer: Victor Frank Director: Jim Cornell



SPANISH RADIO

Flagship: KSOL 98.9 FM (Radio Estereo Sol, 98.9 y 99.1) Play-by-play: Fernando Arias Color Analyst: Ambrosio Rico

Will Kiss, Senior Director of Media Relations - (510) 780-3020 | Erin Exum, Media Relations Coordinator - (510) 780-3219 | Billy Jones, Media Relations Coordinator - (510) 780-3028 Adam Klionsky, Media Relations Assistant - (510) 780-3014 | Katie Agostin, Media Relations Assistant - (510) 780-3038



NOTABLE CONNECTIONS

Pro Connections

• Raiders **quarterbacks coach Todd Downing** spent five seasons (2009-2013) with the Lions, where he started as the offensive quality control coach before moving up to quarterbacks coach.

• Raiders **tight ends coach Bobby Johnson** held the same position with the Lions in 2013. Johnson moved over to assistant offensive line coach the following year.

• Raiders **defensive backs coach Marcus Roberston** served as defensive assistant/secondary coach (2012) and secondary coach (2013) for the Detroit Lions.

• Lions senior coaching assistant Gunther Cunningham served as LBs coach (1991), defensive coordinator (1992-93) and DL coach (1994) for the Raiders.

• Lions **DT C.J. Wilson** spent 2014 and the beginning half of the 2015 season with the Raiders.

• Lions **RB George Winn** spent two weeks on the Raiders' practice squad in 2013.

• Lions offensive coordinator Jim Bob Cooter (offensive assistant) worked on the same staff as Raiders **Head Coach Jack Del Rio** (defensive coordinator/interim head coach) with the Broncos in 2013.

• Lions wide receivers coach Robert Prince (assistant wide receivers) worked on Raiders Head Coach Jack Del Rio's staff with offensive line coach Mike Tice from 2007-2008 and senior offensive assistant Jake Peetz in 2008.

• Raiders **Head Coach Jack Del Rio** played linebacker for Lions **special teams coordinator Joe Marciano** (special teams/tight ends) in 1986 with the New Orleans Saints.

• Lions **defensive line coach Jim Washburn** (defensive line) worked with Raiders **defensive backs coach Marcus Robertson** with the Titans from 2007-2010. Robertson also played safety for Washburn with the Titans from 1999-2000.

College Connections

• Raiders **S Charles Woodson** played at the nearby University of Michigan for three years from 1995-97. In 1997, Woodson became the first predominantly defensive player to win the Heisman Trophy and helped the Wolverines finish 12-0, winning the Associated Press National Championship.

• Lions **defensive coordinator Teryl Austin** coached Raiders **LB Neiron Ball** at Florida in 2010 as the defensive coordinator/cornerbacks coach.

• Lions assistant head coach/tight ends Ron Prince coached offensive line for Cornell with Raiders assistant offensive line coach Tim Holt (tight ends/assistant offensive line/running backs) from 1999-2000.

• Lions **assistant head coach/tight ends Ron Prince** coached offensive line for Raiders **offensive coordinator Bill Musgrave** (offensive coordinator/quarterbacks/tight ends) at Virginia from 2001-2002.

TEAM RANKINGS

| OFFENSE | | | | | | | |
|-----------------------|--------------|-------------|------------------|-----|--|--|--|
| | RAII | DERS | LIONS | | | | |
| <u>Category</u> | <u>Stats</u> | <u>Rank</u> | <u>Stats</u> Rar | | | | |
| Total Offense | 374.2 | 8 | 332.1 27 | | | | |
| Rush Offense | 102.3 | 20 | 66.9 32 | | | | |
| Pass Offense | 271.9 | 6 | 265.2 8 | | | | |
| Points Per Game | 25.2 | 9 | 18.6 28 | - | | | |
| Third-Down Off. % | 44.5 | 7 | 34.2 27 | | | | |
| i our ur borni oni io | 60.0 | 11t | 50.0 22 | · / | | | |
| Red Zone Off. (TD%) | 57.7 | 15 | 66.7 2t | | | | |
| | D | EFENSE | | | | | |
| | | DERS | LIONS | | | | |
| Category | Stats | Rank | Stats Rar | ık | | | |
| Total Defense | 408.6 | 30 | 384.2 25 | ; | | | |
| Rush Defense | 115.3 | 23 | 124.1 28 | ; | | | |
| Pass Defense | 293.2 | 31 | 260.1 23 | | | | |
| Points Per Game | 26.8 | 27 | 29.0 31 | | | | |
| Third-Down Def. % | 40.8 | 23 | 44.4 29 | | | | |
| Fourth-Down Def. % | | 26t | 66.7 21 | | | | |
| Red Zone Def. (TD%) | 52.9 | 13 | 60.5 22 | t | | | |
| | | ТЕАМ | | | | | |
| RAIDERS LIONS | | | | | | | |
| Category | Stats | Rank | Stats Rar | ık | | | |
| Turnover Ratio | -1 | 18t | -10 31 | _ | | | |
| Penalties | 74 | 27 | 57 8 | - | | | |
| Penalty Yards | 611 | 25 | 509 11 | | | | |

WEEKLY SCHEDULE

| Wednesday, Nov. 18 8:40 a.m. (approx.) | |
|--|--|
| 9:00 a.m. (approx.) | Player TBD Lions Conference Call |
| 11:55 a.m. (approx.) | Head Coach Jack Del Rio and QB Derek Carr available |
| 11:55 a.m 12:40 p.m. (approx.) 2:00 - 2:30 p.m. (approx.) | Locker room open to media |
| Thursday, Nov. 19 11:55 a.m. (approx.) | Offensive coordinator Bill Musgrave and defensive coordinator Ken Norton, Jr. |
| 11:55 a.m 12:40 p.m. (approx.) 2:00 - 2:30 p.m. (approx.) | available Locker room open to media |
| Friday, Nov. 20 11:05 - 11:30 a.m. (approx.) | Ministry and the first state of the line in the second state of th |
| 12:05 p.m. (approx.) | Videography/photography limited Head Coach Jack Del Rio available |
| 12:05 - 12:45 p.m. (approx.) | |
| Saturday, Nov. 21 | No availability |
| Sunday, Nov. 22 1:05 p.m. | Raiders at Detroit Lions |
| Monday, Nov. 23 3:00 p.m | Head Coach Jack Del Rio available in media room |
| Tuesday, Nov. 24 1:30 - 2:15 p.m. (approx.) | Locker room open to media |

All times are Pacific and subject to change.



INDIVIDUAL LEADEDS

| INDIVIDUAL | LEADERS |
|--|---|
| RAIDERS | LIONS |
| Passing Y a Derek Carr 2,396 | ards Matthew Stafford 2,325 |
| Completion Percentage (Derek Carr 64.2 | Min. 100 Attempts) Matthew Stafford 64.4 |
| Passing Touc Derek Carr 21 | hdowns Matthew Stafford 15 |
| Carrie | 5 |
| Latavius Murray 144 Jamize Olawale 16 | Ameer Abdullah 68 Joique Bell 44 |
| Rushing Y | ards |
| Latavius Murray 678 Taiwan Jones 70 | Ameer Abdullah 240 Joique Bell 116 |
| Rushing Touc | hdowns |
| Latavius Murray 3 Jamize Olawale 1 | Ameer Abdullah 1 Joique Bell 1 |
| Receptio | ins |
| Michael Crabtree 51 Amari Cooper 50 Latavius Murray 26 Marcel Reece 21 | Calvin Johnson 54 Theo Riddick 45 Golden Tate 44 Eric Ebron 27 |
| Receiving | (ards |
| Amari Cooper 732 Michael Crabtree 646 Marcel Reece 203 Seth Roberts 185 | Calvin Johnson 740 Golden Tate 429 Theo Riddick 373 Eric Ebron 320 |
| Receiving Tou | chdowns |
| Michael Crabtree5 Amari Cooper4 Andre Holmes4 Two tied3 | Lance Moore |
| Sacks | |

| | Sacks | | |
|----------------------|-------|------------|-----|
| Khalil Mack 5.0 | Eze | kial Ansah | 7.0 |
| Aldon Smith3.5 | Jas | on Jones | 3.5 |
| Malcolm Smith 3.0 | Dev | /in Taylor | 2.5 |
| Mario Edwards Jr 1.5 | Car | aun Ŕeid | 2.0 |
| | | | |

Interceptions

| Charles Woodson 5 | Glover Quin 2 |
|-------------------|------------------|
| David Amerson1 | Darius Slay 1 |
| DJ Hayden1 | Rashean Mathis 1 |
| Two others1 | |

| A | Ľ | | WÉ | | | ND | | GS | |
|-------------|---|---|------|------|------|---------|-----------|---------------|--------|
| Team | W | L | Home | Road | Div. | Con. PF | <u>PA</u> | <u>Streak</u> | Last 5 |
| Denver | 7 | 2 | 3-1 | 4-1 | 2-1 | 4-2 20 | 5 168 | L2 | 3-2 |
| Kansas City | 4 | 5 | 2-2 | 2-3 | 1-1 | 2-2 22 | 4 195 | W3 | 3-2 |
| Oakland | 4 | 5 | 2-3 | 2-2 | 1-1 | 4-3 22 | 7 241 | L2 | 2-3 |
| San Diego | 2 | 7 | 2-3 | 0-4 | 0-1 | 1-4 21 | 249 | L5 | 0-5 |
| | | | | | | | | | |

NORTH STANDINGS

| Team | W | L | <u>Home</u> | Road | Div. | Con. | PF | PA | Streak | Last 5 |
|-----------|---|---|-------------|------|------|------|-----|-----|---------------|--------|
| Minnesota | 7 | 2 | 4-0 | 3-2 | 3-0 | 4-1 | 198 | 154 | W5 | 5-0 |
| Green Bay | 6 | 3 | 4-1 | 2-2 | 1-1 | 4-2 | 219 | 185 | L3 | 2-3 |
| Chicago | 4 | 5 | 1-3 | 3-2 | 0-3 | 1-5 | 199 | 234 | W2 | 3-2 |
| Detroit | 2 | 7 | 1-3 | 1-4 | 2-2 | 2-4 | 167 | 261 | W1 | 2-3 |

LIONS SNAPSHOT

Overview: The Detroit Lions enter Week 11 at 2-7 following an 18-16 win on the road against the Green Bay Packers. Led by second-year Head Coach Jim Caldwell, previously the coach of the Indianapolis Colts from 2009-11, Detroit is currently in fourth place in the NFC North. The Lions posted an 11-5 record in the team's first year under Caldwell and made the postseason for the first time since 2011.

Offense: The Lions' offense is captained by seventh-year QB Matthew Stafford, who has started 86 games in his career with a 37-49 record as a starter. This season, Stafford has posted 2,325 passing yards on 217-of-337 attempts (64.4 percent) with 15 touchdowns and 12 interceptions for a passer rating of 84.5. His primary target has been All-Pro WR Calvin Johnson, now in his ninth NFL season. Johnson leads the team with 54 receptions and 740 yards (13.7 avg.) with three touchdowns. WR Golden Tate complements Johnson, as he has 44 receptions for 429 yards (9.8 avg.) with one score on the season. In the running game, the Lions use rookie RB Ameer Abdullah, who has 240 yards on 68 carries (3.5 avg.) with one touchdown, and **RB Joique Bell**, who has posted 44 attempts and 116 yards (2.6 avg.) and one touchdown.

Defense: The Lions' defense has allowed 384.2 yards per game to opponents this season, including 124.1 rushing yards per game. The unit has also sacrificed 261 points on the season, or 29.0 points per game. The Lions have been effective at punching the ball out, as the team has recovered seven opponent fumbles. S Glover Quin is the only Lions player with more than one interception, as he has two picks. LB Stephen Tulloch, a 10-year NFL veteran, currently leads the team with 67 tackles (43 solo). DE Ezekial Ansah, one of the most disruptive pass rushers in the league, leads the team with seven sacks on the season.

December 18, 2011 – Lions 28, Raiders 27 O.co Coliseum, Oakland, California

| <u>Team Statistics</u> Total Net Yards | | LI | <u>0NS</u> | | RAIDERS |
|---|--------------------|---------------------|---------------------------|-----------------------------|--------------------------|
| Total Offensive Plays | | 4 | 73 | | |
| Net Yards Rushing | | | 57 | | |
| Total Rushing Plays | | | 19 | | 22 |
| Net Yards Passing | | 3 | 375 | | 345 |
| Attempts-Completions-II | NTs | 52- | 29-0 | | 40-32-0 |
| Total First Downs | | | 25 | | 26 |
| Touchdowns | | | .4 | | 3 |
| Field Goals Made-Attemp | | | | | |
| Third Down Efficiency | | | | | |
| Fourth Down Efficiency | | 1-2 | -50%. | | U-1-U% |
| Red Zone Efficiency Penalties-Yards | ••••• | | | | 1-1-100% |
| Time of Possession | | | | | |
| | | | 5.27 | | |
| Detroit Lions Oakland Raiders | <u>1</u> 7 7 | 2 7 10 | <u>3</u> 0 0 | <u>4</u> 14 10 | <u>Total</u> 28 27 |
| RAIDERS | dividu | al Lead | lers | LION | - |
| RAIDERS | Passi | ng Yard | c | LIUN | 5 |
| Carson Palmer36 | | | | w Staff | ford 391 |
| Michael Bush7 | Rushi 7 | ng Yard | | imith | 43 |
| D. Heyward-Bey 15 | | ing Yar | | Johnso | ın 214 |



RAIDERS SUPERLATIVES

VS. DETROIT LIONS

Team Single-Game Highs/Lows:

Total Yards: 512; Nov. 10, 1974 Rushing Yards: 284; Nov. 10, 1974 Passing Yards: 345; Dec. 18, 2011 Fewest Total Yards Allowed: 229; Nov. 2, 2003 Fewest Rushing Yards Allowed: 47; Sept. 20, 1987 Fewest Passing Yards Allowed: 79; Sept. 27, 1981 Points Scored: 36; Sept. 9, 2007 Fewest Points Allowed: 3; Dec. 10, 1984 Touchdowns: 4, four times; last: Dec. 18, 2011

Individual Single-Game Highs:

Pass Attempts: 40, twice; last: Carson Palmer; Dec. 18, 2011
Pass Completions: 32, Carson Palmer; Dec. 18, 2011
Passing Yards: 367, Carson Palmer; Dec. 18, 2011
Passing Touchdowns: 4, Jeff Hostetler; Oct. 13, 1996
Carries: 25, Mark van Eeghan; Nov. 19, 1978
Rushing Yards: 129, Bo Jackson; Dec. 10, 1990
Rushing Touchdowns: 2, twice; last: Mark van Eeghan; Nov. 19, 1978
Receptions: 10, Ronald Curry; Sept. 9, 2007
Receiving Yards: 155, Darrius Heyward-Bey; Dec. 18, 2011
Receving Touchdowns: 2, three times; last: James Jett; Oct. 13, 1996
Longest Field Goal: 55, Sebastian Janikowski; Nov. 2, 2003

RAIDERS STANDOUTS

INDIVIDUAL STATS VS. LIONS

WR Michael Crabtree

Career Totals: 19 receptions for 212 yards (11.2 avg.) in three career games (3-0).

• On Oct. 16, 2011, posted nine receptions for 77 yards (8.6 avg.) in the San Francisco 49ers' 25-19 win at Detroit.

LB Curtis Lofton

Career Totals: 34 tackles (25 solo) and one pass defensed in three career games (2-1).

- Made NFL debut and his first career start against the Lions on Sept. 7, 2008, an Atlanta Falcons 34-21 victory. Lofton notched five tackles (two solo) in the game.
- As a member of the New Orleans Saints, posted a single-game high with 15 solo tackles (18 total) and one pass defensed against the Lions on Oct. 19, 2014.

LB Aldon Smith

Career Totals: 16 tackles (10 solo), 3.5 sacks for 40.5 yards, one pass defensed, one forced fumble and one safety in two career games (2-0).

 On Oct. 16, 2011, notched two sacks of Lions QB Matthew Stafford, forcing a safety on the first and a fumble on the second.

<u>S Charles Woodson</u>

Career Totals: 51 tackles (41 solo), eight interceptions (three returned for a touchdown), 18 passes defensed, one sack, one forced fumble and one fumble recovery.

- Became the first NFL player (since sacks became an official statistic in 1982) to record two interceptions, an interception touchdown, a sack and a fumble recovery in the same game when he posted all of those on Nov. 26, 2009 in the Green Bay Packers' win on Thanksgiving Day.
- Totaled two tackles, two interceptions (returned one 41 yards for a touchdown) and four passes defensed in the Packers' win over the Lions on Sept. 14, 2008.

ALL-TIME SERIES

Oakland Raiders vs. Detroit Lions Regular Season: Raiders lead, 6-5 Postseason: N/A Preseason: Raiders lead, 5-1 Raiders At Home: 4-2 Raiders on Road: 2-3 Current Streak: Lions have won three straight games.

ALL-TIME REGULAR SEASON GAMES

| Date | Location | Winner | Score |
|----------|-------------|---------|-------|
| 11/26/70 | Detroit | Lions | 28-14 |
| 11/10/74 | Oakland | Raiders | 35-13 |
| 11/19/78 | Oakland | Raiders | 29-17 |
| 9/27/81 | Detroit | Lions | 16-0 |
| 12/10/84 | Detroit | Raiders | 24-3 |
| 9/20/87 | Los Angeles | Raiders | 27-7 |
| 12/10/90 | Detroit | Raiders | 38-31 |
| 10/13/96 | Oakland | Raiders | 37-21 |
| 11/2/03 | Detroit | Lions | 23-13 |
| 9/9/07 | Oakland | Lions | 36-21 |
| 12/18/11 | Oakland | Lions | 28-27 |







RAIDERS VS. NFC NORTH

The Raiders will get a chance to go up against the NFC North in the regular season this year. The last time Oakland faced off against the NFC North in the regular season was 2011, when it went 2-2 against the division. The Raiders will host the Vikings and Packers, while traveling to Detroit and Chicago. Here is a look at Oakland's results from 2011 against the NFC North:

| Date | |
|----------|--|
| 11/20/11 | |
| 11/27/11 | |
| 12/11/11 | |
| 12/18/11 | |

Opponent at Minnesota vs. Chicago at Green Bay vs. Detroit <u>Result</u> W, 27-21 W, 25-20 L, 16-46 L, 27-28





WHAT TO WATCH FOR IN WEEK 10

- The team accumulating 33 points for the fifth time in 2015, the most in a season since 2000.
- The offense totaling at least 400 yards for the sixth time this season, which would tie for the third most in team history and the most since 2011.
- The offensive line preventing a single sack for the fourth time this season, tied for the second most in team history (2014).
- The offense averaging at least 7.0 yards per play for the fourth time in a season, becoming just the second Raiders team to do so (five in 2011).

INDIVIDUAL STREAKS AND MILESTONES

- **QB Derek Carr** surpassing his rookie season total of 21 touchdowns with his first scoring pass.
- **Carr** throwing at least two touchdown passes in a fifth straight game to tie the third longest streak in team history (longest since Rich Gannon in 2001).
- **Carr** becoming the first Raider with at least 300 passing yards and two passing touchdowns in four straight games, which would tie the eighth longest streak in the NFL since 1960.
- **Carr** throwing four more touchdowns in the month of November to tie Daryle Lamonica (14 in Oct. 1969) for the most in a single month in team history. Carr needs two more touchdowns to tie Rich Gannon (2001) and Ken Stabler (1975) for the most in a single November.



- WR Amari Cooper becoming the first rookie since at least 1960 with at least five receptions in eight of his team's first 10 games.
- **Cooper** gaining 40 receiving yards to set the franchise rookie record, set by James Jett (771) in 1993.
- **Cooper** picking up 75 receiving yards for the sixth time, tied for the most such games by a rookie through his team's first 10 contests since the 1970 AFL-NFL merger (Anquan Boldin in 2003; Terry Glenn in 1996).
- WR Michael Crabtree gaining 27 receiving yards to reach the 5,000-yards receiving milestone for his career. Crabtree needs nine yards from scrimmage to reach 5,000 all-purpose yards.
- **Crabtree** catching two passes to eclipse the 400-reception mark for his career.

- **Cooper** and **Crabtree** each catching four passes to become the second and third Raiders wide receivers with at least four receptions in each of the team's first 10 games, joining Tim Brown (1996).
- **DE Mario Edwards Jr.** recording at least half a sack to pass Mike Mitchell (2009) for the fifth most sacks by a Raiders rookie selected in the second round of the NFL Draft.
- **DE Khalil Mack** notching two more sacks to record the first seven-sack season by a raider since Tommy Kelly (7.5) in 2011.
- **RB Latavius Murray** rushing for 122 yards to become the fourth Raiders running back with at least 800 rushing yards through 10 games. The last to do so was Napoleon Kaufman in 1997.
- **Murray** averaging at least 5.5 yards per carry with a minimum of 15 attempts, becoming the second Raider (Marcus Allen, 1984) to do so four times in a season.
- **LB Malcolm Smith** intercepting a pass to become the ninth Raider with two interceptions and three sacks in a season and the first since Michael Huff in 2010.

WATCHING WOODSON

- **S Charles Woodson** intercepting his 66th career pass to move into sole possession of fifth place on the all-time list, breaking his tie with Ken Riley. Woodson would then have the most interceptions of any player not currently in the Pro Football Hall of Fame.
- **Woodson** notching two interceptions to tie Dave Grayson (29) for seventh on the Raiders' franchise list.
- **Woodson** setting a new Raiders career high with his sixth interception of the season, surpassing his rookie season total of five (1998).
- **Woodson** scoring his 14th defensive touchdown to pass Rod Woodson and Darren Sharper for the NFL's all-time record. An interception return for a touchdown would be Woodson's 12th, tying him with R. Woodson for the most in NFL annals.
- Woodson totaling 34 interception return yards to become the 10th NFL player, and the fifth since the 1970 merger, to accumulate 1,000 career interception return yards.
- Woodson notching one sack to tie Lawyer Milloy (21) for the sixth most all-time by a defensive back.

A WIN WOULD...

...even the Raiders' season record at 5-5.

...improve the team's road record to 3-2.

...give the Raiders a 1-2 mark against the NFC North this season.

...snap the Raiders' three-game losing streak to Detroit, with the team's last win coming on Oct. 13, 1996 (37-21).

...be the team's first win at Detroit since Dec. 10, 1990 (38-31). The Raiders are 2-3 all-time on the road against the Lions.



NOTES FROM LAST WEEK'S GAME VS. MINNESOTA



Oakland Raiders (4-5) vs. Minnesota Vikings (7-2) Week 10 | Sunday, Nov. 15, 2015 | 1:05 p.m. PT O.co Coliseum | Oakland, California

| Minnesota Vikings Oakland Raiders | 1 10 0 | <u>2</u> 10 14 | <u>3</u> 0 0 | <u>4</u> 10 0 | <u>Total</u> 30 14 |
|--------------------------------------|---------------------|-----------------------------|---------------------------|----------------------------|--------------------------|
|--------------------------------------|---------------------|-----------------------------|---------------------------|----------------------------|--------------------------|



Defense Stingy Through the Air

• The Raiders defense produced four sacks against the Vikings, marking the second time this season the team has totaled at least four sacks (Sept. 27, 2015 at Cle.).

Oakland's defense also held the Vikings to just 122 net passing yards in the game, the team's fewest passing yards allowed since Nov.
 2013 at NYG (118 yards).

• The 122 passing yards is the lowest total allowed by the Raiders at home since Dec. 16, 2012 vs. KC.

Carr Throws Two TDs

• **QB Derek Carr** finished the game 29-of-43 passing (67.4 percent) for 302 yards with two touchdowns and two interceptions for a passer rating of 83.7.

• Carr is the sixth NFL quarterback with at least 20 touchdown passes in each of his first two NFL seasons, joining Andy Dalton, Andrew Luck, Peyton Manning, Dan Marino and Russell Wilson.

• Carr also became the fifth Raiders quarterback with 20 passing touchdowns in back-to-back seasons, and the first since Kerry Collins from 2004-05.

• Carr is now tied with Otto Graham and Jeff Garcia for the seventh most passing touchdowns through his first two NFL seasons.

• **Carr** tied his rookie season total with his 21st touchdown of the season, a 34-yarder to **WR Andre Holmes**. He also set a new career high with his seventh multi-touchdown game of the season (six in 2014).

Carr Eclipses 300 Yards in Third Straight Game

• **QB Derek Carr** totaled 302 passing yards for his third consecutive 300-yard game and his fifth of the season. The three straight 300-yard games ties the second longest streak in franchise history (last: Carson Palmer in 2012).

• **Carr** joins Carson Palmer (2012) and Cotton Davidson (1964) as the only Raiders with at least 300 passing yards and two touchdown passes in three straight games.

• **Carr**'s five 300-yard games this season are tied with Daryle Lamonica (1968) for the third most in a season by a Raiders quarterback.

Cooper and Crabtree Over 50 Receptions

• WR Michael Crabtree (51) and WR Amari Cooper (50) are the first pair of Raiders receivers since 2002 (Charlie Garner and Jerry Rice) with at least 50 receptions each through nine games.

• Cooper and Crabtree have combined for 101 receptions, 1,378 yards and nine touchdowns so far this season.

Cooper Continues Record Pace

• WR Amari Cooper caught five passes for 79 yards (15.8 avg.) with a 38-yard long. He has caught at least four passes in each of his nine NFL games and at least five passes in each of his last four.

• **Cooper** is now the third rookie since the 1970 AFL-NFL merger with 700 receiving yards through his team's first nine games, joining Marques Colston (2006) and Anquan Boldin (2003).

• **Cooper** is the first rookie since Eddie Royal in 2008 (Denver) with at least 50 receptions through his team's first nine games. He is the seventh rookie to reach 50 receptions through nine games.

Crabtree Steady for Raiders

• WR Michael Crabtree continued his streak of games played with at least four receptions, now at 10 straight contests. He finished the game with four catches for 55 yards (13.8 avg.) with a 22-yard long.

• Crabtree's 51 receptions are the most through nine games by a Raiders wide receiver since Jerry Rice posted 60 catches in 2002.

Walford Records Third TD

• **TE Clive Walford** hauled in his third touchdown of the season on a 10-yard reception from Carr in the second quarter.

• Walford is the first Raiders rookie tight end with a receiving touchdown in back-to-back games since Mychal Rivera in 2013 (Weeks 14-15).

Rivera Catches Six Passes

• TE Mychal Rivera led the team with six receptions and totaled 46 yards (7.7 avg.) with a 17-yard long.

• Rivera has caught six passes in a game for the sixth time in his career, tied for the fourth most amongst Raiders tight ends.

Olawale Sets Career High

FB/RB Jamize Olawale rushed five times for 24 yards (4.8 avg.) and caught three passes for 35 yards (11.7 avg.) with a 14-yard long.
 Olawale rushed for 10 yards in the second quarter to set a new career high for yards from scrimmage in a season, surpassing his 2013 total of 69 yards. He now has 119 total yards on the season, 65 rushing yards and 54 receiving.

Edwards Jr. Records First Solo Sack

• **DE Mario Edwards Jr.** sacked Vikings QB Teddy Bridgewater on a third-and-9 play in the first quarter, forcing a Vikings punt. Edwards Jr. now has 1.5 sacks on the season and his first solo sack.

• Edwards Jr. finished the game with a team-leading 11 tackles (eight solo) with one sack, one tackle for loss and two quarterback hits, according to press box stats.



HEAD COACHING MATCH-UP

JACK DEL RIO



Jack Del Rio was named the 19th head coach in the 55-year history of the Oakland Raiders franchise on Jan. 15, 2015. The appointment marked a homecoming for Del Rio, who was raised in nearby Hayward, Calif.

Now in his 30th year in the NFL and his 19th season in coaching, He recently concluded his second stint as a defensive coordinator under

Head Coach John Fox, as the two also spent the 2002 season together in Carolina. In all, he has coached 18 players to a total of 27 Pro Bowl selections.

In his second season with the Broncos in 2013, Del Rio's defense helped Denver to a 12-4 record and an appearance in Super Bowl XLVIII. Del Rio also accepted the additional role of interim head coach (Weeks 10-13) while Fox underwent a heart procedure, and led the Broncos to a 3-1 record against teams with a combined record of 29-9 (.763).

Prior to joining the Broncos in 2012, Del Rio spent nine seasons at the helm in Jacksonville. During his head coaching tenure (2003 to 2011) with the Jaguars, the club ranked sixth in the NFL in yards per game allowed (317.3) and eighth in points per game allowed (20.3).

Under Del Rio, the Jaguars made two playoff appearances in 2005 and 2007, highlighted by the club's first postseason win in eight seasons with a 31-29 road victory against the Pittsburgh Steelers in a 2007 AFC Wild Card Game.

The Jaguars posted an 11-5 record in 2007 to earn a second playoff berth in three years, in addition to claiming the franchise's first playoff win since the 1999 season, while becoming the first team in NFL history to win in Pittsburgh twice in one season.

In 2005, the Jaguars won eight of the last nine regular season games, including four straight on the road, en route to a 12-4 finish and a Wild Card playoff berth.

During his lone season as a defensive coordinator with Carolina in 2002, he inherited the NFL's worst defense statistically (371.4 yards per game allowed) and turned it into the league's secondranked unit (290.4 yards per game allowed). Additionally, the 2002 Panthers squad led the NFL in rushing average against (3.7 avg.).

As linebackers coach for the Baltimore Ravens from 1999-2001, Del Rio tutored a talented group that included Ray Lewis. Baltimore's 2000 team set the NFL 16-game record by allowing only 165 points while recording four shutouts and forcing a leaguebest 49 turnovers. Lewis was named the NFL's Defensive Player of the Year and the MVP of Super Bowl XXXV that season.

Del Rio began his coaching career with the New Orleans Saints under Head Coach Mike Ditka, serving as an assistant strength coach in 1997 before moving on to coach the linebackers in 1998.

A veteran of 11 seasons as an NFL linebacker, he was selected in the third round (68th overall) of the 1985 NFL Draft by New Orleans and went on to make the NFL's All-Rookie Team and earn the Saints' Rookie of the Year award. For his career, he played 160 games in the regular season and totaled 1,078 tackles, 12 sacks and 13 interceptions.

Born on April 4, 1963, in Castro Valley, Calif., Del Rio and his wife, Linda, have three daughters, Lauren, Hope and Aubrey, and a son, Luke, who is a collegiate quarterback.

COACHING BACKGROUND

| Years | <u>College/Pro Team</u> | Position |
|-------------------|-------------------------|--------------------------|
| 1997 | New Orleans Saints | Assistant Strength Coach |
| 1998 | New Orleans Saints | Linebackers |
| 1999-2001 | Baltimore Ravens | Linebackers |
| 2002 | Carolina Panthers | Defensive Coordinator |
| 2003-11 | Jacksonville Jaguars | Head Coach |
| 2012-14 | Denver Broncos | Defensive Coordinator |
| 2013 (Wks. 10-13) | Denver Broncos | Interim Head Coach |
| 2015 | Oakland Raiders | Head Coach |

JIM CALDWELL



As the Lions' head coach, Jim Caldwell guides the team with 38 years of previous coaching experience, which includes 14 NFL seasons and 24 years on the college level prior to his arrival in Detroit last year. Two Super Bowl titles and three appearances in the NFL's championship game and 12 playoff appearances highlight his coaching resume, which includes leading the 2009 In-

dianapolis Colts to an AFC Championship and Super Bowl XLVI appearance and guiding the Lions to a playoff berth last season.

By finishing 2014 with an 11-5 regular season record, Caldwell tied Potsy Clark (1931, Portsmouth Spartans) for the most wins in franchise history by a coach in his first year with the club. He is the third coach in team history to lead the Lions to the playoffs in his first year with Detroit.

On December 10, 2012, less than one year after joining the Ravens as the team's quarterbacks coach, Caldwell was promoted to offensive coordinator with just three weeks to play in the regular season. After Caldwell took over the team's offense, the Ravens would win the AFC North and go on to win the Super Bowl. In the team's final seven games, including four in the postseason, the Ravens averaged 400.6 yards per game and 27.3 points per game, including 410.3 yards per game and 31.0 points per game in the playoffs. The Ravens' 31.0 points/game in the postseason is the highest playoff scoring average in NFL history by a Super Bowl team who advanced from the Wild Card round and played four playoff games.

Caldwell's NFL coaching roots date back to 2001 when he worked as a quarterbacks coach with the Tampa Bay Buccaneers. After acquiring QB Brad Johnson via free agency, Caldwell helped the veteran quarterback to break then-team records for passing yards (3,046), completions (340) and attempts (540) as the team finished 9-7 and earned an NFC Wild Card berth.

Before making the jump to the NFL, Caldwell spent seven seasons as the head coach at Wake Forest University where the Demon Deacons' offense ranked in the NCAA's Top-25 four times.

From 1986-92, Caldwell was an assistant at Penn State where he coached the wide receivers (1986), quarterbacks and wide receivers (1987-90) and was named passing coordinator in 1991-92. With the Nittany Lions, Caldwell tutored QB Kerry Collins early in his college career.

Caldwell's previous coaching stints include assistant positions at Louisville (1985), Colorado (1981-83), Northwestern (1981) and Southern Illinois (1978-80). He launched his coaching career in 1977 as a graduate assistant for the Iowa Hawkeyes football program.

COACHING BACKGROUND

| Years | College/Pro Team | Position |
|-----------|----------------------|-------------------------|
| 1977 | lowa | Graduate Assistant |
| 1978-80 | Southern Illinois | Assistant |
| 1981 | Northwestern | Assistant |
| 1982-84 | Colorado | Assistant |
| 1985 | Louisville | Assistant |
| 1986 | Penn State | Wide Receivers |
| 1987 | Penn State | Quarterbacks |
| 1988-92 | Penn State | Passing Game Coord./QBs |
| 1993-2000 | Wake Forest | Head Coach |
| 2001 | Tampa Bay Buccaneers | Quarterbacks |
| 2002-05 | Indianapolis Colts | Quarterbacks |
| 2006-07 | Indianapolis Colts | Assistant HC/QBs |
| 2008 | Indianapolis Colts | Associate Head Coach |
| 2009-11 | Indianapolis Colts | Head Coach |
| 2012 | Baltimore Ravens | QBs/Offensive Coord. |
| 2013 | Baltimore Ravens | Offensive Coordinator |
| 2014-15 | Detroit Lions | Head Coach |



COMMITMENT TO EXCELLENCE

The Raiders — who began play in the American Football League in 1960 — enter their 56th year of professional football competition, including the last 45 as a member of the National Football League.

In five memorable decades — the 1960s, '70s, '80s, '90s and the 2000s — the Raiders have been dominant in professional football since Al Davis first pledged in 1963 to build the finest organization in pro sports.

During these decades of dominance, the Raiders have won an AFL championship, four American Football Conference championships, and three world championships of professional football, participated in five Super Bowls, played in 14 championship games, won or tied for 17 division championships, had 21 playoff seasons, finished 34 seasons at .500 or better and played in 40 postseason games.

Pro football's dynamic organization placed first in the AFC West in 2000, 2001 and 2002 despite playing among the toughest schedules in the NFL in each of those seasons. With their appearance in Super Bowl XXXVII, the Raiders became the first NFL team to have had a season end in the Super Bowl in four different decades.

The Raiders are the only team to have been in Super Bowls in the '60s, the '70s, the '80s and the 2000s.

The Silver and Black are the only AFC team — and one of just two NFL teams (Minnesota) — to have a season that advanced to the conference championship game in the '60s, the '70s, the '80s, the '90s and the 2000s.

The Raiders are one of only two original AFL teams to have captured three world championships of professional football with Super Bowl victories. The Raiders are one of only four AFC teams to have won more than one Super Bowl since 1980.

In their five Super Bowl appearances, the Raiders have been led by four head coaches and started four quarterbacks.

With four postseason victories, the Raiders were the first of the AFC West teams to win multiple postseason contests in the new millennium by six years.

Since 1963, when Al Davis first took over the failing Oakland franchise that had struggled to win only nine of 42 league games in the initial three seasons of the new AFL and pledged to build the finest organization in sports, the Raiders have dominated professional football in terms of consistent victory. During those memorable 55 years in Oakland and Los Angeles, the Raiders have won 437 league games, tied 11 and lost 388.


"Commitment to Excellence" has never been an idle phrase to those who have proudly represented the Raiders organization during the '60s, '70s, '80s, '90s and the new millennium as shown by their domination of pro football.

More than 20 of the great players who proudly wore the Silver and Black, as well as Owner-Leader Al Davis and legendary Head Coach John Madden, have been enshrined in the Pro Football Hall of Fame. The Raiders have also produced five Coaches of the Year. In addition, 62 Pro Bowl players have made 182 Pro Bowl appearances representing the Silver and Black. In 1970, as the Raiders began their second decade of play, the merger between the AFL and NFL became a reality on the field. In the 1970 through 2012 period of interconference play, the Raiders have compiled a remarkable 92-73-1 record against present National Football Conference rivals.

Another innovation came to professional football in 1970 — "Monday Night Football." The Raiders' domination of this prime-time television series has seen the Silver and Black build an incredible 37-27-1 record in Monday night play. In the 43 years of this series, the Raiders are 15-8-0 in "Monday Night Football" games at home.

Through the decades — the '60s, '70s, '80s, '90s and now the 2000s — the Raiders have had the greatest players, the greatest coaches, the greatest plays and participated in the greatest games in the annals of professional sports.

Challengers to Raider domination of professional football will arise as they have in the '60s, '70s, '80s, '90s and the new millennium. The Raider organization will continue to meet these challenges.











REGGIE McKENZIE

THE GENERAL MANAGER

Reggie McKenzie, a former draft pick by Raiders Owner Al Davis as a player, is in his 29th season in the National Football League and his fourth as General Manager of the Silver and Black. McKenzie was named to the position by Owner Mark Davis on Jan. 10, 2012, becoming the first General Manager of the franchise since Al Davis was hired as Head Coach and General

Manager in 1963.

In his first four years as General Manager, McKenzie has overseen significant changes in the organization's scouting, player personnel and football operations departments, while bringing refined football acumen to the Silver and Black. Adhering to a strategy of building a competitive roster through the draft while making strategic acquisitions via free agency and trades, McKenzie enters his fourth season at the helm having already earned plaudits from some of the most respected voices in football.

UNDRAFTED GEMS

Every preseason, hundreds of undrafted free agents vie for a spot on their team's 53-man roster. **Reggie McKenzie** has brought in numerous players that were not drafted, developing them into significant contributors for the Silver and Black.

- **WR Andre Holmes**, originally an undrafted free agent with the Minnesota Vikings in 2011, has two of the Raiders' top four single-game receiving totals from 2013-14. He set career highs in 2014 with 47 catches for 693 yards and four touchdowns.

- In 2013, **P Marquette King** posted numbers among the NFL's best in both gross average and punting yards. With 4,107 punting yards on the year, King finished sixth in the NFL, and led the league in gross punting with an average of 48.9. In 2014, King set Raider franchise records in punts (109) and punting yards (4,930).

- **QB Matt McGloin** made his mark on the NFL in his rookie season, making his first career start on Nov. 17, 2013 at Houston. In that game, McGloin became the first undrafted rookie to throw for three-or-more touchdown passes in his first NFL start since 1987. He also became just the second quarterback to throw for three touchdowns without an interception in his first NFL start since the NFL-AFL merger in 1970.

- **WR Seth Roberts** has posted two touchdowns so far in 2015, including the game-winning touchdown with just :26 seconds left in Oakland's Week 2 win over the Ravens in 2015.

Below are some of the notable current Raiders who entered the NFL as undrafted free agents:

| Player | <u>School</u> | Year | Team |
|----------------------|-------------------|------|--------------|
| LB R. Armstrong | Miami (Fla.) | 2013 | St. Louis |
| LS Jon Condo | Maryland | 2005 | Dallas |
| WR Andre Holmes | Hillsdale | 2011 | Minnesota |
| G/T Austin Howard | Northern Iowa | 2010 | Philadelphia |
| P Marquette King | Fort Valley State | 2012 | Oakland |
| DE Benson Mayowa | Idaho | 2013 | Seattle |
| QB Matt McGloin | Penn State | 2013 | Oakland |
| FB/RB Jamize Olawale | e North Texas | 2012 | Dallas |
| T Donald Penn | Utah State | 2006 | Minnesota |
| FB Marcel Reece | Washington | 2008 | Miami |
| WR Seth Roberts | West Alabama | 2013 | Oakland |
| WR Rod Streater | Temple | 2012 | Oakland |

LATE-ROUND STEALS

"It definitely helps. When you play on Sunday and a guy goes down and that player that you have running on special teams now can play a position and you're not afraid to put him in, it gives you depth. They may not be the starter. These young guys, you really have to give them a couple of years to figure out what they really are. Some of them, you have to throw them in because of where you are as a team. Let's all hope that not only the guys at the top of the draft but the guys at the bottom, if we can get a couple of those guys to give us some production within the first three years, that would be great." - Raiders GM Regge McKenzie on getting production from lower-level draft picks

GM Reggie McKenzie's philosophy of building his roster through the draft includes standouts players from the top of the board like **LB Khalil Mack**, **QB Derek Carr** and **WR Amari Cooper**. But a good drafting team will make all of their picks count, and McKenzie has done that of late. Here is a look at some players that McKenzie has drafted in the fourth round or later since 2013 and have provided solid production:

| <u>Player</u> | Year | Round |
|-------------------------------|------|-------|
| RB Latavius Murray*^ | 2013 | 6 |
| TE Mychal Rivera [^] | 2013 | 6 |
| DT Stacy McGee [^] | 2013 | 6 |
| DT Justin Ellis*^ | 2014 | 4 |
| CB TJ Carrie*^ | 2014 | 7 |
| LB Ben Heeney | 2015 | 5 |
| LB Neiron Ball^ | 2015 | 5 |

* - current starter on Oakland's unofficial depth chart ^ - has started multiple games over career

THAT'S WHAT THEY SAID.

"My approach is old school. I'm a roll up the sleeves type of guy that wakes up early in the morning like iron workers, and comes prepared to get the job done." - **Reggie McKenzie, introductory press conference, Jan. 10, 2012**

"He has the courage of his convictions about players that Ron Wolf had, including blunt assessments of their talent. But Reggie also has the patience of Ted Thompson; he adheres to the draft-anddevelop model of team-building. The latter means trusting scouts to constantly fill a pipeline of young talent, empowering coaches to play and develop young players, and identifying core players to secure contractually for the future." - Andrew Brandt, Monday Morning Quarterback (MMQB), March 12, 2014

"He is an exceptional evaluator of talent. Just has a great skill for it, especially for guys already in the NFL who might be flying under the radar. He was my right-hand man for all those years, a big reason why the Packers were good all those years." - *Ron Wolf, April 24, 2012*

"You can see this foundation starting to build there with the things Reggie [McKenzie] has done. He goes and hires Jack Del Rio, and I think that's a pretty good situation. They have a ton of cap space and an opportunity to build. All of a sudden you look at the AFC West, and they're kind of on the rise and you're very familiar with the AFC West so you know. It's very competitive." - Andy Reid, March 24, 2015



REGGIE McKENZIE

2014 DRAFT CLASS

First Round – DE Khalil Mack (No. 5 overall)

Career: Has started 25 games and totaled 114 tackles (80 solo), nine sacks, two forced fumbles and seven passes defensed. His five sacks in 2015 lead the team.

Rookie Year: Mack started all 16 games last season and has posted 84 tackles (59 solo), four sacks, four passes defensed and one forced fumble, according to official coaches' statistics.

Honors: Finished third in Associated Press Defensive Rookie of the Year voting...Selected to the Pro Football Writers of America, Sports Illustrated and NFL.com All-Rookie Team...Was the only rookie named to the USA Football All-Fundamentals Team, which honors 26 NFL players who exhibit exemplary football techniques for young players to emulate.

<u>Second Round – QB Derek Carr (No. 36 overall)</u>

Career: Has started all 25 games over his career, passing for 5,666 yards on 551-of-915 passing (60.2 pct.) with 42 touchdowns, 18 interceptions and an 85.2 passer rating.

Rookie Year: Carr, the 14th NFL rookie quarterback to start all 16 games, is the owner of every franchise-rookie passing record and ranks first among 2014 rookies with 348 completions (second all-time among rookies), 3,270 passing yards (10th among rookies) and 21 touchdowns (T-5th among rookies).

Honors: Named to Sports Illustrated's All-Rookie Team.

<u> Third Round – G Gabe Jackson (No. 81 overall)</u>

Career: Has become a dominant force on the offensive line and one of the best guards in the NFL, starting 22 games over his career.

Rookie Year: Jackson earned the starting left guard job during training camp and went on to play in 13 games with 12 starts. He is the first Raider offensive lineman to start at least 10 games since Stefen Wisniewski started 15 in 2011. In 528 passing plays, Jackson allowed just one sack and two pressures, ranking tied for seventh and tied for fifth among NFL guards, respectively, according to Pro Football Focus.

Fourth Round - DT Justin Ellis (No. 107 overall)

Career: Has played in 21 games and posted 46 tackles (26 solo) over his career.

Rookie Year: Ellis was a surprise force on the defensive line, appearing in all 16 games with 14 starts after stepping into the starting position in Week 3. He finished the season with 39 tack-les (21 solo) and one pass broken up.

Honors: Named to Sports Illustrated and Pro Football Writers of America's All-Rookie Team.

Fourth Round – CB Keith McGill (No. 116 overall)

Career: A key special teams contributor has played in 20 games over his career, making 12 tackles (six solo), including a fumble return for a touchdown.

Rookie Year: Despite being plagued by injury through much of the year, McGill contributed on special teams all season long, posting three special teams tackles. He finished the year with 12 tackles (six solo) and four passes defensed. McGill finally got his opportunity as the starting cornerback in Week 17 at Den., where he made a heads-up play by picking up a fumble on a lateral pass and returning it 18 yards for a touchdown.

Seventh Round – CB TJ Carrie (No. 219 overall)

Career: A key defensive starter had played both cornerback and safety over his career in 21 games. Has 74 tackles (59 solo), one interception, 19 passes defensed, two forced fumbles and one fumble recovery. Has also served as the team's kickoff and punt returner.

Rookie Year: Carrie made immediate contributions on both defense and special teams, appearing in 13 games and starting four at cornerback. He finished the year with 48 stops (40 solo), an interception, 12 passes defensed, a forced fumble and two fumble recoveries (one special teams).

2015 DRAFT CLASS

First Round - WR Amari Cooper (No. 4 overall)

2015: Off to one of the fastest starts by a Raider receiver in franchise history, has recorded 50 receptions for 732 yards (14.6 avg.) and four touchdowns in nine games. His 50 receptions are a franchise rookie record.

College: Alabama's all-time leader in every major passing category, including receptions (228), receiving yards (3,463) and receiving TDs (31)...Finished third in Heisman Trophy voting, won the Fred Biletnikoff Award and was a unanimous first-team All-American in 2014 after catching 124 passes for 1,727 yards and 16 TDs...Ranks near the top of the SEC record books in every major category, finishing third all-time in receptions, second all-time in receiving yards and tied for first in receiving TDs.

Second Round - DE Mario Edwards Jr. (No. 35 overall)

2015: Has stepped into a starting role and made an impact, playing in nine games and posting 29 tackles (22 solo) and 1.5 sacks, one forced fumble and one pass defensed.

College: Three-year starter for the BCS Champion (2013) Florida State Seminoles, starting 26-of-36 games from 2012-14...Media and coaches named him to the All-ACC First Team as a junior, and coaches to the All-ACC Third Team in 2013...Near consensus top-rated high school prospect in the nation in 2012, being named the USA Today Defensive Player of the Year.

Third Round - TE Clive Walford (No. 68 overall)

2015: Has emerged into a dependable receiving option and blocker, recording 10 catches for 112 yards and three touchdowns in nine games.

College: Started 35-of-49 games on way to becoming the seventh tight end in Miami (Fla.) history to total 1,000 yards...Set all major school tight end receiving records, totaling 121 receptions for 1,753 yards (14.5 avg.) and 14 TDs...Named a finalist for the John Mackey Award in his senior year, along with earning third-team All-American and second-team All-ACC honors.

Fourth Round - G/C Jon Feliciano (No. 128 overall)

2015: Has been inactive in eight contests.

College: Extremely durable lineman, playing in 48 games with 46 starts over his four-year career at Miami (Fla.)...Three-time All-ACC honorable mention from 2012-14...Showed great versa-tility, making starts at left tackle, left guard, right tackle and right guard over his four seasons.

Fifth Round - LB Ben Heeney (No. 140 overall)

2015: A key special teams contributor and sees action on the team's goal-line packages, has recorded one tackle in eight games.

College: Tallied 335 tackles (214 solo) in his career at Kansas, eighth best in school history...Owns two 100-tackle seasons and recorded at least 50 solo tackles in each of his last three seasons, leading the Big 12 in solo tackles as a senior...Earned All-Big 12 Second-Team honors in 2012 and 2013, before earning first-team recognition as a senior.

Fifth Round - LB Neiron Ball (No. 161 overall)

2015: Emerged as a starter at outside linebacker before injuring his knee in Week 7, totaling nine tackles (four solo), one sack and one pass defensed.

College: Played four years at Florida, appearing in 45 games with 16 starts at linebacker...Forced to sit out the entire 2011 season after suffering an arteriovenous malformation (AVM) condition in the spring...After returning in 2012, named finalist for the Uplifting Athletes Rare Disease Champion Award and earned the Florida's Chris Patrick Courage Award.



FREE AGENT ADDITIONS

<u>S Nate Allen</u>



Started 69-of-74 games in five seasons with the Philadelphia Eagles...Posted a career-high four INTs, two forced fumbles and three fumble recoveries in 2014...Tallied a career-high 94 tackles in 2013 as he started all 16 games for the first time in his career...As a rookie, earned NFL Defensive Rookie of the Month honors for September 2010 after recording 19 tackles (13 solo), two INTs and one sack in three games...Became the only rookie in Eagles franchise history to record at least three INTs and two sacks in his rookie campaign...Career totals include 76 games played with 71 starts, 386 tackles (262 solo), 10 INTs, 28 passes defensed, four sacks, three forced fumbles and three fumble recoveries.

WR Michael Crabtree



Career totals include 88 games played with 85 starts, 398 receptions for 4,973 yards (12.5 avg.) and 31 TDs...Also has three rushing attempts for 18 yards in his career...Postseason totals include eight games played with 40 receptions for 516 yards (12.9 avg.) and four TDs...Helped the 49ers to an appearance in Super Bowl XLVII following the 2012 campaign...Has caught at least one pass in all 88 career games, with at least three receptions in 75 contests...Owns 11 regular season 100-yard performances, including three this season (Week 2 vs. Baltimore, Week 8 vs. NY Jets and Week 9 at Pittsburgh)...Set career highs in 2012 with 85 receptions for 1,105 yards and nine TDs.

<u>C Rodney Hudson</u>



Accomplished center is in his first season with the Raiders after signing with the team as an unrestricted free agent this offseason...Has played in 59 games with 43 starts at center and guard over five seasons...Has started 39 of the last 40 games...Started at center in all 16 games for the first time in his career in 2014...Originally entered the NFL as a second-round draft pick of the Chiefs in 2011.

LB Curtis Lofton



Has appeared in all 121 games in his career, the longest active streak among inside linebackers...Also started 103 straight games at inside linebacker from 2008-15...Has posted at least 100 tackles in all seven NFL seasons...Named to the Pro Football Weekly and The Sporting News' All-Rookie Team in 2008...Named the NFC Defensive Player of the Week in 2011 for his Week 17 performance against TB...Recorded a career-high and New Orleans Saints franchise-record 185 tackles in 2014...Career totals include 121 games played with 117 starts, 1,113 tackles (725 solo), eight sacks, 11 forced fumbles, five fumble recoveries, three INTs, 38 passes defensed and one INT-TD.

<u>TE Lee Smith</u>



Powerful tight end is in his first season with Oakland after joining the team this past offseason...Serves primarily as a blocking tight end...Played his first four seasons with the Buffalo Bills after being drafted by the New England Patriots... Has appeared in 65 games with 43 starts, totaling 29 receptions for 190 yards and three TDs...Set a career high with 78 receiving yards in 2013...Has already set a career high for receptions this season with nine.

LB Malcolm Smith



Spent his first four seasons with the Seattle Seahawks, helping the team to two NFC Championships (2013 and 2014) and a Super Bowl XLVIII title...Named Super Bowl XLVIII MVP after totaling nine tackles (five solo), one fumble recovery and a 69-yard INT-TD...Set career highs in 2013, forced fumbles (one), INTs (two) and passes defensed (four)...Career totals include 66 games played with 25 starts, 187 tackles (123), five sacks, three forced fumbles, three INTs and 12 passes defensed...Postseason totals include eight games played with two starts, 27 tackles (16), one fumble recovery, two INTs and two passes defensed...Has already set a career high in 2015 with 82 tackles, three sacks and five passes defensed.

<u>DT Dan Williams</u>



Run-stuffing defensive tackle is in his sixth NFL season, his first with Oakland...Signed with the team as an unrestricted free agent in March...Career totals include 79 games played with 48 starts, totaling 215 tackles (137 solo), two sacks, two forced fumbles, two fumble recoveries, one INT and nine passes defensed...Played in all 16 games for the first time in his career in 2014, recording a career-high 45 tackles...Made a career-high 11 starts in 2012...Has also appeared in one postseason game, totaling six tackles.



JACK DEL RIO

DEL RIO QUICK FACTS

- Jack Del Rio left the Jaguars tied with Tom Coughlin as the franchise's winningest head coach with 68 wins. Del Rio compiled a 68-71 regular season record (1-2 in the postseason) with Jacksonville from 2003 to '11. As the Broncos' interim head coach from Weeks 10-13 in 2013, he posted a 3-1 record, helping the Broncos secure the top seed in the AFC Playoffs.
- As a defensive coordinator and head coach, Del Rio's defenses have finished in the top 10 in total defense in seven times, and four times in the top five. Of the top seven defensive seasons in Jaguars team history, Del Rio was the head coach for for five of them.

| Year | <u>Team</u> | Position | <u>Rank</u> | Yds./Game |
|------|--------------|-----------------|-------------|-----------|
| 2002 | Carolina | Def. Coord. | 2 | 290.4 |
| 2003 | Jacksonville | Head Coach | 6 | 291.1 |
| 2005 | Jacksonville | Head Coach | 6 | 290.9 |
| 2006 | Jacksonville | Head Coach | 2 | 283.6 |
| 2011 | Jacksonville | Head Coach | 6 | 313.0 |
| 2012 | Denver | Def. Coord. | 2 | 290.8 |
| 2014 | Denver | Def. Coord. | 3 | 305.2 |

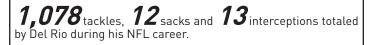
- Del Rio has coached 18 different players to a total of 27 total Pro Bowls during his 18 seasons as a position coach, coordinator or head coach.
- As Jacksonville's head coach from 2003 to '11, Del Rio helped the Jaguars rank seventh in total defense over that time period, allowing opponents to just 318.7 yards per game. They also ranked sixth in the NFL over that same time period, allowing opponents to just 105.1 yards per game on the ground.
- During his tenure as Denver's defensive coordinator (2012-14), the Broncos compiled 134 sacks in three seasons, the fourth most over that time span.
- With the Carolina Panthers in 2002, Del Rio inherited the NFL's worst defense from the season before (371.4 yards per game) and turned it into the league's No. 2-ranked unit (290.4). His Panthers also led the NFL in rushing average (3.7), and ranked second in sacks (52).
- In 2000, Del Rio coached the linebackers on a Baltimore Ravens unit that is considered by many as the best defensive unit in NFL history. Baltimore's defense set the NFL record for 16-game season with only 165 points allowed, including four shutouts and 49 turnovers.



DEL RIO BY THE NUMBERS

11 seasons as an NFL linebacker with the New Orleans Saints (1985-86), Kansas City Chiefs (1987-88), Dallas Cowboys (1989-91) and Minnesota Vikings (1992-95).

160 games played throughout his NFL playing career with **128** starts.



.493 regular season winning percentage as a head coach.

.587 winning percentage at home as a head coach with a 44-31 mark.

4-5 record as head coach of the Oakland Raiders, including a 2-2 road record.

 $\mathbf{2}$ times (2005 and 2007) Del Rio took Jacksonville to the playoffs as head coach.

4 times a Del Rio team where he was either the defensive coordinator or head coach has had a top five defense.

5 times a team Del Rio has served on the coaching staff has at least made the Divisional Round of the playoffs.

51–15 record (.773) as head coach in games when his team scores first. He is 40-24 (.625) when leading at halftime.

4.00 yards per rushing attempt allowed by Del Rio's teams when he is the head coach, including a 4.7 average with the Raiders in 2015.

151 interceptions recorded by Del Rio's teams in his 152 regular season games as head coach for an interception/game ratio of .99.

18 second-half shutouts in his headcoaching career. His teams have allowed just three second-half points an additional 12 times.

5.75 points per game allowed in the postseason for the Super Bowl XXXV Champion Baltimore Ravens, where Del Rio coached the linebackers, including Defensive Player of the Year Ray Lewis.



 $m{1}$ touchdown allowed by the Ravens during the 2000 postseason Super Bowl run.



COORDINATORS

199

200

200

200

200

200



Bill Musgrave is in his 17th season in the NFL Yea coaching ranks and second stint with the Raiders, 199 having served as the team's quarterbacks coach in 199 1997.

In his fifth assignment as an NFL offensive coordinator, Musgrave has served in that role with the Philadelphia Eagles, Carolina Panthers, Jacksonville Jaguars and Minnesota Vikings. He also spent

two seasons as the offensive coordinator at the University of Virginia.

While at the helm of the Vikings from 2011-13, Musgrave oversaw the best rushing attack in the league over that span. During his three seasons at the helm, Minnesota led the league in rushing, posting 146.5 yards per game, and RB Adrian Peterson paced the NFL with 4,333 rushing yards. He has also mentored numerous of guarterbacks during his time in the league, including Matt Ryan, who won 200 the 2008 Associated Press and Sporting News Offensive Rookie of 20 the Year.

20 A former NFL quarterback himself, Musgrave played six seasons 20 in the league for the San Francisco 49ers and Denver Broncos.

| <u>ars</u> | College/Pro Team | Position |
|------------|-----------------------------------|------------------------------------|
| 97 | Oakland Raiders | Quarterbacks |
| 98* | Philadelphia Eagles | Offensive Assistant/ |
| | | Offensive Coordinator |
| 99 | Carolina Panthers | Quarterbacks |
| 00 | Carolina Panthers | Offensive Coordinator/ |
| | | Quarterbacks |
| 01-02 | Virginia | Offensive Coordinator/ |
| | | Quarterbacks/Tight Ends |
| 03 | Jacksonville Jaguars | Offensive Coordinator |
| 04 | Jacksonville Jaguars | Offensive Coordinator/ |
| | | Quarterbacks |
| 05 | Washington Redskins | Quarterbacks |
| 06-10 | Atlanta Falcons | Quarterbacks |
| 11-13 | Minnesota Vikings | Offensive Coordinator |
| 14 | Philadelphia Eagles | Quarterbacks |
| 15 | Oakland Raiders | Offensive Coordinator |
| | *served as the team's offensive c | coordinator for the final 10 games |

N(•);}(•)N 1 P ((= N

| | 3 | 6 | |
|---|-----|---|---|
| Q | 1 | 5 | 2 |
| | | | |
| | 100 | - | |

Ken Norton, Jr. joins the Raiders in 2015 for his Ye sixth NFL coaching season, and his first as Oak-20 land's defensive coordinator.

As an 18-year NFL veteran as a player and coach, Norton, Jr. has been a part of four Super Bowl-winning teams (three as a player and one as a coach). He is entering his 19th season overall in the NFL,

with 13 coming as an All-Pro linebacker for the Dallas Cowboys and San Francisco 49ers. He and Raiders Head Coach Jack Del Rio played alongside one another in the linebacking corps of the Cowboys from 1989-91.

From 2010-14, Norton, Jr. served as Seattle's linebackers coach, helping the team to three NFC West Division titles, two NFC Championships and a Super Bowl XLVIII title. Over that period, he helped the Seahawks' defense rank second in total defense (309.5 yards per game) and the unit finished in the top 10 four times (2011-14), including leading the league in total defense the past two seasons. Additionally, he was part of a defensive staff that sent 11 players to the Pro Bowl from 2011-14.

| l | | | |
|---|---------|-------------------------|-----------------------|
| | Years | <u>College/Pro Team</u> | Position |
| | 2004 | USC | Defensive Assistant/ |
| | | | Linebackers |
| | 2005-08 | USC | Linebackers |
| | 2009 | USC | Assistant Head Coach |
| | | | Defense/Linebackers |
| | 2010-14 | Seattle Seahawks | Linebackers |
| | 2015 | Oakland Raiders | Defensive Coordinator |
| | | | |



Brady Seely, in his 27th season as an NFL assistant coach, is in his first year as the Raiders special teams coordinator. Seely begins his seventh assignment in charge of

a team's special teams unit, as he previously directed those of the Carolina Panthers, New England Patriots, Cleveland Browns and San Francisco 49ers. In 37 years of coaching, Seely has also served NFL

stints with the New York Jets and Indianapolis Colts. Additionally, he spent 11 seasons at the collegiate level.

Seely spent 10 seasons as the New England Patriots special teams coach (1999-2008), where he was part of three Super Bowl championships. Over the span of his tenure in New England, the Patriots led the NFL in kickoff return average (23.5), were fourth in field goal percentage (83.4) and ranked eighth in punt return average (9.9). In addition, his units registered 11 returns for touchdowns, including eight on kickoffs, a figure that tied for second in the NFL over that 10-year stretch.

| <u>Years</u> | <u>College/Pro Team</u> | Position |
|--------------|-------------------------|---------------------------|
| 1978 | South Dakota State | Assistant Coach |
| 1979 | Colorado State | Graduate Assistant |
| 1980 | Colorado State | Offensive Line |
| 1981 | SMU | Offensive Line |
| 1982 | North Carolina State | Offensive Line |
| 1983 | Pacific | Offensive Line |
| 1984-88 | Oklahoma State | Offensive Line |
| 1989-93 | Indianapolis Colts | Special Teams/Tight Ends |
| 1994 | New York Jets | Special Teams Coach |
| 1995-98 | Carolina Panthers | Special Teams Coach |
| 1999-2008 | New England Patriots | Special Teams Coach |
| 2009-10 | Cleveland Browns | Assistant Head Coach/ |
| | | Special Teams Coordinator |
| 2011-14 | San Francisco 49ers | Assistant Head Coach/ |
| | | Special Teams Coordinator |
| 2015 | Oakland Raiders | Special Teams Coordinator |
| | | |



DEFENSIVE ASSISTANTS



SAM $A N N (\bullet)$

Sam Anno joined the NFL coaching ranks in 2015 as a defensive assistant for the Silver and Black after spending the last six seasons at the University of San Diego as an assistant head coach/linebackers and special teams.

| Years | College/Pro Team | Position |
|---------|---------------------|---|
| 2005-06 | USC | Defensive/Special Teams Graduate Assistant |
| 2007 | USC | Video Assistant |
| 2008 | Central Conn. State | Linebackers/Special Teams Assistant Head Coach/ LBs and Special Teams |
| 2009-14 | San Diego | Assistant Head Coach/ LBs and Special Teams |
| 2015 | Oakland Raiders | Defensive Assistant |



HRO FRANKLIN 31 Jethro Franklin is in his first season with the

Oakland Raiders as defensive line coach following four seasons at Miami (Fla.). Franklin brings 25 years of experience coaching defensive line at both the NFL and collegiate levels.

| Years | <u>College/Pro Team</u> | Position |
|---------|-------------------------|-----------------|
| 1991-98 | Fresno State | Defensive L |
| 1999 | UCLA | Defensive L |
| 2000-04 | Green Bay Packers | Defensive L |
| 2005 | USC | Defensive L |
| 2006 | Tampa Bay Buccaneers | Defensive L |
| 2007-08 | Houston Texans | Defensive L |
| 2009 | USC | Defensive L |
| 2010 | Temple | Defensive L |
| 2011-14 | Miami (Fla.) | Defensive L |
| 2015 | Oakland Raiders | Defensive L |
| | | |

Oakland Raiders

| | Position |
|----|----------------|
| | Defensive Line |
| ^S | Defensive Line |
| | |

|**₹●]**:]=|;]



Marcus Robertson is in his second season with the Raiders and first as defensive backs coach, after being promoted from assistant defensive backs coach in 2014. A 12-year NFL veteran as a player and former All-Pro safety, Robertson has served as an NFL assistant for eight years.

| Years | <u>College/Pro Team</u> |
|---------|-------------------------|
| 2007-08 | Tennessee Titans |
| 2009-11 | Tennessee Titans |
| 2012 | Detroit Lions |
| 2013 | Detroit Lions |
| 2014 | Oakland Raiders |
| 2015 | Oakland Raiders |
| | |

Position

Assistant Secondary Secondary Defensive Assistant/ Secondary Secondary Assistant Defensive Backs **Defensive Backs**


:74


Travis Smith is in his fourth year with the Raiders and first as quality control - defense. He previously served as a defensive assistant from 2012-14.

| Years | <u>College/Pro Team</u> |
|---------|-------------------------|
| 2010 | Santa Monica JC |
| 2011 | Colorado |
| 2012-14 | Oakland Raiders |

2015

Position Assistant Tight Ends/ **Defensive Line** Offensive Technical Intern Defensive Assistant Quality Control - Defense











DEFENSIVE ASSISTANTS



SAL SUNSERI

Sal Sunseri is in his first season with the Silver and Black as linebackers coach, bringing 31 years of coaching experience. He begins his eighth season in the NFL after spending the past two years coaching the defensive line and serving as the head coach of defense at Florida State.

| | <u>Years</u> 1985-91 | College/Pro Team | <u>Position</u> Defensive Line/LBs |
|---|-------------------------|--------------------------|---------------------------------------|
| | 1903-91 | Pittsburgh Pittsburgh | Assistant Head Coach |
| | 1993 | Iowa Wesleyan | Assistant Head Coach/ |
| | 1775 | Iowa Westeyan | Defensive Coordinator |
| | 1994 | Illinois State | Defensive Coordinator |
| | | | |
| | 1995-97 | Louisville | Linebackers |
| | 1998-99 | Alabama A&M | Defensive Coordinator/ |
| | | | Linebackers |
| | 2000 | LSU | Special Teams Coordinator/ |
| | | | Linebackers |
| | 2001 | Michigan State | Special Teams Coordinator/ |
| | | 5 | Linebackers |
| | 2002 | Carolina Panthers | Defensive Assistant |
| | 2003-08 | Carolina Panthers | Defensive Line |
| | 2009-11 | Alabama | Assistant Head Coach/ |
| | 2007 11 | , laballa | Linebackers |
| | 2012 | Tennessee | Defensive Coordinator |
| | 2012 | Florida State | Defensive Ends |
| | | | |
| | 2014 | Florida State | Head Coach of Defense |
| | 2015 | Oakland Raiders | Linebackers |
| _ | | | |

BRENT VIESELMEYER



Brent Vieselmeyer is in his first season with the Silver and Black. He brings 15 years of coaching experience at the college and high school levels into his first NFL season.

YearsCollege/Pro Team2013-14Houston Baptist

<u>Position</u> Co-Defensive Coordinator/ Linebackers

Assistant Linebackers

ROD WOODSON



2015

Rod Woodson returned to Oakland this season for his second coaching stint with the Raiders, having coached cornerbacks in 2011. Woodson also Played in 26 games, all starts, with the Raiders from 2002-03, totaling 10 interceptions. A Pro Football Hall of Famer, Woodson recorded 71 interceptions, placing third all-time.

<u>Years</u> 2011 2015

<u>College/Pro Team</u> Oakland Raiders Oakland Raiders

Oakland Raiders

<u>Position</u> Cornerbacks Assistant Defensive Backs







RAIDERS COACHES IN THE PRESS BOX



Tim Holt Assistant Offensive Line



Nick Holz Quality Control - Offense



George Li Statistical Analyst



Jake Peetz Senior Offensive Asst.



Travis Smith Quality Control - Defense



Vieselmeyer Asst. LBs



Rod Woodson Assistant DBs



OFFENSIVE ASSISTANTS



odd Downing

Todd Downing is in his 15th season in the NFL, his first with the Silver and Black, as quarterbacks coach. Downing joined the Raiders after spending the 2014 season in the same role with the Buffalo Bills.

| <u>Years</u> 2001-02 2003-04 2005 | <u>College/Pro Team</u> Minnesota Vikings Minnesota Vikings Minnesota Vikings | Position Coaching Intern/Assistant Football Systems Analyst Quality Control - Offense |
|--|--|--|
| 2006-07 | St. Loius Rams | Defensive Assistant/ |
| 2008 | St. Louis Rams | Assistant Special Teams Assistant Secondary/ |
| 2009 2010 2011-13 2014 2015 | Detroit Lions Detroit Lions Detroit Lions Buffalo Bills Oakland Raiders | Quality Control - Defense Offensive Quality Control Assistant Quarterbacks Quarterbacks Quarterbacks Quarterbacks |

:::: 1 •



Bobby Johnson is in his first year with Oakland as tight ends coach. In his 20-year coaching career, 15 of them at the collegiate level, Johnson has spent seven seasons coaching tight ends and the last five seasons working in the NFL.

| Years | <u>College/Pro Team</u> | Position |
|-----------|-------------------------|--------------------------|
| 1995-96 | Akron | Graduate Assistant |
| 1997-98 | Akron | Defensive Line |
| 1999-2003 | Miami (Ohio) | Tight Ends |
| 2004 | Miami (Ohio) | Offensive Line |
| 2005-09 | Indiana | Offensive Line |
| 2010-11 | Buffalo Bills | Assistant Offensive Line |
| 2012 | Jacksonville Jaguars | Tight Ends |
| 2013 | Detroit Lions | Tight Ends |
| 2014 | Detroit Lions | Assistant Offensive Line |
| 2015 | Oakland Raiders | Tight Ends |



TIM HOLT

Tim Holt returns to the NFL this season as the Raiders assistant offensive line coach after spending 2014 at Stetson University. Holt brings four years of NFL coaching experience to the Silver and Black along with 15 years in the college ranks. Holt has coached two Pro Bowlers, 22 All-Conference selections and three All-Americans.

| <u>Years</u> 1995-96 | <u>College/Pro Team</u> Southern Conn. State | Position Graduate Asst TEs/ |
|---------------------------------|--|--|
| 1997-98 | Lehigh | Assistant Offensive Line Assistant Tight Ends/ Offensive Line |
| 1999 | Cornell | Tight Ends/ Assistant Offensive Line |
| 2000 | Cornell | Running Backs |
| 2001-03 | American International | Offensive Coordinator/ Offensive Line |
| 2004 2005-07 2008 | Southern Conn. State Southern Conn. State Stonehill College | Offensive Line Running Backs Offensive Line/ Run Game Coordinator |
| 2009 2010-11 2012 2014 | Tampa Bay Buccaneers Tampa Bay Buccaneers Chicago Bears Stetson | Offensive Assistant Assistant Offensive Line Offensive Line Offensive Line/ Run Game Coordinator |
| 2015 | Oakland Raiders | Assistant Offensive Line |

•




Nick Holz is in his first season as quality control – offense with the Raiders, having spent the previous three seasons as the team's offensive assistant.

| <u>Years</u> | <u>College/Pro Team</u> | Position |
|--------------|-------------------------|--------------------------------------|
| 2007 | Nebraska | Offensive Quality Control |
| 2008-11 | Stanford | Offensive Assistant/ Quarterbacks |
| 2012-14 | Oakland Raiders | Offensive Assistant |
| 2015 | Oakland Raiders | Quality Control - Offense |











OFFENSIVE ASSISTANTS



ROB MOORE

Rob Moore joined the Silver and Black for his first season as wide receivers coach. Moore broke into the NFL ranks as a coach with the Buffalo Bills in 2014 after a 12-year NFL career as a wide receiver.

| Years |
|---------|
| 2009 |
| 2010-13 |
| 2014 |
| 2015 |
| |

<u>College/Pro Team</u> Phoenix (Ariz.) JC Syracuse Buffalo Bills Oakland Raiders

Position Wide Receivers Wide Receivers Wide Receivers Wide Receivers



JAKE PEETZ

Jake Peetz is in his seventh NFL season and his first with the Silver and Black as senior offensive assistant. He joins the Raiders after spending 2014 as the offensive quality control/assistant wide receivers coach with the Washington Redskins.

| <u>Years</u> 2006 | <u>College/Pro Team</u> Santa Barbara (Calif.) City College | <u>Position</u> Safeties/Special Teams and Strength and Conditioning Coordinator |
|----------------------|---|---|
| 2007 | UCLA | Defensive Quality Control |
| 2008-09 | Jacksonville Jaguars | Scouting Assistant |
| 2010-11 | Jacksonville Jaguars | BLESTO Scout - Southeast |
| 2012 | Jacksonville Jaguars | Offensive Assistant/ Assistant Quarterbacks |
| 2013 | Alabama | Offensive Analyst/ Assistant Quarterbacks |
| 2014 | Washington Redskins | Offensive Quality Control/ Assistant Wide Receivers |
| 2015 | Oakland Raiders | Senior Offensive Asst. |

BERNIE PARMALEE

the retuing fen sea

Bernie Parmalee enters his first season with the Oakland Raiders as running backs coach. He returns to the NFL coaching ranks after spending a season with Kansas as quality control-offense/assistant running backs and playing nine seasons in the league.

| Years | College/Pro Team | Position |
|---------|--------------------|---|
| 2002 | Miami Dolphins | Assistant Special Teams |
| 2003 | Miami Dolphins | Assistant Special Teams/ Offensive Assistant (RBs) |
| 2004 | Miami Dolphins | Tight Ends |
| 2005-06 | Notre Dame | Tight Ends/Special |
| | | Teams Co-Coordinator |
| 2007-09 | Notre Dame | Tight Ends |
| 2010-12 | Kansas City Chiefs | Tight Ends |
| 2014 | Kansas | Quality Control - Offense/ Assistant Running Backs |
| 2015 | Oakland Raiders | Running Backs |



MIKE TICE

Mike Tice joins the Silver and Black as offensive line coach, bringing 18 years of NFL coaching experience, including eight seasons as an offensive line coach and four as a head coach.

| <u>Years</u> 1996 | <u>College/Pro Team</u> Minnesota Vikings | <u>Position</u> Tight Ends |
|----------------------|--|--|
| 1997-2001 | Minnesota Vikings | Offensive Line/Assistant Head Coach |
| 2001 | Minnesota Vikings | Interim Head Coach |
| 2002-05 | Minnesota Vikings | Head Coach |
| 2006 | Jacksonville Jaguars | Assistant Head Coach/ Offense |
| 2007-09 | Jacksonville Jaguars | Assistant Head Coach/ Tight Ends |
| 2010-11 | Chicago Bears | Offensive Line |
| 2012 | Chicago Bears | Offensive Coordinator |
| 2014 | Atlanta Falcons | Offensive Line |
| 2015 | Oakland Raiders | Offensive Line |











ASSISTANT COACHES



DARRYL ETO

Darryl Eto joined the Raiders as an assistant strength and conditioning coach following five seasons as the director of strength and conditioning with the NBA's Houston Rockets. Recognized as an expert in the field of plyometrics, conditioning and speed training, Eto brings nearly 30 years of experience to the Silver and Black.

| <u>Years</u> 1991-97 | <u>College/Pro Team</u> University of Arizona |
|-------------------------|--|
| 2009-14 | Houston Rockets |
| 2015 | Oakland Raiders |

Position Head Assistant Strength and Conditioning Director of Strength and Conditioning Assistant Strength and Conditioning



KEVIN KIJOWSKI

Kevin Kijowski is in his first NFL season as strength and conditioning assistant with the Raiders. Kijowski brings four years of experience at the collegiate level to the Silver and Black.

| <u>Years</u> 2013 | <u>College/Pro Team</u> Appalachian State |
|----------------------|--|
| 2014 | UNC-Wilmington |
| 2015 | Oakland Raiders |

Position

Strength and Conditioning Graduate Assistant Assistant Strength and Conditioning Strength and Conditioning Assistant



Years

Years

2015

2015

JOE GOMES

Joe Gomes, who brings over a decade of athlete training experience, is in his first season in his current role. He joins the Raiders after spending the previous nine years at EXOS (formerly Athlete's Performance).

<u>College/Pro Team</u> Oakland Raiders

n Position Head Str

Head Strength and Conditioning



NES MILLER

Wes Miller joins the Raiders for his first NFL season as strength and conditioning assistant after working as a performance coach at EXOS, formerly Athletes' Performance. Miller brings four years of experience in training elite athletes to the Silver and Black.

<u>College/Pro Team</u> Oakland Raiders **Position**

Strength and Conditioning Assistant



FRACY SMITH

Tracy Smith is in his first season with the Raiders, serving as the team's assistant special teams coach. He is in his seventh NFL season in 2015, spending the previous three years with the San Francisco 49ers.

| Years | <u>College/Pro Team</u> | Position |
|---------|-------------------------|--------------------------|
| 2004 | Stephen F. Austin St. | Tight Ends/Video Coord. |
| 2005 | LSU | Offensive Graduate Asst. |
| 2006-08 | Utah State | Tight Ends |
| 2009-10 | Cleveland Browns | Special Teams Assistant |
| 2011 | Seattle Seahawks | Coaching Assistant |
| 2012-14 | San Francisco 49ers | Special Teams Assistant |
| 2015 | Oakland Raiders | Assistant Special Teams |





COACHING STAFF NOTES

FROM PLAYERS TO COACHES

The 2015 Oakland Raiders coaching staff certainly has pedigree. Ten of the team's coaches played at the NFL level before getting into coaching. The staff has 102 years of combined playing experience, with 15 Pro Bowl appearances, five All-Pro selections and one induction into the Pro Football Hall of Fame.

Raiders S Charles Woodson on having former players on the 2015 coaching staff: "Yeah, I think for any player, when you have a guy that played the game, he knows the scrutiny put on you as a player. He knows the bumps and bruises that you take on a day-in and day-out basis. He knows about being in training camp. He knows about what it takes to win. It s validation for that guy when he played the game. When you're a player, there's almost automatically a respect that you have for a person that's been in it, been in that fight, knows what it's all about. These guys really they do have a wealth of knowledge. I think our teaching level this year has been at an all-time high, as far as guys understanding where they're supposed to be each and every play. I think that'll go well for us.

Head Coach Jack Del Rio: 11 years as an NFL player

A veteran of 11 seasons as an NFL linebacker, was selected in the third round (68th overall) of the 1985 NFL Draft by New Orleans and went on to make the NFL's All-Rookie Team and earn the Saints' Rookie of the Year award...Following two seasons in New Orleans (1985-86), he played for Kansas City (1987-88), Dallas (1989-91) and Minnesota (1992-95)...Led the Vikings in tackles for three consecutive years and was selected to participate in the Pro Bowl in 1994...For his career, he played 160 games in the regular season and totaled 1,078 tackles, 12 sacks and 13 INTs.

<u>Offensive Coordinator Bill Musgrave: 6 years as an NFL player</u> Was drafted in the fourth round (106th overall) of the 1991 NFL Draft by the Dallas Cowboys...Played six seasons as a quarterback for the San Francisco 49ers (1991-94) and Denver Broncos (1995-96)...Servéd as a back up to Jóe Monťana and Steve Young with the 49ers... Played under offensive coordinators Mike Holmgren and Mike Shanahan...Was a member of the 49ers' Super Bowl XXIX winning team in 1994...Followed Shanahan to Denver to play under offensive coordinator Gary Kubiak and backup John Elway from 1995-96.

Defensive Coordinator Ken Norton, Jr.: 11 years as an NFL player

Played in the NFL for 13 seasons...Was originally drafted by the Dallas Cowboys in the second round (41st overall) of the 1988 NFL Draft...Spent his first six seasons with the Cowboys from 1988-93 and his final seven with the San Francisco 49ers from 1994-2000... Appeared in 191 games with 188 starts, recording 1,274 tackles (897 solo), 12.5 sacks, six forced fumbles, 13 fumble recoveries, five interceptions and 49 passes defensed...Named an Associated Press All-Pro in 1995...Is the only player in NFL history to play on three con-secutive Super Bowl-winning teams (Dallas in 1992 and 1993 and San Francisco in 1994)...Earned All-American honors at UCLA in 1987.

Defensive Assistant Sam Anno: 7 seasons as an NFL player

Played seven years in the NFL as a linebacker and long snapper with the Los Angeles Rams (1987), Minnesota Vikings (1987-88), Tampa Bay Buccaneers (1989-91) and San Diego Chargers (1992-93)...Received NFL Special Teams Player of the Year honors in 1989.

Defensive Line Coach Jethro Franklin: 1 season as an NFL player

Drafted by the Houston Oilers in the 11th round (298th overall) of the 1988 NFL Draft...Spent the 1989 season playing defensive line for the Seattle Seahawks...No. 1 overall draft choice of the San Antonio Riders of the World League of American Football in 1991 before opting to begin his coaching career instead.

<u>Wide Receivers Coach Rob Moore: 12 seasons as an NFL player</u> Played 12 years as a wide receiver in the NFL...Was selected by the New York Jets in the first round of the 1990 Supplemental Draft... Spent five seasons with New York (1990-94) and seven years with the Arizona Cardinals (1995-2001)...Played in 153 games with 146 starts, and totaled 628 receptions for 9,368 yards and 49 touchdowns, earning Pro Bowl berths in 1994 and 1997...Led the NFL in receiving yards in 1997 (1,584), earning All-Pro honors, and an All-Conference selection from Pro Football Weekly.

<u>Running Backs Coach Bernie Parmalee: 9 seasons as an NFL player</u> Played nine seasons as a running back with the Miami Dolphins (1992-98) and the New York Jets (1999-2000)...Entered the NFL as a rookie free agent with Miami...Played in 134 games (26 starts), recording 567 rushes for 2,179 yards with 17 TDs and 168 receptions for 1,485 yards with three scores…Also registered 16 kickoff returns for 289 yards, as well as 123 special teams tackles.

Defensive Backs Coach Marcus Robertson: 12 seasons as an NFL player

Played 12 seasons as a safety with the Houston Oilers/Tennessee Oilers/Tennessee Titans (1991-2000) and the Seattle Seahawks (2001 02]...Selected by Houston in the fourth round (102nd overall) of the 1991 NFL Draft...Played in 162 career games with 144 starts, totaling 24 interceptions, 1.5 sacks, nine forced fumbles and 11 fumble recoveries...Earned All-Pro honors in 1993 after recording a career-high seven interceptions and three fumble recoveries with one touchdown...Also totaled five interceptions with three fumble recoveries and two touchdowns in 1997.

<u>Offensive Line Coach Mike Tice: 14 seasons as an NFL player</u> Played 14 NFL seasons with the Seattle Seahawks (1981-88, 1990-91), Washington Redskins (1989) and Vikings (1992-93, '95) as a tight end...Played in 177 games (111 starts) with 107 receptions for 894 yards and 11 TDs.


<u>Assistant Defensive Backs Coach Rod Woodson: 17 seasons as an NFL player</u>

Played 17 NFL seasons after being drafted 10th overall by the Pittsburgh Steelers in 1987...In 1993, had eight interceptions, 28 passes defensed, two forced fumbles, two sacks, blocked a field goal attempt, recorded a team high 79 solo tackles and was named NFL De-fensive Player of the Year...Played 10 years with the Steelers from 1987-96, primarily at cornerback and returning kicks and punts... Spent 1997 with the San Francisco 49ers before switching to safety and joining the Baltimore Ravens from 1999-2001...Played in 26 games, all starts, with the Raiders from 2002-03, totaling 10 interceptions...In his 17 NFL seasons, he recorded 71 interceptions, good for third all-time; a then-NFL-record 1,483 interception return yards; 2,362 punt return yards and 17 touchdowns...Holds NFL record with 12 interception-return touchdowns...Named to the 1990s All-Decade Team...Voted to 11 Pro Bowls, a record for defensive backs... Was inducted to the Pro Football Hall of Fame in 2009.



HALL OF FAMERS

The amount of people to have worn the Silver and Black and be enshrined in the Pro Football Hall of Fame in Canton, Ohio, continues to grow. In 2014, former P Ray Guy became the first punter in NFL history to be enshrined into the Hall of Fame. A year later, WR Tim Brown and personnel executive Ron Wolf joined Guy in Canton. The Raiders now have 23 members in the Hall of Fame.



2014 - RAY GUY

Raiders punter, 1973-86; NFL veteran, 1973-86

Inducted into Pro Football Hall of Fame on Aug. 2, 2014...First pure punter ever elected to the Hall of Fame...Largely revolutionized the position with his booming kicks, introducing the term "hang time" into the modern-day football lexicon and helping pioneer directional punting...Became the first punter selected in the first round of the NFL Draft when the Silver and Black chose him 23rd overall in 1973...Punted 14 seasons for the Raiders...Played in 207 consecutive games, finishing career ranked third on the team's all-time participation list...Punted 1,049 times for 44,493 yards, averaging 42.4 yards per effort...Also placed 209 punts inside the 20-yard line and had only three punts blocked...Averaged more than 40 yards per punt in 13 of 14 seasons...Named as the punter for the NFL's 75th Anniversary Team in 1994 and selected to the NFL's All-Decade Team for the 1970s...Played in seven Pro Bowls (1973-78, 80) and was named first-team All-Pro six times (1973-78)...Also named second-team All-Pro twice (1979-80)...Led the NFL in punting average three times; 1974 (42.2 avg.), 1975 (43.8 avg.) and 1977 (43.3 avg.)...Also finished second in the NFL in punting three times (1973, 78, 81)...Played on three Super Bowl champion Raider teams, helping the Silver and Black win NFL titles in Super Bowls XI, XV and XVIII...Played in 22 postseason games, averaging 42.2 yards on 111 punts...Finished his pro career with 619 straight punts without a block...Namesake for the Ray Guy Award, presented annually by the Greater to collegiate punter.

Augusta Sports Council to the nation's top collegiate punter.



2015 - TIM BROWN

Raiders wide receiver, 1988-2003; NFL veteran, 1988-2004

Inducted into Pro Football Hall of Fame on Aug. 8, 2015...Played 17 NFL seasons, including first 16 campaigns with the Raiders...Joined Raiders as the sixth player selected in the 1988 NFL Draft after winning the Heisman Trophy at Notre Dame...Finished career as the most decorated receiver in Raiders history, setting franchise records with 1,070 receptions for 14,734 yards and 99 touchdowns...Finished career with most seasons (16) and games played (240) in franchise annals...Also Raiders all-time leader with 3,272 yards and three touchdowns on punt returns and 14,924 total yards from scrimmage...Racked up 19,443 combined net yards as a Raider...Topped 1,000 yards receiving in a season nine straight times from 1993-2001, and posted four of the top five seasons for receiving yardage in franchise history...Career totals include 1,094 catches for 14,934 yards and 100 touchdowns...Reception total ranked third in NFL history and yardage mark was second in league record book at time of his retirement...Punt return yardage total of 3,320 is sixth in league history...Only player in NFL history to record at least 75 receptions in 10 straight seasons (1993-2002)...Posted 11 seasons with 50-or-more receptions and recorded a reception in 179 straight games from 1993-2004...Averaged 87 catches and 1,191 yards per season from 1993-2002...Also posted more yards after the catch than any other NFL receiver from 1992-2004 with 4,475...Set an NFL record for wide receivers with 176 straight starts...Selected to play in

nine Pro Bowls, including five straight from 1994-98...Named All-Pro twice (1988 and 1997)...Garnered first-team All-Pro recognition in 1997 after setting franchise single-season records with 104 catches for 1,408 yards...Six-time recipient of the Raiders' Commitment to Excellence Award...Led Raiders to three-straight AFC West titles from 2000-02.



2015 - RON WOLF

Raiders Personnel Executive/Contributor, 1963-74, 1979-89; AFL/NFL veteran, 1963-2001

Inducted into Pro Football Hall of Fame on Aug. 8, 2015...Played 17 NFL seasons, including first 16 campaigns with the Raiders...Joined Raiders as the sixth player selected in the 1988 NFL Draft after winning the Heisman Trophy at Notre Dame...Finished career as the most decorated receiver in Raiders history, setting franchise records with 1,070 receptions for 14,734 yards and 99 touchdowns...Finished career with most seasons (16) and games played (240) in franchise annals...Also Raiders all-time leader with 3,272 yards and three touchdowns on punt returns and 14,924 total yards from scrimmage...Racked up 19,443 combined net yards as a Raider...Topped 1,000 yards receiving in a season nine straight times from 1993-2001, and posted four of the top five seasons for receiving yardage in franchise history...Career totals include 1,094 catches for 14,934 yards and 100 touchdowns...Reception total ranked third in NFL history and yardage mark was second in league record book at time of his retirement...Punt return yardage total of 3,320 is sixth in league history...Only player in NFL history to record at least 75 receptions in 10 straight seasons (1993-2002)... Posted 11 seasons with 50-or-more receptions and recorded a reception in 179 straight games from 1993-2004...Averaged 87 catches and 1,191 yards per season from 1993-2002...Also posted more yards after the catch than any other NFL receiver from 1992-2004 with 4,475...Set an NFL record for wide receivers with 176 straight starts...Selected to play in nine

Pro Bowls, including five straight from 1994-98...Named All-Pro twice (1988 and 1997)...Earned All-AFC honors eight times...Garnered first-team All-Pro recognition in 1997 after setting franchise single-season records with 104 catches for 1,408 yards...Broke Gayle Sayers' NFL record for total yardage by a rookie in 1988, racking up 2,317 all-purpose yards (725 rec., 50 rush., 1,098 KR, 444 PR)...Six-time recipient of the Raiders' Commitment to Excellence Award...Led Raiders to three-straight AFC West titles from 2000-02...Started at wide receiver for Raiders in Super Bowl XXXVII...Finished his career with the Tampa Bay Buccaneers, playing in 2004.



EXPLOSIVE OFFENSE

Oakland's offense has proven to be one of the better units in the league so far this season behind **QB Derek Carr**, **RB Latavius Murray**, **WRs Amari Cooper** and **Michael Crabtree**, **FB Marcel Reece** and a dominant offensive line. The unit ranks eighth in total yards per game and sixth in passing yards per game. The rushing offense ranks 20th in the NFL.

NFL YARDS PER GAME RANKINGS

| <u>Rank</u> | <u>Team</u> | <u>Yards per Game</u> |
|-------------|-------------|-----------------------|
| 1. | Arizona | 421.1 |
| 2. | New England | 418.7 |
| 3. | New Orleans | 414.5 |
| 4. | San Diego | 413.9 |
| 5. | Atlanta | 402.2 |
| 6. | Pittsburgh | 384.9 |
| 7. | Cincinnati | 376.1 |
| 8. | Oakland | 374.2 |

NFL PASSING YARDS PER GAME RANKINGS

| <u>Team</u> | Yards per Game |
|-------------|--|
| San Diego | 328.6 |
| New England | 325.9 |
| New Orleans | 313.2 |
| Arizona | 297.2 |
| Atlanta | 288.3 |
| Oakland | 271.9 |
| Houston | 269.6 |
| Detroit | 265.2 |
| | San Diego New England New Orleans Arizona Atlanta Oakland Houston |

Oakland's offense has been getting the ball down the field this season, producing 24 plays that gain at least 25 yards so far in 2015. **RB Latavius Murray** has four rushes of 25-or-more yards and **QB Derek Carr** has completed 20 passes of that distance. The 24 plays rank tied for seventh in the NFL this season. Additionally, the offense has gotten the ball into the end zone on long plays, posting 10 passing touchdowns of at least 25 yards, tops in the league.

PLAYS OF 25+ YARDS

| <u>Rank</u> | <u>Team</u> | 25+ Yard Plays |
|-------------|-------------|----------------|
| 1. | Pittsburgh | 33 |
| 2. | Arizona | 28 |
| 3. | New Orleans | 27 |
| 4t. | Green Bay | 26 |
| 4t. | Cincinnati | 26 |
| 6. | New England | 25 |
| 7t. | Oakland | 24 |

TOUCHDOWN PASSES OF 25+ YARDS

| <u>Rank</u> 1. | <u>Team</u> Oakland | <u>25+ Yard TD Passes</u> 10 |
|-------------------|------------------------|---------------------------------|
| 2. | Buffalo | 7 |
| 3t. | NY Giants | 6 |
| 3t. | New Orleans | 6 |
| 3t. | Green Bay | 6 |
| | | |

'COOP' AND 'CRAB'

In the Raiders' Week 2 win against the Baltimore Ravens, **WR Amari Cooper** (seven receptions, 109 yards and one touchdown) and **WR Michael Crabtree** (nine receptions, 111 yards and one touchdown) paced an offense that totaled 448 total yards. The duo became the first pair of Raiders receivers to each post 100 receiving yards in a game since Jan. 1, 2012. This also marks the first time since Dec. 31, 2005 that the Raiders had two receivers with 100 receiving yards and one touchdown each.

Together, "Coop" and "Crab" are averaging 11.2 receptions per game and have combined for nine touchdowns through eight games. Here is a look at their combined 2015 statistics:

COOPER AND CRABTREE COMBINED 2015 STATISTICS

| Date | Opp. | Result | Rec. | Yards | Avg. | TDs |
|--------|---------|--------|------|-------|------|-----|
| 09/13 | Cin. | L | 10 | 84 | 8.4 | 0 |
| 09/20 | Bal. | W | 16 | 220 | 13.8 | 2 |
| 09/27 | at Cle. | W | 12 | 170 | 14.2 | 0 |
| 10/04 | at Chi. | L | 9 | 129 | 14.3 | 1 |
| 10/11 | Den. | L | 8 | 101 | 12.6 | 0 |
| 10/25 | at SD | W | 11 | 196 | 17.8 | 2 |
| 11/1 | vs. NYJ | W | 12 | 148 | 12.3 | 1 |
| 11/8 | at Pit. | L | 14 | 196 | 14.0 | 3 |
| 11/15 | vs. Min | L | 9 | 134 | 14.9 | 0 |
| Totals | | 4-5 | 101 | 1,378 | 13.6 | 9 |

Season Notes

- Between the two of them, they have six 100-yard receiving games (Cooper and Crabtree each have three).
- At the current pace, both Cooper and Crabtree are on pace to catch over 85 passes and record over 1,100 receiving yards.
- Both players have caught at least four passes in each of the team's first nine games. The Raiders are 4-2 when they combine for at least 10 receptions in a game.
- For the first time since 1997 (Tim Brown, Ricky Dudley and James Jett), three Raiders (Cooper, Crabtree and Andre Holmes) have at least four receiving touchdowns through the team's first nine games.
- Both receivers rank in the top 24 in the NFL in receiving yards and in the top 15 in receptions.





300/100/100 CLUB

In Week 3's victory over the Cleveland Browns, **QB Derek Carr** (314 passing yards), **WR Amari Cooper** (134 receiving yards) and **RB Latavius Murray** (139 rushing yards) made some history. According to the NFL, no trio of players 25 years old or younger have produced more passing/rushing/receiving yards, respectively, as Carr, Murray and Cooper did in Week 3. Additionally, they are also just the 11th trio of teammates age 25 or younger to join the 300/100/100 club. Since neither player will turn 26 this season, they could become the first trio of teammates to accomplish the feat twice. Here is the list of teammates 25-years old or younger in the 300/100/100 club:

| <u>Year</u> | <u>Quarterback</u> | <u>Running Back</u> | Wide Receiver |
|-------------|--------------------|---------------------|-------------------|
| 1975 | Steve Grogan | Sam Cunningham | Russ Francis |
| 1978 | Jim Zorn | David Sims | Steve Largent |
| 1986 | Bernie Kosar | Kevin Mack | Webster Slaughter |
| 1987 | Don Majkowski | Kenneth Davis | Walter Stanley |
| 1996 | Tony Banks | Lawrence Phillips | Eddie Kennison |
| 2003 | Kyle Boller | Jamal Lewis | Travis Taylor |
| 2006 | J.P. Losman | Willis McGahee | Lee Evans |
| 2008 | Aaron Rodgers | DeShawn Wynn | Greg Jennings |
| 2013 | Geno Smith | Bilal Powell | Stephen Hill |
| 2014 | Teddy Bridgewater | Jerick McKinnon | Jarius Wright |
| 2015 | Derek Carr | Latavius Murray | Amari Cooper |
| | | | |







TEAM HONORS

So far this season, the Raiders have accumulated four different weekly and monthly awards.

QB Derek Carr

- Named the Castrol Edge Clutch Performer of the Week for his Week 2 game-winning drive against the Baltimore Ravens to lift the Raiders to a 37-33 win. Carr led Oakland on a 9-play, 80-yard drive in 1:44 drive culminating with a 12-yard TD pass to WR Seth Roberts with :26 left to take the lead for good.

WR Amari Cooper

- Named the Pepsi NFL Rookie of the Week for his Week 7 performance against the San Diego Chargers. He totaled 133 receiving yards on five receptions (26.6 avg.) and one touchdown.

- Named the Pepsi NFL Rookie of the Week for his Week 9 performance against the Pittsburgh Steelers after recording seven receptions for 88 yards and one touchdown.

S Charles Woodson

- Named the AFC Defensive Player of the Month for October when he posted three interceptions, which tied for the most in the NFL, 12 tackles and four passes defensed in three October games. His five career Defensive Player of the Week Awards are tied for the second-most of any player since the award's inception in 1986.

CHUNK YARDS

The Raiders are fielding the team's most productive offense in over a decade, as Oakland is piling up yards with potentially record-breaking efficiency. The Raiders are averaging 5.94 yards per play on offense this season, fifth best in franchise history through nine games.

YARDS PER PLAY AVG. THROUGH 9 GAMES - TEAM HISTORY

The Raiders' 5.94 yards per play average is also good for fifth best in the NFL and third in the AFC so far this season.

2015 NFL TEAM RANKINGS YARDS PER PLAY

| <u>Rank</u> | <u>Team</u> | <u>Plays</u> | <u>Yards</u> | <u>Y/P</u> | W-L |
|-------------|-------------|--------------|--------------|------------|-----|
| 1. | Arizona | 581 | 3,790 | 6.52 | 7-2 |
| 2. | Pittsburgh | 609 | 3,849 | 6.32 | 6-4 |
| 3. | New England | 605 | 3,768 | 6.22 | 9-0 |
| 4. | New Orleans | 696 | 4,145 | 5.96 | 4-6 |
| 5. | Oakland | 567 | 3,368 | 5.94 | 4-5 |
| 6. | San Diego | 628 | 3,725 | 5.93 | 2-7 |

In three games in 2015, the Raiders have averaged more than 7.0 yards per offensive play, and the team has gone 3-0 in those contests. The three games is tied for the second most in a season in team history and is just two games shy of the franchise record of five games set in 2011. Here is a look at the Raiders' three games averaging more than seven yards per play this season:

GAMES OF AT LEAST 7.0 YARDS PER PLAY

| Date | <u> Opp.</u> | <u>Plays</u> | <u>Yards</u> | <u>Y/P</u> | <u>Result</u> |
|-------|---------------|--------------|--------------|------------|---------------|
| 09/27 | at Cleveland | 62 | 469 | 7.56 | W, 27-20 |
| 11/01 | New York Jets | 61 | 451 | 7.39 | W, 34-20 |
| 10/25 | at San Diego | 58 | 412 | 7.10 | W, 37-29 |





KEEPING CARR CLEAN

So far in 2015, the Raiders have kept **QB Derek Carr** relatively upright, as he has only been sacked 10 times. Carr was not sacked in the team's opening game against Cincinnati, Week 3's win against Cleveland, Week 8's victory over the New York Jets and the Week 9 match-up against the Pittsburgh Steelers.

Through eight games, Oakland has only given up 12 sacks on the year, good for tied for second best in the league. Last season, the Silver and Black gave up only 28 sacks on the entire year, good for tied for sixth in the NFL.

The Raiders' offensive line has held opponents to less than two sacks or less in eight of the team's nine games. The only time the team gave up more than two sacks in a game was in Week 5's game against the Denver Broncos, the NFL leader in sacks.

Carr has thrown for 300 yards in a game five times so far this year, and has not been sacked in three of those games.

Oakland has benefited from continuity in the trenches as they have had two different starting offensive line combinations.

In Week 8 (11/1 vs. NYJ) and Week 9 (11/8 at Pit.) of the 2015 season, the Raiders offensive line recorded clean sheets by not allowing a single sack in either game. That marks the third straight season, and the 11th time since team sacks became an official statistic in 1982, that the Raiders' line kept the quarterback upright in back-to-back games. The Raiders have allowed zero sacks in a contest three times so far in 2015. Here is a look at those streaks since 1990:

CONSECUTIVE GAMES NOT ALLOWING A SACK (SINCE 1990)

| <u>Consec. Games</u> | Beginning | End | W/L |
|----------------------|-------------------|-------------------|-----|
| 3 | 12/2/07 vs. Den. | 12/16/07 vs. Ind. | 1-2 |
| 2 | 11/1/15 vs. NYJ | 11/8/15 at Pit. | 1-1 |
| 2 | 9/14/14 vs. Hou. | 9/21/14 at NE | 0-2 |
| 2 | 11/24/13 vs. Ten. | 11/28/13 at Dal. | 0-2 |
| 2 | 12/24/11 at KC | 1/1/12 vs. SD | 1-1 |
| 2 | 11/23/08 at Den. | 11/30/08 vs. KC | 1-1 |
| 2 | 12/16/90 vs. Cin. | 12/22/90 at Min. | 2-0 |



SPECIAL TEAMS SUCCESS

Under new **special teams coordinator Brad Seely**, the Raiders' special teams units have helped Oakland win the field position battle.

- On kickoffs returns, Oakland's average starting position is the 22.8-yard line, good for *sixth in the NFL* and *first in the AFC*. **RB Taiwan Jones** is averaging 24.8 yards per kickoff return.
- On kickoffs, the Raiders have forced their opponents to start their drives inside the 20-yard line 11 times, good for tied for third in the league. **K Sebastian Janikowski** has 29 touchbacks on the year.



STUFFING THE RUN

Since the Raiders returned to Oakland in 1995, the team limited the opposition to less than two yards per carry in a game only 13 times, including three in 2013 and twice in 2014. The 1.0 yards per carry allowed vs. Buffalo was the seventh time since 2012 that the Silver and Black have allowed an average of less than two yards per carry. Here is a look at the games:

| <u>Date</u> | Opponent | Rushing Yards | Attempts | Avg. |
|-------------|-----------------|----------------------|-----------------|------|
| 12/16/12 | Kansas City | 10 | 10 | 1.0 |
| 12/21/14 | Buffalo | 13 | 13 | 1.0 |
| 10/26/14 | at Cleveland | 39 | 25 | 1.6 |
| 09/10/12 | San Diego | 32 | 20 | 1.6 |
| 09/15/13 | Jacksonville | 34 | 19 | 1.8 |
| 10/27/13 | Pittsburgh | 35 | 19 | 1.8 |
| 10/06/13 | San Diego | 36 | 19 | 1.9 |





VICTORY IN CLEVELAND

Week 3's road win against the Cleveland Browns came with a few notes:

- The win snapped an 11-game road losing streak and a 16-game losing stretch in the Eastern Time Zone, marking the Raiders' first win in the east since Dec. 6, 2009 at Pittsburgh.
- Coupled with the team's win in Week 2, the Raiders won backto-back games for the first time since Weeks 7-8 of the 2012 season (Oct. 21 vs. Jac. and Oct. 28 at KC).
- **QB Derek Carr** (314 passing yards), **RB Latavius Murray** (139 rushing yards) and **WR Amari Cooper** (134 receiving yards) on Sunday helped mark the first time since Oct. 31, 2010 vs. Seattle that the Raiders had a 300-yard passer, 100-yard rusher and 100-yard receiver.

DIVISIONAL WIN IN SD

Below are some notes from Oakland's Week 7 victory against the AFC West-rival San Diego Chargers:

- The Raiders improved to 2-1 on the road this season and 3-3 overall, marking the Raiders' best start through six games since a 4-2 beginning in 2011.
- The Raiders earned their first divisional win on the road since Oct. 28, 2012, a 26-16 win at Kansas City.
- The Raiders never trailed in the game, opening up a 37-6 lead in the third quarter before going on to win 37-29. The 37 points are the most by the Raiders since a 39-point outing on Dec. 19, 2010.
- The team took a 31-point lead into the fourth quarter, marking the franchise's fourth largest scoring margin after three quarters on the road.
- The Raiders offense averaged 7.1 yards per play in the game, marking the team's fourth best average on the road against the Chargers.
- The Raiders scored 30 points in the first half of an away game for the seventh time in franchise history and the first time since Oct. 24, 2010 at Denver.



SPREADING IT AROUND

So far this season, 14 different receivers have caught a pass from either QBs Derek Carr or Matt McGloin. Oakland has had at least eight different receivers in eight of nine games, nine different receivers five times and 10 different receivers three times. Those who have caught passes for the Silver and Black this year include WR Amari Cooper, WR Michael Crabtree, RB Roy Helu, Jr., WR Andre Holmes, RB Taiwan Jones, RB Latavius Murray, FB/RB Jamize Olawale, T Donald Penn, FB Marcel Reece, TE Mychal Rivera, WR Seth Roberts, TE Lee Smith, WR Rod Streater and TE Clive Walford.

2015 RAIDERS RECEIVERS

| Date | <u> Opp.</u> | Different Receivers |
|-------|--------------|----------------------------|
| 9/13 | vs. Cin. | 10 |
| 9/20 | vs. Bal. | 10 |
| 9/27 | at Cle. | 8 |
| 10/4 | at Chi. | 7 |
| 10/11 | vs. Den. | 8 |
| 10/25 | vs. SD | 9 |
| 11/1 | vs. NYJ | 9 |
| 11/8 | at Pit. | 8 |
| 11/15 | vs. Min. | 10 |

MILES AND MILES

Factoring in three trips to the Eastern time zone and two more to the Central time zone, the Raiders will travel the third most miles in the NFL this season. According to Pro Football Reference, Oakland travels 26,336 miles in 2015, with three trips over 2,000 miles. The Raiders trail only the Miami Dolphins (26,452 miles, including a trip to London) and San Francisco 49ers (27,998) Here is a look at the teams that travel the most in 2015:

2015 TRAVELING BREAKDOWN

| <u>Team</u> | 2015 Traveling Miles | <u> 2,000+ Mile Trips</u> |
|---------------------------|----------------------|---------------------------|
| San Francisco 49ers | 27,998 | 4 |
| Miami Dolphins* | 26,452 | 2 |
| Oakland Raiders^ | 26,336 | 3 |
| Seattle Seahawks | 25,086 | 1 |
| San Diego Chargers^ | 24,274 | 2 |
| Arizona Cardinals | 23,652 | 1 |
| Kansas City Chiefs*^ | 21,640 | 1 |
| Baltimore Ravens | 20,550 | 3 |
| Detroit Lions* | 20,272 | 1 |
| New York Jets* | 19,866 | 2 |
| Jacksonville Jaguars* | 19,101 | 1 |
| Dallas Cowboys | 17,148 | 0 |
| Cincinnati Bengals | 16,062 | 2 |
| Denver Broncos^ | 15,912 | 0 |
| * - includes a trip to Lo | ndon | |

^ - AFC West team



WINNING WAYS

The Raiders are among the elite teams in the NFL, ranking among the top eight from 1963-2015 in winning percentage of teams playing at least 500 games. The Raiders rank ninth with a .545 percentage since Al Davis was named head coach and general manager in 1963.

NFL WINNING PERCENTAGE 1963-2015 (MIN. 500 GAMES)


| <u>Rank</u> | <u>Team</u> | W | L | Ι | Pct. |
|-------------|---------------------|-----|-----|----|------|
| 1. | Dallas Cowboys | 469 | 324 | 3 | .586 |
| 2. | Pittsburgh Steelers | 455 | 341 | 8 | .571 |
| 3. | Miami Dolphins | 427 | 330 | 4 | .564 |
| 4. | Minnesota Vikings | 440 | 354 | 9 | .554 |
| 5. | Green Bay Packers | 436 | 353 | 14 | .552 |
| 6. | Denver Broncos | 437 | 357 | 9 | .550 |
| 7. | San Francisco 49ers | 435 | 358 | 11 | .548 |
| 8. | NE Patriots | 436 | 360 | 7 | .547 |
| 9. | Oakland Raiders | 432 | 360 | 11 | .545 |

ROAD WARRIORS

The Raiders are among the top-performing road teams in NFL history. The Silver and Black rank fifth since 1963 with a .485 winning percentage in games away from home.

TOP ROAD RECORDS 1963-2015 (MIN. 300 GAMES)

| <u>Rank</u> | <u>Team</u> | W | L | Ι | Pct. |
|-------------|----------------------|-----|-----|---|------|
| 1. | Dallas Cowboys | 206 | 194 | 1 | .515 |
| 2. | Indianapolis Colts | 199 | 199 | 2 | .500 |
| 3. | San Francisco 49ers | 194 | 204 | 3 | .488 |
| 4. | Miami Dolphins | 185 | 197 | 1 | .487 |
| 5. | Oakland Raiders | 190 | 203 | 8 | .484 |
| 6. | New England Patriots | 189 | 211 | 2 | .473 |
| 7. | Pittsburgh Steelers | 187 | 210 | 4 | .471 |
| 8. | Minnesota Vikings | 181 | 214 | 6 | .459 |
| 9. | Green Bay Packers | 180 | 214 | 7 | .458 |
| 10. | Philadelphia Eagles | 179 | 214 | 8 | .456 |



FRED BILETNIKOFF

Pro Football Hall of Famer **Fred Biletnikoff** is one of the most beloved Raiders of all-time. He is is the second leading receiver in Raiders history, catching 589 passes for 8,974 and 76 touchdowns during his 14-year career as a Raider and the collegiate award given annually to the nation's top wide receiver is named after him. After not having a winner of Biletnikoff Award in more than a decade, the Raiders now have two on the team - **WR Amari Cooper** (2014 winner) and **WR Michael Crabtree** (2007 and 2008 winner). Oakland is one of three teams in the league (Detroit Lions and Jacksonville Jaguars) who have two winners of the award on their roster.

Cooper on Biletnikoff and meeting him at training camp this year: "He was a really great receiver and that award was something that I really wanted, that I really sought after my whole career in college. It was nice to finally meet him. It means a lot to just be in the NFL. To play for the team that Fred Biletnikoff played for is just a great feeling to try to continue that legacy."

Biletnikoff on having two winners of the Biletnikoff Award on the Raiders this season: "It's great. I'm excited about it. It means a helluva lot to me to have both of these guys on the team, with both of them winning the award. I have big expectations of those two guys and I'm so happy they're playing together and they're going to be a part of this team. They're going to make a big difference with this team, they really are."



In April 2015, Raiders **Owner Mark Davis** donated \$50,000 to Fred and Angela Biletnikoff and the Biletnikoff Foundation to help increase education in an effort to eradicate a horrible dilemma. In addition to monetary support, the Raiders will execute an extensive platform, including ongoing programs and public service campaigns to assist in preventing domestic violence and sexual assault.

"The Raiders are proud of our continuing commitment to raising awareness of this important issue that is close to the heart of the Raider family," said Davis. "We are excited to have the opportunity to work with this tremendous organization and assist them in reaching the ultimate goal, ending domestic violence and sexual assault."

The Biletnikoff Foundation is a non-profit organization dedicated to supporting youth, primarily from low to moderate income neighborhoods or backgrounds, who are "at risk," particularly to the realities of drug and alcohol addiction as well as domestic and gender violence. The mission of the Biletnikoff Foundation is to commemorate Tracey Biletnikoff's life and her untimely death and to enable young people to realize their full potential through the support of community and education programs that effectively address the related problems of substance abuse and gender violence.



RAIDERS OFF THE FIELD/INTERESTING FACTS

- General Manager Reggie McKenzie has an identical twin brother, Raleigh, who is a college scout for the team. He also has a son, Kahlil, who is a freshman defensive lineman at Tennessee, his father's alma mater.
- Head Coach Jack Del Rio, who grew up in nearby Hayward, Calif., was a standout catcher on USC's baseball team, where he was teammates with Mark McGwire and Randy Johnson, and was drafted by the Toronto Blue Jays in 1981.
- Assistant linebackers coach Brent Vieselmeyer coached Jack Del Rio's son, Luke, when he was the head coach at Valor Christian High School in Highlands Ranch, Colo., when Luke was the team's starting quarterback.
- LB Ray-Ray Armstrong and WR Andre Debose were high school teammates at Seminole High School in Sanford, Fla., and helped the team to a Class 6A title. Armstrong, playing quarterback, connected with Debose in the final seconds of the championship game to secure the victory.
- **QB Derek Carr** is the brother of former No. 1 overall pick of the Houston Texans, David. The two brothers started a training facility for all athletes in Southern California called Carr Elite.
- **DE Mario Edwards Jr.**'s father played in the NFL for five seasons from 2000-04. He also currently works at Florida State, where Mario Jr. went to school.
- **RB Roy Helu, Jr.**'s father was a captain on the U.S. national rugby team in the 1980's.

- **WR Andre Holmes**' brother, Jason, is a member of St. Kilda Football Club of the Australian Football League.
- **T Austin Howard** played basketball in college at Northern Iowa.
- **K Sebastian Janikowski** is a former member of the Polish national under-17 soccer team and turned down various pro soccer offers to enroll at Florida State.
- **T Donald Penn** was a Raider fan growing up in Inglewood, Calif., going to Raiders games as a kid in Los Angeles.
- TE Mychal Rivera's sister, Naya, was an actress on the hit TV show "Glee."
- **DE Justin Tuck** founded his R.U.S.H. for Literacy foundation in 2008 to bring the same opportunities that made him successful to low-income youth in New York, New Jersey, and Alabama. Focused on literacy, the program began with a simple book distribution, then grew to include an essay contest and supporting materials, as well as grantmaking.
- **T Menelik Watson** was born in Manchester, England and was raised there before attending Marist College to play basket-ball.
- **S Charles Woodson** is a wine entrepreneur, owning the wine label TwentyFour by Charles Woodson, leasing acres of vineyards in Napa Valley, Calif., a short distance from the Raiders' training-camp home.

RAIDERS WIN/LOSS BREAKDOWN

| | 2015 Season | | Jack Del Rio Career | | | | | |
|-----------------------------------|----------------|----------|---------------------|------|---------|----------|-------|-------|
| | Overall | vs. AFCW | Home | Road | Overall | vs. AFCW | Home | Road |
| Overall | 4-5 | 1-1 | 2-3 | 2-2 | 75-77 | 16-6 | 44-31 | 31-46 |
| On grass | 4-5 | 1-1 | 2-3 | 2-2 | 68-57 | 16-6 | 44-31 | 24-26 |
| On artificial surfaces | 0-0 | 0-0 | 0-0 | 0-0 | 7-20 | 0-0 | 0-0 | 7-20 |
| When scoring first | 3-1 | 1-0 | 1-0 | 2-1 | 51-15 | 11-0 | 31-5 | 20-10 |
| When opponent scores first | 1-4 | 0-1 | 1-3 | 0-1 | 23-63 | 5-6 | 13-26 | 10-37 |
| In overtime | 0-0 | 0-0 | 0-0 | 0-0 | 5-2 | 0-0 | 3-1 | 2-1 |
| When leading after first quarter | 3-1 | 1-0 | 1-0 | 2-1 | 42-11 | 9-0 | 25-4 | 17-7 |
| When leading at halftime | 3-1 | 1-1 | 1-1 | 2-0 | 41-24 | 11-2 | 25-8 | 16-16 |
| When leading after third quarter | 4-1 | 1-0 | 2-0 | 2-1 | 46-20 | 12-1 | 23-10 | 23-10 |
| When trailing after first quarter | 0-3 | 0-0 | 0-2 | 0-1 | 18-51 | 4-4 | 8-21 | 10-30 |
| When trailing at halftime | 0-4 | 0-0 | 0-2 | 0-2 | 21-38 | 3-3 | 12-16 | 9-22 |
| When trailing after third quarter | 0-3 | 0-1 | 0-3 | 0-0 | 12-39 | 1-4 | 9-13 | 3-26 |
| When tied at halftime | 1-0 | 0-0 | 1-0 | 0-0 | 13-15 | 2-1 | 7-7 | 6-8 |
| On Sunday | 4-5 | 1-1 | 2-3 | 2-2 | 71-72 | 16-6 | 41-27 | 30-45 |
| On Monday | 0-0 | 0-0 | 0-0 | 0-0 | 3-3 | 0-0 | 3-2 | 0-1 |
| On Thursday | 0-0 | 0-0 | 0-0 | 0-0 | 0-2 | 0-2 | 0-2 | 0-0 |
| On Saturday | 0-0 | 0-0 | 0-0 | 0-0 | 1-0 | 0-0 | 0-0 | 1-0 |
| Day games (before 5 p.m. PT) | 4-5 | 1-1 | 2-3 | 2-2 | 69-69 | 15-6 | 38-25 | 31-44 |
| Night games (after 5 p.m. PT) | 0-0 | 0-0 | 0-0 | 0-0 | 6-8 | 1-0 | 6-6 | 0-2 |
| When team had 100-yard rusher | 2-0 | 0-0 | 1-0 | 1-0 | 40-16 | 5-0 | 23-3 | 17-13 |
| When team had 100-yard receiver | 4-1 | 1-0 | 2-0 | 2-1 | 21-18 | 6-4 | 13-8 | 8-10 |
| When team had 300-yard passer | 3-2 | 0-0 | 2-1 | 1-1 | 11-9 | 4-1 | 7-4 | 4-5 |
| When opponent had 100-yard rushe | e r 0-2 | 0-0 | 0-1 | 0-1 | 7-23 | 4-4 | 3-6 | 4-17 |
| When opponent had 100-yard receiv | /er 3-3 | 0-1 | 2-2 | 1-1 | 25-26 | 5-2 | 14-12 | 11-14 |
| When opponent had 300-yard passe | | 1-0 | 1-0 | 2-1 | 16-12 | 4-1 | 9-6 | 7-4 |



RAIDERS QUICK FACTS

First Season: 1960 (American Football League) Founding Co-owners and Directors: Y. Charles Soda, F. Wayne Valley, Robert L. Osborne, Don Blessing, Charles L. Harney, Roger D. Lapham, Jr., Wallace A. Marsh, William J. Hayes, Edward W. McGah All-Time Record: Regular season: 441-393-11 (.528) Postseason: 25-18 (.581) AFL Championships: 1 - 1967 Super Bowl Championships: 3 - 1976, 1980, 1983 Division Titles: 17 - 1967-70, 1972-76, 1980, 1982-83, 1985, 1990, 2000-02 Conference: American Football Conference Division: AFC West Stadium: 0.co Coliseum Capacity: 56,063 Surface: Overseeded Bermuda Year opened: 1966

League games: 296 (including 17 postseason) Team Colors: Silver and Black **Radio:** Flagship KGMZ (95.7 The Game) and nation-wide Raiders Radio Network (23 stations) Preseason TV: KTVU-TV (Ch. 2) and KICU-TV (Ch. 36) in Bay Area

RAIDERS MEDIA WEBSITE

Last season, the Oakland Raiders introduced a media website, open to all members of the media, updated with content and publications from the Raiders media relations staff, including media guides, weekly releases, transcripts, post-game notes, flip cards and other information. In an effort to help media members with their coverage of the Raiders, the content will be updated on a daily basis. For any further questions, please contact a member of the Raiders media relations staff.

http://media.raiders.com/



Welcome to the Oakland Raiders Media Website

CRAIG LONG AWARD

Last season, the Raiders introduced the Craig Long Award, presented to the player who best exemplifies professionalism and collaboration with the media at large. The award, chosen by a select group of local media and facilitated by the Oakland Raiders' media relations department, was won by DL Antonio Smith.

Craig Long, who passed away in 2007 at age 36, was a valuable member of the Oakland Raiders' public relations staff from 1997-2004. An Iowa native, Long fulfilled his childhood dream of working in the front office for his favorite team.



RAIDERS EXCELLENCE

Each season, Raiders players vote on which teammate should receive the prestigious Commitment to Excellence Award, given to the Raider who best exemplifies hard work, leadership, and excellence on and off the field throughout the season. In 2014, S Charles Woodson was presented with the award following another standout season on the field, as well as impressive list of off-the-field work. It started as the Gorman Award in 1967 and was later renamed the Commitment to Excellence Award in 1983. Here is a look at the winners of the award since 1967:

| <u>Year</u> | <u>Winner</u> |
|--------------|------------------------------------|
| 1967 | QB Daryle Lamonica |
| 1968 1969 | C Jim Ótto CB Willie Brown |
| 1970 | QB/K George Blanda |
| 1971 | C Jim Otto |
| 1972 | RB Marv Hubbard |
| 1973 | QB Ken Stabler |
| 1974 | QB Ken Stabler |
| 1975 | RB Pete Banaszak |
| 1976 | QB Ken Stabler |
| 1977 | RB Mark Van Eeghen |
| 1978 | TE Dave Casper |
| 1979 | TE Raymond Chester |
| 1980 | LB Ted Hendricks |
| 1981 | LB Rod Martin |
| 1983 | LB Rod Martin |
| 1984 | RB Marcus Allen |
| 1985 | RB Marcus Allen |
| 1986 | DT Bill Pickel |
| 1987 1988 | RB Marcus Allen RB Marcus Allen |
| 1989 | DE Greg Townsend |
| 1990 | DE Greg Townsend |
| 1991 | S Ronnie Lott |
| 1992 | RB Marcus Allen |
| | CB Terry McDaniel |
| 1993 | WR Tim Brown |
| 1994 | CB Terry McDaniel |
| 1995 | WR Tim Brown |
| 1996 | QB Jeff Hostetler |
| 1997 | WR Tim Brown |
| | QB Jeff George |
| 1998 | DT Russell Maryland |
| 1998 | LB Greg Biekert WR Tim Brown |
| 2000 | QB Rich Gannon |
| 2000 | WR Tim Brown |
| 2001 | G Steve Wisniewski |
| 2002 | WR Tim Brown |
| 2003 | WR Jerry Rice |
| 2004 | WR Ronald Curry |
| | OL Barry Sims |
| 2005 | DE Derrick Burgess |
| 2006 | CB Nnamdi Asomugha |
| 2007 | RB Justin Fargas |
| 2008 | CB Nnamdi Asomugha |
| 2009 | RB Justin Fargas |
| 2010 | TE Zach Miller |
| 2010 2011 | RB Rock Cartwright |
| 2011 | RB Rock Cartwright LS Jon Condo |
| 2012 | FB Marcel Reece |
| 2013 2014 | S Charles Woodson |
| -* | |



PERFORMANCE CENTER

Upon the team's return from tranining camp in Napa this summer, the Raiders opened their Performance Center. The new Oakland Raiders Performance Center was custom built from the ground up, and will provide the training, nutrition and recovery needs of the entire organization. The new addition to the Raiders' Alameda headquarters will enable the team's strength and conditioning staff to maximize player performance and efficiently manage their time.

Performance Center Facts

• The Performance Center building slab was poured on June 11 and opened for team workouts on the morning of Aug. 25.

• The building is approximately 18,500 square feet. It is 25 feet tall at the ridge, 160 feet long and 100 feet wide.

• The building is heated and air conditioned. To assist with air flow there are six fans, produced by Big Ass Fans, and two louvered vented windows on the back of the building. There are also six 20-foot garage style glass doors that open up to the practice field.

• The building's walls are clad in 10-foot diamond plate inside with a four-foot diamond plate wainscoting on the exterior. The interior flooring is 18mm athletic flooring.


• The Raiders partnered with Gatorade to create and install a state-of-the-art Fuel Bar to assist with performance and recovery for players.

• The Performance Center includes an interior artificial turf field for use in walk-throughs and floor exercises. The field can also be used during inclement weather.

• The building is fully equipped with high-performance workout equipment from Sorinex, Keiser and Power Plate.

• Two new multidirectional football fields (178,000 square feet of sod) were installed immediately outside of the Performance Center.

• A bio retention field was installed to handle drain water as it comes off of the roof, ensuring that clean water is flowing into the Bay.





CHARLES WOODSON



LEADER IN PICKS

S Charles Woodson, who posted nine interceptions when he won the NFL's Defensive Player of the Year award in 2009, is the NFL's active leader in interceptions. Woodson, who is in his 18th NFL campaign, has 65 interceptions, 22 more than DeAngelo Hall's 43. Woodson has six seasons with at least five picks in his Hall of Fame career. Woodson also moved into fifth on the all-time in-

terceptions list in 2015. Here is who is ahead of him:

ALL-TIME INTERCEPTION LEADERS

Rank Player INTs 1. Paul Krause 89 79 2. Emlen Tunnell 71 3 Rod Woodson 4 Night Train Lane 68 5t. **Charles Woodson** 65 Ken Riley 65 5t Ed Reed 6. 64

LONG-TERM HAWK

Remarkably, **S Charles Woodson** has intercepted at least one pass in each of his first 18 NFL seasons. Woodson has joined an elite company of just one other player to intercept a pass in at least 18 consecutive seasons. He is now in sole posession of second place on this list, trailing only Hall of Famer Darrell Green. Woodson has four seasons of at least seven interceptions in his career.

| | isec. Seasons w/INT | Years |
|------------------|---------------------|---------------|
| Darrell Green# | 19 | 1983-2001 |
| Charles Woodson* | 18 | 1998-2015 |
| Eugene Robinson | 16 | 1985-2000 |
| Willie Brown# | 16 | 1963-78 |
| : | * - Still Active | |
| # | - Hall of Famer | in the second |

FIRST TO 50/20 AND 60/20

In Week 12 last season against Kansas City, **S Charles Woodson** achieved some history. With a third quarter sack of Chiefs QB Alex Smith, Woodson became the first player since sacks became an official statistic in 1982 to record 50 interceptions and 20 sacks for his career. Woodson is the only active player with at least 60 career picks and one of just 11 players in NFL history. His 20 sacks are tops among current defensive backs and make him just one of eight defensive backs to record at least 20 sacks for their career.



WOODSON QUICK HITS

- Only two players in football history have ever won a Heisman Trophy, Associated Press Rookie of the Year, Associated Press Player of the Year and a Super Bowl in their career. Charles Woodson is one of them. The other? Former Raiders RB Marcus Allen.
- Since 1995, only four players have won both the Associated Press Defensive Rookie of the Year and Associated Press Defensive Player of the Year awards in their career - Raiders S Charles Woodson (1998 & 2009), Ravens OLB Terrell Suggs (2003 & 2011), former Bears LB Brian Urlacher (2000 & 2005) and Panthers LB Luke Kuechly (2012 & 2013).

Woodson posted an interception touchdown in six straight seasons (2006-11), becoming the first player in NFL history to do so. No other NFL player has accomplished the feat in more than four consecutive seasons.

- In 2009, Woodson became the fourth player in NFL history (since sacks became an official statistic in 1982) to record at least nine interceptions and two sacks in a single season.
- Is the only player in NFL history to post at least seven interceptions and two sacks in back-to-back seasons.
- Became the first NFL player (since sacks became an official statistic in 1982) to record two interceptions, an interception touchdown, a sack and a fumble recovery in the same game when he posted all of those statistics on 11/26/09 at Det.
- Became the first player in NFL history to record 60 interceptions and 20 sacks for his career on Dec. 21, 2014.
- Had two interceptions against Denver on Oct. 11, 2015. Woodson is the only player in NFL history with two interceptions in a game at age 39 or older. He is one of three players in NFL history with an interception at age 39 or older, joining Hall of Famer Darrell Green and Clay Matthews, Jr.

TAKING IT TO THE HOUSE

The only thing better than forcing a turnover is turning it into a touchdown, and **S Charles Woodson** has done that just as well as anybody in the history of the NFL. Woodson is one interception-touchdown away from tying **assistant defensive backs coach Rod Woodson**'s all-time mark, and just one defensive touchdown away from setting the all-time mark. With every touchdown going forward, Woodson will be adding a new note to the NFL record books.

NFL ALL-TIME INT-TDs

| Rank | Player | <u>INT-TDs</u> |
|-------|------------------|----------------|
| 1. | Rod Woodson | 12 |
| 2t. | Charles Woodson | 11 |
| 2t. | Darren Sharper | 11 |
| NFL A | LL-TIME DEFENSIV | E TDs |
| Rank | <u>Player</u> | Defensive TDs |
| 1t. | Charles Woodson | 13 |

Rod Woodson

Darren Sharper

Aeneas Williams

1t.

1t.

4.

13

13

12



KHALIL MACK



SILVER AND MACK

As the Raiders' first-round pick in the 2014 NFL Draft, **DE Khalil Mack** had lofty expectations in his rookie season and he met them all and more. Mack finished third in Associated Press Defensive Rookie of the Year voting, falling to St. Louis' DT Aaron Donald. Proving to be one of the NFL's best run defenders and generating pressure on quarterbacks that didn't always show up on

the stat sheet, Mack was selected to the Pro Football Writers of America, Sports Illustrated and NFL.com All-Rookie Teams.

Mack was the **only rookie named to the 2014 USA Football All-Fundamentals Team**, on December 10, 2014, an honor awarded to 26 NFL players who exhibit exemplary football techniques for young players to emulate. The USA Football All-Fundamentals Team was assembled with guidance from a five-person selection committee: Charles Davis, Herm Edwards, Merril Hoge, Carl Peterson, Bill Polian.

Last season, became the third Raider linebacker to start all 16 games in his rookie season, and the first to do so since General Manager Reggie McKenzie in 1985. Matt Millen also started all 16 games as a rookie in 1980. While most of Mack's success last year didn't always show up on the stat sheet, he'll look to improve on the below numbers, seeing a lot of time as a defensive end.

KHALIL MACK CAREER STATS

| <u>Year</u> | <u>GP</u> | <u>GS</u> | <u>Total</u> | | | Sacks | | | PD | FF |
|-------------|-----------|-----------|--------------|----|----|-------|------|---|----|----|
| 2014 | 16 | 16 | 84 | 59 | 25 | 4.0 | 29.0 | 0 | 4 | 1- |
| 2015 | 9 | 9 | 30 | 21 | 9 | 5.0 | 29.0 | 0 | 3 | 1 |
| Totals | 25 | 25 | 114 | 80 | 34 | 9.0 | 58.0 | 0 | 7 | 2 |

NO GUARANTEED GAINS

According to unofficial press box statistics, Mack totaled 75 tackles (59 solo) in 2014. Of those 75 tackles, 52 (69.3 percent) of them were made for a loss or within three yards of the line of scrimmage. Of his 59 solo tackles, 37 (62.7 percent) of those have been for a loss or within three yards of the line of scrimmage.

He finished second among defensive players in "stuffs" with 11.5 tackles at or behind the line of scrimmage, according to STATS LLC.

| Player | Total Tackles | Stuffs |
|----------------------|---------------|--------|
| J.J. Watt (Hou.) | 78 | 13.5 |
| Khalil Mack (Oak.) | 75 | 11.5 |
| Lavonte David (TB) | 146 | 11 |
| Michael Bennett (Sea | a.) 38 | 10.5 |
| Corey Liuget (SD) | 57 | 10 |
| | | |

Mack was tied for 10th in tackles for loss in the NFL with 16, according to unofficial press box statistics.

2014 ROOKIES WITH MULTI-SACK GAMES

 Player
 Date/Opponent

 Devon Kennard (NYG)
 11/30/14 vs. Jac., 12/07/14 at Ten.

 Jonathan Newsome (Ind.)
 11/03/14 at NYG, 11/30/14 vs. Was.

 Khalil Mack (Oak.)
 12/07/14 vs. SF

 Kasim Edebali (NO)
 10/26/14 vs. GB

 Avery Williamson (Ten.)
 11/17/14 vs. Pit.

 Timmy Jernigan (Bal.)
 12/14/14 vs. Jac.

S"MACK" TALK

DE Khalil Mack's NFL career is still in its initial stages, but opposing coaches and players are already taking notice. Mack has made an impact on games as a run defender and pass rusher. Here are a few things players and coaches around the NFL have had to say about Mack:

"I loved him coming out of college. He's everything as advertised. He plays hard – run and pass equally well. He is just a hard-playing, dominate-type guy, a very physical-type player. He's one of those guys you have to account for at all times." - *Ravens Head Coach John Harbaugh, Sept. 16, 2015*

"If I needed a yard, I would run anywhere on planet Earth other than at Khalil Mack. That guy is the biggest hammer that I've seen for a while now playing that defensive end/outside linebacker kind of position." - NBC Sunday Night Football Analyst Cris Collinsworth, Aug. 30, 2015

"Khalil was definitely a guy that we thought was an instinctive player, an explosive player, a guy that we felt like his best football was ahead of him, because we felt like this is a guy that can really rush the passer and also probably drop into pass coverage, be a second-level defender." - Texans Head Coach Bill O'Brien, Sept. 10, 2014

"No. 52 [Khalil Mack] is a phenomenal player. He's a great pass rusher, but he's really good in the run game. We knew it was going to be a challenge." - *Cardinals QB Carson Palmer, Oct. 19, 2014*

"He was a guy that was definitely highly rated on our board. We thought a lot of him coming out. And sometimes you don't necessarily get the sack production and people can be fooled by that. We look at the effectiveness of a rusher – how much they're affecting the quarterback. They might not be getting the finish, they might be causing production for somebody else." - Browns Head Coach Mike Pettine, Oct. 22, 2014

"Talking to the guys in the locker room, he gained the respect of everybody on our team. That guy 52, Khalil Mack, is one of the best players we've gone against this year and that's a unanimous decision in that locker room. He gained all of our respect, and we knew coming in he was going to be a tough player." - Browns QB Brian Hoyer, Oct. 26, 2014

"Every week, one of the teams I watch early on is the Raider defense, and the reason I want to watch is Khalil Mack. He's not just one of the best rookies to come out, he's the best linebacker in the National Football League, and he is the best against the run." - Former NFL RB and current ESPN analyst Merrill Hoge





DEREK CARR

CARR AT THE HELM



QB Derek Carr was named the Raiders' starting quarterback heading into the 2014 season, becoming the first rookie QB in team history to start in Week 1. Praised for his poise and maturity as a young signal caller, Carr has already shown growth in a number of key areas. He currently ranks **sixth in the NFL in passer rating (101.5)** and **tied for third in passing touchdowns (21).**

Here is a brief look at Carr's career numbers through 25 starts:

DEREK CARR CAREER STATISTICS

| Year | GP/GS. | W-L | Cmp. | Att. | % | Yards | TDs | INTS | Passer Rtg. |
|-------------|--------|------|------|------|------|-------|-----|------|-------------|
| 2014 | 16/16 | 3-13 | 348 | 599 | 58.1 | 3,270 | 21 | 12 | 76.6 |
| <u>2015</u> | 9/9 | 4-5 | 203 | 316 | 64.2 | 2,396 | 21 | 6 | 101.5 |
| Career | 25/25 | 7-18 | 551 | 915 | 60.2 | 5,666 | 42 | 18 | 85.2 |

In 2014, Carr became the 14th quarterback since the 16-game season was adopted in 1978 to start every game in his rookie campaign. He and his brother, David Carr (2002), comprise the only pair of siblings to have accomplished the feat.

Carr has orchestrated **two fourth-quarter comebacks and gamewinning drives** in his career:

- 17-play, 80-yard TD drive (7:21) vs. Kansas City to seal his first NFL win on Nov. 20, 2014.
- 9-play, 80-yard TD drive (1:44) vs. Baltimore on Sept. 20, 2015.

SIX 300-YARD GAMES

Carr has **eclipsed the 300-yard mark six times**, more than any other Raider through his first two seasons. The Raiders are 3-2 this season when Carr reaches the 300-yard milestone.

CARR'S 300-YARD PASSING GAMES

| | | 0/1111 0 | COC IARDI | 7.00111 | U U/AITEU | | |
|----------|-------------|--------------|-----------|------------|-------------|----------|---|
| Date | <u>Opp.</u> | <u>Yards</u> | Att./Cmp. | <u>TDs</u> | Passer Rtg. | Result | |
| 10/26/14 | at Cle. | 328 | 34/54 | 1 | 86.0 | L, 13-23 | |
| 09/20/15 | Bal. | 351 | 30/46 | 3 | 100.9 | W, 37-33 | |
| 09/27/15 | at Cle. | 314 | 20/32 | 2 | 115.9 | W, 27-20 | |
| 11/01/15 | NYJ | 333 | 23/36 | 4 | 130.9 | W, 34-20 | |
| 11/08/15 | at Pit. | 301 | 24/44 | 4 | 96.9 | L, 35-38 | |
| 11/15/15 | Min. | 302 | 29/43 | 2 | 83.7 | L, 14-30 | ļ |
| | | | | | | | |

- Carr's five 300-yard games in 2015 are tied for third most in a season in team history, and tied for fifth most in the NFL in 2015.
- Carr has thrown for 300 yards in three straight games, tying the second longest streak in team history. He is just the third Raiders QB with 300 yards and two TDs in three straight games.
- Carr became the **only Raiders rookie to throw for 300 yards** in a game on Oct. 26, 2014 at Cleveland (328 yards).

LEADING THE CLASS

As a rookie in 2014, **Carr led his draft class in completions** (348), **passing yards** (3,270) and **touchdowns** (21). His prolific rookie campaign ranks among the best in NFL annals. Now in his second season, he continues to excel compared to both the 2014 draft class and the NFL in general.

| <u>Category</u> | <u>Carr</u> | 2014 Class Rank | <u>Carr (2014)</u> | All-time Rookie Rank | | |
|-----------------------|-------------|-----------------|--------------------|----------------------|--|--|
| Completions | 551 | 1st | 348 | 2nd | | |
| Passing Yards | 5,666 | 1st | 3,270 | 10th | | |
| Passing TDs | 42 | 1st | 21 | T-5th | | |
| QB Rating | 85.2 | 1st* | 76.6 | 16th^ | | |
| *Minimum one QB start | | | | | | |
| ^Minimum 300 attempts | | | | | | |

TDs, NOT TURNOVERS

Carr has consistently been able to find the end zone in his career, as his 42 TDs are tied for eighth in the NFL since 2014. Carr is the **sixth QB with 20 TD passes in back-to-back seasons to begin a career**, joining Andy Dalton, Andrew Luck, Peyton Manning, Dan Marino and Russell Wilson.

 Carr's 42 career TD passes are tied with Otto Graham and Jeff Garcia for seventh most through a player's first two NFL seasons.

• Carr owns **13 multi-TD games**, **six three-TD games** and **three four-TD games**, all the most by a Raider through his first two seasons.

Carr has thrown only 18 INTs in 915 career pass attempts for the seventh best INT rate (1.97 percent) in the NFL since 2014. Additionally, his 2.33 TD-INT ratio ranks eighth in the NFL since 2014. • Carr (915 att.) has thrown the fewest INTs of any player with at least 900 pass attempts in his first two NFL seasons. Sam Bradford (947 att.) has thrown the next fewest with 21 INTs.

- Of those **12 players with 900 pass attempts** through their first two seasons, Carr owns the **highest TD:INT ratio (2.33)**. Jeff Garcia ranks second (2.00).
- Carr has thrown at least **30 attempts without an INT in nine** games, tied for the second most through two seasons in NFL annals (leader: Jeff Garcia, 10, 1999-2000).

KEEPING IT 100

Carr has posted **passer ratings of at least 100 points in six games** (5-1 record; 4-0 in 2015). He has also posted ratings of at least **130 points on three occasions**, the most of any Raider through his first two sesaons. Here is a look at Carr's 100-plus ratings:

| CARR'S 100-PLUS PASSER RATING GAMES | | | | | | | | |
|-------------------------------------|---------|-------------|--------------|------------|-------------|---------------|--|--|
| Date | Opp. | Passer Rtg. | <u>Yards</u> | <u>TDs</u> | <u>INTs</u> | <u>Result</u> | | |
| 12/07/14* | SF | 140.2 | 254 | 3 | 0 | W, 24-13 | | |
| 10/25/15^ | at SD | 137.7 | 289 | 3 | 0 | W, 37-29 | | |
| 11/01/15 | NYJ | 130.9 | 333 | 4 | 0 | W, 34-20 | | |
| 09/27/15 | at Cle. | 115.9 | 314 | 2 | 0 | W, 27-20 | | |
| 10/12/14 | SD | 107.7 | 282 | 4 | 1 | L, 28-31 | | |
| 09/20/15 | Bal. | 100.9 | 351 | 3 | 1 | W, 37-33 | | |
| | | | | | | | | |

* 7th highest rating in franchise history/4th highest by first-year player since 1970 AFL-NFL merger

^ 7th highest road rating in franchise history

• In Weeks 8 (at SD) and 9 (vs. NYJ), Carr became the first Raider since 1980 to post ratings of **130 points in back-to-back starts**.

BIG PLAY ABILITY

Carr has thrown **10 TD passes of 25-or-more yards** this season, the most in the NFL. His 20 completions of 25-plus yards rank tied for sixth in the league this year. Two of Carr's receivers, **WR Michael Crabtree** (four TDs, T-1st) and **WR Amari Cooper** (three TDs, T-3rd) rank near the top of the league in 25-yard TDs.

2015 LEADERS -- 25-YARD TD PASSES

| Player | <u>Team</u> | <u>TDs</u> | <u>Comp.</u> | <u>Yds.</u> |
|---------------|-------------|------------|--------------|-------------|
| Derek Carr | Oakland | 10 | 20 | 785 |
| Tyrod Taylor | Buffalo | 6 | 14 | 494 |
| Eli Manning | N.Y. Giants | 6 | 19 | 764 |
| Drew Brees | New Orleans | 6 | 23 | 915 |
| Aaron Rodgers | Green Bay | 6 | 23 | 794 |



AMARI COOPER

FIRST-ROUNDER

WR Amari Cooper was tabbed as the Raiders' first-round draft pick in the 2015 NFL Draft and the fourth-overall selection. He was the highest wide receiver taken in the draft and the first receiver taken by Oakland in the first round since 2009. Despite the hype, the even-keeled Cooper has garnered rave reviews from his college playing days and so

far in his young NFL career. While enjoying one of the most dominant careers a wide receiver has ever had at the college level, Cooper is already seeing that success translate to the NFL.

| <u>GP</u> <u>G</u> | <u>S Rec.</u> | COOPE <u>Yds.</u> 732 | Avg. | 5 STAT: <u>Lg.</u> 68t | 5 <u>TD</u> 4 | <u>YAC</u> 327 |
|---------------------------|-----------------------------------|------------------------------------|-----------|------------------------------|---------------------|-------------------|
| AMA <u>Rec.</u> 1st | RI COOPI <u>Yds.</u> 1st | ER 2015 <u>Av</u> 2n | <u>g.</u> | TD 1st | <u>Y</u> | S AC st |
| <u>Rec.</u> T-15th | 201 <u>Yds.</u> 13th | 5 NFL F <u>Av</u> 241 | <u>g.</u> | NGS <u>TD</u> I-24th | <u>YAC (</u> 4 | |
| a Factor | • | | | | | |

Age Not a Factor

In Week 2, Cooper became the youngest Raiders wide receiver and second youngest player in franchise history to catch a TD pass.
In Week 3, Cooper also became the youngest player in franchise history to return a punt at 21-years and 102-days old.

EXPLOSIVE AFTER CATCH

In 2015, Cooper ranks **fourth among NFL_WRs in yards after catch** (YAC) with 327 and ranks **ninth among WRs with 95 yards after contact,** according to TruMedia.

Cooper has the **most yards after catch** (327) and **second most yards after contact** (95) of any rookie WR through nine games since 2001, according to TruMedia.

Among all rookie WRs since 2001, Cooper ranks **13th in YAC** and **tied for 13th in yards after contact**.

THREE 100-YARD GAMES

In his first six games, Cooper had three 100-yard outings, including a career-high 134 yards in Week 3 against Cleveland (9/27).

Cooper is the first NFL rookie since 1961 (Mike Ditka) with three 100-yard receiving games in his team's first six games.

Cooper joins DeSean Jackson (2008) as the **only NFL rookies in the past 30 years with two 100-yard receiving games in their team's first three games**.

In Week 3 at Cleveland (8 rec., 134 yds), Cooper became the **first Raiders rookie with 100 receiving yards in back-to-back games** since James Jett (Nov. 21-28, 1993).

Cooper is tied with Mike Evans (TB, 2014) for the **fourth most 100**yard games by an NFL player 21-or-younger. Keenan Allen (SD, 2013) leads the pack with five 100-yard games before he turned 22.

RECORD RECEPTION PACE

Cooper needed just **eight games to set the franchise record for receptions by a rookie**, passing Zach Miller's mark of 44 in 2007 (16 games). Cooper's **50 receptions through his team's first nine games** rank seventh among NFL rookies since 1960:

| _ | | | | | |
|----|------------------------|--------------------|-------------|------------|-------------------|
| RC |)OKI <mark>es</mark> v | VITH 50 RECEPTIONS | 5 THROU(| GH 9 GAMES | 5 (SINCE 1960) |
| | Rank | Player | <u>Team</u> | Year | Receptions |
| 2 | RAUPERS | Anquan Boldin | Ari. | 2003 | 56 |
| | 2. | Marques Colston | NO | 2006 | 54 |
| 10 | 3. | Reggie Bush | NO | 2006 | 53 |
| | T-4. | Earl Cooper | SF | 1980 | 52 |
| | T-4. | Eddie Royal | Den. | 2008 | 52 |
| | 6.7 | Keith Jackson | Phi. | 1988 | 51 |
| | 7. | Amari Cooper | Oak. | 2015 | 50 |
| 1 | 1 | | | | |

 Cooper is the first NFL rookie WR since at least 1960 with four catches in each of his first nine games.

• Cooper is the second rookie since 1960 with **seven five-reception games** through his team's first nine contests (Anquan Boldin, 2003).

• Cooper has **three seven-reception games**, tied for fifth most by a rookie through nine games since 1960.

ALL-TIME PRODUCTION

Cooper has been picking up yards in big chunks, as he already has 10 receptions of 20-plus yards, second most among 2015 rookies. His receiving yardage total through the team's first nine games is the third most by an NFL rookie since the 1970 merger:

ROOKIES WITH 700 RECEIVING YARDS THROUGH 9 GAMES (SINCE 1960)

| <u>Rank</u> | <u>Player</u> | Team | Year | <u>Rec. Yds</u> | Rec. |
|-------------|-----------------|-------|------|-----------------|------|
| 1. | Marques Colston | NO | 2006 | 869 | 54 |
| 2. | Bill Groman | HouO. | 1960 | 796 | 46 |
| 3. | Anquan Boldin | Ari. | 2003 | 790 | 56 |
| 4. | Mlke Ditka | Chi. | 1961 | 771 | 33 |
| 5. | Amari Cooper | 0ak. | 2015 | 732 | 50 |

 Cooper currently ranks second in receiving yards by a rookie in Raiders annals, trailing only James Jett (771 in 1993) by 39 yards.

- Cooper has **totaled at least 75 yards five times**, tied for the most by a rookie through nine games since the 1970 merger.
- Cooper's three TDs of 20-or-more yards leads all 2015 rookies and is tied for fourth in the NFL this season.

16-GAME PROJECTION

Projecting Cooper's 2015 statistics over a full 16-game season shows that he is on pace for approximately **89 receptions** (88.9), **1,301 yards** (1,301.3) and **seven touchdowns** (7.1). Here's how those numbers would rank among the top rookie seasons in NFL history:

| Category | Proj. 2015 Total | <u>Proj. Rookie Rank</u> | Record |
|---------------|------------------|--------------------------|---------------|
| Receptions | 89 | 5th | 101 |
| Rec. Yds | 1,301 | 5th | 1,473 |
| Rec. TDs | 7 | T-27th | 17 |
| YAC* | 581 | 1st (WRs) | 481 |
| 20-yard rec.* | 18 | T-6th | 20 |

*Source: TruMedia records dating back to 2001 Note: All projections rounded to nearest whole number.



SEBASTIAN JANIKOWSKI

ALL-TIME RAIDER

In Week 5 vs. Denver, **K Sebastian Janikowski** passed Hall of Famer and former Raiders WR Tim Brown and moved into first place on the Raiders' all-time games played list. Janikowski, who has played in 245 games, was originally drafted by the team in the first round (17th overall) of the 2000 NFL Draft. Since 2000, Janikowski has missed only four games over his career (two in 2000, one in 2001 and one in 2011). Including postseason play, Janikowski has played in 252 games in Silver and Black for his career.

Moving up the all-time games played list for a franchise as historic as the Raiders takes longevity, and Janikowski has it. Here is the top four Raiders on the all-time games played list heading into this week's game:


| <u>Rank</u> 1. | <u>Player</u> Sebastian Janikowski | <u>Years</u> 2000-15 | <u>Games</u> 245 |
|-------------------|---------------------------------------|-------------------------|---------------------|
| 2. | Tim Brown | 1988-2003 | 240 |
| 3. | Gene Upshaw | 1967-81 | 217 |
| 4. | Jim Otto | 1960-74 | 210 |

HITTING FROM A DISTANCE

Known for his booming leg, **K Sebastian Janikowski** is in historic company when it comes to long-distance field goals. With three more field goals over 50 yards, Janikowski will pass Jason Hanson's mark of 52.

Since 2001, Janikowski has connected on 50 field goals of 50-ormore yards. The next closest player on that list is Josh Brown, who has made only 35 field goals of 50-or-more yards.

Of his 15 completed seasons in the NFL, Janikowski has made at least two field goals of 50-or-more yards in 11 of those seasons. His career percentage from 50-plus yards is 55.5 percent, including connecting on 7-of-10 from distance in 2011.



GAME-WINNERS

K Sebastian Janikowski kicked two game-winning field goals in 2012. His 43-yard field goal as time expired against the Steelers on Sept. 23, 2012 marked his 12th career game-winning field goal, and his overtime game-winner against Jacksonville came from 40 yards out and marked the 13th of his career. Below are Janikovyski's career game-winning field goals:

| | - Date | Opp. | Dist. | <u>Time Left</u> | Final |
|---|----------|---------|-----------|------------------|-------|
| - | 10/15/00 | at KC | 43 | 0:25 | 20-17 |
| | 10/29/00 | at SD | 24 | 0:13 | 15-13 |
| | 09/09/01 | 🔄 at KC | 31 | 0:15 | 27-24 |
| | 09/14/03 | Cin. | 39 | 0:09 | 23-20 |
| | 09/28/03 | SD | 46 | *5:01 | 34-31 |
| | 11/07/04 | at Car. | 19 | 0:06 | 27-24 |
| | 11/20/05 | at Was. | 19 | 1:08 | 16-13 |
| | 10/19/08 | NYJ | 57 | *2:30 | 16-13 |
| | 11/22/09 | Cin. | 33 | 0:15 | 20-17 |
| A | 11/07/10 | KC | 33 | *12:07 | 20-20 |
| | 12/24/11 | at KC | 36 | *12:47 | 16-13 |
| | 09/23/12 | Pit. | 43 | 0:00 | 34-31 |
| 9 | 10/21/12 | Jac. | 40 | *12:54 | 26-23 |
| | | *П | ntes over | time | |

*Denotes overtime

RACKING UP THE POINTS

K Sebastian Janikowski is the Raiders' all-time scoring leader with 1,639 career points, which ranks 15th on the NFL's all-time scoring list.

Janikowski has posted eight seasons of 100-or-more points in his career, including a personal- and franchise-high of 142 in 2010. He has never totaled less than 70 points in any full campaign.

He has scored in at least 80 consecutive games twice in his career, tallying at least one point in 93 straight games from 2000-05 and 83 straight games from 2009-14.

As a rookie in 2000, Janikowski set the franchise's rookie scoring record with 112 points.

PINPOINT ACCURACY

K Sebastian Janikowski has been nearly automatic throughout his career, connecting on 80.2 percent of his field goal attempts, which is the 12th best percentage of any kicker with at least 400 career field goal attempts.

Janikowski has connected on 219 straight extra point attempts, including all 26 this season at the new extra point attempt distance.

Janikowski has totaled nine seasons with at least an 80 percent field goal conversion rate, including a high of 91.2 percent in 2012, when he was named a first alternate for the Pro Bowl.





INDIVIDUAL NOTES



SMITH'S SACKS

LB Aldon Smith joined the Raiders on Sept. 11 of this year looking to make an impact for the Silver and Black. Throughout his career, Smith has been a disruptive force for opposing offensive lines and quarterbacks, as he has notched 47.5 sacks in just 59 games played. He has also risen to the occasion in the postseason, recording 5.5

sacks in eight postseason contests.

Career Honors

2011: Defensive Rookie of the Year by Pro Football Writers of America, All-Rookie Team by PFWA, USA Today's All-Joe Team, Linebacker of the Year by NFL Alumni, NFL Defensive Rookie of the Month (October and December/January), Pepsi NFL Rookie of the Week (Week 5 and Week 6)

2012: Associated Press first-team All Pro, PFWA first-team All Pro, Sporting News All Pro, ESPN All Pro, 2013 Pro Bowl starter, NFC Defensive Player of the Month (November), NFC Defensive Player of the Week (Week 11), USA Football All-Fundamentals Team

Career Highlights

- Posted 33.5 sacks in his first two NFL seasons, the most by a player in their first two years in NFL history and are the most by any player in consecutive seasons in 49ers history.
- From 2011-14, his 44 career sacks were eighth most in the NFL during that span.
- Reached 30.5 sacks in just 27 games, marking the least amount of games for any player in NFL history to hit the 30-sack plateau.
- His 19.5 sacks in 2012 led the NFC and set a San Francisco single-season record.

MOST SACKS IN FIRST TWO SEASONS IN NFL HISTORY

| <u>Rank</u> 1. | <u>Player</u> Aldon Smith | <u>Years</u> 2011-12 | <u>Sacks</u> 33.5 |
|-------------------|------------------------------|-------------------------|----------------------|
| 2. | Reggie White | 1985-96 | 31.0 |
| 3t. | Derrick Thomas | 1989-90 | 30.0 |
| 3t. | Von Miller | 2011-12 | 30.0 |

MOST SACKS BY A ROOKIE IN NFL HISTORY

| <u>Rank</u> | <u>Player</u> | Year | Sacks |
|-------------|----------------|------|-------|
| 1. | Jevon Kearse | 1999 | 14.5 |
| 2. | Aldon Smith | 2011 | 14.0 |
| 3. | Dwight Freeney | 2002 | 13.0 |

During the 2012 season, he pledged \$5,099 for each sack earned to be split between the Boys and Girls Clubs of the Peninsula and the Boys and Girls Clubs of San Francisco. As a product of the Boys and Girls Clubs himself growing up, his 19.5 total sacks resulted in a donation of \$99,432 to help support the children and teens in the community by keeping them safe, academically focused, physcially and emotionally healthy and equipped with jobreadiness skills.

MEAT AND POTATOES



Over the last two offseasons, the Raiders' interior defensive line got a sizeable upgrade. Oakland drafted **DT Justin Ellis** (6-foot-2, 335 pounds) in the fourth round of the 2014 NFL Draft and signed **DT Dan Williams** (6-foot-2, 330 pounds) as an unrestricted free agent this past offseason.



Tasked with fortifying the Raiders' run defense, "meat and potatoes" are among the biggest interior defensive linemen in the league. The Raiders have held their opponent to less than two yards per rush in a game seven times since 2012, and they will look to add to that number in 2015 with Ellis and Williams clogging the middle.

"We call them 'meat and potatoes.' They eat up that middle and they send that running back to the high side and create that gap and create that push-back that we need in the middle to make it bounce. It's going to be fun, it's going to be fun, and we like to play football like that." - **Raiders DE Khalil Mack**

"So to be able to have [Williams and Ellis] and those guys in the front, we feel like you shouldn't be able to run the ball on us. Really, if you put those guys up there, we should be a pretty stout defense. That's what we're counting on." - **Raiders S Charles Woodson**



MAN IN THE MIDDLE

LB Curtis Lofton was signed as a free agent this offseason, solidifying the Raiders defense up the middle. Lofton, who has made stops with the Atlanta Falcons and New Orleans Saints, is a tackling machine, recording at least 100 tackles in each of his first seven NFL seasons. He also set a career high and Saints franchise record with 185 tackles last season. Below is a look at his career

numbers:

CURTIS LOFTON YEAR-BY-YEAR TACKLES

| Year 2008 2009 2010 2011 2012 2013 2014 2015 | <u>Total</u> 108 160 142 167 157 139 185 55 | <u>Solo</u> 67 118 101 94 83 125 36 | <u>Assist</u> 41 42 41 66 63 56 60 19 |
|--|---|--|---|
| Totals | 1,113 | 725 | 388 |

In just three seasons with the Saints (2012-14), Lofton had a big impact. Two of his tackle totals from those seasons ranked in the franchise's top three tackle seasons.

NEW ORLEANS SAINTS SINGLE-SEASON TACKLE TOTALS

| <u>Player</u> | Year | <u>Tackles</u> |
|----------------|------|----------------|
| Curtis Lofton | 2014 | 185 |
| Winfred Tubbs | 1997 | 160 |
| Curtis Lofton | 2012 | 157 |
| Sam Mills | 1994 | 155 |
| Jonathan Vilma | 2008 | 151 |



INDIVIDUAL NOTES

SUPER BOWL XLVIII MVP



Coming over from the Seattle Seahawks in the offseason, **LB Malcolm Smith** has big-game pedigree. Appearing in eight postseason games over the last three years, Smith has totaled 27 tackles (16 solo), two interceptions, two passes defensed and one fumble recovery. In Seattle's win over the Denver Broncos in Super Bowl XLVIII, Smith

earned Super Bowl MVP honors after posting nine tackles (five solo), one fumble recovery and one interception returned 69 yards for a touchdown. Smith also intercepted 49ers QB Colin Kaepernick in the final seconds of the 2014 NFC Championship Game, clinching a victory over San Francisco and a Super Bowl berth.

This season, Smith has helped solidify the Raiders' linebacking corps. Playing at both outside and middle linebacker, Smith is the team's leading tackler with 82 and third on the team with three sacks. He has also recorded one interception, nearly returning it for a touchdown.





SAFETY NET

The Raiders added a reliable member of the secondary in free agency this past offseason, signing **S Nate Allen** in March. Allen joins Oakland following five seasons with the Philadelphia Eagles, where he played in 74 games and made 69 starts. Originally a second-round pick in 2010, Allen has totaled 10 career interceptions and 28 passes defensed.

Allen was placed on the reserve/injured - designated for return list after suffering an injury in Week 1 and returned in the team's Week 10 match-up vs. Minnesota

<u>Career Highlights</u>

- Posted a career-high four interceptions, two forced fumbles and three fumble recoveries in 2014.
- Tallied a career-high 94 tackles in 2013 as he started all 16 games for the first time in his career.
- As a rookie, earned NFL Defensive Rookie of the Month honors for September 2010 after recording 19 tackles (13 solo), two interceptions and one sack in three games.
- Became the only rookie in Eagles history to record at least three interceptions and two sacks in his rookie campaign.

DJ AT CORNER



The Raiders' first-round selection [No. 12 overall] in the 2013 NFL Draft, **CB DJ Hayden** has come a long way. After suffering a life-threatening injury to his heart in November 2012, Hayden played a major role in Oakland's defensive makeover. In his rookie year, Hayden recorded 29 tackles and two PD. In the Week 7 victory over San Diego this

season, Hayden recorded his first interception of the season, as well as recording a career-high 10 tackles.

DJ HAYDEN CAREER STATS

| <u>Year</u> 2013 | <u>GP</u> 8 | <u>GS</u> | <u>Total</u> 29 | <u>Solo</u> 23 | <u>Asst.</u> 6 | INTs | <u>PD</u> | FF 1 | <u>FR</u> ∩ |
|-----------------------|----------------|----------------|--------------------|-------------------|-------------------|--------|-----------|----------------|----------------|
| 2014 | 10 | 8 | 45 | 37 | 8 | 1 | 16 | 0 | 0 |
| <u>2015</u> Totals | 9 27 | 9 19 | <u>52</u> 126 | <u> </u> | <u> </u> | 1 3 | 5 23 | 1 2 | <u>0</u> 0 |

DYNAMIC TJ



Bay Area-native **CB TJ Carrie** was drafted by the Raiders in the seventh round of the 2014 NFL Draft and immediately showed he belongs. Carrie proved to be one of Oakland's most versatile players last season, contributing on defense and special teams. Not only did he handle his assignment as one of the team's top cornerbacks, he

also served as the team's primary punt returner and took over returning kickoffs midway through the season.

TJ CARRIE CAREER STATS

| Year | <u>GP</u> | <u>GS</u> | <u>Total</u> | <u>Solo</u> | <u>Asst.</u> | <u>INTs</u> | PD | <u>FF</u> | <u>FR</u> |
|--------|-----------|-----------|--------------|-------------|--------------|-------------|----|-----------|-----------|
| 2014 | 13 | 4 | 48 | 40 | 8 | 1 | 12 | 1 | 1 |
| 2015 | 8 | 7 | 26 | 19 | 7 | 0 | 7 | 1 | 0 |
| Totals | 21 | 11 | 74 | 59 | 15 | 1 | 19 | 2 | 1 |

CAREER PUNT RETURNS

| Year | No. | Yds. | Avg. | Lg. | TD |
|--------|-----|------|------|-----|----|
| 2014 | 26 | 195 | 7.5 | 27 | 0 |
| 2015 | 19 | 118 | 6.2 | 22 | 0 |
| Totals | 45 | 313 | 7.0 | 27 | 0 |

ADDING AMERSON



The Raiders claimed **CB David Amerson** via waivers on Sept. 22 and he has stepped right into the team's secondary. Since joining, he has played in six games, starting four, and posting 34 tackles (30 solo), one interception, eight passes defensed and one forced fumble.

DAVID AMERSON CAREER STATS

| <u>Year</u> 2013 | <u>GP</u> 16 | <u>GS</u> 8 | <u>Total</u> 47 | <u>Solo</u> 39 | <u>Asst.</u> 8 | INTs 2 | <u>PD</u> 10 | FF 0 | <u>FR</u> 0 |
|---------------------|-----------------|----------------|--------------------|-------------------|-------------------|-----------|-----------------|----------------|----------------|
| 2014 | 15 | 15 | 61 | 52 | 9 | 0 | 7 | 0 | 0 |
| 2015 | 9 | 5 | 39 | 34 | 5 | 1 | 9 | 1 | 0 |
| Totals | 40 | 28 | 147 | 125 | 22 | 3 | 26 | 1 | 0 |



INDIVIDUAL NOTES

MURRAY MAKES HISTORY



RB Latavius Murray emerged onto the scene late in 2014, totaling 424 rushing yards on 82 carries (5.2 avg.) in six games to close out the 2014 campaign. Murray, who spent the 2013 season on the reserve/injured list, made a name for himself in his sophomore campaign, getting the majority of the carries down the stretch last season.

So far in 2015, Murray has 678 rushing yards on 144 carries (4.7 avg.) with a long of 54 and three touchdowns. Here are some notes on Murray's start:

- Murray is on pace to be the first Raiders to rush for 1,000 yards since Darren McFadden did it in 2010.
- His 678 rushing yards are first in the AFC and sixth in the NFL.
- His 734 yards from scrimmage are seventh among NFL running backs.

-----2014 VS. KANSAS CITY------

In Week 12 of last season against Kansas City, Murray burst onto the scene on national television, producing 112 rushing yards on just four carries (28.0 avg.) and two touchdowns before leaving the game due to injury. Here are a few notes from Murray's breakthrough performance:

Murray scored his first career touchdown on an 11-yard run around the left end in the first quarter and added a 90-yard rushing touchdown in the second quarter. Murray finished with four carries for 112 yards (28.0 avg.) and two touchdowns, making him the Raiders' first 100-yard rusher since Marcel Reece ran for 123 yards at NYJ on 12/8/13.

Murray is the first player in NFL history to gain at least 110 rushing yards on five or fewer carries in a game, posting four rushes for 112 yards (28.0 avg.) and two touchdowns, all in the first half.

Murray's 11-yard touchdown run in the first quarter was the first rushing touchdown allowed by the Kansas City Chiefs in their last 12 games (12/22/13 vs. Ind.). It was also the Raiders' third rushing touchdown of the season and the first since 10/19 vs. Arizona.

Murray's 90-yard touchdown run was the Raiders' second rushing touchdown of 90-plus yards since 1998 and the longest by a Raider since Terrelle Pryor's 93-yard score against the Steelers on Oct. 27, 2013.

Murray's 90-yard touchdown was the longest offensive scoring play in the NFL in 2014 and the fourth rushing touchdown of 90plus yards in Raiders history (last: Terrelle Pryor's 93-yard score vs. Pit., 10/27/13).



Since 2009, **FB Marcel Reece** has been lethal out of the backfield when it comes to picking up big yards through the air. Reece, who is second in the NFL during this time in average yards per reception among active RBs and FBs, averages 9.9 yards per catch.

REC. AVG. LEADERS AMONG RBs/FBs (SINCE 2009, MIN. 100 REC.)

| <u>Rank</u> | <u>Player</u> | Avg. | Rec. | Yds. |
|-------------|-------------------|------|------|-------|
| 1. | DeAngelo Williams | 10.1 | 113 | 1,149 |
| 2. | Marcel Reece | 9.9 | 196 | 1,949 |
| 3. | Danny Woodhead | 9.9 | 226 | 2,229 |
| 4. | Joique Bell | 9.6 | 148 | 1,427 |
| 5. | Shane Vereen | 9.4 | 143 | 1,344 |

In Week 5 against Denver, Reece moved into third place on the franchise's all-time receiving yards list by a running back or fullback.

| <u>Rank</u> | <u>Player</u> | <u>Rec. Yards.</u> |
|-------------|----------------|--------------------|
| 1. | Marcus Allen | 4,258 |
| 2. | Clem Daniels | 3,291 |
| 3. | Marcel Reece | 1,949 |
| 4. | Charlie Garner | 1,905 |

Reece is also moving up the franchise's all-time list for receptions by a running back or fullback. Currently in fifth, Reece will look to move into the top two this season.

| <u>Rank</u> | <u>Player</u> | Rec. | <u>Yds.</u> | <u>Avg.</u> | <u>TDs</u> |
|-------------|-----------------|------|-------------|-------------|------------|
| 1. | Marcus Allen | 446 | 4,258 | 9.5 | 18 |
| 2t. | Darren McFadden | 211 | 1,769 | 8.4 | 5 |
| 2t. | Charlie Garner | 211 | 1,905 | 9.0 | 7 |
| 4. | Clem Daniels | 201 | 3,291 | 16.4 | 24 |
| 5. | Marcel Reece | 196 | 1,949 | 9.9 | 11 |
| 5. | Hewritt Dixon | 190 | 1,750 | 9.2 | 10 |





INDIVIDUAL NOTES

CRAB CROSSES THE BAY



When the Raiders signed **WR Michael Crabtree** in April, they immediately upgraded their offense with a proven performer. After being selected by the San Francisco 49ers in the first round (10th overall) of the 2009 NFL Draft, Crabtree has caught at least one pass in each of his 88 games played. Before joining the NFL ranks, "Crab"

turned in one of the most prolific receiving careers in college football history, winning the Biletnikoff Award - given to the nation's most outstanding wide receiver - in each of his two seasons at Texas Tech. He was the first and only player to win the coveted award twice.

Career Highlights

- Became the first 49ers player since WR Terrell Owens in 2003 to post a 1,000-yard receiving season, tallying a career year in 2012 with 85 receptions for 1,105 yards and nine touchdowns.
- Registered two 100-yard receiving games in the 2012 postseason with three touchdown receptions.
- Has registered at least three receptions in 75 of his 88 career games.

Awards and Honors

• Named to USA Today's All-Joe Team in 2012

2015 Highlights

• In Week 2, Crabtree (nine rec., 111 yards) and WR Amari Cooper (seven rec., 109 yards) became the first pair of Raiders receivers to each post 100 receiving yards and a touchdown in a game since 2005.

| Career | Statistics | 5 | | | | | | |
|-------------|------------|----|----|------|-------|------|-----|----|
| Year | Team | GP | GS | Rec. | Yds. | Avg. | Lg. | TD |
| 2009 | SF | 11 | 11 | 48 | 625 | 13.0 | 50 | 2 |
| 2010 | SF | 16 | 15 | 55 | 741 | 13.5 | 60t | 6 |
| 2011 | SF | 15 | 14 | 72 | 874 | 12.1 | 52t | 4 |
| 2012 | SF | 16 | 16 | 85 | 1,105 | 13.0 | 49t | 9 |
| 2013 | SF | 5 | 5 | 19 | 284 | 14.9 | 60 | 1 |
| 2014 | SF | 16 | 16 | 68 | 698 | 10.3 | 51 | 4 |
| <u>2015</u> | Oak. | 9 | 8 | 51 | 646 | 12.7 | 38t | 5 |
| Totals | | 88 | 85 | 398 | 4,973 | 12.5 | 60t | 31 |



RIVERA STEPS UP



TE Mychal Rivera proved to be one of **QB Derek Carr**'s favorite targets last season, as he finished second on the team with 58 receptions and third with 534 receiving yards. Since being drafted in the sixth round of the 2013 NFL Draft, Rivera has emerged as a reliable tight end, providing a security blanket for quarterbacks. In Week 14 vs.

San Francisco in 2014, Rivera posted a career high with 109 receiving yards on seven catches and one touchdown, becoming the first Raiders tight end since 2012 to eclipse 100 yards receiving in a game.

MYCHAL RIVERA CAREER STATS

| Year 2013 | <u>GP</u> 16 | <u>GS</u> 3 | <u>Rec.</u> 38 | <u>Yards</u> 407 | <u>Avg.</u> 10.7 | <u>TDs</u> 4 |
|---------------------|-----------------|----------------|-------------------|---------------------|---------------------|-----------------|
| 2014 | 16 | 10 | 58 | 534 | 9.2 | 4 |
| 2015 | 9 | 0 | 19 | 137 | 7.2 | 0 |
| Totals | 41 | 13 | 115 | 1,078 | 9.4 | 8 |



DURABLE PENN



T Donald Penn joined the Raiders prior to the 2014 season after he was released from the Tampa Bay Buccaneers. Last season, Penn was widely considered one of the better left tackles in the league and helped Oakland yield only 28 sacks on the year, good for sixth in the NFL.

Since 2007, Penn has been one of the most durable players in the NFL. He has played in 137 consecutive games and started 133 consecutive games. Both of the totals are second in the NFL during that time frame among offensive lineman. His streak is now in its ninth season in 2015.

Originally signed by the Minnesota Vikings as an undrafted free agent in 2006 out of Utah State - where he started 44 consecutive games - Penn earned Pro Bowl honors after the 2010 season, when he helped the Buccaneers to one of the best offensive seasons in franchise history.



INDIVIDUAL NOTES



PUNTING KING

In his first season as the Raiders' punter in 2013, **P Marquette King** put up numbers among the NFL's best in both gross average and punting yards. With 4,107 punting yards, King finished sixth in the league and led the NFL in gross punting with an average of 48.9.

King continued his punting success into his second season in 2014, ranking at the top of the league in punts, punting yards and punts inside the opponents' 20-yard line. In 2014, he set Raider franchise records for punts (109) and punting yards (4,930). He led the league in both categories.

| Rank 1. 2. 3. | <u>Player</u> Marquette King Bryan Anger Spencer Lanning | Punts 109* 94 93 |
|-------------------------------|---|---|
| <u>Rank</u> 1. 2. 3. | | Punting Yards 4,930* 4,464 4,119 |
| * Fr | anchise Records | |

In Week 2 of 2015, Marquette King eclipsed the 200-punt mark for his career, putting him in some elite company. Of all NFL players with at least 200 punts in their career, King has the seventh best punting average with 46.3 yards per punt.

| CA | CAREER PUNTING AVG. LEADERS (MIN. 200 PUNTS) | | | | | | |
|-------------|--|-------------|--------------|--|--|--|--|
| <u>Rank</u> | <u>Player</u> | <u>Avg.</u> | <u>Punts</u> | | | | |
| 1. | Shane Lechler (2000-15) | 47.4 | 1,240 | | | | |
| 2. | Thomas Morstead (2009-15) | 46.9 | 387 | | | | |
| 3. | Bryan Anger (2012-15) | 46.8 | 331 | | | | |
| 4. | Brandon Fields (2007-15) | 46.7 | 603 | | | | |
| 5. | Johnny Hekker (2012-15) | 46.6 | 293 | | | | |
| 6. | Glenn Dobbs (1946-49) | 46.4 | 231 | | | | |
| 7. | Marquette King (2012-15) | 46.3 | 234 | | | | |

HISTORICAL PUNTER

In 2013, **P Marquette King** became the third punter in franchise history to lead the league in gross punting with an average of 48.9. It was the eighth time since 1974 that a Raiders punter has led the league in the category. Shance Lechler accomplished the feat four times, and newly-inducted Hall of Famer Ray Guy did it three times. Below is a look at the seasons a Raiders punter has led the league in gross average:


| <u>Season</u> 2013 | <u>Player</u> Marquette King | <u>Avg.</u> 48.9 |
|-----------------------|---------------------------------|---------------------|
| | | |
| 2009 | Shane Lechler | 51.1 |
| 2007 | Shane Lechler | 49.1 |
| 2004 | Shane Lechler | 46.7 |
| 2003 | Shane Lechler | 46.9 |
| 1977 | Ray Guy | 43.3 |
| 1975 | Ray Guy | 43.8 |
| 1974 | Ray Guy | 42.2 |

STEADY SNAPPER



LS Jon Condo has been a constant for the Raiders' special teams for many years. Condo has appeared in 137 consecutive games for the Silver and Black, snapping on field goal attempts and punts. He also has 39 career special teams tackles.

- He has earned two trips to the Pro Bowl, in 2009 and 2011.
- Has two fumble recoveries on special teams.
- Hasn't missed a game since taking over the team's long-snapping duites in 2007.



LIMITING RETURNS

P Marquette King is one of the best in the game at putting air under his punts, evidenced by the seven fair catches opponents have made on 35 punts this season. In 2015, opposing punt returners have been limited to only 15 return attempts for 80 yards (5.3 avg.). As a result, King's net punting average continues to rank near the top of the NFL.

NET PUNTING AVG. LEADERS SINCE 2001 (MIN. 200 PUNTS) Rank Player Punts Avg. Net Avg.

| 1. | Johnny Hekker | 293 | 46.6 | 42.7 |
|----|-----------------|-----|------|------|
| 2. | Thomas Morstead | 387 | 46.9 | 41.6 |
| 3. | Matt Bosher | 299 | 45.9 | 40.7 |
| 4. | Bryan Anger | 331 | 46.8 | 40.7 |
| 5. | Marquette King | 234 | 46.3 | 40.3 |



| | ANGE DEEENGE |
|---|--|
| PROBABLE STARTERS | LANCE - DEFENSE |
| | |
| DE 97 Mario Edwards Jr. 6-3 280 Rookie Raiders' 2015 second-round pickMade his first NFL start in Week 5 vs. DenverHas 29 tackles (22 solo) with 1.5 sacks this season Totaled 89 tackles (52) and eight sacks as a three-year starter for the BCS Champion (2013) Florida State Seminoles. | CB29David Amerson6-12053rd seasonJoined the Raiders via waivers in SeptemberTallied 61 tackles(52 solo) in 2014 after starting all 15 games with WashingtonRe- corded his first interception as a Raider and third career in Week 9 against PittsburghHas posted 39 tackles (34 solo) in 2015. |
| DT 90 Dan Williams 6-1 330 6th season | LB 57 Ray-Ray Armstrong 6-3 220 3rd season |
| Joined the Raiders as an unrestricted free agent in March from the Arizona CardinalsSet a career-high 45 tackles in 2014 to help the Cardinals earn a playoff berthPosted six solo tackles and one pass defensed in Raiders debut. | Joined the Raiders after playing in four games for the St. Lou- is Rams in 2014Made his first career NFL start in 2014 during Week 15, recording a career-high 11 tacklesHas tallied 17 tack- les (15 solo) in 2015. |
| DT 78 Justin Ellis 6-2 335 2nd season | S 42 Larry Asante 6-0 210 4th season |
| Selected by the Raiders in the fourth round of the 2014 NFL Draft Played all 16 games with 14 starts as a rookie, earning a spot on the Sports Illustrated and Pro Football Writers Association All- Rookie Team. | Re-signed by the Raiders as a restricted free agent in AprilSet a career high with 23 tackles in six games last year before suffering season-ending shoulder and quad injuriesRecorded a single-game high 10 tackles (6 solo) in Week 1 against Cincinnati. |
| DE 52 Khalil Mack 6-3 250 2nd season | DL 96 Denico Autry 6-5 270 2nd season |
| Raiders' first-round selection (No. 5 overall) in the 2014 NFL DraftFinished third in voting for the Associated Press Defensive Rookie of the YearLeads the team with five sacks this season. | Credited with 13 tackles (eight solo), two special teams tackles and a punt block during his 10 games as a rookieBroke his ca- reer high in tackles Week 8 against the Jets and currently has 14 tackles (9) this season. |
| OLB 99Aldon Smith6-42655th seasonJoined the Raiders as a free agent in SeptemberPosted 33.5 | LB 58 Neiron Ball 6-3 235 Rookie |
| sacks in his first two NFL seasons, most by a player in their first two years in NFL historyRecord his first sack as a Raider Week 4 at Chicago. <u>MLB50 Curtis Lofton 6-0 245 8th season</u> Joined the Raiders as an unrestricted free agent in MarchHas | Selected by the Raiders in the fifth round of the 2015 NFL Draft Four-year player at Florida, appearing in 45 games with 16 starts at linebackerEarned his first NFL start Week 5 against Denver, making 5 tackles (3 solo)Sidelined with a knee injury sustained Week 6 against San Diego. LB 51 Ben Heeney 6-0 230 Rookie |
| appeared in 121 games in his career, the longest active streak among inside linebackersOn pace to post at least 100 tackles in his eighth straight season. | Selected by the Raiders as one of two picks in the fifth round of the 2015 NFL DraftTallied 335 tackles (214 solo) in his career, eighth best in Kansas historyHas appeared in eight games in 2015. |
| OLB 53Malcolm Smith6-02255th seasonJoined the Raiders as an unrestricted free agent in MarchNamed | DE 95 Benson Mayowa 6-3 240 2nd season |
| Super Bowl XLVIII MVP after totaling nine tackles (five solo), one fumble recovery and a 69-yard INT-TDLeads the team with a career-high 82 tackles and has 3.0 sacks.CB 25 DJ Hayden5-11 1903rd season | Appeared in all 16 games with one start for the Raiders in 2014, while recording his first career sack Week 14 against San Fran- ciscoEarned a Super Bowl ring with Seattle in 2013Returned to the active roster Week 5 against Denver after missing the first four games with a knee injury. |
| Played in 10 games in 2014, tallying 45 tackles (37 solo) and a career-high 16 passes defensed after returning from injury Notched 10 or more solo tackles in two games this season. | DT92Stacy McGee6-33103rd seasonHas appeared in 35 games with nine starts for the Raiders during his three years with the RaidersTotaled 26 tackles and 0.5 sacks in 2014On pace to set a new career high in tackles having already |
| CB38TJ Carrie6-02052nd seasonSelected by the Raiders as one of three picks in the seventh round of the 2014 NFL DraftAppeared in 13 games as a rookie, total- ing 48 tackles (40 solo), one INT, 12 passes defensed and three sacksHas played safety and cornerback this season. | record 17 total this season. <u>CB 31 Neiko Thorpe 6-1 200 2nd season</u> Appeared in 14 in 2014 as a key contributor on special teams Grabbed his first career interception Week 2 against the Ravens |
| S24Charles Woodson6-121018th seasonA three-time first-team All-Pro and eight-time Pro BowlerWas selected as the 2009 Associated Press Defensive Player of the Year in 2009 His 13 defensive TDs are tied with Rod Woodson and Dar- ren Sharper for the most all-timeBecame the only player with 50 INTs and 20 sacks in a career in 2014Leads the league with 5 INTs. | to secure a winMade his first-career start at cornerback Week 3 against ClevelandEstablished a new career high with seven solo tackles Week 8. |
| S20Nate Allen6-02106th seasonJoined the Raiders as an unrestricted free agent in MarchPosted a career-high four INTs, two forced fumbles and three fumble re- coveries in 2014 with the EaglesReturned to the team in Week 10 after suffering a knee injury in Week 1. | |

| PERSONNEL G | LANCE - OFFENSE |
|---|--|
| PROBABLE STARTERS | KEY RESERVES |
| WR 15 Michael Crabtree 6-1 215 7th season Joined the Raiders this offseason after six seasons across the Bay with the 49ersHas caught at least one pass in all 88 career regu- lar season games, including 75 contests with at least three recep- tionsRecorded 100 yards in back-to-back games within a season for the first time in Week 9. | WR 18 Andre Holmes 6-4 210 4th season Led Raiders in receiving in 2014, posting career highs with 47 re- ceptions for 693 yards with four touchdownsIs one of two players in the NFL from Hillsdale CollegeRecorded his second career multi-touchdown game, hauling in two touchdowns in Week 8. |
| LT 72 Donald Penn 6-4 315 10th season Has started in 133 consecutive games, the third most among ac- tive tacklesEarned Pro Bowl honors after the 2010 seasonPart of an offensive line that tied the fewest sacks allowed (10) since the 1970 AFL-NFL merger by a Raiders team through eight games. | RB 22 Taiwan Jones 6-0 195 5th season Spent a majority of 2014 on the reserve/injured list after suffer- ing a season-ending foot injury in Week 1Recorded his first ca- reer touchdown in Week 8 on a 59-yard catch-and-runReturned a single-game season high six kickoffs for 145 yards in Week 10. |
| LG 66 Gabe Jackson 6-3 335 2nd season Third-round selection by the Raiders in the 2014 NFL Draft Caught two passes in 2014, becoming the third offensive lineman in franchise history to record multiple receptions in a seasonHas started in 21 games in his career. | FB/RB 49 Jamize Olawale6-12403rd seasonAppeared in all 32 games from 2013-2014 for the Raiders, playing mostly on special teamsEarned second career start, first of the season in Week 7Scored first rushing touchdown of his career on a career-long 19-yard run in Week 9. |
| C61Rodney Hudson6-33005th seasonJoined the Raiders as an unrestricted free agent in MarchStart- ed at center in all 16 games for the first time in his career in 2014 with Kansas CitySidelined Week 10 after suffering a foot injury against Pittsburgh in Week 9. | TE81Mychal Rivera6-32453rd seasonSet career highs in 2014 with 58 receptions and 534 receiving yardsLed all Raiders rookies in 2013 with 38 receptions for 407 yards and four touchdownsEclipsed 1,000 receiving yards for his career in Week 5 after recording three receptions for a season- high 33 yards. |
| RG76J'Marcus Webb6-73305th seasonJoined the Raiders as a free agent in AprilSpent the past two seasons with Minnesota after spending his first two seasons in ChicagoHas played in 64 games with 54 starts. | WR 10Seth Roberts6-21951st seasonRe-joined the Raiders after the conclusion of the regular season after spending all of 2014 on the practice squadRecorded his first career touchdown catch on a game-winning drive in Week 2Earned his first career start and caught three passes for a single- game-high 73 yards in Week 9. |
| RT77Austin Howard6-73306th seasonHas appeared in 61 games with 58 starts over six seasons with the Eagles, Jets and RaidersMoved to right guard in his first season with the Raiders in 2014, starting all 16 games.TE86Lee Smith6-62655th seasonRun-blocking tight end who joined the team as an unrestricted free agent in MarchHas played in 65 games with 43 starts over his careerSet a career high with nine receptions in 2015. | TE88Clive Walford6-4250RookieSelected by the Raiders in the third round (68th overall) of the 2015NFL DraftSet all major school tight end receiving records at Mi- ami (Fla.), totaling 121 receptions for 1,753 yards (14.5 avg.) and 14 touchdownsScored his first career touchdown on a 23-yard pass in Week 7. |
| WR 89 Amari Cooper6-1210RookieSelected by the Raiders in the first round (fourth overall) of the 2015 NFL DraftSet the franchise rookie receptions record in Week 9Leads all rookies with 50 receptions for 732 yardsAla- bama's all-time leader in every major receiving category. | SPECIALISTSLS 59 Jon Condo6-3 2409th seasonReliable veteran has handled all long-snapping duties for the Raiders the last eight seasonsHas earned two Pro-Bowl selec- tions, in 2009 and 2011. |
| QB4Derek Carr6-32152nd seasonStarted all 16 games as a rookieBecame the fifth Raiders quarterback with 20 passing touchdowns in back-to-back seasons before going on to tie his career-high of 21 in Week 10Has five 300-yard games this season and seven multi-touchdown performances. | K 11 Sebastian Janikowski 6-1 265 16th season Currently Raiders all-time leading scorer with 1,639 career points, and has led the team in scoring in each of his 15 seasonsBroke the franchise record for games played during Week 5, and cur- rently holds the record with 245Made his 50th career field goal of 50-or-more yards and made his 500th career PAT in Week 8. |
| RB 28 Latavius Murray6-32303rd seasonFinished second on the team with 82 carries and 424 rushing yards in 2014Eclipsed career high in rushing yards after totaling 113 on 20 carries Week 8Ranks sixth in the league with 678 yards.FB 45 Marcel Reece6-12506th seasonSelected to three consecutive Pro Bowls from 2012-2014Has been a team captain since 2012Initially entered the NFL as an undrafted wide receiver before switching to fullbackRecorded his first career multi-touchdown game with two receiving scores | P 7 Marquette King 6-0 195 4th season Became the only NFL punter with at least 100 punts to place 30 inside the 20-yard line and three-or-fewer touchbacks in a season in 2014Set a single-season franchise record for punts (109) and punting yards (4,930) in 2014Booted a career-long 70-yard punt in Week 2. |
| | |



DEPTH CHART

<u>OFFENSE</u>

| WR | 15 Michael Crabtree | 10 Seth Roberts | | |
|-----|------------------------|-------------------------|------------------|----------------|
| LT | 72 Donald Penn | 69 Khalif Barnes | | |
| LG | 66 Gabe Jackson | <u>68 Jon Feliciano</u> | | |
| C | 61 Rodney Hudson | 70 Tony Bergstrom | | |
| RG | 76 J'Marcus Webb | 68 Jon Feliciano | | |
| RT | 77 Austin Howard | 73 Matt McCants | | |
| TE | 86 Lee Smith | 81 Mychal Rivera | 88 Clive Walford | 82 Gabe Holmes |
| WR | <u>89 Amari Cooper</u> | 80 Rod Streater | 18 Andre Holmes | |
| QB | 4 Derek Carr | 14 Matt McGloin | | |
| RB | 28 Latavius Murray | 22 Taiwan Jones | 26 Roy Helu, Jr. | |
| FB | 45 Marcel Reece | 49 Jamize Olawale | | |
| | | | | |
| DEF | ENSE | | | |
| DE | 97 Mario Edwards Jr. | 96 Denico Autry | | |
| DT | 90 Dan Williams | | | |
| NT | 78 Justin Ellis | 92 Stacy McGee | | |
| DE | 52 Khalil Mack | 95 Benson Mayowa | | |

52 Khalil Mack 95 Benson Mayowa DE OLB 99 Aldon Smith 57 Ray-Ray Armstrong 56 Lorenzo Alexander MLB 50 Curtis Lofton 51 Ben Heeney 58 Neiron Ball 54 Korey Toomer OLB 53 Malcolm Smith 21 Dexter McDonald CB 25 DJ Hayden 31 Neiko Thorpe CB 38 TJ Carrie 29 David Amerson 39 Keith McGill 27 Taylor Mays S 24 Charles Woodson S 20 Nate Allen 42 Larry Asante

86 Lee Smith

SPECIAL TEAMS

- P 7 Marquette King
- **K** 11 Sebastian Janikowski
- H 7 Marquette King
- LS 59 Jon Condo
- **KR** 22 Taiwan Jones
- **PR** 38 TJ Carrie

<u>Underline</u>: Rookie [Brackets]: Injured

| PRONUNCIATION GUIDE | | | | | | |
|--|---|--------------------------------------|--|--|--|--|
| 42 Larry Asanteah-SAHN-tay 96 Denico Autryduh-KNEE-co 58 Neiron Ballnurr-ON 69 Khalif Barneskuh-LEEF 68 Jon Felicianofuh-LEE-see-ah-no | 26 Roy Helu, Jrhuh-LOO 11 Sebastian Janikowski. jan-ah-COW-skee 52 Khalil MackKAH-leel 95 Benson Mayowamay-OH-uh 28 Latavius Murraylah-TAY-vee-us | 49 Jamize Olawale | | | | |



NUMERICAL ROSTER

| <u>No.</u> | <u>Name</u> | Pos. | <u>Ht.</u> | <u>Wt.</u> | <u>Birthdate</u> | <u>Age</u> | <u>Exp.</u> | <u>School</u> | <u>Hometown</u> | <u>Acq.</u> |
|----------------|----------------------|------------|------------|------------|------------------|------------|-------------|----------------------|-----------------------|----------------|
| 4 | Derek Carr | QB | 6-3 | 215 | 03/28/91 | 24 | 2 | Fresno State | Bakersfield, Calif. | D2-'14 |
| 7 | Marquette King | Р | 6-0 | 195 | 10/26/88 | 27 | 4 | Fort Valley State | Macon, Ga. | FA-'12 |
| 10 | Seth Roberts | WR | 6-2 | 195 | 02/22/91 | 24 | 1 | West Alabama | Moultrie, Ga. | FA-'14 |
| 11 | Sebastian Janikowski | K | 6-1 | 265 | 03/02/78 | 37 | 16 | Florida State | Daytona Beach, Fla. | D1-'00 |
| 14 | Matt McGloin | QB | 6-1 | 210 | 12/02/89 | 25 | 3 | Penn State | Scranton, Pa. | FA-'13 |
| 15 | Michael Crabtree | WR | 6-1 | 215 | 09/14/87 | 28 | 7 | Texas Tech | Dallas, Texas | UFA-'15 (SF) |
| 18 | Andre Holmes | WR | 6-4 | 210 | 06/16/88 | 27 | 4 | Hillsdale | Elk Grove, Ill. | W-'13 (NE) |
| 20 | Nate Allen | S | 6-0 | 210 | 11/30/87 | 27 | 6 | South Florida | Cape Coral, Fla. | UFA-'15 (Phi.) |
| 21 | Dexter McDonald | CB | 6-1 | 200 | 11/30/91 | 23 | R | Kansas | Kansas City, Mo. | D7c-'15 |
| 22 | Taiwan Jones | RB | 6-0 | 195 | 07/26/88 | 27 | 5 | Eastern Washington | Antioch, Calif. | D4b-'11 |
| 24 | Charles Woodson | S | 6-1 | 210 | 10/07/76 | 39 | 18 | Michigan | Fremont, Ohio | FA-'13 |
| 24 25 | | CB | 5-11 | 190 | 06/27/90 | 25 | 3 | 5 | Houston. Texas | D1-'13 |
| | DJ Hayden | | | | | | | Houston | | |
| 26 | Roy Helu, Jr. | RB | 5-11 | 220 | 12/07/88 | 26 | 5 | Nebraska | Danville, Calif. | UFA-'15 (Was.) |
| 27 | Taylor Mays | S | 6-3 | 235 | 02/07/88 | 27 | 6 | USC | Seattle, Wash. | FA-'15 |
| 28 | Latavius Murray | RB | 6-3 | 230 | 01/18/90 | 25 | 3 | UCF | Nedrow, N.Y. | D6b-'13 |
| 29 | David Amerson | CB | 6-1 | 205 | 12/08/91 | 23 | 3 | North Carolina State | Greensboro, N.C. | W-'15 (Was.) |
| 31 | Neiko Thorpe | СВ | 6-1 | 200 | 02/01/90 | 25 | 3 | Auburn | Tucker, Ga. | FA-'14 |
| 38 | TJ Carrie | СВ | 6-0 | 205 | 07/28/90 | 25 | 2 | Ohio | Antioch, Calif. | D7a-'14 |
| 39 | Keith McGill | CB | 6-3 | 210 | 03/09/89 | 26 | 2 | Utah | La Mirada, Calif. | D4b-'14 |
| 42 | Larry Asante | S | 6-0 | 210 | 03/07/88 | 27 | 4 | Nebraska | Alexandria, Va. | FA-'14 |
| 45 | Marcel Reece | FB | 6-1 | 250 | 06/23/85 | 30 | 6 | Washington | Inglewood, Calif. | FA-'08 |
| 49 | Jamize Olawale | FB/RB | 6-1 | 240 | 04/17/89 | 26 | 3 | North Texas | Long Beach, Calif. | FA-'12 |
| 50 | Curtis Lofton | LB | 6-0 | 245 | 06/02/86 | 29 | 8 | Oklahoma | Kingfisher, Okla. | FA-'15 |
| 51 | Ben Heeney | LB | 6-0 | 230 | 05/13/92 | 23 | Ř | Kansas | Hutchinson, Kan. | D5a-'15 |
| 52 | Khalil Mack | DE | 6-3 | 250 | 02/22/91 | 24 | 2 | Buffalo | Fort Pierce, Fla. | D1-'14 |
| 53 | Malcolm Smith | LB | 6-0 | 225 | 07/05/89 | 24 | 5 | USC | Northridge, Calif. | UFA-'15 (Sea.) |
| 54 | Korey Toomer | LB | 6-2 | 235 | 12/09/88 | 26 | 2 | Idaho | Las Vegas, Nev. | FA-'15 |
| 56 | | LB | 6-1 | 235 | 05/31/83 | 32 | 9 | California | | FA-'15 |
| | Lorenzo Alexander | | | | 03/05/91 | | | | Berkeley, Calif. | |
| 57 | Ray-Ray Armstrong | LB | 6-3 | 220 | | 24 | 3 | Miami (Fla.) | Sanford, Fla. | W-'14 (StL.) |
| 58 | Neiron Ball | LB | 6-3 | 235 | 08/20/92 | 23 | R | Florida | Jackson, Ga. | D5b-'15 |
| 59 | Jon Condo | LS | 6-3 | 240 | 08/26/81 | 34 | 2 | Maryland | Philipsburg, Pa. | FA-'06 |
| 61 | Rodney Hudson | С | 6-2 | 300 | 07/12/89 | 26 | 5 | Florida State | Mobile, Ala. | UFA-'15 (KC) |
| 66 | Gabe Jackson | G | 6-3 | 335 | 07/12/91 | 24 | 2 | Mississippi State | Liberty, Miss. | D3-'14 |
| 68 | Jon Feliciano | G/C | 6-4 | 325 | 02/10/92 | 23 | R | Miami (Fla.) | Davie, Fla. | D4-'15 |
| 69 | Khalif Barnes | T/G | 6-6 | 320 | 04/21/82 | 33 | 11 | Washington | Spring Valley, Calif. | UFA-'09 (Jac.) |
| 70 | Tony Bergstrom | C/G | 6-5 | 315 | 08/06/86 | 29 | 4 | Utah | Salt Lake City, Utah | D3-'12 |
| 72 | Donald Penn | Т | 6-4 | 315 | 04/27/83 | 32 | 10 | Utah State | Inglewood, Calif. | FA-'14 |
| 73 | Matt McCants | T/G | 6-6 | 310 | 08/18/89 | 26 | 3 | UAB | Mobile, Ala. | FA-'13 |
| 76 | J'Marcus Webb | G/T | 6-7 | 330 | 08/08/88 | 27 | 5 | West Texas A&M | Mesquite, Texas | FA-'15 |
| 77 | Austin Howard | Ť | 6-7 | 330 | 03/22/87 | 28 | 6 | Northern Iowa | Davenport, Iowa | UFA-'14 (NYJ) |
| 78 | Justin Ellis | DT | 6-2 | 335 | 12/27/90 | 24 | 2 | Louisiana Tech | Monroe, La. | D4a-'14 |
| 80 | Rod Streater | WR | 6-2 | 195 | 02/09/88 | 27 | 4 | Temple | Burlington, N.J. | FA-'12 |
| 81 | Mychal Rivera | TE | 6-3 | 245 | 09/08/90 | 25 | 3 | Tennessee | Valencia, Calif. | D6c-'13 |
| 82 | Gabe Holmes | TE | 6-5 | 255 | 03/29/91 | 24 | Ř | Purdue | Miramar. Fla. | FA-'15 |
| 86 | Lee Smith | ŤĒ | 6-6 | 265 | 11/21/87 | 27 | 5 | Marshall | Powell, Tenn. | UFA-'15 (Buf.) |
| 88 | Clive Walford | TE | 6-4 | 250 | 10/01/91 | 24 | R | Miami (Fla.) | Belle Glade, Fla. | D3-'15 |
| 89 | Amari Cooper | WR | 6-1 | 210 | 06/17/94 | 24 | R | Alabama | Miami, Fla. | D1-'15 |
| 90 | Dan Williams | DT | 6-2 | 330 | 06/01/87 | 28 | 6 | Tennessee | | UFA-'15 (Ari.) |
| | Stacy McGee | DT | 6-2 | 310 | 01/17/90 | 28 25 | - | | Memphis, Tenn. | D6d-'13 |
| 92 | | | | | | | 3 | Oklahoma | Muskogee, Okla. | |
| 95 | Benson Mayowa | DE | 6-3 | 240 | 08/03/91 | 24 | 3 | Idaho | Inglewood, Calif. | W-'14 (Sea.) |
| 96 | Denico Autry | DL | 6-5 | 270 | 07/15/90 | 25 | 2 | Mississippi State | Albemarle, N.C. | FA-'14 |
| 97 | Mario Edwards Jr. | DE | 6-3 | 280 | 01/25/94 | 21 | R | Florida State | Gautier, Miss. | D2-'15 |
| 99 | Aldon Smith | LB | 6-4 | 265 | 09/25/89 | 26 | 5 | Missouri | Raytown, Mo. | FA-'15 |
| _ | | | | | | | | | | |
| | ice Squad | a - | , . | | 0 | a : | - | | | |
| 5 | Garrett Gilbert | QB | 6-4 | 230 | 07/01/91 | 24 | 1 | SMU | Austin, Texas | FA-'15 |
| 16 | DeAndre Carter | WR | 5-8 | 190 | 04/10/93 | 22 | R | Sacramento State | San Jose, Calif. | FA-'15 |
| 30 | SaQwan Edwards | СВ | 6-0 | 200 | 05/13/92 | 23 | R | New Mexico | Houston, Texas | FA-'15 |
| 37 | Tevin McDonald | S | 5-11 | 195 | 07/17/92 | 23 | R | Eastern Washington | Fresno, Calif. | FA-'15 |
| 40 | Rajion Neal | RB | 5-11 | 220 | 03/28/92 | 23 | 1 | Tennessee | Tyrone, Ga. | FA-'15 |
| 74 | Mitch Bell | G | 6-3 | 345 | 09/12/92 | 23 | R | Louisiana Tech | Houston, Texas | FA-'15 |
| 75 | Shelby Harris | DE | 6-2 | 290 | 08/11/91 | 24 | 1 | Illinois State | Milwaukee, Wis. | D7b-'14 |
| 93 | Leon Orr | DT | 6-5 | 320 | 02/11/92 | 23 | Ŕ | Florida | New Port Richey, Fla. | FA-'15 |
| 94 | Max Valles | DE | 6-4 | 250 | 08/05/94 | 21 | R | Virginia | Sicklerville, N.J. | D6-'15 |
| , - | | | ~ - | 200 | 30,00,74 | - ' | ~ | ginia | C.ontor (100, 14.0). | 00 10 |
| Rese | rve/Injured | | | | | | | | | |
| 43 | Jimmy Hall | S | 6-1 | 230 | 11/18/91 | 23 | R | Northwestern | Toledo, Ohio | FA-'15 |
| 71 | Menelik Watson | Ť | 6-5 | 315 | 12/22/88 | 26 | 3 | Florida State | Manchester, England | D2-'13 |
| 84 | Andre Debose | WR | 6-0 | 190 | 09/12/90 | 25 | R | Florida | Sanford, Fla. | D7b-'15 |
| 91 | Justin Tuck | DE | 6-5 | 265 | 03/29/83 | 32 | 11 | Notre Dame | Kellyton, Ala. | UFA-'14 (NYG) |
| <i>,</i> , | | | 5.5 | 200 | 33,27,00 | 02 | | . Totre Durne | . totty ton, Atta. | 5.7. 17 (1110) |
| Pract | ice Squad/Injured | | | | | | | | | |
| 32 | Keenan Lambert | S | 6-0 | 210 | 02/28/92 | 23 | R | Norfolk State | Norfolk, Va. | W-'15 (Sea.) |
| | | | | | | | | | | |



ALPHABETICAL ROSTER

| | Nama | D | 114 | 1417 | District | A | F | Cohool | Hamater | • |
|------------|-------------------------------------|----------|-------------------|-------------------|----------------------|------------|------------------|--------------------------------------|--------------------------------------|---------------------------|
| <u>No.</u> | Name Alexander Lerenze | Pos. | <u>Ht.</u> 6-1 | <u>Wt.</u> 245 | Birthdate | <u>Age</u> | <u>Exp.</u> 9 | <u>School</u> | Hometown Borkolov Calif | <u>Acq.</u> FA-'15 |
| 56 20 | Alexander, Lorenzo Allen, Nate | LB S | 6-1 6-0 | 245 210 | 05/31/83 11/30/87 | 32 27 | 6 | California South Florida | Berkeley, Calif. Cape Coral, Fla. | UFA- 15 UFA-'15 (Phi.) |
| 20 | Amerson, David | CB | 6-0 6-1 | 205 | 12/08/91 | 23 | 3 | North Carolina State | Greensboro, N.C. | W-'15 (Was.) |
| 57 | Armstrong, Ray-Ray | LB | 6-3 | 220 | 03/05/91 | 24 | 3 | Miami (Fla.) | Sanford, Fla. | W-'14 (StL.) |
| 42 | Asante, Larry | S | 6-0 | 210 | 03/07/88 | 27 | 4 | Nebraska | Alexandria, Va. | FA-'14 |
| 96 | Autry, Denico | DL | 6-5 | 270 | 07/15/90 | 25 | 2 | Mississippi State | Albemarle, N.C. | FA-'14 |
| 58 | Ball, Neiron | LB | 6-3 | 235 | 08/20/92 | 23 | R | Florida | Jackson, Ga. | D5b-'15 |
| 69 | Barnes, Khalif | T/G | 6-6 | 320 | 04/21/82 | 33 | 11 | Washington | Spring Valley, Calif. | UFA-'09 (Jac.) |
| 70 | Bergstrom, Tony | C/G | 6-5 | 315 | 08/06/86 | 29 | 4 | Utah | Salt Lake City, Utah | D3-'12 |
| 4 | Carr, Derek | QB | 6-3 | 215 | 03/28/91 | 24 | 2 | Fresno State | Bakersfield, Calif. | D2-'14 |
| 38 | Carrie, TJ | CB | 6-0 | 205 | 07/28/90 | 25 | 2 | Ohio | Antioch, Calif. | D7a-'14 |
| 59 | Condo, Jon | LS | 6-3 | 240 | 08/26/81 | 34 | 9 | Maryland | Philipsburg, Pa. | FA-'06 |
| 89 | Cooper, Amari | WR | 6-1 | 210 | 06/17/94 | 21 | R | Alabama | Miami, Fla. | D1-'15 |
| 15 | Crabtree, Michael | WR | 6-1 | 215 | 09/14/87 | 28 | 7 | Texas Tech | Dallas, Texas | UFA-'15 (SF) |
| 97 78 | Edwards Jr., Mario Ellis, Justin | DE DT | 6-3 6-2 | 280 335 | 01/25/94 12/27/90 | 21 24 | R 2 | Florida State Louisiana Tech | Gautier, Miss. Monroe, La. | D2-'15 D4a-'14 |
| 68 | Feliciano, Jon | G/C | 6-2 6-4 | 325 | 02/10/92 | 24 | R | Miami (Fla.) | Davie, Fla. | D4a- 14 D4-'15 |
| 25 | Hayden, DJ | CB | 5-11 | 190 | 06/27/90 | 25 | 3 | Houston | Houston, Texas | D4- 13 D1-'13 |
| 51 | Heeney, Ben | LB | 6-0 | 230 | 05/13/92 | 23 | R | Kansas | Hutchinson, Kan. | D5a-'15 |
| 26 | Helu, Jr., Roy | RB | 5-11 | 220 | 12/07/88 | 26 | 5 | Nebraska | Danville, Calif. | UFA-'15 (Was.) |
| 18 | Holmes, Andre | WR | 6-4 | 210 | 06/16/88 | 27 | 4 | Hillsdale | Elk Grove, Ill. | W-'13 (NE) |
| 82 | Holmes, Gabe | TE | 6-5 | 255 | 03/29/91 | 24 | R | Purdue | Miramar, Fla. | FA-'15 |
| 77 | Howard, Austin | Т | 6-7 | 330 | 03/22/87 | 28 | 6 | Northern Iowa | Davenport, Iowa | UFA-'14 (NYJ) |
| 61 | Hudson, Rodney | С | 6-2 | 300 | 07/12/89 | 26 | 5 | Florida State | Mobile, Ala. | UFA-'15 (KC) |
| 66 | Jackson, Gabe | G | 6-3 | 335 | 07/12/91 | 24 | 2 | Mississippi State | Liberty, Miss. | D3-'14 |
| 11 | Janikowski, Sebastian | | 6-1 | 265 | 03/02/78 | 37 | 16 | Florida State | Daytona Beach, Fla. | D1-'00 |
| 22 | Jones, Taiwan | RB | 6-0 | 195 | 07/26/88 | 27 | 5 | Eastern Washington | Antioch, Calif. | D4b-'11 |
| 7 | King, Marquette | P | 6-0 | 195 | 10/26/88 | 27 | 4 | Fort Valley State | Macon, Ga. | FA-'12 |
| 50 | Lofton, Curtis | LB | 6-0 | 245 | 06/02/86 | 29 | 8 | Oklahoma | Kingfisher, Okla. | FA-'15 |
| 52 | Mack, Khalil | DE | 6-3 | 250 | 02/22/91 | 24 | 2 | Buffalo | Fort Pierce, Fla. | D1-'14 W-'14 (Sea.) |
| 95 27 | Mayowa, Benson Mays, Taylor | DE S | 6-3 6-3 | 240 235 | 08/03/91 02/07/88 | 24 27 | 3 6 | ldaho USC | Inglewood, Calif. Seattle, Wash. | FA-'15 |
| 73 | McCants, Matt | T/G | 6-6 | 310 | 08/18/89 | 26 | 3 | UAB | Mobile, Ala. | FA- 15 FA-'13 |
| 21 | McDonald, Dexter | CB | 6-1 | 200 | 11/30/91 | 23 | R | Kansas | Kansas City, Mo. | D7c-'15 |
| 92 | McGee, Stacy | DT | 6-3 | 310 | 01/17/90 | 25 | 3 | Oklahoma | Muskogee, Okla. | D6d-'13 |
| 39 | McGill, Keith | CB | 6-3 | 210 | 03/09/89 | 26 | 2 | Utah | La Mirada, Calif. | D4b-'14 |
| 14 | McGloin, Matt | QB | 6-1 | 210 | 12/02/89 | 25 | 3 | Penn State | Scranton, Pa. | FA-'13 |
| 28 | Murray, Latavius | RB | 6-3 | 230 | 01/18/90 | 25 | 3 | UCF | Nedrow, N.Y. | D6b-'13 |
| 49 | Olawale, Jamize | FB/RB | 6-1 | 240 | 04/17/89 | 26 | 3 | North Texas | Long Beach, Calif. | FA-'12 |
| 72 | Penn, Donald | Т | 6-4 | 315 | 04/27/83 | 32 | 10 | Utah State | Inglewood, Calif. | FA-'14 |
| 45 | Reece, Marcel | FB | 6-1 | 250 | 06/23/85 | 30 | 6 | Washington | Inglewood, Calif. | FA-'08 |
| 81 | Rivera, Mychal | TE | 6-3 | 245 | 09/08/90 | 25 | 3 | Tennessee | Valencia, Calif. | D6c-'13 |
| 10 | Roberts, Seth | WR | 6-2 | 195 | 02/22/91 | 24 | 1 | West Alabama | Moultrie, Ga. | FA-'14 |
| 99 | Smith, Aldon | LB | 6-4 | 265 | 09/25/89 | 26 | 5 | Missouri | Raytown, Mo. | FA-'15 |
| 86 | Smith, Lee | TE | 6-6 | 265 | 11/21/87 | 27 | 5 | Marshall | Powell, Tenn. | UFA-'15 (Buf.) |
| 53 80 | Smith, Malcolm | LB | 6-0 6-2 | 225 195 | 07/05/89 02/09/88 | 26 27 | 5 4 | USC | Northridge, Calif. | UFA-'15 (Sea.) |
| 80 31 | Streater, Rod Thorpe, Neiko | WR CB | 6-2 6-1 | 200 | 02/09/88 | 27 | 4 | Temple Auburn | Burlington, N.J. Tucker, Ga. | FA-'12 FA-'14 |
| 54 | Toomer, Korey | LB | 6-2 | 235 | 12/09/88 | 26 | 2 | Idaho | Las Vegas, Nev. | FA-'14 |
| 88 | Walford, Clive | TE | 6-4 | 250 | 10/01/91 | 24 | Ŕ | Miami (Fla.) | Belle Glade, Fla. | D3-'15 |
| 76 | Webb. J'Marcus | G/T | 6-7 | 330 | 08/08/88 | 27 | 5 | West Texas A&M | Mesquite, Texas | FA-'15 |
| 90 | Williams, Dan | DT | 6-2 | 330 | 06/01/87 | 28 | 6 | Tennessee | Memphis, Tenn. | UFA-'15 (Ari.) |
| 24 | Woodson, Charles | S | 6-1 | 210 | 10/07/76 | 39 | 18 | Michigan | Fremont, Ohio | FA-'13 |
| | | | | | | | | 3 | | |
| | tice Squad | _ | | | | | _ | | | _ |
| 74 | Bell, Mitch | G | 6-3 | 345 | 09/12/92 | 23 | R | Louisiana Tech | Houston, Texas | FA-'15 |
| 16 | Carter, DeAndre | WR | 5-8 | 190 | 04/10/93 | 22 | R | Sacramento State | San Jose, Calif. | FA-'15 |
| 30 | Edwards, SaQwan | CB | 6-0 | 200 | 05/13/92 | 23 | R | New Mexico | Houston, Texas | FA-'15 |
| 5 | Gilbert, Garrett | QB | 6-4 | 230 | 07/01/91 | 24 | 1 | SMU | Austin, Texas | FA-'15 |
| 75 37 | Harris, Shelby McDonald, Tevin | DE S | 6-2 5-11 | 290 195 | 08/11/91 07/17/92 | 24 23 | 1 R | Illinois State Eastern Washington | Milwaukee, Wis. Fresno. Calif. | D7b-'14 FA-'15 |
| 40 | Neal, Rajion | RB | 5-11 | 220 | 03/28/92 | 23 | 1 | Tennessee | Tyrone, Ga. | FA-'15 |
| 40 93 | Orr. Leon | DT | 6-5 | 320 | 02/11/92 | 23 | Ŕ | Florida | New Port Richey, Fla. | FA-'15 |
| 94 | Valles, Max | DE | 6-4 | 250 | 08/05/94 | 21 | R | Virginia | Sicklerville, N.J. | D6-'15 |
| | | | | | ,, | - · | | | | 20 10 |
| | rve/Injured | | | | | | | | | |
| 84 | Debose, Andre | WR | 6-0 | 190 | 09/12/90 | 25 | R | Florida | Sanford, Fla. | D7b-'15 |
| 43 | Hall, Jimmy | S | 6-1 | 230 | 11/18/91 | 23 | R | Northwestern | Toledo, Ohio | FA-'15 |
| 91 | Tuck, Justin | DE | 6-5 | 265 | 03/29/83 | 32 | 11 | Notre Dame | Kellyton, Ala. | UFA-'14 (NYG) |
| 71 | Watson, Menelik | Т | 6-5 | 315 | 12/22/88 | 26 | 3 | Florida State | Manchester, England | D2-'13 |
| Praci | tice Squad/Injured | | | | | | | | | |
| 32 | Lambert, Keenan | S | 6-0 | 210 | 02/28/92 | 23 | R | Norfolk State | Norfolk, Va. | W-'15 (Sea.) |
| | | | - | | | - | | · | | |



POSITIONAL ROSTER

OFFENSE

OFFENSIVE LINE

| 61 | Rodney Hudson C |
|----|--------------------|
| 66 | Gabe Jackson G |
| 68 | Jon Feliciano G/C |
| 69 | Khalif Barnes T/G |
| 70 | Tony Bergstrom C/G |
| 72 | Donald PennT |
| 73 | Matt McCants T/G |
| 76 | J'Marcus WebbG/T |
| 77 | Austin HowardT |

QUARTERBACKS

| 4 | Derek Carr | QB |
|----|--------------|----|
| 14 | Matt McGloin | QB |

RUNNING BACKS

| 22 | Taiwan Jones | RB |
|----|-----------------|-------|
| 26 | Roy Helu, Jr. | RB |
| 28 | Latavius Murray | RB |
| | Marcel Reece | |
| 49 | Jamize Olawale | FB/RB |

TIGHT ENDS

| 81 | Mychal RiveraTE |
|----|------------------|
| 82 | Gabe Holmes TE |
| 86 | Lee Smith TE |
| 88 | Clive Walford TE |

WIDE RECEIVERS

| 10 | Seth Roberts WR |
|----|---------------------|
| 15 | Michael Crabtree WR |
| 18 | Andre Holmes WR |
| 80 | Rod Streater WR |
| 89 | Amari Cooper WR |

PRACTICE SQUAD

| 5 | Garrett Gilbert | QB |
|----|-----------------|----|
| 16 | DeAndre Carter | WR |
| 30 | SaQwan Edwards | СВ |
| 37 | Tevin McDonald | S |
| 40 | Rajion Neal | RB |
| 74 | Mitch Bell | G |
| 75 | Shelby Harris | DE |
| 93 | Leon Orr | DT |
| 94 | Max Valles | DE |

PRACTICE SQUAD/INJURED

32 Keenan LambertS

DEFENSE

DEFENSIVE LINE 1.1.6.4

_ _

171

| - 0 | | DE |
|------------|---------------|-----------|
| 52 | Khalil Mack | DE |
| 78 | Justin Ellis | DT |
| 90 | Dan Williams | DT |
| 91 | Justin Tuck | DE |
| | Stacy McGee | |
| 95 | Benson Mayowa | DE |
| | Denico Autry | |
| | | |

97 Mario Edwards Jr. DE

LINEBACKERS

| 50 | Curtis Lofton LB |
|----|------------------|
| 51 | Ben Heeney LB |
| 53 | Malcolm Smith LB |
| | |

- 54 Korey Toomer.....LB
- 56 Lorenzo Alexander LB
- 57 Ray-Ray Armstrong...... LB 58 Neiron Ball..... LB
- 99 Aldon Smith..... LB

SECONDARY

| 20 | Nate Allen | S |
|----|-----------------|----|
| 21 | Dexter McDonald | СВ |
| 24 | Charles Woodson | S |

- 25 DJ Hayden CB
- 27 Taylor MaysS
- 29 David Amerson......CB
- 31 Neiko Thorpe......CB
- 38 TJ Carrie......CB 39 Keith McGill.....CB
- 42 Larry Asante.....S

SPECIALISTS

- 7 Marquette King P
- 11 Sebastian Janikowski...... K
- 59 Jon Condo LS

RESERVE/INJURED

| 43 | Jimmy | Hall | S |
|----|-------|------|---|
|----|-------|------|---|

- 71 Menelik Watson.....T
- 84 Andre Debose......WR
- 91 Justin Tuck DE



ROSTER BY EXPERIENCE

| <u>18th</u> 24 | <u>Year (1)</u> Charles Woodson | S | 6-1 | 210 | 10/07/76 | 39 | 18 | Michigan | Fremont, Ohio | FA-'13 |
|---|---|--|---|---|--|--|---|--|---|---|
| <u>16th</u> 11 | <u>Year (1)</u> Sebastian Janikowski | K | 6-1 | 265 | 03/02/78 | 37 | 16 | Florida State | Daytona Beach, Fla. | D1-'00 |
| <u>11th</u> 69 | <u>Year (1)</u> Khalif Barnes | T/G | 6-6 | 320 | 04/21/82 | 33 | 11 | Washington | Spring Valley, Calif. | UFA-'09 (Jac.) |
| <u>10th</u> 72 | <u>Year (1)</u> Donald Penn | Т | 6-4 | 315 | 04/27/83 | 32 | 10 | Utah State | Inglewood, Calif. | FA-'14 |
| <u>9th)</u> 56 59 | '<u>ear (2)</u> Lorenzo Alexander Jon Condo | LB LS | 6-1 6-3 | 245 240 | 05/31/83 08/26/81 | 32 34 | 9 9 | California Maryland | Berkeley, Calif. Philipsburg, Pa. | FA-'15 FA-'06 |
| <u>8th)</u> 50 | (ear (1) Curtis Lofton | LB | 6-0 | 245 | 06/02/86 | 29 | 8 | Oklahoma | Kingfisher, Okla. | FA-'15 |
| 7th Y 15 | (ear (1) Michael Crabtree | WR | 6-1 | 215 | 09/14/87 | 28 | 7 | Texas Tech | Dallas, Texas | UFA-'15 (SF) |
| <u>6th)</u> 20 27 45 77 90 | <u>'ear (5)</u> Nate Allen Taylor Mays Marcel Reece Austin Howard Dan Williams | S S FB T DT | 6-0 6-3 6-1 6-7 6-2 | 210 235 250 330 330 | 11/30/87 02/07/88 06/23/85 03/22/87 06/01/87 | 27 27 30 28 28 | 6 6 6 6 | South Florida USC Washington Northern Iowa Tennessee | Cape Coral, Fla. Seattle, Wash. Inglewood, Calif. Davenport, Iowa Memphis, Tenn. | UFA-'15 (Phi.) FA-'15 FA-'08 UFA-'14 (NYJ) UFA-'15 (Ari.) |
| 5th) 22 26 53 61 76 86 99 | Year (7) Taiwan Jones Roy Helu, Jr. Malcolm Smith Rodney Hudson J'Marcus Webb Lee Smith Aldon Smith | RB RB LB C G/T TE LB | 6-0 5-11 6-0 6-2 6-7 6-6 6-4 | 195 220 225 300 330 265 265 | 07/26/88 12/07/88 07/05/89 07/12/89 08/08/88 11/21/87 09/25/89 | 27 26 26 26 27 27 27 26 | 5555555 | Eastern Washington Nebraska USC Florida State West Texas A&M Marshall Missouri | Antioch, Calif. Danville, Calif. Northridge, Calif. Mobile, Ala. Mesquite, Texas Powell, Tenn. Raytown, Mo. | D4b-'11 UFA-'15 (Was.) UFA-'15 (Sea.) UFA-'15 (KC) FA-'15 UFA-'15 (Buf.) FA-'15 |
| <u>4th 1</u> 7 18 42 70 80 | Year (5) Marquette King Andre Holmes Larry Asante Tony Bergstrom Rod Streater | P WR S C/G WR | 6-0 6-4 6-0 6-5 6-2 | 195 210 210 315 195 | 10/26/88 06/16/88 03/07/88 08/06/86 02/09/88 | 26 27 27 29 27 | 4 4 4 4 | Fort Valley State Hillsdale Nebraska Utah Temple | Macon, Ga. Elk Grove, Ill. Alexandria, Va. Salt Lake City, Utah Burlington, N.J. | FA-'12 W-'13 (NE) FA-'14 D3-'12 FA-'12 |
| 3rd \ 14 25 28 29 31 49 57 73 81 92 95 | (ear (11) Matt McGloin DJ Hayden Latavius Murray David Amerson Neiko Thorpe Jamize Olawale Ray-Ray Armstrong Matt McCants Mychal Rivera Stacy McGee Benson Mayowa | QB CB CB CB FB/RB LB T/G TE DT DE | 6-1 5-11 6-3 6-1 6-1 6-3 6-6 6-3 6-3 6-3 | 210 190 230 205 200 240 220 310 245 310 240 | 12/02/89 06/27/90 01/18/90 12/08/91 02/01/90 04/17/89 03/05/91 08/18/89 09/08/90 01/17/90 08/03/91 | 25 25 23 25 26 24 26 25 25 25 24 | 3 | Penn State Houston UCF North Carolina State Auburn North Texas Miami (Fla.) UAB Tennessee Oklahoma Idaho | Scranton, Pa. Houston, Texas Nedrow, N.Y. Greensboro, N.C. Tucker, Ga. Long Beach, Calif. Sanford, Fla. Mobile, Ala. Valencia, Calif. Muskogee, Okla. Inglewood, Calif. | FA-'13 D1-'13 D6b-'13 W-'15 (Was.) FA-'14 FA-'12 W-'14 (StL.) FA-'13 D6c-'13 D6d-'13 W-'14 (Sea.) |
| 2nd 4 38 39 52 54 66 78 96 | Year (8) Derek Carr TJ Carrie Keith McGill Khalil Mack Korey Toomer Gabe Jackson Justin Ellis Denico Autry | QB CB DE LB G DT DL | 6-3 6-0 6-3 6-2 6-2 6-3 6-2 6-5 | 215 205 210 250 235 335 335 270 | 03/28/91 07/28/90 03/09/89 02/22/91 12/09/88 07/12/91 12/27/90 07/15/90 | 24 25 26 24 26 24 24 24 25 | 2 2 2 2 2 2 2 2 2 2 2 | Fresno State Ohio Utah Buffalo Idaho Mississippi State Louisiana Tech Mississippi State | Bakersfield, Calif. Antioch, Calif. La Mirada, Calif. Fort Pierce, Fla. Las Vegas, Nev. Liberty, Miss. Monroe, La. Albemarle, N.C. | D2-'14 D7a-'14 D4b-'14 D1-'14 FA-'15 D3-'14 D4a-'14 FA-'14 |
| <u>1st Y</u> 10 | '<u>ear (1)</u> Seth Roberts | WR | 6-2 | 195 | 02/22/91 | 24 | 1 | West Alabama | Moultrie, Ga. | FA-'14 |
| Rook 21 51 58 68 82 88 89 97 | tie (8) Dexter McDonald Ben Heeney Neiron Ball Jon Feliciano Gabe Holmes Clive Walford Amari Cooper Mario Edwards Jr. | CB LB G/C TE TE WR DE | 6-1 6-0 6-3 6-4 6-5 6-4 6-1 6-3 | 200 230 235 325 255 250 210 280 | 11/30/91 05/13/92 08/20/92 02/10/92 03/29/91 10/01/91 06/17/94 01/25/94 | 23 23 23 24 24 24 21 21 | R R R R R R R R | Kansas Kansas Florida Miami (Fla.) Purdue Miami (Fla.) Alabama Florida State | Kansas City, Mo. Hutchinson, Kan. Jackson, Ga. Davie, Fla. Miramar, Fla. Belle Glade, Fla. Miami, Fla. Gautier, Miss. | D7c-'15 D5a-'15 D5b-'15 D4-'15 FA-'15 D3-'15 D1-'15 D2-'15 |



2015 PARTICIPATION CHART

| PlayerCAlexander, LorenzoXAllen, NateSAmerson, DavidN | Cin. X | 9/20 Bal. X | 9/27 at Cle. | 10/4 at Chi. | 10/11 Den. | 10/25 at SD | 11/1 | 11/8 | 11/15 | | 11/29 | 12/6 | 12/13 | 12/20 | 12/24 | 1/3/16 | | | | |
|---|------------------|-------------------|-----------------|-----------------|---------------|----------------|---------------|-----------|------------|---------|---------|------|---------|-------|-------|--------|---------------|---------------|--------|---------------|
| Allen, Nate S Amerson, David M | | V | | | DCII. | atsu | NYJ | at Pit. | Min. | at Det. | at Ten. | KC | at Den. | GB | SD | at KC | GP | GS | DNP | INA |
| Amerson, David | | | Х | Х | Х | Х | Х | Х | Х | | | | | | | | 9 | 0 | 0 | 0 |
| | S | DFR | DFR | DFR | DFR | DFR | DFR | DFR | S | | | | | | | | 2 | 2 | 0 | 0 |
| | NOR | NOR | X | CB | CB | CB | CB | CB | X | | | | | | | | 7 | 5 | 0 | 0 |
| Armstrong, Ray-Ray (Asante, Larry) | | OLB X | X | X | X | <u>Х</u> Х | X S | X S | X X | | | | | | | | <u>9</u> 9 | 2 | 0 | 0 0 |
| | PS | PS | NOR | NOR | NOR | NOR | NOR | NOR | NOR | | | | | | | | 0 | 0 | 0 | 0 |
| | | X | X | X | INA | INA | X | DT | X | | | | | | | | 7 | 1 | 0 | 2 |
| Ball, Neiron | Х | Х | Х | Х | OLB | OLB | INA | INA | INA | | | | | | | | 6 | 2 | 0 | 3 |
| | | Х | Х | Х | Х | OL | Х | Х | Х | | | | | | | | 9 | 1 | 0 | 0 |
| | | PS | PS | PS | PS | PS | PS | PS | PS | | | | | | | | 0 | 0 | 0 | 0 |
| | | X | X | X | X | X NOR | X | X | | | | | | | | | <u>9</u> 0 | <u>1</u> 0 | 0 | 0 |
| | | NOR QB | NOR QB | NOR QB | NOR QB | QB | NOR QB | NOR QB | NOR QB | | | | | | | | 9 | 9 | 0 | 0 |
| | | CB | S | S | S | S | X | INA | CB | | | | | | | | 8 | 7 | 0 | 1 |
| | | PS | PS | PS | PS | PS | PS | PS | PS | | | | | | | | 0 | 0 | 0 | 0 |
| | IR | IR | IR | NOR | NOR | NOR | NOR | NOR | NOR | | | | | | | | 0 | 0 | 0 | 0 |
| | | Х | Х | Х | Х | Х | Х | Х | Х | | | | | | | | 9 | 0 | 0 | 0 |
| | | WR | WR | WR | WR | X | WR | WR | WR | | | | | | | | 9 | 8 | 0 | 0 |
| | | WR | WR IR | WR | WR | X IR | WR | WR | WR IR | | | | | | | | <u>9</u> 0 | <u>8</u> 0 | 0 | 0 |
| | I <u>R</u> PS | IR PS | PS | IR PS | IR PS | PS | IR PS | IR PS | PS | | | | | | | | 0 | 0 | 0 | 0 0 |
| | | X | X | X | NT | DE | DE | DE | DE | | | | | | | | 9 | 5 | 0 | 0 |
| | | INA | INA | X | INA | INA | X | X | NT | | | | | | | | 5 | 2 | 0 | 4 |
| | | INA | INA | INA | INA | INA | INA | INA | DNP | | | | | | | | 0 | 0 | 1 | 8 |
| Gilbert, Garrett F | PS | PS | PS | PS | PS | PS | PS | PS | PS | | | | | | | | 0 | 0 | 0 | 0 |
| | | IR | IR | IR | IR | IR | IR | IR | IR | | | | | | | | 0 | 0 | 0 | 0 |
| | PS CB | PS CB | PS CB | PS CB | PS CB | X CB | NOR CB | PS CB | PS CB | | | | | | | | <u>1</u> 9 | 0 | 0 | 0 |
| | | X | X | INA | X | X | X | X | X | | | | | | | | 8 | <u>9</u> 0 | 0 | <u>0</u> 1 |
| | | X | X | X | X | X | X | INA | INA | | | | | | | | 6 | 0 | 0 | 3 |
| | | X | X | X | X | X | X | X | WR | | | | | | | | 9 | 1 | 0 | 0 |
| | INA | PS | PS | PS | PS | PS | PS | PS | INA | | | | | | | | 0 | 0 | 0 | 2 |
| | RT | RT | RT | RT | RT | RT | RT | RT | RT | | | | | | | | 9 | 9 | 0 | 0 |
| | | C | C | C | C | C | C | C | INA | | | | | | | | 8 | 8 | 0 | |
| | | LG | LG | LG | LG | LG | LG | LG | LG | | | | | | | | 9 | 9 | 0 | 0 |
| | | XX | XX | X INA | X INA | XX | <u>Х</u> Х | X | XX | | | | | | | | 9 7 | 0 | 0 | <u>0</u> 2 |
| | | X | X | X | X | X | X | X | X | | | | | | | | 9 | 0 | 0 | 0 |
| | | NOR | NOR | NOR | NOR | NOR | NOR | NOR | NOR | | | | | | | | 0 | 0 | 0 | 0 |
| Lambert, Keenan | | Х | Х | Х | Х | PS | PSI | PSI | PSI | | | | | | | | 5 | 0 | 0 | 0 |
| | | MLB | MLB | MLB | Х | Х | MLB | Х | MLB | | | | | | | | 9 | 6 | 0 | 0 |
| | DE | DE | DE | DE | DE | DE | DE | DE | DE | | | | | | | | 9 | 9 | 0 | 0 |
| | | INA | INA X | INA | X NOR | <u>Х</u> Х | <u>Х</u> Х | X S | XX | | | | | | | | 5 7 | 0 2 | 0 | 4 |
| | | S INA | INA | X INA | INA | INA | INA | INA | INA | | | | | | | | 0 | 0 | 0 | 0 9 |
| | INA | INA | INA | X | INA | INA | INA | INA | INA | | | | | | | | 1 | 0 | 0 | 8 |
| | PS | DNP | PS | PS | X | NOR | PS | X | PS | | | | | | | | 2 | 0 | 1 | 0 |
| | | Х | NT | NT | Х | NT | NT | Х | Х | | | | | | | | 9 | 4 | 0 | 0 |
| McGill, Keith | | Х | Х | INA | Х | Х | Х | Х | Х | | | | | | | | 8 | 0 | 0 | 1 |
| | X | DNP | DNP | DNP | DNP | DNP | DNP | DNP | DNP | | | | | | | | 1 | 0 | 8 | 0 |
| | IR RB | IR RB | IR RB | NOR RB | NOR RB | NOR RB | NOR RB | NOR RB | NOR RB | | | | | | | | 0 | 0 | 0 | 0 |
| <i>p</i> | | NOR | PS | PS | PS | PS | PS | PS | PS | | | | | | | | 0 | 0 | 0 | 0 |
| | | INA | INA | X | X | FB | X | X | X | | | | | | | | 7 | 1 | 0 | 2 |
| | PS | PS | PS | PS | PS | PS | PS | PS | PS | | | | | | | | 0 | 0 | 0 | 0 |
| | | LT | LT | LT | LT | LT | LT | LT | LT | | | | | | | | 9 | 9 | 0 | 0 |
| | | NOR | NOR | NOR | NOR | INA | INA | NOR | NOR | | | | | | | | 0 | 0 | 0 | 2 |
| | | FB | FB | FB | FB | X | X | X | XX | | | | | | | | <u>9</u> 9 | <u>5</u> 0 | 0 | 0 0 |
| | | <u>х</u> х | X | X | XX | <u>Х</u> Х | X | X WR | X | | | | | | | | 9 | 1 | 0 | 0 |
| | | NOR | NOR | NOR | NOR | NOR | NOR | NOR | NOR | | | | | | | | 0 | 0 | 0 | 0 |
| | | NOR | NOR | NOR | NOR | NOR | NOR | NOR | NOR | | | | | | | | 0 | 0 | 0 | 0 |
| Smith, Aldon | Х | Х | OLB | OLB | OLB | OLB | OLB | OLB | OLB | | | | | | | | 9 | 7 | 0 | 0 |
| | | TE | TE | TE | TE | TE | TE | TE | TE | | | | | | | | 9 | 9 | 0 | 0 |
| | | OLB | OLB | OLB | MLB | MLB | OLB | MLB | OLB | | | | | | | | 9 | 9 | 0 | 0 |
| | X NOR | INA NOR | INA NOR | DNP NOR | INA NOR | INA NOR | INA NOR | INA X | INA NOR | | | | | | | | 1 | 0 | 1 0 | <u>7</u> |
| | | X | CB | X | X | X | X | CB | X | | | | | | | | 9 | 2 | 0 | 0 |
| | | NOR | NOR | NOR | NOR | NOR | X | X | X | | | | | | | | 3 | 0 | 0 | 0 |
| | | DE | DE | DE | DE | IR | IR | IR | IR | | | | | | | | 5 | 5 | 0 | 0 |
| Valles, Max F | PS | PS | PS | PS | PS | PS | PS | PS | PS | | | | | | | | 0 | 0 | 0 | 0 |
| | | X | X | X | X | TE | TE | X | X | | | | | | | | 9 | 2 | 0 | 0 |
| | | IR | IR | IR | IR | IR | IR | IR | IR | | | | | | | | 0 | 0 | 0 | 0 |
| | | RG | RG | RG | RG | RG | RG | RG | RG DT | | | | | | | | <u>9</u> 9 | 9 8 | 0 | 0 |
| | | DT NT | DT X | DT INA | DT X | DT X | DT INA | X NOR | NOR | | | | | | | | 4 | <u>8</u> 1 | 0 | 0 |
| | | S | S | S | S | S | S | S | S | | | | | | | | 9 | 9 | 0 | 0 |

X=substituted; IR=reserve/injured list; DFR=reserve/injured - designated for return list; PUP=reserve/physically unable to perform list; NOR=not on roster; PS=practice squad; SUS=reserve/ suspended list; PSI=practice squad/injured

| RAIDER | | OW THE R | RAIDERS WE | RE BUILT |
|---------------------|---------------|---|--|--|
| <u>Year</u> 2015 | Record 4-5 | Draftees (20) WR Amari Cooper (1) DE Mario Edwards Jr. (2) TE Clive Walford (3) G/C Jon Feliciano (4) LB Ben Heeney (5a) LB Neiron Ball (5b) CB Dexter McDonald (7c) | Free Agents (29) LB Lorenzo Alexander S Nate Allen (UFA - Phi.) WR Michael Crabtree (UFA - SF) RB Roy Helu, Jr. (UFA - Was.) TE Gabe Holmes C Rodney Hudson (UFA - Was.) LB Curtis Lofton S Taylor Mays LB Aldon Smith TE Lee Smith (UFA - Buf.) LB Malcolm Smith (UFA - Sea.) LB Korey Toomer G/T J'Marcus Webb DT Dan Williams (UFA - Ari.) | <u>Trades/Waivers (4)</u> CB David Amerson (W - Was.) |
| 2014 | 3-13 | DE Khalil Mack (1) QB Derek Carr (2) G Gabe Jackson (3) DT Justin Ellis (4a) CB Keith McGill (4b) CB TJ Carrie (7a) | S Larry Asante DL Denico Autry T Austin Howard (UFA - NYJ) T Donald Penn WR Seth Roberts CB Neiko Thorpe | LB Ray-Ray Armstrong (W - StL.) DE Benson Mayowa (W - Sea.) |
| 2013 | 4-12 | CB DJ Hayden (1) RB Latavius Murray (6b) TE Mychal Rivera (6c) DT Stacy McGee (6d) | T/G Matt McCants QB Matt McGloin S Charles Woodson | WR Andre Holmes (W - NE) |
| 2012 | 4-12 | C/G Tony Bergstrom (3) | P Marquette King FB/RB Jamize Olawale WR Rod Streater | |
| _2011 | 8-8 | RB Taiwan Jones (4b) | | |
| _2009 | 5-11 | | T/G Khalif Barnes (UFA - Jac.) | |
| 2008 | 5-11 | | FB Marcel Reece | |
| 2006 | 2-14 | | LS Jon Condo | |
| 2000 | 12-4 | K Sebastian Janikowski (1) | | |
| | | | | |
| | | | | |
| | | | 4. (November 17. 2017 | |
| | | | As of November 17, 2015 | |



| Date | Player | Transaction | Date | Player | Transaction |
|----------------------|-------------------------------------|--|---------------------------|---|--|
| | RB Terrance Cobb | Signed as Reserve/Future FA | May 11 | CB Chance Casey | Waived |
| | WR Jeremy Gallon | Signed as Reserve/Future FA | May 11 | RB Terrance Cobb | Waived |
| Dec. 30, 2014 | LB Justin Jackson | Signed as Reserve/Future FA | May 11 | RB Gus Johnson | Waived |
| | DB Vernon Kearney | Signed as Reserve/Future FA | May 11 | DB Vernon Kearney | Waived |
| 1 1 | T Dan Kistler | Signed as Reserve/Future FA | May 11 | LB Braylon Mitchell | Waived |
| | G Lamar Mady WR Seth Roberts | Signed as Reserve/Future FA Signed as Reserve/Future FA | May 12 May 12 | G Mitch Bell CB Travell Dixon | Signed as FA Signed as FA |
| | DT Kona Schwenke | Signed as Reserve/Future FA | May 12 May 12 | RB Michael Dyer | Signed as FA |
| | CB Jansen Watson | Signed as Reserve/Future FA | May 12 | CB SaQwan Edwards | 5 |
| Feb. 24 | K Giorgio Tavecchio | Signed as FA | May 12 | DE Gary Wilkins | Signed as FA |
| March 3 | S Tyvon Branch | Released | May 12 | WR Austin Willis | Signed as FA |
| March 5 | DE LaMarr Woodley | Released | May 12 | WR Jeremy Gallon | Placed on Reserve/Injured List |
| March 6 | RB M. Jones-Drew | Released/Retired | May 12 | WR Austin Hill | Signed as FA Waived |
| March 6 March 6 | LB Nick Roach S Usama Young | Released/Failed Physical Released/Failed Physical | May 12 May 12 | WR M. Williams III WR Andre Debose | Signed Rookie Contract |
| March 11 | RB Roy Helu, Jr. | Signed as Unrestricted FA (Was.) | May 12 | T Anthony Morris | Signed Rookie Contract |
| March 11 | C Rodney Hudson | Signed as Unrestricted FA (KC) | May 15 | DE Max Valles | Signed Rookie Contract |
| March 11 | LB Curtis Lofton | Signed as FA | May 15 | G/C Jon Feliciano | Signed Rookie Contract |
| March 11 | TE Lee Smith | Signed as Unrestricted FA (Buf.) | May 20 | CB Chimdi Chekwa | Signed as FA |
| March 11 March 11 | LB Malcolm Smith | Signed as Unrestricted FA (Sea.) Signed as Unrestricted FA (Ari.) | May 20 May 21 | S Terrell Pinson LB Neiron Ball | Waived Signed Rookie Contract |
| March 11 March 12 | DT Dan Williams S Nate Allen | Signed as Unrestricted FA (Ari.) | May 21 May 26 | | Signed Rookie Contract |
| March 13 | P Steven Clark | Signed as FA | May 27 | LB Horace Miller | Signed as FA |
| March 13 | CB James Dockery | Signed as Unrestricted FA (Car.) | May 27 | WR M. Williams III | Re-signed as FA |
| March 13 | | Signed as Unrestricted FA (Min.) | May 27 | CB Travell Dixon | Waived |
| March 16 | QB Matt Schaub | Released | <u>May 27</u> | WR Austin Hill | Waived |
| March 17 | RB Trent Richardson | | June 3 | WR/RS T. Holliday | Signed as FA |
| March 30 March 31 | DL C.J. Wilson DL Antonio Smith | Re-signed as FA Released | June 3 June 4 | WR Andre Debose WR Andre Debose | Waived/Injured Placed on Reserve/Injured List |
| April 2 | T J'Marcus Webb | Signed as FA | June 4 | LB Miles Burris | Waived |
| April 8 | S Larry Asante | Re-signed as Restricted FA | June 4 | LB Jacoby Hale | Waived/Injured |
| April 8 | WR Andre Holmes | Re-signed as Restricted FA | June 4 | TE Scott Simonson | Waived |
| April 8 | P Marquette King | Re-signed as Restricted FA | June 4 | WR Kris Durham | Signed as FA |
| April 8 April 8 | S Brandian Ross WR Rod Streater | Re-signed as Restricted FA Re-signed as Restricted FA | June 4 June 5 | LB Chase Williams LB Jacoby Hale | Signed as FA Placed on Reserve/Injured List |
| April 8 | DE Denico Autry | Re-signed as Exclusive Rights FA | June 16 | TE Clive Walford | Signed Rookie Contract |
| April 8 | TE Brian Leonhardt | Re-signed as Exclusive Rights FA | June 17 | WR Jeremy Gallon | Waived |
| April 8 | T Matt McCants | Re-signed as Exclusive Rights FA | June 19 | LB Jacoby Hale | Waived |
| April 8 | FB/RB J. Olawale | Re-signed as Exclusive Rights FA | <u>June 19</u> | | Signed Rookie Contract |
| April 8 | CB Neiko Thorpe | Re-signed as Exclusive Rights FA | July 27 | LB Sio Moore | Placed on Active/PUP |
| April 13 May 5 | LB Bojay Filimoeatu | Signed as Unrestricted FA (SF) Waived | July 31 July 31 | WR Rod Streater | Placed on Active/NFI Placed on Active/NFI |
| May 5 May 5 | LB Justin Jackson | Waived | July 31 | WR/RS T. Holliday | Placed on Active/PUP |
| May 5 | DT Kona Schwenke | Waived | July 31 | DT Stacy McGee | Placed on Active/PUP |
| May 5 | CB Jansen Watson | Waived | Aug. 1 | LB Sio Moore | Passed Physical |
| May 5 | TE Nick Kasa | Waived/Failed Physical | Aug. 3 | WR/RS T. Holliday | Passed Physical |
| May 5 | LB Miles Burris | Waived/Injured | Aug. 6 | RB Trent Richardson | |
| May 5 May 5 | G Kevin Boothe WR James Jones | Released Released | Aug. 16 Aug. 18 | WR Rod Streater WR Devon Wylie | Passed Physical Signed as FA |
| May 6 | LB Miles Burris | Placed on Reserve/Injured List | Aug. 18 | WR Austin Willis | Waived |
| May 7 | WR Amari Cooper | Signed Rookie Contract | Aug. 26 | S Taylor Mays | Signed as FA |
| May 8 | CB Rob Daniel | Signed as FA | Aug. 26 | LB Chase Williams | Waived/Injured |
| May 8 | T/G Q. Eatmon | Signed as FA | Aug. 27 | LB Chase Williams | Placed on Reserve/Injured List |
| May 8 | QB Cody Fajardo | Signed as FA | Aug. 28 | T/G Q. Eatmon | Waived |
| May 8 May 8 | LB Jacoby Hale S Jimmy Hall | Signed as FA Signed as FA | <u>Aug. 29</u> Sept. 1 | <u>S Jonathan Dowling</u> P Steven Clark | Waived |
| May 8 | WR Josh Harper | Signed as FA | Sept. 1 Sept. 1 | CB Rob Daniel | Waived |
| May 8 | TE Gabe Holmes | Signed as FA | Sept. 1 | QB Cody Fajardo | Waived |
| May 8 | RB Gus Johnson | Signed as FA | Sept. 1 | WR Josh Harper | Waived |
| May 8 | S Tevin McDonald | Signed as FA | Sept. 1 | G Lamar Mady | Waived |
| May 8 | LB Braylon Mitchell | Signed as FA | Sept. 1 | RB Trent Richardson | |
| May 8 | DT Leon Orr | Signed as FA | Sept. 1 | WR K. Thompkins | Waived |
| May 8 May 8 | S Terrell Pinson LB Josh Shirley | Signed as FA Signed as FA | Sept. 1 Sept. 1 | WR M. Williams III CB James Dockery | Waived Released |
| May 8 | WR M. Williams III | Signed as FA | Sept. 1 | CB Ras-I Dowling | Released |
| May 11 | WR Jeremy Gallon | Waived/Injured | Sept. 1 | WR/RS T. Holliday | Released |
| | , | • | | , | |



| Date | <u>Player</u> | Transaction |
|----------------------|--------------------------------------|---|
| Sept. 1 | S Jimmy Hall | Waived/Injured |
| Sept. 1 | T Menelik Watson | Placed on Reserve/Injured List |
| Sept. 2 | LB L. Alexander | Signed as FA |
| Sept. 2 | LB Horace Miller | Waived |
| Sept. 2 | S Jimmy Hall LB Chase Williams | Placed on Reserve/Injured List Waived |
| Sept. 2 Sept. 4 | LB Sio Moore | Traded to Indianapolis |
| Sept. 5 | RB G. Atkinson III | Waived |
| Sept. 5 | G Mitch Bell | Waived |
| Sept. 5 | RB Michael Dyer | Waived |
| Sept. 5 | LB Spencer Hadley | Waived |
| Sept. 5 Sept. 5 | DE Shelby Harris T Dan Kistler | Waived Waived |
| Sept. 5 | TE Brian Leonhardt | Waived |
| Sept. 5 | DT Ricky Lumpkin | Waived |
| Sept. 5 | S Tevin McDonald | Waived |
| Sept. 5 | DT Leon Orr | Waived |
| Sept. 5 | LB Josh Shirley | Waived |
| Sept. 5 Sept. 5 | K Giorgio Tavecchio DE Max Valles | Waived Waived |
| Sept. 5 | DE Gary Wilkins | Waived |
| Sept. 5 | WR Devon Wylie | Waived |
| Sept. 5 | WR Kris Durham | Released |
| Sept. 5 | S Taylor Mays | Released |
| Sept. 5 | QB Christian Ponder | |
| Sept. 5 | DL C.J. Wilson | Released |
| Sept. 5 Sept. 5 | T Anthony Morris S Brandian Ross | Waived/Injured Placed on Reserve/Injured List |
| Sept. 6 | S Keenan Lambert | Claimed via Waivers (Sea.) |
| Sept. 6 | CB SaQwan Edwards | |
| Sept. 7 | DE Lavar Edwards | Claimed via Waivers (Dal.) |
| Sept. 7 | CB Chimdi Chekwa | Placed on Reserve/Injured List |
| Sept. 7 | RB G. Atkinson III | Signed to Practice Squad |
| Sept. 7 Sept. 7 | G Mitch Bell CB SaQwan Edwards | Signed to Practice Squad Signed to Practice Squad |
| Sept. 7 | QB Garrett Gilbert | Signed to Practice Squad |
| Sept. 7 | DE Shelby Harris | Signed to Practice Squad |
| Sept. 7 | T Dan Kistler | Signed to Practice Squad |
| Sept. 7 | S Tevin McDonald | Signed to Practice Squad |
| Sept. 7 | DT Leon Orr | Signed to Practice Squad |
| Sept. 7 Sept. 7 | LB Josh Shirley DE Max Valles | Signed to Practice Squad Signed to Practice Squad |
| Sept. 11 | LB Aldon Smith | Signed as FA |
| Sept. 11 | DE Lavar Edwards | Waived |
| Sept. 14 | S Brandian Ross | Released |
| Sept. 15 | S Taylor Mays | Re-signed as FA |
| Sept. 15 | DL C.J. Wilson TE Gabe Holmes | Re-signed as FA Waived |
| Sept. 15 Sept. 15 | S Nate Allen | Placed on Reserve/Injured - |
| 00000 | | Designated for Return List |
| Sept. 16 | WR Brice Butler | Traded to Dallas |
| Sept. 16 | WR DeAndre Carter | Signed to Practice Squad |
| Sept. 16 | LB Josh Shirley | Released from Practice Squad |
| Sept. 17 | TE Gabe Holmes T Dan Kistler | Signed to Practice Squad |
| Sept. 17 Sept. 19 | S Tevin McDonald | Released from Practice Squad Signed to Active Roster |
| Sept. 22 | CB David Amerson | Claimed via Waivers (Was.) |
| Sept. 22 | S Tevin McDonald | Waived |
| Sept. 22 | RB G. Atkinson III | Released from Practice Squad |
| Sept. 22 | RB Rajion Neal | Signed to Practice Squad |
| Sept. 24 Sept. 28 | S Tevin McDonald CB Chimdi Chekwa | Signed to Practice Squad Released |
| Sept. 28 | T Anthony Morris | Waived |
| Oct. 10 | S Tevin McDonald | Signed to Active Roster |
| Oct. 10 | S Taylor Mays | Released |
| Oct. 15 | S Keenan Lambert | Waived |

| Date | Player | Transaction |
|----------------|-------------------|---|
| Oct. 17 | WR Walt Powell | Signed as FA |
| Oct. 17 | S Keenan Lambert | Signed to Practice Squad |
| Oct. 20 | S Taylor Mays | Re-signed as FA |
| Oct. 20 | DE Justin Tuck | Placed on Reserve/Injured List |
| Oct. 24 | DE Shelby Harris | Signed to Active Roster |
| Oct. 24 | S Tevin McDonald | Waived |
| Oct. 27 | LB Korey Toomer | Signed to Practice Squad |
| Oct. 27 | S Tevin McDonald | Signed to Practice Squad |
| Oct. 27 | S Keenan Lambert | Placed on Practice Squad/ Injured List |
| Oct. 27 | S Nate Allen | Returned to Practice |
| Oct. 31 | LB Korey Toomer | Signed to Active Roster |
| <u>Oct. 31</u> | DE Shelby Harris | Waived |
| Nov. 3 | WR Walt Powell | Waived |
| Nov. 3 | DE Shelby Harris | Signed to Practice Squad |
| Nov. 4 | WR Marcus Thigpen | Signed as FA |
| Nov. 7 | S Tevin McDonald | Signed to Active Roster |
| Nov. 7 | DL C.J. Wilson | Released |
| Nov. 12 | S Tevin McDonald | Waived |
| Nov. 13 | TE Gabe Holmes | Signed to Active Roster |
| Nov. 14 | S Nate Allen | Activated from IR-DFR |
| Nov. 14 | WR Marcus Thigpen | Waived |
| Nov. 14 | S Tevin McDonald | Signed to Practice Squad |

<u>By Player</u>

Alexander, Lorenzo - LB

• Signed as FA (9/2) Allen, Nate - S

- Signed as Unrestricted FA (Phi.) (3/12)
 - Placed on Reserve/Injured Designated for Return List (9/15)
- Returned to Practice (10/27)
- Activated from Reserve/Injured Designated for Return List (11/14) Amerson, David - CB
- Claimed via Waivers (Was.) (9/22)
- Asante, Larry S
- Re-signed as Restricted FA (4/8)
- Atkinson III, George RB
- Waived (9/5)
- Signed to Practice Squad (9/7)
 Beleased from Practice Squad (9)
 - Released from Practice Squad (9/22)
- Autry, Denico DE
- Re-signed as Exclusive Rights FA (4/8)
- Ball, Neiron LB
- Signed Rookie Contract (5/21)
- Bell, Mitch G
- Signed as FA (5/12)
- Waived (9/5)
- Signed to Practice Squad (9/7)
- Boothe, Kevin G • Released (5/5)
- Branch, Tyvon S
- Released (3/3)
- Burris, Miles LB
- Waived/Injured (5/5)
- Placed on Reserve/Injured List (5/6)
- Waived (6/4)
- Butler, Brice WR
- Traded to Dallas (9/16)
- Carter, DeAndre WR
- Signed to Practice Squad (9/16)
- Casey, Chance CB Waived (5/11)
- Waived (5/11)



| Chekwa, Chimdi - CB | Hale, Jacoby - LB |
|--|--|
| • Signed as FA (5/20) | Signed as FA (5/8) |
| Placed on Reserve/Injured List (9/7) | Waived/Injured (6/4) |
| Released (9/28) | Placed on Reserve/Injured List (6/5) |
| Clark, Steven - P | • Waived (6/19) |
| • Signed as FA (3/13) | Hall, Jimmy - S |
| • Waived (9/1) | • Signed as FA (5/8) |
| Cobb, Terrance - RB | Waived/Injured (9/1) |
| • Signed as Reserve/Future FA (12/30/14) | Placed on Reserve/Injured List (9/2) |
| • Waived (5/11) | Harper, Josh - WR • Signed as EA (5/8) |
| Cooper, Amari - WR Signed Rookie Contract (5/7) | Signed as FA (5/8) Waived (9/1) |
| Crabtree, Michael - WR | Harris, Shelby - DE |
| Signed as Unrestricted FA (SF) (4/13) | • Waived (9/5) |
| Daniel, Rob - CB | Signed to Practice Squad (9/7) |
| • Signed as FA (5/8) | • Signed to Active Roster (10/24) |
| • Waived (9/1) | • Waived (10/31) |
| Debose, Andre - WR | Signed to Practice Squad (11/3) |
| Signed Rookie Contract (5/12) | Helu, Jr., Roy - RB |
| Waived/Injured (6/3) | • Signed as Unrestricted FA (Was.) (3/11) |
| Placed on Reserve/Injured List (6/4) | Hill, Austin - WR |
| Dixon, Travell - CB Signed as FA (5/12) | Signed as FA (5/12) Waived (5/27) |
| Signed as FA (5/12) Waived (5/27) | Holliday, Trindon - WR/RS |
| Dockery, James - CB | Signed as FA (6/3) |
| Signed as Unrestricted FA (Car.) (3/13) | Placed on Active/Physically Unable to Perform list (7/31) |
| Released (9/1) | Passed Physical (8/3) |
| Dowling, Jonathan - S | Released (9/1) |
| • Waived (8/29) | Holmes, Andre - WR |
| Dowling, Ras-I - S | Re-signed as Restricted FA (4/8) |
| Released (9/1) | Holmes, Gabe - TE |
| Durham, Kris - WR | • Signed as FA (5/8) |
| • Signed as FA (6/4) | Waived (9/15) Ginned to Drastice Crued (0/17) |
| Released (9/5) Dyer, Michael - RB | Signed to Practice Squad (9/17) Signed to Active Roster (11/13) |
| Signed as FA (5/12) | Signed to Active Roster (11/13) Hudson, Rodney - C |
| Waived (9/5) | Signed as Unrestricted FA (KC) (3/11) |
| Eatmon, Quinterrius - T/G | Jackson, Justin - LB |
| Signed as FA (5/8) | Signed as Reserve/Future FA (12/30/14) |
| • Waived (8/28) | • Waived (5/5) |
| Edwards, Lavar - DE | Johnson, Gus - RB |
| Claimed via Waivers (Sea.) (9/7) | • Signed as FA (5/8) |
| • Waived (9/11) | • Waived (5/11) |
| Edwards, SaQwan - CB | Jones, James - WR |
| Signed as FA (5/12) Waived (9/6) | Released (5/5) Jones-Drew, Maurice - RB |
| Signed to Practice Squad (9/7) | Released/Retired (3/6) |
| Edwards Jr., Mario - DE | Kasa, Nick - TE |
| Signed Rookie Contract (6/19) | Waived/Failed Physical (5/5) |
| Fajardo, Cody - QB | Kearney, Vernon - DB |
| Signed as FA (5/8) | Signed as Reserve/Future FA (12/30/14) |
| Waived (9/1) | • Waived (5/11) |
| Feliciano, Jon - G/C | King, Marquette - P |
| Signed Rookie Contract (5/15) | Re-signed as Restricted FA (4/8) Kistlan Dan - T |
| Filimoeatu, Bojay - LB | Kistler, Dan - T |
| Waived (5/5) Gallon, Jeremy - WR | Signed as Reserve/Future FA (12/30/14) Waived (9/5) |
| Signed as Reserve/Future FA (12/30/14) | Signed to Practice Squad (9/7) |
| Waived/Injured (5/11) | Released from Practice Squad (9/17) |
| Placed on Reserve/Injured List (5/12) | Lambert, Keenan - S |
| • Waived (6/17) | Claimed via Waivers (Sea.) (9/6) |
| Gilbert, Garrett - QB | • Waived (10/15) |
| Signed to Practice Squad (9/7) | Signed to Practice Squad (10/17) |
| Hadley, Spencer - LB | Placed on Practice Squad/Injured List (10/27) |
| • Waived (9/5) | Leonhardt, Brian - TE |
| | Re-signed as Exclusive Rights FA (4/8) |
| | • Waived (9/5) |



| _ofton, Curtis - LB | Richardson Trent - PR |
|---|---|
| • Signed as FA (3/11) | Richardson, Trent - RB Signed as FA (3/17) |
| Lumpkin, Ricky - DT | Placed on Actve/Non-Football Illness list (7/31 |
| Waived (9/5) | Passed Physical (8/6) |
| Mady, Lamar - G | Waived (9/1) |
| Signed as Reserve/Future FA (12/30/14) | Roach, Nick - LB |
| • Waived (9/1) | Released/Failed Physical (3/6) |
| Mays, Taylor - S | Roberts, Seth - WR |
| Signed as FA (8/26) | Signed as Reserve/Future FA (12/30/14) |
| • Released (9/5) | Ross, Brandian - S |
| • Re-signed as FA (9/15) | Re-signed as Restricted FA (4/8) |
| Released (10/10) | Placed on Reserve/Injured List (9/5) |
| Re-signed as FA (10/20) | Released (9/14) |
| AcCants, Matt - T | Schaub, Matt - QB |
| Re-signed as Exclusive Rights FA (4/8) | Released (3/16) |
| McDonald, Dexter - CB | Schwenke, Kona - DT |
| Signed Rookie Contract (5/26) | Signed as Reserve/Future FA (12/30/14) |
| McDonald, Tevin - S | Waived (5/5) |
| Signed as FA (5/8) | Shirley, Josh - LB |
| • Waived (9/5) | Signed as FA (5/8) |
| Signed to Practice Squad (9/7) | Waived (9/5) |
| Signed to Active Roster (9/19) | Signed to Practice Squad (9/7) |
| Waived (9/22) | Released from Practice Squad (9/16) |
| Signed to Practice Squad (9/24) | Simonson, Scott - TE |
| Signed to Active Roser (10/10) | Waived (6/4) |
| Waived (10/24) | |
| Waived (10/24) Signed to Practice Squad (10/27) | Smith, Aldon - LB • Signed as FA (9/11) |
| | |
| Signed to Active Roser (11/3) Waired (11/12) | Smith, Antonio - DL |
| Waived (11/12) Signed to Prostice Squad (11/17) | Released (3/31) |
| Signed to Practice Squad (11/14) | Smith, Lee - TE |
| McGee, Stacy - DT | • Signed as Unrestricted FA (Buf.) (3/11) |
| Placed on Active/Physically Unable to Perform list (7/31) | Smith, Malcolm - LB |
| Miller, Horace - LB | • Signed as Unrestricted FA (Sea.) (3/11) |
| Signed as FA (5/27) | Streater, Rod - WR |
| • Waived (9/2) | Re-signed as Restricted FA (4/8) |
| Mitchell, Braylon - LB | Placed on Actve/Non-Football Illness list (7/31 Deceed Drugger (8/1/) |
| Signed as FA (5/8) Wained (5/11) | Passed Physical (8/16) |
| Waived (5/11) | Tavecchio, Giorgio - K |
| Moore, Sio - LB | • Signed as FA (2/24) |
| Placed on Active/Physically Unable to Perform list (7/27) | • Waived (9/5) |
| Passed Physical (8/1) Traded to Indiananalia (8/4) | Thigpen, Marcus - WR |
| Traded to Indianapolis (9/4) | • Signed as FA (11/4) |
| Morris, Anthony - T | Waived (11/14) |
| Signed Rookie Contract (5/12) | Thompkins, Kenbrell - WR |
| Waived/Injured (9/5) | Waived (9/1) |
| Placed on Reserve/Injured List (9/6) | Thorpe, Neiko - CB |
| Waived (9/28) | Re-signed as Exclusive Rights FA (4/8) |
| Neal, Rajion - RB | Toomer, Korey - LB |
| Signed to Practice Squad (9/22) | Signed to Practice Squad (10/27) |
| Dlawale, Jamize - FB/RB | Signed to Active Roster (10/31) |
| Re-signed as Exclusive Rights FA (4/8) | Tuck, Justin - DE |
| Drr, Leon - DT | Placed on Reserve/Injured List (10/20) |
| • Signed as FA (5/8) | Valles, Max - DE |
| Waived (9/5) | Signed Rookie Contract (5/15) |
| Signed to Practice Squad (9/7) | • Waived (9/5) |
| Pinson, Terrell - S | Signed to Practice Squad (9/7) |
| • Signed as FA (5/8) | Walford, Clive - TE |
| • Waived (5/20) | Signed Rookie Contract (6/16) |
| Ponder, Christian - QB | Watson, Jansen - CB |
| Signed as Unrestricted FA (Min.) (3/13) | Signed as Reserve/Future FA (12/30/14) |
| Released (9/5) | • Waived (5/5) |
| | Watson, Menelik - T |
| Powell, Walt - WR | |
| | Placed on Reserve/Injured List (9/1) |
| Powell, Walt - WR | Placed on Reserve/Injured List (9/1) Webb, J'Marcus - T |



Wilkins, Gary - DE

- Signed as FA (5/12)
- Waived (9/5)

Williams, Chase - LB

- Signed as FA (6/4)
- Waived/Injured (8/26)
- Placed on Reserve/Injured List (8/27)
- Waived (9/2)
- Williams, Dan DT

• Signed as Unrestricted FA (Ari.) (3/11)

- Williams III, Milton WR
- Signed as FA (5/8)
- Waived (5/12)
- Re-signed as FA (5/27)
- Waived (9/1)

Willis, Austin - WR

- Signed as FA (5/12)
- Waived (8/18)

Wilson, C.J. - DL

- Re-signed as FA (3/30)
- Released (9/5)
- Re-signed as FA (9/15)
- Released (11/7)

Woodley, LaMarr - DE

Released (3/5)

Wylie, Devon - WR

- Signed as FA (8/18)
- Waived (9/5)

Young, Usama - S

• Released/Failed Physical (3/6)



COACHES/MISC. INFO

2015 COACHES

Jack Del Rio, Head Coach Bill Musgrave, Offensive Coordinator Ken Norton, Jr., Defensive Coordinator Brad Seely, Special Teams Coordinator Sam Anno, Defensive Assistant Todd Downing, Quarterbacks Darryl Eto, Assistant Strength and Conditioning Jethro Franklin, Defensive Line Joe Gomes, Head Strength and Conditioning Tim Holt, Assistant Offensive Line Nick Holz, Quality Control - Offense Bobby Johnson, Tight Ends Kevin Kijowski, Strength and Conditioning Assistant Wesley Miller, Strength and Conditioning Assistant Rob Moore, Wide Receivers Bernie Parmalee, Running Backs Jake Peetz, Senior Offensive Assistant Marcus Robertson, Defensive Backs **Tracy Smith**, Assistant Special Teams Travis Smith, Quality Control - Defense Sal Sunseri, Linebackers Mike Tice, Offensive Line Brent Vieselmeyer, Assistant Linebackers Rod Woodson, Assistant Defensive Backs

COACHING BREAKDOWN

| <u>Coach</u> | NFL seasons | Raiders seasons |
|----------------------------------|-------------|-----------------|
| Jack Del Rio | 19 17 | First |
| Bill Musgrave Ken Norton, Jr. | 6 | First |
| Brad Seely | 27 | First |
| Sam Anno | First | First |
| Todd Downing | 15 | First |
| Darryl Eto | First | First |
| Jethro Franklin | 10 | First |
| Joe Gomes | First | First |
| Tim Holt | 5 | First |
| Nick Holz | 4 | 4 |
| Bobby Johnson | 6 | First |
| Kevin Kijowski | First | First |
| Wesley Miller | First | First |
| Rob Moore | 2 | First |
| Bernie Parmalee | 7 | First |
| Jake Peetz | 7 | First |
| Marcus Robertson | 9 | _2 |
| Tracy Smith | 7 | First |
| Travis Smith | 4 | _4 |
| Sal Sunseri | 8 | First |
| Mike Tice | _19 | First |
| Brent Vieselmeyer | First | First |
| Rod Woodson | 2 | <u> </u> |
| Totals | 180 | 33 |

PLAYING BREAKDOWN

| <u>Coach</u> | NFL playing seasons |
|------------------|---------------------|
| Jack Del Rio | 11 |
| Bill Musgrave | 6 |
| Ken Norton, Jr. | 13 |
| Sam Anno | 7 |
| Jethro Franklin | 1 |
| Rob Moore | 12 |
| Bernie Parmalee | 9 |
| Marcus Robertson | 12 |
| Mike Tice | 14 |
| Rod Woodson | 17 |
| Totals | 102 |

ROSTER BREAKDOWN

Oldest Raider: Charles Woodson, 38 (born 10/7/76)

Youngest Raider: Amari Cooper, 21 (born 6/17/94)

Most Seasons as a Raider: Sebastian Janikowski, 16

Most NFL Seasons: Charles Woodson, 18

College with the most Raiders: Florida State (Mario Edwards Jr., Rodney Hudson and Sebastian Janikowski) and Miami (Fla.) (Ray-Ray Armstrong, Jon Feliciano and Clive Walford)

Conference with the most Raiders: SEC (8)

Tallest Raider: Austin Howard and J'Marcus Webb at 6-foot-7

Shortest Raider: DJ Hayden and Roy Helu, Jr. at 5-foot-11

Former First-Round Draft Picks: 8

- Amari Cooper (Oak., 2015)
- Michael Crabtree (SF, 2009)
- DJ Hayden (Oak., 2013)
- Sebastian Janikowski (Oak., 2000)
- Khalil Mack (Oak., 2014)
- Aldon Smith (SF, 2011)
- Dan Williams (Ari., 2010)
- Charles Woodson (Oak., 1998)

Pro Bowlers: 7

- Jon Condo (2009)
- Sebastian Janikowski (2011)
- Donald Penn (2010)
- Marcel Reece (2012-14)
- Aldon Smith (2012)
- Justin Tuck (2008, 2010)
- Charles Woodson (1998-2001, 2008-11)

100 and Up: S Charles Woodson is the senior member on the Raiders roster, having played in 247 regular season contests. **K Sebastian Janikowski** is the Raiders' all-time leader in games played with 245. Here is a look at the Raiders with at least 100 regular season games played in the NFL:

- Charles Woodson 247
 Sebastian Janikowski 245
- Sebastian Janikowski 2
 Justin Tuck 147
- Khalif Barnes 146
- Jon Condo 140
- Donald Penn 137
- Curtis Lofton 121



2015 STATISTICS

| WON 4, LOST 5 | | | | |
|--|--|---|--|--|
| 09/13 L 13-33 | | nnati | | 54,500 |
| 09/20 W 37-33 | Balti | | | 53,500 |
| 09/27 W 27-20 | | eveland | | 67,431 |
| 10/04 L 20-22 10/11 L 10-16 | | icago | | 62,409 |
| 10/11 L 10-16 10/25 W 37-29 | Denve | er In Diego | | 55,013 |
| 10/25 W 3/-29 11/01 W 34-20 | | ork Jet | ~ | 67,542 54,700 |
| 11/01 W 34-20 11/08 L 35-38 | | ttsburg. | | 65,520 |
| 11/15 L 14-30 | Minne | - | | 54,700 |
| 11/15 1 14-50 | | etroit | | 54,700 |
| 11/29 | | ennessee | | |
| 12/06 | | as City | | |
| 12/13 | at De | - | | |
| 12/20 | Green | | | |
| 12/24 | San I | | | |
| 01/03 | | insas Ci | tv | |
| | | Oak. | Opp | |
| TOTAL FIRST DOWN | S | 182 | | 208 |
| Rushing | | 43 | | 57 |
| Passing | | 121 | | 127 |
| Penalty | | 18 | | 24 |
| 3rd Down: Made | /Att | 53/119 | 53, | /130 |
| 3rd Down Pct. | | 44 | .5 | 40.8 |
| 4th Down: Made | /Att | 3/5 | - | 7/10 |
| 4th Down Pct. | | 60 | .0 | 70.0 |
| POSSESSION AVG. | | 29:38 | 30 |):22 |
| TOTAL NET YARDS | | 3368 | 3 | 3677 |
| Avg. Per Game | | 374 | .2 | 408.6 |
| Total Plays | | 566 | | 624 |
| Avg. Per Play | | 6 | .0 | 5.9 |
| NET YARDS RUSHIN | G | 921 | 1 | L038 |
| Avg. Per Game | | 102 | .3 | 115.3 |
| Total Rushes | | 207 | | 222 |
| NET YARDS PASSIN | G | 2447 | 2 | 2639 |
| Avg. Per Game | | 271 | . 9 | 293.2 |
| Sacked/Yards L | ost | 12/91 | 19, | /102 |
| Gross Yards | | 2538 | | 2741 |
| Att./Completio | | 347/226 | | /246 |
| Completion Pct | | 65 | .1 | 64.2 |
| Had Intercepte | d | 7 | | 9 |
| PUNTS/AVERAGE | | 41/44 | | 7/44.7 |
| NET PUNTING AVG. | | 41/40 | | 7/39.0 |
| PENALTIES/YARDS | | 75/611 | 58, | /543 |
| FUMBLES/BALL LOS | т | 13/8 | | 8/5 |
| TOUCHDOWNS | | 27 | | 24 |
| Rushing | | 4 | | 6 |
| Passing | | 23 | | 16 |
| Returns | | 0 | | 2 |
| * SCORE BY PERIO | DS | Q1 Q2 | Q3 Q4 | |
| | | | | OT PTS |
| TEAM | | 37 100 | 40 50 | 0 227 |
| OPPONENTS | | 42 77 | 40 50 29 93 | 0 227 0 241 |
| OPPONENTS * SCORING T | | 42 77 Pa-Rt K- | 40 50 29 93 PAT F | 0 227 0 241 TG S PTS |
| OPPONENTS * SCORING T Janikowski | 0 0 | 42 77 Pa-Rt K- 0 0 26 | 40 50 29 93 | 0 227 0 241 FG S PTS 6 0 65 |
| OPPONENTS * SCORING T Janikowski Crabtree | 00 50 | 42 77 Pa-Rt K- 0 0 26 5 0 | 40 50 29 93 PAT F | 0 227 0 241 FG S PTS L6 0 65 0 30 |
| OPPONENTS * SCORING T Janikowski Crabtree Cooper | 0 0 5 0 4 0 | 42 77 Pa-Rt K- 0 0 26 5 0 4 0 | 40 50 29 93 PAT F | 0 227 0 241 FG S PTS 6 0 65 0 30 0 24 |
| OPPONENTS * SCORING T Janikowski Crabtree Cooper A. Holmes | 0 0 5 0 4 0 4 0 | 42 77 Pa-Rt K- 0 0 26 5 0 4 0 4 0 | 40 50 29 93 PAT F | 0 227 0 241 FG S PTS 16 0 65 0 30 0 24 0 24 |
| OPPONENTS * SCORING T Janikowski Crabtree Cooper A. Holmes Murray | 0 0 5 0 4 0 4 0 3 3 | 42 77 2a-Rt K- 0 0 26 5 0 4 0 4 0 4 0 0 0 | 40 50 29 93 PAT F | 0 227 0 241 FG S PTS 16 0 65 0 30 0 24 0 24 0 24 0 18 |
| OPPONENTS * SCORING T Janikowski Crabtree Cooper A. Holmes Murray Reece | 0 0 5 0 4 0 4 0 3 3 3 0 | 42 77 a-Rt K- 0 0 26 5 0 4 0 4 0 4 0 0 0 3 0 | 40 50 29 93 PAT F | 0 227 0 241 FG S PTS 16 0 65 0 30 0 24 0 24 0 24 0 18 0 18 |
| OPPONENTS * SCORING T Janikowski Crabtree Cooper A. Holmes Murray Reece Walford | 0 0 5 0 4 0 4 0 3 3 3 0 3 0 3 0 | 42 77 2a-Rt K- 0 0 0 26 5 0 4 4 0 0 3 0 3 3 0 3 | 40 50 29 93 PAT F | 0 227 0 241 FG S PTS 16 0 65 0 30 0 24 0 24 0 18 0 18 0 18 |
| OPPONENTS * SCORING T Janikowski Crabtree Cooper A. Holmes Murray Reece Walford Roberts | 0 0 5 0 4 0 3 3 3 0 3 0 2 0 | 42 77 Pa-Rt K- 0 0 26 5 0 4 0 4 0 0 3 0 3 0 2 0 0 | 40 50 29 93 PAT F | 0 227 0 241 G S PTS 0 30 0 24 0 24 0 18 0 18 0 18 0 12 |
| OPPONENTS * SCORING T Janikowski Crabtree Cooper A. Holmes Murray Reece Walford Roberts Helu | 0 0 5 0 4 0 3 3 3 0 3 0 2 0 1 0 | 42 77 Pa-Rt K- 0 26 0 0 26 5 0 4 0 4 0 0 3 0 3 0 2 0 1 0 | 40 50 29 93 PAT F | 0 227 0 241 FG S PTS 16 0 65 0 30 0 24 0 24 0 18 0 18 0 18 0 12 0 6 |
| OPPONENTS * SCORING T Janikowski Crabtree Cooper A. Holmes Murray Reece Walford Roberts Helu Jones | 0 0 5 0 4 0 3 3 3 0 3 0 2 0 1 0 1 0 | 42 77 Pa-Rt K- 0 0 0 0 26 5 0 4 0 4 0 0 3 3 0 2 0 1 0 1 0 | 40 50 29 93 PAT F | 0 227 0 241 G S PTS 0 30 0 24 0 24 0 18 0 18 0 18 0 18 0 12 0 6 0 6 |
| OPPONENTS SCORING T Janikowski Crabtree Cooper A. Holmes Murray Reece Walford Roberts Helu Jones Olawale | 0 0 5 0 4 0 3 3 3 0 3 0 2 0 1 0 1 0 1 1 | 42 77 Pa-Rt K- 0 0 26 5 0 4 0 4 0 0 3 0 3 0 3 0 2 0 1 0 0 0 0 0 0 | 40 50 29 93 PAT P /26 13/1 | 0 227 0 241 C 3 PTS 0 65 0 30 0 24 0 24 0 18 0 18 0 18 0 18 0 12 0 6 0 6 0 6 0 6 0 6 0 6 0 6 0 6 |
| OPPONENTS SCORING SCORING T Janikowski Crabtree Cooper A. Holmes Murray Reece Walford Roberts Helu Jones Olawale TEAM 2 | 0 0 5 0 4 0 3 3 3 0 2 0 1 0 1 1 7 4 2 | 42 77 Pa-Rt K- 0 0 26 5 0 4 0 4 0 0 3 0 3 0 2 0 1 0 1 0 0 2 0 2 0 2 0 2 0 2 0 2 0 2 0 2 0 1 0 0 2 3 0 2 3 0 2 3 0 2 3 0 2 3 0 2 3 0 2 3 0 2 3 0 2 3 0 2 3 0 2 3 0 2 3 0 2 3 0 2 3 0 2 3 0 2 3 0 2 3 0 2 3 0 3 0 3 0 3 0 3 0 3 0 3 0 3 0 | 40 50 29 93 PAT 1 /26 13/1 | 0 227 0 241 3 5 PTS 6 0 65 0 30 0 24 0 18 0 18 0 18 0 18 0 18 0 12 0 6 0 6 0 6 0 6 0 6 0 6 0 6 0 6 |
| OPPONENTS * SCORING T Janikowski Crabtree Cooper A. Holmes Murray Reece Walford Roberts Helu Jones Olawale TEAM 2 OPPONENTS 2 | 0 0 5 0 4 0 3 3 3 0 2 0 1 0 1 1 7 4 2 4 6 1 | 42 77 2a-Rt K- 0 0 26 5 0 4 4 0 0 3 0 3 2 0 1 1 0 0 23 0 26 6 2 19 | 40 50 29 93 PAT 1 /26 13/1 | 0 227 0 241 C 3 PTS 0 65 0 30 0 24 0 24 0 18 0 18 0 18 0 18 0 12 0 6 0 6 0 6 0 6 0 6 0 6 0 6 0 6 |
| OPPONENTS * SCORING T Janikowski Crabtree Cooper A. Holmes Murray Reece Walford Roberts Helu Jones Olawale TEAM 2 OPPONENTS 2 2-Pt Conv: TM 0- | 0 0 5 0 4 0 3 3 3 0 2 0 1 0 1 1 1 1 4 6 1 1 , OPE | 42 77 a-Rt K- 0 0 26 5 0 4 0 4 0 0 2 3 0 2 0 1 0 1 0 2 0 1 0 3 0 26 2 19 6 2 19 3-3 3 | 40 50 29 93 PAT 1 /26 13/1 /26 13/1 /21 24/2 | 0 227 0 241 C S PTS 0 30 0 24 0 24 0 24 0 18 0 18 0 18 0 18 0 18 0 12 0 6 0 6 0 6 0 6 0 6 18 0 227 27 0 241 |
| OPPONENTS * SCORING T Janikowski Crabtree Cooper A. Holmes Murray Reece Walford Roberts Helu Jones Olawale TEAM 2 OPPONENTS 2 2-Pt Conv: TM 0- SACKS: Mack 5, A | 0 0 5 0 4 0 3 3 3 0 1 0 1 1 7 4 2 4 6 1 1, OPE . Smit | 42 77 A-Rt K- 0 0 26 5 0 4 0 4 0 4 0 3 0 3 0 2 0 1 0 1 0 0 0 3 0 2 19 3-3 ch 3.5, | 40 50 29 93 <u>PAT 1</u> /26 13/1 /21 24/2 M. Smith | 0 227 0 241 G S PTS 6 0 65 0 30 0 24 0 18 0 18 0 18 0 18 0 18 0 12 0 6 0 6 12 0 6 0 6 12 0 6 12 0 6 12 0 6 12 0 24 13 14 14 15 12 12 12 12 12 12 12 12 12 12 |
| OPPONENTS * SCORING T Janikowski Crabtree Cooper A. Holmes Murray Reece Walford Roberts Helu Jones Olawale TEAM 2 OPPONENTS 2 2-Pt Conv: TM 0- SACKS: Mack 5, A M. Edwards 1.5, | 0 0 5 0 4 0 3 3 0 3 0 2 0 1 0 1 1 7 4 2 4 6 1 1 , OPE . Smither Armstree | 42 77 | 40 50 29 93 PAT 1 /26 13/1 /21 24/2 M. Smith Autry 1 | 0 227 0 241 G S PTS 6 0 65 0 30 0 24 0 18 0 18 0 18 0 18 0 18 0 12 0 6 0 6 0 6 0 6 12 0 6 0 24 12 12 12 12 12 12 12 12 12 12 |
| OPPONENTS * SCORING T Janikowski Crabtree Cooper A. Holmes Murray Reece Walford Roberts Helu Jones Olawale TEAM 2 OPPONENTS 2 2-Pt Conv: TM 0- SACKS: Mack 5, A M. Edwards 1.5, Hayden 1, Lofton | 0 0 5 0 4 0 4 0 3 3 3 0 2 0 1 0 1 1 7 4 2 4 6 1 1 , OPH Smith Armstrix 1 , Tru | 42 77 | 40 50 29 93 PAT 1 /26 13/1 /21 24/2 M. Smith Autry 1, M 19, 00 | 0 227 0 241 G S PTS 16 0 65 0 30 0 24 0 18 0 18 0 18 0 18 0 18 0 12 0 6 0 6 0 6 0 6 0 24 12 0 4 12 0 5 12 12 12 12 12 12 12 12 12 12 |
| OPPONENTS * SCORING T Janikowski Crabtree Cooper A. Holmes Murray Reece Walford Roberts Helu Jones Olawale TEAM 2 OPPONENTS 2 2-Pt Conv: TM 0- SACKS: Mack 5, A M. Edwards 1.5, Hayden 1, Lofton FUM/LOST: Carr 3 | $\begin{array}{cccccccccccccccccccccccccccccccccccc$ | 42 77 | 40 50 29 93 PAT 1 /26 13/1 /21 24/2 M. Smith Autry 1, M 19, 01 , Murray | 0 227 0 241 G S PTS 16 0 65 0 30 0 24 0 18 0 18 0 18 0 18 0 18 0 18 0 24 0 6 0 6 0 6 0 6 0 6 0 6 27 0 241 1 3, , Ball 1, PP 12 7 2/1, |
| OPPONENTS * SCORING T Janikowski Crabtree Cooper A. Holmes Murray Reece Walford Roberts Helu Jones Olawale TEAM 2 OPPONENTS 2 2-Pt Conv: TM 0- SACKS: Mack 5, A M. Edwards 1.5, Hayden 1, Lofton | 0 0 5 0 4 0 3 3 3 0 2 0 1 0 1 0 1 0 1 0 1 0 1 0 1 0 1 1 7 4 2 4 6 1 1, OPT 1, OPT 1, Tu /2, Ju /2, Ju /2 (Ju /2, Ju)/2 (Ju)/2 (J | 42 77 23-Rt K- 0 0 26 5 0 4 0 4 0 4 0 3 0 2 0 1 0 0 2 3 0 2 0 1 0 0 2 3 0 2 0 1 0 0 2 3 0 2 0 1 0 0 2 6 2 19 3 - 3 0 2 0 1 0 0 2 6 5 1 0 2 0 1 0 0 2 6 5 1 0 2 0 1 0 0 2 6 5 0 2 0 2 0 1 1 0 0 0 0 2 0 2 0 1 1 0 0 2 0 2 0 1 1 0 0 2 0 2 0 2 0 1 1 0 0 2 0 2 0 2 0 2 0 2 0 2 0 2 0 | 40 50 29 93 <u>PAT 1</u> /26 13/1 /21 24/2 M. Smith Autry 1, M 19, OI , Murray Alexande | 0 227 0 241 G S PTS 6 0 65 0 30 0 24 0 18 0 18 0 18 0 18 0 18 0 18 0 12 0 6 0 6 16 0 227 27 0 241 1 3, , Ball 1, PP 12 7 2/1, pr 1/1, |

| * RUSHING | | No | | | Long | | |
|------------------|-----------|--------------|----------|--------|--------------|-------|---|
| Murray | | 144 | 678 | 4.7 | 54 | 3 | |
| Jones | | 14 | 70 | 5.0 | 19 | 0 | |
| Olawale | | 16 | 65 | 4.1 | 19t | 1 | |
| Carr | | 14 | 45 | 3.2 | 24 | 0 | |
| Helu | | 12 | 31 | 2.6 | 12 | 0 | |
| Reece | | 5 | 28 | 5.6 | 12 | 0 | |
| Cooper | | 2 | 4 | 2.0 | 2 | 0 | |
| TEAM | | 207 | 921 | 4.4 | 54 | 4 | |
| OPPONENTS | | 222 | 1038 | 4.7 | 80t | 6 | |
| * RECEIVII | NG | No | | Avg | Long | TD | |
| Crabtree | | 51 | 646 | 12.7 | 38t | 5 | |
| Cooper | | 50 | 732 | 14.6 | 68t | 4 | |
| Murray | | 26 | 133 | 5.1 | 14 | 0 | |
| Reece | | 21 | 203 | 9.7 | 55 | 3 | |
| Rivera | | 19 | 137 | 7.2 | 19 | 0 | |
| Roberts | | 13 | 185 | 14.2 | 36 | 2 | |
| Walford | | 10 | 112 | 11.2 | 33 | 3 | |
| L. Smith | | 9 | 46 | 5.1 | 10 | 0 | |
| A. Holmes | | 7 | 141 | 20.1 | 49t | 4 | |
| Jones | | 6 | 101 | 16.8 | 59t | 1 | |
| Olawale | | 6 | 54 | 9.0 | 14 | 0 | |
| Helu | | 6 | 37 | 6.2 | 12 | 1 | |
| Streater | | 1 | 8 | 8.0 | 8 | 0 | |
| Penn | | 1 | 3 | 3.0 | 3 | 0 | |
| TEAM | | 226 | 2538 | 11.2 | 68t | 23 | |
| OPPONENTS | | 246 | 2741 | 11.1 | 59 | 16 | |
| * INTERCE | PTIONS | No. | Yds | Avg | Long | TD | |
| Woodson | | 5 | 22 | 4.4 | 11 | 0 | |
| M. Smith | | 1 | 27 | 27.0 | 27 | 0 | |
| Amerson | LG | 1 | 1 | 1.0 | 1 | 0 | |
| Amerson | TM | 1 | 1 | 1.0 | 1 | 0 | |
| Hayden | | 1 | 1 | 1.0 | 1 | 0 | |
| Thorpe | | 1 | | -12.0 | -12 | 0 | |
| TEAM | | 9 | 39 | 4.3 | 27 | 0 | |
| OPPONENTS | | 7 | 141 | 20.1 | 74t | 1 | |
| * PUNTING | | No. Yds | Avg 1 | Net TB | In Lg | в | |
| King | | | | 0.1 4 | 17 70 | | |
| TEAM | | | 4.0 40 | | 17 70 | 0 | |
| OPPONENTS | | | | 9.0 3 | 10 67 | 0 | |
| * PUNT RE | TURNS | Ret F | | s Avg | Long | TD | |
| Carrie | | | 2 11 | | | 0 | |
| Thigpen | LG | 10 | 6 48 | | | 0 | |
| Thigpen | TM | | | 1 1.0 | | 0 | |
| Cooper | | | 0 2 | | | õ | |
| Alexander | | | | 7 | | õ | |
| TEAM | | | 4 15: | | | õ | |
| OPPONENTS | | | 7 80 | | | õ | |
| * KICKOFF | RETURNS | | Yds | Avg 1 | | TD | _ |
| Jones | | 19 | 471 | 24.8 | 41 | 0 | |
| Helu | | 4 | 85 | 21.3 | 37 | 0 | |
| Thigpen | LG | 4 | 31 | 7.8 | 15 | 0 | |
| Thigpen | TM | 1 | 2 | 2.0 | 2 | õ | |
| Reece | | 1 | 18 | 18.0 | 18 | õ | |
| L. Smith | | 1 | 8 | 8.0 | 8 | õ | |
| TEAM | | 26 | 584 | 22.5 | 41 | ŏ | |
| OPPONENTS | | 19 | 447 | 23.5 | 93t | 1 | |
| * FIELD GO | DALS | 1-19 20 | | | | | _ |
| Janikowsk | | 0/04 | | | | 2/3 | |
| TEAM | - | 0/04 | | | 1/52 1/52 | | |
| OPPONENTS | | 2/26 | | | 1/52 5/62 | · · · | |
| | · () (220 | | | | | | |
| Janikowsk: | | ,46G,48G) (| | | | | |
| | | 32G, 31G) (5 | | | | | |
| | | ,21G,37G,3 | | | | | |
| | | 2G) (40G,44 | | 3,386) | (346,3 | , 900 | |
| -111,18G) (2 | 200,380,5 | 3N,39B,34G | , | | | | |
| | | | | | | | |

| Cooper 1/1, McGloin 1/1, | Thig | pen (Tl | 4) 1/: | 1 | | | | | | | | | |
|--------------------------|------|---------|--------|------|---------|---------------|-----|-----|------|------|--------|------|--------|
| * PASSING | Att | Cmp | Yds | Cmp% | Yds/Att | \mathbf{TD} | TD% | Int | Int% | Long | Sack/I | Lost | Rating |
| Carr | 316 | 203 | 2396 | 64.2 | 2 7.58 | 21 | 6.6 | 6 | 1.9 | 68t | 10/ | 71 | 101.5 |
| McGloin | 31 | 23 | 142 | 74.2 | 2 4.58 | 2 | 6.5 | 1 | 3.2 | 14 | 2/ | 20 | 91.1 |
| TEAM | 347 | 226 | 2538 | 65.1 | L 7.31 | 23 | 6.6 | 7 | 2.0 | 68t | 12/ | 91 | 100.5 |
| OPPONENTS | 383 | 246 | 2741 | 64.2 | 2 7.16 | 16 | 4.2 | 9 | 2.3 | 59 | 19/ 1 | L02 | 89.6 |



DEFENSE/SPECIAL TEAMS STATS

FR Blk

0 0

0

3

FR

FF

| Player Malcolm Smith Charles Woodson | Total | т | | | | | | | | | | | | | | | |
|---|-------|------|-------|-------|------------|-------|------|-----|-----|----|----|------|------|--------------------------------|----------------|----------------|----------|
| Malcolm Smith | Total | 1.6 | | ES | | INTE | ERC | EPT | ION | IS | FL | JMBL | ES | | | Solo | Asst. |
| Malcolm Smith | ισιαι | Solo | Asst. | Sk. | Yds. | No. \ | /ds. | Lg. | TD | PD | FF | FR) | /ds. | Jamize Olawale | 6 | 6 4 | 0 2 |
| Charles Woodson | 82 | 55 | 27 | 3.0 | 22.0 | 1 | | 27 | 0 | 5 | 0 | 0 | 0 | Taiwan Jones Neiron Ball | 6 4 | 4 | 2 1 |
| | 61 | 42 | 19 | 0.0 | 0.0 | 5 | 22 | 11 | 0 | 8 | 0 | 0 | 0 | Ray-Ray Armstrong | 4 | 3 | 1 |
| Curtis Lofton | 55 | 36 | 19 | 1.0 | 0.0 | 0 | 0 | 0 | 0 | 0 | 0 | 1 | 0 | Andre Holmes | 4 | 2 | 2 |
| DJ Hayden | 52 | 46 | 6 | 1.0 | 5.0 | 1 | 1 | 1 | 0 | 5 | 1 | 0 | 0 | Larry Asante | 3 | 2 | 1 |
| David Amerson | 37 | 32 | 5 | 0.0 | 0.0 | 1 | 1 | 1 | 0 | 8 | 1 | 0 | 0 | Keith McGill | 2 | 2 | 0 |
| Dan Williams | 36 | 21 | 15 | 0.0 | 0.0 | 0 | 0 | 0 | 0 | 2 | 0 | 1 | 0 | Jon Condo Taylor Mays | 2 2 | 2 2 | 0 0 |
| Larry Asante | 33 | 20 | 13 | 0.0 | 0.0 | 0 | 0 | 0 | 0 | 3 | 0 | 0 | 0 | Ben Heeney | 2 | 2 | 0 |
| Neiko Thorpe | 32 | 29 | 3 | 0.0 | 0.0 | 1 | -12 | 0 | 0 | 6 | 0 | 0 | 0 | Lorenzo Alexander | 2 | 1 | 1 |
| Khalil Mack | 30 | 21 | 9 | 5.0 | 29.0 | 0 | 0 | 0 | 0 | 3 | 1 | 0 | 0 | Marcel Reece | 1 | 1 | 0 |
| Mario Edwards | 29 | 22 | 7 | 1.5 | 8.0 | 0 | 0 | 0 | 0 | 1 | 1 | 0 | 0 | Neiko Thorpe | 1 | 1 | 0 |
| Aldon Smith | 29 | 17 | 12 | 3.5 | 24.0 | 0 | 0 | 0 | 0 | 3 | 0 | 0 | 0 | Justin Tuck | 0 | 0 | 0 |
| TJ Carrie | 26 | 19 | 7 | 0.0 | 0.0 | 0 | 0 | 0 | 0 | 7 | 1 | 0 | 0 | Denico Autry Totals | <u>0</u> 39 | <u>0</u> 31 | <u> </u> |
| Ray-Ray Armstro | | 15 | 2 | 1.0 | 3.0 | 0 | 0 | 0 | 0 | 0 | 0 | 0 | 0 | TUIAIS | 37 | 31 | 0 |
| Justin Tuck | 17 | 12 | 5 | 1.0 | 2.0 | 0 | 0 | 0 | 0 | 3 | 0 | 0 | 0 | | | | |
| Stacy McGee | 17 | 11 | 6 | 0.0 | 0.0 | 0 | 0 | 0 | 0 | 1 | 0 | 1 | 0 | | | | |
| Denico Autry | 16 | 11 | 5 | 1.0 | 3.0 | 0 | 0 | 0 | 0 | 1 | 0 | 0 | 0 | | | | |
| Neiron Ball | | 4 | 5 | 1.0 | 6.0 | 0 | 0 | 0 | 0 | 1 | 0 | 0 | 0 | | | | |
| Taylor Mays | 9 | 4 | 5 | 0.0 | 0.0 | 0 | 0 | 0 | 0 | 2 | 0 | 0 | 0 | | | | |
| Justin Ellis | 7 | 5 | 2 | 0.0 | 0.0 | 0 | 0 | 0 | 0 | 0 | 0 | 0 | 0 | | | | |
| Nate Allen | 6 | 5 | 1 | 0.0 | 0.0 | 0 | 0 | 0 | 0 | 0 | 0 | 0 | 0 | | | | |
| Benson Mayowa | 6 | 4 | 2 | 0.0 | 0.0 | 0 | 0 | 0 | 0 | 0 | 0 | 0 | 0 | | | | |
| C.J. Wilson | 5 | 3 | 2 | 0.0 | 0.0 | 0 | 0 | 0 | 0 | 0 | 0 | 0 | 0 | | | | |
| Shelby Harris | 4 | 2 | 2 | 0.0 | 0.0 | 0 | 0 | 0 | 0 | 0 | 0 | 0 | 0 | | | | |
| Ben Heeney | 1 | 0 | 1 | 0.0 | 0.0 | 0 | 0 | 0 | 0 | 0 | 0 | 0 | 0 | | | | |
| Lorenzo Alexande | - | 0 | 0 | 0.0 | 0.0 | 0 | 0 | 0 | 0 | 0 | 0 | 0 | 0 | | | | |
| Keith McGill | . 0 | 0 | 0 | 0.0 | 0.0 | 0 | 0 | 0 | 0 | 0 | 0 | 0 | 0 | | | | |
| Dexter McDonald | 0 | 0 | 0 | 0.0 | 0.0 | 0 | 0 | 0 | 0 | 0 | 0 | 0 | 0 | MISCEL | | | |
| Keenan Lambert | 0 | 0 | 0 | 0.0 | 0.0 | 0 | 0 | 0 | 0 | 0 | 0 | 0 | 0 | MISCEL | LANI | 2005 1 | AUNLE |
| Tevin McDonald | 0 | 0 | 0 | 0.0 | 0.0 | 0 | 0 | 0 | 0 | 0 | 0 | 0 | 0 | Player | | Tkl | FF |
| Korey Toomer | 0 | 0 | 0 | 0.0 | 0.0 | 0 | 0 | 0 | 0 | 0 | 0 | 0 | 0 | Gabe Jackson | | 2 | 0 |
| Totals | | 436 | | 19.0 | | 9 | | 27 | 0 | | 5 | 3 | 0 | Latavius Murray | | 2 | 0 |
| | | | | | | - | • · | | • | •. | • | • | Ĩ | Mychal Rivera | | 1 | 0 |
| | | | | | | | | | | | | | | Donald Penn | | 1 | 0 0 |
| | | | | | | | | | | | | | | Rodney Hudson J'Marcus Webb | | 1 | 0 |
| | | | | | | | | | | | | | | Derek Carr | | 1 | 0 |
| | | | | | | | | | | | | | | Michael Crabtree | | 1 | 0 |
| | | | | | | | | | | | | | | Amari Cooper | | 1 | 0 |
| | | | | | | | | | | | | | | Roy Helu, Jr. | | 0 | 0 |
| | | | | | | | | | | | | | | Totals | | 11 | 0 |
| | | D | EFE | ISIVE | SC0 | RING | ; | | | | | | | | | | |
| Diever | | Int | | um | C - | fat:- | - | | | | | | | | | | |
| Player | | TD | | Ret | 5a | fetie | 5 | | | | | | | | | | |
| DEFENSIVE TOL None | JCHDO | OWNS | 5 | | | | | | | | | | | | | | |



GAME-BY-GAME STARTERS/INACTIVES

| Ŭ | . | | | | | | | berts - | | | | | | | | | |
|-------------|---------------|---------------|--------------|--------------|----------------|-------------|--------------|--------------|----------------|---------------|---------------|-------------|---------------|--------------|--------------|--------------|--|
| ., | Reece | | | | | | | | | | | | | | | | |
| RB | Murray | Murray | Murray | Murray | Murray | Murray | Murray | Murray | Murray | | | | | | | | |
| QB | Carr | Carr | Carr | Carr | Carr | Carr | Carr | Carr | Carr | | | | | | | | |
| WR | Cooper | Cooper | Cooper | Cooper | Cooper | | Cooper | Cooper | Cooper | | | | | | | | |
| ΞL | L.Smith | L.Smith | L.Smith | L.Smith | L.Smith | L.Smith | L.Smith | L.Smith | L.Smith | | | | | | | | |
| RT | Howard | Howard | Howard | Howard | Howard | Howard | Howard | Howard | Howard | | | | | | | | |
| RG | Webb | Webb | Webb | Webb | Webb | Webb | Webb | Webb | Webb | | | | | | | | |
| сı | Hudson | Hudson | Hudson | Hudson | Hudson | Hudson | Hudson | Hudson | Bergstrom | | | | | | | | |
| D L G | Jackson | Jackson | Jackson | Jackson | Jackson | Jackson | Jackson | Jackson | Jackson | | | | | | | | |
| 5 | Penn | Penn | Penn | Penn | Penn | Penn | Penn | Penn | Penn | | | | | | | | |
| WR | Crabtree | Crabtree | Crabtree | Crabtree | Crabtree | ı | Crabtree | Crabtree | Crabtree | | | | | | | | |
| | 9/13 vs. Cin. | 9/20 vs. Bal. | 9/27 at Cle. | 10/4 at Chi. | 10/11 vs. Den. | 10/25 at SD | 11/1 vs. NYJ | 11/8 at Pit. | 11/15 vs. Min. | 11/22 at Det. | 11/29 at Ten. | 12/6 vs. KC | 12/13 at Den. | 12/20 vs. GB | 12/24 vs. SD | 1/3/16 at KC | |

DEFENSF

* - On 11/8 at Pit. Taylor Mays started as the team's third safety.

INACTIVES

9/13 vs. Cin.: Butler, D. McDonald, Helu, Jr., Feliciano, McCants, G.Holmes, Mayowa 9/20 vs. Bal.: D. McDonald, Olawale, Feliciano, McCants, Ellis, Streater, Mayowa 9/27 at Cle.: D. McDonald, Olawale, Feliciano, McCants, Ellis, Streater, Mayowa 10/11 vs. Den.: D. McDonald, Jones, Feliciano, McCants, Ellis, Streater, Autry **10/25 at SD:** Powell, D. McDonald, Feliciano, McCants, Ellis, Streater, Autry **11/1 vs. NYJ:** Powell, D.McDonald, Ball, Feliciano, McCants, Streater, Wilson **11/8 at Pit.:** D.McDonald, Helu, Jr., Carrie, Ball, Feliciano, McCants, Streater 10/4 at Chi.: Jones, McGill, Heeney, Feliciano, McCants, Mayowa, Wilson

11/15 vs. Min.: D.McDonald, Helu, Jr., Ball, Hudson, McCants, Streater, G.Holmes

- 11/22 at Det.: 11/29 at Ten.:
- 12/13 at Den.: 12/20 vs. GB: 12/24 vs. SD: 12/6 vs. KC:

1/3/16 at KC:



TEAM STATS - RAIDERS

| | 9/13 vs. Cin. | | 9/20 vs. Bal. 9/27 at Cle. | 10/4 at Chi. 10/11 vs. Den. | 1/11 vs. Den. | 10/25 at SD 11/1 vs. NYJ | | 11/8 at Pit. 11/ | 11/8 at Pit. 11/15 vs. Min. 11/22 at Det. 11/29 at Ten. | 12/6vs. KC 12/13at Den. 12/20 vs. GB 12/24 vs. SD 1/3/16 at KC Totals | tals |
|-------------------|---------------|-------|----------------------------|-----------------------------|---------------|--------------------------|-------|------------------|---|---|-------|
| Score by Qtr. | | | | | | | | | | | |
| 1st Qtr. | 0 | 10 | | 0 | 0 | 10 | 7 | 7 | 0 | e e e e e e e e e e e e e e e e e e e | 37 |
| 2nd Qtr. | 0 | | 14 | 14 | 7 | 20 | 14 | 7 | 14 | 10 | 100 |
| 3rd Qtr. | 0 | | | ю | 0 | 7 | 10 | 7 | 0 | 4 | 40 |
| 4th Qtr. | 13 | 7 | 7 | e | ო | 0 | c | 14 | 0 | 2 | 50 |
| OT | 0 | | | 0 | 0 | 0 | 0 | 0 | 0 | | 0 |
| First Downs | | | | | | | | | | | |
| Total | 16 | 27 | 19 | 16 | 20 | 19 | 21 | 24 | 20 | 18 | 182 |
| Rush | 1 | 4 | 9 | r | с | 8 | 7 | 9 | 5 | 7 | 43 |
| Pass | 13 | 17 | 11 | 12 | 13 | 10 | 13 | 17 | 15 | 12 | 121 |
| Penalties | 2 | 6 | 2 | L | 4 | 1 | 1 | 1 | 0 | | 18 |
| Third Downs | | | | | | | | | | | |
| Conversions | C | 6 | | 9 | 7 | £ | 4 | 9 | 7 | | 53 |
| Attempts | 12 | 14 | 14 | 13 | 16 | 12 | 10 | 14 | 14 | 11 | 119 |
| Fourth Downs | | | | | | | | | | | |
| Conversions | 2 | | | 0 | 1 | 0 | 0 | 0 | 0 | | с с |
| Attempts | c | 0 | 0 | 0 | 2 | 0 | 0 | 0 | 0 | | 2 |
| Total Offense | | | | | | | | | | | |
| Plays | 61 | 99 | 62 | 57 | 68 | 58 | 61 | 69 | 64 | 26 | 566 |
| Yards | 246 | , | 469 | 243 | 288 | 412 | 451 | 440 | 371 | 3,36 | ,368 |
| Average | 4.0 | | 7.6 | 4.3 | 4.2 | 7.1 | 7.4 | 6.4 | 5.8 | 6. | 6.0 |
| Net Rushing | | | | | | | | | | | |
| Attempts | 16 | 19 | 30 | 22 | 25 | 26 | 25 | 25 | 19 | 20 | 207 |
| Yards | 63 | 97 | 155 | 70 | 65 | 130 | 118 | 139 | 84 | 92 | 921 |
| Touchdowns | 0 | - | 1 | 0 | 0 | - | 0 | 0 | 0 | | с |
| Net Passing | | | | | | | | | | | |
| Attempts | 43 | 46 | | 33 | 39 | 31 | 36 | 77 | 43 | 34 | 347 |
| Completions | 30 | | | 20 | 26 | 24 | 23 | 24 | 29 | 22 | 226 |
| Yards | 183 | 351 | 314 | 173 | 223 | 282 | 333 | 301 | 287 | 2,44 | 447 |
| Touchdowns | 2 | 3 | | 2 | - | ო | 4 | 4 | 2 | 2 | 23 |
| Interceptions | 1 | 1 | 0 | 1 | - | 0 | 0 | 1 | 2 | | 7 |
| Sacked | 2 | 1 | 0 | 2 | 4 | - | 0 | 0 | 2 | | 12 |
| Punts | | | | | | | | | | | |
| Number | | | | 2 | 4 | 4 | с | 7 | 6 | 7 | 41 |
| Gross Average | | | 39.3 | 48.4 | 51.8 | 38.0 | 45.0 | 39.6 | 42.8 | 44. | 44.0 |
| Net Average | 36.2 | 49.0 | | 45.0 | 50.8 | 28.0 | 41.7 | 39.3 | 40.3 | 40. | 40.1 |
| Penalties | | | | | | | | | | | |
| Number | 2 | | | 2 | 9 | 14 | 9 | ო | ω | 7 | 75 |
| Yards | 32 | 106 | 85 | 47 | 41 | 136 | 61 | 21 | 82 | 61 | 611 |
| Fumbles | | | | | | | | | | | |
| Number | 2 | 0 | - | 1 | n | 0 | 0 | 2 | 1 | | 13 |
| Lost | | | - | - | 2 | 0 | 0 | e | 0 | | ∞ |
| Two-Point Conv. | | | | | | | | | | | |
| Conversions | 0 | 0 | 0 | 0 | 0 | 0 | 0 | 0 | 0 | | 0 |
| Attempts | | | | 0 | | 0 | 0 | 0 | 0 | | - |
| Time of Posession | sion 27:28 | 29:33 | 32:29 | 26:38 | 34:09 | 30:49 | 30:38 | 27:56 | 26:59 | 29:3 | 29:38 |



TEAM STATS - OPPONENTS

| 8/16 at KC Totals | 42 77 23 93 | 208 57 127 24 53 | 7 10 624 3,677 5.9 | 222 1,038 6 383 246 2,639 17 9 | 19 37 44.7 39.0 58 543 | 8 5 3 30:22 |
|---|---|---|--|--|---|---|
| 12/24 vs. SD 1/3/16 at KC | | | | | | |
| Den. 12/20 vs. GB | | | | | | |
| 12/6 vs. KC 12/13 at Den. 12/20 vs. GB | | | | | | |
| | | | | | | |
| Min. 11/22 at Det. | 0 4 0 0 0 | 21 6 11 11 | 0 0 59 385 6.5 | 33 263 1 14 122 0 | 4 3 47.7 40.3 3 3 15 | 0 0 33:01 |
| 11/8 at Pit. 11/15 vs. Min. 11/22 at Det. 11/29 at Ten. | 3 18 17 0 | 27 9 16 2 17 | 1 2 81 7.4 | 30 195 2 413 2 413 2 1 | 1 5 41.6 41.4 5 42 | 32:04 |
| | 0 4 4 3 | 22 16 16 16 16 | 1 3 366 5.2 | 21 74 47 311 2 1 | 3 45.5 44.0 6 40 | 0 0 0 29:22 |
| 10/25 at SD 11/1 vs. NYJ | 0 3 3 0 3 3 0 0 0 0 0 0 0 0 0 0 0 0 0 0 | 28 19 10 10 10 10 10 10 10 10 10 10 10 10 10 | 0 0 80 5.2 | 21 90 58 327 327 2 | 1 5 42.2 32.2 9 86 | 1 0 2 22:11 |
| | 0 4 6 9 0 | 13 2 1 13 2 2 13 2 | 0 0 55 297 5.4 | 18 43 0 35 254 22 254 22 254 | 2 6 42.0 31.2 6 103 | 0 0 0 25:51 |
| 10/4 at Chi. 10/11 vs. Den. | 0 0 0 0 0 0 0 | 23 4 17 2 10 17 | 1 75 371 4.9 | 29 98 0 43 28 273 273 | 3 35.7 35.7 7 48 | 3 2 0 33:22 |
| 9/27 at Cle. | 0 10 0 | 21 16 3 8 16 | 1 68 355 5.2 | 14 39 49 28 316 2 2 | 5 4 52.8 51.3 6 50 | 2 1 0 27:31 |
| 9/20 vs. Bal. 9/27 at Cle. | 0 1 0 0 0 0 | 29 17 5 11 | 2 2 70 493 7.0 | 25 109 32 384 45 384 2 2 2 1 | 0 2 46.0 43.5 43.5 10 10 | 1 1 0 30:27 |
| 9/13 vs. Cin. | 7 17 0 | 22 13 2 13 2 13 | 1 65 396 6.1 | 31 127 2 34 259 259 259 259 0 | 0 5 43.8 38.4 6 6 | 0 0 32:32 |
| | Score by Atr. 1st Qtr. 2nd Qtr. 3rd Qtr. 4th Qtr. 0T <i>First Downs</i> | Trias Downs Total Rush Pass Penalties Third Downs Conversions Attempts | Fourth Downs Conversions Attempts Total Offense Plays Yards Average Net Rushing | Attempts Attempts Yards Touchdowns Net Passing Attempts Completions Yards Touchdowns Interceptions | Sacked <i>Punts</i> Number Gross Average Net Average Number Yards | Fumbles Number Lost Two-Point Conv Conversions Attempts Time of Posession |



RAIDERS SEASON HIGHS

TEAM

Statistic

Points Points in a guarter Points in a half Offensive plays Yards per play First downs Third down % Total net yards Net rushing yards Rushing attempts Rushing average Net passing yards Completions Passing attempts Completion % Time of possession Gross punting Net punting

High 37: two times 20 (second) 30 (first) 69 7.6 27 64 469 155 30 5.6 351 30; two times 46 77.4 34:09 59.0 50.8

Date/Opp.

last; 10/25 at SD 10/25 at SD 10/25 at SD 11/8 at Pit. 9/27 at Cle. 9/20 vs. Bal. 9/20 vs. Bal. 9/27 at Cle. 9/27 at Cle. 9/27 at Cle. 11/8 at Pit. 9/20 vs. Bal. last; 9/20 vs. Bal. 9/20 vs. Bal. 10/25 at SD 10/11 vs. Den. 9/20 vs. Bal. 10/11 vs. Den.

vs. Den. at SD vs. Min. vs. Min. at SD at SD

INDIVIDUAL

Statistic

| <u>Statistic</u> Points | <u>High</u> 13 |
|---|---------------------------------|
| Touchdowns | 2; three times |
| Field goals | 3; two times 3; four times |
| Field goal attempts Longest field goal | 5; iour times 52 |
| Longest FG attempt | 52 |
| Rushing attempts | 26 |
| Rushing yards | 139 |
| Rushing average | 19.0 |
| Rushing long | 54 |
| Rushing touchdowns | |
| Completions | 30 46 |
| Attempts Completion % | 40 77.4 |
| Passing yards | 351 |
| Passing touchdowns | |
| Passing long | , 68 |
| Yards per attempt | 9.8 |
| Receptions | 9 |
| Receiving yards | 134 |
| Receiving long | 68 |
| Rec. touchdowns Tackles | 2; three times 13; two times |
| Sacks | |
| Interceptions | 2 2 |
| Int. return yards | 27 |
| Kickoff returns | 6 |
| Kickoff return yards | 145 |
| Punt returns | 5 |
| Punt return yards | 50 |
| Longest punt Punts inside 20 | 70 2. two times |
| | 3; two times |

| Player Sebastian Janikowski last; Michael Crabtree last; Sebastian Janikowski last; Sebastian Janikowski Sebastian Janikowski Sebastian Janikowski Latavius Murray Latavius Murray Jamize Olawale Latavius Murray last; Jamize Olawale Derek Carr Derek Carr Michael Crabtree Amari Cooper Amari Cooper last; Michael Crabtree last; DJ Hayden Khalil Mack Charles Woodson Malcolm Smith Taiwan Jones Taiwan Jones Taiwan Jones TJ Carrie Marquette King | Date/Opp. 9/20 vs. Bal. 11/8 at Pit. 10/25 at SD 11/1 vs. NYJ 11/1 vs. NYJ 11/1 vs. NYJ 9/27 at Cle. 9/27 at Cle. 11/8 at Pit. 9/20 vs. Bal. 10/25 at SD 9/20 vs. Bal. 11/8 at Pit. 9/20 vs. Bal. 10/25 at SD 9/20 vs. Bal. 9/27 at Cle. 9/20 vs. Bal. 9/27 at Cle. 9/20 vs. Bal. 9/27 at Cle. 9/20 vs. Bal. 9/27 at Cle. 9/20 vs. Bal. 11/8 at Pit. 11/8 at Pit. 11/5 vs. Min 11/15 vs. Min 10/25 at SD 10/25 at SD 9/20 vs. Bal. |
|--|---|
| last; Marquette King | 11/8 at Pit. |



OPPONENT SEASON HIGHS

TEAM

| <u>Statistic</u> | <u>High</u> | Date/Opp. |
|---------------------|-------------|----------------|
| Points | 38 | 11/8 at Pit. |
| Points in a quarter | 23 (fourth) | 10/25 at SD |
| Points in a half | 24 (first) | 9/13 vs. Cin. |
| Offensive plays | 81 | 11/8 at Pit. |
| Yards per play | 7.4 | 11/8 at Pit. |
| First downs | 29 | 9/20 vs. Bal. |
| Third down % | 59 | 10/4 at Chi. |
| Total net yards | 597 | 11/8 at Pit. |
| Net rushing yards | 263 | 11/15 vs. Min. |
| Rushing attempts | 33 | 11/15 vs. Min. |
| Rushing average | 8.0 | 11/15 vs. Min. |
| Net passing yards | 402 | 11/8 at Pit. |
| Completions | 38 | 10/25 at SD |
| Passing attempts | 58 | 10/25 at SD |
| Completion % | 73.5 | 9/13 vs. Cin. |
| Time of possession | 33:22 | 10/4 at Chi. |
| Gross punting | 52.8 | 9/27 at Cle. |
| Net punting | 51.3 | 9/27 at Cle. |

INDIVIDUAL

| Field goal attempts5Blair Walsh11/15 vs. MinLongest field goal54Robbie Gould10/4 at Chi.Longest FG attempt54Robbie Gould10/4 at Chi.Rushing attempts27DeAngelo Williams11/15 vs. MinRushing yards203Adrian Peterson11/15 vs. MinRushing average17.0Geno Smith11/15 vs. MinRushing long80Adrian Peterson11/15 vs. MinRushing touchdowns2; two timeslast; DeAngelo Williams11/8 at Pit.Completions38Philip Rivers10/25 at SDAttempts58Philip Rivers10/25 at SDCompletion %73.5Andy Dalton9/13 vs. Cin.Passing yards384Joe Flacco9/20 vs. Bal.Passing touchdowns3Philip Rivers10/25 at SD | <u>Statistic</u> Points Touchdowns Field goals | <u>High</u> 15 2; five times 4 | <u>Player</u> Justin Tucker last; DeAngelo Williams Justin Tucker | <u>Date/Opp.</u> 9/20 vs. Bal. 11/8 at Pit. 9/20 vs. Bal. |
|--|---|---|--|--|
| Longest field goal54Robbie Gould10/4 at Chi.Longest FG attempt54Robbie Gould10/4 at Chi.Rushing attempts27DeAngelo Williams11/8 at Pit.Rushing yards203Adrian Peterson11/15 vs. MinRushing average17.0Geno Smith11/1 vs. NYJRushing long80Adrian Peterson11/15 vs. MinRushing touchdowns2; two timeslast; DeAngelo Williams11/8 at Pit.Completions38Philip Rivers10/25 at SDAttempts58Philip Rivers10/25 at SDCompletion %73.5Andy Dalton9/13 vs. Cin.Passing yards384Joe Flacco9/20 vs. Bal.Passing touchdowns3Philip Rivers10/25 at SD | | | | |
| Longest FG attempt54Robbie Gould10/4 at Chi.Rushing attempts27DeAngelo Williams11/8 at Pit.Rushing yards203Adrian Peterson11/15 vs. MinRushing average17.0Geno Smith11/1 vs. NYJRushing long80Adrian Peterson11/15 vs. MinRushing touchdowns2; two timeslast; DeAngelo Williams11/8 at Pit.Completions38Philip Rivers10/25 at SDAttempts58Philip Rivers10/25 at SDCompletion %73.5Andy Dalton9/13 vs. Cin.Passing yards384Joe Flacco9/20 vs. Bal.Passing touchdowns3Philip Rivers10/25 at SD | | | | - |
| Rushing attempts27DeAngelo Williams11/8 at Pit.Rushing yards203Adrian Peterson11/15 vs. MinRushing average17.0Geno Smith11/1 vs. NYJRushing long80Adrian Peterson11/15 vs. MinRushing touchdowns2; two timeslast; DeAngelo Williams11/8 at Pit.Completions38Philip Rivers10/25 at SDAttempts58Philip Rivers10/25 at SDCompletion %73.5Andy Dalton9/13 vs. Cin.Passing yards384Joe Flacco9/20 vs. Bal.Passing touchdowns3Philip Rivers10/25 at SD | | | | - |
| Rushing yards203Adrian Peterson11/15 vs. MinRushing average17.0Geno Smith11/1 vs. NYJRushing long80Adrian Peterson11/15 vs. MinRushing touchdowns2; two timeslast; DeAngelo Williams11/8 at Pit.Completions38Philip Rivers10/25 at SDAttempts58Philip Rivers10/25 at SDCompletion %73.5Andy Dalton9/13 vs. Cin.Passing yards384Joe Flacco9/20 vs. Bal.Passing touchdowns3Philip Rivers10/25 at SD | | | | |
| Rushing average17.0Geno Smith11/1 vs. NYJRushing long80Adrian Peterson11/15 vs. MinRushing touchdowns2; two timeslast; DeAngelo Williams11/8 at Pit.Completions38Philip Rivers10/25 at SDAttempts58Philip Rivers10/25 at SDCompletion %73.5Andy Dalton9/13 vs. Cin.Passing yards384Joe Flacco9/20 vs. Bal.Passing touchdowns3Philip Rivers10/25 at SD | | | 5 | |
| Rushing long80Adrian Peterson11/15 vs. MinRushing touchdowns2; two timeslast; DeAngelo Williams11/8 at Pit.Completions38Philip Rivers10/25 at SDAttempts58Philip Rivers10/25 at SDCompletion %73.5Andy Dalton9/13 vs. Cin.Passing yards384Joe Flacco9/20 vs. Bal.Passing touchdowns3Philip Rivers10/25 at SD | | | | |
| Rushing touchdowns2; two timeslast; DeAngelo Williams11/8 at Pit.Completions38Philip Rivers10/25 at SDAttempts58Philip Rivers10/25 at SDCompletion %73.5Andy Dalton9/13 vs. Cin.Passing yards384Joe Flacco9/20 vs. Bal.Passing touchdowns3Philip Rivers10/25 at SD | | | | 11/15 vs. Min. |
| Completions38Philip Rivers10/25 at SDAttempts58Philip Rivers10/25 at SDCompletion %73.5Andy Dalton9/13 vs. Cin.Passing yards384Joe Flacco9/20 vs. Bal.Passing touchdowns3Philip Rivers10/25 at SD | | 2: two times | last; DeAngelo Williams | |
| Attempts58Philip Rivers10/25 at SDCompletion %73.5Andy Dalton9/13 vs. Cin.Passing yards384Joe Flacco9/20 vs. Bal.Passing touchdowns3Philip Rivers10/25 at SD | | 38 | | 10/25 at SD |
| Completion %73.5Andy Dalton9/13 vs. Cin.Passing yards384Joe Flacco9/20 vs. Bal.Passing touchdowns3Philip Rivers10/25 at SD | | 58 | | 10/25 at SD |
| Passing touchdowns 3 Philip Rivers 10/25 at SD | Completion % | 73.5 | | 9/13 vs. Cin. |
| 5 | Passing yards | | Joe Flacco | |
| Passing long 59 Bap Roethlisherger 11/8 at Pit | Passing touchdowns | | Philip Rivers | |
| | Passing long | 59 | Ben Roethlisberger | 11/8 at Pit. |
| Yards per attempt 13.2 Landry Jones 11/8 at Pit. | | | | |
| Receptions 17 Antonio Brown 11/8 at Pit. | | | | |
| Receiving yards 284 Antonio Brown 11/8 at Pit. | | | | |
| Receiving long 59 Antonio Brown 11/8 at Pit. | | | | - |
| Rec. touchdowns 2; three times last; Danny Woodhead 10/25 at SD | | | | |
| | | | | 10/11 vs. Den. |
| | | | | 11/15 vs. Min. |
| | | | | 11/15 vs. Min. |
| | | | | 10/11 vs. Den. |
| Kickoff returns 4; two times last; Jacoby Jones 11/8 at Pit. | | | | - |
| | | | | 11/15 vs. Min. |
| Punt returns 3 Travis Benjamin 9/27 at Cle. | | | | |
| Punt return yards 23 Adam Jones 9/13 vs. Cin. | | | | |
| Longest punt67Andy Lee9/27 at Cle.Punts inside 203Jordan Berry11/8 at Pit. | | | | |
| Punts inside 203Jordan Berry11/8 at Pit. | Funts inside ZU | 3 | Jordan Berry | i i/o at Pit. |



BIG PLAYS - RAIDERS

| <u>Yards</u> | Description | <u>Date/Opp.</u> | <u>Outcome</u> |
|--------------|--|------------------|----------------|
| 68t | Amari Cooper touchdown reception from Derek Carr | 9/20 vs. Bal. | W, 37-33 |
| 59t | Taiwan Jones touchdown reception from Derek Carr | 11/1 vs. NYJ | W, 34-20 |
| 55 | Marcel Reece reception from Derek Carr | 9/27 at Cle. | W, 27-20 |
| 54 | Latavius Murray rush | 9/27 at Cle. | W, 27-20 |
| 52t | Amari Cooper touchdown reception from Derek Carr | 10/25 at SD | W, 37-29 |
| 49t | Andre Holmes touchdown reception from Derek Carr | 11/1 vs. NYJ | W, 34-20 |
| 44 | Latavius Murray rush | 11/8 at Pit. | L, 35-38 |
| 44 | Amari Cooper reception from Derek Carr | 10/25 at SD | W, 37-29 |
| 40 | Amari Cooper reception from Derek Carr | 9/27 at Cle. | W, 27-20 |
| 38t | Michael Crabtree touchdown reception from Derek Carr | 11/8 at Pit. | L, 35-38 |
| 38 | Amari Cooper reception from Derek Carr | 11/15 vs. Min. | L, 14-30 |
| 37 | Michael Crabtree reception from Derek Carr | 9/20 vs. Bal. | W, 37-33 |
| 36t | Michael Crabtree touchdown reception from Derek Carr | 11/1 vs. NYJ | W, 34-20 |
| 36 | Seth Roberts reception from Derek Carr | 11/8 at Pit. | L, 35-38 |
| 36 | Seth Roberts reception from Derek Carr | 9/27 at Cle. | W, 27-20 |
| 34t | Andre Holmes touchdown reception from Derek Carr | 11/15 vs. Min. | L, 14-30 |
| 33 | Clive Walford reception from Derek Carr | 10/11 vs. Den. | L, 10-16 |
| 29t | Michael Crabtree touchdown reception from Derek Carr | 9/20 vs. Bal. | W, 37-33 |
| 26t | Amari Cooper touchdown reception from Derek Carr | 10/4 at Chi. | L, 20-22 |
| 26 | Latavius Murray rush | 11/1 vs. NYJ | W, 34-20 |
| 25t | Michael Crabtree touchdown reception from Derek Carr | 10/25 at SD | W, 37-29 |
| 25 | Latavius Murray rush | 11/1 vs. NYJ | W, 34-20 |
| 25 | Michael Crabtree reception from Derek Carr | 10/11 vs. Den. | L, 10-16 |
| 25 | Michael Crabtree reception from Derek Carr | 10/4 at Chi. | L, 20-22 |
| 24 | Michael Crabtree reception from Derek Carr | 11/1 vs. NYJ | W, 34-20 |
| 24 | Latavius Murray rush | 10/25 at SD | W, 37-29 |
| 24 | Derek Carr rush | 9/20 vs. Bal. | W, 37-33 |
| 23t | Clive Walford touchdown reception from Derek Carr | 10/25 at SD | W, 37-29 |
| 23 | Amari Cooper reception from Derek Carr | 9/20 vs. Bal. | W, 37-33 |
| 23 | Amari Cooper reception from Derek Carr | 9/27 at Cle. | W, 27-20 |
| 22t | Michael Crabtree touchdown reception from Derek Carr | 11/8 at Pit. | L, 35-38 |
| 22 | Michael Crabtree reception from Derek Carr | 11/15 vs. Min. | L, 14-30 |
| 21 | Amari Cooper reception from Derek Carr | 11/8 at Pit. | L, 35-38 |
| 21 | Seth Roberts reception from Derek Carr | 11/1 vs. NYJ | W, 34-20 |
| 21 | Amari Cooper reception from Derek Carr | 10/11 vs. Den. | L, 10-16 |
| 21 | Michael Crabtree reception from Derek Carr | 10/11 vs. Den. | L, 10-16 |
| 21 | Andre Holmes reception from Derek Carr | 9/20 vs. Bal. | W, 37-33 |
| 21 | Andre Holmes reception from Derek Carr | 9/20 vs. Bal. | W, 37-33 |
| 21 | Amari Cooper reception from Derek Carr | 9/13 vs. Cin. | L, 13-33 |
| 20 | Michael Crabtree reception from Derek Carr | 11/8 at Pit. | L, 35-38 |
| 20 | Latavius Murray rush | 9/27 at Cle. | W, 27-20 |
| | | | |



BIG PLAYS - OPPONENTS

| <u>Yards</u> | Description | <u>Date/Opp.</u> | <u>Outcome</u> |
|--------------|---|------------------------------|----------------|
| 80 | Adrian Peterson rush | 11/15 vs. Min. | L, 14-30 |
| 59 | Antonio Brown reception from Ben Roethlisberger | 11/8 at Pit. | L, 35-38 |
| 57 | Antonio Brown reception from Landry Jones | 11/8 at Pit. | L, 35-38 |
| 53 | DeAngelo Williams rush | 11/8 at Pit. | L, 35-38 |
| 45 | Emmanuel Sanders reception from Peyton Manning | 10/11 vs. Den. | L, 10-16 |
| 41 | Antonio Brown reception from Ben Roethlisberger | 11/8 at Pit. | L, 35-38 |
| 41 | Bennie Fowler reception from Peyton Manning | 10/11 vs. Den. | L, 10-16 |
| 41 | Brian Hartline reception from Josh McCown | 9/27 at Cle. | W, 27-20 |
| 40 | Gary Barnidge reception from Josh McCown | 9/27 at Cle. | W, 27-20 |
| 38 | Matt Forte reception from Jay Cutler | 10/4 at Chi. | L, 20-22 |
| 38 | Crockett Gillmore reception from Joe Flacco | 9/20 vs. Bal. | W, 37-33 |
| 38 | Kamar Aiken reception from Joe Flacco | 9/20 vs. Bal. | W, 37-33 |
| 37 | Steve Smith reception from Joe Flacco | 9/20 vs. Bal. | W, 37-33 |
| 37 | Stefon Diggs reception from Teddy Bridgewater | 11/15 vs. Min. | L, 14-30 |
| 35 | | | |
| 33 | Marquess Wilson reception from Jay Cutler | 10/4 at Chi. 11/8 at Pit. | L, 20-22 |
| | DeAngelo Williams reception from Ben Roethlisberger | | L, 35-38 |
| 31t | Ladarius Green touchdown reception from Philip Rivers | 10/25 at SD | W, 37-29 |
| 31 | Tyler Eifert reception from Andy Dalton | 9/13 vs. Cin. | L, 13-33 |
| 30 | A.J. Green reception from Andy Dalton | 9/13 vs. Cin. | L, 13-33 |
| 29 | Geno Smith rush | 11/1 vs. NYJ | W, 34-20 |
| 28t | Gary Barnidge touchdown reception from Josh McCown | 9/27 at Cle. | W, 27-20 |
| 28 | Brandon Marshall reception from Geno Smith | 11/1 vs. NYJ | W, 34-20 |
| 28 | Mohamed Sanu reception from Andy Dalton | 9/13 vs. Cin. | L, 13-33 |
| 28 | Giovani Bernard rush | 9/13 vs. Cin. | L, 13-33 |
| 26t | Crockett Gillmore touchdown reception from Joe Falcco | 9/20 vs. Bal. | W, 37-33 |
| 26 | Kamar Aiken reception from Joe Flacco | 9/20 vs. Bal. | W, 37-33 |
| 24 | Rex Burkhead reception from Andy Dalton | 9/13 vs. Cin. | L, 13-33 |
| 24 | Martellus Bennett reception from Jay Cutler | 10/4 at Chi. | L, 20-22 |
| 23 | Jeremy Kerley reception from Geno Smith | 11/1 vs. NYJ | W, 34-20 |
| 23 | Stevie Johnson reception from Philip Rivers | 10/25 at SD | W, 37-29 |
| 23 | Steve Smith reception from Joe Flacco | 9/20 vs. Bal. | W, 37-33 |
| 22 | Mike Wallace reception from Teddy Bridgewater | 11/15 vs. Min. | L, 14-30 |
| 22 | Heath Miller reception from Ben Roethlisberger | 11/8 at Pit. | L, 35-38 |
| 22 | DeAngelo Williams reception from Ben Roethlisberger | 11/8 at Pit. | L, 35-38 |
| 22 | DeAngelo Williams rush | 11/8 at Pit. | L, 35-38 |
| 22 | Emmanuel Sanders reception from Peyton Manning | 10/11 vs. Den. | L, 10-16 |
| 22 | Steve Smith reception from Joe Flacco | 9/20 vs. Bal. | W, 37-33 |
| 21 | Eric Decker reception from Geno Smith | 11/1 vs. NYJ | W, 34-20 |
| 21 | Eddie Royal reception from Jay Cutler | 10/4 at Chi. | L, 20-22 |
| 20 | Stevie Johnson reception from Philip Rivers | 10/25 at SD | W, 37-29 |
| 20 | Matt Forte rush | 10/4 at Chi. | L, 20-22 |
| 20 | Steve Smith reception from Joe Flacco | 9/20 vs. Bal. | W, 37-33 |
| 20 | | ,,20 v3. Bat. | 11, 07 00 |



LONGEST RETURNS

RAIDERS

| Date, Opp. | Туре | <u>Yards</u> | <u>Player</u> | Result of ensuing possession |
|----------------|---------|--------------|---------------|------------------------------|
| 11/1 vs. NYJ | Kickoff | 41 | Taiwan Jones | Field Goal |
| 11/15 vs. Min. | Kickoff | 37 | Taiwan Jones | Punt |
| 10/4 at Chi. | Kickoff | 37 | Roy Helu, Jr. | End of game |
| 9/27 at Cle. | Kickoff | 35 | Taiwan Jones | Touchdown |
| 9/13 vs. Cin. | Kickoff | 33 | Taiwan Jones | Turnover on downs |
| 10/25 at SD | Kickoff | 32 | Taiwan Jones | Touchdown |
| 11/15 vs. Min. | Kickoff | 30 | Taiwan Jones | Punt |
| 11/15 vs. Min. | Kickoff | 28 | Taiwan Jones | Touchdown |
| 9/13 vs. Cin. | Kickoff | 28 | Taiwan Jones | Punt |
| 11/8 at Pit. | Kickoff | 27 | Taiwan Jones | Punt |
| 10/11 vs. Den. | Kickoff | 27 | Roy Helu, Jr. | Punt |
| 11/8 at Pit. | Kickoff | 26 | Taiwan Jones | Punt |
| 9/27 at Cle. | Kickoff | 25 | Taiwan Jones | Field goal |
| 11/15 vs. Min. | Kickoff | 23 | Taiwan Jones | Punt |
| 11/8 at. Pit. | Kickoff | 23 | Taiwan Jones | Punt |
| 11/1 vs. NYJ | Kickoff | 22 | Taiwan Jones | Touchdown |
| 10/4 at Chi. | Punt | 22 | TJ Carrie | Touchdown |
| 11/1 vs. NYJ | Kickoff | 20 | Taiwan Jones | End of half |
| 11/1 05. 1115 | KICKUII | 20 | Talwall Jones | End of hati |

Number of 20-plus-yard returns: 18 Number of 40-plus-yard returns: 1

| OPPONENTS | | | | | | | |
|-------------------|-------------|--------------|-----------------------|------------------------------|--|--|--|
| <u>Date, Opp.</u> | <u>Type</u> | <u>Yards</u> | <u>Player</u> | Result of ensuing possession | | | |
| 11/15 vs. Min. | Kickoff | 93t | Cordarrelle Patterson | Touchdown | | | |
| 10/11 vs. Den. | Kickoff | 31 | Omar Bolden | Punt | | | |
| 9/20 vs. Bal. | Kickoff | 29 | Michael Campanaro | Field Goal | | | |
| 10/4 at Chi. | Kickoff | 26 | Marc Mariani | Fumble | | | |
| 11/8 at Pit. | Kickoff | 24 | Jacoby Jones | Touchdown | | | |
| 11/8 at Pit. | Kickoff | 23 | Jacoby Jones | Punt | | | |
| 10/11 vs. Den. | Kickoff | 23 | Omar Bolden | Punt | | | |
| 10/25 at SD | Kickoff | 22 | Jacoby Jones | Punt | | | |
| 11/1 vs. NYJ | Kickoff | 21 | Zac Stacy | Field Goal | | | |
| 10/25 at SD | Kickoff | 21 | Jacoby Jones | Punt | | | |
| 10/25 at SD | Kickoff | 21 | Jacoby Jones | Interception | | | |
| 11/8 at Pit. | Kickoff | 20 | Jacoby Jones | Interception | | | |
| 10/25 at SD | Kickoff | 20 | Jacoby Jones | Interception | | | |

Number of 20-plus-yard returns: 13 Number of 40-plus-yard returns: 1



TAKEAWAYS

RAIDERS TAKEAWAYS

| Date/Opp. | Qtr. | Score | Turnover Resu | Ilt of ensuing possession |
|-----------------------|------|-------------|--|---------------------------|
| 9/20 vs. Bal. | 1 | 7-0, Oak. | TJ Carrie forced fumble, recovery by Curtis Lofton (Kamar Aiken fumble) | Field Goal |
| <u>9/20 vs. Bal.</u> | 4 | 37-33, Oak. | Neiko Thorpe interception (Joe Flacco pass) | End of game |
| 9/27 at Cle. | 4 | 27-20, Oak. | Muffed punt recovery by Neiron Ball (Travis Benjamin muff) | Punt |
| <u>9/27 at Cle.</u> | 4 | 27-20, Oak. | Charles Woodson interception (Josh McCown pass) | End of game |
| 10/4 at Chi. | 2 | 7-6, Oak. | Dan Williams recovery (Matt Slauson fumble) | Touchdown |
| 10/4 at Chi. | 3 | 16-14, Chi. | David Amerson forced fumble, recovery by Stacy McGee (Matt Forte fumble) | Field Goal |
| <u>10/4 at Chi.</u> | 4 | 19-17, Chi. | Charles Woodson interception (Jay Cutler pass) | Field Goal |
| 10/11 vs. Den. | 2 | 7-3, Oak. | Charles Woodson interception (Peyton Manning pass) | End of half |
| <u>10/11 vs. Den.</u> | 3 | 9-7, Den. | Charles Woodson interception (Peyton Manning pass) | Missed field goal |
| 10/25 at SD | 1 | 0-0 | Malcolm Smith interception (Philip Rivers pass) | Touchdown |
| 10/25 at SD | 2 | 17-3, Oak. | DJ Hayden interception (Philip Rivers pass) | Field Goal |
| 11/1 vs. NYJ | 2 | 21-3, Oak. | Charles Woodson interception (Geno Smith pass) | Missed field goal |
| 11/8 at Pit. | 3 | 21-21 | David Amerson interception (Ben Roethlisberger pass) | Fumble |
| <u>11/8 at Pit.</u> | 4 | 35-28, Pit. | Andre Holmes forced fumble, recovery by Ray-Ray Armstrong (Antonio Brown fun | <u>ble) Interception</u> |
| | | | | |

Notes: 14 takeaways resulting in 26 points.

OPPONENT TAKEAWAYS

| Date/Opp. | Qtr. | Score | <u>Turnover</u> | Result of ensuing possession |
|-----------------------|------|-------------|--|------------------------------|
| 9/13 vs. Cin. | 3 | 24-0, Cin. | Reggie Nelson interception (Matt McGloin pass) | Punt |
| 9/13 vs. Cin. | 3 | 30-0, Cin. | Geno Atkins forced fumble, recovery by Michael Johnson (Matt McGloin fum | nble) Field Goal |
| <u>9/20 vs. Bal.</u> | 4 | 30-30 | Will Hill interception (Derek Carr pass) | Field Goal |
| <u>9/27 at Cle.</u> | 4 | 27-13, Oak. | C. Kirksey forced fumble, recovery by John Hughes (Amari Cooper fu | mble) Touchdown |
| 10/4 at Chi. | 2 | 14-13, Oak. | Pernell McPhee interception (Derek Carr pass) | Field Goal |
| <u>10/4 at Chi.</u> | 4 | 19-17, Chi. | Sam Acho recovery (Latavius Murray fumble) | Interception |
| 10/11 vs. Den. | 3 | 7-3, Oak. | Von Miller forced fumble and recovery (Derek Carr fumble) | Field Goal |
| 10/11 vs. Den. | 4 | 9-7, Den. | Chris Harris interception (Derek Carr pass) | Touchdown |
| <u>10/11 vs. Den.</u> | 4 | 16-10, Den. | Shaquil Barrett forced fumble, recovery by David Burton (Lorenzo Alexander f | umble) End of game |
| 11/8 at Pit. | 3 | 21-21 | Mike Mitchell forced fumble, recovery by Jarvis Jones (Latavius Murray f | umble) Missed field goal |
| 11/8 at Pit. | 4 | 28-21, Pit. | Roosevelt Nix forced fumble, recovery by Anthony Chickillo (Taiwan Jone | s fumble) Touchdown |
| 11/8 at Pit. | 4 | 35-28, Pit. | Ross Cockrell interception (Derek Carr pass) | Punt |
| <u>11/8 at Pit.</u> | 4 | 38-35, Pit. | Vince Williams recovery (Marcus Thigpen fumble) | End of game |
| 11/15 vs. Min. | 1 | 7-0, Min. | Terence Newman interception (Derek Carr pass) | Field Goal |
| <u>11/15 vs. Min.</u> | 4 | 23-14, Min. | Terence Newman interception (Derek Carr pass) | Touchdown |

Notes: 15 takeaways resulting in 43 points.



TURNOVER BREAKDOWN

| RAID | ERS GAM | E-BY-GAA | NE TURNOVE | R BREAK | DOWN |
|---------------------|-----------|-----------|-------------------|---------------|---------------------|
| Date/Opp. | Takeaways | Giveaways | Game Differential | <u>Result</u> | Season Differential |
| 9/13 vs. Cin. | 0 | 2 | -2 | L, 13-33 | -2 |
| 9/20 vs. Bal. | 2 | 1 | +1 | W, 37-33 | -1 |
| 9/27 at Cle. | 2 | 1 | +1 | W, 27-20 | 0 |
| 10/4 at Chi. | 3 | 2 | +1 | L, 20-22 | +1 |
| 10/11 vs. Den. | 2 | 3 | -1 | L, 10-16 | 0 |
| 10/25 at SD | 2 | 0 | +2 | W, 37-29 | +2 |
| 11/1 vs. NYJ | 1 | 0 | +1 | W, 34-20 | +3 |
| 11/8 at Pit. | 2 | 4 | -2 | L, 35-38 | +1 |
| 11/15 vs. Min. | 0 | 2 | -2 | L, 14-30 | - 1 |
| 11/22 at Det. | | | | | |
| 11/29 at Ten. | | | | | |
| 12/6 vs. KC | | | | | |
| 12/13 at Den. | | | | | |
| 12/20 vs. GB | | | | | |
| 12/24 vs. SD | | | | | |
| <u>1/3/16 at KC</u> | | | | | |
| Totals | 14 | 15 | | 4-5 | -1 |





RED ZONE EFFICIENCY

| | | | RAIDER | 25 | | |
|---------------------|-------------|--------|------------|-------------|-------------|-----------------|
| Date/Opp. | Possessions | Scores | Touchdowns | Field Goals | Touchdown % | Red Zone Points |
| 9/13 vs. Cin. | 2 | 2 | 2 | 0 | 100.0 | 13 |
| 9/20 vs. Bal. | 3 | 3 | 2 | 1 | 66.7 | 17 |
| 9/27 at Cle. | 5 | 5 | 3 | 2 | 60.0 | 27 |
| 10/4 at Chi. | 2 | 2 | 1 | 1 | 50.0 | 10 |
| 10/11 vs. Den. | 2 | 1 | 1 | 0 | 50.0 | 7 |
| 10/25 at SD | 4 | 4 | 1 | 3 | 25.0 | 16 |
| 11/1 vs. NYJ | 1 | 1 | 1 | 0 | 100.0 | 7 |
| 11/8 at Pit. | 4 | 3 | 3 | 0 | 75.0 | 21 |
| 11/15 vs. Min. | 3 | 1 | 1 | 0 | 33.3 | 7 |
| 11/22 at Det. | | | | | | |
| 11/29 at Ten. | | | | | | |
| 12/6 vs. KC | | | | | | |
| 12/13 at Den. | | | | | | |
| 12/20 vs. GB | | | | | | |
| 12/24 vs. SD | | | | | | |
| <u>1/3/16 at KC</u> | | | | | | |
| Totals | 26 | 22 | 15 | 7 | 57.7 | 125 |

| | | | OPPONE | NTS | | |
|---------------------|-------------|--------|------------|-------------|--------------------|-----------------|
| Date/Opp. | Possessions | Scores | Touchdowns | Field Goals | <u>Touchdown %</u> | Red Zone Points |
| 9/13 vs. Cin. | 6 | 6 | 4 | 2 | 66.7 | 33 |
| 9/20 vs. Bal. | 6 | 6 | 2 | 4 | 33.3 | 26 |
| 9/27 at Cle. | 3 | 3 | 1 | 2 | 33.3 | 13 |
| 10/4 at Chi. | 3 | 3 | 2 | 1 | 66.7 | 16 |
| 10/11 vs. Den. | 3 | 2 | 0 | 2 | 00.0 | 6 |
| 10/25 at SD | 2 | 2 | 2 | 0 | 100.0 | 16 |
| 11/1 vs. NYJ | 2 | 2 | 2 | 0 | 100.0 | 14 |
| 11/8 at Pit. | 6 | 6 | 4 | 2 | 66.7 | 35 |
| 11/15 vs. Min. | 3 | 3 | 1 | 2 | 33.3 | 13 |
| 11/22 at Det. | | | | | | |
| 11/29 at Ten. | | | | | | |
| 12/6 vs. KC | | | | | | |
| 12/13 at Den. | | | | | | |
| 12/20 vs. GB | | | | | | |
| 12/24 vs. SD | | | | | | |
| <u>1/3/16 at KC</u> | | | | | | |
| Totals | 34 | 33 | 18 | 15 | 52.9 | 172 |



ONSIDE KICKS

RAIDERS

| Date/Opp. | <u>Quarter</u> | <u>Score</u> | <u>Kicker</u> | Recovered by | Yard line recovered at | | |
|------------------|--|--------------|----------------------|------------------|------------------------|--|--|
| 9/13 vs. Cin. | | | | | | | |
| 9/20 vs. Bal. | | | | | | | |
| 9/27 at Cle. | | | | | | | |
| 10/4 at Chi. | | | | | | | |
| 10/11 vs. Den. | 4 | 16-10, Den. | Sebastian Janikowski | Demaryius Thomas | Oakland 49 | | |
| 10/25 at SD | | | | | | | |
| 11/1 vs. NYJ | | | | | | | |
| 11/8 at Pit. | | | | | | | |
| 11/15 vs. Min. | | | | | | | |
| 11/22 at Det. | | | | | | | |
| 11/29 at Ten. | | | | | | | |
| 12/6 vs. KC | | | | | | | |
| 12/13 at Den. | | | | | | | |
| 12/20 vs. GB | | | | | | | |
| 12/24 vs. SD | | | | | | | |
| 1/3/16 at KC | | | | | | | |
| Notos, Paidors a | Notes, Baiders are O-for-1 this season | | | | | | |

Notes: Raiders are 0-for-1 this season.

| | | | OPPONENTS | | | |
|---|----------------|--------------|------------------|---------------|------------------------|--|
| Date/Opp. | <u>Quarter</u> | <u>Score</u> | <u>Kicker</u> | Recovered by | Yard line recovered at | |
| 9/13 vs. Cin. | | | | | | |
| 9/20 vs. Bal. | | | | | | |
| 9/27 at Cle. | | | | | | |
| 10/4 at Chi. | | | | | | |
| 10/11 vs. Den. | | | | | | |
| 10/25 at SD | 4 | 37-13, Oak. | Josh Lambo | Larry Asante | San Diego 47 | |
| | 4 | 37-21, Oak. | Josh Lambo | Mychal Rivera | San Diego 48 | |
| 11/1 vs. NYJ | | | | | | |
| 11/8 at Pit. | | | | | | |
| 11/15 vs. Min. | | | | | | |
| 11/22 at Det. | | | | | | |
| 11/29 at Ten. | | | | | | |
| 12/6 vs. KC | | | | | | |
| 12/13 at Den. | | | | | | |
| 12/20 vs. GB | | | | | | |
| 12/24 vs. SD | | | | | | |
| 1/3/16 at KC | | | | | | |
| | | | | | | |
| Notes: Opponents are 0-for-2 this season. | | | | | | |



BLOCKED KICKS

| Date/Opp. | Quarter | <u>Score</u> | Туре | Blocked by | Recovered by |
|----------------|---------|--------------|------|--------------|--------------|
| 9/13 vs. Cin. | 3 | 30-0, Cin. | PAT | Justin Tuck | |
| 9/20 vs. Bal. | | | | | |
| 9/27 at Cle. | | | | | |
| 10/4 at Chi. | 1 | 6-0, Chi. | PAT | Denico Autry | |
| 10/11 vs. Den. | | | | | |
| 10/25 at SD | | | | | |
| 11/1 vs. NYJ | | | | | |
| 11/8 at Pit. | | | | | |
| 11/15 vs. Min. | | | | | |
| 11/22 at Det. | | | | | |
| 11/29 at Ten. | | | | | |
| 12/6 vs. KC | | | | | |
| 12/13 at Den. | | | | | |
| 12/20 vs. GB | | | | | |
| 12/24 vs. SD | | | | | |
| 1/3/16 at KC | | | | | |

| | | | OPPONEN | TS | | | |
|-----------------|---|--------------|----------------|--------------------|--------------|--|--|
| Date/Opp. | <u>Quarter</u> | <u>Score</u> | Туре | Blocked by | Recovered by | | |
| 9/13 vs. Cin. | | | | | | | |
| 9/20 vs. Bal. | | | | | | | |
| 9/27 at Cle. | | | | | | | |
| 10/4 at Chi. | | | | | | | |
| 10/11 vs. Den. | 1 | 0-0 | Field Goal | Sylvester Williams | | | |
| 10/25 at SD | | | | | | | |
| 11/1 vs. NYJ | | | | | | | |
| 11/8 at Pit. | | | | | | | |
| 11/15 vs. Min. | | | | | | | |
| 11/22 at Det. | | | | | | | |
| 11/29 at Ten. | | | | | | | |
| 12/6 vs. KC | | | | | | | |
| 12/13 at Den. | | | | | | | |
| 12/20 vs. GB | | | | | | | |
| 12/24 vs. SD | | | | | | | |
| 1/3/16 at KC | | | | | | | |
| Notes: Opponent | Notes: Opponents have blocked one field goal this season. | | | | | | |



TWO-POINT CONVERSIONS

| Date/Opp. | Quarter | Score before try | Result | Play |
|----------------|---------|------------------|--------|--|
| 9/13 vs. Cin. | 4 | 33-13, Cin. | Failed | Matt McGloin pass to Rod Streater incomplete |
| 9/20 vs. Bal. | | | | |
| 9/27 at Cle. | | | | |
| 10/4 at Chi. | | | | |
| 10/11 vs. Den. | | | | |
| 10/25 at SD | | | | |
| 11/1 vs. NYJ | | | | |
| 11/8 at Pit. | | | | |
| 11/15 vs. Min. | | | | |
| 11/22 at Det. | | | | |
| 11/29 at Ten. | | | | |
| 12/6 vs. KC | | | | |
| 12/13 at Den. | | | | |
| 12/20 vs. GB | | | | |
| 12/24 vs. SD | | | | |
| 1/3/16 at KC | | | | |

| OPPONENTS | | | | | | |
|------------------|---|------------------|---------------|--|--|--|
| Date/Opp. | <u>Quarter</u> | Score before try | <u>Result</u> | Play | | |
| 9/13 vs. Cin. | | | | | | |
| 9/20 vs. Bal. | | | | | | |
| 9/27 at Cle. | | | | | | |
| 10/4 at Chi. | | | | | | |
| 10/11 vs. Den. | | | | | | |
| 10/25 at SD | 4 | 37-19, Oak. | Converted | Philip Rivers pass to Ladarius Green | | |
| | 4 | 37-27, Oak. | Converted | Philip Rivers pass to Ladarius Green | | |
| 11/1 vs. NYJ | | | | | | |
| 11/8 at Pit. | 2 | 9-7, Pit. | Converted | Ben Roethlisberger pass to DeAngelo Williams | | |
| 11/15 vs. Min. | | | | | | |
| 11/22 at Det. | | | | | | |
| 11/29 at Ten. | | | | | | |
| 12/6 vs. KC | | | | | | |
| 12/13 at Den. | | | | | | |
| 12/20 vs. GB | | | | | | |
| 12/24 vs. SD | | | | | | |
| 1/3/16 at KC | | | | | | |
| Notes: Opponents | Notes: Opponents are 3-for-3 this season. | | | | | |



POINTS BREAKDOWN

| | | | RAID | ERS | | | |
|---------------------|--------------|----------------|-------------------|---------------|----------------|-------------|-------|
| Date/Opp. | First Quater | Second Quarter | <u>First Half</u> | Third Quarter | Fourth Quarter | Second Half | Total |
| 9/13 vs. Cin. | 0 | 0 | 0 | 0 | 13 | 13 | 13 |
| 9/20 vs. Bal. | 10 | 10 | 20 | 10 | 7 | 17 | 37 |
| 9/27 at Cle. | 3 | 14 | 17 | 3 | 7 | 10 | 27 |
| 10/4 at Chi. | 0 | 14 | 14 | 3 | 3 | 6 | 20 |
| 10/11 vs. Den. | 0 | 7 | 7 | 0 | 3 | 3 | 10 |
| 10/25 at SD | 10 | 20 | 30 | 7 | 0 | 7 | 37 |
| 11/1 vs. NYJ | 7 | 14 | 21 | 10 | 3 | 13 | 34 |
| 11/8 at Pit. | 7 | 7 | 14 | 7 | 14 | 21 | 35 |
| 11/15 vs. Min. | 0 | 14 | 14 | 0 | 0 | 0 | 14 |
| 11/22 at Det. | | | | | | | |
| 11/29 at Ten. | | | | | | | |
| 12/6 vs. KC | | | | | | | |
| 12/13 at Den. | | | | | | | |
| 12/20 vs. GB | | | | | | | |
| 12/24 vs. SD | | | | | | | |
| <u>1/3/16 at KC</u> | | | | | | | |
| Totals | 37 | 100 | 123 | 40 | 50 | 90 | 227 |

| OPPONENTS | | | | | | | | |
|----------------|--------------|----------------|-------------------|---------------|----------------|-------------|--------------|--|
| Date/Opp. | First Quater | Second Quarter | <u>First Half</u> | Third Quarter | Fourth Quarter | Second Half | <u>Total</u> | |
| 9/13 vs. Cin. | 7 | 17 | 24 | 9 | 0 | 9 | 33 | |
| 9/20 vs. Bal. | 10 | 10 | 20 | 0 | 13 | 13 | 33 | |
| 9/27 at Cle. | 0 | 3 | 3 | 7 | 10 | 17 | 20 | |
| 10/4 at Chi. | 6 | 10 | 16 | 0 | 6 | 6 | 22 | |
| 10/11 vs. Den. | 0 | 3 | 3 | 6 | 7 | 13 | 16 | |
| 10/25 at SD | 3 | 3 | 6 | 0 | 23 | 23 | 29 | |
| 11/1 vs. NYJ | 3 | 3 | 6 | 7 | 7 | 14 | 20 | |
| 11/8 at Pit. | 3 | 18 | 21 | 0 | 17 | 17 | 38 | |
| 11/15 vs. Min. | 10 | 10 | 20 | 0 | 10 | 10 | 30 | |
| 11/22 at Det. | | | | | | | | |
| 11/29 at Ten. | | | | | | | | |
| 12/6 vs. KC | | | | | | | | |
| 12/13 at Den. | | | | | | | | |
| 12/20 vs. GB | | | | | | | | |
| 12/24 vs. SD | | | | | | | | |
| 1/3/16 at KC | | | | | | | | |
| Totals | 42 | 77 | 119 | 29 | 93 | 122 | 241 | |



REPLAY CHALLENGES

RAIDERS

Date/Opp.QuarterScore10/4 at Chi.26-0, Chi.11/1 vs. NYJ434-20, Oak.

Initial Ruling Derek Carr incomplete pass to Amari Cooper Geno Smith pass incomplete to Brandon Marshall Final Ruling Reversed Upheld

Notes: Raiders are 1-for-2.

OPPONENTS

| Date/Opp. 9/27 at Cle. 10/11 vs. Den. | Quarter | Score |
|---|---------|-------------|
| 9/27 at Cle. | 4 | 27-20, Oak. |
| 10/11 vs. Den. | 4 | 16-7, Oak. |
| 11/15 vs. Min. | 3 | 20-14, Min. |

Initial Ruling Marquette King 36-yard punt downed at Cle. 2 C.J. Anderson reception to Oak. 44 Marquette King 48-yard punt downed at Min. 3 Final Ruling Upheld Upheld Upheld

Notes: Opponents are 0-for-3.

REPLAY OFFICIAL

| ** Last two minutes of the half and overtime, scoring plays and turnovers | | | | | |
|---|----------------|--------------|--|---------------------|--|
| Date/Opp. | <u>Quarter</u> | <u>Score</u> | Initial Ruling | <u>Final Ruling</u> | |
| 9/20 vs. Bal. | 2 | 20-17, Oak. | Joe Flacco incomplete pass to Steve Smith | Reversed | |
| 9/27 at Cle. | 2 | 17-3, Oak. | Taylor Mays forced fumble, recovery by Andre Holmes | Reversed | |
| 10/11 vs. Den. | 4 | 16-7, Oak. | David Bruton forced fumble and recovery | Reversed | |
| 11/8 at Pit. | 2 | 14-11, Oak. | DeAngelo Williams touchdown rush | Upheld | |
| 11/8 at Pit. | 2 | 18-14, Pit. | Antonio Brown reception to Oak. 20 | Upheld | |
| 11/8 at Pit. | 3 | 21-14, Pit. | Mike Mitchell fumble recovery and return for touchdown | Reversed | |
| 11/15 vs. Min. | 2 | 20-14, Min. | Stefon Diggs reception to Oak. 43 | Upheld | |
| | | | | | |
| Notes: Replay official is 4-for-7. | | | | | |



RUSHING

200 Yards Rushing, Individual

| By Raiders | Napoleon Kaufman, Oct. 19, 1997, vs. Den. (227 yards) |
|-------------|---|
| By Opponent | Adrian Peterson, Nov. 15, 2015, vs. Min. (203 yards) |

100 Yards Rushing, Individual

| By Raiders | Latavius Murray, Nov. 1, 2015, vs. NYJ (113 yards) |
|-------------|--|
| By Opponent | DeAngelo Williams, Nov. 8, 2015, at Pit. (170 yards) |

100 Yards Rushing, Individual, One half

| By Raiders | Latavius Murray, Nov. 20, 2014, vs. KC (112 yards) |
|-------------|--|
| By Opponent | Tre Mason, Nov. 30, 2014, at StL. (113 yards) |

100 Yards Rushing and Receiving, Individual

| By Raiders | Marcus Állen, Sept. 7, 1986, at Den. (102 yards rushing, 102 receiving) |
|-------------|---|
| By Opponent | Priest Holmes, Dec. 9, 2001, vs. KC (168 yards rushing, 109 receiving) |

Two 100-yard Rushers

By Raiders Napoleon Kaufman (122 yards) and Tyrone Wheatley (111 yards) Dec. 19, 1999, vs. TB Willis McGahee (163 yards) and Tim Tebow (118 yards) Nov. 6, 2011, vs. Den.

Four Touchdowns Rushing, Individual

By Raiders Never By Opponent Doug Martin, Nov. 4, 2012, vs. TB

Three Touchdowns Rushing, Individual

| By Raiders | Darren McFadden, Oct. 24, 2010, at Den. |
|-------------|---|
| By Opponent | C.J. Anderson, Dec. 28, 2014, at Den. |

Two Touchdowns Rushing, Individual

| By Raiders | Latavius Murray, Nov. 20, 2014, vs. KC |
|-------------|--|
| By Opponent | DeAngelo Williams, Nov. 8, 2015, at Pit. |

300 Rushing Yards, Team

| By Raiders | Oct. 24, 2010, at Den. (328 yards) |
|-------------|------------------------------------|
| By Opponent | Oct. 25, 2009, vs. NYJ (316 yards) |

200 Rushing Yards, Team

| By Raiders | Nov. 3, 2013, vs. Phi. (210 yards) |
|-------------|-------------------------------------|
| By Opponent | Nov. 15, 2015, vs. Min. (263 yards) |

50 Rushing Attempts, Team

 By Raiders
 Dec. 5, 2010, at SD (52 att.)

 By Opponent
 Oct. 25, 2009, vs. NYJ (54 att.)

40 Rushing Attempts, Team

 By Raiders
 Dec. 16, 2012, vs. KC (45 att.)

 By Opponent
 Sept. 14, 2014, vs. Hou. (46 att.)

30 Rushing Attempts, Individual

| By Raiders | Darren McFadden, Dec. 16, 2012, vs. KC (30 att.) |
|-------------|--|
| By Opponent | Andre Brown, Nov. 10, 2013, vs. NYG (30 att.) |

70-Yard Rush, Individual

| By Raiders | Latavius Murray, Nov. 20, 2014, vs. KC (90 yards) |
|-------------|---|
| By Opponent | Adrian Peterson, Nov. 15, 2015, vs. Min. (80 yards) |

60-Yard Rush, Individual

| By Raiders | Marcel Reece, Dec. 8, 2013, at NYJ (63 yards) |
|-------------|---|
| By Opponent | Doug Martin, Nov. 4, 2012, vs. TB (67 yards) |

50-Yard Rush, Individual

| By Raiders | Latavius Murray, Sept. 27, 2015, at Cle. (54 yards) |
|-------------|---|
| By Opponent | DeAngelo Williams, Nov. 8, 2015, at Pit. (53 yards) |



40-Yard Rush, Individual

By Raiders By Opponent *Latavius Murray, Nov. 8, 2015, at Pit. (44 yards)* Arian Foster, Sept. 14, 2014, vs. Hou. (40 yards)

PASSING

500 Yards Passing, Individual

By Raiders Never By Opponent Elvis Grbac, Dec. 5, 2000, vs. KC (504 yards)

400 Yards Passing, Individual

By RaidersCarson Palmer, Nov. 4, 2012, vs. TB (414 yards)By OpponentNick Foles, Nov. 3, 2013, vs. Phi. (406 yards)

300 Yards Passing, Individual

By Raiders Derek Carr, Nov. 15, 2015, vs. Min. (302 yards) By Opponent Ben Roethlisberger, Nov. 8, 2015, at Pit. (334 yards)

Seven Touchdown Passes, Individual

By RaidersNeverBy OpponentNick Foles, Nov. 3, 2013, vs. Phi.

Six Touchdown Passes, Individual

By RaidersDaryle Lamonica, Dec. 21, 1969, vs. HouO.By OpponentDan Fouts, Nov. 22, 1981, vs. SD

Five Touchdown Passes, Individual

By Raiders Kerry Collins, Dec. 19, 2004, vs. Ten. By Opponent Peyton Manning, Nov. 9, 2014, vs. Den.

Four Touchdown Passes, Individual

By RaidersDerek Carr, Nov. 8, 2015, at Pit.By OpponentPeyton Manning, Dec. 29, 2013, vs. Den.

Three Touchdown Passes, Individual
By RaidersDerek Carr, Oct. 25, 2015, at SDBy OpponentPhilip Rivers, Oct. 25, 2015, at SD

Seven Interceptions Thrown, Individual

By Raiders Ken Stabler, Oct. 16, 1977, vs. Den. By Opponent Never

Six Interceptions Thrown, Individual

By Raiders Donald Hollas, Dec. 6, 1998, vs. Mia. By Opponent Never

Five Interceptions Thrown, Individual

| By Raiders | Rich Gannon, Jan. 26, 2003, vs. TB |
|-------------|--------------------------------------|
| By Opponent | Steve Pelluer, Nov. 9, 1986, at Dal. |

Four Interceptions Thrown, Individual

| By Raiders | Matt McGloin, Dec. 15, 2013, vs. KC |
|-------------|---------------------------------------|
| By Opponent | Jake Delhomme, Nov. 9, 2008, vs. Car. |
| | |

100 Passer Rating (min. 20 attempts)

| By Raiders | Derek Carr, Nov. 1, 2015, vs. NYJ (130.9) |
|-------------|---|
| By Opponent | Joe Flacco, Sept. 20, 2015, vs. Bal (102.5) |

50 Passing Attempts, Individual

| By Raiders | Derek Carr, Dec. 14, 2014, at KC (56 att.) |
|-------------|---|
| By Opponent | Philip Rivers, Oct. 25, 2015, at SD (58 att.) |

40 Passing Attempts, Individual

| By Raiders | Derek Carr, Nov. 15, 2015, vs. Min. (43 att.) |
|-------------|---|
| By Opponent | Ben Roethlisberger, Nov. 8, 2015, at Pit. (44 att.) |



30 Pass Completions, Individual

By RaidersDerek Carr, Sept. 20, 2015, vs. Bal. (30 cmp.)By OpponentPhilip Rivers, Oct. 25, 2015, at SD (38 cmp.)

25 Pass Completions, Individual

By Raiders Derek Carr, Nov. 15, 2015, vs. Min. (29 cmp.) By Opponent Geno Smith, Nov. 1, 2015, vs. NYJ (27 cmp.)

RECEIVING

| 10-or-more Recepti | ons, Individual |
|---|---|
| By Raiders | Brandon Myers, Dec. 2, 2012, vs. Cle. (14 receptions) |
| By Opponent | <i>Antonio Brown, Nov. 8, 2015, at Pit. (17 receptions)</i> |
| 200 Yards Receiving By Raiders <i>By Opponent</i> | Art Powell, Oct. 8, 1965, at BosP. (206 yards) |
| 100 Yards Receiving | , Individual |
| <i>By Raiders</i> | Michael Crabtree, Nov. 8, 2015, at Pit. (108 yards) |
| <i>By Opponent</i> | Brandon Marshall, Nov. 1, 2015, vs. NYJ (108 yards) |
| 100 Yards Receiving | , One Half, Individual |
| <i>By Raiders</i> | Amari Cooper, Oct. 25, 2015, at Cle. (133 yards) |
| <i>By Opponent</i> | Antonio Brown, Nov. 8, 2015, at Pit. (284 yards) |
| Two 100-yard Receiv | vers Michael Croktrop (111 words) and Ameri Cooner (100 words) (|

By Raiders By Opponent *Michael Crabtree (111 yards) and Amari Cooper (109 yards), Sept. 20, 2015, vs. Bal.* Justin Hunter (109 yards) and Kendall Wright (103 yards), Nov. 24, 2013, vs. Ten.

Five Touchdown Receptions, Individual

By RaidersNeverBy OpponentKellen Winslow, Nov. 22, 1981, vs. SD

Four Touchdown Receptions, Individual

By Raiders By Opponent Art Powell, Dec. 22, 1963, vs. HouO. Jamaal Charles, Dec. 15, 2013, vs. KC

Three Touchdown Receptions, Individual

By RaidersJerry Porter, Dec. 19, 2004, vs. Ten.By OpponentRiley Cooper, Nov. 3, 2013, vs. Phi.

Two Touchdown Receptions, Individual

By RaidersMichael Crabtree, Nov. 8, 2015, at Pit.By OpponentDanny Woodhead, Oct. 25, 2015, at SD

Two 100-yard Rushers and Two 100-yard Receivers By Raiders/Opp. Never

70-Yard Reception, Individual

| By Raiders | Andre Holmes, Oct. 12, 2014, vs. SD (77 yards) |
|-------------|--|
| By Opponent | Knile Davis, Dec. 14, 2014, at KC (70 yards) |

60-Yard Reception, Individual

| By Raiders | Amari Cooper, Sept. 20, 2015, vs. Bal. (68 yards) |
|------------|--|
| | Demaryius Thomas, Dec. 29, 2013, vs. Den. (63 yards) |

50-Yard Reception, Individual

| By Raiders | Taiwan Jones, Nov. 1, 2015, vs. NYJ (59 yards) |
|-------------|---|
| By Opponent | Antonio Brown, Nov. 8, 2015, at Pit. (57 yards) |

40-Yard Reception, Individual

| By Raiders | Andre Holmes, Nov. 1, 2015, vs. NYJ (49 yards) |
|-------------|---|
| By Opponent | Antonio Brown, Nov. 8, 2015, at Pit. (41 yards) |



TERCEPTIONS

Four Interceptions, Individual Never

By Raiders/Opp.

Three Interceptions, Individual

Rod Woodson, Sept. 29, 2002, vs. Ten. By Raiders By Opponent Walt Harris, Oct. 8, 2006, at SF

Two Interceptions, Individual

Charles Woodson, Oct. 11, 2015, vs. Den. Terence Newman, Nov. 15, 2015, vs. Min. **Bv** Raiders By Opponent

Interception Returned for Touchdown

By Raiders Tracy Porter, Nov. 10, 2013, at NYG (43 yards) By Opponent Chris Harris, Oct. 11, 2015, vs. Den. (74 yards)

TOUCHDOWNS

Five Touchdowns, Individual

By Raiders Never By Opponent Jamaal Charles, Dec. 15, 2013, vs. KC (49-, 39-, 16-, 71-yard receptions; 1-yard run)

Four Touchdowns, Individual

By Raiders Darren McFadden, Oct. 24, 2010, at Den. (4-, 4-, 57-yard runs; 19-yard reception) By Opponent Doug Martin, Nov. 4, 2012, vs. TB (45-, 67-, 70-, 1-yard runs)

Three Touchdowns, Individual

By Raiders Darren McFadden, Dec. 12, 2010, at Jac. (51-, 36-yard runs; 67-yard reception) C.J. Anderson, Dec. 28, 2014, at Den. (11-, 1-, 25-yard runs) By Opponent

FIELD GOALS/PATs

Six Field Goals Made, Individual By Raiders

Sebastian Janikowski, Nov. 27, 2011, vs. Chi. (40, 47, 42, 19, 37, 44 yards) By Opponent Greg Davis, Oct. 5, 1997, vs. SD (30, 22, 38, 43, 33, 33 yards)

Five Field Goals Made, Individual

By Raiders Sebastian Janikowski, Dec. 16, 2012, vs. KC (20, 50, 57, 30, 41 yards) By Opponent Nate Kaeding, Sept. 10, 2012, vs. SD (23, 28, 19, 41, 45 yards)

Four Field Goals Made, Individual

Sebastian Janikowski, Nov. 21, 2014, vs. Buf. (45, 36, 38, 49) By Raiders Justin Tucker, Sept. 20, 2015, vs. Bal. (37, 31, 22, 21) By Opponent

60-yard Field Goal By Raiders By Opponent

Sebastian Janikowski, Sept. 12, 2011, at Den. (63 yards) Never

Blocked Field-goal Attempt

Justin Tuck, Sept. 14, 2014, vs. Hou. (27-yard Randy Bullock attempt) By Raiders By Opponent Sylvester Williams, Oct. 11, 2015, vs. Den. (38-yard Sebastian Janikowski attempt)

Two-point Conversion

Juron Criner, Nov. 4, 2012, vs. TB (pass from Carson Palmer) By Raiders By Opponent DeAngelo Williams, Nov. 8, 2015, at Pit. (pass from Ben Roethlisberger)

PAT Missed

By Raiders By Opponent Sebastian Janikowski, Oct. 5, 2007, at Chi. (wide right) Shayne Graham, Dec. 10, 2006, at Cin. (hit left upright)

Blocked PAT

By Raiders Denico Autry, Oct. 4 2015, at Chi. (Robbie Gould, first attempt) By Opponent Vince Wilfork, Dec. 14, 2008, vs. NE (Sebastian Janikowski, third attempt)



PUNTING

80-yard Punt By Raiders By Opponent

Shane Lechler, Nov. 27, 2011, vs. Chi. (80 yards) Never

Marquette King, Sept. 20, 2015, vs. Bal. (70 yards) Dustin Colquitt, Dec. 16, 2012, vs. KC (71 yards)

Marquette King, Oct. 11, 2015, vs. Den. (61 yards)

Andy Lee, Sept. 27, 2015, at Cle. (67 yards)

70-yard Punt By Raiders By Opponent

60-yard Punt *By Raiders By Opponent*

Blocked Punt By Raiders By Opponent

Denico Autry, Nov. 2, 2014, at Sea. (Jon Ryan, punter) Antonio Allen, Dec. 8, 2013, at NYJ (Marquette King, punter)

10 Punts, Individual

By Raiders By Opponent Marquette King, Dec. 14, 2014, at KC (11 punts, 477 yards) Darren Bennett, Dec. 28, 2003, at SD (10 punts, 392 yards)

No Punts

By Raiders By Opponent Dec. 5, 1999 vs. Sea. Sept. 30, 2012, at Den.

OTHER SPECIAL TEAMS

Kickoff Returned for Touchdown

By RaidersJacoby Ford, Oct. 16, 2011, vs. Cle. (101 yards)By OpponentCordarrelle Patterson, Nov. 15, 2015, vs. Min. (93 yards)

Punt Returned for Touchdown

| By Raiders | Johnnie Lee Higgins, Dec. 21, 2008, vs. Hou. (80 yards) |
|-------------|---|
| By Opponent | De'Anthony Thomas, Dec. 14, 2014, at KC (81 yards) |

Blocked Field Goal Returned for Touchdown

By RaidersNeverBy OpponentRay Mickens, Sept. 21, 1997, at NYJ (72 yards; Cole Ford, kicker)

Blocked Punt Returned for Touchdown

By RaidersBrice Butler, Nov. 2, 2014, at Sea. (0 yards; Jon Ryan, punter)By OpponentAntonio Allen, Dec. 8, 2013, at NYJ (0 yards; Marquette King, punter)

40-Yard Kickoff Return By Raiders

| By Raiders | Taiwan Jones, Nov. 1, 2015, vs. NYJ (41 yards) |
|-------------|---|
| By Opponent | Cordarrelle Patterson, Nov. 15, 2015, vs. Min. (93 yards) |

20-Yard Punt Return

| By Raiders | TJ Carrie, Oct. 4, 2015, at Chi. (22 yards) |
|-------------|--|
| By Opponent | De'Anthony Thomas, Dec. 14, 2014, at KC (81 yards) |

Successful Onside Kick

| by Opponent Jush Scopee, Oct. 21, 2012, vs. Jax. (Recovered by Antwoh Diake) | | Sebastian Janikowski, Dec. 21, 2008, vs. Hou. (Recovered by Rashad Baker) Josh Scobee, Oct. 21, 2012, vs. Jax. (Recovered by Antwon Blake) |
|--|--|---|
|--|--|---|

Failed Onside Kick

| By Raiders | Sebastian Janikowski, Oct. 11, 2015, vs. Den. |
|-------------|---|
| By Opponent | Josh Lambo, Oct. 25, 2015, at SD |



OTHER DEFENSE

Shutout Posted

 By Raiders
 Dec. 16, 2012, vs. KC (15-0)

 By Opponent
 Nov. 30, 2014, at StL. (52-0)

Never

Fumble Returned for Touchdown

By RaidersKeith McGill, Dec. 28, 2014, at Den. (18 yards)By OpponentCortland Finnegan, Sept. 28, 2014, vs. Mia. (50 yards)

Safety Scored

By RaidersRolando McClain, Dec. 11, 2011, at GB (Matt Flynn sacked)By OpponentBrian Cushing, Oct. 4, 2009, at Hou. (Justin Fargas tackled)

Six Sacks, Individual

By Raiders By Opponent

Derrick Thomas, Sept. 6, 1998, at KC

Five Sacks, Individual

By Raiders By Opponent Howie Long, Oct. 2, 1983, at Was. Gary Jeter, Sept. 18, 1988, vs. LARm.

Four Sacks, Individual

By Raiders Kamerion Wimbley, Nov. 10, 2011, at SD Brian Orakpo, Dec. 13, 2009, vs. Was.

Three Sacks, Individual

By RaidersKamerion Wimbley, Jan. 2, 2011, at KCBy OpponentRobert Quinn, Nov. 30, 2014, at StL.

Under 200 Total Yards Allowed

By RaidersDec. 16, 2012, vs. KC (119 yards)By OpponentDec. 28, 2014, at Den. (199 yards)

Under 50 Rushing Yards Allowed

| By Raiders | Oct. 11, 2015, vs. Den. (43 yards) |
|-------------|------------------------------------|
| By Opponent | Nov. 9, 2014, vs. Den. (30 yards) |

Passer Rating Under 50 (min. 20 att.)

By RaidersMatt Cassel, Oct. 23, 2011, vs. KC (38.3)By OpponentTerrelle Pryor, Nov. 10, 2013, at NYG (40.9)

Completion Percentage Under 50% (min. 20 att.)

| By Raiders | Russell Wilson, Nov. 2, 2014, at Sea. (17-35-0) |
|-------------|---|
| By Opponent | Derek Carr, Dec. 28, 2014, at Den. (18-36-1) |

MISCELLANEOUS

No Penalties

| By Raiders | Dec. 4, 2005, at SD |
|-------------|---------------------|
| By Opponent | Dec. 8, 1974, at KC |

No Turnovers By Raiders Nov By Opponent Sep

Nov. 1, 2015, vs. NYJ Sept. 13, 2015, vs. Cin.

No Sacks Allowed By Raiders By Opponent

Nov. 8, 2015, at Pit. Sept. 20, 2015, vs. Bal.

Game without Touchdown

| By Raiders | Nov. 16, 2014, at SD |
|-------------|-----------------------|
| By Opponent | Dec. 16, 2012, vs. KC |



50 Points, Game

By Raiders By Opponent Oct. 24, 2010, at Den. (59) Nov. 30, 2014, at St.L (52)

40 Points, Game By Raiders By Opponent

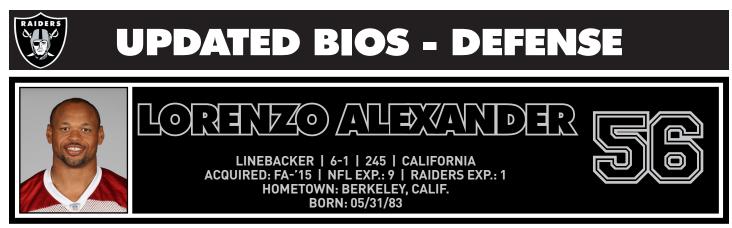
Dec. 19, 2004, vs. Ten. (40) Dec. 28, 2014, at Den. (47

500 Yards Total Offense

By Raiders **By Opponent** Nov. 3, 2013, vs. Phi. (560) *Nov. 8, 2015, at Pit. (597)*

Tie Game By Raiders

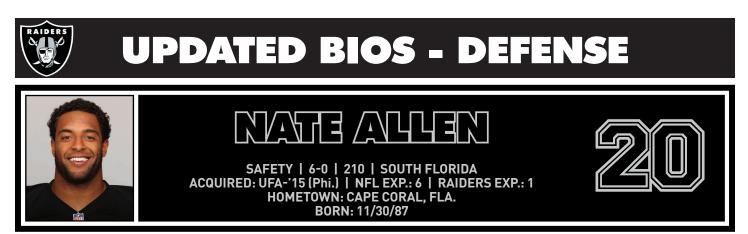
Oakland 23, at Denver 23, Oct. 22, 1973



2015: (9/13) vs. Cin.: Made Raider debut and saw action on special teams...(9/20) vs. Bal.: Saw action on special teams...(9/27) at Cle.: Posted first special teams tackle of the season on a first-quarter punt...(10/4) at Chi.: Played on special teams...(10/11) vs. Den.: Played on special teams...Advanced a lateral from WR Amari Cooper for 7 yards on a punt return, fumbling as regulation expired...(10/25) at SD: Saw action on special teams...(11/1) vs. NYJ: Played on special teams...(11/8) at Pit.: Assisted on a special teams tackle along with RB Taiwan Jones on a second-quarter kickoff...(11/15) vs. Min.: Played on special teams.

| | RECO ALEXA | NDEXE | 3 C/N | राबरह | | FIGS | | | | | | | | | | |
|--------|------------|-------|-------|-------|------|--------|-------|------|-----|------|---------|----|----|----|----|------|
| | | | | | | TACKLE | S | | | INTE | FUMBLES | | | | | |
| Year | Team | GP | GS | Total | Solo | Asst. | Sacks | Yds. | No. | Yds. | Lg. | TD | PD | FF | FR | Yds. |
| 2007 | Washington | 13 | 1 | 4 | 2 | 2 | 0.0 | 0.0 | 0 | 0 | - | 0 | 0 | 0 | 0 | 0 |
| 2008 | Washington | 15 | 0 | 26 | 17 | 9 | 2.0 | 11.0 | 0 | 0 | - | 0 | 2 | 0 | 0 | 0 |
| 2009 | Washington | 16 | 0 | 22 | 16 | 6 | 2.0 | 21.0 | 0 | 0 | - | 0 | 1 | 1 | 1 | 0 |
| 2010 | Washington | 16 | 12 | 62 | 35 | 27 | 1.5 | 11.0 | 0 | 0 | - | 0 | 2 | 2 | 1 | 0 |
| 2011 | Washington | 16 | 0 | 1 | 1 | 0 | 0.0 | 0.0 | 0 | 0 | - | 0 | 0 | 0 | 0 | 0 |
| 2012 | Washington | 16 | 0 | 26 | 17 | 9 | 2.5 | 17.0 | 0 | 0 | - | 0 | 0 | 0 | 1 | 7 |
| 2013 | Arizona | 3 | 3 | 7 | 4 | 3 | 0.0 | 0.0 | 0 | 0 | - | 0 | 1 | 0 | 0 | 0 |
| 2014 | Arizona | 16 | 0 | 6 | 3 | 3 | 1.0 | 3.0 | 0 | 0 | - | 0 | 0 | 0 | 0 | 0 |
| 2015 | Oakland | 9 | 0 | 0 | 0 | 0 | 0.0 | 0.0 | 0 | 0 | - | 0 | 0 | 0 | 0 | 0 |
| Totals | | 120 | 16 | 154 | 95 | 59 | 9.0 | 63.0 | 0 | 0 | - | 0 | 6 | 3 | 3 | 7 |
| POSTS | SEASON | | | | | | | | | | | | | | | |
| 2012 | Washington | 1 | 0 | 3 | 2 | 1 | 0.0 | 0.0 | 0 | 0 | - | 0 | 0 | 0 | 0 | 0 |
| Totals | | 1 | 0 | 3 | 2 | 1 | 0.0 | 0.0 | 0 | 0 | - | 0 | 0 | 0 | 0 | 0 |

| | | | | | | TACKLE | S | | | INTEF | FUMBLES | | | | | |
|--------|----------|-----|-------|-------|------|--------|-------|------|-----|-------|---------|----|----|----|----|------|
| Date | Opponent | W/L | GP/GS | Total | Solo | Asst. | Sacks | Yds. | No. | Yds. | Lg. | TD | PD | FF | FR | Yds. |
| 9/13 | Cin. | L | 1/0 | 0 | 0 | 0 | 0.0 | 0.0 | 0 | 0 | - | 0 | 0 | 0 | 0 | 0 |
| 9/20 | Bal. | W | 1/0 | 0 | 0 | 0 | 0.0 | 0.0 | 0 | 0 | - | 0 | 0 | 0 | 0 | 0 |
| 9/27 | at Cle. | W | 1/0 | 0 | 0 | 0 | 0.0 | 0.0 | 0 | 0 | - | 0 | 0 | 0 | 0 | 0 |
| 10/4 | at Chi. | L | 1/0 | 0 | 0 | 0 | 0.0 | 0.0 | 0 | 0 | - | 0 | 0 | 0 | 0 | 0 |
| 10/11 | Den. | L | 1/0 | 0 | 0 | 0 | 0.0 | 0.0 | 0 | 0 | - | 0 | 0 | 0 | 0 | 0 |
| 10/25 | at SD | W | 1/0 | 0 | 0 | 0 | 0.0 | 0.0 | 0 | 0 | - | 0 | 0 | 0 | 0 | 0 |
| 11/1 | NYJ | W | 1/0 | 0 | 0 | 0 | 0.0 | 0.0 | 0 | 0 | - | 0 | 0 | 0 | 0 | 0 |
| 11/8 | at Pit. | L | 1/0 | 0 | 0 | 0 | 0.0 | 0.0 | 0 | 0 | - | 0 | 0 | 0 | 0 | 0 |
| 11/15 | Min. | L | 1/0 | 0 | 0 | 0 | 0.0 | 0.0 | 0 | 0 | - | 0 | 0 | 0 | 0 | 0 |
| 11/22 | at Det. | | | | | | | | | | | | | | | |
| 11/29 | at Ten. | | | | | | | | | | | | | | | |
| 12/6 | KC | | | | | | | | | | | | | | | |
| 12/13 | at Den. | | | | | | | | | | | | | | | |
| 12/20 | GB | | | | | | | | | | | | | | | |
| 12/24 | SD | | | | | | | | | | | | | | | |
| 1/3/16 | at KC | | | | | | | | | | | | | | | |
| Totals | | 4-5 | 9/0 | 0 | 0 | 0 | 0.0 | 0.0 | 0 | 0 | - | 0 | 0 | 0 | 0 | 0 |

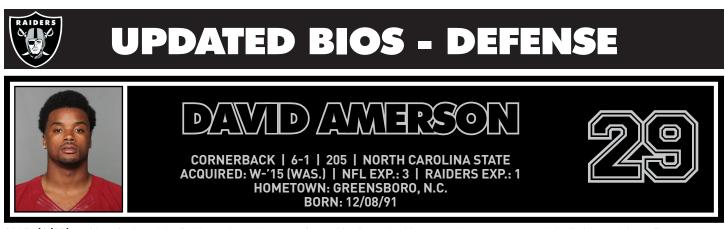


2015: (9/13) vs. Cin.: Started Raiders debut at safety...Posted one tackle before leaving the game in the first quarter due to a knee injury... Placed on Reserve/Injured - Designated for Return list on Sept. 15...Returned to practice on Oct. 27...(11/15) vs. Min.: Returned to action, starting at safety...Recorded five tackles (four solo).

| | ANNENPS CA | राबन्द्र ह | 572-ST | STICS | | | | | | | | | | | | |
|--------|--------------|------------|--------|---------|------|-------|-------|------|-----|------|-----|----|----|----|----|------|
| | | | INTE | FUMBLES | | | | | | | | | | | | |
| Year | Team | GP | GS | Total | Solo | Asst. | Sacks | Yds. | No. | Yds. | Lg. | TD | PD | FF | FR | Yds. |
| 2010 | Philadelphia | 13 | 13 | 59 | 43 | 16 | 2.0 | 17.0 | 3 | 27 | 16 | 0 | 7 | 1 | 0 | 7 |
| 2011 | Philadelphia | 15 | 12 | 76 | 52 | 24 | 0.0 | 0.0 | 2 | 44 | 31 | 0 | 6 | 0 | 0 | 0 |
| 2012 | Philadelphia | 15 | 13 | 81 | 60 | 21 | 0.0 | 0.0 | 0 | 0 | - | 0 | 6 | 0 | 0 | 0 |
| 2013 | Philadelphia | 16 | 16 | 94 | 56 | 38 | 1.0 | 8.0 | 1 | 43 | 43 | 0 | 4 | 0 | 0 | 0 |
| 2014 | Philadelphia | 15 | 15 | 70 | 46 | 24 | 1.0 | 9.0 | 4 | 45 | 40 | 0 | 5 | 2 | 3 | 25 |
| 2015 | Oakland | 2 | 2 | 6 | 5 | 1 | 0.0 | 0.0 | 0 | 0 | - | 0 | 0 | 0 | 0 | 0 |
| Totals | | 76 | 71 | 386 | 262 | 124 | 4.0 | 34.0 | 10 | 159 | 43 | 0 | 28 | 3 | 3 | 32 |
| POSTS | EASON | | | | | | | | | | | | | | | |
| 2013 | Philadelphia | 1 | 1 | 6 | 6 | 0 | 0.0 | 0.0 | 0 | 0 | - | 0 | 1 | 0 | 0 | 0 |
| Totals | • | 1 | 1 | 6 | 6 | 0 | 0.0 | 0.0 | 0 | 0 | - | 0 | 1 | 0 | 0 | 0 |

EMADE ANNEL CAMELET ANNE

| | | | | | | TACKLE | S | | | INTER | CEPTI | ONS | | F | UMBL | ES |
|---------------|----------|-----|-------|-------|-------|---------|-----------|----------|-------|---------|-------|-----|----|----|------|------|
| Date | Opponent | W/L | GP/GS | Total | Solo | Asst. | Sacks | Yds. | No. | Yds. | Lg. | TD | PD | FF | FR | Yds. |
| 9/13 | Cin. | L | 1/1 | 1 | 1 | 0 | 0.0 | 0.0 | 0 | 0 | - | 0 | 0 | 0 | 0 | 0 |
| 9/20 | Bal. | W | | (| RESER | VE/INJU | IRED - DI | ESIGNATE | D FOR | RETURN |) | | | | | |
| 9/27 | at Cle. | W | | (| RESER | VE/INJU | IRED - DI | ESIGNATE | D FOR | RETURN |) | | | | | |
| 10/4 | at Chi. | L | | (| RESER | VE/INJU | IRED - DI | ESIGNATE | D FOR | RETURN |) | | | | | |
| 10/11 | Den. | L | | (| RESER | VE/INJU | IRED - DI | ESIGNATE | D FOR | RETURN |) | | | | | |
| 10/25 | at SD | W | | (| RESER | VE/INJU | IRED - DI | ESIGNATE | D FOR | RETURN |) | | | | | |
| 11/1 | NYJ | W | | (| RESER | VE/INJU | IRED - RI | ETURNED | TO PR | ACTICE) | | | | | | |
| 11/8 | at Pit. | L | | (| RESER | VE/INJU | IRED - RI | ETURNED | TO PR | ACTICE) | | | | | | |
| 11/15 | Min. | L | 1/1 | 5 | 4 | 1 | 0.0 | 0.0 | 0 | 0 | - | 0 | 0 | 0 | 0 | 0 |
| 11/22 | at Det. | | | | | | | | | | | | | | | |
| 11/29 | at Ten. | | | | | | | | | | | | | | | |
| 12/6 | KC | | | | | | | | | | | | | | | |
| 12/13 | at Den. | | | | | | | | | | | | | | | |
| 12/20 | GB | | | | | | | | | | | | | | | |
| 12/24 | SD | | | | | | | | | | | | | | | |
| <u>1/3/16</u> | at KC | | | | | | | | | | | | | | | |
| Totals | | 4-5 | 2/2 | 6 | 5 | 1 | 0.0 | 0.0 | 0 | 0 | - | 0 | 0 | 0 | 0 | 0 |



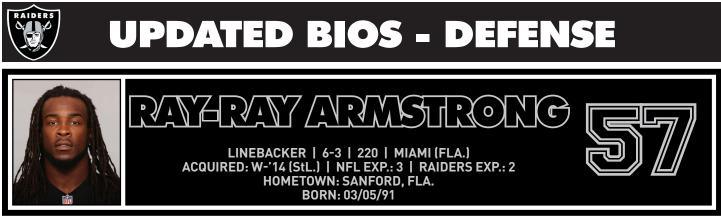
2015: (9/27) at Cle.: Claimed by Raiders via waivers on Sept. 22...Saw significant action at cornerback in Raiders debut...Totaled three tackles (two solo)...(10/4) at Chi.: Made first start of the season and notched seven tackles (five), falling just one short of his career high... Forced a fumble on a hit of RB Matt Forte in the third quarter that was recovered by DT Stacy McGee, setting up a field goal drive...Also notched a pass defensed...(10/11) vs. Den.: Made second-straight start, posting five tackles (four) and one pass defensed....(10/25) at SD: Played a key part in road victory, helping limit Chargers passing attack through majority of the game...Credited with six tackles (five) and one pass defensed...(11/1) vs. NYJ: Posted seven solo tackles and two passes defensed....Registered a hit on QB Geno Smith along the sideline to halt a fourth-quarter run...(11/8) at Pit.: Recorded first interception as a Raider, picking off a QB Ben Roethlisberger pass in the third quarter...Posted a season-high eight solo tackles and three passes defensed...(11/15) vs. Min.: Posted one solo stop.

| | DAMESON | PS CAL | 133 .5 | STEATE | FIGS | | | | | | | | | | | |
|--------|------------|--------|---------------|--------|------|--------|-------|------|-----|------|-------|------|----|----|------|------|
| | | | | | | TACKLE | S | | | INTE | RCEPT | IONS | | F | UMBL | ES |
| Year | Team | GP | GS | Total | Solo | Asst. | Sacks | Yds. | No. | Yds. | Lg. | TD | PD | FF | FR | Yds. |
| 2013 | Washington | 16 | 8 | 47 | 39 | 8 | 0.0 | 0.0 | 2 | 45 | 45t | 1 | 10 | 0 | 0 | 0 |
| 2014 | Washington | 15 | 15 | 61 | 52 | 9 | 0.0 | 0.0 | 0 | 0 | - | 0 | 7 | 0 | 0 | 0 |
| 2015 | Was./Oak. | 9 | 5 | 39 | 34 | 5 | 0.0 | 0.0 | 1 | 1 | - | 0 | 9 | 1 | 0 | 0 |
| Totals | | 40 | 28 | 147 | 125 | 22 | 0.0 | 0.0 | 3 | 46 | 45 | 1 | 26 | 1 | 0 | 0 |

DAVID AMERSON CAMERBY CAME

| | | | | | | TACKLE | S | | | INTE | RCEPT | ONS | | F | UMBL | ES |
|--------|----------|-----|-------|-------|------|--------|-------|------|-----|------|-------|-----|----|----|------|------|
| Date | Opponent | W/L | GP/GS | Total | Solo | Asst. | Sacks | Yds. | No. | Yds. | Lg. | TD | PD | FF | FR | Yds. |
| 9/13 | Mia.* | L | 1/0 | 2 | 2 | 0 | 0.0 | 0.0 | 0 | 0 | - | 0 | 1 | 0 | 0 | 0 |
| 9/20 | StL.* | W | 1/0 | 0 | 0 | 0 | 0.0 | 0.0 | 0 | 0 | - | 0 | 0 | 0 | 0 | 0 |
| 9/27 | at Cle. | W | 1/0 | 3 | 2 | 1 | 0.0 | 0.0 | 0 | 0 | - | 0 | 0 | 0 | 0 | 0 |
| 10/4 | at Chi. | L | 1/1 | 7 | 5 | 2 | 0.0 | 0.0 | 0 | 0 | - | 0 | 1 | 1 | 0 | 0 |
| 10/11 | Den. | L | 1/1 | 5 | 4 | 1 | 0.0 | 0.0 | 0 | 0 | - | 0 | 1 | 0 | 0 | 0 |
| 10/25 | at SD | W | 1/1 | 6 | 5 | 1 | 0.0 | 0.0 | 0 | 0 | - | 0 | 1 | 0 | 0 | 0 |
| 11/1 | NYJ | W | 1/1 | 7 | 7 | 0 | 0.0 | 0.0 | 0 | 0 | - | 0 | 2 | 0 | 0 | 0 |
| 11/8 | at Pit. | L | 1/1 | 8 | 8 | 0 | 0.0 | 0.0 | 1 | 1 | 1 | 0 | 3 | 0 | 0 | 0 |
| 11/15 | Min. | L | 1/0 | 1 | 1 | 0 | 0.0 | 0.0 | 0 | 0 | - | 0 | 0 | 0 | 0 | 0 |
| 11/22 | at Det. | | | | | | | | | | | | | | | |
| 11/29 | at Ten. | | | | | | | | | | | | | | | |
| 12/6 | KC | | | | | | | | | | | | | | | |
| 12/13 | at Den. | | | | | | | | | | | | | | | |
| 12/20 | GB | | | | | | | | | | | | | | | |
| 12/24 | SD | | | | | | | | | | | | | | | |
| 1/3/16 | at KC | | | | | | | | | | | | | | | |
| Totals | | 4-5 | 9/5 | 39 | 34 | 5 | 0.0 | 0.0 | 1 | 1 | 1 | 0 | 9 | 1 | 0 | 0 |

* w/ Was.




2015: (9/13) vs. Cin.: Started at strongside linebacker...Posted five solo tackles...(9/20) vs. Bal.: Posted two solo tackles...(9/27) at Cle.: Recorded team's first sack of the season, getting to QB Josh McCown for a 3-yard loss in the first quarter...Credited with one solo tackle... (10/4) at Chi.: Played on special teams and defense, posting three solo tackles...Combined with LB Neiron Ball to record a special teams stop on a third quarter punt...Posted a huge stop of RB Matt Forte for no gain on a third-and-goal play in the second quarter, forcing the Bears to settle for a field goal...(10/11) vs. Den.: Played on defense and special teams...(10/25) at SD: Saw extensive action on defense in place of an injured Neiron Ball...Posted six tackles (four)...(11/1) vs. NYJ: Saw action on special teams and defense...Registered a hit on QB Geno Smith in the fourth quarter...Posted a special teams tackle on a fourth-quarter punt...(11/8) at Pit.: Excelled on special teams, recovering a fumble on a fourth-quarter punt and posting a special teams tackle...(11/15) vs. Min.: Notched a special teams tackle, posting a stop of PR Marcus Sherels on a fourth-quarter punt..

| RA | ZATARMET | RONGE | 3 CA: | ALLE | TATE | FIGS | | | | | | | | | | |
|--------|-----------|-------|-------|-------|------|--------|-------|------|-----|------|-------|------|----|----|------|------|
| | | | | | | TACKLE | S | | | INTE | RCEPT | IONS | | F | UMBL | ES |
| Year | Team | GP | GS | Total | Solo | Asst. | Sacks | Yds. | No. | Yds. | Lg. | TD | PD | FF | FR | Yds. |
| 2013 | St. Louis | 16 | 0 | 3 | 3 | 0 | 0.0 | 0.0 | 0 | 0 | - | 0 | 0 | 0 | 1 | 0 |
| 2014 | StL./Oak. | 15 | 3 | 27 | 17 | 10 | 0.0 | 0.0 | 0 | 0 | - | 0 | 1 | 1 | 0 | 0 |
| 2015 | Oakland | 9 | 2 | 17 | 15 | 2 | 1.0 | 3.0 | 0 | 0 | - | 0 | 0 | 0 | 0 | 0 |
| Totals | | 40 | 5 | 47 | 35 | 12 | 1.0 | 3.0 | 0 | 0 | - | 0 | 1 | 1 | 1 | 0 |

RATERAT ARMSTRONG CAME BY CAME

| | | | | | | TACKLE | S | | | INTE | RCEPT | IONS | | F | UMBL | ES |
|---------------|----------|-----|-------|-------|------|--------|-------|------|-----|------|-------|------|----|----|------|------|
| Date | Opponent | W/L | GP/GS | Total | Solo | Asst. | Sacks | Yds. | No. | Yds. | Lg. | TD | PD | FF | FR | Yds. |
| 9/13 | Cin. | L | 1/1 | 5 | 5 | 0 | 0.0 | 0.0 | 0 | 0 | - | 0 | 0 | 0 | 0 | 0 |
| 9/20 | Bal. | W | 1/1 | 2 | 2 | 0 | 0.0 | 0.0 | 0 | 0 | - | 0 | 0 | 0 | 0 | 0 |
| 9/27 | at Cle. | W | 1/0 | 1 | 1 | 0 | 1.0 | 3.0 | 0 | 0 | - | 0 | 0 | 0 | 0 | 0 |
| 10/4 | at Chi. | L | 1/0 | 3 | 3 | 0 | 0.0 | 0.0 | 0 | 0 | - | 0 | 0 | 0 | 0 | 0 |
| 10/11 | Den. | L | 1/0 | 0 | 0 | 0 | 0.0 | 0.0 | 0 | 0 | - | 0 | 0 | 0 | 0 | 0 |
| 10/25 | at SD | W | 1/0 | 6 | 4 | 2 | 0.0 | 0.0 | 0 | 0 | - | 0 | 0 | 0 | 0 | 0 |
| 11/1 | NYJ | W | 1/0 | 0 | 0 | 0 | 0.0 | 0.0 | 0 | 0 | - | 0 | 0 | 0 | 0 | 0 |
| 11/8 | at Pit. | L | 1/0 | 0 | 0 | 0 | 0.0 | 0.0 | 0 | 0 | - | 0 | 0 | 0 | 0 | 0 |
| 11/15 | Min. | L | 1/1 | 0 | 0 | 0 | 0.0 | 0.0 | 0 | 0 | - | 0 | 0 | 0 | 0 | 0 |
| 11/22 | at Det. | | | | | | | | | | | | | | | |
| 11/29 | at Ten. | | | | | | | | | | | | | | | |
| 12/6 | KC | | | | | | | | | | | | | | | |
| 12/13 | at Den. | | | | | | | | | | | | | | | |
| 12/20 | GB | | | | | | | | | | | | | | | |
| 12/24 | SD | | | | | | | | | | | | | | | |
| <u>1/3/16</u> | at KC | | | | | | | | | | | | | | | |
| Totals | | 4-5 | 9/2 | 17 | 15 | 2 | 1.0 | 3.0 | 0 | 0 | - | 0 | 0 | 0 | 0 | 0 |



2015: (9/13) vs. Cin.: Played significant action at safety after Nate Allen left the game due to injury...Tied for second on the team with 10 tackles (six solo), just one shy of his career high...(9/20) vs. Bal.: Played at safety and special teams, notching five tackles (two)...(9/27) at Cle.: Stopped RB Duke Johnson for no gain on a third-quarter passing play...Credited with one solo tackle and one pass defensed... (10/4) at Chi.: Saw significant time at safety in place of an injured TJ Carrie...Recorded four tackles (two)...(10/11) vs. Den.: Assisted on one tackle...(10/25) at SD: Played on defense and special teams...Notched first special teams tackle of the season on a second-quarter kickoff...(11/1) vs. NYJ: Made first start of the season...Racked up seven tackles (five) and posted a pass defensed...(11/8) at Pit.: Started second-straight game and notched five tackles (four) and one pass defensed...Assisted on a special teams stop in punt coverage in the first quarter...(11/15) vs. Min.: Played primarily on special teams.

| L/N.323 | Y AGANTEPS | QN31= | RST | MGU | Æ | | | | | | | | | | | |
|---------|--------------|-------|-----|-------|------|--------|-------|------|-----|------|-------|-----|----|----|------|------|
| | | | | | | TACKLE | S | | | INTE | RCEPT | ONS | | F | UMBL | ES |
| Year | Team | GP | GS | Total | Solo | Asst. | Sacks | Yds. | No. | Yds. | Lg. | TD | PD | FF | FR | Yds. |
| 2010 | Tampa Bay | 2 | 0 | 1 | 1 | 0 | 0.0 | 0.0 | 1 | 4 | 4 | 0 | 1 | 0 | 0 | 0 |
| 2011 | Tampa Bay | 10 | 0 | 10 | 9 | 1 | 0.0 | 0.0 | 0 | 0 | - | 0 | 0 | 1 | 0 | 0 |
| 2013 | Indianapolis | 5 | 0 | 0 | 0 | 0 | 0.0 | 0.0 | 0 | 0 | - | 0 | 0 | 0 | 0 | 0 |
| 2014 | Oakland | 6 | 2 | 23 | 18 | 5 | 0.0 | 0.0 | 0 | 0 | - | 0 | 0 | 1 | 0 | 0 |
| 2015 | Oakland | 9 | 2 | 33 | 20 | 13 | 0.0 | 0.0 | 0 | 0 | - | 0 | 3 | 0 | 0 | 0 |
| Totals | | 32 | 4 | 67 | 48 | 19 | 0.0 | 0.0 | 1 | 4 | 4 | 0 | 4 | 2 | 0 | 0 |

LARRY AGANNE OAME-BY/GAME

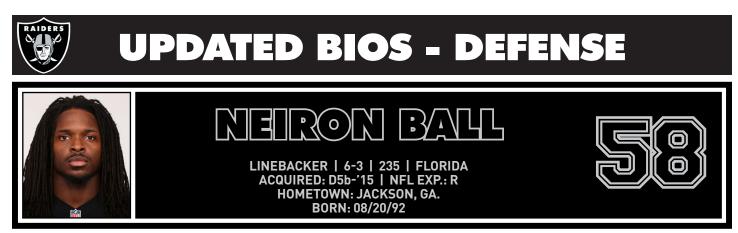
| | | | | | | TACKLE | S | | | INTE | RCEPT | ONS | | F | UMBL | ES |
|---------------|----------|-----|-------|-------|------|--------|-------|------|-----|------|-------|-----|----|----|------|------|
| Date | Opponent | W/L | GP/GS | Total | Solo | Asst. | Sacks | Yds. | No. | Yds. | Lg. | TD | PD | FF | FR | Yds. |
| 9/13 | Cin. | L | 1/0 | 10 | 6 | 4 | 0.0 | 0.0 | 0 | 0 | - | 0 | 0 | 0 | 0 | 0 |
| 9/20 | Bal. | W | 1/0 | 5 | 2 | 3 | 0.0 | 0.0 | 0 | 0 | - | 0 | 0 | 0 | 0 | 0 |
| 9/27 | at Cle. | W | 1/0 | 1 | 1 | 0 | 0.0 | 0.0 | 0 | 0 | - | 0 | 1 | 0 | 0 | 0 |
| 10/4 | at Chi. | L | 1/0 | 4 | 2 | 2 | 0.0 | 0.0 | 0 | 0 | - | 0 | 0 | 0 | 0 | 0 |
| 10/11 | Den. | L | 1/0 | 1 | 0 | 1 | 0.0 | 0.0 | 0 | 0 | - | 0 | 0 | 0 | 0 | 0 |
| 10/25 | at SD | W | 1/0 | 0 | 0 | 0 | 0.0 | 0.0 | 0 | 0 | - | 0 | 0 | 0 | 0 | 0 |
| 11/1 | NYJ | W | 1/1 | 7 | 5 | 2 | 0.0 | 0.0 | 0 | 0 | - | 0 | 1 | 0 | 0 | 0 |
| 11/8 | at Pit. | L | 1/1 | 5 | 4 | 1 | 0.0 | 0.0 | 0 | 0 | - | 0 | 1 | 0 | 0 | 0 |
| 11/15 | Min. | L | 1/0 | 0 | 0 | 0 | 0.0 | 0.0 | 0 | 0 | - | 0 | 0 | 0 | 0 | 0 |
| 11/22 | at Det. | | | | | | | | | | | | | | | |
| 11/29 | at Ten. | | | | | | | | | | | | | | | l |
| 12/6 | KC | | | | | | | | | | | | | | | |
| 12/13 | at Den. | | | | | | | | | | | | | | | l |
| 12/20 | GB | | | | | | | | | | | | | | | |
| 12/24 | SD | | | | | | | | | | | | | | | |
| <u>1/3/16</u> | at KC | | | | | | | | | | | | | | | |
| Totals | | 4-5 | 9/2 | 33 | 20 | 13 | 0.0 | 0.0 | 0 | 0 | - | 0 | 3 | 0 | 0 | 0 |



2015: (9/13) vs. Cin.: Saw action in a reserve role, assisting on one tackle...(9/20) vs. Bal.: Saw action on the defensive line, posting a career-high four tackles (three solo)...(9/27) at Cle.: Batted down a pass at the line of scrimmage on Cleveland's final drive of the game for his first-career pass defensed...Posted one solo tackle...(10/4) at Chi.: Blocked a first-quarter PAT attempt on special teams...Also posted three tackles (two), including a second-quarter stop of RB Matt Forte for no gain...(10/11) vs. Den.: Inactive due to a concussion...(10/25) at SD: Inactive...(11/1) vs. NYJ: Returned to action and recorded first-career sack...Got to QB Geno Smith for a 3-yard loss on a third-and-1 play in the third quarter to force a punt...Also stopped RB Chris Ivory in the backfield for a 4-yard loss in the fourth quarter...Finished with a season-high five tackles (three)...(11/8) at Pit.: Made first career start...(11/15) vs. Min.: Notched two solo tackles.

| DEN | CO AUTRY | S GNJE: | RST | MGU | Œ | | | | | | | | | | | |
|--------|----------|---------|-----|-------|------|--------|-------|------|-----|------|-------|------|----|----|------|------|
| | | | | | | TACKLE | S | | | INTE | RCEPT | IONS | | F | UMBL | ES |
| Year | Team | GP | GS | Total | Solo | Asst. | Sacks | Yds. | No. | Yds. | Lg. | TD | PD | FF | FR | Yds. |
| 2014 | Oakland | 10 | 0 | 13 | 8 | 5 | 0.0 | 0.0 | 0 | 0 | - | 0 | 0 | 0 | 0 | 0 |
| 2015 | Oakland | 7 | 1 | 16 | 11 | 5 | 1.0 | 3.0 | 0 | 0 | - | 0 | 1 | 0 | 0 | 0 |
| Totals | | 17 | 1 | 29 | 19 | 10 | 1.0 | 3.0 | 0 | 0 | - | 0 | 1 | 0 | 0 | 0 |

| DEN | CARLES OF | C CLIV | E-B74CL | T | | | | | | | | | | | | |
|--------|-----------|--------|---------|----------|------|--------|----------|---------|-----|------|-------|------|----|----|------|------|
| | | | | | | TACKLE | S | | | INTE | RCEPT | IONS | | F | UMBL | ES |
| Date | Opponent | W/L | GP/GS | Total | Solo | Asst. | Sacks | Yds. | No. | Yds. | Lg. | TD | PD | FF | FR | Yds. |
| 9/13 | Cin. | L | 1/0 | 1 | 0 | 1 | 0.0 | 0.0 | 0 | 0 | - | 0 | 0 | 0 | 0 | 0 |
| 9/20 | Bal. | W | 1/0 | 4 | 3 | 1 | 0.0 | 0.0 | 0 | 0 | - | 0 | 0 | 0 | 0 | 0 |
| 9/27 | at Cle. | W | 1/0 | 1 | 1 | 0 | 0.0 | 0.0 | 0 | 0 | - | 0 | 1 | 0 | 0 | 0 |
| 10/4 | at Chi. | L | 1/0 | 3 | 2 | 1 | 0.0 | 0.0 | 0 | 0 | - | 0 | 0 | 0 | 0 | 0 |
| 10/11 | Den. | L | | | () | NACTIV | E - CONC | USSION) | | | | | | | | |
| 10/25 | at SD | W | | | () | NACTIV | E - CONC | USSION) | | | | | | | | |
| 11/1 | NYJ | W | 1/0 | 5 | 3 | 2 | 1.0 | 3.0 | 0 | 0 | - | 0 | 0 | 0 | 0 | 0 |
| 11/8 | at Pit. | L | 1/1 | 0 | 0 | 0 | 0.0 | 0.0 | 0 | 0 | - | 0 | 0 | 0 | 0 | 0 |
| 11/15 | Min. | L | 1/0 | 2 | 2 | 0 | 0.0 | 0.0 | 0 | 0 | - | 0 | 0 | 0 | 0 | 0 |
| 11/22 | at Det. | | | | | | | | | | | | | | | |
| 11/29 | at Ten. | | | | | | | | | | | | | | | |
| 12/6 | KC | | | | | | | | | | | | | | | |
| 12/13 | at Den. | | | | | | | | | | | | | | | |
| 12/20 | GB | | | | | | | | | | | | | | | |
| 12/24 | SD | | | | | | | | | | | | | | | |
| 1/3/16 | at KC | | | | | | | | | | | | | | | |
| Totals | | 4-5 | 7/1 | 16 | 11 | 5 | 1.0 | 3.0 | 0 | 0 | - | 0 | 1 | 0 | 0 | 0 |



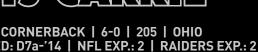
2015: (9/13) vs. Cin.: Saw action on special teams in NFL debut...Posted a special teams tackle on kickoff coverage in the fourth quarter... (9/20) vs. Bal.: Played primarily on special teams...(9/27) at Cle.: Made two key plays late in the game to help seal a Raiders victory... Recovered a fumble on muffed fourth-quarter punt...Notched first-career sack on a second-and-8 play on the Browns' final drive, dropping QB Josh McCown for a 6-yard loss...Credited with one assisted tackle...(10/4) at Chi.: Notched two special teams stops, recording a tackle in punt coverage and assisting on a stop along with LB Ray-Ray Armstrong on a third-quarter punt...(10/11) vs. Den.: Made firstcareer start and excelled in coverage, helping limit Denver tight ends to zero catches...Credited with five tackles (three solo) and one pass defensed...Added a tackle on punt coverage...(10/25) at SD: Made second-straight start...Totaled three tackles (one) before leaving the game with a knee injury...(11/1) vs. NYJ: Inactive...(11/8) at Pit.: Inactive...(11/15) vs. Min.: Inactive.

| RER | ON DAL K S | GAREE S | STA | ISTIC | 3 | | | | | | | | | | | |
|--------|-----------------------|----------------|-----|-------|------|--------|-------|------|-----|------|-------|-----|----|----|------|------|
| | | | | | | TACKLE | S | | | INTE | RCEPT | ONS | | F | UMBL | ES |
| Year | Team | GP | GS | Total | Solo | Asst. | Sacks | Yds. | No. | Yds. | Lg. | TD | PD | FF | FR | Yds. |
| 2015 | Oakland | 6 | 2 | 9 | 4 | 5 | 1.0 | 6.0 | 0 | 0 | - | 0 | 1 | 0 | 0 | 0 |
| Totals | | 6 | 2 | 9 | 4 | 5 | 1.0 | 6.0 | 0 | 0 | - | 0 | 1 | 0 | 0 | 0 |

| | | | | | | TACKLE | S | | | INTER | RCEPT | ONS | | F | UMBL | ES |
|--------|----------|-----|-------|-------|------|--------|----------|------|-----|-------|-------|-----|----|----|------|------|
| Date | Opponent | W/L | GP/GS | Total | Solo | Asst. | Sacks | Yds. | No. | Yds. | Lg. | TD | PD | FF | FR | Yds. |
| 9/13 | Cin. | L | 1/0 | 0 | 0 | 0 | 0.0 | 0.0 | 0 | 0 | - | 0 | 0 | 0 | 0 | 0 |
| 9/20 | Bal. | W | 1/0 | 0 | 0 | 0 | 0.0 | 0.0 | 0 | 0 | - | 0 | 0 | 0 | 0 | 0 |
| 9/27 | at Cle. | W | 1/0 | 1 | 0 | 1 | 1.0 | 6.0 | 0 | 0 | - | 0 | 0 | 0 | 0 | 0 |
| 10/4 | at Chi. | L | 1/0 | 0 | 0 | 0 | 0.0 | 0.0 | 0 | 0 | - | 0 | 0 | 0 | 0 | 0 |
| 10/11 | Den. | L | 1/1 | 5 | 3 | 2 | 0.0 | 0.0 | 0 | 0 | - | 0 | 1 | 0 | 0 | 0 |
| 10/25 | at SD | W | 1/1 | 3 | 1 | 2 | 0.0 | 0.0 | 0 | 0 | - | 0 | 0 | 0 | 0 | 0 |
| 11/1 | NYJ | W | | | () | NACTIV | E - KNEE | | | | | | | | | |
| 11/8 | at Pit. | L | | | () | NACTIV | E - KNEE | | | | | | | | | |
| 11/15 | Min. | L | | | () | NACTIV | E - KNEE | | | | | | | | | |
| 11/22 | at Det. | | | | | | | | | | | | | | | |
| 11/29 | at Ten. | | | | | | | | | | | | | | | |
| 12/6 | KC | | | | | | | | | | | | | | | |
| 12/13 | at Den. | | | | | | | | | | | | | | | |
| 12/20 | GB | | | | | | | | | | | | | | | |
| 12/24 | SD | | | | | | | | | | | | | | | |
| 1/3/16 | at KC | | | | | | | | | | | | | | | |
| Totals | | 4-5 | 6/2 | 9 | 4 | 5 | 1.0 | 6.0 | 0 | 0 | - | 0 | 1 | 0 | 0 | 0 |



| TJ GARRE | |
|----------|--|
|----------|--|



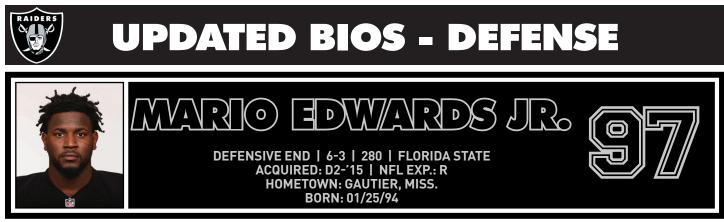


CORNERBACK | 6-0 | 205 | OHIO ACQUIRED: D7a-'14 | NFL EXP.: 2 | RAIDERS EXP.: 2 HOMETOWN: ANTIOCH, CALIF. BORN: 07/28/90

2015: (9/13) vs. Cin.: Started the season opener at cornerback...Credited with six tackles (five solo) and one pass defensed...Also pushed WR A.J. Green out of bounds for no gain on a third-down play to force a Bengals field goal in the second quarter...Also returned three punts for 27 yards (9.0 avg.)...(9/20) vs. Bal.: Forced second-career fumble on a first-quarter tackle of WR Kamar Aiken...Fumble was recovered by LB Curtis Lofton and set up a Raiders field goal...Also recorded four tackles (three)...(9/27) at Cle.: Made first-career start at safety, shifting positions to assist a banged-up secondary...Excelled at the new spot, posting three solo tackles and two passes defensed with two near interceptions...(10/4) at Chi.: Made second straight start at safety...Had a season-long 22-yard punt return in the second quarter that set up a Raiders touchdown drive...Posted two tackles (one)...Left game with a chest injury...(10/11) vs. Den.: Made third-straight start at safety and contributed four tackles (three) and one pass defensed...(10/25) at SD: Contested a pass attempt on the game's first drive, leading to interception by LB Malcolm Smith and an eventual Raiders touchdown...Totaled three tackles (one) and one pass defensed... Also returned a career-high five punts for 50 yards with a long return of 18 yards...(11/1) vs. NYJ: Posted two solo tackles and two passes defensed....(11/8) at Pit:. Inactive with shoulder and hip injuries...(11/15) vs. Min.: Returned to cornerback with the return of S Nate Al-len...Notched two tackles (one).

| TJ GA | RRIES CA | RERSE | TIGU | 195 | | | | | | | | | | | | |
|-------------|----------|-------|------|-------|------|--------|-------|------|------|------|-------|------|----|----|------|------|
| | | | | | | TACKLE | S | | | INTE | RCEPT | IONS | | F | UMBL | ES |
| Year | Team | GP | GS | Total | Solo | Asst. | Sacks | Yds. | No. | Yds. | Lg. | TD | PD | FF | FR | Yds. |
| 2014 | Oakland | 13 | 4 | 48 | 40 | 8 | 0.0 | 0.0 | 1 | 28 | 28 | 0 | 12 | 1 | 1 | 0 |
| 2015 | Oakland | 8 | 7 | 26 | 19 | 7 | 0.0 | 0.0 | 0 | 0 | - | 0 | 7 | 1 | 0 | 0 |
| Totals | | 21 | 11 | 74 | 59 | 15 | 0.0 | 0.0 | 1 | 28 | 28 | 0 | 19 | 2 | 1 | 0 |
| RETUR | RNS | | | | | | | | | | | | | | | |
| | | | | | | KICKOF | F | | | | PUNT | | | | | |
| Year | Team | GP | GS | Ret. | Yds. | Avg. | Lg. | TD | Ret. | Yds. | Avg. | Lg. | TD | | | |
| 2014 | Oakland | 13 | 4 | 15 | 362 | 24.1 | 42 | 0 | 26 | 195 | 7.5 | 27 | 0 | | | |
| <u>2015</u> | Oakland | 3 | 3 | 0 | 0 | - | - | 0 | 19 | 118 | 6.2 | 22 | 0 | | | |
| Totals | | 16 | 7 | 15 | 362 | 24.1 | 42 | 0 | 45 | 313 | 7.0 | 27 | 0 | | | |

| | | | | | | TACKLE | S | | | INTE | RCEPT | IONS | | F | UMBL | FS |
|--------|----------|-----|-------|-------|------|--------|----------|---------|-----|------|-------|------|----|----|------|------|
| Date | Opponent | W/L | GP/GS | Total | Solo | Asst. | Sacks | Yds. | No. | Yds. | Lg. | TD | PD | FF | FR | Yds. |
| 9/13 | Cin. | L | 1/1 | 6 | 5 | 1 | 0.0 | 0.0 | 0 | 0 | - | 0 | 1 | 0 | 0 | 0 |
| 9/20 | Bal. | W | 1/1 | 4 | 3 | 1 | 0.0 | 0.0 | 0 | 0 | - | 0 | 0 | 1 | 0 | 0 |
| 9/27 | at Cle. | W | 1/1 | 3 | 3 | 0 | 0.0 | 0.0 | 0 | 0 | - | 0 | 2 | 0 | 0 | 0 |
| 10/4 | at Chi. | L | 1/1 | 2 | 1 | 1 | 0.0 | 0.0 | 0 | 0 | - | 0 | 0 | 0 | 0 | 0 |
| 10/11 | Den. | L | 1/1 | 4 | 3 | 1 | 0.0 | 0.0 | 0 | 0 | - | 0 | 1 | 0 | 0 | 0 |
| 10/25 | at SD | W | 1/1 | 3 | 1 | 2 | 0.0 | 0.0 | 0 | 0 | - | 0 | 1 | 0 | 0 | 0 |
| 11/1 | NYJ | W | 1/0 | 2 | 2 | 0 | 0.0 | 0.0 | 0 | 0 | - | 0 | 2 | 0 | 0 | 0 |
| 11/8 | at Pit. | | | | () | NACTIV | E - SHOU | LDER/HI | P) | | | | | | | |
| 11/15 | Min. | L | 1/1 | 2 | 1 | 1 | 0.0 | 0.0 | 0 | 0 | - | 0 | 0 | 0 | 0 | 0 |
| 11/22 | at Det. | | | | | | | | | | | | | | | |
| 11/29 | at Ten. | | | | | | | | | | | | | | | |
| 12/6 | KC | | | | | | | | | | | | | | | |
| 12/13 | at Den. | | | | | | | | | | | | | | | |
| 12/20 | GB | | | | | | | | | | | | | | | |
| 12/24 | SD | | | | | | | | | | | | | | | |
| 1/3/16 | at KC | | | | | | | | | | | | | | | |
| Totals | | 4-5 | 8/7 | 26 | 19 | 7 | 0.0 | 0.0 | 0 | 0 | - | 0 | 7 | 1 | 0 | 0 |



2015: (9/13) vs. Cin.: Made NFL debut, seeing limited time on defense...(9/20) vs. Bal.: Played on defense...(9/27) at Cle.: Saw brief action on defense...(10/4) at Chi.: Played significant snaps on defense, posting first-career solo tackle...Stopped RB Matt Forte for no gain on a first-quarter running play...Credited with a forced fumble with a hit on TE Martellus Bennett in the first quarter...(10/11) vs. Den.: Made first-career start at defensive tackle and posted top all-around game to date...Credited with six tackles (four solo) and shared first-career sack with LB Aldon Smith...Got to QB Peyton Manning for a 4-yard loss on a fourth-quarter drive to help force a punt in a one-score game...Also teamed with LB Khalil Mack to stop RB Ronnie Hillman for a 1-yard loss in the second quarter...(10/25) at SD: Started second-straight game...Stopped RB Melvin Gordon for no gain on a third-quarter running play...Credited with two solo tackles and one pass defensed...(11/1) vs. NYJ: Stopped RB Chris lvory for a 1-yard loss on a third-and-1 play in the first quarter, forcing the Jets to settle for a field goal...Credited with five tackles (four)...(11/8) at Pit.: Recorded four tackles (three)...Stopped RB DeAngelo Williams for no gain on a third-quarter run...(11/15) vs. Min.: Recorded an outstanding all-around performance, leading the team with a season-high 11 tackles (eight)...Recorded his first full sack, dropping QB Teddy Bridgewater along the sideline for a 6-yard loss on a third-and-9 play in the first quarter.

| MAR | O EDWAR | B IL/S | 6473 | IR Su | <u>A</u> 161 | IGS | | | | | | | | | | |
|--------|---------|--------|------|-------|--------------|--------|-------|------|-----|------|-------|-----|----|----|------|------|
| | | | | | | TACKLE | S | | | INTE | RCEPT | ONS | | F | UMBL | ES |
| Year | Team | GP | GS | Total | Solo | Asst. | Sacks | Yds. | No. | Yds. | Lg. | TD | PD | FF | FR | Yds. |
| 2015 | Oakland | 9 | 5 | 29 | 22 | 7 | 1.5 | 8.0 | 0 | 0 | - | 0 | 1 | 1 | 0 | 0 |
| Totals | | 9 | 5 | 29 | 22 | 7 | 1.5 | 8.0 | 0 | 0 | - | 0 | 1 | 1 | 0 | 0 |

| MAR | O EDWAR | DSJE | COME | | EWY | | | | | | | | | | | |
|--------|----------|------|-------|-------|------|--------|-------|------|-----|------|-------|------|----|----|------|------|
| | | | | | | TACKLE | S | | | INTE | RCEPT | IONS | | F | UMBL | ES |
| Date | Opponent | W/L | GP/GS | Total | Solo | Asst. | Sacks | Yds. | No. | Yds. | Lg. | TD | PD | FF | FR | Yds. |
| 9/13 | Cin. | L | 1/0 | 0 | 0 | 0 | 0.0 | 0.0 | 0 | 0 | - | 0 | 0 | 0 | 0 | 0 |
| 9/20 | Bal. | W | 1/0 | 0 | 0 | 0 | 0.0 | 0.0 | 0 | 0 | - | 0 | 0 | 0 | 0 | 0 |
| 9/27 | at Cle. | W | 1/0 | 0 | 0 | 0 | 0.0 | 0.0 | 0 | 0 | - | 0 | 0 | 0 | 0 | 0 |
| 10/4 | at Chi. | L | 1/0 | 1 | 1 | 0 | 0.0 | 0.0 | 0 | 0 | - | 0 | 0 | 1 | 0 | 0 |
| 10/11 | Den. | L | 1/1 | 6 | 4 | 2 | 0.5 | 2.0 | 0 | 0 | - | 0 | 0 | 0 | 0 | 0 |
| 10/25 | at SD | W | 1/1 | 2 | 2 | 0 | 0.0 | 0.0 | 0 | 0 | - | 0 | 1 | 0 | 0 | 0 |
| 11/1 | NYJ | W | 1/1 | 5 | 4 | 1 | 0.0 | 0.0 | 0 | 0 | - | 0 | 0 | 0 | 0 | 0 |
| 11/8 | at Pit. | L | 1/1 | 4 | 3 | 1 | 0.0 | 0.0 | 0 | 0 | - | 0 | 0 | 0 | 0 | 0 |
| 11/15 | Min. | L | 1/1 | 11 | 8 | 3 | 1.0 | 6.0 | 0 | 0 | - | 0 | 0 | 0 | 0 | 0 |
| 11/22 | at Det. | | | | | | | | | | | | | | | |
| 11/29 | at Ten. | | | | | | | | | | | | | | | |
| 12/6 | KC | | | | | | | | | | | | | | | |
| 12/13 | at Den. | | | | | | | | | | | | | | | |
| 12/20 | GB | | | | | | | | | | | | | | | |
| 12/24 | SD | | | | | | | | | | | | | | | |
| 1/3/16 | at KC | | | | | | | | | | | | | | | |
| Totals | | 4-5 | 9/5 | 29 | 22 | 7 | 1.5 | 8.0 | 0 | 0 | - | 0 | 1 | 1 | 0 | 0 |



JUSTIN ELLIS



BORN: 12/27/90

2015: (9/13) vs. Cin.: Started season opener but left game with an ankle injury in the first quarter...(9/20) vs. Bal.: Inactive due to an ankle injury...(9/27) at Cle.: Inactive...(10/4) at Chi.: Returned to action after missing two games due to injury...Posted two tackles (one solo)... (10/11) vs. Den.: Inactive due to an ankle injury...(10/25) at SD: Inactive...(11/1) vs. NYJ: Returned to action after missing two games... Recorded one solo tackle...(11/8) at Pit.: Totaled two solo tackles...(11/15) vs. Min.: Made first start since season opener...Assisted on a stop of RB Adrian Peterson for no gain in the first quarter...Credited with two tackles (one).

| JUST | RI TUU B7 G | MATTRE | | 5TIGS | | | | | | | | | | | | |
|--------|--------------------|--------|----|-------|------|--------|-------|------|-----|------|-------|-----|----|----|------|------|
| | | | | | | TACKLE | S | | | INTE | RCEPT | ONS | | F | UMBL | ES |
| Year | Team | GP | GS | Total | Solo | Asst. | Sacks | Yds. | No. | Yds. | Lg. | TD | PD | FF | FR | Yds. |
| 2014 | Oakland | 16 | 14 | 39 | 21 | 18 | 0.0 | 0.0 | 0 | 0 | - | 0 | 1 | 0 | 0 | 0 |
| 2015 | Oakland | 5 | 2 | 7 | 5 | 2 | 0.0 | 0.0 | 0 | 0 | - | 0 | 0 | 0 | 0 | 0 |
| Totals | | 21 | 16 | 46 | 26 | 20 | 0.0 | 0.0 | 0 | 0 | - | 0 | 1 | 0 | 0 | 0 |

| JUGT | N IL E | £.VMF= | BZGAN | ΓΞ | | | | | | | | | | | | |
|--------|----------|--------|-------|-------|------|--------|----------|------|-----|------|-------|------|----|----|------|------|
| | | | | | | TACKLE | S | | | INTE | RCEPT | IONS | | F | UMBL | ES |
| Date | Opponent | W/L | GP/GS | Total | Solo | Asst. | Sacks | Yds. | No. | Yds. | Lg. | TD | PD | FF | FR | Yds. |
| 9/13 | Cin. | L | 1/1 | 0 | 0 | 0 | 0.0 | 0.0 | 0 | 0 | - | 0 | 0 | 0 | 0 | 0 |
| 9/20 | Bal. | W | | | ••• | | E - ANKL | -, | | | | | | | | |
| 9/27 | at Cle. | W | | | () | NACTIV | E - ANKL | E) | | | | | | | | |
| 10/4 | at Chi. | L | 1/0 | 2 | 1 | 1 | 0.0 | 0.0 | 0 | 0 | - | 0 | 0 | 0 | 0 | 0 |
| 10/11 | Den. | L | | | () | NACTIV | E - ANKL | E) | | | | | | | | |
| 10/25 | at SD | W | | | [] | NACTIV | E - ANKL | E) | | | | | | | | |
| 11/1 | NYJ | W | 1/0 | 1 | 1 | 0 | 0.0 | 0.0 | 0 | 0 | - | 0 | 0 | 0 | 0 | 0 |
| 11/8 | at Pit. | L | 1/0 | 2 | 2 | 0 | 0.0 | 0.0 | 0 | 0 | - | 0 | 0 | 0 | 0 | 0 |
| 11/15 | Min. | L | 1/1 | 2 | 1 | 1 | 0.0 | 0.0 | 0 | 0 | - | 0 | 0 | 0 | 0 | 0 |
| 11/22 | at Det. | | | | | | | | | | | | | | | |
| 11/29 | at Ten. | | | | | | | | | | | | | | | |
| 12/6 | KC | | | | | | | | | | | | | | | |
| 12/13 | at Den. | | | | | | | | | | | | | | | |
| 12/20 | GB | | | | | | | | | | | | | | | |
| 12/24 | SD | | | | | | | | | | | | | | | |
| 1/3/16 | at KC | | | | | | | | | | | | | | | |
| Totals | | 4-5 | 5/2 | 7 | 5 | 2 | 0.0 | 0.0 | 0 | 0 | - | 0 | 0 | 0 | 0 | 0 |



DJ GLANDER




CORNERBACK | 5-11 | 190 | HOUSTON ACQUIRED: D1-'13 | NFL EXP.: 3 | RAIDERS EXP.: 3 HOMETOWN: HOUSTON, TEXAS BORN: 06/27/90

2015: (9/13) vs. Cin.: Started at cornerback and recorded four tackles (three solo)...(9/20) vs. Bal.: Helped lead secondary, posting six tackles (four) and two passes defensed...(9/27) at Cle.: Totaled four tackles (three) and one pass defensed...(10/4) at Chi.: Notched four solo tackles...(10/11) vs. Den.: Racked up a season-high five solo tackles...(10/25) at SD: Notched perhaps his strongest game of the season to date, helping limit San Diego's prolific passing attack...Racked up a career-high 10 solo tackles...Recorded first interception of the season, out-muscling WR Keenan Allen for a second-quarter pass...Pick set up a Raiders field-goal drive...Marked second career interception of QB Philip Rivers...Forced a fumble on a tackle of WR Stevie Johnson in the fourth quarter...Credited with one pass defensed... (11/1) vs. NYJ: Posted three solo tackles...Notched first-career sack, forcing QB Geno Smith out of bounds for a 5-yard loss on a third-and-2 play in the fourth quarter...(11/8) at Pit.: Eclipsed a career high with 13 tackles (11)...Stopped WR Markus Wheaton for a 2-yard loss on a first-quarter pass play...(11/15) vs. Min.: Posted three solo tackles.

| DIH | STDENFS (4: | VIIIS | P ATE | FIES | | | | | | | | | | | | |
|--------|-------------|-------|--------------|-------|------|--------|-------|------|-----|------|-------|------|----|----|------|------|
| | | | | | | TACKLE | S | | | INTE | RCEPT | IONS | | F | UMBL | ES |
| Year | Team | GP | GS | Total | Solo | Asst. | Sacks | Yds. | No. | Yds. | Lg. | TD | PD | FF | FR | Yds. |
| 2013 | Oakland | 8 | 2 | 29 | 23 | 6 | 0.0 | 0.0 | 1 | 0 | 0 | 0 | 2 | 1 | 0 | 0 |
| 2014 | Oakland | 10 | 8 | 45 | 37 | 8 | 0.0 | 0.0 | 1 | -1 | -1 | 0 | 16 | 0 | 0 | 0 |
| 2015 | Oakland | 9 | 9 | 52 | 46 | 6 | 1.0 | 5.0 | 1 | 1 | 1 | 0 | 5 | 1 | 0 | 0 |
| Totals | | 27 | 19 | 126 | 106 | 20 | 1.0 | 5.0 | 3 | 0 | 1 | 0 | 23 | 2 | 0 | 0 |

| DJFL | EXDEN CAR | | 72 0 2001 | | | | | | | | | | | | | |
|--------|-----------|-----|----------------------|-------|------|--------|-------|------|-----|------|-------|------|----|----|------|------|
| | | | | | | TACKLE | S | | | INTE | RCEPT | IONS | | F | UMBL | ES |
| Date | Opponent | W/L | GP/GS | Total | Solo | Asst. | Sacks | Yds. | No. | Yds. | Lg. | TD | PD | FF | FR | Yds. |
| 9/13 | Cin. | L | 1/1 | 4 | 3 | 1 | 0.0 | 0.0 | 0 | 0 | - | 0 | 0 | 0 | 0 | 0 |
| 9/20 | Bal. | W | 1/1 | 6 | 4 | 2 | 0.0 | 0.0 | 0 | 0 | - | 0 | 2 | 0 | 0 | 0 |
| 9/27 | at Cle. | W | 1/1 | 4 | 3 | 1 | 0.0 | 0.0 | 0 | 0 | - | 0 | 1 | 0 | 0 | 0 |
| 10/4 | at Chi. | L | 1/1 | 4 | 4 | 0 | 0.0 | 0.0 | 0 | 0 | - | 0 | 0 | 0 | 0 | 0 |
| 10/11 | Den. | L | 1/1 | 5 | 5 | 0 | 0.0 | 0.0 | 0 | 0 | - | 0 | 0 | 0 | 0 | 0 |
| 10/25 | at SD | W | 1/1 | 10 | 10 | 0 | 0.0 | 0.0 | 1 | 1 | 1 | 0 | 1 | 1 | 0 | 0 |
| 11/1 | NYJ | W | 1/1 | 3 | 3 | 0 | 1.0 | 5.0 | 0 | 0 | - | 0 | 1 | 0 | 0 | 0 |
| 11/8 | at Pit. | L | 1/1 | 13 | 11 | 2 | 0.0 | 0.0 | 0 | 0 | - | 0 | 0 | 0 | 0 | 0 |
| 11/15 | Min. | L | 1/1 | 3 | 3 | 0 | 0.0 | 0.0 | 0 | 0 | - | 0 | 0 | 0 | 0 | 0 |
| 11/22 | at Det. | | | | | | | | | | | | | | | |
| 11/29 | at Ten. | | | | | | | | | | | | | | | |
| 12/6 | KC | | | | | | | | | | | | | | | |
| 12/13 | at Den. | | | | | | | | | | | | | | | |
| 12/20 | GB | | | | | | | | | | | | | | | |
| 12/24 | SD | | | | | | | | | | | | | | | |
| 1/3/16 | at KC | | | | | | | | | | | | | | | |
| Totals | | 4-5 | 9/9 | 52 | 46 | 6 | 1.0 | 5.0 | 1 | 1 | 1 | 0 | 5 | 1 | 0 | 0 |



LINEBACKER | 6-0 | 230 | KANSAS ACQUIRED: D5a-'15 | NFL EXP.: R

HOMETOWN: HUTCHINSON, KAN. BORN: 05/13/92



2015: (9/13) vs. Cin.: Saw brief action at linebacker in NFL debut...(9/20) vs. Bal.: Played primarily on special teams...(9/27) at Cle.: Saw action on special teams and was part of Raiders' second-quarter goal line stand that held Browns to a field goal...Credit with first-career tackle on an assist...(10/4) at Chi.: Inactive due to a hamstring injury...(10/11) vs. Den.: Saw action on special teams...(10/25) at SD: Notched first-career special teams tackle on a third-quarter kickoff...(11/1) vs. NYJ: Saw action on special teams...(11/8) at Pit.: Credited with a special teams tackle and downed a punt at the 9-yard line in the second quarter...(11/15) vs. Min.: Played on special teams and saw brief action on defense.

| BEN | HELEVER (| ANJEES E | 312:31 | GTIGS | | | | | | | | | | | | |
|--------|-----------|----------|--------|-------|------|--------|-------|------|-----|------|-------|------|----|----|------|------|
| | | | | | | TACKLE | S | | | INTE | RCEPT | IONS | | F | UMBL | ES |
| Year | Team | GP | GS | Total | Solo | Asst. | Sacks | Yds. | No. | Yds. | Lg. | TD | PD | FF | FR | Yds. |
| 2015 | Oakland | 8 | 0 | 1 | 0 | 1 | 0.0 | 0.0 | 0 | 0 | - | 0 | 0 | 0 | 0 | 0 |
| Totals | | 8 | 0 | 1 | 0 | 1 | 0.0 | 0.0 | 0 | 0 | - | 0 | 0 | 0 | 0 | 0 |

| | | | | | | TACKLE | S | | INTE | RCEPT | IONS | | F | UMBL | ES | |
|--------|----------|-----|-------|-------|------|--------|----------|--------|------|-------|------|----|----|------|----|------|
| Date | Opponent | W/L | GP/GS | Total | Solo | Asst. | Sacks | Yds. | No. | Yds. | Lg. | TD | PD | FF | FR | Yds. |
| 9/13 | Cin. | L | 1/0 | 0 | 0 | 0 | 0.0 | 0.0 | 0 | 0 | - | 0 | 0 | 0 | 0 | 0 |
| 9/20 | Bal. | W | 1/0 | 0 | 0 | 0 | 0.0 | 0.0 | 0 | 0 | - | 0 | 0 | 0 | 0 | 0 |
| 9/27 | at Cle. | W | 1/0 | 1 | 0 | 1 | 0.0 | 0.0 | 0 | 0 | - | 0 | 0 | 0 | 0 | 0 |
| 10/4 | at Chi. | L | | | () | NACTIV | E - HAMS | TRING) | | | | | | | | |
| 10/11 | Den. | L | 1/0 | 0 | 0 | 0 | 0.0 | 0.0 | 0 | 0 | - | 0 | 0 | 0 | 0 | 0 |
| 10/25 | at SD | W | 1/0 | 0 | 0 | 0 | 0.0 | 0.0 | 0 | 0 | - | 0 | 0 | 0 | 0 | 0 |
| 11/1 | NYJ | W | 1/0 | 0 | 0 | 0 | 0.0 | 0.0 | 0 | 0 | - | 0 | 0 | 0 | 0 | 0 |
| 11/8 | at Pit. | L | 1/0 | 0 | 0 | 0 | 0.0 | 0.0 | 0 | 0 | - | 0 | 0 | 0 | 0 | 0 |
| 11/15 | Min. | L | 1/0 | 0 | 0 | 0 | 0.0 | 0.0 | 0 | 0 | - | 0 | 0 | 0 | 0 | 0 |
| 11/22 | at Det. | | | | | | | | | | | | | | | |
| 11/29 | at Ten. | | | | | | | | | | | | | | | |
| 12/6 | KC | | | | | | | | | | | | | | | |
| 12/13 | at Den. | | | | | | | | | | | | | | | |
| 12/20 | GB | | | | | | | | | | | | | | | |
| 12/24 | SD | | | | | | | | | | | | | | | |
| 1/3/16 | at KC | | | | | | | | | | | | | | | |
| Totals | | 4-5 | 8/0 | 1 | 0 | 1 | 0.0 | 0.0 | 0 | 0 | - | 0 | 0 | 0 | 0 | 0 |





OURTES LOFFON



LINEBACKER | 6-0 | 245 | OKLAHOMA ACQUIRED: FA-'15 | NFL EXP.: 8 | RAIDERS EXP.: 1 HOMETOWN: KINGFISHER, OKLA. BORN: 06/02/86

2015: Veteran free agent acquisition enters season having played in 112 straight games...(9/13) vs. Cin.: Made Raiders debut, totaling three tackles (two solo)...(9/20) vs. Bal.: Led team with 13 tackles (six)...Recovered a first-quarter fumble forced by CB TJ Carrie to set up a Raiders field goal...(9/27) at Cle.: Part of a key goal line stand in the second quarter, stopping RB Isaiah Crowell for no gain on a third-and-goal play from the 1-yard line to force a Cleveland field goal...Posted a team-high 10 tackles (nine) and credited with one tackle for loss...(10/4) at Chi.: Posted seven tackles (four)...Combined with LB Malcolm Smith to stop RB Matt Forte for a 1-yard loss in the second quarter...(10/11) vs. Den.: Credited with four tackles (three)...(10/25) at SD: Posted three tackles (two)...Stopped RB Branden Oliver for a 1-yard loss on a first-quarter reception...(11/1) vs. NYJ: Returned to the starting lineup and posted one solo tackle...(11/8) at Pit.: Posted six tackles (four)...(11/15) vs. Min.: Recorded eight tackles (five)...Credited with a sack of QB Teddy Bridgewater for no gain in the second quarter...Stopped RB Adrian Peterson for a 2-yard loss in the fourth quarter.

| QURI | 15 LOFFONFE | 3 Q.N.I = | ERS | <u>FAIB</u> I | 165 | | | | | | | | | | | |
|-------------|-------------|-----------|-------|---------------|-------|--------|------|------|------|------|-------|------|----|----|------|----|
| | | | | | | TACKLE | S | | | INTE | RCEPT | IONS | | F | UMBL | ES |
| Year | Team | GS | Total | Solo | Asst. | Sacks | Yds. | No. | Yds. | Lg. | TD | PD | FF | FR | Yds. | |
| 2008 | Atlanta | 16 | 15 | 108 | 67 | 41 | 1.0 | 7.0 | 0 | 0 | - | 0 | 3 | 1 | 0 | 0 |
| 2009 | Atlanta | 16 | 16 | 160 | 118 | 42 | 0.0 | 0.0 | 0 | 0 | - | 0 | 2 | 2 | 0 | 0 |
| 2010 | Atlanta | 16 | 16 | 142 | 101 | 41 | 2.0 | 16.0 | 1 | 2 | 2 | 0 | 3 | 3 | 0 | 0 |
| 2011 | Atlanta | 16 | 16 | 167 | 101 | 66 | 1.0 | 8.0 | 2 | 30 | 26t | 1 | 7 | 1 | 1 | 0 |
| 2012 | New Orleans | 16 | 16 | 157 | 94 | 63 | 1.0 | 12.0 | 0 | 0 | - | 0 | 10 | 2 | 2 | 0 |
| 2013 | New Orleans | 16 | 16 | 139 | 83 | 56 | 2.0 | 19.0 | 0 | 0 | - | 0 | 5 | 1 | 0 | 0 |
| 2014 | New Orleans | 16 | 16 | 185 | 125 | 60 | 0.0 | 0.0 | 0 | 0 | - | 0 | 8 | 1 | 1 | 0 |
| 2015 | Oakland | 9 | 6 | 55 | 36 | 19 | 1.0 | 0.0 | 0 | 0 | - | 0 | 0 | 0 | 1 | 0 |
| Totals | | 121 | 117 | 1,113 | 725 | 388 | 8.0 | 62.0 | 3 | 32 | 26t | 1 | 38 | 11 | 5 | 0 |
| POSTS | SEASON | | | | | | | | | | | | | | | |
| 2008 | Atlanta | 1 | 0 | 6 | 5 | 1 | 0.0 | 0.0 | 0 | 0 | - | 0 | 0 | 0 | 0 | 0 |
| 2010 | Atlanta | 1 | 1 | 9 | 5 | 4 | 0.0 | 0.0 | 0 | 0 | - | 0 | 0 | 0 | 0 | 0 |
| 2011 | Atlanta | 1 | 1 | 12 | 9 | 3 | 0.0 | 0.0 | 0 | 0 | - | 0 | 0 | 0 | 0 | 0 |
| <u>2013</u> | New Orleans | 2 | 2 | 18 | 8 | 10 | 1.0 | 0.0 | 0 | 0 | - | 0 | 0 | 0 | 0 | 0 |
| Totals | | 5 | 4 | 45 | 27 | 18 | 1.0 | 0.0 | 0 | 0 | - | 0 | 0 | 0 | 0 | 0 |

CURITS LOFTON CAME-B7-CAME

| | | | | | | TACKLE | S | | | INTER | RCEPTI | ONS | | F | UMBL | ES |
|---------------|----------|-----|-------|-------|------|--------|-------|------|-----|-------|--------|-----|----|----|------|------|
| Date | Opponent | W/L | GP/GS | Total | Solo | Asst. | Sacks | Yds. | No. | Yds. | Lg. | TD | PD | FF | FR | Yds. |
| 9/13 | Cin. | L | 1/1 | 3 | 2 | 1 | 0.0 | 0.0 | 0 | 0 | _ | 0 | 0 | 0 | 0 | 0 |
| 9/20 | Bal. | W | 1/1 | 13 | 6 | 7 | 0.0 | 0.0 | 0 | 0 | - | 0 | 0 | 0 | 1 | 0 |
| 9/27 | at Cle. | W | 1/1 | 10 | 9 | 1 | 0.0 | 0.0 | 0 | 0 | - | 0 | 0 | 0 | 0 | 0 |
| 10/4 | at Chi. | L | 1/1 | 7 | 4 | 3 | 0.0 | 0.0 | 0 | 0 | - | 0 | 0 | 0 | 0 | 0 |
| 10/11 | Den. | L | 1/0 | 4 | 3 | 1 | 0.0 | 0.0 | 0 | 0 | - | 0 | 0 | 0 | 0 | 0 |
| 10/25 | at SD | W | 1/0 | 3 | 2 | 1 | 0.0 | 0.0 | 0 | 0 | - | 0 | 0 | 0 | 0 | 0 |
| 11/1 | NYJ | W | 1/1 | 1 | 1 | 0 | 0.0 | 0.0 | 0 | 0 | - | 0 | 0 | 0 | 0 | 0 |
| 11/8 | at Pit. | L | 1/0 | 6 | 4 | 2 | 0.0 | 0.0 | 0 | 0 | - | 0 | 0 | 0 | 0 | 0 |
| 11/15 | Min. | L | 1/1 | 8 | 5 | 3 | 1.0 | 0.0 | 0 | 0 | - | 0 | 0 | 0 | 0 | 0 |
| 11/22 | at Det. | | | | | | | | | | | | | | | |
| 11/29 | at Ten. | | | | | | | | | | | | | | | |
| 12/6 | KC | | | | | | | | | | | | | | | |
| 12/13 | at Den. | | | | | | | | | | | | | | | |
| 12/20 | GB | | | | | | | | | | | | | | | |
| 12/24 | SD | | | | | | | | | | | | | | | |
| <u>1/3/16</u> | at KC | | | | | | | | | | | | | | | |
| Totals | | 4-5 | 9/6 | 55 | 36 | 19 | 1.0 | 0.0 | 0 | 0 | - | 0 | 0 | 0 | 1 | 0 |





DEFENSIVE END | 6-3 | 250 | BUFFALO ACQUIRED: D1-'14 | NFL EXP.: 2 | RAIDERS EXP.: 2 HOMETOWN: FORT PIERCE, FLA. BORN: 02/22/91

2015: (9/13) vs. Cin.: Started at defensive end and was credited with two tackles (one solo)...(9/20) vs. Bal.: Notched two solo tackles... Had a pair of stops for no gain...Also brought down Steve Smith Sr. for a 1-yard loss on a third-quarter play...(9/27) at Cle.: Posted secondcareer two-sack game, getting to QB Josh McCown twice on a fourth-quarter series...Sacked McCown for a 7-yard loss before dropping the quarterback again and forcing a fumble on a third-and-10 play to force a Browns field goal...Totaled three tackles (two)...(10/4) at Chi.: Notched third sack of the season, getting to QB Jay Cutler for a 1-yard loss on the game's final drive...Also posted four tackles (three), one tackle for loss and one pass defensed...(10/11) vs. Den.: Totaled five tackles (four)...Recorded a tackle for a 2-yard loss of WR Emmanuel Sanders in the first quarter...Combined with DL Mario Edwards, Jr. to stop RB Ronnie Hillman for a 1-yard loss in the second quarter... (10/25) at SD: Credited with three solo tackles and one pass defensed...(11/1) vs. NYJ: Enjoyed a standout performance, posting five tackles (three) and his fourth sack of the season...Sacked QB Geno Smith for an 11-yard loss in the fourth quarter...Stopped RB Chris Ivory for a 3-yard loss in the first quarter and a 1-yard deficit in the fourth quarter...Also stopped Ivory for no gain on a fourth-quarter play...(11/8) at Pit.: Notched two tackles (one)...(11/15) vs. Min.: Notched fifth sack of the season with a 6-yard stop of QB Teddy Bridgewater on a third-and-13 play in the second quarter...Credited with four tackles (two).

| <u> Kativi</u> u | HL MYACKE | 9 () , 13 3 : | SE | UBUC | B | | | | | | | | | | | |
|------------------|-----------|--------------------------|----|-------|------|--------|-------|------|-----|------|-------|------|----|----|------|------|
| | | | | | | TACKLE | S | | | INTE | RCEPT | IONS | | F | UMBL | ES |
| Year | Team | GP | GS | Total | Solo | Asst. | Sacks | Yds. | No. | Yds. | Lg. | TD | PD | FF | FR | Yds. |
| 2014 | Oakland | 16 | 16 | 84 | 59 | 25 | 4.0 | 29.0 | 0 | 0 | - | 0 | 4 | 1 | 0 | 0 |
| 2015 | Oakland | 9 | 9 | 30 | 21 | 9 | 5.0 | 29.0 | 0 | 0 | - | 0 | 3 | 1 | 0 | 0 |
| Totals | | 25 | 25 | 114 | 80 | 34 | 9.0 | 58.0 | 0 | 0 | - | 0 | 7 | 2 | 0 | 0 |

| <u> CCLAI</u> | | <u> Ganne</u> | HB74C/N | ME | | | | | | | | | | | | |
|---------------|----------|---------------|---------|-------|------|--------|-------|------|-----|------|-------|------|----|----|------|------|
| | | | | | | TACKLE | S | | | INTE | RCEPT | IONS | | F | UMBL | ES |
| Date | Opponent | W/L | GP/GS | Total | Solo | Asst. | Sacks | Yds. | No. | Yds. | Lg. | TD | PD | FF | FR | Yds. |
| 9/13 | Cin. | L | 1/1 | 2 | 1 | 1 | 0.0 | 0.0 | 0 | 0 | - | 0 | 0 | 0 | 0 | 0 |
| 9/20 | Bal. | W | 1/1 | 2 | 2 | 0 | 0.0 | 0.0 | 0 | 0 | - | 0 | 0 | 0 | 0 | 0 |
| 9/27 | at Cle. | W | 1/1 | 3 | 2 | 1 | 2.0 | 11.0 | 0 | 0 | - | 0 | 0 | 1 | 0 | 0 |
| 10/4 | at Chi. | L | 1/1 | 4 | 3 | 1 | 1.0 | 1.0 | 0 | 0 | - | 0 | 1 | 0 | 0 | 0 |
| 10/11 | Den. | L | 1/1 | 5 | 4 | 1 | 0.0 | 0.0 | 0 | 0 | - | 0 | 0 | 0 | 0 | 0 |
| 10/25 | at SD | W | 1/1 | 3 | 3 | 0 | 0.0 | 0.0 | 0 | 0 | - | 0 | 1 | 0 | 0 | 0 |
| 11/1 | NYJ | W | 1/1 | 5 | 3 | 2 | 1.0 | 11.0 | 0 | 0 | - | 0 | 1 | 0 | 0 | 0 |
| 11/8 | at Pit. | L | 1/1 | 2 | 1 | 1 | 0.0 | 0.0 | 0 | 0 | - | 0 | 0 | 0 | 0 | 0 |
| 11/15 | Min. | L | 1/1 | 4 | 2 | 2 | 1.0 | 6.0 | 0 | 0 | - | 0 | 0 | 0 | 0 | 0 |
| 11/22 | at Det. | | | | | | | | | | | | | | | |
| 11/29 | at Ten. | | | | | | | | | | | | | | | |
| 12/6 | KC | | | | | | | | | | | | | | | |
| 12/13 | at Den. | | | | | | | | | | | | | | | |
| 12/20 | GB | | | | | | | | | | | | | | | |
| 12/24 | SD | | | | | | | | | | | | | | | |
| 1/3/16 | at KC | | | | | | | | | | | | | | | |
| Totals | | 4-5 | 9/9 | 30 | 21 | 9 | 5.0 | 29.0 | 0 | 0 | - | 0 | 3 | 1 | 0 | 0 |



2015: (9/13) vs. Cin.: Inactive due to a knee injury suffered in the final preseason game...(9/20) vs. Bal.: Inactive...(9/27) at Cle.: Inactive...(10/4) at Chi.: Inactive...(10/11) vs. Den.: Returned to action and made season debut...Assisted on one tackle...(10/25) at SD: Saw significant action on defense...Posted two solo tackles...(11/1) vs. NYJ: Saw action on special teams and defense...(11/8) at Pit.: Played on defense and special teams...Recorded two solo stops...(11/15) vs. Min.: Teamed with DT Dan Williams, stopping RB Adrian Peterson for a 3-yard loss in the second quarter.

| BERE | ON MAYON | NES CEN | <u>श्ववः</u> | STAT | GILE | 3 | | | | | | | | | | |
|--------|--|---------|--------------|-------|------|-------|-------|------|-----|------|-------|-----|----|----|------|------|
| | TACKLES Vear Team GP GS Total Solo Asst Sacks Vds | | | | | | | | | | RCEPT | ONS | | F | UMBL | ES |
| Year | Team | GP | GS | Total | Solo | Asst. | Sacks | Yds. | No. | Yds. | Lg. | TD | PD | FF | FR | Yds. |
| 2013 | Seattle | 2 | 0 | 2 | 1 | 1 | 0.0 | 0.0 | 0 | 0 | - | 0 | 0 | 0 | 0 | 0 |
| 2014 | Oakland | 16 | 1 | 15 | 10 | 5 | 1.0 | 2.0 | 0 | 0 | - | 0 | 1 | 0 | 0 | 0 |
| 2015 | Oakland | 5 | 0 | 6 | 4 | 2 | 0.0 | 0.0 | 0 | 0 | - | 0 | 0 | 0 | 0 | 0 |
| Totals | | 23 | 1 | 23 | 15 | 8 | 1.0 | 2.0 | 0 | 0 | - | 0 | 1 | 0 | 0 | 0 |

Yds.

0

0

0

0

0

0

BENGON MAYOWA CAME-BY-CAME TACKLES **INTERCEPTIONS FUMBLES** W/L GP/GS FF Date Opponent Total Solo Asst. Sacks Yds. No. Yds. Lg. TD PD FR 9/13 Cin. (INACTIVE - KNEE) L 9/20 Bal. W (INACTIVE - KNEE) 9/27 at Cle. W (INACTIVE - KNEE) 10/4 at Chi. L (INACTIVE - KNEE) 1/0 0 0 0 0 0 10/11 Den. L 1 0 1 0.0 0.0 _ 0 10/25 at SD W 1/0 0 2 2 0.0 0.0 0 0 0 0 0 0 _ 11/1NYJ W 1/00 0 0 0.0 0.0 0 0 0 0 0 0 11/8 at Pit. L 1/0 2 2 0 0.0 0.0 0 0 0 0 0 0 -11/15 Min. L 1/0 1 0 1 0.0 0.0 0 0 0 0 0 0 11/22 at Det. 11/29 at Ten. 12/6 KC 12/13 at Den. 12/20 GB 12/24 SD 1/3/16 at KC Totals 4-5 5/0 6 4 2 0.0 0.0 0 0 _ 0 0 0 0

VPDATED BIOS - DEFENSE SAFETY | 6-3 | 235 | USC ACQUIRED: FA-15 | NFL EXP.: 6 | RAIDERS EXP.: 1 HOMETOWN: SEATTLE, WASH. BORN: 02/07/88

2015: (9/20) vs. Bal.: Re-joined Raiders during week prior to the game and started at safety...Posted five tackles (two solo)...(9/27) at Cle.: Recorded a special teams tackle on a second-quarter kickoff...(10/4) at Chi.: Played on special teams...(10/25) at SD: Returned to the roster, playing on special teams...(11/1) vs. NYJ: Saw time on special teams and defense, posting one solo tackle...(11/8) at Pit.: Started on defense...Credited with two passes defensed and two tackles (one)...Also notched a special teams tackle in kickoff coverage...(11/15) vs. Min.: Assisted on one stop.

| TETAL | OR MANGY OL | ्रीरीवः | RSE | UBUC | 3 | | | | | | | | | | | |
|---|---|----------------------------|---|------------------|---------------------------------|--------------------------------------|---|---|-------------|----------------------------|--------|-----------------------|---------------------------------|---|-----------------------|-----------------------|
| | | | | | | TACKLE | S | | | INTE | RCEPTI | ONS | | F | UMBL | ES |
| Year | Team | G | SP GS | Total | Solo | Asst. | Sacks | Yds. | No. | Yds. | Lg. | TD | PD | FF | FR | Yds. |
| 2010 | San Francisco | | 16 6 | 31 | 26 | 5 | 0.0 | 0.0 | 0 | 0 | - | 0 | 2 | 1 | 0 | 0 |
| 2011 | Cincinnati | | 10 0 | 4 | 1 | 3 | 0.0 | 0.0 | 0 | 0 | - | 0 | 0 | 0 | 0 | 0 |
| 2012 | Cincinnati | | 16 3 | 17 | 11 | 6 | 0.0 | 0.0 | 0 | 0 | - | 0 | 0 | 0 | 1 | 0 |
| 2013 | Cincinnati | | 8 1 | 17 | 11 | 6 | 0.0 | 0.0 | 0 | 0 | - | 0 | 0 | 0 | 1 | 0 |
| 2014 | Cincinnati | | 16 0 | 3 | 2 | 1 | 1.0 | 6.0 | 0 | 0 | - | 0 | 0 | 0 | 0 | 0 |
| 2015 | Oakland | | 7 2 | 9 | 4 | 5 | 0.0 | 0.0 | 0 | 0 | - | 0 | 2 | 0 | 0 | 0 |
| Totals | | | 73 12 | 81 | 55 | 26 | 1.0 | 6.0 | 0 | 0 | - | 0 | 4 | 1 | 2 | 0 |
| | | | | | | | | | | | | | | | | |
| ᡪᡒᡘᢐᡃᡘ᠘ | OR MANS CL | | - <u>.</u> | TV.V. | | | | | | | | | | | | |
| ╵ | | | | | | | | | | | | | | _ | | |
| | • • • | | | | | TACKLE | | | | | RCEPTI | | | | UMBL | |
| Date | ()nnonont) | | | | | | | | | | | | | | | |
| | | W/L | GP/GS | Total | Solo | | Sacks | Yds. | No. | Yds. | Lg. | TD | PD | FF | FR | Yds. |
| 9/13 | Cin. | L | | | (| NOT ON | ROSTER) | | | | - | | | | | |
| 9/13 9/20 | Cin. Bal. | L W | 1/1 | 5 | 2 | NOT ON 3 | ROSTER) 0.0 | 0.0 | 0 | 0 | - | 0 | 0 | 0 | 0 | 0 |
| 9/13 9/20 9/27 | Cin. Bal. at Cle. | L W W | 1/1 1/0 | 5 | (2 0 | NOT ON 3 0 | ROSTER) 0.0 0.0 | 0.0 | 0 | 0 0 | - | 0 0 | 0 | 0 | 0 0 | 0 |
| 9/13 9/20 9/27 10/4 | Cin. Bal. at Cle. at Chi. | L W | 1/1 | 5 | (1 2 0 0 | NOT ON 3 0 0 | ROSTER) 0.0 0.0 0.0 | 0.0 | 0 | 0 | - | 0 | 0 | 0 | 0 | 0 |
| 9/13 9/20 9/27 10/4 10/11 | Cin. Bal. at Cle. at Chi. Den. | L W W L | 1/1 1/0 1/0 | 5 0 0 | (2 0 0 (| NOT ON 3 0 0 NOT ON | ROSTER) 0.0 0.0 0.0 ROSTER) | 0.0 0.0 0.0 | 0 0 0 | 0 0 0 | - | 0 0 0 | 0 0 0 | 000000000000000000000000000000000000000 | 0 0 0 | 0 0 0 |
| 9/13 9/20 9/27 10/4 10/11 10/25 | Cin. Bal. at Cle. at Chi. Den. at SD | L W U L L W | 1/1 1/0 1/0 1/0 | 5 | (1 2 0 0 | NOT ON 3 0 0 NOT ON 0 | ROSTER) 0.0 0.0 0.0 ROSTER) 0.0 | 0.0 0.0 0.0 0.0 | 0 0 0 | 0 0 0 | - | 0 0 0 | | | 0 0 0 | 0 0 0 |
| 9/13 9/20 9/27 10/4 10/11 10/25 11/1 | Cin. Bal. at Cle. at Chi. Den. at SD NYJ | L W W L | 1/1 1/0 1/0 1/0 1/0 | 5 0 0 0 | (2 0 0 (0 1 | NOT ON 3 0 0 NOT ON | ROSTER) 0.0 0.0 ROSTER) 0.0 0.0 | 0.0 0.0 0.0 0.0 0.0 | 0 0 0 | 0 0 0 0 | - | 0 0 0 | | | 0 0 0 0 | 0 0 0 |
| 9/13 9/20 9/27 10/4 10/11 10/25 11/1 11/8 | Cin. Bal. at Cle. at Chi. Den. at SD NYJ at Pit. | L W U L L W | 1/1 1/0 1/0 1/0 1/0 1/0 1/1 | 5 0 0 | (2 0 0 (1 1 | NOT ON 3 0 0 NOT ON 0 | ROSTER) 0.0 0.0 ROSTER) 0.0 0.0 0.0 | 0.0 0.0 0.0 0.0 0.0 0.0 0.0 | | 0 0 0 0 0 0 | - | 0 0 0 0 0 | 0 0 0 0 0 0 2 | | 0 0 0 0 0 | 0 0 0 0 0 |
| 9/13 9/20 9/27 10/4 10/11 10/25 11/1 11/8 11/15 | Cin. Bal. at Cle. at Chi. Den. at SD NYJ at Pit. Min. | L W U L L W | 1/1 1/0 1/0 1/0 1/0 | 5 0 0 0 | (2 0 0 (0 1 | NOT ON 3 0 0 NOT ON 0 | ROSTER) 0.0 0.0 ROSTER) 0.0 0.0 | 0.0 0.0 0.0 0.0 0.0 | 0 0 0 | 0 0 0 0 | - | 0 0 0 | | | 0 0 0 0 | 0 0 0 |
| 9/13 9/20 9/27 10/4 10/11 10/25 11/1 11/8 11/15 11/22 | Cin. Bal. at Cle. at Chi. Den. at SD NYJ at Pit. Min. at Det. | L W U L L W | 1/1 1/0 1/0 1/0 1/0 1/0 1/1 | 5 0 0 0 | (2 0 0 (1 1 | NOT ON 3 0 0 NOT ON 0 | ROSTER) 0.0 0.0 ROSTER) 0.0 0.0 0.0 | 0.0 0.0 0.0 0.0 0.0 0.0 0.0 | | 0 0 0 0 0 0 | - | 0 0 0 0 0 | 0 0 0 0 0 0 2 | | 0 0 0 0 0 | 0 0 0 0 0 |
| 9/13 9/20 9/27 10/4 10/11 10/25 11/1 11/8 11/15 11/22 11/29 | Cin. Bal. at Cle. at Chi. Den. at SD NYJ at Pit. Min. at Det. at Ten. | L W U L L W | 1/1 1/0 1/0 1/0 1/0 1/0 1/1 | 5 0 0 0 | (2 0 0 (1 1 | NOT ON 3 0 0 NOT ON 0 | ROSTER) 0.0 0.0 ROSTER) 0.0 0.0 0.0 | 0.0 0.0 0.0 0.0 0.0 0.0 0.0 | | 0 0 0 0 0 0 | - | 0 0 0 0 0 | 0 0 0 0 0 0 2 | | 0 0 0 0 0 | 0 0 0 0 0 |
| 9/13 9/20 9/27 10/4 10/11 10/25 11/1 11/8 11/15 11/22 11/29 12/6 | Cin. Bal. at Cle. at Chi. Den. at SD NYJ at Pit. Min. at Det. at Ten. KC | L W U L L W | 1/1 1/0 1/0 1/0 1/0 1/0 1/1 | 5 0 0 0 | (2 0 0 (1 1 | NOT ON 3 0 0 NOT ON 0 | ROSTER) 0.0 0.0 ROSTER) 0.0 0.0 0.0 | 0.0 0.0 0.0 0.0 0.0 0.0 0.0 | | 0 0 0 0 0 0 | - | 0 0 0 0 0 | 0 0 0 0 0 0 2 | | 0 0 0 0 0 | 0 0 0 0 0 |
| 9/13 9/20 9/27 10/4 10/11 10/25 11/1 11/8 11/15 11/22 11/29 | Cin. Bal. at Cle. at Chi. Den. at SD NYJ at Pit. Min. at Det. at Ten. | L W U L L W | 1/1 1/0 1/0 1/0 1/0 1/0 1/1 | 5 0 0 0 | (2 0 0 (1 1 | NOT ON 3 0 0 NOT ON 0 | ROSTER) 0.0 0.0 ROSTER) 0.0 0.0 0.0 | 0.0 0.0 0.0 0.0 0.0 0.0 0.0 | | 0 0 0 0 0 0 | - | 0 0 0 0 0 | 0 0 0 0 0 0 2 | | 0 0 0 0 0 | 0 0 0 0 0 |

12/24

1/3/16

Totals

SD

at KC

4-5

7/2

9

4

5

0.0

0.0

0

0

0

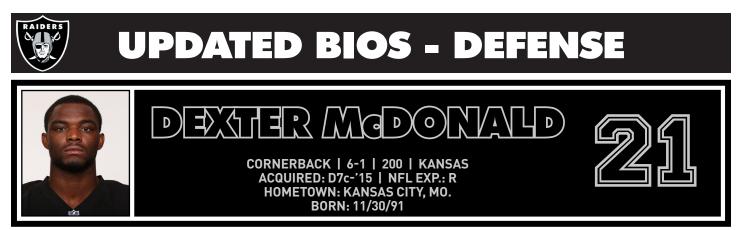
_

2

0

0

0



2015: (9/13) vs. Cin.: Inactive...(9/20) vs. Bal.: Inactive...(9/27) at Cle.: Inactive...(10/4) at Chi.: Made NFL debut, seeing action on special teams...(10/11) vs. Den.: Inactive...(10/25) at SD: Inactive...(11/1) vs. NYJ: Inactive...(11/8) at Pit.: Inactive...(11/15) vs. Min.: Inactive.

| D₽¢I | ERMIDON | NDB G | ्राज्ञवः | RSEA | JEJK | Ð | | | | | | | | | | |
|--------|---------|-------|----------|-------|------|--------|-------|------|-----|------|-------|------|----|----|------|------|
| | | | | | | TACKLE | S | | | INTE | RCEPT | IONS | | F | UMBL | ES |
| Year | Team | GP | GS | Total | Solo | Asst. | Sacks | Yds. | No. | Yds. | Lg. | TD | PD | FF | FR | Yds. |
| 2015 | Oakland | 1 | 0 | 0 | 0 | 0 | 0.0 | 0.0 | 0 | 0 | - | 0 | 0 | 0 | 0 | 0 |
| Totals | | 1 | 0 | 0 | 0 | 0 | 0.0 | 0.0 | 0 | 0 | - | 0 | 0 | 0 | 0 | 0 |

| PL₽AI | ERMeDOG | | Cinter: | A GAL | | TACKLES | | | | INTE | RCEPT | IONS | | F | UMBL | ES |
|---------------------|-------------------------|-----|---------|-------|------|------------------|-------|------|-----|------|-------|------|----|----|------|------|
| Date 9/13 | Opponent Cin. | W/L | GP/GS | Total | Solo | Asst. NACTIVE | Sacks | Yds. | No. | Yds. | Lg. | TD | PD | FF | FR | Yds. |
| 9/20 | Bal. | W | | | • | VACTIVE | | | | | | | | | | |
| 9/27 | at Cle. | Ŵ | | | | VACTIVE | | | | | | | | | | |
| 10/4 | at Chi. | L | 1/0 | 0 | 0 | 0 | 0.0 | 0.0 | 0 | 0 | - | 0 | 0 | 0 | 0 | 0 |
| 10/11 | Den. | L | | | (1 | VACTIVE |) | | | | | | | | | |
| 10/25 | at SD | W | | | (1) | VACTIVE |) | | | | | | | | | |
| 11/1 | NYJ | W | | | (1 | NACTIVE |) | | | | | | | | | |
| 11/8 | at Pit. | L | | | (1) | VACTIVE |) | | | | | | | | | |
| 11/15 | Min. | L | | | (1) | VACTIVE |) | | | | | | | | | |
| 11/22 | at Det. | | | | | | - | | | | | | | | | |
| 11/29 | at Ten. | | | | | | | | | | | | | | | |
| 12/6 | KC | | | | | | | | | | | | | | | |
| 12/13 | at Den. | | | | | | | | | | | | | | | |
| 12/20 | GB | | | | | | | | | | | | | | | |
| 12/24 | SD | | | | | | | | | | | | | | | |
| <u>1/3/16</u> | at KC | | | | | | | | | | | | | | | |
| Totals | | 4-5 | 1/0 | 0 | 0 | 0 | 0.0 | 0.0 | 0 | 0 | - | 0 | 0 | 0 | 0 | 0 |



STAGY MGCEE



DEFENSIVE TACKLE | 6-3 | 310 | OKLAHOMA ACQUIRED: D6d-'13 | NFL EXP.: 3 | RAIDERS EXP.: 3 HOMETOWN: MUSKOGEE, OKLA. BORN: 01/17/90

2015: (9/13) vs. Cin.: Saw action on defense in season opener...(9/20) vs. Bal.: Saw action on defense, recording one solo tackle...(9/27) at Cle.: Made first start of the season...Combined with LB Malcolm Smith to stop RB Duke Johnson for a 6-yard loss in the second quarter... Tied a career high with three tackles (one solo)...(10/4) at Chi.: Recovered a third-quarter fumble by RB Matt Forte, setting upn a Raiders field goal drive...Also credited with a career-high four tackles (three)...(10/11) vs. Den.: Saw action on defense and special teams...(10/25) at SD: Started in place of an injured DT Justin Ellis...Credited with four tackles (two)...(11/1) vs. NYJ: Posted one solo tackle...(11/8) at Pit.: Notched three tackles (two) and first-career pass defensed on a batted pass...(11/15) vs. Min.: Recorded one solo tackle.

| STAG | 7 MGCEPS (| श्रीवद्याः | STA | ISTIC | 3 | | | | | | | | | | | |
|--------|------------|------------|-----|-------|------|--------|-------|------|-----|------|-------|------|----|----|------|------|
| | | | | | | TACKLE | S | | | INTE | RCEPT | IONS | | F | UMBL | ES |
| Year | Team | GP | GS | Total | Solo | Asst. | Sacks | Yds. | No. | Yds. | Lg. | TD | PD | FF | FR | Yds. |
| 2013 | Oakland | 15 | 5 | 26 | 15 | 11 | 0.5 | 4.5 | 0 | 0 | - | 0 | 0 | 0 | 1 | 3 |
| 2014 | Oakland | 11 | 0 | 5 | 3 | 2 | 0.0 | 0.0 | 0 | 0 | - | 0 | 0 | 0 | 0 | 0 |
| 2015 | Oakland | 9 | 4 | 17 | 11 | 6 | 0.0 | 0.0 | 0 | 0 | - | 0 | ` | 0 | 1 | 0 |
| Totals | | 35 | 9 | 48 | 29 | 19 | 0.5 | 4.5 | 0 | 0 | - | 0 | 0 | 0 | 2 | 3 |

| | | | | | | TACKLE | S | | | INTE | RCEPT | IONS | | F | UMBL | ES |
|--------|----------|-----|-------|-------|------|--------|-------|------|-----|------|-------|------|----|----|------|------|
| Date | Opponent | W/L | GP/GS | Total | Solo | Asst. | Sacks | Yds. | No. | Yds. | Lg. | TD | PD | FF | FR | Yds. |
| 9/13 | Cin. | L | 1/0 | 0 | 0 | 0 | 0.0 | 0.0 | 0 | 0 | - | 0 | 0 | 0 | 0 | 0 |
| 9/20 | Bal. | W | 1/0 | 1 | 1 | 0 | 0.0 | 0.0 | 0 | 0 | - | 0 | 0 | 0 | 0 | 0 |
| 9/27 | at Cle. | W | 1/1 | 3 | 1 | 2 | 0.0 | 0.0 | 0 | 0 | - | 0 | 0 | 0 | 0 | 0 |
| 10/4 | at Chi. | L | 1/1 | 4 | 3 | 1 | 0.0 | 0.0 | 0 | 0 | - | 0 | 0 | 0 | 1 | 0 |
| 10/11 | Den. | L | 1/0 | 0 | 0 | 0 | 0.0 | 0.0 | 0 | 0 | - | 0 | 0 | 0 | 0 | 0 |
| 10/25 | at SD | W | 1/1 | 4 | 2 | 2 | 0.0 | 0.0 | 0 | 0 | - | 0 | 0 | 0 | 0 | 0 |
| 11/1 | NYJ | W | 1/1 | 1 | 1 | 0 | 0.0 | 0.0 | 0 | 0 | - | 0 | 0 | 0 | 0 | 0 |
| 11/8 | at Pit. | L | 1/0 | 3 | 2 | 1 | 0.0 | 0.0 | 0 | 0 | - | 0 | 1 | 0 | 0 | 0 |
| 11/15 | Min. | L | 1/0 | 1 | 1 | 0 | 0.0 | 0.0 | 0 | 0 | - | 0 | 0 | 0 | 0 | 0 |
| 11/22 | at Det. | | | | | | | | | | | | | | | |
| 11/29 | at Ten. | | | | | | | | | | | | | | | |
| 12/6 | KC | | | | | | | | | | | | | | | |
| 12/13 | at Den. | | | | | | | | | | | | | | | |
| 12/20 | GB | | | | | | | | | | | | | | | |
| 12/24 | SD | | | | | | | | | | | | | | | |
| 1/3/16 | at KC | | | | | | | | | | | | | | | |
| Totals | | 4-5 | 9/4 | 17 | 11 | 6 | 0.0 | 0.0 | 0 | 0 | - | 0 | 1 | 0 | 1 | 0 |



KENT MGCILL



CORNERBACK | 6-3 | 210 | UTAH ACQUIRED: D4b-'14 | NFL EXP.: 2 | RAIDERS EXP.: 2 HOMETOWN: LA MIRADA, CALIF. BORN: 03/09/89

2015: (9/13) vs. Cin.: Played on defense and special teams in season opener...(9/20) vs. Bal.: Played on defense and special teams... Posted a special teams tackle on a first-quarter kickoff...(9/27) at Cle.: Played on special teams...(10/4) at Chi.: Inactive due to a foot injury...(10/11) vs. Den.: Returned to action and saw time on special teams...(10/25) at SD: Played on special teams and briefly on defense... (11/1) vs. NYJ: Recorded a special teams tackle on a fourth-quarter kickoff...(11/8) at Pit.: Played on special teams...(11/15) vs. Min.: Lept through the left side of the line and blocked a 39-yard field goal attempt by K Blair Walsh in the fourth quater, getting a hand on the effort to force the ball wide left...Block kept Raiders deficit at six points in a tight contest.

| [{{∎} | 1 McCILLE | B GARTER | STA | ISIIG | 3 | | | | | | | | | | | |
|--------|-----------|----------|-----|-------|------|--------|-------|------|-----|------|-------|-----|----|----|------|------|
| | | | | | | TACKLE | S | | | INTE | RCEPT | ONS | | F | UMBL | ES |
| Year | Team | GP | GS | Total | Solo | Asst. | Sacks | Yds. | No. | Yds. | Lg. | TD | PD | FF | FR | Yds. |
| 2014 | Oakland | 12 | 1 | 12 | 6 | 6 | 0.0 | 0.0 | 0 | 0 | - | 0 | 4 | 0 | 1 | 18 |
| 2015 | Oakland | 8 | 0 | 0 | 0 | 0 | 0.0 | 0.0 | 0 | 0 | - | 0 | 0 | 0 | 0 | 0 |
| Totals | | 20 | 1 | 12 | 6 | 6 | 0.0 | 0.0 | 0 | 0 | - | 0 | 4 | 0 | 1 | 18 |

| Capt | I McCILL (| <u> BANNE</u> | -BYZCAN | ΞM | | | | | | | | | | | | |
|---------------|------------|---------------|---------|-------|------|---------|-----------|------|-----|------|-------|------|----|----|------|------|
| | | | | | | TACKLE | S | | | INTE | RCEPT | IONS | | F | UMBL | ES |
| Date | Opponent | W/L | GP/GS | Total | Solo | Asst. | Sacks | Yds. | No. | Yds. | Lg. | TD | PD | FF | FR | Yds. |
| 9/13 | Cin. | L | 1/0 | 0 | 0 | 0 | 0.0 | 0.0 | 0 | 0 | - | 0 | 0 | 0 | 0 | 0 |
| 9/20 | Bal. | W | 1/0 | 0 | 0 | 0 | 0.0 | 0.0 | 0 | 0 | - | 0 | 0 | 0 | 0 | 0 |
| 9/27 | at Cle. | W | 1/0 | 0 | 0 | 0 | 0.0 | 0.0 | 0 | 0 | - | 0 | 0 | 0 | 0 | 0 |
| 10/4 | at Chi. | L | | | () | INACTIV | E - FOOT) | | | | | | | | | |
| 10/11 | Den. | L | 1/0 | 0 | 0 | 0 | 0.0 | 0.0 | 0 | 0 | - | 0 | 0 | 0 | 0 | 0 |
| 10/25 | at SD | W | 1/0 | 0 | 0 | 0 | 0.0 | 0.0 | 0 | 0 | - | 0 | 0 | 0 | 0 | 0 |
| 11/1 | NYJ | W | 1/0 | 0 | 0 | 0 | 0.0 | 0.0 | 0 | 0 | - | 0 | 0 | 0 | 0 | 0 |
| 11/8 | at Pit. | L | 1/0 | 0 | 0 | 0 | 0.0 | 0.0 | 0 | 0 | - | 0 | 0 | 0 | 0 | 0 |
| 11/15 | Min. | L | 1/0 | 0 | 0 | 0 | 0.0 | 0.0 | 0 | 0 | - | 0 | 0 | 0 | 0 | 0 |
| 11/22 | at Det. | | | | | | | | | | | | | | | |
| 11/29 | at Ten. | | | | | | | | | | | | | | | |
| 12/6 | KC | | | | | | | | | | | | | | | |
| 12/13 | at Den. | | | | | | | | | | | | | | | |
| 12/20 | GB | | | | | | | | | | | | | | | |
| 12/24 | SD | | | | | | | | | | | | | | | |
| <u>1/3/16</u> | at KC | | | | | | | | | | | | | | | |
| Totals | | 4-5 | 8/0 | 0 | 0 | 0 | 0.0 | 0.0 | 0 | 0 | - | 0 | 0 | 0 | 0 | 0 |



ALDON SMITH



LINEBACKER | 6-4 | 265 | MISSOURI ACQUIRED: FA-'15 | NFL EXP.: 5 | RAIDERS EXP.: 1 HOMETOWN: RAYTOWN, MO. BORN: 09/25/89

2015: (9/13) vs. Cin.: Saw significant action on defense in first game with the Raiders...Credited with three tackles (two solo) and one quarterback hurry...Pressure resulted in a 5-yard loss on a third-down pass to RB Giovani Bernard to force a punt...(9/20) vs. Bal.: Posted two solo tackles and was credited with two quarterback pressures...(9/27) at Cle.: Started at strongside linebacker...Recorded one solo tackle and registered two batted passes...(10/4) at Chi.: Recorded an outstanding showing, racking up six tackles (four) including two stops for no gain...Notched first sack as a Raider, getting to QB Jay Cutler for a 5-yard loss at the end of the first half...Posted a pass defensed...(10/11) vs. Den.: Posted second-straight game with a sack, combining with DL Mario Edwards, Jr. to sack QB Peyton Manning for a 4-yard loss in the fourth quarter...Added three tackles (one)...(10/25) at SD: Notched three tackles (two)...(11/1) vs. NYJ: Stopped RB Chris lvory for a 3-yard loss on a first-quarter running play...Credited with three tackles (one)...(11/8) at Pit.: Credited with four tackles (one)....Sacked QB Ben Roethlisberger for an 11-yard loss on a third-and-10 play, forcing a fourth-quarter punt and forcing Roethlisberger out of the game...(11/15) vs. Min.: Applied consistent pressure, registering a sack of QB Teddy Bridgewater for a 6-yard loss to help force a fourth-quarter punt...Added four tackles (three).

| | XXI SIMITTIFS C | ्राःश्वव | RSTE | TETC | S | | | | | | | | | | | |
|--------|-----------------|----------|------|-------|------|--------|-------|-------|-----|------|--------|-----|----|----|------|------|
| | | | | | | TACKLE | S | | | INTE | RCEPTI | ONS | | F | UMBL | ES |
| Year | Team | GP | GS | Total | Solo | Asst. | Sacks | Yds. | No. | Yds. | Lg. | TD | PD | FF | FR | Yds. |
| 2011 | San Francisco | 16 | 0 | 44 | 34 | 10 | 14.0 | 104.5 | 0 | 0 | - | 0 | 4 | 2 | 1 | 0 |
| 2012 | San Francisco | 16 | 16 | 83 | 63 | 20 | 19.5 | 144.5 | 1 | 6 | 6 | 0 | 1 | 3 | 0 | 0 |
| 2013 | San Francisco | 11 | 8 | 44 | 31 | 13 | 8.5 | 48.5 | 0 | 0 | - | 0 | 0 | 0 | 0 | 0 |
| 2014 | San Francisco | 7 | 6 | 21 | 13 | 8 | 2.0 | 16.0 | 0 | 0 | - | 0 | 0 | 0 | 0 | 0 |
| 2015 | Oakland | 9 | 7 | 29 | 17 | 12 | 3.5 | 24.0 | 0 | 0 | - | 0 | 3 | 0 | 0 | 0 |
| Totals | | 59 | 37 | 221 | 158 | 63 | 47.5 | 337.5 | 1 | 6 | 6 | 0 | 8 | 5 | 1 | 0 |
| POSTS | EASON | | | | | | | | | | | | | | | |
| 2011 | San Francisco | 2 | 0 | 6 | 5 | 1 | 2.0 | 16.0 | 0 | 0 | - | 0 | 0 | 0 | 0 | 0 |
| 2012 | San Francisco | 3 | 3 | 11 | 8 | 3 | 0.0 | 0.0 | 0 | 0 | - | 0 | 0 | 1 | 1 | 0 |
| 2013 | San Francisco | 3 | 3 | 14 | 10 | 4 | 3.5 | 15.0 | 0 | 0 | - | 0 | 0 | 1 | 1 | 0 |
| Totals | | 8 | 6 | 31 | 23 | 8 | 5.5 | 31.0 | 0 | 0 | - | 0 | 0 | 2 | 2 | 0 |

| | KI SMITTI | C/W | FBXGT | M E | | | | | | | | | | | | |
|--------|-----------|-----|-------|-------|------|--------|-------|------|-----|------|-------|------|----|----|------|------|
| | | | | | | TACKLE | S | | | INTE | RCEPT | IONS | | F | UMBL | ES |
| Date | Opponent | W/L | GP/GS | Total | Solo | Asst. | Sacks | Yds. | No. | Yds. | Lg. | TD | PD | FF | FR | Yds. |
| 9/13 | Cin. | L | 1/0 | 3 | 2 | 1 | 0.0 | 0.0 | 0 | 0 | - | 0 | 0 | 0 | 0 | 0 |
| 9/20 | Bal. | W | 1/0 | 2 | 2 | 0 | 0.0 | 0.0 | 0 | 0 | - | 0 | 0 | 0 | 0 | 0 |
| 9/27 | at Cle. | W | 1/1 | 1 | 1 | 0 | 0.0 | 0.0 | 0 | 0 | - | 0 | 2 | 0 | 0 | 0 |
| 10/4 | at Chi. | L | 1/1 | 6 | 4 | 2 | 1.0 | 5.0 | 0 | 0 | - | 0 | 1 | 0 | 0 | 0 |
| 10/11 | Den. | L | 1/1 | 3 | 1 | 2 | 0.5 | 2.0 | 0 | 0 | - | 0 | 0 | 0 | 0 | 0 |
| 10/25 | at SD | W | 1/1 | 3 | 2 | 1 | 0.0 | 0.0 | 0 | 0 | - | 0 | 0 | 0 | 0 | 0 |
| 11/1 | NYJ | W | 1/1 | 3 | 1 | 2 | 0.0 | 0.0 | 0 | 0 | - | 0 | 0 | 0 | 0 | 0 |
| 11/8 | at Pit. | L | 1/1 | 4 | 1 | 3 | 1.0 | 11.0 | 0 | 0 | - | 0 | 0 | 0 | 0 | 0 |
| 11/15 | Min. | L | 1/1 | 4 | 3 | 1 | 1.0 | 6.0 | 0 | 0 | - | 0 | 0 | 0 | 0 | 0 |
| 11/22 | at Det. | | | | | | | | | | | | | | | |
| 11/29 | at Ten. | | | | | | | | | | | | | | | |
| 12/6 | KC | | | | | | | | | | | | | | | |
| 12/13 | at Den. | | | | | | | | | | | | | | | |
| 12/20 | GB | | | | | | | | | | | | | | | |
| 12/24 | SD | | | | | | | | | | | | | | | |
| 1/3/16 | at KC | | | | | | | | | | | | | | | |
| Totals | | 4-5 | 9/7 | 29 | 17 | 12 | 3.5 | 24.0 | 0 | 0 | - | 0 | 3 | 0 | 0 | 0 |





MALGOLM SMITH



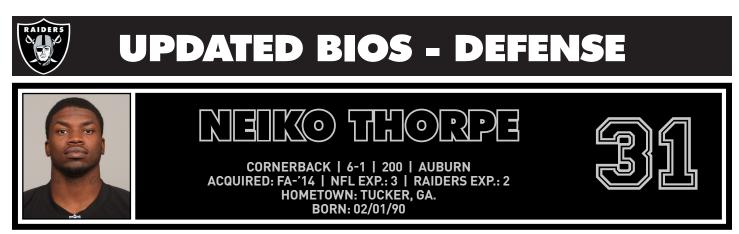
LINEBACKER | 6-0 | 225 | USC ACQUIRED: UFA-'15 (Sea.) | NFL EXP.: 5 | RAIDERS EXP.: 1 HOMETOWN: NORTHRIDGE, CALIF. BORN: 07/05/89

2015: (9/13) vs. Cin.: Started at linebacker in Raiders debut, recording 10 tackles (six solo) to tie a career high...Stopped RB Jeremy Hill for no gain on a third-quarter run...(9/20) vs. Bal.: Racked up a career-high 12 tackles (seven)...Combined with DE Justin Tuck to stop RB Justin Forsett for a 2-yard loss in the third quarter...Had a second-quarter interception nullified by a defensive holding call...(9/27) at Cle.: Had a standout performance, totaling eight tackles (six) with a sack, two tackles for loss and two passes defensed...Sacked QB Josh McCown on a third-down play to force a third-quarter punt...Combined with DT Stacy McGee to tackle RB Duke Johnson for a 6-yard loss and was credited with a pass defensed with a hit on TE Gary Barnidge at the goal line to halt a potential touchdown in the second quarter...(10/4) at Chi.: Led team with 10 tackles (six)...Combined with LB Curtis Lofton to stop RB Matt Forte for a 1-yard loss in the second quarter...(10/11) vs. Den.: Made first start of the season at middle linebacker...Totaled five tackles (three) and one pass defensed along with his second sack of the season...Downed QB Peyton Manning for an 8-yard loss in the third quarter...(10/25) at SD: Posted an outstanding all-around game...Intercepted a QB Philip Rivers pass off of a tip to set up Raiders opening score...Also notched a sack of Rivers for a 9-yard loss in the fourth quarter...Credited with a team-high 13 tackles (11), two passes defensed and two quarterback pressures.... [11/1] vs. NYJ: Registered a tackle for loss, stopping RB Chris Ivory for a 2-yard deficit in the first quarter run...(11/15) vs. Min.: Notched 10 tackles (seven)...Stopped RB Adrian Peterson for a 3-yard loss on a third-quarter run...(11/15) vs. Min.: Notched 10 tackles (seven)...Stopped RB Adrian Peterson for a 3-yard loss on a third-quarter screen pass...Also combined with DT Justin Ellis to stop Peterson for no gain on a first-quarter run.

| | EOLW SWIE | TIFS CAIR | (11 ?) | TEME | FIGS | | | | | | | | | | | |
|-------------|-----------|-----------|----------------|-------------|------|--------|-------|------|-----|------|-------|------|----|----|------|------|
| | | | | | | TACKLE | S | | | INTE | RCEPT | IONS | | F | UMBL | ES |
| Year | Team | GP | GS | Total | Solo | Asst. | Sacks | Yds. | No. | Yds. | Lg. | TD | PD | FF | FR | Yds. |
| 2011 | Seattle | 12 | 0 | 5 | 5 | 0 | 1.0 | 8.0 | 0 | 0 | - | 0 | 0 | 0 | 0 | 0 |
| 2012 | Seattle | 16 | 3 | 17 | 9 | 8 | 0.0 | 0.0 | 0 | 0 | - | 0 | 2 | 0 | 0 | 0 |
| 2013 | Seattle | 15 | 8 | 50 | 30 | 20 | 1.0 | 8.0 | 2 | 69 | 37t | 1 | 4 | 1 | 0 | 0 |
| 2014 | Seattle | 14 | 5 | 33 | 24 | 9 | 0.0 | 0.0 | 0 | 0 | - | 0 | 1 | 2 | 0 | 0 |
| 2015 | Oakland | 9 | 9 | 82 | 55 | 27 | 3.0 | 22.0 | 1 | 27 | 27 | 0 | 5 | 0 | 0 | 0 |
| Totals | | 66 | 25 | 187 | 123 | 64 | 5.0 | 38.0 | 3 | 96 | 37t | 1 | 12 | 3 | 0 | 0 |
| POSTS | EASON | | | | | | | | | | | | | | | |
| 2012 | Seattle | 2 | 0 | 4 | 4 | 0 | 0.0 | 0.0 | 0 | 0 | - | 0 | 0 | 0 | 0 | 0 |
| 2013 | Seattle | 3 | 2 | 22 | 12 | 10 | 0.0 | 0.0 | 2 | 69 | 69t | 1 | 2 | 0 | 1 | 7 |
| <u>2014</u> | Seattle | 3 | 0 | 1 | 0 | 1 | 0.0 | 0.0 | 0 | 0 | - | 0 | 0 | 0 | 0 | 0 |
| Totals | | 8 | 2 | 27 | 16 | 11 | 0.0 | 0.0 | 2 | 69 | 69t | 1 | 2 | 0 | 1 | 7 |

MALGOLM SMITH CAME BY CAME

| | | | | | | TACKLE | S | | | INTER | RCEPTI | IONS | | F | UMBL | ES |
|---------------|----------|-----|-------|-------|------|--------|-------|------|-----|-------|--------|------|----|----|------|------|
| Date | Opponent | W/L | GP/GS | Total | Solo | Asst. | Sacks | Yds. | No. | Yds. | Lg. | TD | PD | FF | FR | Yds. |
| 9/13 | Cin. | L | 1/1 | 10 | 6 | 4 | 0.0 | 0.0 | 0 | 0 | - | 0 | 0 | 0 | 0 | 0 |
| 9/20 | Bal. | W | 1/1 | 12 | 7 | 5 | 0.0 | 0.0 | 0 | 0 | - | 0 | 0 | 0 | 0 | 0 |
| 9/27 | at Cle. | W | 1/1 | 8 | 6 | 2 | 1.0 | 5.0 | 0 | 0 | - | 0 | 2 | 0 | 0 | 0 |
| 10/4 | at Chi. | L | 1/1 | 10 | 6 | 4 | 0.0 | 0.0 | 0 | 0 | - | 0 | 0 | 0 | 0 | 0 |
| 10/11 | Den. | L | 1/1 | 5 | 3 | 2 | 1.0 | 8.0 | 0 | 0 | - | 0 | 1 | 0 | 0 | 0 |
| 10/25 | at SD | W | 1/1 | 13 | 11 | 2 | 1.0 | 9.0 | 1 | 27 | 27 | 0 | 2 | 0 | 0 | 0 |
| 11/1 | NYJ | W | 1/1 | 8 | 6 | 2 | 0.0 | 0.0 | 0 | 0 | - | 0 | 0 | 0 | 0 | 0 |
| 11/8 | at Pit. | L | 1/1 | 6 | 3 | 3 | 0.0 | 0.0 | 0 | 0 | - | 0 | 0 | 0 | 0 | 0 |
| 11/15 | Min. | L | 1/1 | 10 | 7 | 3 | 0.0 | 0.0 | 0 | 0 | - | 0 | 0 | 0 | 0 | 0 |
| 11/22 | at Det. | | | | | | | | | | | | | | | |
| 11/29 | at Ten. | | | | | | | | | | | | | | | |
| 12/6 | KC | | | | | | | | | | | | | | | |
| 12/13 | at Den. | | | | | | | | | | | | | | | |
| 12/20 | GB | | | | | | | | | | | | | | | |
| 12/24 | SD | | | | | | | | | | | | | | | |
| <u>1/3/16</u> | at KC | | | | | | | | | | | | | | | |
| Totals | | 4-5 | 9/9 | 82 | 55 | 27 | 3.0 | 22.0 | 1 | 27 | - | 0 | 5 | 0 | 0 | 0 |

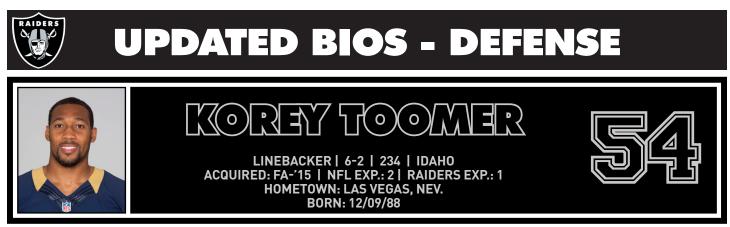


2015: (9/13) vs. Cin.: Played on defense and special teams in season opener...(9/20) vs. Bal.: Totaled four tackles (three solo) and posted first career interception...Picked off a QB Joe Flacco pass on the game's final drive to seal the victory...Also credited with a career-high three passes defensed...(9/27) at Cle.: Made first-career start at cornerback, posting a career-high five solo tackles...(10/4) at Chi.: Re-corded five tackles (four) and one pass defensed...Stopped WR Eddie Royal for a 3-yard loss on a fourth-quarter reception...(10/11) vs. Den.: Racked up five solo tackles...(10/25) at SD: Notched three solo tackles...Credited with a special teams tackle on a second-quarter kickoff...(11/1) vs. NYJ: Established a new career high with seven solo tackles...Added two passes defensed...(11/8) at Pit.: Made second start of the season...Credited with three tackles (two)...(11/15) vs. Min.: Saw action on special teams and defense.

| REE | O THORPER | B GNDE | RSI | AIGI | 65 | | | | | | | | | | | |
|--------|-------------|--------|-----|-------|------|--------|-------|------|-----|------|-------|------|----|----|------|------|
| | | | | | | TACKLE | S | | | INTE | RCEPT | IONS | | F | UMBL | ES |
| Year | Team | GP | GS | Total | Solo | Asst. | Sacks | Yds. | No. | Yds. | Lg. | TD | PD | FF | FR | Yds. |
| 2012 | Kansas City | 9 | 0 | 4 | 4 | 0 | 0.0 | 0.0 | 0 | 0 | - | 0 | 0 | 0 | 0 | 0 |
| 2014 | Oakland | 14 | 0 | 2 | 1 | 1 | 0.0 | 0.0 | 0 | 0 | - | 0 | 3 | 0 | 0 | 0 |
| 2015 | Oakland | 9 | 2 | 32 | 29 | 3 | 0.0 | 0.0 | 1 | -12 | - | 0 | 6 | 0 | 0 | 0 |
| Totals | | 32 | 2 | 38 | 34 | 4 | 0.0 | 0.0 | 1 | -12 | - | 0 | 9 | 0 | 0 | 0 |

EMADATE EAAD ETROTT ONIEIN

| | | | | | | TACKLE | S | | | INTE | RCEPTI | ONS | | F | UMBL | ES |
|---------------|----------|-----|-------|-------|------|--------|-------|------|-----|------|--------|-----|----|----|------|------|
| Date | Opponent | W/L | GP/GS | Total | Solo | Asst. | Sacks | Yds. | No. | Yds. | Lg. | TD | PD | FF | FR | Yds. |
| 9/13 | Cin. | L | 1/0 | 0 | 0 | 0 | 0.0 | 0.0 | 0 | 0 | - | 0 | 0 | 0 | 0 | 0 |
| 9/20 | Bal. | W | 1/0 | 4 | 3 | 1 | 0.0 | 0.0 | 1 | -12 | - | 0 | 3 | 0 | 0 | 0 |
| 9/27 | at Cle. | W | 1/1 | 5 | 5 | 0 | 0.0 | 0.0 | 0 | 0 | - | 0 | 0 | 0 | 0 | 0 |
| 10/4 | at Chi. | L | 1/0 | 5 | 4 | 1 | 0.0 | 0.0 | 0 | 0 | - | 0 | 1 | 0 | 0 | 0 |
| 10/11 | Den. | L | 1/0 | 5 | 5 | 0 | 0.0 | 0.0 | 0 | 0 | - | 0 | 0 | 0 | 0 | 0 |
| 10/25 | at SD | W | 1/0 | 3 | 3 | 0 | 0.0 | 0.0 | 0 | 0 | - | 0 | 0 | 0 | 0 | 0 |
| 11/1 | NYJ | W | 1/0 | 7 | 7 | 0 | 0.0 | 0.0 | 0 | 0 | - | 0 | 2 | 0 | 0 | 0 |
| 11/8 | at Pit. | L | 1/1 | 3 | 2 | 1 | 0.0 | 0.0 | 0 | 0 | - | 0 | 0 | 0 | 0 | 0 |
| 11/15 | Min. | L | 1/0 | 0 | 0 | 0 | 0.0 | 0.0 | 0 | 0 | - | 0 | 0 | 0 | 0 | 0 |
| 11/22 | at Det. | | | | | | | | | | | | | | | |
| 11/29 | at Ten. | | | | | | | | | | | | | | | |
| 12/6 | KC | | | | | | | | | | | | | | | |
| 12/13 | at Den. | | | | | | | | | | | | | | | |
| 12/20 | GB | | | | | | | | | | | | | | | |
| 12/24 | SD | | | | | | | | | | | | | | | |
| <u>1/3/16</u> | at KC | | | | | | | | | | | | | | | |
| Totals | | 4-5 | 9/2 | 32 | 29 | 3 | 0.0 | 0.0 | 1 | -12 | - | 0 | 6 | 0 | 0 | 0 |



2015: (11/1) vs. NYJ: Added to the active roster from the practice squad prior to the game...Saw action on special teams...(11/8) at Pit.: Saw action on special teams and brief time on defense...Downed a second-quarter punt at the 2-yard line on special teams...(11/15) vs. Min.: Played exclusively on special teams...Downed a third-quarter punt at the Minnesota 3-yard line with a diving effort.

| KOR | AV TOOME | KS GNR | ERS | AIG | 165 | | | | | | | | | | | |
|-----------------------|-----------|--------|-----|-------|------|-------|-------|------|-----|------|-----|----|----|----|----|------|
| TACKLES INTERCEPTIONS | | | | | | | | | F | UMBL | ES | | | | | |
| Year | Team | GP | GS | Total | Solo | Asst. | Sacks | Yds. | No. | Yds. | Lg. | TD | PD | FF | FR | Yds. |
| 2015 | Dal./StL. | 8 | 0 | 7 | 6 | 1 | 0.0 | 0.0 | 0 | 0 | - | 0 | 0 | 0 | 0 | 0 |
| 2015 | Oakland | 3 | 0 | 0 | 0 | 0 | 0.0 | 0.0 | 0 | 0 | - | 0 | 0 | 0 | 0 | 0 |
| Totals | | 11 | 0 | 7 | 6 | 1 | 0.0 | 0.0 | 0 | 0 | - | 0 | 0 | 0 | 0 | 0 |

| KOR | IY TOOME | RCA | NE-BY6 | <u>XXXII</u> | | | | | | | | | | | | |
|--------|----------|-----|--------|--------------|------|--------|---------|------|-----|------|-------|------|----|----|------|------|
| | | | | | | TACKLE | S | | | INTE | RCEPT | IONS | | F | UMBL | ES |
| Date | Opponent | W/L | GP/GS | Total | Solo | Asst. | Sacks | Yds. | No. | Yds. | Lg. | TD | PD | FF | FR | Yds. |
| 9/13 | Cin. | L | | | () | NOT ON | ROSTER) | | | | | | | | | |
| 9/20 | Bal. | W | | | () | NOT ON | ROSTER) | | | | | | | | | |
| 9/27 | at Cle. | W | | | () | NOT ON | ROSTER) | | | | | | | | | |
| 10/4 | at Chi. | L | | | | | ROSTER) | | | | | | | | | |
| 10/11 | Den. | L | | | () | NOT ON | ROSTER) | | | | | | | | | |
| 10/25 | at SD | W | | | [] | NOT ON | ROSTER) | | | | | | | | | |
| 11/1 | NYJ | W | 1/0 | 0 | 0 | 0 | 0.0 | 0.0 | 0 | 0 | - | 0 | 0 | 0 | 0 | 0 |
| 11/8 | at Pit. | L | 1/0 | 0 | 0 | 0 | 0.0 | 0.0 | 0 | 0 | - | 0 | 0 | 0 | 0 | 0 |
| 11/15 | Min. | L | 1/0 | 0 | 0 | 0 | 0.0 | 0.0 | 0 | 0 | - | 0 | 0 | 0 | 0 | 0 |
| 11/22 | at Det. | | | | | | | | | | | | | | | |
| 11/29 | at Ten. | | | | | | | | | | | | | | | |
| 12/6 | KC | | | | | | | | | | | | | | | |
| 12/13 | at Den. | | | | | | | | | | | | | | | |
| 12/20 | GB | | | | | | | | | | | | | | | |
| 12/24 | SD | | | | | | | | | | | | | | | |
| 1/3/16 | at KC | | | | | | | | | | | | | | | |
| Totals | | 4-5 | 3/0 | 0 | 0 | 0 | 0.0 | 0.0 | 0 | 0 | - | 0 | 0 | 0 | 0 | 0 |



DAN WILLIAMS

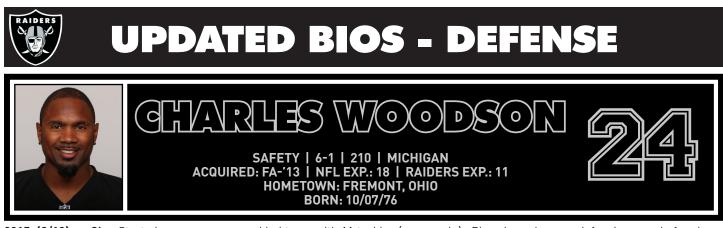


DEFENSIVE TACKLE | 6-2 | 330 | TENNESSEE ACQUIRED: UFA-'15 (Ari.) | NFL EXP.: 6 | RAIDERS EXP.: 1 HOMETOWN: MEMPHIS, TENN. BORN: 06/01/87

2015: (9/13) vs. Cin.: Enjoyed an extremely productive Raiders debut, posting six solo tackles and one pass defensed...Combined with DE Justin Tuck to stop RB Giovani Bernard for no gain in the second quarter...Batted a fourth-quarter pass from QB Andy Dalton to help force a punt...(9/20) vs. Bal.: Notched one solo tackle...(9/27) at Cle.: Totaled three tackles (one solo)...Combined with LB Curtis Lofton on a goal-line stop of RB Isaiah Crowell in the second quarter...Credited with one batted pass...(10/4) at Chi.: Recovered a fumble on a botched snap in the second quarter, setting up a Raiders touchdown drive...Notched five tackles (one)...(10/11) vs. Den.: Totaled four tackles (two)...(10/25) at SD: Posted five tackles (three)...(11/1) vs. NYJ: Assisted on one tackle...(11/8) at Pit.: Posted three tackles (one)... (11/15) vs. Min.: Recorded a season-high seven tackles (five)...Combined with DE Benson Mayowa to stop RB Adrian Peterson for a 3-yard loss in the second quarter.

| | WILLIAMS | P QAREE: | SE | URUC | B | | | | | | | | | | | |
|--------|----------|----------|----|-------|------|--------|-------|------|-----|------|-------|-----|----|----|------|------|
| | | | | | | TACKLE | S | | | INTE | RCEPT | ONS | | F | UMBL | ES |
| Year | Team | GP | GS | Total | Solo | Asst. | Sacks | Yds. | No. | Yds. | Lg. | TD | PD | FF | FR | Yds. |
| 2010 | Arizona | 15 | 0 | 37 | 26 | 11 | 0.0 | 0.0 | 0 | 0 | - | 0 | 2 | 1 | 0 | 0 |
| 2011 | Arizona | 10 | 10 | 22 | 14 | 8 | 0.0 | 0.0 | 0 | 0 | - | 0 | 2 | 0 | 0 | 0 |
| 2012 | Arizona | 15 | 11 | 41 | 30 | 11 | 0.0 | 0.0 | 0 | 0 | - | 0 | 1 | 0 | 1 | 0 |
| 2013 | Arizona | 14 | 10 | 34 | 18 | 16 | 1.0 | 13.0 | 1 | 2 | 2t | 1 | 1 | 0 | 0 | 0 |
| 2014 | Arizona | 16 | 9 | 45 | 28 | 17 | 1.0 | 9.0 | 0 | 0 | - | 0 | 1 | 1 | 0 | 0 |
| 2015 | Oakland | 9 | 8 | 36 | 21 | 15 | 0.0 | 0.0 | 0 | 0 | - | 0 | 2 | 0 | 1 | 0 |
| Totals | | 79 | 48 | 215 | 137 | 78 | 2.0 | 22.0 | 1 | 2 | 2t | 1 | 9 | 2 | 2 | 0 |
| POSTS | EASON | | | | | | | | | | | | | | | |
| 2014 | Arizona | 1 | 1 | 6 | 3 | 3 | 0.0 | 0.0 | 0 | 0 | - | 0 | 0 | 0 | 0 | 0 |
| Totals | | 1 | 1 | 6 | 3 | 3 | 0.0 | 0.0 | 0 | 0 | - | 0 | 0 | 0 | 0 | 0 |

| DAN | WILLIAM | B CAM | E-B7-C | M | | | | | | | | | | | | |
|--------|----------|-------|--------|-------|------|--------|-------|------|-----|------|-------|------|----|----|------|------|
| | | | | | | TACKLE | S | | | INTE | RCEPT | IONS | | F | UMBL | ES |
| Date | Opponent | W/L | GP/GS | Total | Solo | Asst. | Sacks | Yds. | No. | Yds. | Lg. | TD | PD | FF | FR | Yds. |
| 9/13 | Cin. | L | 1/1 | 6 | 6 | 0 | 0.0 | 0.0 | 0 | 0 | - | 0 | 1 | 0 | 0 | 0 |
| 9/20 | Bal. | W | 1/1 | 1 | 1 | 0 | 0.0 | 0.0 | 0 | 0 | - | 0 | 0 | 0 | 0 | 0 |
| 9/27 | at Cle. | W | 1/1 | 3 | 1 | 2 | 0.0 | 0.0 | 0 | 0 | - | 0 | 1 | 0 | 0 | 0 |
| 10/4 | at Chi. | L | 1/1 | 6 | 2 | 4 | 0.0 | 0.0 | 0 | 0 | - | 0 | 0 | 0 | 1 | 0 |
| 10/11 | Den. | L | 1/1 | 4 | 2 | 2 | 0.0 | 0.0 | 0 | 0 | - | 0 | 0 | 0 | 0 | 0 |
| 10/25 | at SD | W | 1/1 | 5 | 3 | 2 | 0.0 | 0.0 | 0 | 0 | - | 0 | 0 | 0 | 0 | 0 |
| 11/1 | NYJ | W | 1/1 | 1 | 0 | 1 | 0.0 | 0.0 | 0 | 0 | - | 0 | 0 | 0 | 0 | 0 |
| 11/8 | at Pit. | L | 1/0 | 3 | 1 | 2 | 0.0 | 0.0 | 0 | 0 | - | 0 | 0 | 0 | 0 | 0 |
| 11/15 | Min. | L | 1/1 | 7 | 5 | 2 | 0.0 | 0.0 | 0 | 0 | - | 0 | 0 | 0 | 0 | 0 |
| 11/22 | at Det. | | | | | | | | | | | | | | | |
| 11/29 | at Ten. | | | | | | | | | | | | | | | |
| 12/6 | KC | | | | | | | | | | | | | | | |
| 12/13 | at Den. | | | | | | | | | | | | | | | |
| 12/20 | GB | | | | | | | | | | | | | | | |
| 12/24 | SD | | | | | | | | | | | | | | | |
| 1/3/16 | at KC | | | | | | | | | | | | | | | |
| Totals | | 4-5 | 9/8 | 36 | 21 | 15 | 0.0 | 0.0 | 0 | 0 | - | 0 | 2 | 0 | 1 | 0 |



2015: (9/13) vs. Cin.: Started season opener and led team with 11 tackles (seven solo)...Played nearly every defensive snap before leaving game at the end of the fourth quarter with a shoulder injury...(9/20) vs. Bal.: Played nearly every defensive snap despite suffering a shoulder injury the previous week...Credited with five tackles (three)...(9/27) at Cle.: Sealed the win with an interception on Cleveland's final drive in a one-score game...Pick extended his streak to 18 straight seasons (1998-2015) with an interception, second only to Darrell Green's 19 straight seasons in the NFL record book...Finished the game with five tackles (three) and two passes defensed...(10/4) at Chi.: Notched eight tackles (seven) and had a crucial interception of a QB Jay Cutler pass in the fourth quarter...Pick halted a potential Chicago scoring drive and set up a Raiders field goal drive that gave Oakland a late lead...Moved into a tie for ninth place on the NFL's all-time list with his 62nd career interception...(10/11) vs. Den.: Picked off QB Peyton Manning twice, becoming oldest player in NFL history to record two interceptions in a game at 39 years old...Marked the eighth-career multiple interception game of his career...Marked the third time he has recorded interceptions in three straight games...First pick came in the Raiders end zone, halting a potential scoring drive at the end of the first half...Second interception came on a leaping effort on a deep ball in the third quarter...Credited with a team-high eight tackles (three) and two passes defensed...(10/25) at SD: Posted three tackles (two) and one pass defensed...(11/1) vs. NYJ: Moved into a tie for fifth place on the NFL's all-time list with his 65th career interception, picking off QB Geno Smith in the second quarter...(11/8) at Pit.: Racked up nine tackles (seven) despite injuring his shoulder on the game's first defensive series...Added a pass defensed...(11/15) vs. Min.: Credited with seven tackles (six).

| aw: | THE WOOD | SOLLAS | 9/1/3= | ERST | 1917 | Œ | | | | | | | | | | |
|-------------|-----------|--------|--------|-------|-------|--------|-------|-------|-----|------|-------|-----|-----|----|------|------|
| | | | | | | TACKLE | S | | | INTE | RCEPT | ONS | | F | UMBL | ES |
| Year | Team | GP | GS | Total | Solo | Asst. | Sacks | Yds. | No. | Yds. | Lg. | TD | PD | FF | FR | Yds. |
| 1998 | Oakland | 16 | 16 | 64 | 61 | 3 | 0.0 | 0.0 | 5 | 118 | 46t | 1 | 22 | 2 | 0 | 0 |
| 1999 | Oakland | 16 | 16 | 61 | 52 | 9 | 0.0 | 0.0 | 1 | 15 | 15t | 1 | 15 | 0 | 1 | 24 |
| 2000 | Oakland | 16 | 16 | 79 | 66 | 13 | 0.0 | 0.0 | 4 | 36 | 23 | 0 | 13 | 3 | 1 | 0 |
| 2001 | Oakland | 16 | 15 | 53 | 40 | 13 | 2.0 | 15.0 | 1 | 64 | 34 | 0 | 11 | 1 | 0 | 0 |
| 2002 | Oakland | 8 | 7 | 37 | 35 | 2 | 0.0 | 0.0 | 1 | 3 | 3 | 0 | 4 | 4 | 1 | 0 |
| 2003 | Oakland | 15 | 15 | 70 | 56 | 14 | 1.0 | 7.0 | 3 | 67 | 51 | 0 | 8 | 1 | 1 | 3 |
| 2004 | Oakland | 13 | 12 | 74 | 59 | 15 | 2.5 | 22.0 | 1 | 25 | 25 | 0 | 9 | 2 | 1 | 0 |
| 2005 | Oakland | 6 | 6 | 31 | 27 | 4 | 0.0 | 0.0 | 1 | 0 | 0 | 0 | 4 | 1 | 0 | 0 |
| 2006 | Green Bay | 16 | 16 | 63 | 51 | 12 | 1.0 | 9.0 | 8 | 61 | 23t | 1 | 26 | 3 | 1 | 0 |
| 2007 | Green Bay | 14 | 14 | 64 | 54 | 10 | 0.0 | 0.0 | 4 | 48 | 46t | 1 | 10 | 0 | 1 | 57 |
| 2008 | Green Bay | 16 | 16 | 79 | 66 | 13 | 3.0 | 14.0 | 7 | 169 | 62t | 2 | 20 | 1 | 1 | -2 |
| 2009 | Green Bay | 16 | 16 | 81 | 63 | 18 | 2.0 | 18.0 | 9 | 179 | 45t | 3 | 21 | 4 | 1 | 0 |
| 2010 | Green Bay | 16 | 16 | 105 | 79 | 26 | 2.0 | 11.0 | 2 | 48 | 48t | 1 | 13 | 5 | 0 | 0 |
| 2011 | Green Bay | 15 | 15 | 83 | 68 | 15 | 2.0 | 11.0 | 7 | 63 | 30t | 1 | 20 | 1 | 1 | -1 |
| 2012 | Green Bay | 7 | 7 | 44 | 36 | 8 | 1.5 | 5.5 | 1 | 0 | 0 | 0 | 5 | 1 | 0 | 0 |
| 2013 | Oakland | 16 | 16 | 133 | 88 | 45 | 2.0 | 18.0 | 1 | 13 | 13 | 0 | 8 | 4 | 2 | 25 |
| 2014 | Oakland | 16 | 16 | 160 | 105 | 55 | 1.0 | 10.0 | 4 | 35 | 30 | 0 | 9 | 0 | 1 | 0 |
| <u>2015</u> | Oakland | 9 | 9 | 61 | 42 | 19 | 0.0 | 0.0 | 5 | 22 | 11 | 0 | 8 | 0 | 0 | 0 |
| Totals | | 247 | 244 | 1,342 | 1,048 | 294 | 20.0 | 140.5 | 65 | 966 | 62t | 11 | 226 | 33 | 13 | 106 |
| | EASON | | - | _ | | | | | | | | - | | | | |
| 2000 | Oakland | 2 | 2 | 5 | 4 | 1 | 0.0 | 0.0 | 0 | 0 | - | 0 | 2 | 0 | 1 | 0 |
| 2001 | Oakland | 2 | 2 | 12 | 8 | 4 | 0.0 | 0.0 | 0 | 0 | - | 0 | 3 | 0 | 0 | 0 |
| 2002 | Oakland | 3 | 3 | 22 | 18 | 4 | 0.0 | 0.0 | 1 | 12 | 12 | 0 | 4 | 0 | 0 | 0 |
| 2007 | Green Bay | 2 | 1 | 6 | 6 | 0 | 0.0 | 0.0 | 0 | 0 | - | 0 | 3 | 0 | 0 | 0 |
| 2009 | Green Bay | 1 | 1 | 7 | 7 | 0 | 0.0 | 0.0 | 0 | 0 | - | 0 | 1 | 1 | 0 | 0 |
| 2010 | Green Bay | 4 | 4 | 19 | 14 | 5 | 1.0 | 7.0 | 0 | 0 | - | 0 | 0 | 0 | 0 | 0 |
| 2011 | Green Bay | 1 | 1 | 2 | 2 | 0 | 0.0 | 0.0 | 0 | 0 | - | 0 | 1 | 0 | 0 | 0 |
| <u>2012</u> | Green Bay | 2 | 2 | 12 | 11 | 1 | 0.0 | 0.0 | 0 | 0 | - | 0 | 1 | 0 | 0 | 0 |
| Totals | | 17 | 16 | 85 | 70 | 15 | 1.0 | 7.0 | 1 | 12 | 12 | 0 | 15 | 1 | 1 | 0 |



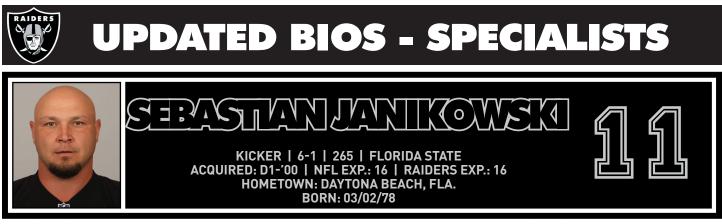
CHARLES WOODSON CAME BY CAME

| | | | | | | TACKLE | S | | | INTE | RCEPTI | ONS | | F | UMBL | ES |
|--------|----------|-----|-------|-------|------|--------|-------|------|-----|------|--------|-----|----|----|------|------|
| Date | Opponent | W/L | GP/GS | Total | Solo | Asst. | Sacks | Yds. | No. | Yds. | Lg. | TD | PD | FF | FR | Yds. |
| 9/13 | Cin. | L | 1/1 | 11 | 7 | 4 | 0.0 | 0.0 | 0 | 0 | - | 0 | 0 | 0 | 0 | 0 |
| 9/20 | Bal. | W | 1/1 | 5 | 3 | 2 | 0.0 | 0.0 | 0 | 0 | - | 0 | 0 | 0 | 0 | 0 |
| 9/27 | at Cle. | W | 1/1 | 5 | 3 | 2 | 0.0 | 0.0 | 1 | 0 | - | 0 | 2 | 0 | 0 | 0 |
| 10/4 | at Chi. | L | 1/1 | 8 | 7 | 1 | 0.0 | 0.0 | 1 | 11 | 11 | 0 | 1 | 0 | 0 | 0 |
| 10/11 | Den. | L | 1/1 | 8 | 3 | 5 | 0.0 | 0.0 | 2 | 11 | 11 | 0 | 2 | 0 | 0 | 0 |
| 10/25 | at SD | W | 1/1 | 3 | 2 | 1 | 0.0 | 0.0 | 0 | 0 | - | 0 | 1 | 0 | 0 | 0 |
| 11/1 | NYJ | W | 1/1 | 5 | 4 | 1 | 0.0 | 0.0 | 1 | 0 | 0 | 0 | 1 | 0 | 0 | 0 |
| 11/8 | at Pit. | L | 1/1 | 9 | 7 | 2 | 0.0 | 0.0 | 0 | 0 | - | 0 | 1 | 0 | 0 | 0 |
| 11/15 | Min. | L | 1/1 | 7 | 6 | 1 | 0.0 | 0.0 | 0 | 0 | - | 0 | 0 | 0 | 0 | 0 |
| 11/22 | at Det. | | | | | | | | | | | | | | | |
| 11/29 | at Ten. | | | | | | | | | | | | | | | |
| 12/6 | KC | | | | | | | | | | | | | | | |
| 12/13 | at Den. | | | | | | | | | | | | | | | |
| 12/20 | GB | | | | | | | | | | | | | | | |
| 12/24 | SD | | | | | | | | | | | | | | | |
| 1/3/16 | at KC | | | | | | | | | | | | | | | |
| Totals | | 4-5 | 9/9 | 61 | 42 | 19 | 0.0 | 0.0 | 5 | 22 | 11 | 0 | 8 | 0 | 0 | 0 |



2015: (9/13) vs. Cin.: Paced team with two special teams tackles...Stopped PR Adam Jones on two punt returns in the first half...Also snapped on six punts...(9/20) vs. Bal.: Snapped on three field goals and four PATs...(9/27) at Cle.: Snapped on two field goals and three PATs...Also snapped on a fourth-quarter punt that pinned Cleveland at their own 2-yard line...(10/4) at Chi.: Snapped on two field goals and two PAT attempts...(10/11) vs. Den.: Snapped for K Sebastian Janikowski's 241st career game, setting the Raiders' all-time record... (10/25) at SD: Snapped on three field goals and four PATs...(11/1) vs. NYJ: Snapped on three field-goal attempts and four PATs...(11/8) at Pit.: Snapped on seven punts and five PATs...(11/15) vs. Min.: Snapped on six punts and two PATs.

| JON GO | NDOFS OLYM | ES PLAD/S | |
|--------|------------|-----------|----|
| Year | Team | GP | GS |
| 2005 | Dallas | 3 | 0 |
| 2007 | Oakland | 16 | 0 |
| 2008 | Oakland | 16 | 0 |
| 2009 | Oakland | 16 | 0 |
| 2010 | Oakland | 16 | 0 |
| 2011 | Oakland | 16 | 0 |
| 2012 | Oakland | 16 | 0 |
| 2013 | Oakland | 16 | 0 |
| 2014 | Oakland | 16 | 0 |
| 2015 | Oakland | 9 | 0 |
| Totals | | 140 | 0 |



2015: (9/13) vs. Cin.: Played in 16th career season opener...Hit lone PAT attempt in fourth quarter...(9/20) vs. Bal.: Nailed all three field goal attempts, hitting from 23, 46 and 48 yards out...Also good on four PAT attempts...Had seven touchbacks on kickoffs, falling just one short of his career high...(9/27) at Cle.: Booted two field goals, from 23 and 35 yards out...Moved past Eddie Murray into 16th place on the NFL's all-time scoring list with 1,597 points...Also good on three PAT attempts...(10/4) at Chi.: Nailed two field goals, from 29 and 41 yards out...Also had four touchbacks on kickoffs and two PATs...(10/11) vs. Den.: Set Raiders all-time record by appearing in his 241st career game...Booted a 50-yard field goal in the fourth quarter, his 49th career field goal from 50-or-more yards...Moved ahead of K Lou Groza (1,608) for sole possession of 15th place on the NFL's all-time scoring list...(10/25) at SD: Tied a season high to date with 13 points...Good on all three field-goal attempts...Also perfect on four PATs...Moved into 11th place on the NFL's all-time list with 375 career field goals... (11/1) vs. NYJ: Reached a pair of milestones, hitting his 50th-career field goal of 50-or-more yards and nailing his 500th career PAT...Made field goals from 52 and 47 yards out and was good on all four PAT attempts...52-yarder marked a season-long to date...(11/8) at Pit.: Good on five PAT attempts...(11/15) vs. Min.: Hit two PAT attempts...

KICK-BY-KICK: ()(23G,46G,48G)(23G,35G)(29G,41G)(38B,40WL,50G)(29G,32G,31G)(52WR,52G,47G)()()


| SERG | TVARI DVARTIKA | OWSKIFS | GARE: | RSEA | BTIGS | | | | | | | |
|--------|----------------|---------|-------|------|-----------|-----|------|-----|-----|-------|------|--------|
| | | | | F | IELD GOAI | LS | | | P | AT | | |
| Year | Team | GP | FG | FGA | Pct. | Lg. | Blk. | XP | XPA | Pct. | Blk. | Points |
| 2000 | Oakland | 14 | 22 | 32 | 68.8 | 54 | 0 | 46 | 46 | 100.0 | 0 | 112 |
| 2001 | Oakland | 15 | 23 | 28 | 82.1 | 52 | 1 | 42 | 42 | 100.0 | 0 | 111 |
| 2002 | Oakland | 16 | 26 | 33 | 78.8 | 51 | 2 | 50 | 50 | 100.0 | 0 | 128 |
| 2003 | Oakland | 16 | 22 | 25 | 88.0 | 55 | 1 | 28 | 29 | 96.6 | 0 | 94 |
| 2004 | Oakland | 16 | 25 | 28 | 89.3 | 52 | 0 | 31 | 32 | 96.9 | 1 | 106 |
| 2005 | Oakland | 16 | 20 | 30 | 66.7 | 49 | 1 | 30 | 30 | 100.0 | 0 | 90 |
| 2006 | Oakland | 16 | 18 | 25 | 72.0 | 55 | 0 | 16 | 16 | 100.0 | 0 | 70 |
| 2007 | Oakland | 16 | 23 | 32 | 71.9 | 54 | 1 | 28 | 28 | 100.0 | 0 | 97 |
| 2008 | Oakland | 16 | 24 | 30 | 80.0 | 57 | 0 | 25 | 26 | 96.2 | 1 | 97 |
| 2009 | Oakland | 16 | 26 | 29 | 89.7 | 61 | 0 | 17 | 17 | 100.0 | 0 | 95 |
| 2010 | Oakland | 16 | 33 | 41 | 80.5 | 59 | 0 | 43 | 43 | 100.0 | 0 | 142 |
| 2011 | Oakland | 15 | 31 | 35 | 88.6 | 63 | 2 | 36 | 36 | 100.0 | 0 | 129 |
| 2012 | Oakland | 16 | 31 | 34 | 91.2 | 57 | 0 | 25 | 25 | 100.0 | 0 | 118 |
| 2013 | Oakland | 16 | 21 | 30 | 70.0 | 53 | 0 | 37 | 37 | 100.0 | 0 | 100 |
| 2014 | Oakland | 16 | 19 | 22 | 86.4 | 57 | 0 | 28 | 28 | 100.0 | 0 | 85 |
| 2015 | Oakland | 9 | 13 | 16 | 81.3 | 52 | 0 | 26 | 26 | 100.0 | 0 | 65 |
| Totals | | 245 | 377 | 470 | 80.2 | 63 | 8 | 508 | 511 | 99.4 | 2 | 1,639 |
| POSTSE | ASON | | | | | | | | | | | |
| 2000 | Oakland | 2 | 3 | 4 | 75.0 | 36 | 0 | 3 | 3 | 100.0 | 0 | 12 |
| 2001 | Oakland | 2 | 5 | 5 | 100.0 | 45 | 0 | 4 | 4 | 100.0 | 0 | 19 |
| 2002 | Oakland | 3 | 6 | 7 | 85.7 | 43 | 0 | 8 | 8 | 100.0 | 0 | 26 |
| Totals | | 7 | 14 | 16 | 87.5 | 45 | 0 | 15 | 15 | 100.0 | 0 | 57 |



UPDATED BIOS - SPECIALISTS

STRAFTAN LANIKOWSKI GARTER FILD COALS

| | | MOLAI GUIVEE | | | <i>)</i> | | | | | | |
|--------|---------|--------------|-------|---------|----------|---------|-------|---------|-------|-------|-------|
| Year | Team | 1-19 | Pct. | 20-29 | Pct. | 30-39 | Pct. | 40-49 | Pct. | 50+ | Pct. |
| 2000 | Oakland | 1/1 | 100.0 | 6/6 | 100.0 | 6/7 | 85.7 | 8/14 | 57.1 | 1/4 | 25.0 |
| 2001 | Oakland | 0/0 | - | 7/7 | 100.0 | 9/10 | 90.0 | 6/9 | 66.7 | 1/2 | 50.0 |
| 2002 | Oakland | 0/0 | - | 10/11 | 90.9 | 7/8 | 87.5 | 7/12 | 58.3 | 2/2 | 100.0 |
| 2003 | Oakland | 0/0 | - | 6/6 | 100.0 | 6/6 | 100.0 | 9/10 | 90.0 | 1/3 | 33.3 |
| 2004 | Oakland | 1/1 | 100.0 | 7/7 | 100.0 | 7/8 | 87.5 | 8/10 | 80.0 | 2/2 | 100.0 |
| 2005 | Oakland | 1/1 | 100.0 | 7/8 | 87.5 | 5/6 | 83.3 | 7/12 | 58.3 | 0/3 | 0.0 |
| 2006 | Oakland | 1/1 | 100.0 | 2/3 | 66.7 | 9/11 | 81.8 | 3/3 | 100.0 | 3/7 | 42.9 |
| 2007 | Oakland | 0/0 | - | 4/4 | 100.0 | 6/7 | 85.7 | 7/10 | 70.0 | 6/11 | 54.5 |
| 2008 | Oakland | 0/0 | - | 11/11 | 100.0 | 8/8 | 100.0 | 2/4 | 50.0 | 3/7 | 42.9 |
| 2009 | Oakland | 0/0 | - | 3/3 | 100.0 | 8/8 | 100.0 | 9/10 | 90.0 | 6/8 | 75.0 |
| 2010 | Oakland | 0/0 | - | 8/8 | 100.0 | 13/14 | 92.9 | 8/12 | 66.7 | 4/7 | 57.1 |
| 2011 | Oakland | 1/1 | 100.0 | 8/8 | 100.0 | 5/5 | 100.0 | 10/11 | 90.9 | 7/10 | 70.0 |
| 2012 | Oakland | 1/1 | 100.0 | 9/9 | 100.0 | 10/10 | 100.0 | 5/5 | 100.0 | 6/9 | 66.7 |
| 2013 | Oakland | 0/0 | - | 6/6 | 100.0 | 4/6 | 66.7 | 8/11 | 72.7 | 3/7 | 42.8 |
| 2014 | Oakland | 0/0 | - | 2/2 | 100.0 | 5/5 | 100.0 | 9/10 | 90.0 | 3/5 | 60.0 |
| 2015 | Oakland | 0/0 | - | 4/4 | 100.0 | 3/4 | 75.0 | 4/5 | 80.0 | 2/3 | 66.7 |
| Totals | | 6/6 | 100.0 | 100/103 | 97.0 | 111/123 | 90.2 | 110/148 | 74.3 | 50/90 | 55.5 |
| POSTSE | ASON | | | | | | | | | | |
| 2000 | Oakland | 0/0 | - | 1/1 | 100.0 | 2/2 | 100.0 | 0/0 | - | 0/1 | 0.0 |
| 2001 | Oakland | 0/0 | - | 1/1 | 100.0 | 1/1 | 100.0 | 3/3 | 100.0 | 0/0 | - |
| 2002 | Oakland | 0/0 | - | 1/2 | 50.0 | 3/3 | 100.0 | 2/2 | 100.0 | 0/0 | _ |
| Totals | | 0/0 | - | 3/4 | 75.0 | 6/6 | 100.0 | 5/5 | 100.0 | 0/1 | 0.0 |

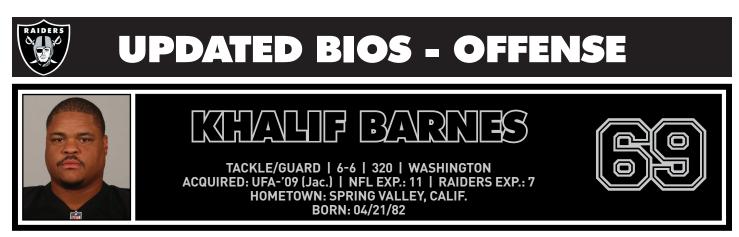


2015: (9/13) vs. Cin.: Punted six times for 260 yards (43.3 avg.)...Placed two punts inside the 20-yard line and had one touchback...Helped limit dangerous PR Adam Jones to just two returns for 23 yards (11.5 avg.)...(9/20) vs. Bal.: Booted a career-long 70-yard punt in the fourth quarter that was downed at Baltimore's 7-yard line...Finished with two punts for 118 yards (59.0 avg.) and did not allow a return... (9/27) at Cle.: Punted four times for 157 yards (39.3 avg.)...Placed a fourth-quarter punt at the Cleveland 2-yard line...Allowed dangerous PR Travis Benjamin only three returns for 9 yards...(10/4) at Chi.: Punted five times for 242 yards (48.4 avg.)...Had a season-high 45.0 net average...Placed two punts inside the 20-yard line...(10/11) vs. Den.: Posted a 50.8 net punting average, the first time this season he has notched a net average over 50 yards...Punted four times for 207 yards (51.8 avg.) and placed a season-high three punts inside the 20-yard line....(10/25) at SD: Punted four times for 152 yards (38.0 avg.)...Did not punt until 7:01 left in the third quarter...Placed two efforts inside the 20-yard line....(11/1) vs. NYJ: Did not punt until 7:44 left in the contest...Marked second-straight game that he did not punt until the second half...Punted three times for 135 yards (45.0 avg.) and placed one effort inside the 20-yard line...(11/8) at Pit.: Punted a season-high seven times for 277 yards (39.6 avg.)...Placed three punts inside the 20-yard line...(11/15) vs. Min.: Punted six times for 257 yards (42.8 avg.)...Placed two punts inside the 20-yard line...(11/15)

MARQUETTE KINGS GAREER STATISTICS

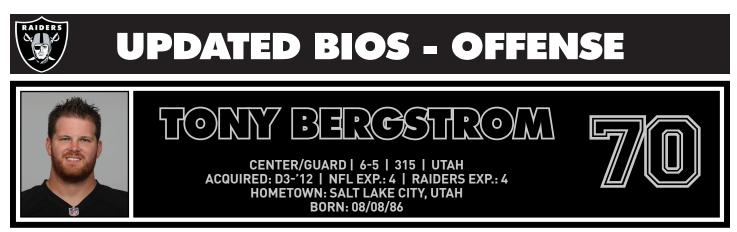
| Year | Team | GP | Punts | Yds. | Avg. | In 20 | ТВ | Lg. | Net | Blk. | Ret. | Ret. Yds. |
|--------|---------|----|-------|--------|---------|---------|-----------|------|------|------|------|-----------|
| 2012 | Oakland | | | (R | ESERVE/ | INJURED | LIST - FO | DOT) | | | | |
| 2013 | Oakland | 16 | 84 | 4,107 | 48.9 | 23 | 11 | 66 | 40.1 | 2 | 42 | 438 |
| 2014 | Oakland | 16 | 109 | 4,930 | 45.2 | 31 | 3 | 62 | 40.0 | 0 | 47 | 513 |
| 2015 | Oakland | 9 | 41 | 1,805 | 44.0 | 17 | 4 | 70 | 40.1 | 0 | 15 | 80 |
| Totals | | 41 | 234 | 10,842 | 46.3 | 71 | 18 | 70 | 40.4 | 2 | 104 | 1,031 |

| MARQUE | ONEX ETTE | CAME-B | 76 M | 3 | | | | | | | | |
|---------------|-----------|--------|-------|-------|------|-------|----|-----|------|------|------|-----------|
| Date | Opponent | GP | Punts | Yds. | Avg. | In 20 | ТВ | Lg. | Net | Blk. | Ret. | Ret. Yds. |
| 9/13 | Cin. | 1 | 6 | 260 | 43.3 | 2 | 1 | 48 | 36.2 | 0 | 2 | 23 |
| 9/20 | Bal. | 1 | 2 | 118 | 59.0 | 1 | 1 | 70 | 49.0 | 0 | 0 | 0 |
| 9/27 | at Cle. | 1 | 4 | 157 | 39.3 | 1 | 0 | 46 | 37.0 | 0 | 3 | 9 |
| 10/4 | at Chi. | 1 | 5 | 242 | 48.4 | 2 | 0 | 54 | 45.0 | 0 | 2 | 17 |
| 10/11 | Den. | 1 | 4 | 207 | 51.8 | 3 | 0 | 61 | 50.8 | 0 | 1 | 4 |
| 10/25 | at SD | 1 | 4 | 152 | 38.0 | 2 | 2 | 44 | 28.0 | 0 | 0 | 0 |
| 11/1 | NYJ | 1 | 3 | 135 | 45.0 | 1 | 0 | 52 | 41.7 | 0 | 2 | 10 |
| 11/8 | at Pit. | 1 | 7 | 277 | 39.6 | 3 | 0 | 50 | 39.3 | 0 | 3 | 2 |
| 11/15 | Min. | 1 | 6 | 257 | 44.0 | 2 | 0 | 50 | 40.3 | 0 | 2 | 15 |
| 11/22 | at Det. | | | | | | | | | | | |
| 11/29 | at Ten. | | | | | | | | | | | |
| 12/6 | KC | | | | | | | | | | | |
| 12/13 | at Den. | | | | | | | | | | | |
| 12/20 | GB | | | | | | | | | | | |
| 12/24 | SD | | | | | | | | | | | |
| <u>1/3/16</u> | at KC | | | | | | | | | | | |
| Totals | | 9 | 41 | 1,805 | 44.0 | 17 | 4 | 70 | 40.1 | 0 | 15 | 80 |



2015: (9/13) vs. Cin.: Saw limited action on special teams in the season opener...(9/20) vs. Bal.: Played primarily on special teams, seeing one offensive snap, in the Raiders victory...(9/27) at Cle.: Contributed on special teams in the win...(10/4) at Chi.: Saw action on special teams...(10/11) vs. Den.: Contributed on 15 offensive snaps as an extra lineman...Also appeared on special teams...(10/25) at SD: Started as an extra offensive lineman in the win...Helped the offense total over 400 yards...(11/1) vs. NYJ: Contributed on offense and special teams...(11/8) at Pit.: Appeared on five offensive snaps and five special teams plays...(11/15) vs. Min.: Played on three offensive snaps and contributed on special teams.


| BARIE | CANES PLA | MD/START: | Þ | |
|-------------|--------------|-----------|---------------|--|
| Year | Team | GP | GS | |
| 2005 | Jacksonville | 13 | 12 | |
| 2006 | Jacksonville | 15 | 15 | |
| 2007 | Jacksonville | 16 | 14 | |
| 2008 | Jacksonville | 16 | 16 | |
| 2009 | Oakland | 6 | 2 | |
| 2010 | Oakland | 16 | 3 | |
| 2011 | Oakland | 16 | 16 | |
| 2012 | Oakland | 9 | 9 | |
| 2013 | Oakland | 16 | 16 | |
| 2014 | Oakland | 14 | 13 | |
| <u>2015</u> | Oakland | 9 | 1 | |
| Totals | | 146 | 117 | |
| POSTSI | EASON | | | |
| 2005 | Jacksonville | 1 | 1 | |
| <u>2007</u> | Jacksonville | 2 | <u>2</u> 3 | |
| Totals | | 3 | 3 | |



2015: (9/13) vs. Cin.: Contributed on special teams in the season opener...(9/20) vs. Bal.: Appeared on special teams in the Week 2 win... (9/27) at Cle.: Played on special teams...(10/4) at Chi.: Contributed on special teams...(10/11) vs. Den.: Appeared on special teams... (10/25) at SD: Played on special teams in the win...(11/1) vs. NYJ: Saw action on special teams...(11/8) at Pit.: Made first appearance on offense when center Rodney Hudson left the game with an injury...Played 16 snaps at center and contributed on special teams...(11/15) vs. Min.: Made second career start, his first at center and his first at any position since 2012.

| BERCEUR | BERGETROMY S CAMES PLANED/STARTED | | | | | | | | | | | | | |
|-------------|-----------------------------------|-----------------|----------------|--|--|--|--|--|--|--|--|--|--|--|
| Year | Team | GP | GS | | | | | | | | | | | |
| 2012 | Oakland | 9 | 1 | | | | | | | | | | | |
| 2013 | Oakland | (RESERVE/INJURE |) LIST - FOOT) | | | | | | | | | | | |
| 2014 | Oakland | 0 | 0 | | | | | | | | | | | |
| <u>2015</u> | Oakland | 9 | 1 | | | | | | | | | | | |
| Totals | | 18 | 2 | | | | | | | | | | | |
| | | | | | | | | | | | | | | |

UPDATED BIOS - OFFENSE



DEREK GARR



2015: (9/13) vs. Cin.: Started in the season opener and completed 7-of-12 passes for 61 yards with a 71.9 passer rating...Left the game in the second quarter with a hand injury, which he sustained on an 8-yard run...(9/20) vs. Bal.: Recorded most productive outing to date, posting a career-high 351 passing yards on 30-of-46 passing with three TDs and one INT for a 100.9 rating...Marked second career 300yard game, second fourth-guarter comeback and game-winning drive, third 100-plus passer rating and third three-TD game...Orchestrated a 9-play, 80-yard drive in the final minutes to secure the victory, capping it off with a 12-yard TD to WR Seth Roberts...Posted a career single-half-high 228 passing yards in the first half...Connected with rookie WR Amari Cooper for a 68-yard TD on the first possession... Spread the ball around to 10 different receivers, including two (Cooper and Michael Crabtree) who had 100 yards and a TD each...(9/27) at Cle.: Completed 20-of-32 passes for 314 yards and two TDs for a rating of 115.9...Second straight 300-yard passing game (first since Carson Palmer in 2012) and third of his career, more than any Raider through his first two seasons....Eclipsed Tom Flores (3,914) for most passing yards by Raider through two seasons...Totaled over 200 yards in the first half for second straight game...(10/4) at Chi.: Completed 20-of-33 passes for 196 yards, two TDs and one INT...Threw two first-half TDs for the second straight game, a 26-yarder to Cooper and a 4-yarder to RB Roy Helu, Jr. ... Moved ahead of Flores (27) for most passing TDs by a Raider through his first two seasons...(10/11) vs. Den.: Started and threw for 249 yards on 26-of-39 passing with one TD and one INT...Found FB Marcel Reece for their third TD connection of the season, a 3-yard strike...(10/25) at SD: Threw for 289 yards and three TDs on 24-of-31 passing for a 137.7 rating...Highest road rating of his career and seventh best on the road in franchise history (min. 20 att.)...Completion percentage (77.4) was the fifth best in a road game in franchise history (min. 20 att.)...Eclipsed 200 yards in first half for third time this season...(11/1) vs. NYJ: Tied a career high with four TD passes on 26-of-33 passing for 333 yards and a passer rating of 130.9...Threw three TDs of 35-or-more yards...Fourth Raiders quarterback with 300 yards, four TDs and no INTs in a game...Tossed three first-half TDs for the first time in his career...(11/8) at Pit.: Eclipsed 300 yards and threw four TDs for the second straight game...Completed 24-of-44 passes for 301 yards and four scores with one INT...Became third Raiders quarterback with four TDs in back-to-back games (Cotton Davidson, 1963 and Tom Flores, 1964)...Orchestrated three TD drives of two minutes or less, including a 43-second 66-yard drive to open the game...(11/15) vs. Min.: Threw for 302 yards on 29-of-43 attempts (67.4 percent) with two TDs and two INTs for a rating of 83.7... Also rushed twice for 12 yards with an 11-yard long... Became sixth NFL guarterback with 20 passing TDs in each of his first two seasons...Fifth Raiders guarterback with 20 TDs in back-to-back seasons, the first since Kerry Collins (2004-05)...Threw for 300 yards in third straight game, tying the second longest streak in team history...Third Raider with 300 yards and two TDs in three straight games.

DEREK GARRES GAREER STATISTICS PASSING RUSHING GP GS Cmp. Yds. Pct. Yds./Att. TD Sk./Lst. Rtng. Att. Yds. Team Att. INT Lg. TD Year Avg. Lg. 2014 Oakland 16 599 3.270 58.1 5.5 21 12 77t 24/149 76.6 29 92 3.2 41 0 16 348 2,396 7.6 21 3.2 2015 Oakland 9 9 316 203 64.2 6 68t 10/71 101.5 14 45 24 0 Totals 25 25 915 551 5,666 60.2 6.2 42 18 77t 34/220 85.2 43 137 3.2 41 0

DEREX GARR GAME-BY-GAME

| | | | | | | | | PASSI | NG | | | | | | RI | JSHIN | G | |
|--------|---------|-----|-------|------|------|-------|------|-----------|----|-----|-----|----------|-------|------|------|-------|-----|----|
| Date | Opp. | W/L | GP/GS | Att. | Cmp. | Yds. | Pct. | Yds./Att. | TD | INT | Lg. | Sk./Lst. | Rtng. | Att. | Yds. | Avg. | Lg. | TD |
| 9/13 | Cin. | L | 1/1 | 12 | 7 | 61 | 58.3 | 5.5 | 0 | 0 | 24 | 0/0 | 71.9 | 1 | 8 | 8.0 | 8 | 0 |
| 9/20 | Bal. | W | 1/1 | 46 | 30 | 351 | 65.2 | 7.6 | 3 | 1 | 68t | 1/0 | 100.9 | 2 | 23 | 11.5 | 24 | 0 |
| 9/27 | at Cle. | W | 1/1 | 32 | 20 | 314 | 62.5 | 9.8 | 2 | 0 | 55 | 0/0 | 115.9 | 1 | -1 | -1.0 | -1 | 0 |
| 10/4 | at Chi. | L | 1/1 | 33 | 20 | 196 | 60.6 | 5.9 | 2 | 1 | 26t | 2/23 | 84.9 | 1 | 0 | 0.0 | 0 | 0 |
| 10/11 | Den. | L | 1/1 | 39 | 26 | 249 | 66.7 | 6.4 | 1 | 1 | 33 | 4/26 | 82.1 | 1 | -1 | -1.0 | -1 | 0 |
| 10/25 | at SD | W | 1/1 | 31 | 24 | 289 | 77.4 | 9.3 | 3 | 0 | 52t | 1/7 | 137.7 | 2 | 3 | 1.5 | 4 | 0 |
| 11/1 | NYJ | W | 1/1 | 36 | 23 | 333 | 63.9 | 9.3 | 4 | 0 | 59t | 0/0 | 130.9 | 2 | -2 | -1.0 | -1 | 0 |
| 11/8 | at Pit. | L | 1/1 | 44 | 24 | 301 | 54.5 | 6.8 | 4 | 1 | 38t | 0/0 | 96.9 | 2 | 3 | 1.5 | 4 | 0 |
| 11/15 | Min. | L | 1/1 | 43 | 29 | 302 | 67.4 | 7.0 | 2 | 2 | 38 | 2/15 | 83.7 | 2 | 12 | 6.0 | 11 | 0 |
| 11/22 | at Det. | | | | | | | | | | | | | | | | | |
| 11/29 | at Ten. | | | | | | | | | | | | | | | | | |
| 12/6 | KC | | | | | | | | | | | | | | | | | |
| 12/13 | at Den. | | | | | | | | | | | | | | | | | |
| 12/20 | GB | | | | | | | | | | | | | | | | | |
| 12/24 | SD | | | | | | | | | | | | | | | | | |
| 1/3/16 | at KC | | | | | | | | | | | | | | | | | |
| Totals | | 4-5 | 9/9 | 316 | 203 | 2,396 | 64.2 | 7.6 | 21 | 6 | 68t | 10/71 | 101.5 | 14 | 45 | 3.2 | 24 | 0 |

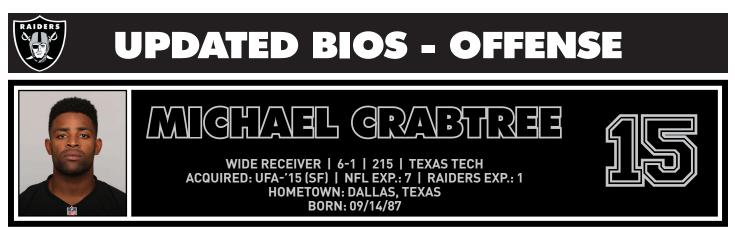
 WIDE RECEIVER | 6-1 | 210 | ALABAMA

ACQUIRED: D1-'15 | NFL EXP.: R HOMETOWN: MIAMI, FLA.

BORN: 06/17/94 2015: (9/13) vs. Cin.: Earned the start in his NFL debut...Caught five passes for a team-high 47 yards (9.4 avg.) with a 24-yard long...Became the first Raiders first-year player since Jack Larscheid (9/11/1960 vs. Hou0.) with five catches in Week 1, who did so in the Raiders' inaugural game...Caught a short pass on the left side in the first quarter and raced 24 yards for the team's longest play of the game... (9/20) vs. Bal.: Started and recorded his first 100-yard game and first NFL TD, which came on a 68-yard pass from Derek Carr on the opening possssion...Marked longest receiving TD by a rookie Raider since Louis Murphy, Dec. 6, 2009 (75 yards)...Finished with seven catches for 109 yards (15.6 avg.), becoming the first Raiders rookie with at least five catches through each of his first two games...Only first-year Raider with at least 10 catches (12) through his first two games...(9/27) at Cle.: Totaled 134 yards on eight carries (16.8 avg.), his second straight 100-yard game...Tied Raiders' single-game receptions record...First Raiders rookie with 100-yards receiving in back-toback games since James Jett (1993), first Raider since Randy Moss (2005)...Three-game yardage total (290) and receptions total (20) are third highest of any NFL rookie through first three games...Became youngest player (21 years and 102 days) in franchise history to return a punt, bringing back his first two career punt returns for zero yards...(10/4) at Chi.: Hauled in four receptions for 49 yards with a 26-yard TD in the back of the end zone in the second quarter...TD reception initially ruled incomplete, but a Raiders' challenge overturned the ruling to confirm his second career TD...(10/11) vs. Den.: Finished the game with four receptions for 47 yards (11.8 avg.)...Became the fourth NFL rookie since 1960, and the first since James Jones (2007), with at least four receptions in each of his first five games...Recorded first career rushing attempt, a 2-yard gain, on a lateral pass from Carr...(10/25) at SD: Notched third 100-yard receiving game with five catches for 133 yards (26.6 avg.) with a 52-yard TD reception...First rookie wide receiver since at least 1960 with at least four catches in each of his first six games...Tied franchise record for 100-yard games by a rookie (Denarius Moore, three in 2011)...(11/1) vs. NYJ: Started and totaled five receptions for 46 yards (9.2 avg.)...Hauled in a tipped pass in the first quarter for a 12-yard gain...Became the first Raiders rookie with five five-reception games...Also had one rushing attempt for two yards...(11/8) at Pit.: Hauled in seven passes for 88 yards (12.6 avg.) with a TD...Set the franchise rookie receptions record, passing Zach Miller (44 in 2007) and Tim Brown (43 in 1988)...(11/15) vs. Min.: Recorded five receptions for a team-leading 79 yards (15.8 avg.), including a 38-yard long on which he made a spectacular leaping grab...Became the third rookie since 1970 with 700 receiving yards through nine games, and the seventh rookie with 50 receptions through nine games.

| NAVARI COOPER'S CAREER STRATISTICS RECEIVING RUSHING 1 | | | | | | | | | | | | | | TOTAL |
|--|---------|----|----|------|------|------|-----|----|------|------|--------|-----|----|---------|
| | | | | | | | | | | | USHING | 1 | | |
| Year | Team | GP | GS | Rec. | Yds. | Avg. | Lg. | TD | Att. | Yds. | Avg. | Lg. | TD | OFFENSE |
| 2015 | Oakland | 9 | 8 | 50 | 732 | 14.6 | 68t | 4 | 2 | 4 | 2.0 | 2 | 0 | 736 |
| Totals | | 9 | 8 | 50 | 732 | 14.6 | 68t | 4 | 2 | 4 | 2.0 | 2 | 0 | 736 |

| | | | | | R | ECEIVIN | G | | | F | USHING | i | | TOTAL |
|--------|----------|-----|-------|------|------|---------|-----|----|------|------|--------|-----|----|---------|
| Date | Opponent | W/L | GP/GS | Rec. | Yds. | Avg. | Lg. | TD | Att. | Yds. | Avg. | Lg. | TD | OFFENSE |
| 9/13 | Cin. | L | 1/1 | 5 | 47 | 9.4 | 24 | 0 | 0 | 0 | - | - | 0 | 47 |
| 9/20 | Bal. | W | 1/1 | 7 | 109 | 15.6 | 68t | 1 | 0 | 0 | - | - | 0 | 109 |
| 9/27 | at Cle. | W | 1/1 | 8 | 134 | 16.8 | 40 | 0 | 0 | 0 | - | - | 0 | 134 |
| 10/4 | at Chi. | L | 1/1 | 4 | 49 | 12.3 | 26t | 1 | 0 | 0 | - | - | 0 | 49 |
| 10/11 | Den. | L | 1/1 | 4 | 47 | 11.8 | 21 | 0 | 1 | 2 | 2.0 | 2 | 0 | 49 |
| 10/25 | at SD | W | 1/0 | 5 | 133 | 26.6 | 52t | 1 | 0 | 0 | - | - | 0 | 133 |
| 11/1 | NYJ | W | 1/1 | 5 | 46 | 9.2 | 13 | 0 | 1 | 2 | 2.0 | 2 | 0 | 48 |
| 11/8 | at Pit. | L | 1/1 | 7 | 88 | 12.6 | 21 | 1 | 0 | 0 | - | - | 0 | 88 |
| 11/15 | Min. | L | 1/1 | 5 | 79 | 15.8 | 38 | 0 | 0 | 0 | - | - | 0 | 79 |
| 11/22 | at Det. | | | | | | | | | | | | | |
| 11/29 | at Ten. | | | | | | | | | | | | | |
| 12/6 | KC | | | | | | | | | | | | | |
| 12/13 | at Den. | | | | | | | | | | | | | |
| 12/20 | GB | | | | | | | | | | | | | |
| 12/24 | SD | | | | | | | | | | | | | |
| 1/3/16 | at KC | | | | | | | | | | | | | |
| Totals | | 4-5 | 9/8 | 50 | 732 | 14.6 | 68t | 4 | 2 | 4 | 2.0 | 2 | 0 | 732 |



2015: (9/13) vs. Cin.: Started in his Raiders debut...Caught five passes for 37 yards (7.4 avg.), with his first four receptions each going for first downs...Eclipsed the 350-reception mark for his career...(9/20) vs. Bal.: Posted his ninth career 100-yard receiving game and his first since Dec. 23, 2013 at Atl. ... Finished the game with a team-high nine catches and 111 yards (12.3 avg.) with a 29-yard TD grab in the third quarter...Along with Amari Cooper, part of the first pair of Raiders receivers to post 100 yards with one TD each in a game since Randy Moss and Doug Gabriel did so on Dec. 31, 2005...(9/27) at Cle.: Started and finished the game with four receptions for 36 yards (9.0 avg.)...(10/4) at Chi.: Started and led the team with five recpetions and 80 yards (16.0 avg.) with a 25-yard long...Briefly left the game with an ankle injury in the first half, but returned as a key part of the offense in the second half...(10/11) vs. Den.: Recorded four receptions for 54 yards (13.5 avg.) with a 25-yard long...He and Cooper became the first pair of Raiders to each have four catches in each of the team's first five games...(10/25) at SD: Hauled in a team-high six catches for 63 yards (10.5 avg.) with a 25-yard TD...(11/1) vs. NYJ: Recorded his 10th career 100-yard receiving game, his second as a Raider, catching seven passes for 102 yards with one TD...Scored on a 36-yard TD reception in the second guarter when he broke multiple Jets tackles near the 10-yard line and ran free into the end zone... First Raider since 2002 (three players) with at least 40 receptions through seven games...(11/8) at Pit.: Finished with seven receptions for 108 yards (15.4 avg.) and two TDs including a 38-yard long...Marked fifth career multi-TD game...Caught a TD pass in three straight games for the second time in his career (2012)...Recorded 100 yards in back-to-back games for within a season for the first time...Scored on third play of the game on a 22-yard reception...Tied the game late in the fourth quarter with his 38-yard TD reception...(11/15) vs. Min.: Hauled in four catches for 55 yards (13.8 avg.) with a 22-yard long... Eclipsed 50 receptions on the season, the most by a Raiders wide receiver through nine games since Jerry Rice's 60 in 2002.

MICHAEL CRADINEES CAREER STATISTICS RECEIVING RUSHING TOTAL Year Team GP GS Rec. Yds. Avg. Lg. TD Att. Yds. Avg. TD **OFFENSE** Lg. San Francisco 13.0 60t San Francisco 13.5 San Francisco 12.1 52t 6.0 San Francisco 13.0 49t 8.0 1.113 San Francisco 14.9 San Francisco 10.3 4.0 12.7 Oakland 38t 4,973 12.5 6.0 4,991 Totals 60t POSTSEASON 5.6 San Francisco San Francisco 14.3 San Francisco 13.5 Totals 12.9 --

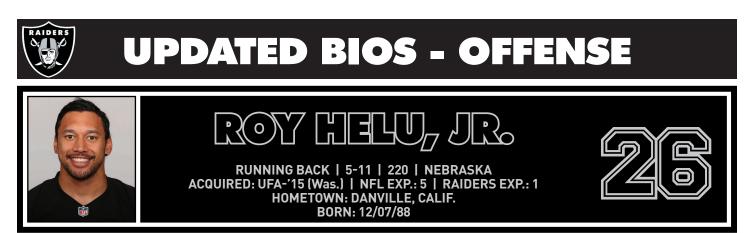
MICHAEL CRABTREE CAME-BYZCAME

| | | | | | R | ECEIVIN | G | | | F | RUSHING | | | TOTAL |
|---------------|----------|-----|-------|------|------|---------|-----|----|------|------|---------|-----|----|---------|
| Date | Opponent | W/L | GP/GS | Rec. | Yds. | Avg. | Lg. | TD | Att. | Yds. | Avg. | Lg. | TD | OFFENSE |
| 9/13 | Cin. | L | 1/1 | 5 | 37 | 7.4 | 11 | 0 | 0 | 0 | - | - | 0 | 37 |
| 9/20 | Bal. | W | 1/1 | 9 | 111 | 12.3 | 37 | 1 | 0 | 0 | - | - | 0 | 111 |
| 9/27 | at Cle. | W | 1/1 | 4 | 36 | 9.0 | 14 | 0 | 0 | 0 | - | - | 0 | 36 |
| 10/4 | at Chi. | L | 1/1 | 5 | 80 | 16.0 | 25 | 0 | 0 | 0 | - | - | 0 | 80 |
| 10/11 | Den. | L | 1/1 | 4 | 54 | 13.5 | 25 | 0 | 0 | 0 | - | - | 0 | 54 |
| 10/25 | at SD | W | 1/0 | 6 | 63 | 10.5 | 25t | 1 | 0 | 0 | - | - | 0 | 63 |
| 11/1 | NYJ | W | 1/1 | 7 | 102 | 14.6 | 36t | 1 | 0 | 0 | - | - | 0 | 102 |
| 11/8 | at Pit. | L | 1/1 | 7 | 108 | 15.4 | 38t | 2 | 0 | 0 | - | - | 0 | 108 |
| 11/15 | Min. | L | 1/1 | 4 | 55 | 13.8 | 22 | 0 | 0 | 0 | - | - | 0 | 55 |
| 11/22 | at Det. | | | | | | | | | | | | | |
| 11/29 | at Ten. | | | | | | | | | | | | | |
| 12/6 | KC | | | | | | | | | | | | | |
| 12/13 | at Den. | | | | | | | | | | | | | |
| 12/20 | GB | | | | | | | | | | | | | |
| 12/24 | SD | | | | | | | | | | | | | |
| <u>1/3/16</u> | at KC | | | | | | | | | | | | | |
| Totals | | 4-5 | 9/8 | 51 | 646 | 12.7 | 38t | 5 | 0 | 0 | - | - | 0 | 646 |



2015: Inactive for the first eight games of his rookie campaign, against Cincinnati (9/13), Baltimore (9/20), at Cleveland (9/27), at Chicago (10/4), vs. Denver (10/11), at San Diego (10/25), vs. New York Jets (11/1) and at Pittsburgh (11/8)...**(11/15) vs. Min.:** Active for the first time in his NFL career, but did not appear in the game.

| FELICIAN | 107 S CAMES | PLIMD/ST | গ্ৰাম্য | |
|----------|-------------|----------|---------|--|
| Year | Team | GP | GS | |
| 2015 | Oakland | 0 | 0 | |
| Totals | | 0 | 0 | |



2015: (9/13) vs. Cin.: Inactive for the season opener against Cincinnati...(9/20) vs. Bal.: Made Silver and Black debut, seeing action on offense and special teams...(9/27) at Cle.: Appeared in 50th career game...Tallied the first reception of his Raiders career, gaining 12 yards... (10/4) at Chi.: Recorded must productive outing as a Raider to date, totaling 22 yards on five carries with two receptions for 13 yards and one touchdown...Scored on a 4-yard reception in the second quarter...Picked up two key first downs on the Raiders' fourth-quarter fieldgoal drive...Filling in for injured RB Taiwan Jones, returned kickoffs for the first time in his career...Brought back three kickoffs for 58 yards (19.3 avg.) with a 37-yard long...(10/11) vs. Den.: Contributed significantly on offense, playing 27 snaps...Caught three passes for 12 yards and had three rushes for six yards...Returned one kickoff for 27 yards...(10/25) at SD: Helped the offense with four carries for three yards (0.8 avg.)...(11/1) vs. NYJ: Played two snaps on offense and was targeted once in the passing game...(11/8) at Pit.: Inactive for the first time since the season opener...(11/15) vs. Min.: Inactive for the second straight game.

| ROV LIELY, JR/S CAREER STATISTICS | | | | | | | | | | | | | | |
|-----------------------------------|------------|----|----|------|-------|---------|-----|----|------|-------|---------|-----|----|---------|
| | | | | | | RUSHING | ; | | | R | ECEIVIN | G | | TOTAL |
| Year | Team | GP | GS | Att. | Yds. | Avg. | Lg. | TD | Rec. | Yds. | Avg. | Lg. | TD | OFFENSE |
| 2011 | Washington | 15 | 5 | 151 | 640 | 4.2 | 28t | 2 | 49 | 379 | 7.7 | 47t | 1 | 1,019 |
| 2012 | Washington | 3 | 0 | 2 | 2 | 1.0 | 1 | 0 | 7 | 45 | 6.4 | 21 | 0 | 47 |
| 2013 | Washington | 16 | 0 | 62 | 274 | 4.4 | 24 | 4 | 31 | 251 | 8.1 | 28 | 0 | 525 |
| 2014 | Washington | 14 | 0 | 40 | 216 | 5.4 | 18 | 1 | 42 | 477 | 11.4 | 55 | 2 | 693 |
| 2015 | Oakland | 6 | 0 | 12 | 31 | 2.6 | 12 | 0 | 6 | 37 | 6.2 | 12 | 1 | 68 |
| Totals | | 54 | 5 | 267 | 1,163 | 4.4 | 63t | 7 | 135 | 1,189 | 8.8 | 73t | 4 | 2,352 |
| | | | | | | | | | | | | | | |

| ROY LIELU, JR. CAME-EX-CAME | | | | | | | | | | | | | | |
|-----------------------------|-------------------------|-----|-------|------|--------------------|------------------|-----|----|------|------|---------|-----|----|---------|
| | | | | | F | RUSHING | | | 1 | R | ECEIVIN | G | | TOTAL |
| Date 9/13 | Opponent Cin. | W/L | GP/GS | Att. | Yds. (IN | Avg. Nactive) | Lg. | TD | Rec. | Yds. | Avg. | Lg. | TD | OFFENSE |
| 9/20 | Bal. | W | 1/0 | 0 | 0 | - | - | 0 | 0 | 0 | - | - | 0 | 0 |
| 9/27 | at Cle. | W | 1/0 | 0 | 0 | - | - | 0 | 1 | 12 | 12.0 | 12 | 0 | 12 |
| 10/4 | at Chi. | L | 1/0 | 5 | 22 | 4.4 | 12 | 0 | 2 | 13 | 6.5 | 9 | 1 | 35 |
| 10/11 | Den. | L | 1/0 | 3 | 6 | 2.0 | 4 | 0 | 3 | 12 | 4.0 | 9 | 0 | 18 |
| 10/25 | at SD | W | 1/0 | 4 | 3 | 0.8 | 3 | 0 | 0 | 0 | - | - | 0 | 3 |
| 11/1 | NYJ | W | 1/0 | 0 | 0 | - | - | 0 | 0 | 0 | - | - | 0 | 0 |
| 11/8 | at Pit. | | | | (1) | JACTIVE) | | | | | | | | |
| 11/15 | Min. | | | | (1) | JACTIVE) | | | | | | | | |
| 11/22 | at Det. | | | | | | | | | | | | | |
| 11/29 | at Ten. | | | | | | | | | | | | | |
| 12/6 | KC | | | | | | | | | | | | | |
| 12/13 | at Den. | | | | | | | | | | | | | |
| 12/20 | GB | | | | | | | | | | | | | |
| 12/24 | SD | | | | | | | | | | | | | |
| 1/3/16 | at KC | | | | | | | | | | | | | |
| Totals | | 4-5 | 6/0 | 12 | 31 | 2.6 | 12 | 0 | 6 | 37 | 6.2 | 12 | 1 | 68 |

UPDATED BIOS - OFFENSE



ANDRE HOLMES



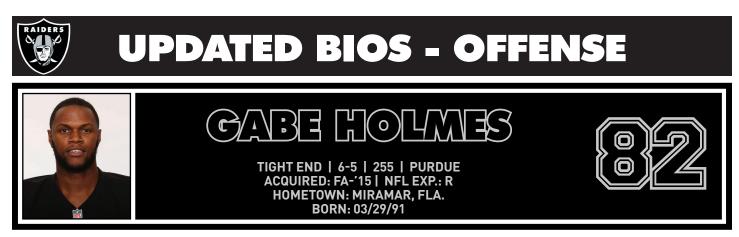
WIDE RECEIVER | 6-4 | 210 | HILLSDALE ACQUIRED: W-'13 (NE) | NFL EXP.: 4 | RAIDERS EXP.: 3 HOMETOWN: ELK GROVE, ILL. BORN: 06/16/88

2015: (9/13) vs. Cin.: Contributed on offense in a reserve role, and saw extensive action on special teams...Notched one stop on special teams...(9/20) vs. Bal.: Hauled in three significant catches in the victory, two for 21 yards...Totaled three catches for 50 yards (16.7 avg.)... Made an impressive grab and held onto the ball after a big hit on a 21-yard pass from Derek Carr in the second quarter that brought the Raiders to the Ravens' 1-yard line...(9/27) at Cle.: Contributed on offense and special teams...Hauled in one pass for a 3-yard touchdown, his first of the season...(10/4) at Chi.: Saw extensive action on offense and special teams...Targeted once but did not record a reception... (10/11) vs. Den.: Appeared on offense and special teams...(10/25) at SD: Appeared on offense and special teams...(11/1) vs. NYJ: Recorded his second career multi-TD game, hauling in two TD passes, a 5-yard reception in the first quarter and a 49-yard catch in the second quarter...Became first Raider since Jerry Porter (Dec. 19, 2004) with two receiving TDs in the first half...Finished with two receptions for 54 yards (27.0) avg., with the two scores...(11/8) at Pit.: Targeted twice but did not record a reception...Notched one special teams tackle and forced a fumble, knocking the ball loose from the grip of Steelers' WR Antonio Brown on a late fourth-quarter punt return... (11/15) vs. Min.: Started as a third wide receiver and hauled in only one reception, a leaping grab in the end zone for a 34-yard TD from carr in the second quarter...Matched career high (2014) with fourth TD of the season.

| ANDRE HOLMES CAREER STRATISTICS | | | | | | | | | | | | | | |
|---------------------------------|---------|----|----|------|-------|----------|-----|----|------|------|---------|-----|----|---------|
| | | | | | F | RECEIVIN | G | | | F | RUSHING | | | TOTAL |
| Year | Team | GP | GS | Rec. | Yds. | Avg. | Lg. | TD | Att. | Yds. | Avg. | Lg. | TD | OFFENSE |
| 2011 | Dallas | 0 | 0 | 0 | 0 | - | - | 0 | 0 | 0 | - | - | 0 | 0 |
| 2012 | Dallas | 7 | 0 | 2 | 11 | 5.5 | 7 | 0 | 0 | 0 | - | - | 0 | 11 |
| 2013 | Oakland | 10 | 4 | 25 | 431 | 17.2 | 40 | 1 | 0 | 0 | - | - | 0 | 431 |
| 2014 | Oakland | 16 | 13 | 47 | 693 | 14.7 | 77t | 4 | 0 | 0 | - | - | 0 | 693 |
| 2015 | Oakland | 9 | 1 | 7 | 141 | 20.1 | 49t | 4 | 0 | 0 | - | - | 0 | 141 |
| Totals | | 42 | 18 | 81 | 1,276 | 15.8 | 77t | 9 | 0 | 0 | - | - | 0 | 1,276 |

ANDRE HOLMES CAMEBRACIA

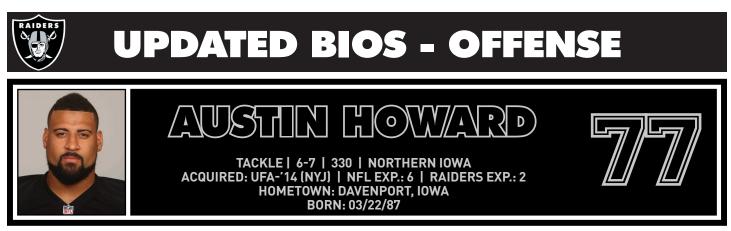
| | | | | | R | | IG | | | F | USHING | ì | | TOTAL |
|---------------|----------|-----|-------|------|------|------|-----|----|------|------|--------|-----|----|---------|
| Date | Opponent | W/L | GP/GS | Rec. | Yds. | Avg. | Lg. | TD | Att. | Yds. | Avg. | Lg. | TD | OFFENSE |
| 9/13 | Cin. | L | 1/0 | 0 | 0 | - | - | 0 | 0 | 0 | - | - | 0 | 0 |
| 9/20 | Bal. | W | 1/0 | 3 | 50 | 16.7 | 21 | 0 | 0 | 0 | - | - | 0 | 50 |
| 9/27 | at Cle. | W | 1/0 | 1 | 3 | 3.0 | 3t | 1 | 0 | 0 | - | - | 0 | 3 |
| 10/4 | at Chi. | L | 1/0 | 0 | 0 | - | - | 0 | 0 | 0 | - | - | 0 | 0 |
| 10/11 | Den. | L | 1/0 | 0 | 0 | - | - | 0 | 0 | 0 | - | - | 0 | 0 |
| 10/25 | at SD | W | 1/0 | 0 | 0 | - | - | 0 | 0 | 0 | - | - | 0 | 0 |
| 11/1 | NYJ | W | 1/0 | 2 | 54 | 27.0 | 49t | 2 | 0 | 0 | - | - | 0 | 54 |
| 11/8 | at Pit. | L | 1/0 | 0 | 0 | - | - | 0 | 0 | 0 | - | - | 0 | 0 |
| 11/15 | Min. | L | 1/1 | 1 | 34 | 34.0 | 34t | 1 | 0 | 0 | - | - | 0 | 34 |
| 11/22 | at Det. | | | | | | | | | | | | | |
| 11/29 | at Ten. | | | | | | | | | | | | | |
| 12/6 | KC | | | | | | | | | | | | | |
| 12/13 | at Den. | | | | | | | | | | | | | |
| 12/20 | GB | | | | | | | | | | | | | |
| 12/24 | SD | | | | | | | | | | | | | |
| <u>1/3/16</u> | at KC | | | | | | | | | | | | | |
| Totals | | 4-5 | 9/1 | 7 | 141 | 20.1 | 49t | 4 | 0 | 0 | - | - | 0 | 141 |



2015: Spent Weeks 2-9 on the Raiders' practice squad...(9/13) vs. Cin.: Inactive for the season opener...(11/15) vs. Min.: Inactive for the second time in his rookie season.


| HOLMES (| ∂∕ <u>भूत्रवद</u> ्य | STAT | BILE | | | | | | | | | | |
|--|----------------------|---------|------------|-----------------|----------------------|---------------------------------|-----------------------------------|---|---|---|--|--|---|
| RECEIVING RUSHING Year Team GP GS Rec. Yds. Avg. Lg. TD Att. Yds Avg. Lg. TD C | | | | | | | | | | | | | TOTAL |
| Team | GP | GS | Rec. | Yds. | Avg. | Lg. | TD | Att. | Yds | Avg. | Lg. | TD | OFFENSE |
| Oakland | 0 | 0 | 0 | 0 | - | - | 0 | 0 | 0 | - | - | 0 | 0 |
| | 0 | 0 | 0 | 0 | - | - | 0 | 0 | 0 | - | - | 0 | 0 |
| | Team | Team GP | Team GP GS | Team GP GS Rec. | Team GP GS Rec. Yds. | TeamGPGSRec.Yds.Avg.Oakland000- | TeamGPGSRec.Yds.Avg.Lg.Oakland000 | TeamGPGSRec.Yds.Avg.Lg.TDOakland000-000 | TeamGPGSRec.Yds.Avg.Lg.TDAtt.Oakland00000 | TeamGPGSRec.Yds.Avg.Lg.TDAtt.YdsOakland000000 | Team GP GS Rec. Yds. Avg. Lg. TD Att. Yds Avg. Oakland 0 0 0 - - 0 0 - | RECEIVINGRUSHINGTeamGPGSRec.Yds.Avg.Lg.TDAtt.YdsAvg.Lg.Oakland000000 | Team GP GS Rec. Yds. Avg. Lg. TD Att. Yds Avg. Lg. TD Oakland 0 0 0 - - 0 0 - - 0 |

| CABE | LIOLWER | <u>Ganni</u> : | -BZQA | ΞŴ | | DEOEWINI | 2 | |
|---------------------|-------------------------|----------------|-------|------|------|-------------------------------|--------|----|
| Date 9/13 | Opponent Cin. | W/L | GP/GS | Rec. | Yds. | RECEIVIN Avg. INACTIVE) | Lg. | TD |
| 9/20 | Bal. | | | | (| PRACTICE | SQUAD) | |
| ., | at Cle. | | | | • | PRACTICE | | |
| | at Chi. | | | | (| PRACTICE | SQUAD) | |
| 10/11 | Den. | | | | • | PRACTICE | | |
| 10/25 | at SD | | | | (| PRACTICE | SQUAD) | |
| 11/1 | NYJ | | | | • | PRACTICE | | |
| 11/8 | at Pit. | | | | (| PRACTICE | SQUAD) | |
| 11/15 | Min. | | | | (| INACTIVE) | | |
| 11/22 | at Det. | | | | | | | |
| 11/29 | at Ten. | | | | | | | |
| 12/6 | KC | | | | | | | |
| 1 1 | at Den. | | | | | | | |
| 12/20 | GB | | | | | | | |
| 12/24 | SD | | | | | | | |
| <u>1/3/16</u> | at KC | | | | | | | |
| Totals | | 0-0 | 0/0 | 0 | 0 | - | - | 0 |



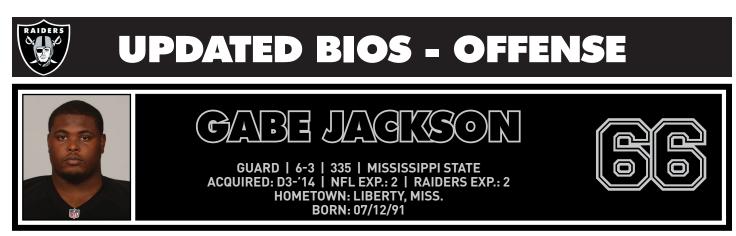
2015: (9/13) vs. Cin.: Earned the start at right tackle in the season opener for his 50th career start...(9/20) vs. Bal.: Started in the comefrom-behind victory...Helped the offense total 448 yards of offense, including 351 yards through the air...Marked the team's most productive offensive outing since posting 461 yards on Dec. 15, 2013 vs. KC...(9/27) at Cle.: Started on an offensive line that did not allow a sack... Helped pave the way for 155 rushing yards and 469 total yards of offense...(10/4) at Chi.: Started at right tackle in the loss to the Bears... (10/11) vs. Den.: Started for the fifth straight game in the loss to the Broncos...(10/25) at SD: Started and helped the offense total over 400 yards of offense in the win...Part of a line that allowed only one sack in the game...(11/1) vs. NYJ: Started on an offensive line that did not allow a sack and helped produce over 450 yards of offense...Allowed RB Latavius Murray to gain over 100 yards and QB Derek Carr to throw for over 300 yards...(11/8) at Pit.: Started on an offensive line that did not allow a sack of Carr for the second straight game... Offensive line is tied for the fewest sacks allowed (10) by a Raiders team through eight games since the 1970 AFL-NFL merger (2014 and 2011)...Paved the way for 139 total rushing yards and 440 total yards of offense...(11/15) vs. Min.: Started and helped the offense total 371 yards in the loss.

| HOWAR | D'S CANNES PL | -MED/STA | য়াৰ |
|--------|---------------|----------|------|
| Year | Team | GP | GS |
| 2010 | Philadelphia | 4 | 1 |
| 2011 | Bal./NY Jets | 0 | 0 |
| 2012 | NY Jets | 16 | 16 |
| 2013 | NY Jets | 16 | 16 |
| 2014 | Oakland | 16 | 16 |
| 2015 | Oakland | 9 | 9 |
| Totals | | 61 | 58 |
| | | | |



2015: (9/13) vs. Cin.: Made his Silver and Black debut in the season opener, starting at center...(9/20) vs. Bal.: Started and helped the offense total 448 yards of offense, the team's most since Dec. 15, 2013 vs. KC (461 yards)...(9/27) at Cle.: Started on an offensive line that did not allow a sack...Helped pave the way for 155 rushing yards and 469 total yards of offense...(10/4) at Chi.: Started at center in the loss to the Bears...(10/11) vs. Den.: Started for the fifth straight game in the loss to the Broncos...(10/25) at SD: Started and helped the offense total over 400 yards of offense in the win...Had a key downfield block on WR Amari Cooper's 52-yard TD reception...Part of a line that allowed only one sack in the game...(11/1) vs. NYJ: Started on an offensive line that did not allow a sack and helped produce over 450 yards of offense...Allowed RB Latavius Murray to gain over 100 yards and QB Derek Carr to throw for over 300 yards...(11/8) at Pit.: Started on an offensive line that did not allow a sack of Carr for the second straight game...Offensive line is tied for the fewest sacks allowed (10) by a Raiders team through eight games since the 1970 AFL-NFL merger (2014 and 2011)...Paved the way for 139 total rushing yards and 440 total yards of offense...Left the game in the fourth quarter with an injury...(11/15) vs. Min.: Inactive with an ankle injury.

| Year | Team | GP | GS |
|--------|-------------|----|----|
| 2011 | Kansas City | 16 | 1 |
| 2012 | Kansas City | 3 | 3 |
| 2013 | Kansas City | 16 | 15 |
| 2014 | Kansas City | 16 | 16 |
| 2015 | Oakland | 8 | 8 |
| Totals | | 59 | 43 |
| POSTSE | EASON | | |
| 2013 | Kansas City | 1 | 1 |
| Totals | | 1 | 1 |



2015: (9/13) vs. Cin.: Started at left guard in the season opener...(9/20) vs. Bal.: Started and helped the offense total 448 yards of offense, the team's most since Dec. 15, 2013 vs. KC (461 yards)...(9/27) at Cle.: Started on an offensive line that did not allow a sack...Helped pave the way for 155 rushing yards and 469 total yards of offense...(10/4) at Chi.: Earned 16th career start, all at left guard, in the loss to the Bears...(10/11) vs. Den.: Started for the fifth straight game in the loss to the Broncos...(10/25) at SD: Started and helped the offense total over 400 yards of offense in the win...Part of a line that allowed only one sack in the game...(11/1) vs. NYJ: Started on an offensive line that did not allow a sack and helped produce over 450 yards of offense...Allowed RB Latavius Murray to gain over 100 yards and QB Derek Carr to throw for over 300 yards...(11/8) at Pit.: Started on an offensive line that did not allow a sack of Carr for the second straight game... Offensive line is tied for the fewest sacks allowed (10) by a Raiders team through eight games since the 1970 AFL-NFL merger (2014 and 2011)...Paved the way for 139 total rushing yards and 440 total yards of offense...(11/15) vs. Min.: Started and helped the offense total 371 yards in the loss.

| JACKSO | TA S CATTER I | PLANED/STA | :বি | |
|--------|---------------|------------|-----|--|
| Year | Team | GP | GS | |
| 2014 | Oakland | 13 | 12 | |
| 2015 | Oakland | 9 | 9 | |
| Totals | | 22 | 21 | |

UPDATED BIOS - OFFENSE



TAMAN JONES



RUNNING BACK | 6-0 | 195 | EASTERN WASHINGTON ACQUIRED: D4b-'11 | NFL EXP.: 5 | RAIDERS EXP.: 5 HOMETOWN: ANTIOCH, CALIF. BORN: 07/26/88

2015: (9/13) vs. Cin.: Saw extensive action on offense and special teams in his first game back at his original position of running back... Carried the ball three times for five yards (1.7 avg.)...Added one reception for a 13-yard gain...Served as the team's primary kickoff returner, bringing back two kickoffs for 61 yards (30.5 avg.) with a 33-yard long...(9/20) vs. Bal.: Played on offense and special teams in the comeback win...Carried the ball twice for nine yards (4.5 avg.)...Caught one pass for six yards....(9/27) at Cle.: Brought back two kickoffs for 60 yards (30.0 avg.)...Also carried the ball twice for 16 yards...(10/4) at Chi.: Inactive with a foot injury...(10/11) vs. Den.: Sat out a second straight game with a foot injury...(10/25) at SD: Returned to action after missing two games with a foot injury...Caught two passes for 17 yards, including a key 16-yard gain on a third-and-9 play in the first quarter...Also rushed three times for 35 yards (11.7 avg.) with a 19yard long...Added one kickoff return for 32 yards...(11/1) vs. NYJ: Scored his first career touchdown on a 59-yard catch and run from QB Derek Carr in the third quarter...The 59 receiving yards is a new single-game high...Added two rushing attempts for five yards (2.5 av.g)... Also contributed four kickoff returns for 101 yards (25.3 avg.) with a season-long 41-yard return...(11/8) at Pit.: Recorded two rushing attempts for no gain and caught one pass for a 6-yard pickup...Returned four kickoffs for 72 yards (18.0 avg.) with a 27-yard long...Fumbled twice in the game, losing one on a kickoff return...(11/15) vs. Min.: Set single-game highs with six kickoff returns and 145 return yards (24.2 avg.) with a 37-yard long.

TAIWAN JONIET CAREER STATISTICS

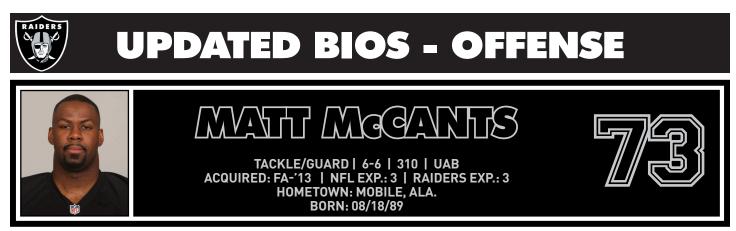
| | | Gurden | | | | | | | | | | | | |
|--------|---------|--------|----|------|------|---------|-----|----|------|------|---------|-----|----|---------|
| | | | | | | RUSHING | ; | | | R | ECEIVIN | 3 | | TOTAL |
| Year | Team | GP | GS | Att. | Yds. | Avg. | Lg. | TD | Rec. | Yds. | Avg. | Lg. | TD | OFFENSE |
| 2011 | Oakland | 10 | 0 | 16 | 73 | 4.6 | 14 | 0 | 2 | 25 | 12.5 | 30 | 0 | 98 |
| 2012 | Oakland | 14 | 0 | 6 | 21 | 3.5 | 7 | 0 | 2 | 11 | 5.5 | 7 | 0 | 32 |
| 2013 | Oakland | 16 | 0 | 5 | 23 | 4.6 | 19 | 0 | 2 | 55 | 27.5 | 52 | 0 | 78 |
| 2014 | Oakland | 1 | 0 | 0 | 0 | - | - | 0 | 0 | 0 | - | - | 0 | 0 |
| 2015 | Oakland | 7 | 0 | 14 | 70 | 5.0 | 19 | 0 | 6 | 101 | 16.8 | 59t | 1 | 171 |
| Totals | | 48 | 0 | 41 | 187 | 4.6 | 19 | 0 | 12 | 192 | 16.0 | 59t | 1 | 379 |

RETURNS

| ILL I U | 113 | | | | | | | | | | | |
|---------|---------|------|---------|--------|-----|----|------|---------|------|------|-----|----|
| | | | KICKOFF | RETURN | S | | PU | INT RET | URNS | | | |
| Year | Team | Ret. | Yds. | Avg. | Lg. | TD | Ret. | FC | Yds. | Avg. | Lg. | TD |
| 2011 | Oakland | 8 | 165 | 20.6 | 46 | 0 | 0 | 0 | 0 | - | - | 0 |
| 2012 | Oakland | 2 | 22 | 11.0 | 16 | 0 | 0 | 0 | 0 | - | - | 0 |
| 2013 | Oakland | 26 | 623 | 24.0 | 41 | 0 | 0 | 0 | 0 | - | - | 0 |
| 2014 | Oakland | 0 | 0 | - | - | 0 | 0 | 0 | 0 | - | - | 0 |
| 2015 | Oakland | 19 | 471 | 24.8 | 41 | 0 | 0 | 0 | 0 | - | - | 0 |
| Totals | ; | 55 | 1,281 | 23.3 | 46 | 0 | 0 | 0 | 0 | - | - | 0 |

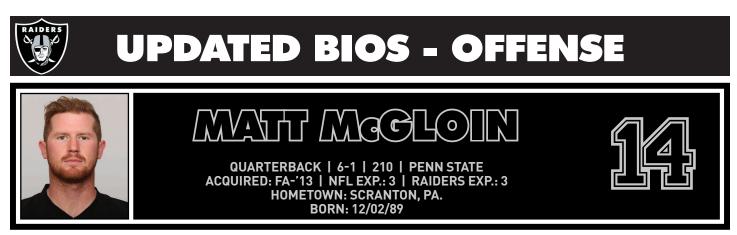
TAIWAN JONES CAME-BY-CAME

| | | | | | F | RUSHING | ; | | | R | ECEIVIN | G | | TOTAL |
|--------|----------|-----|-------|------|------|---------|---------|----|------|------|---------|-----|----|---------|
| Date | Opponent | W/L | GP/GS | Att. | Yds. | Avg. | Lg. | TD | Rec. | Yds. | Avg. | Lg. | TD | OFFENSE |
| 9/13 | Cin. | L | 1/0 | 3 | 5 | 1.7 | 4 | 0 | 1 | 13 | 13.0 | 13 | 0 | 18 |
| 9/20 | Bal. | W | 1/0 | 2 | 9 | 4.5 | 7 | 0 | 1 | 6 | 6.0 | 6 | 0 | 15 |
| 9/27 | at Cle. | W | 1/0 | 2 | 16 | 8.0 | 9 | 0 | 0 | 0 | - | - | 0 | 16 |
| 10/4 | at Chi. | | | | 11) | VACTIVE | - FOOT) | | | | | | | |
| 10/11 | Den. | | | | 11) | VACTIVE | - FOOT) | | | | | | | |
| 10/25 | at SD | W | 1/0 | 3 | 35 | 11.7 | 19 | 0 | 2 | 17 | 8.5 | 16 | 0 | 52 |
| 11/1 | NYJ | W | 1/0 | 2 | 5 | 2.5 | 3 | 0 | 1 | 59 | 59.0 | 59t | 1 | 64 |
| 11/8 | at Pit. | L | 1/0 | 2 | 0 | 0.0 | 1 | 0 | 1 | 6 | 6.0 | 6 | 0 | 6 |
| 11/15 | Min. | L | 1/0 | 0 | 0 | - | - | 0 | 0 | 0 | - | - | 0 | 0 |
| 11/22 | at Det. | | | | | | | | | | | | | |
| 11/29 | at Ten. | | | | | | | | | | | | | |
| 12/6 | KC | | | | | | | | | | | | | |
| 12/13 | at Den. | | | | | | | | | | | | | |
| 12/20 | GB | | | | | | | | | | | | | |
| 12/24 | SD | | | | | | | | | | | | | |
| 1/3/16 | at KC | | | | | | | | | | | | | |
| Totals | | 4-5 | 7/0 | 14 | 70 | 5.0 | 19 | 0 | 6 | 101 | 16.8 | 59t | 1 | 171 |



2015: Inactive for the first nine games of the season: vs. Cincinnati (9/13), vs. Baltimore (9/20), at Cleveland (9/27), at Chicago (10/4), vs. Denver (10/11), at San Diego (10/25), vs. New York Jets (11/1), at Pittsburgh (11/8) and at Minnesota (11/15).

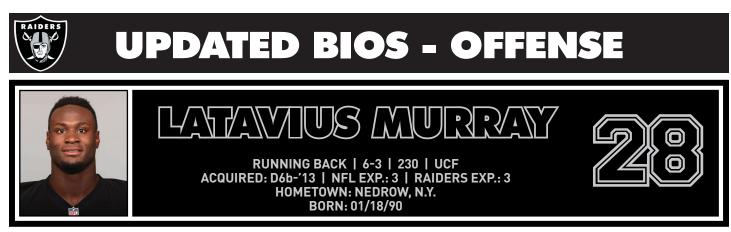
| MeCANTE | 37 CANNES PL | STED/STAR | |
|-------------|--------------|-----------|----|
| Year | Team | GP | GS |
| 2013 | Oakland | 13 | 3 |
| 2014 | Oakland | 11 | 0 |
| <u>2015</u> | Oakland | 0 | 0 |
| Totals | | 24 | 3 |



2015: (9/13) vs. Cin.: Entered the game in the second quarter in relief of an injured Derek Carr...Completed 23-of-31 passes for 142 yards, two touchdowns, one interception and a passer rating of 91.1...Connected with Marcel Reece for touchdowns of 11 and nine yards, respectively, on the team's final two possessions of the game...(9/20) vs. Bal.: Active but did not play as the team's backup quarterback in the comeback victory...(9/27) at Cle.: Active but did not play...(10/4) at Chi.: Active but did not see game action...(10/11) vs. Den.: Did not see game action for the fourth straight week...(10/25) at SD: Dressed as the backup quarterback but did not enter the game...(11/1) vs. NYJ: Active but did not play in the win...(11/8) at Pit.: Did not see game action in the loss to Pittsburgh...(11/15) vs. Min.: Did not play.

| | 7 MoCLO | ITFS | 6/17= | ERST | MGT | 165 | | | | | | | | | | | | |
|--------|---------|------|-------|------|------|-------|------|-----------|----|-----|-------|----------|-------|------|------|------|-----|----|
| | | | | | | | | | | RI | JSHIN | G | | | | | | |
| Year | Team | GP | GS | Att. | Cmp. | Yds. | Pct. | Yds./Att. | TD | INT | Lg. | Sk./Lst. | Rtng. | Att. | Yds. | Avg. | Lg. | TD |
| 2013 | Oakland | 7 | 6 | 211 | 118 | 1,547 | 55.9 | 7.3 | 8 | 8 | 52 | 6/53 | 76.1 | 11 | 27 | 2.5 | 20 | 0 |
| 2014 | Oakland | 1 | 0 | 19 | 12 | 129 | 63.2 | 6.8 | 1 | 2 | 29 | 1/8 | 61.0 | 2 | 3 | 1.5 | 3 | 0 |
| 2015 | Oakland | 1 | 0 | 31 | 23 | 142 | 74.2 | 4.6 | 2 | 1 | 14 | 2/20 | 91.1 | 0 | 0 | - | - | 0 |
| Totals | | 9 | 6 | 261 | 153 | 1,818 | 58.6 | 7.0 | 11 | 11 | 52 | 9/81 | 76.4 | 13 | 30 | 2.3 | 20 | 0 |
| | | | | | | | | | | | | | | | | | | |


| | 7 MGCL | OR | OME- | BZC | E | | | | | | | | | | | | | |
|--------|---------|-----|-------|-----|------|-----|------|-----------|------|-----|----|----------|------|---|---|-------|-----|----|
| | | | | | | | | PASSIN | IG | | | | | | R | USHIN | IG | |
| Date | Opp. | W/L | GP/GS | | Cmp. | | | Yds./Att. | | INT | | Sk./Lst. | | | | Avg. | Lg. | TD |
| 9/13 | Cin. | L | 1/0 | 31 | 23 | 142 | 74.2 | 4.6 | 2 | 1 | 14 | 2/20 | 91.1 | 0 | 0 | - | - | 0 |
| 9/20 | Bal. | | | | | | () | DID NOT P | LAY) | | | | | | | | | |
| 9/27 | at Cle. | | | | | | () | DID NOT P | LAY) | | | | | | | | | |
| 10/4 | at Chi. | | | | | | () | DID NOT P | LAY) | | | | | | | | | |
| 10/11 | Den. | | | | | | () | DID NOT P | LAY) | | | | | | | | | |
| 10/25 | at SD | | | | | | [] | DID NOT P | LAY) | | | | | | | | | |
| 11/1 | NYJ | | | | | | () | DID NOT P | LAY) | | | | | | | | | |
| 11/8 | at Pit. | | | | | | [] | DID NOT P | LAY) | | | | | | | | | |
| 11/15 | Min. | | | | | | () | DID NOT P | LAY) | | | | | | | | | |
| | at Det. | | | | | | | | | | | | | | | | | |
| 11/29 | at Ten. | | | | | | | | | | | | | | | | | |
| 12/6 | | | | | | | | | | | | | | | | | | |
| 12/13 | at Den. | | | | | | | | | | | | | | | | | |
| 12/20 | | | | | | | | | | | | | | | | | | |
| 12/24 | SD | | | | | | | | | | | | | | | | | |
| | at KC | | | | | | | | | | | | | | | | | |
| Totals | | 4-5 | 1/0 | 31 | 23 | 142 | 74.2 | 4.6 | 2 | 1 | 14 | 2/20 | 91.1 | 0 | 0 | - | - | 0 |



2015: (9/13) vs. Cin.: Started in the season opener and picked up 44 yards on 11 carries (4.0 avg.) with a 12-yard long...Also tallied a career- and team-high seven catches for 36 yards (5.1 avg.) with an 11-yard long...(9/20) vs. Bal.: Started and paced the team with 15 carries and 65 yards (4.3 avg.) with one TD, his first of the season...Also caught three passes for 22 yards (7.3 avg.)...(9/27) at Cle.: Started and recorded his second career 100-yard rushing game, totaling 139 yards on 26 carries (5.3 avg.) with a 54-yard long and one TD...Added one reception for 10 yards...Scored on a 6-yard rush in the fourth guarter, his fourth career TD...First Raiders running back with more than 25 attempts since Darren McFadden in 2012 (Dec. 16 vs. KC)...(10/4) at Chi.: Started and led the team with 49 rushing yards on 16 carreis (3.1 avg.)...Caught three passes for 12 yards (4.0 avg.)...Fumbled in the fourth guarter when he dropped a pitch from QB Derek Carr...(10/11) vs. Den.: Started for the fifth straight game and finished as the game's leading rusher with 13 carries and 39 rushing yards...Added three receptions for 18 yards...(10/25) at SD: Led the game in rushing for the second straight week, picking up 85 yards on 15 attempts (5.7 avg.) with one TD...Recorded a 24-yard rush in the third guarter...Added one reception for one yard...Eclipsed career high in attempts...[11/1] vs. NYJ: Recorded third career 100-yard rushing game, his second of the season...Totaled 113 yards on 20 carries (5.7 avg.), including a 26-yard long...Rushing average of 5.7 yards per carry ties a season high...Added one reception for six yards...(11/8) at Pit.: Started and averaged 5.6 yards per carry for the third straight game...Picked up 96 yards on 17 attempts...Added two receptions for -1 yards...Had a strong start to the game, picking up 44 yards on his first carry...Exited the game in the third quarter due to injury...Fumbled early in the third quarter and again on his final play of the afternoon...(11/15) vs. Min.: Started and totaled 48 rushing yards on 12 carries (4.0 avg.)... Added five receptions for 29 yards (5.9 avg.).

| | YUS MURE | VITA G | 13443 | STATE | FTIGS | | | | | | | | | |
|--------|----------|--------|-------|-------|---------|---------|----------|---------|------|------|---------|-----|----|---------|
| | | | | | | RUSHING | ; | | | R | ECEIVIN | G | | TOTAL |
| Year | Team | GP | GS | Att. | Yds. | Avg. | Lg. | TD | Rec. | Yds. | Avg. | Lg. | TD | OFFENSE |
| 2013 | Oakland | | | (F | RESERVE | /INJŪRE | D LIST - | - FOOT) | | | • | • | | |
| 2014 | Oakland | 15 | 3 | 82 | 424 | 5.2 | 90t | 2 | 17 | 143 | 8.4 | 46 | 0 | 567 |
| 2015 | Oakland | 9 | 9 | 144 | 678 | 4.7 | 54 | 3 | 26 | 133 | 5.1 | 14 | 0 | 811 |
| Totals | | 24 | 12 | 226 | 1,102 | 4.9 | 90t | 5 | 43 | 276 | 6.4 | 46 | 0 | 1,378 |

| | | | | | | RUSHING | ; | | | R | ECEIVING | 3 | | TOTAL |
|--------|----------|-----|-------|------|------|---------|-----|----|------|------|----------|-----|----|---------|
| Date | Opponent | W/L | GP/GS | Att. | Yds. | Avg. | Lg. | TD | Rec. | Yds. | Avg. | Lg. | TD | OFFENSE |
| 9/13 | Cin. | L | 1/1 | 11 | 44 | 4.0 | 12 | 0 | 7 | 36 | 5.1 | 11 | 0 | 80 |
| 9/20 | Bal. | W | 1/1 | 15 | 65 | 4.3 | 9 | 1 | 3 | 22 | 7.3 | 12 | 0 | 87 |
| 9/27 | at Cle. | W | 1/1 | 26 | 139 | 5.3 | 54 | 1 | 1 | 10 | 10.0 | 10 | 0 | 149 |
| 10/4 | at Chi. | L | 1/1 | 15 | 49 | 3.3 | 8 | 0 | 3 | 12 | 4.0 | 11 | 0 | 61 |
| 10/11 | Den. | L | 1/1 | 13 | 39 | 3.0 | 11 | 0 | 3 | 18 | 6.0 | 14 | 0 | 57 |
| 10/25 | at SD | W | 1/1 | 15 | 85 | 5.7 | 24 | 1 | 1 | 1 | 1.0 | 1 | 0 | 86 |
| 11/1 | NYJ | W | 1/1 | 20 | 113 | 5.7 | 26 | 0 | 1 | 6 | 6.0 | 6 | 0 | 119 |
| 11/8 | at Pit. | L | 1/1 | 17 | 96 | 5.6 | 44 | 0 | 2 | -1 | -0.5 | 3 | 0 | 95 |
| 11/15 | Min. | L | 1/1 | 12 | 48 | 4.0 | 14 | 0 | 5 | 29 | 5.8 | 8 | 0 | 77 |
| 11/22 | at Det. | | | | | | | | | | | | | |
| 11/29 | at Ten. | | | | | | | | | | | | | |
| 12/6 | KC | | | | | | | | | | | | | |
| 12/13 | at Den. | | | | | | | | | | | | | |
| 12/20 | GB | | | | | | | | | | | | | |
| 12/24 | SD | | | | | | | | | | | | | |
| 1/3/16 | at KC | | | | | | | | | | | | | |
| Totals | | 4-5 | 9/9 | 144 | 678 | 4.7 | 54 | 3 | 26 | 133 | 5.1 | 14 | 0 | 811 |




2015: (9/13) vs. Cin.: Saw action as an offensive reserve and was a key contributor on special teams...Recorded a career-long rush for six yards...Added a carer-high three receptions for 19 yards...Had an impressive 65-yard run called back due to a holding penalty...(9/20) vs. Bal.: Inactive with an ankle injury...(9/27) at Cle.: Inactive for second straight game...(10/4) at Chi.: Returned to action after missing the previous two games with an ankle injury, seeing extensive action on special teams and contributing on seven offensive snaps...Rushed the ball once for -1 yards...Also credited with one special teams tackle...(10/11) vs. Den.: Set single-game highs with six rushing attempts and 13 rushing yards (2.2 avg.)...Also appeared on special teams...(10/25) at SD: Earned second career start, his first of the season, in the win...Rushed two times for four yards (2.0 avg.)...Delivered a key block on RB Latavius Murray's 24-yard rush in the third quarter...(11/1) vs. NYJ: Contributed on offense and special teams...Notched one special teams tackle...(11/18) at Pit.: Scored first rushing TD of his career on a career-long 19-yard rush in the fourth quarter, his only carry of the game...(11/15) vs. Min.: Rushed five times for 24 yards (4.8 avg.) with a 10-yard long and added three receptions for 35 yards (11.7 avg.) with a 14-yard long...Set new single-game highs for rushing yards and receiving yards...Eclipsed previous career high for total yards of offense in a season (69 in 2013).

| | | | | | | RUSHING | ; | | | R | ECEIVIN | G | | TOTAL |
|--------|-----------|----|----|------|------|---------|-----|----|------|------|---------|-----|----|---------|
| Year | Team | GP | GS | Att. | Yds. | Avg. | Lg. | TD | Rec. | Yds. | Avg. | Lg. | TD | OFFENSE |
| 2012 | Dal./Oak. | 3 | 0 | 0 | 0 | - | - | 0 | 0 | 0 | - | - | 0 | 0 |
| 2013 | Oakland | 16 | 1 | 3 | 6 | 2.0 | 4 | 0 | 7 | 63 | 9.0 | 25 | 0 | 69 |
| 2014 | Oakland | 16 | 0 | 2 | 0 | 0.0 | 0 | 0 | 5 | 18 | 3.6 | 7 | 2 | 18 |
| 2015 | Oakland | 7 | 1 | 16 | 65 | 4.1 | 19t | 1 | 6 | 54 | 9.0 | 14 | 0 | 119 |
| Totals | | 42 | 2 | 21 | 71 | 3.4 | 19t | 1 | 18 | 135 | 7.5 | 25 | 2 | 206 |

JAMIFAE OLAWALE CAME EVECAME


| | | | | | I | RUSHING | ì | | | R | ECEIVING | 3 | | TOTAL |
|---------------|----------|-----|-------|------|------|---------|---------|----|------|------|----------|-----|----|---------|
| Date | Opponent | W/L | GP/GS | Att. | Yds. | Avg. | Lg. | TD | Rec. | Yds. | Avg. | Lg. | TD | OFFENSE |
| 9/13 | Cin. | L | 1/0 | 1 | 6 | 6.0 | 6 | 0 | 3 | 19 | 6.3 | 11 | 0 | 25 |
| 9/20 | Bal. | | | | 11) | VACTIVE | - ANKLE |) | | | | | | |
| 9/27 | at Cle. | | | | 11) | VACTIVE | - ANKLE |) | | | | | | |
| 10/4 | at Chi. | L | 1/0 | 1 | -1 | -1.0 | -1 | 0 | 0 | 0 | - | - | 0 | -1 |
| 10/11 | Den. | L | 1/0 | 6 | 13 | 2.2 | 5 | 0 | 0 | 0 | - | - | 0 | 13 |
| 10/25 | at SD | W | 1/1 | 2 | 4 | 2.0 | 3 | 0 | 0 | 0 | - | - | 0 | 4 |
| 11/1 | NYJ | W | 1/0 | 0 | 0 | - | - | 0 | 0 | 0 | - | - | 0 | 0 |
| 11/8 | at Pit. | L | 1/0 | 1 | 19 | 19.0 | 19t | 1 | 0 | 0 | - | - | 0 | 19 |
| 11/15 | Min. | L | 1/0 | 5 | 24 | 4.8 | 10 | 0 | 3 | 35 | 11.7 | 14 | 0 | 59 |
| 11/22 | at Det. | | | | | | | | | | | | | |
| 11/29 | at Ten. | | | | | | | | | | | | | |
| 12/6 | KC | | | | | | | | | | | | | |
| 12/13 | at Den. | | | | | | | | | | | | | |
| 12/20 | GB | | | | | | | | | | | | | |
| 12/24 | SD | | | | | | | | | | | | | |
| <u>1/3/16</u> | at KC | | | | | | | | | | | | | |
| Totals | | 4-5 | 7/1 | 16 | 65 | 4.1 | 19t | 1 | 6 | 54 | 9.0 | 14 | 0 | 119 |



2015: (9/13) vs. Cin.: Started his 125th straight game at left tackle in the season opener, extending what is the second longest active streak among offensive linemen...(9/20) vs. Bal.: Started and helped the offense total 448 yards of offense, the team's most since Dec. 15, 2013 vs. KC (461 yards)...Played in his 130th straight game...(9/27) at Cle.: Started on an offensive line that did not allow a sack...Helped pave the way for 155 rushing yards and 469 total yards of offense...(10/4) at Chi.: Started at left tackle in the loss to the Bears...(10/11) vs. Den.: Started for the fifth straight game in the loss to the Broncos...Hauled in a deflected pass from QB Derek Carr and advanced it three yards for his fifth career reception...(10/25) at SD: Started and helped the offense total over 400 yards of offense in the win...Part of a line that allowed only one sack in the game...(11/1) vs. NYJ: Started on an offensive line that did not allow a sack and helped produce over 450 yards of offense...Allowed RB Latavius Murray to gain over 100 yards and QB Derek Carr to throw for over 300 yards...(11/8) at Pit.: Started on an offensive line that did not allow a sack of Carr for the second straight game...Offensive line is tied for the fewest sacks allowed (10) by a Raiders team through eight games since the 1970 AFL-NFL merger (2014 and 2011)...Paved the way for 139 total rushing yards and 440 total yards of offense...(11/15) vs. Min.: Started and helped the offense total 371 yards in the loss.

| PERIF S | OMES PLA | MD/START | D | |
|-------------|-----------|----------|-----|--|
| Year | Team | GP | GS | |
| 2007 | Tampa Bay | 16 | 12 | |
| 2008 | Tampa Bay | 16 | 16 | |
| 2009 | Tampa Bay | 16 | 16 | |
| 2010 | Tampa Bay | 16 | 16 | |
| 2011 | Tampa Bay | 16 | 16 | |
| 2012 | Tampa Bay | 16 | 16 | |
| 2013 | Tampa Bay | 16 | 16 | |
| 2014 | Oakland | 16 | 16 | |
| <u>2015</u> | Oakland | 9 | 9 | |
| Totals | | 137 | 133 | |
| POSTSE | EASON | | | |
| 2007 | Tampa Bay | 1 | 1 | |
| Totals | | 1 | 1 | |
| | | | | |

UPDATED BIOS - OFFENSE



MARGEL REEGE



2015: (9/13) vs. Cin.: Started in the season opener and recorded his first career multi-touchdown game with two receiving scores...Finished the game with three catches for 26 yards (8.7 avg.) with the two touchdowns...Caught a 9-yard pass from QB Matt McGloin in the fourth quarter for his 10th career score...Added an 11-yard touchdown from McGloin on the Raiders' final possession, moving him into a tie with Steve Smith for the third most receiving touchdowns by a Raiders running back...Also passed Hewritt Dixon and Darren McFadden for the fifth most receiving yards by a Raiders running back...(9/20) vs. Bal.: Earned the start and contributed 16 yards on one reception...(9/27) at Cle.: Started and played extensively on offense and special teams...Caught one pass for a season-long 55 yards...Also had one rushing attempt for one yard...Moved ahead of Bo Roberson (1,834) for the fourth most receiving yards by a Raiders running back... Notched one special teams tackle...(10/4) at Chi.: Started and totaled 16 receiving yards on two catches...Served as one of team's kick returners in the absence of injured RB Taiwan Jones, but did not return a kickoff...(10/11) vs. Den.: Started and recorded a team-high seven receptions for 49 yards and one TD...Tied a career high with his third TD reception of the season, a 3-yarder...Rushed once for six yards...Moved into third place in receiving TDs (12) and receiving yards among Raiders running backs or fullbacks...(10/25) at SD: Contributed three receptions for 15 yards in the win...(11/1) vs. NYJ: Contributed three receptions for 26 yards (8.7 avg.) in the win...(11/8) at Pit.: Rushed three times for 21 yards (7.0 avg.)...Took first carry of the game 12 yards for a first down...Workload increased in the third quarter when he relieved an injured Latavius Murray...(11/15) vs. Min.: Caught one pass for no gain in the loss.

| <u>MAR</u> | वद्य त्रद्यवद् | B GNJEE | RSTA | UBUG | 3 | | | | | | | | | |
|------------|----------------|---------|------|------|------|---------|-----|----|------|-------|---------|-----|----|---------|
| | | | | | | RUSHING | ; | | | R | ECEIVIN | 3 | | TOTAL |
| Year | Team | GP | GS | Att. | Yds. | Avg. | Lg. | TD | Rec. | Yds. | Avg. | Lg. | TD | OFFENSE |
| 2009 | Oakland | 2 | 0 | 0 | 0 | - | - | 0 | 2 | 20 | 10.0 | 11 | 0 | 20 |
| 2010 | Oakland | 16 | 10 | 30 | 122 | 4.1 | 31 | 1 | 25 | 333 | 13.3 | 73t | 3 | 455 |
| 2011 | Oakland | 12 | 6 | 17 | 112 | 6.6 | 26 | 0 | 27 | 301 | 11.1 | 47 | 2 | 413 |
| 2012 | Oakland | 16 | 14 | 59 | 271 | 4.6 | 17 | 0 | 52 | 496 | 9.5 | 56 | 1 | 767 |
| 2013 | Oakland | 16 | 15 | 46 | 218 | 4.7 | 63t | 2 | 32 | 331 | 10.3 | 45 | 2 | 549 |
| 2014 | Oakland | 15 | 15 | 21 | 85 | 4.0 | 11 | 0 | 37 | 265 | 7.2 | 19 | 1 | 350 |
| 2015 | Oakland | 9 | 6 | 5 | 28 | 5.6 | 12 | 0 | 21 | 203 | 9.7 | 55 | 3 | 231 |
| Totals | | 86 | 66 | 178 | | | | | | 1,949 | 9.9 | 73t | 12 | 2,785 |
| | | | | | | | | | | - | | | | · · |

MARGEL REEGE CAME BY CAME

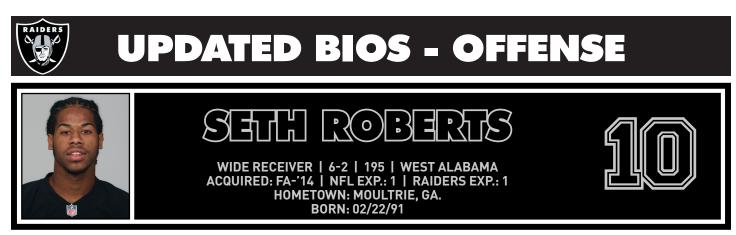
| | | | | | I | RUSHING | ; | | | R | ECEIVIN | G | | TOTAL |
|--------|----------|-----|-------|------|------|---------|-----|----|------|------|---------|-----|----|---------|
| Date | Opponent | W/L | GP/GS | Att. | Yds. | Avg. | Lg. | TD | Rec. | Yds. | Avg. | Lg. | TD | OFFENSE |
| 9/13 | Cin. | L | 1/1 | 0 | 0 | - | - | 0 | 3 | 26 | 8.7 | 11t | 2 | 26 |
| 9/20 | Bal. | W | 1/1 | 0 | 0 | - | - | 0 | 1 | 16 | 16.0 | 16 | 0 | 16 |
| 9/27 | at Cle. | W | 1/1 | 1 | 1 | 1.0 | 1 | 0 | 1 | 55 | 55.0 | 55 | 0 | 56 |
| 10/4 | at Chi. | L | 1/1 | 0 | 0 | - | - | 0 | 2 | 16 | 8.0 | 10 | 0 | 16 |
| 10/11 | Den. | L | 1/1 | 1 | 6 | 6.0 | 6 | 0 | 7 | 49 | 7.0 | 13 | 1 | 55 |
| 10/25 | at SD | W | 1/0 | 0 | 0 | - | - | 0 | 3 | 15 | 5.0 | 6 | 0 | 15 |
| 11/1 | NYJ | W | 1/0 | 0 | 0 | - | - | 0 | 3 | 26 | 8.7 | 15 | 0 | 26 |
| 11/8 | at Pit. | L | 1/0 | 3 | 21 | 7.0 | 12 | 0 | 0 | 0 | - | - | 0 | 21 |
| 11/15 | Min. | L | 1/0 | 0 | 0 | - | - | 0 | 1 | 0 | 0.0 | 0 | 0 | 0 |
| 11/22 | at Det. | | | | | | | | | | | | | |
| 11/29 | at Ten. | | | | | | | | | | | | | |
| 12/6 | KC | | | | | | | | | | | | | |
| 12/13 | at Den. | | | | | | | | | | | | | |
| 12/20 | GB | | | | | | | | | | | | | |
| 12/24 | SD | | | | | | | | | | | | | |
| 1/3/16 | at KC | | | | | | | | | | | | | |
| Totals | | 4-5 | 9/6 | 5 | 28 | 5.6 | 12 | 0 | 21 | 203 | 9.7 | 55 | 3 | 231 |



2015: (9/13) vs. Cin.: Saw extensive action on offense in the season opener, catching one pass for four yards...(9/20) vs. Bal.: Contributed in a reserve role, tallying three catches for 15 yards (5.0 avg.)...Finished the game with 100 career receptions...(9/27) at Cle.: Played most of the game on offense and saw action on special teams...Targeted once but did not record a catch...(10/4) at Chi.: Hauled in two passes for 12 yards (6.0 avg.)...(10/11) vs. Den.: Helped the offense with three receptions for a season-high 33 yards...Eclipsed 1,000 receiving yards for his career...(10/25) at SD: Recorded two receptions for 11 yards (5.5 avg.) in the win...(11/1) vs. NYJ: Saw extensive action on offense and special teams...(11/8) at Pit.: Hauled in two passes for 16 yards (8.0 avg.), both for first downs...(11/15) vs. Min.: Hauled in a season-high and team-leading six passes for 46 yards, also his highest total of the season.

| EMM | | KS CARE | ERS | <u>AISI</u> | Ð | | | | | | | | | |
|--------|---------|---------|-----|-------------|-------|---------|-----|----|------|-----|--------|-----|----|---------|
| | | | | | F | ECEIVIN | G | | | F | USHING | i | | TOTAL |
| Year | Team | GP | GS | Rec. | Yds. | Avg. | Lg. | TD | Att. | Yds | Avg. | Lg. | TD | OFFENSE |
| 2013 | Oakland | 16 | 3 | 38 | 407 | 10.7 | 37 | 4 | 0 | 0 | - | - | 0 | 407 |
| 2014 | Oakland | 16 | 10 | 58 | 534 | 9.2 | 33 | 4 | 0 | 0 | - | - | 0 | 534 |
| 2015 | Oakland | 9 | 0 | 19 | 137 | 7.2 | 19 | 0 | 0 | 0 | - | - | 0 | 137 |
| Totals | | 41 | 13 | 115 | 1,078 | 9.4 | 37 | 8 | 0 | 0 | - | - | 0 | 1,078 |

| E MARIE | ML RIMER | | AE-DY2C | <u>NWE</u> | | | | |
|---------|----------|-----|---------|------------|------|----------|-----|----|
| | | | | | R | RECEIVIN | G | |
| Date | Opponent | W/L | GP/GS | Rec. | Yds. | Avg. | Lg. | TD |
| 9/13 | Cin. | L | 1/0 | 1 | 4 | 4.0 | 4 | 0 |
| 9/20 | Bal. | W | 1/0 | 3 | 15 | 5.0 | 7 | 0 |
| 9/27 | at Cle. | W | 1/0 | 0 | 0 | - | - | 0 |
| 10/4 | at Chi. | L | 1/0 | 2 | 12 | 6.0 | 8 | 0 |
| 10/11 | Den. | L | 1/0 | 3 | 33 | 11.0 | 19 | 0 |
| 10/25 | at SD | W | 1/0 | 2 | 11 | 5.5 | 7 | 0 |
| 11/1 | NYJ | W | 1/0 | 0 | 0 | - | - | 0 |
| 11/8 | at Pit. | L | 1/0 | 2 | 16 | 8.0 | 8 | 0 |
| 11/15 | Min. | L | 1/0 | 6 | 46 | 7.7 | 17 | 0 |
| 11/22 | at Det. | | | | | | | |
| 11/29 | at Ten. | | | | | | | |
| 12/6 | KC | | | | | | | |
| 12/13 | at Den. | | | | | | | |
| 12/20 | GB | | | | | | | |
| 12/24 | SD | | | | | | | |
| 1/3/16 | at KC | | | | | | | |
| Totals | | 4-5 | 9/0 | 19 | 137 | 7.2 | 19 | 0 |



2015: (9/13) vs. Cin.: Made his NFL debut, seeing action on offense and special teams...Caught the first three passes of his caeer for 12 yards (4.0 avg.)...(9/20) vs. Bal.: Recorded his first career touchdown catch with 26 seconds remaining in the fourth quarter, a 12-yard strike from Derek Carr that capped off the game-winning drive and put the Raiders ahead, 37-33...(9/27) at Cle.: Reached the end zone for the second straight game, finishing with three catches for 56 yards (18.7 avg.) with one touchdown...Score came on a 13-yard strike from Carr in the final seconds of the first half...Began the scoring drive with a career-long 36-yard catch and run...(10/4) at Chi.: Targeted twice but did not record a catch in the loss to Chicago...(10/11) vs. Den.: Appeared on offense and was targeted twice in the loss to the Broncos...(10/25) at SD: Contributed in a reserve role, catching one pass for six yards...(11/1) vs. NYJ: Hauled in the only pass thrown his way for a key 21-yard gain on third down in the third quarter...(11/8) at Pit.: Earned first career start as a third wide receiver and caught three passes for a single-game-high 73 yards (24.3 avg.)...All three receptions came in the second half and went for 18-or-more yards, including a 36-yarder, which ties a career long...(11/15) vs. Min.: Contributed one reception late in the game, a 5-yard pickup.

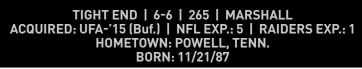
| | | | | | R | ECEIVIN | G | | | F | RUSHING | | | TOTAL |
|--------|---------|----|----|------|------------------|---------|-----|----|------|------|---------|-----|----|---------|
| Year | Team | GP | GS | Rec. | Yds. | Avg. | Lg. | TD | Att. | Yds. | Avg. | Lg. | TD | OFFENSE |
| 2014 | Oakland | | | | (PRACTICE SQUAD) | | | | | | | | | |
| 2015 | Oakland | 9 | 1 | 13 | 185 | 14.2 | 36 | 2 | 0 | 0 | - | - | 0 | 185 |
| Totals | | 9 | 1 | 13 | 185 | 14.2 | 36 | 2 | 0 | 0 | - | - | 0 | 18 |

| SHE | ROBERTS | <u>G</u> WM: | -BZCA | EIM | | | | | | | | | | |
|---------------|----------|--------------|-------|------|------|------|-----|----|------|------|--------|-----|----|---------|
| | | | | | F | | G | | | F | USHING | i | | TOTAL |
| Date | Opponent | W/L | GP/GS | Rec. | Yds. | Avg. | Lg. | TD | Att. | Yds. | Avg. | Lg. | TD | OFFENSE |
| 9/13 | Cin. | L | 1/0 | 3 | 12 | 4.0 | 7 | 0 | 0 | 0 | - | - | 0 | 12 |
| 9/20 | Bal. | W | 1/0 | 1 | 12 | 12.0 | 12t | 1 | 0 | 0 | - | - | 0 | 12 |
| 9/27 | at Cle. | W | 1/0 | 3 | 56 | 18.7 | 36 | 1 | 0 | 0 | - | - | 0 | 56 |
| 10/4 | at Chi. | L | 1/0 | 0 | 0 | - | - | 0 | 0 | 0 | - | - | 0 | 0 |
| 10/11 | Den. | L | 1/0 | 0 | 0 | - | - | 0 | 0 | 0 | - | - | 0 | 0 |
| 10/25 | at SD | W | 1/0 | 1 | 6 | 6.0 | 6 | 0 | 0 | 0 | - | - | 0 | 6 |
| 11/1 | NYJ | W | 1/0 | 1 | 21 | 21.0 | 21 | 0 | 0 | 0 | - | - | 0 | 21 |
| 11/8 | at Pit. | L | 1/1 | 3 | 73 | 24.3 | 36 | 0 | 0 | 0 | - | - | 0 | 73 |
| 11/15 | Min. | L | 1/0 | 1 | 5 | 5.0 | 5 | 0 | 0 | 0 | - | - | 0 | 0 |
| 11/22 | at Det. | | | | | | | | | | | | | |
| 11/29 | at Ten. | | | | | | | | | | | | | |
| 12/6 | KC | | | | | | | | | | | | | |
| 12/13 | at Den. | | | | | | | | | | | | | |
| 12/20 | GB | | | | | | | | | | | | | |
| 12/24 | SD | | | | | | | | | | | | | |
| <u>1/3/16</u> | at KC | | | | | | | | | | | | | |
| Totals | | 4-5 | 9/1 | 13 | 185 | 14.2 | 36 | 2 | 0 | 0 | - | - | 0 | 185 |

UPDATED BIOS - OFFENSE








2015: (9/13) vs. Cin.: Earned the start in his Silver and Black debut, seeing action on both offense and special teams...Returned a short kickoff from Mike Nugent eight yards, his first career kick return...(9/20) vs. Bal.: Started for the second straight game and caught his first pass of the season for six yards...(9/27) at Cle.: Earned the start and hauled in one pass for eight yards...Also contributed on special teams...(10/4) at Chi.: Started and caught a season-high two passes for 14 yards (7.0 avg.)...(10/11) vs. Den.: Earned a fifth straight start and contributed on special teams in the loss to the Broncos...(10/25) at SD: Started in a two-tight end set and caught two passes for one yard, including an 8-yard long...(11/1) vs. NYJ: Started in a two-tight end set and finished with one reception for six yards...(11/8) at Pit.: Earned the start and hauled in one pass for 10 yards and a first down...Eighth reception of the season set a new career high...(11/15) vs. Min.: Started at tight end and caught one pass for a 1-yard gain.

| LES | MITTPS OF | RERE | TET | 165 | | | | | | | | | | |
|--------|-----------|------|-----|------|------|---------|-----|----|------|-----|---------|-----|----|---------|
| | | | | | R | ECEIVIN | G | | | F | RUSHING | i | | TOTAL |
| Year | Team | GP | GS | Rec. | Yds. | Avg. | Lg. | TD | Att. | Yds | Avg. | Lg. | TD | OFFENSE |
| 2011 | Buffalo | 10 | 3 | 4 | 11 | 2.8 | 6 | 0 | 0 | 0 | - | - | 0 | 11 |
| 2012 | Buffalo | 16 | 7 | 4 | 13 | 3.3 | 5 | 2 | 0 | 0 | - | - | 0 | 13 |
| 2013 | Buffalo | 16 | 14 | 5 | 78 | 15.6 | 28 | 0 | 0 | 0 | - | - | 0 | 78 |
| 2014 | Buffalo | 14 | 10 | 7 | 42 | 6.0 | 18 | 1 | 0 | 0 | - | - | 0 | 42 |
| 2015 | Oakland | 9 | 9 | 9 | 46 | 5.1 | 10 | 0 | 0 | 0 | - | - | 0 | 46 |
| Totals | | 65 | 43 | 29 | 190 | 6.6 | 28 | 3 | 0 | 0 | - | - | 0 | 190 |

| L I I | MILI CA | NE-BY | <u>Came</u> | | | | | |
|---------------|----------|-------|-------------|------|------|------|-----|----|
| | | | | | R | | G | |
| Date | Opponent | W/L | GP/GS | Rec. | Yds. | Avg. | Lg. | TD |
| 9/13 | Cin. | L | 1/1 | 0 | 0 | - | - | 0 |
| 9/20 | Bal. | W | 1/1 | 1 | 6 | 6.0 | 6 | 0 |
| 9/27 | at Cle. | W | 1/1 | 1 | 8 | 8.0 | 8 | 0 |
| 10/4 | at Chi. | L | 1/1 | 2 | 14 | 7.0 | 9 | 0 |
| 10/11 | Den. | L | 1/1 | 0 | 0 | - | - | 0 |
| 10/25 | at SD | W | 1/1 | 2 | 1 | 0.5 | 8 | 0 |
| 11/1 | NYJ | W | 1/1 | 1 | 6 | 6.0 | 6 | 0 |
| 11/8 | at Pit. | L | 1/1 | 1 | 10 | 10.0 | 10 | 0 |
| 11/15 | Min. | L | 1/1 | 1 | 1 | 1.0 | 1 | 0 |
| 11/22 | at Det. | | | | | | | |
| 11/29 | at Ten. | | | | | | | |
| 12/6 | KC | | | | | | | |
| 12/13 | at Den. | | | | | | | |
| 12/20 | GB | | | | | | | |
| 12/24 | SD | | | | | | | |
| <u>1/3/16</u> | at KC | | | | | | | |
| Totals | | 4-5 | 9/9 | 9 | 46 | 5.1 | 10 | 0 |





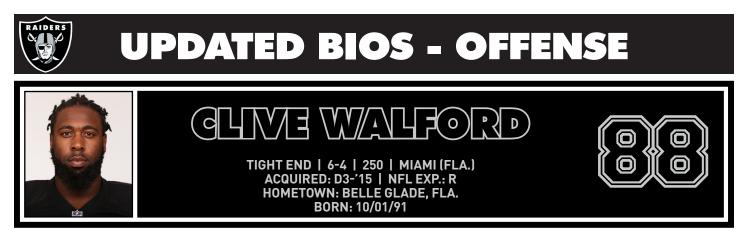


WIDE RECEIVER | 6-2 | 195 | TEMPLE ACQUIRED: FA-'12 | NFL EXP.: 4 | RAIDERS EXP.: 4 HOMETOWN: BURLINGTON, N.J. BORN: 02/09/88

2015: (9/13) vs. Cin.: Saw action in his first game back from a foot injury suffered in Week 3 of 2014...Hauled in one pass for eight yards... (9/20) vs. Bal.: Inactive for the comeback victory against the Ravens...(9/27) at Cle.: Inactive for the second straight game...(10/4) at Chi.: Active but did not play in the loss at Chicago...(10/11) vs. Den.: Inactive...(10/25) at SD: Inactive for the second straight game...(11/1) vs. NYJ: Inactive for the fifth time this season...(11/8) at Pit.: Inactive for the fourth straight game...(11/15) vs. Min.: Inactive.

| ROD | SULLATERS | 3 GNIII | RSTA | <u>abid</u> e | | RECEIVIN | G | | | F | RUSHING | ; | | TOTAL |
|--------|-----------|---------|------|---------------|-------|----------|-----|----|------|------|---------|-----|----|---------|
| Year | Team | GP | GS | Rec. | Yds. | Avg. | Lg. | TD | Att. | Yds. | Avg. | Lg. | TD | OFFENSE |
| 2012 | Oakland | 16 | 2 | 39 | 584 | 15.0 | 64t | 3 | 0 | 0 | - | - | 0 | 584 |
| 2013 | Oakland | 16 | 14 | 60 | 888 | 14.8 | 66 | 4 | 2 | 17 | 8.5 | 9 | 0 | 905 |
| 2014 | Oakland | 3 | 3 | 9 | 84 | 9.3 | 17 | 1 | 0 | 0 | - | - | 0 | 84 |
| 2015 | Oakland | 1 | 0 | 1 | 8 | 8.0 | 8 | 0 | 0 | 0 | - | - | 0 | 8 |
| Totals | | 36 | 19 | 109 | 1,564 | 14.3 | 66 | 8 | 2 | 17 | 8.5 | 9 | 0 | 1,581 |

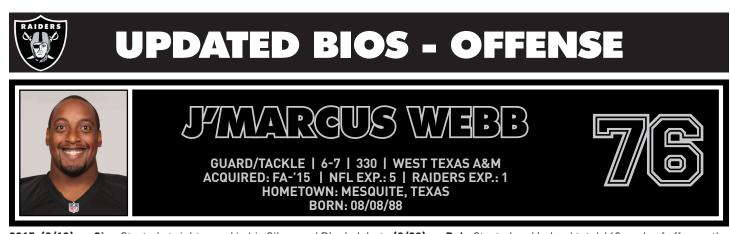
| RODS | ट्रायस्थानः | <u>C</u> AM | -BYGA | Ш | | | | | | | | | | |
|--------|-------------|-------------|-------|------|------|----------|-------|----|------|------|---------|-----|----|---------|
| | | | | | R | ECEIVIN | G | | | F | RUSHING | ; | | TOTAL |
| Date | Opponent | W/L | GP/GS | Rec. | Yds. | Avg. | Lg. | TD | Att. | Yds. | Avg. | Lg. | TD | OFFENSE |
| 9/13 | Cin. | L | 1/0 | 1 | 8 | 8.0 | 8 | 0 | 0 | 0 | - | - | 0 | 8 |
| 9/20 | Bal. | | | | 11) | NACTIVE) | | | | | | | | |
| 9/27 | at Cle. | | | | 11) | NACTIVE) | | | | | | | | |
| 10/4 | at Chi. | | | | (D | ID NOT F | PLAY) | | | | | | | |
| 10/11 | Den. | | | | | NACTIVE) | | | | | | | | |
| 10/25 | at SD | | | | 11) | NACTIVE) | | | | | | | | |
| 11/1 | NYJ | | | | (1) | NACTIVE) | | | | | | | | |
| 11/8 | at Pit. | | | | 11) | NACTIVE) | | | | | | | | |
| 11/15 | Min. | | | | (1) | NACTIVE) | | | | | | | | |
| 11/22 | at Det. | | | | | | | | | | | | | |
| 11/29 | at Ten. | | | | | | | | | | | | | |
| 12/6 | KC | | | | | | | | | | | | | |
| 12/13 | at Den. | | | | | | | | | | | | | |
| 12/20 | GB | | | | | | | | | | | | | |
| 12/24 | SD | | | | | | | | | | | | | |
| 1/3/16 | at KC | | | | | | | | | | | | | |
| Totals | | 4-5 | 1/0 | 1 | 8 | 8.0 | 8 | 0 | 0 | 0 | - | - | 0 | 8 |



2015: (9/13) vs. Cin.: Made his NFL debut, seeing action on 24 offensive snaps...Hauled in first career pass for a 1-yard gain...(9/20) vs. Bal.: Caught one pass for four yards in his first NFL victory, a comeback win over the Ravens...(9/27) at Cle.: Came on in a reserve role, appearing on both offense and speical teams...(10/4) at Chi.: Targeted once but did not record a catch in the loss to the Bears...(10/11) vs. Den.: Finished the game with one reception, a career-long 33-yard catch in the second quarter...(10/25) at SD: Earned first career start in a two-tight end set...Set personal single-game highs with two receptions and 42 yards (21.0 avg.) with his first career TD reception... Scored on a 23-yard pass from QB Derek Carr in the second quarter...(11/1) vs. NYJ: Earned second career start in a two-tight end set... Hauled in two passes for 13 yards (6.5 avg.) with an 11-yard long...(11/8) at Pit.: Scored his second career TD on his only reception of the game, a 1-yard pass from Carr in the third quarter...(11/15) vs. Min.: Hauled in two passes for 18 yards (9.0 avg.) and one TD on a 10-yard grab pass from Carr...Scored third career TD in the second quarter, becoming the first Raiders rookie tight end since Mychal Rivera (2013) with a TD in back-to-back games.


| <u>ann</u> | I WALFORD | 75 ONRE | ERST | MGTK | £ | | | | | | | | | |
|-------------------|-----------|---------|------|------|------|------|-----|----|------|-----|------|-----|----|---------|
| RECEIVING RUSHING | | | | | | | | | | | | | | |
| Year | Team | GP | GS | Rec. | Yds. | Avg. | Lg. | TD | Att. | Yds | Avg. | Lg. | TD | OFFENSE |
| 2015 | Oakland | 9 | 2 | 10 | 112 | 11.2 | 33 | 3 | 0 | 0 | - | - | 0 | 112 |
| Totals | | 9 | 2 | 10 | 112 | 11.2 | 33 | 3 | 0 | 0 | - | - | 0 | 112 |

| <u> </u> | WATEOR | DCAN | 1=BYC | EVXV | R | | G | |
|---------------|----------|------|-------|------|------|------|-----|----|
| Date | Opponent | W/L | GP/GS | Rec. | Yds. | Avg. | Lg. | TD |
| 9/13 | Cin. | Ľ | 1/0 | 1 | 1 | 1.0 | 1 | 0 |
| 9/20 | Bal. | W | 1/0 | 1 | 4 | 4.0 | 4 | 0 |
| 9/27 | at Cle. | W | 1/0 | 0 | 0 | - | - | 0 |
| 10/4 | at Chi. | L | 1/0 | 0 | 0 | - | - | 0 |
| 10/11 | Den. | L | 1/0 | 1 | 33 | 33.0 | 33 | 0 |
| 10/25 | at SD | W | 1/1 | 2 | 42 | 21.0 | 23t | 1 |
| 11/1 | NYJ | W | 1/1 | 2 | 13 | 6.5 | 11 | 0 |
| 11/8 | at Pit. | L | 1/0 | 1 | 1 | 1.0 | 1t | 1 |
| 11/15 | Min. | L | 1/0 | 2 | 18 | 9.0 | 10t | 1 |
| 11/22 | at Det. | | | | | | | |
| 11/29 | at Ten. | | | | | | | |
| 12/6 | KC | | | | | | | |
| 12/13 | at Den. | | | | | | | |
| 12/20 | GB | | | | | | | |
| 12/24 | SD | | | | | | | |
| <u>1/3/16</u> | at KC | | | | | | | |
| Totals | | 4-5 | 9/2 | 10 | 112 | 11.2 | 33 | 3 |



2015: (9/13) vs. Cin.: Started at right guard in his Silver and Black debut...(9/20) vs. Bal.: Started and helped total 448 yards of offense, the team's most productive outing since Dec. 15, 2013 vs. KC (461 yards)...(9/27) at Cle.: Started on an offensive line that did not allow a sack... Helped pave the way for 155 rushing yards and 469 total yards of offense...(10/4) at Chi.: Started at right guard in the loss to the Bears... (10/11) vs. Den.: Earned 50th career start in the loss to the Broncos...(10/25) at SD: Started and helped the offense total over 400 yards of offense in the win...Part of a line that allowed only one sack in the game...(11/1) vs. NYJ: Started on an offensive line that did not allow a sack and helped produce over 450 yards of offense...Allowed RB Latavius Murray to gain over 100 yards and QB Derek Carr to throw for over 300 yards...(11/8) at Pit.: Started on an offensive line that did not allow a sack of Carr for the second straight game...Offensive line is tied for the fewest sacks allowed (10) by a Raiders team through eight games since the 1970 AFL-NFL merger (2014 and 2011)...Paved the way for 139 total rushing yards and 440 total yards of offense...(11/15) vs. Min.: Started and helped the offense total 371 yards in the loss.

| WEBBS | CANNES PLA | TED/STANTE | ٩ | |
|-------------|------------|------------|----|--|
| Year | Team | GP | GS | |
| 2010 | Chicago | 14 | 12 | |
| 2011 | Chicago | 16 | 16 | |
| 2012 | Chicago | 16 | 16 | |
| 2013 | Minnesota | 8 | 1 | |
| 2014 | Minnesota | 1 | 0 | |
| <u>2015</u> | Oakland | 9 | 9 | |
| Totals | | 64 | 54 | |
| POSTS | EASON | | | |
| <u>2010</u> | Chicago | 2 | 2 | |
| Totals | - | 2 | 2 | |



TRANSACTIONS: Signed by Carolina Panthers as an undrafted free agent, April 29, 2005...Waived by Panthers, Sept. 4, 2005...Signed by Panthers to practice squad, Sept. 5, 2005...Waived by Panthers, Sept. 3, 2006...Signed by Baltimore Ravens to practice squad, Sept. 7, 2006...Waived by Ravens, Sept. 12, 2006...Signed by Washington Redskins to practice squad, Oct. 3, 2006...Re-signed by Redskins as a restricted free agent, March 5, 2010...Signed by Arizona Cardinals as an unrestricted free agent, May 13, 2013...Released by Cardinals, Aug. 31, 2015...Signed by Oakland Raiders as a free agent, Sept. 2, 2015.

CAREER: Versatile linebacker and special teams standout enters his first season with Oakland after signing as a free agent on Sept. 2... Has also played defensive line, offensive line and tight end in his NFL career...Has appeared in 111 games in his career with 16 starts... Owns 154 career tackles (95 solo), nine sacks, six passes defensed, three forced fumbles, three fumble recoveries and 94 special teams tackles...Also has three postseason appearances, totaling three tackles (two)...Since entering the league in 2005, has been named a team captain five times (Redskins, 2010-12; Cardinals, 2013-14)...With Arizona in 2014, played in all 16 contests for the fifth time in his career... Suffered a season-ending foot injury after three games in 2013...Earned first Pro Bowl selection as a special teams standout in 2012, totaling a career-high 31 special teams tackles...Recipient of the Redskins Media Good Guy Award in 2011 and 2012, and was also named the team's Walter Payton Man of the Year in 2011...As a rookie in 2007, first career NFL start came as a tight end.

2014 (with Ari.): After being named special teams captain for the second straight year with the Cardinals the fifth straight season overall (Redskins, 2010-12), played in all 16 games...Was fourth on the team with seven special teams tackles...Also had six tackles, one sack, one tackle for loss, two quarterback pressures and two quarterback hits on defense...(10/5) at Den.: Notched one special teams tackle... (10/12) vs. Was.: Played on special teams and saw first action of the season on defense...Marked his 100th career game...(10/19) at Oak.: Collected one special teams tackle...(11/2) at Dal.: Recorded season-high three tackles in just five snaps on defense...(11/9) vs. StL.: Had one special teams tackle...(11/23) at Sea.: Assisted on one tackle and had a quarterback pressure and a quarterback hit on defense, while adding one special teams tackle...(11/30) at Atl.: Recorded first sack as a Cardinal when he took down Matt Ryan for a 3-yard loss in the second quarter...Also had two tackles, including one for a loss, a quarterback pressure and a special teams tackle...(12/7) vs. KC: Had one quarterback hit and a special teams tackle...(12/21) vs. Sea.: Notched one special teams tackle...(13/15) at Car.: Played on defense and special teams in the Wild Card game.

2013 (with Ari.): Started first three games before suffering a season-ending foot injury...Totaled seven tackles and one pass defensed... Chosen as a special teams captain prior to the season, marking the fourth straight year he was selected as a team captain (Redskins, 2010-12)...(9/8) at StL.: Recorded four tackles, one pass defensed and one quarterback pressure...Made first start since 2010 season finale with the Redskins...(9/22) at NO: Collected two tackles before leaving the game in the first half with a foot injury...Placed on the reserve/injured list on Sept. 23.

2012 (with Was.): Appeared in all 16 regular season games for the fourth consecutive season and also saw action in the team's Wild Card matchup against the Seahawks...Earned first career Pro Bowl selection after being voted in as the NFC's special teams representative...Served as the Redskins' special teams captain for the third straight year and won the team's Media Good Guy award for the second consecutive season...Recorded 32 tackles and a career-high 2.5 sacks on defense and added a team- and career-high 31 special teams tackles....(9/9) at NO: Appeared on special teams in the season-opening win...(9/16) at StL.: Totaled three special teams tackles and saw action at middle linebacker...(9/30) at TB: Recorded two special teams tackles in the win...(10/7) vs. Atl.: Notched two special teams stops...(10/14) vs. Min.: Saw significant action at linebacker and on special teams, posting five tackles, a career-high 1.5 sacks and one fumble recovery that resulted in a Redskins touchdown on the following play...Given a game ball for his effort...(10/21) at NYG: Tallied four tackles in a reserve role...(11/4) vs. Car.: Tallied one tackle...(11/22) at Dal.: Had two tackles on defense and added two special teams stops in a Thanksgiving Day win...(12/2) vs. NYG: Registered one solo tackle on Monday Night Football...(12/2) vs. Bal.: Notched two tackles in the victory...(12/16) at Cle.: Posted one solo defensive tackle and several big special teams hits...(12/23) at Phi.: Tallied six tackles and a sack...(12/20) vs. Dal.: Recorded two tackles in the win that clinched a division title and playoff berth for the Redskins...Postseason: (1/6/13) vs. Sea.: Had three tackles (two solo) in the Wild Card game.

2011 (with Was.): Appeared in all 16 games and led the team with 21 special teams tackles...Named a special teams captain for the second consecutive season...Recipient of the Redskins' Walter Payton Man of the Year award and Media Good Guy award...Named to the USA Today All-Joe Team...(9/11) vs. NYG: Saw action on special teams and recorded one tackle in the season opener...(9/18) vs. Ari.: Saw action at linebacker and on special teams...(9/26) at Dal.: Saw action on special teams and notched one solo tackle...(10/23) at Car.: Had one special teams tackle...(10/30) at Buf.: Posted two special teams tackles...(11/13) at Mia.: Saw action on special teams and recorded one special teams stop...(11/20) vs. Dal.: Notched one special teams tackle...(11/27) at Sea.: Recorded one stop on special teams...(12/11) vs. NE: Recorded one special teams tackle...(12/18) at NYG: Saw action at linebacker and recorded one solo tackle.



SUPPLEMENTAL BIOS

2010 (with Was.): Played in 16 games and made a career-high 12 starts after moving from the defensive line to outside linebacker during the offseason...Named a team captain on special teams for the first time in his career...Honored as team's Walter Payton NFL Man of the Year...Set a career high with 62 tackles (35 solo) and also totaled 1.5 sacks and one forced fumble...Led the team with 20 special teams tackle, surpassing the total he accumulated during his first three NFL seasons combined (15)...(9/12) vs. Dal.: Saw action at outside linebacker and on special teams, recording one tackle...Helped hold the Cowboys offense to seven points...Also had one special teams tackle... (9/19) vs. Hou.: Registered two tackles, one sack and three special teams tackles...(9/26) at StL.: Totaled four tackles, a special teams tackle and a fumble recovery on a kickoff, which led to a Washington touchdown on the next play...(10/3) at Phi.: Made first career start at linebacker, totaling five tackles (four) and a pass defensed....Also saw action on special teams, where he made three tackles...(10/10) vs. GB: Started and had five tackles and one sack...(10/17) vs. Ind.: Totaled four tackles, a forced fumble and three special teams stops... (10/31) at Det.: Started and had three tackles...(11/21) at Ten.: Started a forced a fumble of Vince Young, which was recovered by the Redskins...(11/28) vs. Min.: Started and tallied six tackles, while helping hold Brett Favre to just 172 passing yards and no touchdowns... (12/5) at NYG: Started and totaled a career-high eight tackles...(12/11) vs. NYG: Started and totaled three tackles..

2009 (with Was.): Appeared in all 16 games while seeing action on the defensive line and on special teams...Tallied 22 tackles, two sacks, one forced fumble, one fumble recovery and 12 special teams tackles...(9/13) at NYG: Posted one tackle and recorded his first career fumble recovery in the season opener...(10/18) vs. KC: Finished with a season-high three tackles and one pass defensed...(11/15) vs. Den.: Recorded one tackle and the first forced fumble of his career when he knocked the ball loose from Correll Buckhalter...(12/13) at Oak.: Registered first sack of the season when he took down JaMarcus Russell for a 9-yard loss in the fourth quarter...(12/21) at NYG: Tallied four tackles and took down Eli Manning for a 12-yard loss in the fourth quarter on Monday Night Football...Gave him sacks in back-to-back games for the first time in his career.

2008 (with Was.): Saw action in 15 games and finished with 17 tackles, two sacks, two passes defensed and three special teams tackles before ending the season on the reserve/injured list with a hamstring injury...**(11/23) at Sea.:** Registered seven tackles and posted his first career sack when he took down Matt Hasselbeck...Over the final four games of the season, totaled 19 tackles, one sack and two passes defensed...Sustained a hamstring injury against the Eagles and was placed on the reserve/injured list on Dec. 24.

2007 (with Was.): Appeared in 13 games (one start) and one postseason game, playing along the offensive line, defensive line and on special teams...Totaled four tackles on the season...Inactive for the first three games of the season...**[11/11] vs. Phi.:** Made first career start at tight end in a two-tight end formation.

2006 (with Car., Bal, and Was.): Spent time with the Panthers', Ravens' and Redskins' practice squads.

2005 (with Car.): Signed with the Panthers as an undrafted rookie free agent on April 29...Spent the season on Carolina's practice squad after being waived following training camp.

COLLEGE: Attended Cal where he was a two-time honorable mention All-Pac 10 selection...As a senior in 2004, earned honorable mention All-Pac 10 honors after starting all 12 games at defensive tackle for the nation's second-ranked defense...Contributed to a Bears rushing defense that gave up just 82.5 yards per game, the best total for the team since 1968...Totaled 28 tackles, 1.5 sacks, one forced fumble and two passes defensed...As a junior in 2003, was the recipient of the Bick Muller Award, given to the team's most valuable defensive lineman...Collected 33 tackles, a sack and a fumble recovery...As a sophomore in 2002, earned honorable mention All-Pac 10 honors after collecting 25 tackles, one sack and a fumble recovery...Earned a spot on the Pac-10 All-Freshman team in 2001 after tallying 24 tackles, one sack and one fumble recovery...Majored in legal studies.

PERSONAL: Attended St. Mary's High School in Berkeley, Calif. ...Finished senior season with 120 tackles, 17 sacks, 25 tackles for loss and five forced fumbles...Selected to play in the U.S. Army All-American Bowl in 2004...National Alliance of African American Athletes' Watkins Award Finalist in 2001 (NAAAA.com)...Elected to NFLPA Executive Committee in 2014...While in Arizona, participated in dozens of kids camps and made numerous appearance in support of the Phoenix Children's Hospital and the Ronald McDonald House...Hosted a football safety clinic for mothers of youth football players, participated in charity bike rides in support of the American Diabetes Association and helped promote the NFL's Play 60 campaign...A spokesman for the National Kidney Foundation and American Diabetes Association...Founder of Lorenzo Alexander A.C.E.S. Foundation, standing for accountability, community, education and sports, which is a chapter of the National Alliance of African American Athletes (NAAAA) and provides enrichments programs in his hometown of Oakland and the Greater Washington, D.C. area...He and his wife, Manjanique, have two daughters and a son.

ADDITIONAL STATISTICS: Special teams tackles - 3 in 2008, 12 in 2009, 20 in 2010, 21 in 2011, 31 in 2012, 7 in 2014; NFL totals: 94.

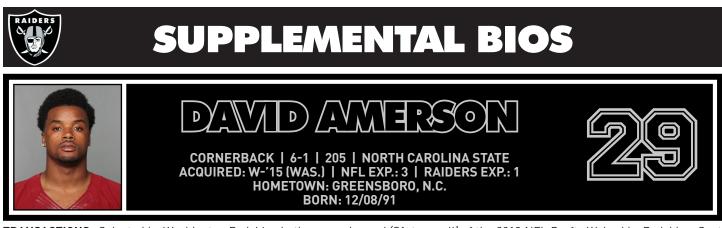
SINGLE-GAME HIGHS: TACKLES: Total – 8, 12/5/10 at NYG. Solo – 5, two times; last: 12/23/12 at Phi. Sacks – 1.5, 10/14/12 vs. Min. Forced fumbles – 1, three times; last: 11/21/10 at Ten. Fumble recoveries – 1, three times; last: 10/14/12 vs. Min.



SUPPLEMENTAL BIOS

CORTENES CARTER ON OFFICE

| | | | | | | TACKLE | S | | | INTE | RCEPT | ONS | | F | UMBL | ES |
|--------|------------|-----|----|-------|------|--------|-------|------|-----|------|-------|-----|----|----|------|------|
| Year | Team | GP | GS | Total | Solo | Asst. | Sacks | Yds. | No. | Yds. | Lg. | TD | PD | FF | FR | Yds. |
| 2007 | Washington | 13 | 1 | 4 | 2 | 2 | 0.0 | 0.0 | 0 | 0 | - | 0 | 0 | 0 | 0 | 0 |
| 2008 | Washington | 15 | 0 | 26 | 17 | 9 | 2.0 | 11.0 | 0 | 0 | - | 0 | 2 | 0 | 0 | 0 |
| 2009 | Washington | 16 | 0 | 22 | 16 | 6 | 2.0 | 21.0 | 0 | 0 | - | 0 | 1 | 1 | 1 | 0 |
| 2010 | Washington | 16 | 12 | 62 | 35 | 27 | 1.5 | 11.0 | 0 | 0 | - | 0 | 2 | 2 | 1 | 0 |
| 2011 | Washington | 16 | 0 | 1 | 1 | 0 | 0.0 | 0.0 | 0 | 0 | - | 0 | 0 | 0 | 0 | 0 |
| 2012 | Washington | 16 | 0 | 26 | 17 | 9 | 2.5 | 17.0 | 0 | 0 | - | 0 | 0 | 0 | 1 | 7 |
| 2013 | Arizona | 3 | 3 | 7 | 4 | 3 | 0.0 | 0.0 | 0 | 0 | - | 0 | 1 | 0 | 0 | 0 |
| 2014 | Arizona | 16 | 0 | 6 | 3 | 3 | 1.0 | 3.0 | 0 | 0 | - | 0 | 0 | 0 | 0 | 0 |
| Totals | | 111 | 16 | 154 | 95 | 59 | 9.0 | 63.0 | 0 | 0 | - | 0 | 6 | 3 | 3 | 7 |
| POSTS | EASON | | | | | | | | | | | | | | | |
| 2012 | Washington | 1 | 0 | 3 | 2 | 1 | 0.0 | 0.0 | 0 | 0 | - | 0 | 0 | 0 | 0 | 0 |
| Totals | - | 1 | 0 | 3 | 2 | 1 | 0.0 | 0.0 | 0 | 0 | - | 0 | 0 | 0 | 0 | 0 |



TRANSACTIONS: Selected by Washington Redskins in the second round (51st overall) of the 2013 NFL Draft...Waived by Redskins, Sept. 21, 2015...Claimed via waivers by Oakland Raiders , Sept. 22, 2015.

CAREER: Solid cornerback is in his first season with Oakland after joining the team via waivers on Sept. 22...Was the Redskins' top selection in the 2013 NFL Draft...Made his NFL debut in the 2013 season opener at only 21 years old...Played in all 16 games as a rookie, starting eight times and contributing frequently in the slot...Started all 15 games he played in 2014.

2014 (with Was.): Started all 15 games he played, missing only Week 12 game against San Francisco...Posted a career high 61 tackles (52 solo) with seven passes defensed...(9/7) at Hou.: Tied for third on the team with five tackles...(9/14) vs. Jax.: Registered four solo tackles and two passes defensed...(9/21) at Phi.: Recorded four solo tackles...(9/25) vs. NYG: Started and posted eight tackles (six)...(10/6) vs. Sea.: Made three solo tackles....(10/12) at Ari.: Made two solo tackles...(10/19) vs. Ten.: Started and recorded two solo tackles in the win...(10/27) at Dal.: Started in an overtime win, making four solo tackles...(11/2) at Min.: Started and contributed five solo tackles and one pass defensed...(11/16) vs. TB: Started and accrued five tackles (three)...(11/23) at SF: Inactive...(11/20) at Ind.: Started and recorded one solo tackle and one pass defensed....(12/7) vs. StL.: Started and made three tackles (two)...(12/14) at NYG: Started and registered six tackles (four)...(12/28) vs. Dal.: Recorded four tackles (three) and one pass defensed in a start.

2013 (with Was.): Appeared in all 16 games during his rookie season, earning eight starts...Made 47 tackles (39 solo) and recorded two INTs, and one 45-yard INT-TD...(9/9) vs. Phi.: Started at cornerback in his NFL debut, registering four tackles (two) and one pass defensed...(9/15) at GB: Made six tackles (five)...(9/22) vs. Det.: Started as the team's third cornerback and posted three tackles (two) with two passes defensed...(9/29) at Oak.: Recorded his first career INT, returning it 45 yards for a TD...The 45-yard INT return for a TD was the longest by a Redskins' rookie since cornerback Champ Bailey scored on a 59-yard INT return at Arizona on Oct. 17, 1999...(10/20) vs. Chi.: Tied for second on the team with five tackles (three) and added one pass defensed...(10/27) at Den.: Started and contributed three solo tackles and one pass defensed...(11/13) vs. SD: Started and recorded six tackles (five) and the second INT of his career...(11/17) at Phi.: Started and posted five solo tackles...(11/25) vs. SF: Contributed one solo tackles...(12/1) vs. NYG: Recorded three tackles (two), one forced fumble and one pass defensed....(12/8) vs. KC: Finished with two solo tackles...(12/15) at Atl.: Started and recorded three solo tackles...(12/22) vs. Dal.: Started and made two solo tackles...(12/29) at NYG: Posted two tackles and two passes defensed...(12/22) vs. Dal.: Started and made two solo tackles...(12/29) at NYG: Posted two tackles and two passes defensed...

COLLEGE: Started the final 35 of his 39 games at North Carolina State...Recorded 18 INTs for 293 yards in returns (16.3 avg.) and three TD...His 18 INTs tied John Talley of Duke (2003-2006) for third on the ACC's all-time list...His three INT-TDs are the most in school history and one shy of the ACC career-record of four...Recorded 169 tackles (139 solo) and two stops for loss in his career...Recovered one fumble, deflected 18 passes and gained 42 yards on a pair of kickoff returns...Won 12 of the 14 games in which he had at least one INT...As a junior in 2012, was named to the All-ACC second team, recording five INTs and a career-high 60 tackles (48) in 13 games started...As a sophomore in 2011, earned All-American and All-ACC honors as he set school and league season records with 13 INTs with 205 return yards, including two TDs...His 13 picks led the nation...Recipient of the Jack Tatum Award after the season, given annually to the nation's top defensive back...Named the College Football Performance Awards Defensive Back of the Year...The 13 INTs tied George Shaw of Oregon (1951) for the second-most INTs in major college history, one shy of Washington's Al Worley (14 in 1968)...Became just the third player in conference history to intercept at least 10 passes, (North Carolina's Dre Bly – 11 in 1996, and Maryland's Bob Sullivan – 10 in 1965)...In 2010, was one of just five true freshman to start a game for the Wolfpack, playing in 13 games with nine starts...Finished with 50 tackles (39) and one pass defensed.

PERSONAL: Attended Dudley High School in Greensboro, N.C. ...Starred as a safety and running back...Received a four-star rating and was ranked as the nation's 16th-best safety and sixth-best overall prospect in the state of North Carolina by Rivals.com...Was also named to the 2009 NCPreps.com 4A All-State football team...As a junior, he recorded 60 tackles and nine INTs...In his senior campaign, produced 55 tackles and six picks...Also averaged 14 yards per punt return that season and excelled in the classroom, graduating with a 3.5 grade-point average...Was a sociology major...Participated in the Get the Ball Rolling Flag Football Experience with 120 middle school students at Redskins Park in 2014.

ADDITIONAL STATISTICS: Special teams tackles - 1 in 2013.

SINGLE-GAME HIGHS: TACKLES: Total – 8, 9/25/14 vs. NYG. Solo – 6, 9/25/14 vs. NYG. Interceptions – 1, two times; last: 11/3/13 vs. SD. Passes defensed – 2, three times; last: 9/14/14 vs. Jax. Forced fumbles – 12/1/13 vs. NYG.

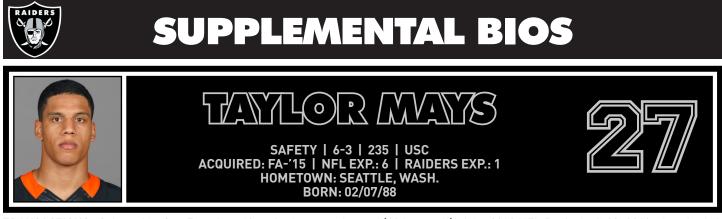


SUPPLEMENTAL BIOS

ANNE SON

DAVID AVMERSONPS CAREER STRATISTICS

| | | | | | | | INTE | RCEPT | IONS | | F | UMBL | ES | | | |
|--------|------------|----|----|-------|------|-------|-------|-------|------|------|-----|------|----|----|----|------|
| Year | Team | GP | GS | Total | Solo | Asst. | Sacks | Yds. | No. | Yds. | Lg. | TD | PD | FF | FR | Yds. |
| 2013 | Washington | 16 | 8 | 47 | 39 | 8 | 0.0 | 0.0 | 2 | 45 | 45t | 1 | 10 | 0 | 0 | 0 |
| 2014 | Washington | 15 | 15 | 61 | 52 | 9 | 0.0 | 0.0 | 0 | 0 | - | 0 | 7 | 0 | 0 | 0 |
| 2015 | Washington | 2 | 0 | 2 | 2 | 0 | 0.0 | 0.0 | 0 | 0 | - | 0 | 1 | 0 | 0 | 0 |
| Totals | | 33 | 23 | 110 | 93 | 17 | 0.0 | 0.0 | 2 | 45 | 45t | 1 | 18 | 0 | 0 | 0 |



TRANSACTIONS: Selected by San Francisco 49ers in the second round (49th overall) of the 2010 NFL Draft, April 23, 2010...Acquired via trade by Cincinnati Bengals from San Francisco, Aug. 23, 2011...Re-signed by Bengals as an unrestricted free agent, March 17, 2014... Signed by Minnesota Vikings as an unrestricted free agent, March 24, 2015...Released by Vikings, June 16, 2015...Signed by Detroit Lions as a free agent, June 22, 2015...Released by Lions, Aug. 22, 2015...Signed by Oakland Raiders as a free agent, Aug. 26, 2015.

2014 (with Cin.): Played in all 16 games, primarily on special teams, and one postseason contest...Totaled three tackles (two solo) and one sack...(12/22) vs. Den.: Posted two tackles and his first career sack, dropping QB Peyton Manning for a 6-yard loss.

2013 (with Cin): Played in eight games, making one start, totaling 17 tackles (11 solo) and one fumble recovery...Placed on the reserve/ injured list on Oct. 30...(9/22) vs. GB: Recorded two tackles on defense and recovered a muffed kickoff return, setting up a TD for 14-0 Cincinnati lead...(9/29) at Cle.: Started at free safety and recorded four tackles...(10/6) vs. NE: Posted two tackles...(10/20) at Det.: Collected a season-high five tackles and two passes defensed.

2012 (with Cin.): Played in all 16 games, with three starts, and one postseason contest ...Recorded 17 tackles (11) on defense and two on special teams...Also had a fumble recovery on special teams...(9/30) at Jac.: Posted four tackles...(11/25) vs. Oak: Tied for special teams lead with two tackles...(12/13) at Phi.: Recovered muffed kickoff in the fourth quarter, setting up a TD drive.

2011 (with SF and Cin.): Played in 10 games for the Bengals after being acquired in a trade from the 49ers at the end of training camp... Inactive for the first four weeks, due to a knee injury suffered in preseason finale...Totaled four tackles on defense and six on special teams...(12/4) at Pit.: Saw extended action on defense, notching three tackles.

2010 (with SF): Played in all 16 games and made six starts...Collected 31 tackles (26 solo), two passes defensed and one forced fumble... **(10/3) at Atl.:** Made his first start and recovered a blocked punt and returned it for a TD...Also collected a career-high 11 tackles (nine solo)...**(10/10) vs. Phi.:** Posted three tackles and one forced fumble.

COLLEGE: Played in 51 games (50 starts) at USC, registering 276 tackles, five INTs, one forced fumble and two fumble recoveries...Earned first-team All-American honors from the Walter Camp Football Foundation to go along with second-team accolades from the Associated Press as a senior...Started all 12 games and led the team with 96 tackles (second in Pac-10), while adding one INT and one fumble recovery...Garnered All-Pac 10 first-team honors...As a junior, was selected to the All-American First Team by the Associated Press...Was one of three finalists for the Jim Thorpe Award and named to the All Pac-10 First Team...Started all 13 games, totaling 53 tackles and helping USC lead the nation in pass defense (134.4 ypg) and scoring defense (9.0 ppg)...Started every game as a sophomore, finishing third on the team with 65 tackles...Named Defensive Freshman of the Year by College Football News, finishing the season with 62 tackles and three INTs after taking over the starting role in the team's second game.

PERSONAL: Attended O'Dea High School in Seattle, Wash. ...Earned first-team All-American honors from USA Today as a senior...Also named the league's defensive Co-MVP as a senior defensive back after recording 166 tackles and five INTs...Also named the league's offensive MVP, catching 36 passes for 765 yards with 15 TDs...Was a two-time (2004-05) Class 3A state champion in the 100m and 200m on the track team, with a personal best of 10.88 in the 100m meters...His father, Stafford Mays, was a defensive lineman at the University of Washington from 1978-79 and played for the St. Louis Cardinals (1980-86) and Minnesota Vikings (1987-88).

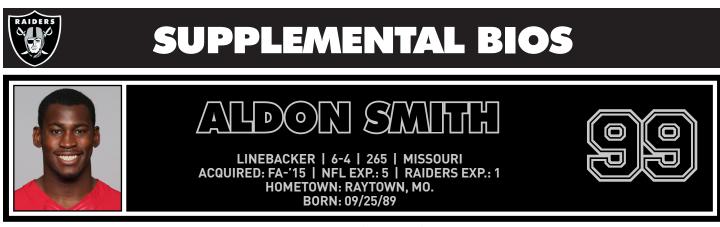
SINGLE-GAME HIGHS: TACKLES: Total - 11, 10/3/10 at Atl. Solo - 9, 10/3/10 at Atl. Passes defensed - 1, four times; last: 10/20/13 at Det. Sacks - 1, 12/22/14 vs. Den. Forced fumbles - 1, 10/10/10 vs. Phi. Fumble recoveries - 1, two times; last: 9/22/13 vs. GB.



SUPPLEMENTAL BIOS

TETLOR MATS' CAREER STATISTICS

| | | | | | | TACKLE | S | | | INTE | RCEPT | IONS | | F | UMBL | ES |
|--------|---------------|----|----|-------|------|--------|-------|------|-----|------|-------|------|----|----|------|------|
| Year | Team | GP | GS | Total | Solo | Asst. | Sacks | Yds. | No. | Yds. | Lg. | TD | PD | FF | FR | Yds. |
| 2010 | San Francisco | 16 | 6 | 31 | 26 | 5 | 0.0 | 0.0 | 0 | 0 | - | 0 | 2 | 1 | 0 | 0 |
| 2011 | Cincinnati | 10 | 0 | 4 | 1 | 3 | 0.0 | 0.0 | 0 | 0 | - | 0 | 0 | 0 | 0 | 0 |
| 2012 | Cincinnati | 16 | 3 | 17 | 11 | 6 | 0.0 | 0.0 | 0 | 0 | - | 0 | 0 | 0 | 1 | 0 |
| 2013 | Cincinnati | 8 | 1 | 17 | 11 | 6 | 0.0 | 0.0 | 0 | 0 | - | 0 | 0 | 0 | 1 | 0 |
| 2014 | Cincinnati | 16 | 0 | 3 | 2 | 1 | 1.0 | 6.0 | 0 | 0 | - | 0 | 0 | 0 | 0 | 0 |
| Totals | | 66 | 10 | 72 | 51 | 21 | 1.0 | 6.0 | 0 | 0 | - | 0 | 2 | 1 | 2 | 0 |



TRANSACTIONS: Selected by San Francisco 49ers in the first round (7th overall) of the 2011 NFL Draft, April 28, 2011...Released by 49ers, Aug. 7, 2015...Signed by Oakland Raiders as a free agent, Sept. 11, 2015.

CAREER: Pass-rushing linebacker joined the Raiders following four seasons with the San Francisco 49ers...Posted 33.5 sacks in his first two NFL seasons, the most by a player in their first two years in NFL history and are the most by any player in consecutive seasons in 49ers history...From 2011-14, his 44 career sacks were eighth most in the NFL during that span...Reached 30.5 sacks in just 27 games, marking the least amount of games for any player in NFL history to hit the 30-sack plateau...His 19.5 sacks in 2012 led the NFC and set a San Francisco single-season record...In 2012, was named a first-team All-Pro selection by the Associated Press, Pro Football Writers of America, and The Sporting News to go along with a Pro Bowl selection...Also was named the Defensive Player of the Month in November 2012...Named the Pro Football Writers of America's Defensive Rookie of the Year in 2011...Earned NFL Defensive Rookie of the Month honors in October and December/January 2011...Career totals include 50 games played with 30 starts, 192 tackles (141 solo), 44 sacks, five forced fumbles, one fumble recovery, one INT and five passes defensed.

2014 (with SF): Played in seven games with six starts, totaling 21 tackles (13 solo), and two sacks...Spent the first nine games on the reserve/suspended list...(11/23) vs. Was.: In his first start of the season, registered four tackles (three) and two sacks.

2013 (with SF): Appeared in 11 games, starting eight...Spent five weeks on the reserve/NFI list...Recorded 44 tackles (31 solo) and 8.5 sacks...Added 14 tackles (10 solo), 3.5 sacks, one forced fumble and one fumble recovery in three postseason starts...(9/15) at Sea.: Posted nine tackles (six) and two sacks...(9/22) vs. Ind.: Notched one sack, giving him 4.5 sacks through the team's first three games... (11/25) at Was.: Recorded six tackles (four solo) and two sacks in the victory...(12/15) at TB: Posted four tackles at two sacks in the win... Postseason: (1/5/14) at GB: Notched four tackles and 1.5 sacks in the Wild Card victory...(1/19/14) at Sea.: Registered seven tackles (five), two sacks, one forced fumble and one fumble recovery in the NFC Championship Game.

2012 (with SF): Started all 16 games for the first time in his career, posting career highs in tackles (83), sacks (19.5), forced fumbles (three) and INTs (one)...Named a first-team All-Pro selection by the Associated Press, Pro Football Writers of America, and The Sporting News...Selectd to his first Pro Bowl as a starter...Also was named the Defensive Player of the Month in November 2012, tallying nine sacks in just three games...Named the NFL's Defensive Player of the Week after recording 5.5 sacks vs. Chicago on Nov. 19...Finished second in the NFL (J.J. Watt) and first in the NFC with 19.5 sacks...Set a new 49ers franchise record for sacks...Tied a franchise record with at least one sack in seven consecutive games (Oct. 18 - Dec. 9)...(9/16) vs. Det.: Posted nine tackles (six solo) and 1.5 sacks...(9/30) at NYJ: Recorded six tackles (five), two sacks and one forced fumble in the victory...(10/29) at Ari.: Notched six tackles and two sacks...(11/11) vs. StL.: Totaled a career-high 12 tackles (eight) and two sacks...(11/19) vs. Chi.: Enjoyed a career night on Monday Night Football, posting a career-high 5.5 sacks and two forced fumbles...The 5.5 sacks are the most in Monday Night Football history...(11/25) at NO: Notched five tackles and 1.5 sacks...(12/9) vs. Mia.: Recorded six tackles and two sacks...Postseason: (1/12/12) vs. GB: Totaled three tackles and one forced fumble in the Divisional Round victory...Super Bowl XLVII (2/3/13) vs. Bal.: Recorded four tackles.

2011 (with SF): Played in all 16 games, totaling 44 tackles (34 solo), 14 sacks, two forced fumbles, one fumble recovery and four passes defensed...Named the Pro Football Writers of America's Defensive Rookie of the Year in 2011...Earned NFL Defensive Rookie of the Month honors in October and December/January 2011...Named Pepsi NFL Rookie of the Week honors in Week 5 and 6...Led the team with 14 sacks, which set a franchise rookie record and led all rookies...Sack totaled ranked tied for fifth in the NFL...His 14 sacks were the second most by a rookie since 1982...(10/2) at Phi.: Posted five tackles and his first 1.5 sacks in the victory...(10/9) vs. TB: Posted three tackles and two sacks...(10/16) at Det.: Recorded a season-high seven tackles (four) two sacks, one forced fumble and one pass defensed in the victory...(12/4) vs. StL.: Notched four tackles (three) and two sacks and one fumble recovery in the victory...(12/19) vs. Pit.: Recorded five tackles and 2.5 sacks...Postseason: (1/16/12) vs. NO: Notched three tackles and one sack in the Divisional Round victory...(1/22/12) vs. NYG: Recorded three tackles and one sack in the NFC Championship Game.

COLLEGE: Played in 23 games with 21 starts over two seasons at Missouri...Totaled 112 tackles, 17 sacks, two forced fumbles, one fumble recovery, one INT and seven passes defensed...His 17 sacks ranked tied for sixth in school history...Set the school's single-season with 11.5 in 2009...Started all 10 games he played in 2010, despite being slowed by injury...Earned a first-team All-Big 12 selection, as well as Missouri's Defensive Lineman of the Year Award...Posted 48 tackles, 5.5 sacks, and one forced fumble...As a freshman in 2009, was a Freshman All-American selection by the Football Writers Association of America and named Big 12 Defensive Freshman of the Year and Defensive Newcomer of the Year...Also won Missori's Defensive Lineman of the Year and Freshman of the Year...Played in 13 games with 11 starts, notching 64 tackles, 11.5 sacks, one forced fumble, one fumble recovery and five passes defensed...Redshirted as a true freshman in 2008...Majored in sociology.



SUPPLEMENTAL BIOS

SWITT

PERSONAL: Attended Raytown (Mo.) Senior High School and was a first-team all-state selection and recipient of the Raytown's Defensive Most Valuable Players Award...Also a finalist for the Junious "Buck" Buchanan Memorial Award for the most outstanding player from the states of Missouri and Kansas...As a senior and team captain in 2007, registered 60 tackles and 12 sacks, while adding seven forced fumbles...Added 34 receptions for 570 yards and 4 TDs as a tight end on offense...Earned first-team All-Conference honors in basketball as he helped his team to a 27-1 record...During the 2012 season, he pledged \$5,099 for each sack earned to be split between the Boys and Girls Clubs of the Peninsula and the Boys and Girls Clubs of San Francisco...As a product of the Boys and Girls Clubs himself growing up, his 19.5 total sacks resulted in a donation of \$99,432 to help support the children and teens in the community.

ADDITIONAL STATISTICS: Special teams tackles - 1 in 2011.

SINGLE-GAME HIGHS: TACKLES: Total - 12, 11/11/12 vs. StL. Solo - 8, 11/11/12 vs. StL. Sacks - 5.5, 11/19/12 vs. Chi. Forced fumbles - 2, 11/19/12 vs. Chi. Fumble recoveries - 1, 11/20/11 vs. Ari. Interceptions - 1, 12/16/12 at NE. Passes defensed - 1, five times; last: 12/16/12 at NE.

| |) CALERATER C | ्राज्यव | RSTE | TISTIC | £ | | | | | | | | | | | |
|--------|---------------|---------|------|--------|------|--------|-------|-------|-----|------|-------|------|----|----|------|------|
| | | | | | | TACKLE | S | | | INTE | RCEPT | IONS | | F | UMBL | ES |
| Year | Team | GP | GS | Total | Solo | Asst. | Sacks | Yds. | No. | Yds. | Lg. | TD | PD | FF | FR | Yds. |
| 2011 | San Francisco | 16 | 0 | 44 | 34 | 10 | 14.0 | 104.5 | 0 | 0 | - | 0 | 4 | 2 | 1 | 0 |
| 2012 | San Francisco | 16 | 16 | 83 | 63 | 20 | 19.5 | 144.5 | 1 | 6 | 6 | 0 | 1 | 3 | 0 | 0 |
| 2013 | San Francisco | 11 | 8 | 44 | 31 | 13 | 8.5 | 48.5 | 0 | 0 | - | 0 | 0 | 0 | 0 | 0 |
| 2014 | San Francisco | 7 | 6 | 21 | 13 | 8 | 2.0 | 16.0 | 0 | 0 | - | 0 | 0 | 0 | 0 | 0 |
| Totals | | 50 | 30 | 192 | 141 | 51 | 44.0 | 313.5 | 1 | 6 | 6 | 0 | 5 | 5 | 1 | 0 |
| POSTS | EASON | | | | | | | | | | | | | | | |
| 2011 | San Francisco | 2 | 0 | 6 | 5 | 1 | 2.0 | 16.0 | 0 | 0 | - | 0 | 0 | 0 | 0 | 0 |
| 2012 | San Francisco | 3 | 3 | 11 | 8 | 3 | 0.0 | 0.0 | 0 | 0 | - | 0 | 0 | 1 | 1 | 0 |
| 2013 | San Francisco | 3 | 3 | 14 | 10 | 4 | 3.5 | 15.0 | 0 | 0 | - | 0 | 0 | 1 | 1 | 0 |
| Totals | | 8 | 6 | 31 | 23 | 8 | 5.5 | 31.0 | 0 | 0 | - | 0 | 0 | 2 | 2 | 0 |



TRANSACTIONS: Selected by Seattle Seahawks in the fifth round (154th overall) of the 2012 NFL Draft, May 7, 2012...Waived by Seahawks, Aug. 31, 2012...Signed by Seahawks to practice squad, Sept. 2, 2012...Waived by Seahawks, Sept. 13, 2012...Re-signed by Seahawks to practice squad, Sept. 18, 2012...Waived by Seahawks, Sept. 27, 2012...Signed by Seahawks as a reserve/future free agent, Jan. 15, 2013... Waived by Seahawks, Aug. 30, 2014...Claimed via waivers by Dallas Cowboys, Sept. 1, 2014...Waived by Cowboys, Oct. 17, 2014...Signed by St. Louis Rams to practice squad, Oct. 21, 2014...Signed by Rams to active roster, Oct. 28, 2014...Waived by Rams, Aug. 31, 2015...Signed by Raiders to active roster, Oct. 31, 2015.

CAREER: Second-year linebacker has appeared in eight career games, including seven with the St. Louis Ram and one with the Dallas Cowboys in 2014...Career totals include seven tackles and six solo stops...Joined the Oakland Raiders on Oct. 27, 2015 and promoted to the active roster on Oct. 31...Spent training camp with the Seattle Seahawks in 2014 before joining the Cowboys active roster...Finished the year splitting time between the Rams practice squad and active roster...Spent the beginning of his rookie campaign on the Seahawks' practice squad...Originally entered the league as a fifth-round pick of the Seahawks in the 2012 NFL Draft.

2014 (with Sea., Dal. and StL.): Began the season in training camp with the Seattle Seahawks before signing to the Dallas Cowboys' active roster on Sept. 1...Made his NFL debut as a member of the Cowboys, playing in one game and making seven tackles (six solo)...Signed to the Rams' practice squad after being waived by the Cowboys on Oct. 17...Finished the season with St. Louis, appearing in six games... Recorded a total of five special teams tackles, including one in each of four games with St. Louis: 10/12 at Sea., 11/9 at Ari., 11/30 vs. Oak and 12/7 at Was.

2013 (with Sea.): Spent the majority of the season on the Seahawks' practice squad.

2012 (with Sea.): Drafted by the Seahawks in the fifth round of the 2012 NFL Draft...Spent most of his rookie season on the practice squad.

COLLEGE: Played three seasons at Idaho after a two-year career at Arizona Western College...Named a Team MVP by the Vandals... Notched an INT in each of his three seasons at Idaho...As a senior, totaled 68 tackles (38 solo) and led the team in sacks (four) and tackles for loss (10.5)...Added four passes defensed, three quarterback hurries, one INT and one fumble recovery...Late in the season, served a dual role as running back and scored on a two-point conversion at San Jose State before adding three TDs vs. Utah State...Redshirted in 2010 after appearing in one game...In 2009, saw action in a backup role and on special teams...At Arizona Western College, was a two-year starter at linebacker...As a sophomore, had 24 solo stops and 62 assisted tackles for 86 total tackles...Forced one fumble and had three INTs...As a freshman, notched 44 tackles (11), 3.5 tackles for loss, one sack and two forced fumbles.

PERSONAL: Attended Shadow Ridge High School in Las Vegas, Nev. ...A two-way starter at tight end and linebacker...Totaled 88 tackles and eight sacks...A first-team All-Northwest Division and All-Sunset Conference selection.

| KOR | N LOOWE: | FS CARE | ERS | MG | 163 | | | | | | | | | | | |
|--------|-----------|---------|-----|-------|------|--------|-------|------|-----|------|-------|-----|----|----|------|------|
| | | | | | | TACKLE | S | | | INTE | RCEPT | ONS | | F | UMBL | ES |
| Year | Team | GP | GS | Total | Solo | Asst. | Sacks | Yds. | No. | Yds. | Lg. | TD | PD | FF | FR | Yds. |
| 2014 | Dal./StL. | 8 | 0 | 7 | 6 | 1 | 0.0 | 0.0 | 0 | 0 | - | 0 | 0 | 0 | 0 | 0 |
| Totals | | 8 | 0 | 7 | 6 | 1 | 0.0 | 0.0 | 0 | 0 | - | 0 | 0 | 0 | 0 | 0 |





Oakland





NCINNATI BENGALS 33 **OAKLAND RAIDERS 13** Sept. 13, 2015 | O.co Coliseum | 54,500 2 3 Team 1 4 Final 7 17 9 0 Cincinnati 33

0

0

13

13

0

SCORING SUMMARY

| Team Qtr. Time | Play Description | Visitor | Home |
|----------------|--|---------|------|
| | J.Hill 3 yd. run (M.Nugent kick) (11-59, 6:18) | 7 | 0 |
| | M.Nugent 32 yd. Field Goal (9-78, 4:05) | 10 | 0 |
| Bengals 2 2:21 | J.Hill 2 yd. run (M.Nugent kick) (6-44, 3:00) | 17 | 0 |
| Bengals 2 0:07 | T.Eifert 13 yd. pass from A.Dalton (M.Nugent kick) | | |
| | (6-61, 0:56) | 24 | 0 |
| Bengals 3 3:42 | T.Eifert 8 yd. pass from A.Dalton (kick blocked) (8-85, 4:08 |) 30 | 0 |
| Bengals 3 1:25 | M.Nugent 35 yd. Field Goal (4-0, 1:25) | 33 | 0 |
| Raiders 4 7:55 | M.Reece 11 yd. pass from M.McGloin (S.Janikowski kick) | | |
| | (11-59, 4:41) | 33 | 7 |
| Raiders 4 2:13 | M.Reece 9 yd. pass from M.McGloin (pass failed) (8-55, 3: | 04) 33 | 13 |

| | Bengals | Raiders |
|--------------------|---------|---------|
| First Downs | 22 | 16 |
| Time of Possession | 32:32 | 27:28 |
| Net Yards Rushing | 127 | 63 |
| Net Yards Passing | 269 | 183 |
| Total Net Yards | 396 | 246 |
| Penalties/Yards | 6-50 | 5-32 |
| Fumbles/Lost | 0-0 | 2-1 |
| | | |

INDIVIDUAL STATS

PASSING

Cin.: A.Dalton 25-34-269 (2 TD, 0 INT)

Oak.: D.Carr 7-12-61 (0 TD, 0 INT), M.McGloin 23-31-142 (2 TD, 1 INT)

RUSHING

Cin.: J.Hill 19-63 (2 TD), G.Bernard 8-63, A.Dalton 4-1 Oak.: L.Murray 11-44, D.Carr 1-8, J.Olawale 1-6, Jones 3-5

RECEIVING

Cin.: T.Eifert 9-104 (2 TD), G.Bernard 6-25, A.Green 5-63, M.Sanu 2-34, M.Jones 2-19, R.Burkhead 1-24

Oak.: L.Murray 7-36, A.Cooper 5-47, M.Crabtree 5-37, M.Reece 3-26 (2 TD), J.Olawale 3-19, S.Roberts 3-12, Jones 1-13, R. Streater 1-8, M.Rivera 1-4, Walford 1-1

INTERCEPTIONS

Cin.: R.Nelson 1-0 Oak.: None

SACKS

Cin.: G.Atkins 1-14, C.Dunlap 1-6 Oak.: None

PUNTING

Cin.: K.Huber 5-219 (43.8) Oak.: M. King 6-260 (43.3)

PUNT RETURNS

Cin.: A.Jones 2-23 (11.5), B.Tate 0-0 (0.0) Oak.: T. Carrie 3-27 (9.0

KICKOFF RETURNS

Cin.: B.Tate 2-14 (7.0) Oak.: Jones 2-61 (30.5), L.Smith 1-8 (8.0)



BALTIMORE RAVENS 33 OAKLAND RAIDERS 37 Sept. 20, 2015 | 0.co Coliseum | 53,500 2 2 Final

| ream | 1 | 2 | 3 | 4 | гшац |
|-----------|----|----|----|----|------|
| Baltimore | 10 | 10 | 0 | 13 | 33 |
| Oakland | 10 | 10 | 10 | 7 | 37 |

SCORING SUMMAR

| Team Q | eam Qtr. Time Play Description Visitor Home | | | | |
|---------|---|------|--|-------|----|
| Raiders | 112 | 2:49 | A.Cooper 68 yd. pass from D.Carr | | |
| | | | (S.Janikowski kick) (6-80, 2:11) | 0 | 7 |
| Raiders | 11 | 1:44 | S.Janikowski 23 yd. Field Goal (4-24, 0:58) | 0 | 10 |
| Ravens | 1 7 | 7:41 | J.Tucker 22 yd. Field Goal (10-66, 4:03) | 3 | 10 |
| Ravens | 1 (| 00:0 | C.Gillmore 26 yd. pass from J.Flacco | | |
| | | | (J.Tucker kick) (6-80, 2:59) | 10 | 10 |
| Raiders | 212 | 2:52 | L.Murray 1 yd. run (S.Janikowski kick) (5-80, 2:08) | 10 | 17 |
| Ravens | 2 7 | 7:44 | C.Gillmore 9 yd. pass from J.Flacco (J.Tucker kick) (9-80, 5:0 | 8) 17 | 17 |
| Raiders | 2 2 | 2:00 | S.Janikowski 46 yd. Field Goal (10-52, 5:44) | 17 | 20 |
| Ravens | 2 (| 00:0 | J.Tucker 21 yd. Field Goal (10-77, 2:00) | 20 | 20 |
| Raiders | 38 | 3:44 | S.Janikowski 48 yd. Field Goal (10-45, 4:10) | 20 | 23 |
| Raiders | 3 2 | 2:12 | M.Crabtree 29 yd. pass from D.Carr | | |
| | | | (S.Janikowski kick) (9-84, 4:24) | 20 | 30 |
| Ravens | 413 | 3:37 | J.Tucker 37 yd. Field Goal (10-61, 3:35) | 23 | 30 |
| Ravens | 4 7 | 7:03 | L.Taliaferro 7 yd. run (J.Tucker kick) (11-93, 5:30) | 30 | 30 |
| | | | J.Tucker 31 yd. Field Goal (8-24, 2:44) | 33 | 30 |
| Raiders | 4 (|):26 | S.Roberts 12 yd. pass from D.Carr | | |
| | | | (S.Janikowski kick) (9-80, 1:44) | 33 | 37 |
| | | | TFAM STATS | | |

Ravens Raiders **First Downs** 27 29 Time of Possession 30:27 29:33 **Net Yards Rushing** 109 97 **Net Yards Passing** 384 351 **Total Net Yards** 493 448 **Penalties/Yards** 10-109 16-106 Fumbles/Lost 0-0 1 - 1

INDIVIDUAL STATS

PASSING Bal.: J.Flacco 32-45-384 (2 TD, 1 INT) Oak.: D.Carr 30-46-351 (3 TD, 1 INT)

RUSHING

Bal.: J.Forsett 15-68, L.Taliaferro 7-34 (TD), J.Allen 1-5, J.Flacco 2-2 Oak.: L.Murray 15-65 (TD), D.Carr 2-23, T.Jones 2-9

RECEIVING

Bal.: S.Smith 10-150, K.Aiken 5-89, C.Gillmore 5-88 (2 TD), J.Forsett 4-12, L.Taliaferro 3-12, M.Brown 2-12, K.Juszczyk 1-11, M.Williams 1-8, J.Allen 1-2 Oak.: M.Crabtree 9-111, A.Cooper 7-109, A.Holmes 3-50, L.Murray 3-22, M.Rivera 3-15, M.Reece 1-16, S.Roberts 1-12 (TD), L.Smith 1-6, T.Jones 1-6, C.Walford 1-4

INTERCEPTIONS

Bal · W Hill 1-25 Oak.: N.Thorpe 1-(-12)

SACKS

Bal.: J.Smith 1-0 Oak .: None

PUNTING

Bal.: S.Koch 2-92 (46.0) Oak.: M. King 2-118 (59.0)

PUNT RETURNS

Bal.: None Oak .: T. Carrie 2-5 (2.5)

KICKOFF RETURNS

Bal.: M.Campanaro 1-29 (29.0) Oak.: None









OAKLAND RAIDERS 2 EVELAND RDOWNS 20

| Fir | stEnerg | <mark>jy S</mark> ta | dium | 67,431 |
|-----|----------|---|--|----------|
| 1 | 2 | 3 | 4 | Final |
| 3 | 14 | 3 | 7 | 27 |
| 0 | 3 | 7 | 10 | 20 |
| | Fir 1 | FirstEnerg 1 2 3 14 | FirstEnergy Sta 1 2 3 3 14 3 | 0 14 0 7 |

SCORING SUMMARY

| Team Qtr. Ti | me Play Description | Visitor | Home |
|--------------|--|---------|------|
| Raiders 1 8 | 33 S.Janikowski 23 yd. Field Goal (13-72, 6:27) | 3 | 0 |
| Raiders 2 6 | 46 A.Holmes 3 yd. pass from D.Carr (S.Janikowski kick) | | |
| | (11-80, 5:27) | 10 | 0 |
| Browns 2 1 | 44 T.Coons 24 yd. Field Goal (13-74, 5:02) | 10 | 3 |
| Raiders 2 0 | 18 S.Roberts 13 yd. pass from D.Carr (S.Janikowski kick) | | |
| | (5-70, 1:26) | 17 | 3 |
| Raiders 3 9 | 25 S.Janikowski 35 yd. Field Goal (9-76, 3:59) | 20 | 3 |
| Browns 3 3 | 32 G.Barnidge 28 yd. pass from J.McCown (T.Coons kick) | | |
| | (13-80, 5:53) | 20 | 10 |
| Raiders 414 | 30 L.Murray 6 yd. run (S.Janikowski kick) (7-80, 4:02) | 27 | 10 |
| Browns 410 | 57 T.Coons 41 yd. Field Goal (9-57, 3:33) 27 13 | | |
| Browns 4 6 | 28 T.Benjamin 4 yd. pass from J.McCown (T.Coons kick) | | |
| | (6-44, 1:58) | 27 | 20 |
| | | | |

TEAM STATS

| | Raiders | Browns |
|--------------------|---------|--------|
| First Downs | 19 | 21 |
| Time of Possession | 32:29 | 27:31 |
| Net Yards Rushing | 155 | 39 |
| Net Yards Passing | 314 | 316 |
| Total Net Yards | 469 | 355 |
| Penalties/Yards | 12-85 | 6-50 |
| Fumbles/Lost | 1-1 | 2-1 |

NDMD

PASSING

Oak.: D.Carr 20-32-314 (2 TD, 0 INT) Cle.: J.McCown 28-49-341 (2 TD, 1 INT)

RUSHING

Oak.: L.Murray 26-139 (TD), T.Jones 2-16, M.Reece 1-1, D.Carr 1-(-1) Cle.: I.Crowell 10-36, D.Johnson 4-3

RECEIVING

Oak.: A.Cooper 8-134, M.Crabtree 4-36, S.Roberts 3-56 (TD), M.Reece 1-55, R.Helu 1-12, L.Murray 1-12, L.Smith 1-8, A.Holmes 1-3 (TD) Cle.: G.Barnidge 6-105 (TD), D.Johnson 6-32, B.Hartline 5-96, T.Benjamin 4-45 (TD), T.Gabriel 3-28, A.Hawkins 2-18, M.Moore 1-15, S.Draughn 1-2

INTERCEPTIONS

Oak.: C.Woodson 1-0 Cle.: None

SACKS

Oak.: M.Smith 1-5, K.Mack 2-11, N.Ball 1-6, R.Armstrong 1-3 Cle.: None

PUNTING

Oak.: M.King 4-157 (39.3) Cle.: A.Lee 4-211 (52.8)

PUNT RETURNS

Oak.: A.Cooper 2-0, T.Carrie 1-6 Cle.: T.Benjamin 3-9

KICKOFF RETURNS

Oak.: T.Jones 2-60 Cle.: S.Draughn 1-19





OAKLAND RAIDERS 20 **CHICAGO BEARS 22**

| Oct. 4, | , 2015 3 | Soldier | r Field | 62,4 | 09 |
|---------|------------|---------|---------|------|-------|
| Team | 1 | 2 | 3 | 4 | Final |
| Oakland | 0 | 14 | 3 | 3 | 20 |
| Chicago | 6 | 10 | 0 | 6 | 22 |

SCORING SUMMAR

| | Team Q | tr. Time | Play Description | Visitor | Home |
|---|---------|----------|--|---------|------|
| : | | | E.Royal 7 yd. pass from J.Cutler (kick blocked) (8-80, 4:03) |) () | 6 |
| - | Raiders | 211:10 | A.Cooper 26 yd. pass from D.Carr | | |
| : | | | (S.Janikowski kick) (7-51, 3:38) | 7 | 6 |
| | Raiders | 2 7:12 | R.Helu 4 yd. pass from D.Carr (S.Janikowski kick) | | |
| - | | | (3-25, 1:05) | 14 | 6 |
| - | Bears | 2 3:30 | M.Bennett 5 yd. pass from J.Cutler | | |
| : | | | (R.Gould kick) (7-80, 3:42) | 14 | 13 |
| : | Bears | 2 1:26 | R.Gould 19 yd. Field Goal (6-14, 1:52) | 14 | 16 |
| : | | | S.Janikowski 29 yd. Field Goal (7-35, 2:28) | 17 | 16 |
| : | | | R.Gould 54 yd. Field Goal (10-54, 5:01) | 17 | 19 |
| : | | | S.Janikowski 41 yd. Field Goal (11-68, 4:36) | 20 | 19 |
| : | Bears | 4 0:02 | R.Gould 49 yd. Field Goal (12-48, 2:03) | 20 | 22 |
| • | | | | | |

Raiders Bears **First Downs** 23 16 Time of Possession 33:22 26:38 98 **Net Yards Rushing** 70 **Net Yards Passing** 173 273 **Total Net Yards** 243 371 **Penalties/Yards** 5-47 7-48 Fumbles/Lost 1-1 3-2

ADUAI

PASSING

Oak.: D.Carr 20-33-196 (2 TD, 1 INT) Chi.: J.Cutler 28-43-281 (2 TD, 1 INT)

RUSHING

Oak.: L.Murray 16-49, R.Helu 5-22, J.Olawale 1-(-1) Chi.: M.Forte 25-91, J.Langford 1-4, J.Rodgers 2-3, J.Cutler 1-0

RECEIVING

Oak.: M.Crabtree 5-80, A.Cooper 4-49, L.Murray 3-12, M.Reece 2-16, L.Smith 2-14, R.Helu 2-13, M.Rivera 2-12 Chi.: M.Bennett 11-83, E.Royal 7-54, M.Wilson 6-80, M.Forte 4-64

INTERCEPTIONS

Oak.: C.Woodson 1-11 Chi.: P.McPhee 1-13

SACKS

Oak.: A.Smith 1-5, K.Mack 1-1, J.Tuck 1-2 Chi.: J.Jenkins 1-8, E.Goldman 1-15

PUNTING

Oak.: M.King 5-242 (48.4) Chi.: S.Lanning 3-136 (45.3)

PUNT RETURNS

Oak.: T.Carrie 2-22, A.Cooper 1-7 Chi.: M.Mariani 2-17

KICKOFF RETURNS

Oak.: R.Helu 3-58 Chi.: M.Mariani 1-21



San Diego







DENVER BRONCOS16 OAKLAND RAIDERS 10

| Oct. 11, | 2015 (| D.co Co | oliseum | 54, | ,500 |
|----------|----------|---------|---------|-----|-------|
| Team | 1 | 2 | 3 | 4 | Final |
| Denver | 0 | 3 | 6 | 7 | 16 |
| Oakland | 0 | 7 | 0 | 3 | 10 |

SCORING SUMMARY

| Team | Qtr. Time | Play Description | Visitor | Home |
|-------|-------------|---|---------|------|
| Brond | cos 2 14:19 | B.McManus 25 yd. Field Goal (8-65, 3:24) | 3 | 0 |
| Raide | rs 2 9:37 | M.Reece 3 yd. pass from D.Carr (S.Janikowski kick) | | |
| | | (8-80, 4:42) | 3 | 7 |
| | | B.McManus 20 yd. Field Goal (5-14, 1:56) | 6 | 7 |
| Brond | cos 3 6:29 | B.McManus 52 yd. Field Goal (6-43, 3:20) 9 7 | | |
| Brond | cos 4 6:53 | C.Harris 74 yd. interception return (B.McManus kick | () 16 | 7 |
| Raide | rs 4 1:40 | S.Janikowski 50 yd. Field Goal (1-48, 0:12) | 16 | 10 |
| | | | | |

TEAM STATS

| | Broncos | Raiders |
|--|---------------------------|--------------------------|
| First Downs | 15 | 20 |
| Time of Possession | 25:51 | 34:09 |
| Net Yards Rushing | 43 | 65 |
| Net Yards Passing | 254 | 223 |
| Total Net Yards | 297 | 288 |
| Penalties/Yards | 6-103 | 6-41 |
| Fumbles/Lost | 0-0 | 3-2 |
| Net Yards Rushing Net Yards Passing Total Net Yards Penalties/Yards | 43 254 297 6-103 | 65 223 288 6-41 |

INDIVIDUAL STATS

PASSING

Den.: P.Manning 22-35 (2 INT) Oak.: D.Carr 26-39 (TD, INT)

RUSHING

Den.: C.Anderson 11-22, R.Hillman 7-21 Oak.: L.Murray 13-39, J.Olawale 6-13, R.Helu 3-6, M.Reece 1-6, A.Cooper 1-2, D.Carr 1-(-1)

RECEIVING

Den.: E.Sanders 9-111, D.Thomas 5-55, B.Fowler 2-46, C.Anderson 2-18, J.Norwood 2-15, J.Thompson 1-16, R.Hillman 1-5 Oak.: M.Reece 7-49 (TD), M.Crabtree 4-54, A.Cooper 4-47, M.Rivera 3-33, L.Murray 3-18, R.Helu 3-12, C.Walford 1-33, D.Penn 1-3

INTERCEPTIONS

Den.: C.Harris 1-74 (TD) Oak.: C.Woodson 2-11

SACKS

Den.: M.Jackson 1-5, S.Barrett 1-7, V.Miller 1-7, S.Ray 1-7 Oak.: M.Edwards 0.5-2, A.Smith 0.5-2, M.Smith 1-8

PUNTING

Den.: B.Colquitt 5-211 (42.2), B.McManus 1-41 (41.0) Oak.: M. King 4-207 (51.8)

PUNT RETURNS

Den.: E.Sanders 1-4 Oak.: A.Cooper 1-18

KICKOFF RETURNS

Den.: 0.Bolden 2-54 Oak.: R.Helu 1-27, M.Reece 1-18





29

OAKLAND RAIDERS 37 SAN DIEGO CHARGERS 29 Oct. 25. 2015 | Qualcomm Stadium | 67.542 2 3 Final Team 4 1 20 7 0 Oakland 10 37

SCORING SUMMAR

3

3

0

23

| Team Qtr. Time | Play Description | Visitor | Home |
|------------------|--|---------|------|
| Raiders 112:46 | L.Murray 1 yd. run (S.Janikowski kick) (2-2, 0:41) | 7 | 0 |
| Raiders 1 5:21 | S.Janikowski 29 yd. Field Goal (11-44, 5:50) | 10 | 0 |
| Chargers 1 1:18 | J.Lambo 40 yd. Field Goal (8-57, 4:03) | 10 | 3 |
| Raiders 213:06 | C.Walford 23 yd. pass from D.Carr | | |
| | (S.Janikowski kick) (6-77, 3:12) | 17 | 3 |
| Raiders 2 9:28 | S.Janikowski 32 yd. Field Goal (6-17, 2:57) | 20 | 3 |
| Raiders 2 4:41 | S.Janikowski 31 yd. Field Goal (7-34, 3:17) | 23 | 3 |
| Raiders 2 1:01 | A.Cooper 52 yd. pass from D.Carr | | |
| | (S.Janikowski kick) (4-63, 0:41) | 30 | 3 |
| Chargers 2 0:00 | J.Lambo 44 yd. Field Goal (9-54, 1:01) 30 6 | | |
| Raiders 310:41 | M.Crabtree 25 yd. pass from D.Carr (S.Janikowski kick) | | |
| | (7-80, 4:19) | 37 | 6 |
| Chargers 4 12:58 | L.Green 31 yd. pass from P.Rivers (J.Lambo kick) | | |
| | (11-83, 4:52) | 37 | 13 |
| Chargers 4 6:00 | D.Woodhead 8 yd. pass from P.Rivers | | |
| | (P.Rivers-L.Green pass) (16-80, 5:21) | 37 | 21 |
| Chargers 4 0:06 | D.Woodhead 6 yd. pass from P.Rivers | | |
| 5 | (P.Rivers-L.Green pass) (13-80, 3:07) | 37 | 29 |
| | TEAM STATS | | |

IEAM SIAIS

| | Raiders | Chargers |
|--------------------|---------|----------|
| First Downs | 19 | 28 |
| Time of Possession | 30:49 | 29:11 |
| Net Yards Rushing | 130 | 90 |
| Net Yards Passing | 282 | 327 |
| Total Net Yards | 412 | 417 |
| Penalties/Yards | 14-136 | 9-86 |
| Fumbles/Lost | 0-0 | 1-0 |

INDIVIDUAL STATS

PASSING Oak.: D.Carr 24-31 (3 TD) SD.: P.Rivers 38-58 (3 TD, 2 INT)

RUSHING

Oak.: L.Murray 15-85 (TD), T.Jones 3-35, J.Olawale 2-4, R.Helu 4-3, D.Carr 2-3 SD.: B.Oliver 9-35, M.Gordon 7-29, D.Woodhead 5-26

RECEIVING

RECEIVING Oak.: M.Crabtree 6-63 (TD), A.Cooper 5-133 (TD), M.Reece 3-15, C.Walford 2-42 (TD), T.Jones 2-17, M.Rivera 2-11, L.Smith 2-1, S.Roberts 1-6, L.Murray 1-1 SD.: D.Woodhead 11-75 (2 TD), K.Allen 9-89, B.Oliver 6-39, S.Johnson 4-50, L.Green 4-45 (TD), D.Inman 2-26, M.Floyd 1-7, J.Phillips 1-5

INTERCEPTIONS Oak.: M.Smith 1-27 SD.: None

SACKS

Oak.: M.Smith 1-9 SD.: B.Flowers 1-7

PUNTING

Oak.: M.King 4-152 (38.0) SD.: M.Sscifres 5-211 (42.2)

PUNT RETURNS

Oak.: T.Carrie 5-50 (10.0) SD.: None

KICKOFF RETURNS

Oak.: T.Jones 1-32 SD.: J.Jones 4-84











Pittsburgh

NEW YORK JETS 20 OAKLAND RAIDERS 34 -----

| Nov. 1 | , 2015 C |).co Co | liseum | 1 54,i | /00 |
|----------|------------|---------|--------|----------|-------|
| Team | 1 | 2 | 3 | 4 | Final |
| New York | 3 | 3 | 7 | 7 | 20 |
| Oakland | 7 | 14 | 10 | 3 | 34 |

MAR SCORING SUM

| Team Q | tr. Time | Play Description | Visitor | Home |
|---------|----------|---|---------|------|
| Jets | 1 7:16 | N.Folk 40 yd. Field Goal (13-63, 7:44) | 3 | 0 |
| Raiders | 1 1:56 | A.Holmes 5 yd. pass from D.Carr | | |
| | | (S.Janikowski kick) (10-78, 5:20) | 3 | 7 |
| Raiders | 2 9:37 | M.Crabtree 36 yd. pass from D.Carr | | |
| | | (S.Janikowski kick) (10-76, 5:46) | 3 | 14 |
| Raiders | 2 5:11 | A.Holmes 49 yd. pass from D.Carr (S.Janikowski kick) | | |
| | | (5-78, 2:41) | 3 | 21 |
| Jets | 2 0:40 | N.Folk 38 yd. Field Goal (8-38, 1:33) | 6 | 21 |
| Raiders | 3 11:06 | T.Jones 59 yd. pass from D.Carr (S.Janikowski kick) | | |
| | | (6-93, 3:54) | 6 | 28 |
| Jets | 3 7:19 | E.Decker 4 yd. pass from G.Smith (N.Folk kick) (9-80, 3:47 | ') 13 | 28 |
| Raiders | 3 5:45 | S.Janikowski 52 yd. Field Goal (5-31, 1:34) | 13 | 31 |
| Raiders | 4 12:49 | S.Janikowski 47 yd. Field Goal (10-65, 5:12) | 13 | 34 |
| Jets | 4 8:37 | K.Davis 1 yd. pass from G.Smith (N.Folk kick) (10-71, 4:12) | 20 | 34 |
| | | | | |

TEAM STATS

| | Jets | Raiders |
|--------------------|-------|---------|
| First Downs | 22 | 21 |
| Time of Possession | 29:22 | 30:38 |
| Net Yards Rushing | 74 | 118 |
| Net Yards Passing | 292 | 333 |
| Total Net Yards | 366 | 451 |
| Penalties/Yards | 6-40 | 6-61 |
| Fumbles/Lost | 0-0 | 0-0 |

INDIVIDUAL STATS

PASSING

NYJ.: G.Smith 27-42-265 (2 TD, 1 INT), R.Fitzpatrick 4-5-46 Oak.: D.Carr 23-36-333 (4 TD)

RUSHING

NYJ.: G.Smith 2-34, C.Ivory 15-17, R.Fitzpatrick 1-12, Z.Stacy 3-11 Oak.: L.Murray 20-113, T.Jones 2-5, A.Cooper 1-2, D.Carr 2-[-2]

RECEIVING

NYJ.: B.Marshall 9-108, E.Decker 6-60 (TD), K.Thompkins 6-41, J.Kerley 4-63, C.Ivory 3-24, J.Cumberland 1-7, Z.Stacy 1-7, K.Davis 1-1 (TD) Oak.: M.Crabtree 7-102 (TD), A.Cooper 5-46, M.Reece 3-26, A.Holmes 2-54 (2 TD), C.Walford 2-13, T.Jones 1-59 (TD), S.Roberts 1-21, L.Murray 1-6, L.Smith 1-6

INTERCEPTIONS

NYJ.: None Oak.: C.Woodson 1-0

SACKS

NYJ · None Oak.: K.Mack 1-11, D.Autry 1-3, D.Hayden 1-5

PUNTING

NYJ.: R.Quigley 4-182 (45.5) Oak.: M.King 3-135 (45.0)

PUNT RETURNS

NYJ.: J.Kerley 2-10 Oak.: T.Carrie 4-6

KICKOFF RETURNS

NYJ.: Z.Stacy 1-21, J.Cumberland 1-17 Oak.: T.Jonés 4-101



WEEK 9

SCORING SUMMARY

18

0

3

| Team Qtr. Time | Play Description | /isitor | Home |
|-----------------|---|---------|--------|
| Raiders 112:10 | M.Crabtree 22 yd. pass from D.Carr (S.Janikowski kick) (3-66, 0:43) | 7 | 0 |
| Steelers 1 4:40 | C.Boswell 34 yd. Field Goal (9-43, 4:15) | 7 | 0 3 |
| Steelers 213:57 | De.Williams 3 yd. run (B.Roethlisberger-De.Williams pass | | 11 |
| Raiders 2 6:05 | (6-83, 2:39) A.Cooper 15 vd. pass from D.Carr (S.Janikowski kick) | 7 | 11 |
| | (7-40, 3:47) | 14 | 11 |
| Steelers 2 1:56 | De.Williams 3 yd. run (C.Boswell kick) (9-78, 4:09) | 14 | 18 |
| Steelers 2 0:29 | C.Boswell 38 yd. Field Goal (5-39, 0:30) | 14 | 21 |
| Raiders 3 7:02 | C.Walford 1 yd. pass from D.Carr (S.Janikowski kick) (9-90, 4:29) | 21 | 21 |
| Steelers 412:13 | M.Bryant 14 yd. pass from B.Roethlisberger (C.Boswell kick) (9-91, 4:00) | 21 | 28 |
| Steelers 411:24 | J.James 4 yd. pass from B.Roethlisberger (C.Boswell kick | | 20 |
| | (2-6, 0:41) | 21 | 35 |
| | J.Olawale 19 yd. run (S.Janikowski kick) (4-60, 1:52) | 28 | 35 |
| Naluers 4 1:10 | M.Crabtree 38 yd. pass from D.Carr (S.Janikowski kick) (7-69, 1:00) | 35 | 35 |
| Steelers 4 0:02 | C.Boswell 18 yd. Field Goal (7-79, 1:13) | 35 | 38 |

61 <u>6</u>1 <u>6</u>7

| | Raiders | Steelers |
|--------------------|---------|----------|
| First Downs | 24 | 27 |
| Time of Possession | 27:56 | 32:04 |
| Net Yards Rushing | 139 | 195 |
| Net Yards Passing | 301 | 402 |
| Total Net Yards | 440 | 597 |
| Penalties/Yards | 3-21 | 5-42 |
| Fumbles/Lost | 5-3 | 1-1 |

INDIVIDUAL STATS

PASSING

Oak.: D.Carr 24-44-301 (4 TD, 1 INT) Pit.: B.Roethlisberger 24-44-334 (2 TD, 1 INT), L.Jones 4-6-79

RUSHING Oak.: L.Murray 17-96, M.Reece 3-21, J.Olawale 1-19 (TD), D. Carr 2-3 Pit.: De.Williams 27-170, A.Brown 2-22, J.Todman 1-3

RECEIVING

Colored Williams (2 TD), A.Cooper 7-88 (TD), S.Roberts 3-73, M.Rivera 2-16, L.Murray 2-[-1), L. Smith 1-10, T.Jones 1-6, C.Walford 1-1 (TD) Pit.: A.Brown 17-284, H.Miller 3-32, M.Bryant 3-31, De.Williams 2-55, J.James 2-12, M.Wheaton 1-[-2],

INTERCEPTIONS

Oak.: D.Amerson 1-1 Pit.: R.Cockrell 1-25

SACKS Oak.: A.Smith 1-11 Pit.: None

PUNTING Oak.: M.King 7-277 (39.6) Pit.: J.Berry 5-208 (41.6)

PUNT RETURNS

Oak.: M.Thigpen 1-1 Pit.: Jac.Jones 2-2

KICKOFF RETURNS

Oak.: T.Jones 4-72, M.Thigpen 1-2 Pit.: Jac.Jones 4-83







Oakland

WEEK 10

0



14

MINNESOTA VIKINGS 30 OAKLAND RAIDERS 14 Nov. 15, 2015 | 0.co Coliseum | 54,700 Team 1 2 3 4 Final Minnesota 10 10 0 10 30

SCORING SUMMARY

14

0

0

| Team Qtr. Time Play Description | Visitor | Home |
|--|---------|------|
| Vikings 110:59 R.Ellison 11 yd. pass from T.Bridgewater | | |
| (B.Walsh kick) (8-80, 4:01) | 7 | 0 |
| Vikings 1 1:32 B.Walsh 20 yd. Field Goal (6-39, 2:17) | 10 | 0 |
| Vikings 2 10:33 B.Walsh 38 yd. Field Goal (8-48, 4:19) | 13 | 0 |
| Raiders 2 5:54 C.Walford 10 yd. pass from D.Carr (S.Janikowski k | ick) | |
| (9-68, 4:39) | 13 | 7 |
| Raiders 2 1:52 A.Holmes 34 yd. pass from D.Carr (S.Janikowski k | ick) | |
| (4-74, 1:29) | 13 | 14 |
| Vikings 2 1:39 C.Patterson 93 yd. kickoff return (B.Walsh kick) | | |
| (0-0, 0:13) | 20 | 14 |
| Vikings 4 3:50 B.Walsh 34 yd. Field Goal (10-63, 5:41) | 23 | 14 |
| Vikings 4 1:50 A.Peterson 80 yd. run (B.Walsh kick) (1-80, 0:13) | 30 | 14 |
| - | | |

TEAM STATS

| | Vikings | Raiders |
|--------------------|---------|---------|
| First Downs | 21 | 20 |
| Time of Possession | 33:01 | 26:59 |
| Net Yards Rushing | 263 | 84 |
| Net Yards Passing | 254 | 223 |
| Total Net Yards | 122 | 287 |
| Penalties/Yards | 3-15 | 8-82 |
| Fumbles/Lost | 0-0 | 1-0 |
| | | |

INDIVIDUAL STATS

PASSING

Min.: T.Bridgewater 14-22 (TD) Oak.: D.Carr 29-43 (2 TD, 2 INT)

RUSHING

Min.: A.Peterson 26-203 (TD), T.Bridgewater 2-23, A.Thielen 1-14, S.Diggs 1-10, M.Asiata 2-7, C.Patterson 1-6 Oak.: L.Murray 12-48, J.Olawale 5-24, D.Carr 2-12

RECEIVING

Min.: S.Diggs 2-46, R.Ellison 2-18 (TD), M.Asiata 2-18, A.Peterson 2-13, M.Pruitt 2-7, M.Wallace 1-22, K.Rudolph 1-7, J.McKinnon 1-7, J.Wright 1-2 Oak.: M.Rivera 6-46, A.Cooper 5-79, L.Murray 5-29, M.Crabtree 4-55, J.Olawale 3-35, C.Walford 2-18 (TD), A.Holmes 1-34 (TD), S.Roberts 1-5, L.Smith 1-1, M.Reece 1-0

INTERCEPTIONS

Min.: T.Newman 2-4 Oak.: None

SACKS

Min.: L.Joseph 1-10, E.Griffen 1-5 Oak.: M.Edwards 1-6, K.Mack 1-6, A.Smith 1-6, C.Lofton 1-0

PUNTING

Min.: J.Locke 3-143 (47.7) Oak.: M. King 6-257 (42.8)

PUNT RETURNS

Min.: M.Sherels 2-15 Oak.: T.Carrie 2-2

KICKOFF RETURNS

Min.: C.Patterson 1-93 (TD), M.Pruitt 1-12 Oak.: T.Jones 6-145

| No NAME POS 3 Blair Walsh | | Adam Thielen Harrison Smith | 23 Terence NewmanCB r 24 Captain MunnerlynCB | 26 Trae WaynesCB 28 Adrian PetersonRB | 2 31 31 | 32 | 34 Andrew Sendejo5 35 Marcus SherelsCB | | 44 Matt AslataKB | | 52 Chad Greenway LB | | 58 Brandon WattsB | | 61 Joe BergerC | 63 | 1 67 Zac Kerin G 68 т. I. Clammings т | | 73 Sharrif FloydDT | | Jeremiah Sirles | 79 Mike HarrisG 82 Kvle RudolphTE | | Cordarrelle Patters | 85 Khett Ellison IE 86 Chase Ford TE | | | 95 Scott Crichton DE 96 Brian Robison DE | | |
|--|---|--------------------------------|---|--|---|---------------------|---|--|--|---------------------------------|-------------------------------|---|---|----------------------|--------------------------------|--------------------|--|--|--------------------------------|-----------------|-----------------|---|-----------------|---------------------|---|-----------------|---------------------------|--|---|--|
| 2) Museum | RS DEFENSE 96 Denico Autry | | Benson Mayowa Ray-Ray Armstrong 56 Lorenzo Alexander | × | 58 Neiron Ball 54 Korey Toomer 31 Neiko Thorpe 21 Dexter McDonald | Keith McGill | Taylor Mays | 42 Larry Asante <u>37 Tevin McDonald</u> | S OFFENSE | Charles Johnson 19 Adam Thielen | Austin Shepherd | 63 Nick Easton | Zac Kerin | 78 Jeremiah Sirles | MyCole Pruitt 85 Rhett Ellison | 86 | 17 Jarius Wright 84 Cordarrelle Patterson 13 Shaun Hill 6 Tavlor Heinicke | | Jerick McKinnon 44 Matt Asiata | 11. | | | | | Marcus Sherels | Stefon Diggs | [Brackets]: Injured | INACTIVES | 156 | 3 |
| D RAIDERS (4-4) VS. TA VIKINGS (6-2) 115 - 1:05 p.m 0.00 Collseum | RAIDERS DE 97 Mario Edwards Jr. 96 Der DT 90 Dan Williams | 78 Justin Ellis 92 | UE 52 Khalil Mack 95 OLB 99 Aldon Smith 57 | 50 Curtis Lofton 51 | OLB 53 Malcolm Smith 58 CB 25 DJ Havden 31 | 29 David Amerson 39 | s 24 Charles Woodson 27 | S 38 TJ Carrie 42 | VIKING | R 14 Stefon Diggs 12 | 75 Matt Kalil 74 | LG 63 Brandon Fusco C 61 Ine Berger 62 | G 79 Mike Harris | 68 T.J. Clemmings | TE 82 Kyle Rudolph 83 | | WR 11 Mike Wallace 17 OB 5 Teddv Bridgewater 13 | 48 Zach Line | HB 28 Adrian Peterson 31 | | | o r | H 18 Jeff Locke | 47 | KR 84 Cordarrelle Patterson 35 Marcus Sherels | 14 | <u>Underline</u> : Rookie | | | SIDE JUDGE - Keith Washington (7) REPLAY OFFICIAL - Howard Slavin |
| OAKLAND R V MINNESOTA V SUNDAY, Nov. 15, 2015 - | RS OFFENSE 10 Seth Roberts 19 Marcus Thigpen 69 Khalif Barnes | 68 Jon Feliciano | /0 Iony Bergstrom 68 Jon Feliciano | | 81 Mychal Rivera <u>88 Clive Walford</u> 80 Rod Streater <u>18 Andre Holmes</u> | E | Taiwan Jones 26 Roy Helu, Jr. | 49 Jamize Olawale | DEFENSE | Scott Crichton | Tom Johnson | | 94 Justin Trattou <u>99 Danielle Hunter</u> | Brandon Watts | 59 Jason Trusnik | Edmond Kobinson | 20 Irae waynes 24 Cantain Munnerlyn 35 Marcus Sherels | 24 Captain Municipitudu Martas direters 36 Rohert Blanton | 32 Antone Exum Jr. | | SPECIALISIS | | | 86 Lee Smith | 19 Marcus Thigpen | Marcus Thigpen | [Brackets]: Injured | OFFI | REFEREE - Tony Corrente (99) HEAD LINESMAN - George Hayward (54) | FIELD JUDGE - BUDDY BACK JUDGE - Greg Wilson (19) |
| ng Ng Ng Ng Ng Ng Ng Ng Ng Ng Ng Ng Ng Ng | WR 15 Michael Crabtree 10 S UT 72 Donald Penn 69 Kl | 66 Gabe Jackson | C b1 Kodney Hudson /U IG RG 76 J'Marcus Webb 68 JC | 77 Austin Howard | TE 86 Lee Smith 81 N WR 89 Amari Cooper 80 R | 4 Derek Carr | RB 28 Latavius Murray 22 Ta | FB 45 Marcel Reece 49 Ja | VIKINGS | LE 96 Brian Robison 95 Sc | DT 73 Sharrif Floyd 92 To | 98 Linval Joseph | 97 Everson Griffen 94 | 52 Chad Greenway 58 | 3 54 Eric Kendricks 59 | 55 Anthony Barr 51 | LCB 23 lerence Newman 26 Ir RCB 29 Xaviar Rhodas 24 C | 34 Andrew Sendein 36 | 22 Harrison Smith | | | K 11 Sebastian Janikowski | 7 | 5 59 Jon Condo | KR 22 Taiwan Jones 19 N | 19 | <u>Underline</u> : Rookie | INAC | | 3 7 4 |
| | | | | | | Tevin McDonald | IJ CarrieCB Keith McGillCB | Larry AsanteS | Marcel Reecerb Jamize Olawale FB/RB | Curtis LoftonLB | Ben HeeneyEB Khalil MackDE | Malcolm SmithLB | korey loomerLB Lorenzo AlexanderLB | Ray-Ray Armstrong LB | Neiron BallLB | Rodney HudsonC | Gabe JacksonG | Khalif BarnesT/G | Tony BergstromC/G | Matt McCantsT/G | G/T | Austin HowardT Justin EllisDT | Rod Streater WR | Mychal RiveraTE | Clive WalfordTE | Amari Cooper WR | Dan WilliamsDT | Stacy McGeeDT Benson MavowaDE | Denico Autry DL | Aldon SmithLB |

| | | | | | | | | | | | | | | | | | | 11 |
|--|---------------|--|--|---------------------------------|--|-------------------------------------|-----------------------------|---|------------------|--|---------------------------------|---------------------------|-----------------------------|--------------------------------|----------------------------------|--|-------------------------------------|--|
| RAIDERS Control of the second | | | | 2 | | | | | | | | | | | | 000 | | S |
| | 0N N | NAME | POS | Η | WT | AGE | EXP | COLLEGE | 0 Z | NAME | POS | ΗT | WT | AGE | EXP | COLLEGE | | |
| NO NAME BOS | 4 | Derek Carr | QB | 6-3 | 215 | 24 | 2 | Fresno State | m | Blair Walsh | ¥ | 5-10 | 170 | 25 | 4 | Georgia | NO NAME | AF POS |
| dor Loronzo IB | 7 | Marquette King | Ч | 6-0 | 195 | 27 | 4 | Fort Valley State | S | Teddy Bridgewater | QB | 6-2 | 215 | 23 | 2 | Louisville | | Matt |
| | 10 | Seth Roberts | ~ | 6-2 | 195 | 24 | Ч | West Alabama | 9 | Taylor Heinicke | QB | 6-1 | 210 | 22 | Я | Old Dominion | | : |
| | 11 | Sebastian Janikowski | | 6-1 | 265 | 37 | 16 | Florida State | 11 | Mike Wallace | WR | 9-0 | 205 | 29 | | Mississippi | | |
| Armstrong, Kay-Kay LB | 14 | Matt McGloin | QB | 6-1 2 | 210 | 25 | ηI | Penn State | 12 | Charles Johnson | WR | 6-2 | 217 | 26 | | Grand Valley State | | |
| Asante, LarryS | 15 | Michael Crabtree | WR | 6-1 2 | 215 | 28 | - • | Texas Tech | 13 | Shaun Hill | QB | 6-3 2 | 230 | 35 | 14 | Maryland | | : |
| Autry, DenicoDL | 18 | Andre Holmes | NK NK | 6-4 0 1 | 210 | 77 | 4 • | Hillsdale | 14 | Stefon Diggs | WR | 0-9 | 191 | 21 | ж · | Maryland | | Bridgewater, leddy QB |
| Ball, Neiron LB | 19 1 | Marcus Inigpen | AN C | ب ب ب | 700 | 67 | 4 0 | Indiana | 17 | Jarius Wright | WR . | 5-10 | 191 | 25 | 4 (| Arkansas | - | |
| 69 Barnes, KhalifT/G | 71 | Dexter INICUONAIO | 9 G | 1-0 0 | 200 | 7 2 | Ľι | | 18 | | ۲ ¦ | 0-9 | 195 | 76 | ית | UCLA | 95 Cricl | Crichton, ScottDE |
| nyC/G | 77 | Laiwan Jones | KB 2 | 0 - 0 | 195 | /7 | υç | Eastern Washington | 19 | Adam Thielen | WR . | 6-2 0 | 200 | 25 | 7 • | Minnesota State | 14 Digg | Diggs, Stefon WR |
| OB | 7 7 7 7 | Charles Woodson | ۍ ر | 1-9 | 700 | 95 | 18 | Michigan | 22 | Harrison Smith | s S | 6-2 | 214 | 26 | 4; | Notre Dame | 62 East | Easton, NickC |
| Carria TI | 25 | DJ Hayden | 9 I | 5-11 | 190 | 52 | ית | Houston | 23 | Terence Newman | CB | 5-10 | 197 | 37 | 13 | Kansas State | | |
| | 26 | Roy Helu, Jr. | RB | 5-11 | 220 | 26 | ы | Nebraska | 24 | Captain Munnerlyn | CB | 5-9 | 195 | 27 | 7 | South Carolina | | |
| Condo, JonLS | 27 | Taylor Mays | S | 6-3 | 235 | 27 | 9 | USC | 26 | Trae Waynes | CB | 0-9 | 190 | 23 | Ж | Michigan State | | |
| 89 Cooper, Amari WR | 28 | Latavius Murray | RB | 6-3 | 230 | 25 | m | UCF | 28 | Adrian Peterson | RB | 6-1 | 220 | 30 | 6 | Oklahoma | | |
| 15 Crabtree, Michael WR | 29 | David Amerson | CB | 6-1 | 205 | 23 | | North Carolina State | 29 | Xavier Rhodes | CB | 6-1 | 218 | 25 | ŝ | Florida State | 73 Floy | Floyd, SharrifDT |
| DF | 31 | Neiko Thorpe | CB | 6-1 | 200 | 25 | ŝ | Auburn | 31 | Jerick McKinnon | RB | 5-9 | 205 | 23 | 2 | Georgia Southern | 86 Forc | Ford, Chase TE |
| | 37 | Tevin McDonald | S | 5-11 | 195 | 23 | | Eastern Washington | 32 | Antone Fxum Ir. | Ś | 6-0 | 219 | 24 | 2 | Virginia Tech | | 5 |
| | 38 | TJ Carrie | CB | 0-9 | 205 | 25 | | | 34 | Andrew Sendeio | ŝ | 6-1 | 210 | 28 | ı n | Rice | | |
| Feliciano, JonG/C | 30 | Keith McGill | 8 | 6-3 | 210 | 26 | ~ | Utah | . n | Marcine Sherele | , e | - 10 - 10 | 175 | 280 |) L | Minnecota | | |
| 25 Hayden, DJCB | 5 | lincum Acanta | 5 0 | 0-9 | 210 | 27 | 1 < | Nahracka | с ч с | Pobort Blockon | 5 0 | 0T-C | | 207 | n < | | 97 Grift | Griffen, EversonDE |
| LB | 1 1 | Marcol Booco | n 🗄 | - - - | | 14 | t u | M/schington | | | | | | | t = | | 79 Hari | Harris, MikeG |
| Helit Ir Row RB | 0 0 | Iviar cer Reece | 01 10/11 | | | | 0 0 | | 4 4 1 | iviatt Asiata | ЯР Ч | ρι ο | 219 | 201 | 4 (| | 6 Heir | |
| | 49 | Jamize Ulawale | FB/KB | - 0 | 240 | 97 | n | North lexas | 47 | Kevin McDermott | <u>ר</u> | 6-5 | 240 | 25 | n i | NCLA | | |
| Holmes, Andre WR | 50 | Curtis Lotton | B | 0-9 | 245 | 29 | 00 | Oklahoma | 48 | Zach Line | FB | 6-1 | 233 | 25 | ŝ | SMU | | |
| 77 Howard, AustinT | 51 | Ben Heeney | LB | 6-0 | 230 | 23 | 8 | Kansas | 51 | Edmond Robinson | LB | 6-3 | 245 | 23 | Я | Newberry | 06 Hun | Hunter, DanielleDE |
| 61 Hudson, RodneyC | 52 | Khalil Mack | DE | 6-3 | 250 | 24 | 2 | Buffalo | 52 | Chad Greenway | LB | 6-3 | 237 | 32 | 10 | lowa | 12 Johr | Johnson, Charles WR |
| lackson Gabe | 53 | Malcolm Smith | LB | 9-0 | 225 | 26 | ъ | NSC | 54 | Eric Kendricks | LB | 0-9 | 232 | 23 | Я | NCLA | 92 Johr | Johnson, TomDT |
| Jackson, Case | 54 | Korey Toomer | LB | 6-2 | 235 | 26 | 2 | Idaho | 55 | Anthony Barr | LB | 6-5 | 255 | 23 | 2 | NCLA | , | |
| _ | 56 | Lorenzo Alexander | LB | 6-1 | 245 | 32 | 6 | California | 58 | Brandon Watts | LB | 6-2 | 231 | 24 | 2 | Georgia Tech | , - | |
| 22 Jones, TaiwanRB | 57 | Rav-Rav Armstrong | LB | 6-3 | 220 | 24 | e | Miami (Fla.) | 0 | lason Trusnik | B | - 7 | 250 | 31 | σ | Ohio Northern | | |
| 7 King, MarquetteP | . X | Neiron Ball | B | | 235 | 23 | ~ | Florida | 56 | Ine Rerger | <u>ع</u> د | н и У | 305 | 1 66 | ν [| Michigan Tach | 54 Ken | Kendricks, EricLB |
| _ | | | 3 2 | 200 | | 21 | : a | puelviel | | Nick Escton | ינ | | | | | | 67 Keri | Kerin, ZacG |
| Mark Khalil DF | , r 1 | Rodney Hudson | } ر | y | 300% | 40 | ט ני | Florida State | 2 2 | Brandon Eliero | ט ני | 5 | 906 | C 7 | <u>د</u> ر | Slinnany Dock | | |
| | U U U | Gabo lackson | ט ע | 10 | 200 | 240 | יר | Mircircipni Ctato | | Diditauti Fusco Zoo Voitio | יס | - - - - | | 14 | ، ر | Juppery NUCK | | |
| Mayowa, BensonUE | 00 | lon Foliciono | | 0 4 | | 44 7 7 | 7 0 | ŝ | 6 | zac kerin T i <i>C</i> ianamiana | ר פ | νr | 202 | 74 | | 10led0 | | |
| | | JUII FEIICIARIO | יר פור | - - - | 070 | 57 | ∠; | Wildfill (Fid.) | 20 | I.J. Clemmings | - 1 | νυ | 309 | 73 | Ľι | Plutspurgn | | |
| 73 McCants, Matt T/G | 69 | Khalit Barnes | ס (פ /פ | ، م م | 320 | 77 77 | 11. | Washington | 72 | Kenrick Ellis | DT | 6-5 | 335 | 27 | ц С | Hampton | 31 McK | McKinnon, JerickRB |
| 21 McDonald, DexterCB | 0 2 | Iony Bergstrom | 5 7 | ۰ ۲ | 315 | 67 | 4, | Utan 1 5 | 73 | Sharrif Floyd | DT | 6-3 | 311 | 24 | m | Florida | 24 Mur | Munnerlyn, Captain CB |
| _ | 7 7 | Donald Penn | _ (| 6-4 1 | 315 | 32 | 10 | Utan State | 74 | Austin Shepherd | ⊢ I | 6-4 | 327 | 23 | | Alabama | 23 New | Newman, TerenceCB |
| McGae Stacy DT | 13 | Matt McCants | ן פ /פ | ا م ہ | 310 | 97 | n i | UAB | 75 | Matt Kalil | - | 2-9 | 317 | 26 | 4 S | Southern California | R4 Patte | Patterson Cordarrelle WR |
| | /9 | J'Marcus Webb | 6/1 | 9 | 330 | 27 | S I | West Texas A&M | 78 | Jeremiah Sirles | ⊢ | 9-9 | 315 | 24 | 2 | Nebraska | | orson, Odrian Circ. Wh |
| | 77 | Austin Howard | ⊢ ¦ | 6-7 | 330 | 28 | 9 | Northern Iowa | 79 | Mike Harris | U | 6-5 | 338 | 26 | 4 | NCLA | | |
| McGloin, MattQB | 78 | Justin Ellis | D | 6-2 | 335 | 24 | 7 | Louisiana Tech | 82 | Kyle Rudolph | ΠE | 9-9 | 265 | 26 | ഹ | Notre Dame | | |
| Murray, LataviusRB | 80 | Kod Streater | WK NK | 7-9 | 195 | 77 | 4 0 | Temple | 83 | MyCole Pruitt | Ξ | 6-2 | 258 | 23 | 8 | Southern Illinois | | ÷ |
| 49 Olawale, Jamize FB/RB | 81 | Mychal Rivera | Ξŀ | 6-3 0 | 245 | 25 | mι | Tennessee | 84 | Cordarrelle Patterson | _ | 6-2 | 220 | 24 | ŝ | Tennessee | | Robinson, Edmond LB |
| 72 Penn, DonaldT | 80 | Lee Smith | ≝ ¦ | م-0 | 207 2020 | 77 | лı | Marshall | 85 | Rhett Ellison | Ë | 6-5 | 250 | 27 | 4 S | Southern California | 96 Rob | Robison, BrianDE |
| В | 00 0 | Clive Waltord | Ξ | 6-4 | 250 | 24 | <u>د</u> م | Miami (Fla.) | 86 | Chase Ford | ΠE | 9-9 | 265 | 25 | | Miami | 82 Rud | Rudolph, Kyle TE |
| Rivera. MychalTE | 68 | Amari Cooper | WR H | 6-1 0 | 210 | 21 | x (| Alabama | 92 | Tom Johnson | DT | 6-3 | 288 | 31 | 2 SOI | Southern Mississippi | 34 Send | Sendejo, AndrewS |
| Roherts Seth W/R | 06 | | = 1 | 7-0 0 | 330 | 20 | 0 0 | lennessee | 94 | Justin Irattou | DE 1 | 6-4 0 | 258 | 17 | 4 (| Florida | 74 Shet | |
| Smith Aldon IB | 92 | Stacy INICHEE | 2 | ο Γ | 310 | ۲7 ۲7 | 'nς | | 95 | Scott Crichton | DE | 6-3 0 | 273 | 24 | 7 0 | Oregon State | | Sherels Marcus |
| | 0,0 | | 32 | n r | 740 | 7 r | 'nr | | 96 | Brian Kobison | L E | 6-9 5-0 | 259 | 32 | ית | iexas | | |
| | ם ח ס ת | Denico Autry | 22 | | 0/7 | 05 | | albic iddississiivi | 76 | Everson Griffen | H L | 5-0 7-0 | 2/3 | 17 | λ οι | Southern California | | |
| Smith, MalcolmLB | 700 | INIARIO EQWARDS Jr. | 2 5 | ο ο ν | 720 | 71 | Ľι | FIORIDA State | л Х С | Linval Joseph | L L | 6-4 1 | 329 | 71 | ە م | East Carolina | | |
| Streater, Rod WR | עע | SIIIIII, AIUUI | 9 | D-4 | C07 | 07 | n | INISSOUL | 99 | Danielle Hunter | LE | 0-D | 767 | 71 | ¥ | LSU | | Ν |
| | | | | RONU | PRONUNCIATION | NO | | | L | | | RONU | PRONUNCIATION | NO | | | | |
| 31 Thorpe, NeikoCB | l arry Asante | | N-tav Rov H | alu Ir | | hih-lool | amize Olawa | le iuh-MAZE oh-lah-WALL-ee | Matt Asiata | | h-ta Tavlor H | Pinicke | aid | h-na-KFV Ai | ndrew Sendeio | | 59 Trus | Trusnik, Jason LB |
| 54 Toomer, KoreyLB | Denico Autry | Autry duh-KNEE-co Sebastian Janikowski | EE-co Sebas | tian Janikow: | ski jan-ah | jan-ah-COW-skee | Mychal River | OW-skee Mychal Rivera MIKE-uhl | Joe Be | | BUR-jur Danielle Hunter | Danielle Hunter | | Duh-neal Je | Duh-neal Jeremiah Sirles | rhymes with "pearls" | - | |
| 88 Walford, CliveTE | Khalif B | | n-LEEF Benso | mack n Mayowa | - | may-OH-uh | Marcus Wet | b iuh-MAR-cuss | Scott C | | 1-ton Linval J 1-ON Zac Keri | n sepn | | CARE-in Ju | Aarcus snerels ustin Trattou | | - | Walsh, BlairK |
| 76 Webb, J'MarcusG/T | Jon Feli | | ah-no Latavi | us Murray | lah- | -TAY-vee-us | | | Anton | Antone Exum Jr. an-TC | an-TONE Cordarr | Cordarrelle Pattersor | 8 | DARE-ul | ason Trusnik | | 58 Wat | Watts, Brandon LB |
| 90 Williams, DanDT | | | | | | | | | Brand | | | nosiac | × | KUB-an-sin | | | 26 Way | Waynes, TraeCB |
| | | | | | | | | | | | | | | | | | 17 Wrig | Wright, Jarius WR |
| l | | | | | | | | | | | | | | | | | - 1 11 | |
| • | AA | OAKLAND RAIDERS COACHING STAFF | S CO | ACHI | S JN | TAFF | | | | | MINNESOTA | VESO | V AT | NIXI | 00 SQ | VIKINGS COACHING SI | STAFF | |
| Jack Del Rio (Head Coach) Bill Musgrave (offensive coordinator), Ken Nort | rton, Jr. | (defensive coordinator), Bra | ad Seelv (sp | ecial teams | coordinator | .). Sam Anno |) (defensive | | Georg | Mike Zimmer (Head Coach) George Edwards (defensive coordin | ator), Mike P | riefer (spec | ial teams coo | ordinator), N | Jorv Turner (of | fensive coordinator). Jeff D | avidson (offens | sive line). Rvan Ficken (assistant |
| (quarterbacks), Darryl Eto (assistant strength and conditioning), Jethro Franklin (d Nick Holz (quality control - offense). Bobby Johnson (tight e nds). Kevin Kijowski | d conditi | oning), Jethro Franklin (defensive ht ends). Kevin Kiiowski (strength | efensive line), Jo (strength and co | e Gomes (he inditioning a | e line), Joe Gomes (head strength and conditioning), Tim Holt (assists ath and conditioning assistant). Wes Miller (strength and conditioni | th and condition Wes Miller (str | ning), Tim H ength and c | im Holt (assistant offensive line), and conditioning assistant). Rob | speci: Hurd (| il teams), Hank Fraley (assist assistant strength & condition | ant offensive ning coach). | line), Jona Andrew Jan | than Ganno ocko (qualit: | n (assistant / control - of | defensive bac ffense), Chaz N | ks), Jerry Gray (defensive l Mahle (assistant stength & | oacks), Jeff Hov conditioning co | special teams). Hank Fraley (assistant offensive line), Jonathan Gannon (assistant defensive backs), Jerry Gray (defensive backs), Jeff Howard (defensive assistant), Jeff Hurd (assistant stremeth & conditioning coach), Andrew Janocko (uuality control - offense). Chaz Mahle (assistant steneth & conditioning coach). Fuan Marcus Istremeth & |
| Moore (wide receivers), Bernie Parmalee (runnir | ing back | s), Jake Peetz (senior offensiv | ve assistant), | assistant), Marcus Robertson (d | bertson (defe | (defensive backs), |), Tracy Smit | ° ± ° | condi | ioning coach), Andre Patters | on (defensive | line), Drev | v Petzing (of | fensive assis | stant), Robert | Rodriguez (assistant defens | ive line), Kevin | i Stefanski (tight ends), George |
| Travis Smith (quality control - detense), Sal Sunseri (linebackers), Mike Tree (offensive line), Brent Vieselmeyer (assistant linebackers), Rod Woodson (assistant | eri (lineu | ackers), Mike Lice (offensive i | line), brent v | ieselmeyer l | assistant link | ebackers), nu | nd wooasun | assistant defensive backs). | Stew | irt (wide receivers), scoti iuri | ner (quarter. | acks), kiruy | Wilson (rur | ning backs), | . Adam zimnie | r (linebackers). | | |
| | | | | | | | | | | | | | | | | | | |

REGULAR SEASON - WEEK 10, GAME 9 National Football League Game Summary

NFL Copyright © 2015 by The National Football League. All rights reserved. This summary and play-by-play is for the express purpose of assisting media in their coverage of the game; any other use of this material is prohibited without the written permission of the National Football League. Updated: 11/16/2015

| | iday, 11/1 | 15/2015 | | I | Minnesota Vikings | | | aiders | | S | tart Tim | ie: 4:05 | PM PST |
|--|---|--|--|---|---|---|--|--|--|--|--|--|--|
| | | | | | at O.co Colise | | | | | | | | |
| <u> </u> | | | | | Game Day | Weather — | | | | | | | |
| Game We | | nny Turf: Grass | | | | | | Temp: 62 | ° F (16.7° C) Hum Out | | | wind: w er: Partly | • |
| nayed of | | | | | | | | | Out | | weath | | Cloudy |
| | | | | | | cials ——— | | | | | | | |
| | | Corrente, T | | | Umpire: Ferre | , , , | | Н | ead Linesman: Ha | | | | |
| | • | Longson, B | ., | | Side Judge: Wash | • | (7) | | Field Judge: Ho | orton, | Buddy | (82) | |
| Bac | k Judge: | Wilson, Gre | egory (119) | | Replay Official: Slavir | n, Howard () | | | | | | | |
| | | | | | Line | eups ——— | | | | | | | |
| | | м | innesota Vikings | | | | | 0 | akland Raiders | | | | |
| | Off | ense | - | | Defense | | | Offense | | | Defe | ense | |
| WR | 14 S.Di | ggs | LE | 96 | B.Robison | WR | 15 | M.Crabtree | D | E 9 | 7 M.Ed | wards | |
| LT | 75 M.Ka | alil | DT | 92 | T.Johnson | LT | 72 | D.Penn | D | Т9 | 0 D.Wi | lliams | |
| LG | 63 B.Fu | ISCO | NT | 98 | L.Joseph | LG | 66 | G.Jackson | N | T 7 | 8 J.Ellis | 5 | |
| С | 61 J.Be | rger | RE | 97 | E.Griffen | C | 70 | T.Bergstrom | D | E 5 | 2 K.Ma | ck | |
| RG | 79 M.H | arris | MLB | 52 | C.Greenway | RG | 76 | J.Webb | OL | В 9 | 9 A.Sm | ith | |
| RT | 68 T.Cl | emmings | SLB | 55 | A.Barr | RT | 77 | A.Howard | ML | B 5 | 0 C.Lot | ton | |
| TE | 82 K.Rı | udolph | LCB | 23 | T.Newman | TE | 86 | L.Smith | OL | B 5 | 3 M.Sn | nith | |
| TE | 83 M.Pi | ruitt | RCB | 29 | X.Rhodes | WR | 89 | A.Cooper | С | B 2 | 5 D.Ha | yden | |
| WR | 11 M.W | /allace | CB | 24 | C.Munnerlyn | QB | 4 | D.Carr | С | B 3 | 8 T.Ca | rrie | |
| QB | 5 T.Br | idgewater | SS | 34 | A.Sendejo | RB | 28 | L.Murray | | S 2 | 4 C.Wo | odson | |
| HB | 28 A.Pe | eterson | FS | 22 | H.Smith | WR | 18 | A.Holmes | | S 2 | 0 N.All | en | |
| | | | | | | | | | | | | | |
| | | | a 1 | | | | | | | | | | |
| | | | - Substitutions — n, WR 17 J.Wright, F | P 18 | J.Locke, WR 19 | P 7 M.King, | WR 1 | 0 S.Roberts, K | Substitutions – | RB 2 | 2 T.Jon | es, S 27 | T.Mays, |
| A.Thielen, S 36 R.Bla E.Robinso | , CB 26 T. anton, RB on, LB 58 Patterson | Waynes, RE 44 M.Asiata B.Watts, OL , TE 85 R.EI | n, WR 17 J.Wright, F 3 31 J.McKinnon, S a, LS 47 K.McDermo B 59 J.Trusnik, DT lison, DE 95 S.Crich | P 18 32 A ott, F 73 S ton, | J.Locke, WR 19 .Exum, CB 35 M.Sherels, B 48 Z.Line, LB 51 .Floyd, T 74 A.Shepherd, DE 99 D.Hunter | P 7 M.King, CB 29 D.Am M.Reece, FE L.Alexander, M.Rivera, TE | WR 1 ersor 3-RB , LB 5 5 88 9 | 10 S.Roberts, k n, CB 31 N.Tho 49 J.Olawale, l 57 R.Armstrong C.Walford, DT | (11 S.Janikowski, Jorpe, CB 39 K.McGi LB 51 B.Heeney, LI J, LS 59 J.Condo, 7 92 S.McGee, DE 9 | RB 2 II, S 4 3 54 F-G 6 5 B.M | 2 T.Jon 42 L.Asa K.Toom 9 K.Bar 1ayowa, | es, S 27 ante, FB er, LB 50 nes, TE DL 96 E | T.Mays, 45 6 81 D.Autry |
| A.Thielen, S 36 R.Bla E.Robinso WR 84 C.I | , CB 26 T. anton, RB on, LB 58 Patterson | Waynes, RE 44 M.Asiata B.Watts, OL , TE 85 R.El | n, WR 17 J.Wright, F 3 31 J.McKinnon, S a, LS 47 K.McDermo B 59 J.Trusnik, DT lison, DE 95 S.Crich | P 18 32 A ott, F 73 S ton, | J.Locke, WR 19 .Exum, CB 35 M.Sherels, B 48 Z.Line, LB 51 .Floyd, T 74 A.Shepherd, | P 7 M.King, CB 29 D.Am M.Reece, FE L.Alexander, M.Rivera, Tf | WR 1 ersor 3-RB , LB 5 5 88 0 | 0 S.Roberts, k n, CB 31 N.Tho 49 J.Olawale, l 57 R.Armstrong C.Walford, DT | (11 S.Janikowski, prpe, CB 39 K.McGi .B 51 B.Heeney, Li g, LS 59 J.Condo, T 92 S.McGee, DE 9 • Did Not Play — | RB 2 II, S 4 3 54 F-G 6 5 B.M | 2 T.Jon 42 L.Asa K.Toom 9 K.Bar 1ayowa, | es, S 27 ante, FB er, LB 50 nes, TE DL 96 E | T.Mays, 45 6 81 D.Autry |
| A.Thielen, S 36 R.Bla E.Robinso | , CB 26 T. anton, RB on, LB 58 Patterson | Waynes, RE 44 M.Asiata B.Watts, OL , TE 85 R.El | n, WR 17 J.Wright, F 3 31 J.McKinnon, S a, LS 47 K.McDermo B 59 J.Trusnik, DT lison, DE 95 S.Crich | 2 18 32 A ott, F 73 S ton, | J.Locke, WR 19 .Exum, CB 35 M.Sherels, B 48 Z.Line, LB 51 .Floyd, T 74 A.Shepherd, DE 99 D.Hunter | P 7 M.King, CB 29 D.Am M.Reece, FE L.Alexander, M.Rivera, Tf QB 14 M.Mc | WR 1 ersor 3-RB , LB 5 5 88 (Gloin | 0 S.Roberts, k n, CB 31 N.Tho 49 J.Olawale, l 57 R.Armstrong C.Walford, DT , G-C 68 J.Feli | (11 S.Janikowski, Jorpe, CB 39 K.McGi LB 51 B.Heeney, LI g, LS 59 J.Condo, T 92 S.McGee, DE 93 Did Not Play — ciano | RB 2 II, S 4 3 54 I ⁻ G 6 5 B.M | 2 T.Jon 42 L.Asa K.Toom 9 K.Bar 1ayowa, | es, S 27 ante, FB er, LB 56 nes, TE DL 96 E | T.Mays, 45 6 81 D.Autry |
| A.Thielen, S 36 R.Bla E.Robinso WR 84 C.I | , CB 26 T. anton, RB on, LB 58 Patterson | Waynes, RE 44 M.Asiata B.Watts, OL , TE 85 R.El | n, WR 17 J.Wright, F 3 31 J.McKinnon, S a, LS 47 K.McDermo B 59 J.Trusnik, DT lison, DE 95 S.Crich | 2 18 32 A ott, F 73 S ton, | J.Locke, WR 19 .Exum, CB 35 M.Sherels, B 48 Z.Line, LB 51 .Floyd, T 74 A.Shepherd, DE 99 D.Hunter | P 7 M.King, CB 29 D.Am M.Reece, FE L.Alexander, M.Rivera, Tf QB 14 M.Mc | WR 1 ersor 3-RB , LB 5 5 88 (Gloin | 0 S.Roberts, k n, CB 31 N.Tho 49 J.Olawale, l 57 R.Armstrong C.Walford, DT , G-C 68 J.Feli | (11 S.Janikowski, Jorpe, CB 39 K.McGi LB 51 B.Heeney, LI g, LS 59 J.Condo, T 92 S.McGee, DE 93 Did Not Play — ciano | RB 2 II, S 4 3 54 I ⁻ G 6 5 B.M | 2 T.Jon 42 L.Asa K.Toom 9 K.Bar 1ayowa, | es, S 27 ante, FB er, LB 56 nes, TE DL 96 E | T.Mays, 45 6 81 D.Autry |
| A.Thielen, S 36 R.Bla E.Robinso WR 84 C.I QB 13 S.H QB 6 T.He | , CB 26 T. anton, RB nn, LB 58 Patterson Hill, G 67 2 einicke, C | Waynes, RE 44 M.Asiata B.Watts, OL , TE 85 R.El Z.Kerin | n, WR 17 J.Wright, F 3 31 J.McKinnon, S a, LS 47 K.McDermo B 59 J.Trusnik, DT lison, DE 95 S.Crich - Did Not Play — - Not Active — nson, LB 54 E.Kendr | 2 18 32 A ott, F 73 S ton, | J.Locke, WR 19 .Exum, CB 35 M.Sherels, B 48 Z.Line, LB 51 .Floyd, T 74 A.Shepherd, DE 99 D.Hunter | P 7 M.King, CB 29 D.Am M.Reece, FE L.Alexander, M.Rivera, TE QB 14 M.Mc CB 21 D.Mcl | WR 1 ersor 3-RB 4 , LB 5 = 88 0 Gloin | l0 S.Roberts, k n, CB 31 N.Tho 49 J.Olawale, l 57 R.Armstrong C.Walford, DT , G-C 68 J.Feli ld, RB 26 R.He | (11 S.Janikowski, Irpe, CB 39 K.McGi B 51 B.Heeney, LI J, LS 59 J.Condo, T 92 S.McGee, DE 9 Did Not Play — ciano Not Active — | RB 2 II, S 4 3 54 I-G 6 5 B.M | 2 T.Jon 42 L.Asa K.Toom 9 K.Bar layowa, | es, S 27 ante, FB Jer, LB 50 nes, TE DL 96 D | T.Mays, 45 6 81 D.Autry |
| A.Thielen, S 36 R.Bla E.Robinso WR 84 C.I QB 13 S.H QB 6 T.He | , CB 26 T. anton, RB nn, LB 58 Patterson Hill, G 67 Z einicke, C | Waynes, RE 44 M.Asiata B.Watts, OL , TE 85 R.El Z.Kerin B 21 J.Robir | n, WR 17 J.Wright, F 3 31 J.McKinnon, S a, LS 47 K.McDermo B 59 J.Trusnik, DT lison, DE 95 S.Crich - Did Not Play — - Not Active — nson, LB 54 E.Kendr | 2 18 32 A ott, F 73 S ton, | J.Locke, WR 19 .Exum, CB 35 M.Sherels, B 48 Z.Line, LB 51 .Floyd, T 74 A.Shepherd, DE 99 D.Hunter | P 7 M.King, CB 29 D.Am M.Reece, FE L.Alexander, M.Rivera, Tf QB 14 M.Mc CB 21 D.McI M.McCants, | WR 1 ersor 3-RB 4 , LB 5 5 88 0 Gloin Oona WR 8 | l0 S.Roberts, k n, CB 31 N.Tho 49 J.Olawale, l 57 R.Armstrong C.Walford, DT , G-C 68 J.Feli d, RB 26 R.He 30 R.Streater, | (11 S.Janikowski, prpe, CB 39 K.McGi LB 51 B.Heeney, LI g, LS 59 J.Condo, 1 92 S.McGee, DE 9 Did Not Play — ciano Not Active — lu, LB 58 N.Ball, C | RB 2 II, S 4 3 54 I-G 6 5 B.M | 2 T.Jon 42 L.Asa K.Toom 9 K.Bar layowa, | es, S 27 ante, FB Jer, LB 50 nes, TE DL 96 D | T.Mays, 45 6 81 D.Autry |
| A.Thielen, S 36 R.Bla E.Robinso WR 84 C.I QB 13 S.H QB 6 T.He | , CB 26 T. anton, RB nn, LB 58 Patterson Hill, G 67 Z einicke, C | Waynes, RE 44 M.Asiata B.Watts, OL , TE 85 R.El Z.Kerin B 21 J.Robir | n, WR 17 J.Wright, F 3 31 J.McKinnon, S a, LS 47 K.McDermo B 59 J.Trusnik, DT lison, DE 95 S.Crich - Did Not Play — - Not Active — nson, LB 54 E.Kendr rattou | 2 18 32 A ott, F 73 S ton, | J.Locke, WR 19 .Exum, CB 35 M.Sherels, B 48 Z.Line, LB 51 .Floyd, T 74 A.Shepherd, DE 99 D.Hunter | P 7 M.King, CB 29 D.Am M.Reece, FE L.Alexander, M.Rivera, Tf QB 14 M.Mc CB 21 D.McI M.McCants, | WR 1 ersor 3-RB 4 , LB 5 5 88 0 Gloin Oona WR 8 | l0 S.Roberts, k n, CB 31 N.Tho 49 J.Olawale, l 57 R.Armstrong C.Walford, DT , G-C 68 J.Feli d, RB 26 R.He 30 R.Streater, | (11 S.Janikowski, prpe, CB 39 K.McGi LB 51 B.Heeney, LI g, LS 59 J.Condo, 1 92 S.McGee, DE 9 Did Not Play — ciano Not Active — lu, LB 58 N.Ball, C | RB 2 II, S 4 3 54 I-G 6 5 B.M | 2 T.Jon 42 L.Asa K.Toom 9 K.Bar layowa, | es, S 27 ante, FB Jer, LB 50 nes, TE DL 96 D | T.Mays, 45 6 81 D.Autry |
| A.Thielen, S 36 R.Bla E.Robinso WR 84 C.I QB 13 S.F QB 6 T.He K.Ellis, T | , CB 26 T. anton, RB nn, LB 58 Patterson Hill, G 67 Z einicke, C | Waynes, RE 44 M.Asiata B.Watts, OL , TE 85 R.El Z.Kerin B 21 J.Robir | n, WR 17 J.Wright, F 3 31 J.McKinnon, S a, LS 47 K.McDermo B 59 J.Trusnik, DT lison, DE 95 S.Crich - Did Not Play — - Not Active — nson, LB 54 E.Kendr rattou | 2 18 32 A ott, F 73 S ton, | J.Locke, WR 19 .Exum, CB 35 M.Sherels, B 48 Z.Line, LB 51 .Floyd, T 74 A.Shepherd, DE 99 D.Hunter . C 62 N.Easton, DT 72 Field Goals (ma | P 7 M.King, CB 29 D.Am M.Reece, FE L.Alexander, M.Rivera, Tf QB 14 M.Mc CB 21 D.McI M.McCants, de () & miss | WR 1 ersor 3-RB 4 , LB 5 5 88 0 Gloin Oona WR 8 | l0 S.Roberts, k n, CB 31 N.Tho 49 J.Olawale, l 57 R.Armstrong C.Walford, DT , G-C 68 J.Feli d, RB 26 R.He 30 R.Streater, | (11 S.Janikowski, rpe, CB 39 K.McGi B 51 B.Heeney, LI g, LS 59 J.Condo, T 92 S.McGee, DE 92 Did Not Play — ciano Not Active — Iu, LB 58 N.Ball, C TE 82 G.Holmes | RB 2 II, S 4 3 54 I-G 6 5 B.M | 2 T.Jon 42 L.Asa K.Toom 9 K.Bar 9 K.Bar layowa, | es, S 27 ante, FB er, LB 50 nes, TE DL 96 E | T.Mays, 45 6 81 D.Autry 3 |
| A.Thielen, S 36 R.Bla E.Robinso WR 84 C.I QB 13 S.F QB 6 T.He K.Ellis, T 5 B.Walsh | , CB 26 T. anton, RB nn, LB 58 Patterson Hill, G 67 Z einicke, C | Waynes, RE 44 M.Asiata B.Watts, OL , TE 85 R.El Z.Kerin B 21 J.Robir S, DE 94 J.Tr | n, WR 17 J.Wright, F 3 31 J.McKinnon, S 3 a, LS 47 K.McDermo B 59 J.Trusnik, DT 3 lison, DE 95 S.Crich - Did Not Play — - Not Active — nson, LB 54 E.Kendr rattou (20) (38) | 2 18 32 A ott, F 73 S ton, | J.Locke, WR 19 .Exum, CB 35 M.Sherels, B 48 Z.Line, LB 51 .Floyd, T 74 A.Shepherd, DE 99 D.Hunter . C 62 N.Easton, DT 72 Field Goals (ma | P 7 M.King, CB 29 D.Am M.Reece, FE L.Alexander, M.Rivera, TE QB 14 M.Mc CB 21 D.McI M.McCants, de () & miss | WR 1 ersor 3-RB 4 , LB 5 5 88 0 Gloin Oona WR 8 | l0 S.Roberts, K n, CB 31 N.Tho 49 J.Olawale, I 7 R.Armstrong C.Walford, DT , G-C 68 J.Feli d, RB 26 R.He 30 R.Streater, 20 2 | (11 S.Janikowski, IF 7. In the series of t | RB 2 II, S 4 3 54 I-G 6 5 B.M | 2 T.Jon 42 L.Asa K.Toom 9 K.Bar 9 K.Bar layowa, | es, S 27 ante, FB er, LB 50 nes, TE 2 . DL 96 E | T.Mays, 45 6 81 D.Autry 3 3 Total |
| A.Thielen, S 36 R.Bla E.Robinso WR 84 C.I QB 13 S.F QB 6 T.He K.Ellis, T 7 B.Walsh VISITOR: | , CB 26 T. anton, RB nn, LB 58 Patterson Hill, G 67 Z einicke, C | Waynes, RE 44 M.Asiata B.Watts, OL , TE 85 R.El Z.Kerin B 21 J.Robir S, DE 94 J.Tr Minnesota | n, WR 17 J.Wright, F 3 31 J.McKinnon, S 3 a, LS 47 K.McDermo B 59 J.Trusnik, DT lison, DE 95 S.Crich - Did Not Play — - Not Active — nson, LB 54 E.Kendr rattou (20) (38) | 2 18 32 A ott, F 73 S ton, | J.Locke, WR 19 .Exum, CB 35 M.Sherels, B 48 Z.Line, LB 51 .Floyd, T 74 A.Shepherd, DE 99 D.Hunter . C 62 N.Easton, DT 72 Field Goals (ma | P 7 M.King, CB 29 D.Am M.Reece, FE L.Alexander, M.Rivera, Tf QB 14 M.Mc CB 21 D.McI M.McCants, de () & miss | WR 1 ersor 3-RB 4 , LB 5 5 88 0 Gloin Oona WR 8 | l0 S.Roberts, k n, CB 31 N.Tho 49 J.Olawale, l 57 R.Armstrong C.Walford, DT , G-C 68 J.Feli d, RB 26 R.He 30 R.Streater, | (11 S.Janikowski, rrpe, CB 39 K.McGi B 51 B.Heeney, LI g, LS 59 J.Condo, T 92 S.McGee, DE 92 Did Not Play — ciano Not Active — Iu, LB 58 N.Ball, C TE 82 G.Holmes | RB 2 II, S 4 3 54 I-G 6 5 B.M | 2 T.Jon 42 L.Asa K.Toom 9 K.Bar 9 K.Bar layowa, | es, S 27 ante, FB er, LB 50 nes, TE DL 96 E | T.Mays, 45 6 81 D.Autry 3 |
| A.Thielen, S 36 R.Bla E.Robinso WR 84 C.I QB 13 S.F QB 6 T.He K.Ellis, T | , CB 26 T. anton, RB nn, LB 58 Patterson Hill, G 67 Z einicke, C | Waynes, RE 44 M.Asiata B.Watts, OL , TE 85 R.El Z.Kerin B 21 J.Robir S, DE 94 J.Tr | n, WR 17 J.Wright, F 3 31 J.McKinnon, S 3 a, LS 47 K.McDermo B 59 J.Trusnik, DT lison, DE 95 S.Crich - Did Not Play — - Not Active — nson, LB 54 E.Kendr rattou (20) (38) | 2 18 32 A ott, F 73 S ton, | J.Locke, WR 19 .Exum, CB 35 M.Sherels, B 48 Z.Line, LB 51 .Floyd, T 74 A.Shepherd, DE 99 D.Hunter . C 62 N.Easton, DT 72 Field Goals (ma WR 39B (34) | P 7 M.King, CB 29 D.Am M.Reece, FE L.Alexander, M.Rivera, Tf QB 14 M.Mc CB 21 D.McI M.McCants, ide () & miss 1 10 0 | WR 1 ersor 3-RB 4 , LB 5 5 88 0 Gloin Oona WR 8 | L0 S.Roberts, K n, CB 31 N.Tho 49 J.Olawale, I 7 R.Armstrong C.Walford, DT , G-C 68 J.Feli Id, RB 26 R.He 30 R.Streater, 2 10 | (11 S.Janikowski, rrpe, CB 39 K.McGi B 51 B.Heeney, LI g, LS 59 J.Condo, T 92 S.McGee, DE 92 Did Not Play — ciano Not Active — lu, LB 58 N.Ball, C TE 82 G.Holmes 3 4 0 10 | RB 2 II, S 4 3 54 I-G 6 5 B.M | 2 T.Jon 42 L.Asa K.Toom 9 K.Bar 9 K.Bar layowa, | es, S 27 ante, FB ier, LB 50 nes, TE 1 . DL 96 E n, T-G 7 DT 0 | T.Mays, 45 6 81 D.Autry 3 3 Total 30 |
| A.Thielen, S 36 R.Bla E.Robinso WR 84 C.I QB 13 S.F QB 6 T.He K.Ellis, T 7 B.Walsh VISITOR: HOME: | , CB 26 T. anton, RB on, LB 58 Patterson Hill, G 67 einicke, C 78 J.Sirles | Waynes, RE 44 M.Asiata B.Watts, OL , TE 85 R.El Z.Kerin B 21 J.Robir 5, DE 94 J.Ti Minnesota ¹ Oakland Ra | n, WR 17 J.Wright, F 3 31 J.McKinnon, S 3 a, LS 47 K.McDermo B 59 J.Trusnik, DT 3 lison, DE 95 S.Crich - Did Not Play — - Not Active — nson, LB 54 E.Kendr rattou (20) (38) Vikings niders | 2 18 32 A btt, F 73 S ton, icks, | J.Locke, WR 19 Exum, CB 35 M.Sherels, B 48 Z.Line, LB 51 .Floyd, T 74 A.Shepherd, DE 99 D.Hunter . C 62 N.Easton, DT 72 Field Goals (ma WR 39B (34) Scorin | P 7 M.King, CB 29 D.Am M.Reece, FE L.Alexander, M.Rivera, TF QB 14 M.Mc CB 21 D.Mcl M.McCants, de () & miss 1 10 0 | WR 1 ersor 3-RB 4 , LB 5 5 88 0 Gloin Oona WR 8 | L0 S.Roberts, K n, CB 31 N.Tho 49 J.Olawale, I 7 R.Armstrong C.Walford, DT , G-C 68 J.Feli Id, RB 26 R.He 30 R.Streater, 2 10 | (11 S.Janikowski, rrpe, CB 39 K.McGi B 51 B.Heeney, LI g, LS 59 J.Condo, T 92 S.McGee, DE 92 Did Not Play — ciano Not Active — lu, LB 58 N.Ball, C TE 82 G.Holmes 3 4 0 10 | RB 2 II, S 4 3 54 I-G 6 5 B.M | 2 T.Jon 42 L.Asi K.Toom 9 K.Bar layowa, | es, S 27 ante, FB ler, LB 50 nes, TE , DL 96 E n, T-G 7:)T 0 0 | T.Mays, 45 6 81 D.Autry 3 3 Total 30 14 |
| A.Thielen, S 36 R.Bla E.Robinso WR 84 C.I QB 13 S.H QB 6 T.He K.Ellis, T 7 B.Walsh VISITOR: HOME: | , CB 26 T. anton, RB nn, LB 58 Patterson Hill, G 67 Z einicke, C | Waynes, RE 44 M.Asiata B.Watts, OL , TE 85 R.El Z.Kerin B 21 J.Robir B 21 J.Robir Gakland Ra Oakland Ra | n, WR 17 J.Wright, F 3 31 J.McKinnon, S 3 a, LS 47 K.McDermo B 59 J.Trusnik, DT 3 lison, DE 95 S.Crich - Did Not Play — - Not Active — nson, LB 54 E.Kendr rattou (20) (38) Vikings aiders | 2 18 32 A btt, F 73 S ton, itcks,) 53\) 53\ | J.Locke, WR 19 Exum, CB 35 M.Sherels, B 48 Z.Line, LB 51 .Floyd, T 74 A.Shepherd, DE 99 D.Hunter C 62 N.Easton, DT 72 Field Goals (ma WR 39B (34) Scorin xtra Point) (Drive Info | P 7 M.King, CB 29 D.Am M.Reece, FE L.Alexander, M.Rivera, Tf QB 14 M.Mc CB 21 D.McI M.McCants, de () & miss 1 10 0 ng Plays | WR 1 ersor 3-RB 4 , LB 5 E 88 0 Gloin Dona WR 8 ed) - | l0 S.Roberts, k n, CB 31 N.Tho 49 J.Olawale, l 57 R.Armstrong C.Walford, DT , G-C 68 J.Feli Id, RB 26 R.He 30 R.Streater, 2 10 14 | (11 S.Janikowski, rrpe, CB 39 K.McGi B 51 B.Heeney, LI g, LS 59 J.Condo, T 92 S.McGee, DE 92 Did Not Play — ciano Not Active — lu, LB 58 N.Ball, C TE 82 G.Holmes 3 4 0 10 | RB 2 II, S 4 3 54 I-G 6 5 B.M | 2 T.Jon 42 L.Asa K.Toom 9 K.Bar layowa, | es, S 27 ante, FB er, LB 50 nes, TE 5 . DL 96 E n, T-G 7. DT 0 0 Visitor | T.Mays, 45 6 81 D.Autry 3 3 Total 30 14 |
| A.Thielen, S 36 R.Bla E.Robinso WR 84 C.I QB 13 S.F QB 6 T.He K.Ellis, T 7 B.Walsh VISITOR: HOME: Feam /ikings | , CB 26 T. anton, RB on, LB 58 Patterson Hill, G 67 2 einicke, Cl 78 J.Sirles Qtr 1 | Waynes, RE 44 M.Asiata B.Watts, OL , TE 85 R.El Z.Kerin B 21 J.Robir B 21 J.Robir S, DE 94 J.Tr Minnesota V Oakland Ra Oakland Ra 10:59 | n, WR 17 J.Wright, F 3 31 J.McKinnon, S 3 a, LS 47 K.McDermo B 59 J.Trusnik, DT 3 lison, DE 95 S.Crich - Did Not Play — - Not Active — nson, LB 54 E.Kendr rattou (20) (38) Vikings aiders Play Descriptior R.Ellison 11 yd. pa | 2 18 32 A bitt, F 73 S ton, | J.Locke, WR 19 Exum, CB 35 M.Sherels, B 48 Z.Line, LB 51 .Floyd, T 74 A.Shepherd, DE 99 D.Hunter . C 62 N.Easton, DT 72 | P 7 M.King, CB 29 D.Am M.Reece, FE L.Alexander, M.Rivera, Tf QB 14 M.Mc CB 21 D.McI M.McCants, de () & miss 1 10 0 ng Plays | WR 1 ersor 3-RB 4 , LB 5 E 88 0 Gloin Dona WR 8 ed) - | l0 S.Roberts, k n, CB 31 N.Tho 49 J.Olawale, l 57 R.Armstrong C.Walford, DT , G-C 68 J.Feli Id, RB 26 R.He 30 R.Streater, 2 10 14 | (11 S.Janikowski, rrpe, CB 39 K.McGi B 51 B.Heeney, LI g, LS 59 J.Condo, T 92 S.McGee, DE 92 Did Not Play — ciano Not Active — lu, LB 58 N.Ball, C TE 82 G.Holmes 3 4 0 10 | RB 2 II, S 4 3 54 I-G 6 5 B.M | 2 T.Jon 42 L.Asa K.Toom 9 K.Bar layowa, | es, S 27 ante, FB er, LB 50 nes, TE 5 . DL 96 E n, T-G 7: DT 0 0 Visitor 7 | T.Mays, 45 6 81 D.Autry 3 3 Total 30 14 Home |
| A.Thielen, S 36 R.Bla E.Robinso WR 84 C.I QB 13 S.F QB 6 T.He K.Ellis, T 7 B.Walsh VISITOR: HOME: Feam /ikings | , CB 26 T. anton, RB on, LB 58 Patterson Hill, G 67 Z einicke, C 78 J.Sirles Qtr 1 1 | Waynes, RE 44 M.Asiata B.Watts, OL , TE 85 R.El Z.Kerin B 21 J.Robir B 21 J.Robir B 21 J.Robir Gakland Ra Oakland Ra 10:59 1:32 | n, WR 17 J.Wright, F 3 31 J.McKinnon, S 3 a, LS 47 K.McDermo B 59 J.Trusnik, DT 3 lison, DE 95 S.Crich - Did Not Play — - Not Active — nson, LB 54 E.Kendr rattou (20) (38) Vikings niders Play Description R.Ellison 11 yd. pa B.Walsh 20 yd. Fie | 2 18 32 A bitt, F 73 S ton, | J.Locke, WR 19 Exum, CB 35 M.Sherels, B 48 Z.Line, LB 51 Floyd, T 74 A.Shepherd, DE 99 D.Hunter C 62 N.Easton, DT 72 Field Goals (ma WR 39B (34) Scorin ktra Point) (Drive Info rom T.Bridgewater (B.Wa Goal (6-39, 2:17) | P 7 M.King, CB 29 D.Am M.Reece, FE L.Alexander, M.Rivera, Tf QB 14 M.Mc CB 21 D.McI M.McCants, de () & miss 1 10 0 ng Plays | WR 1 ersor 3-RB 4 , LB 5 E 88 0 Gloin Dona WR 8 ed) - | l0 S.Roberts, k n, CB 31 N.Tho 49 J.Olawale, l 57 R.Armstrong C.Walford, DT , G-C 68 J.Feli Id, RB 26 R.He 30 R.Streater, 2 10 14 | (11 S.Janikowski, rrpe, CB 39 K.McGi B 51 B.Heeney, LI g, LS 59 J.Condo, T 92 S.McGee, DE 92 Did Not Play — ciano Not Active — lu, LB 58 N.Ball, C TE 82 G.Holmes 3 4 0 10 | RB 2 II, S 4 3 54 I-G 6 5 B.M | 2 T.Jon 42 L.Asa K.Toom 9 K.Bar layowa, | es, S 27 ante, FB er, LB 50 nes, TE : . DL 96 E n, T-G 7. DT 0 0 Visitor 7 10 | T.Mays 45 6 81 D.Autry 3 3 Total 30 14 Home |
| A. Thielen, S 36 R.Bla E. Robinso WR 84 C.I QB 13 S.F QB 6 T.He K.Ellis, T 7 B. Walsh VISITOR: HOME: Feam /ikings /ikings | , CB 26 T. anton, RB on, LB 58 Patterson Hill, G 67 J einicke, C 78 J.Sirles Qtr 1 1 2 | Waynes, RE 44 M.Asiata B.Watts, OL , TE 85 R.El Z.Kerin B 21 J.Robir S, DE 94 J.Tr Oakland Ra Oakland Ra 10:59 1:32 10:33 | n, WR 17 J.Wright, F 3 31 J.McKinnon, S 3 a, LS 47 K.McDermo B 59 J.Trusnik, DT 3 lison, DE 95 S.Crich - Did Not Play — - Not Active — nson, LB 54 E.Kendr rattou (20) (38) Vikings hiders Play Descriptior R.Ellison 11 yd. pa B.Walsh 20 yd. Fie B.Walsh 38 yd. Fie | 2 18 32 A bitt, F 73 S ton, | J.Locke, WR 19 .Exum, CB 35 M.Sherels, B 48 Z.Line, LB 51 .Floyd, T 74 A.Shepherd, DE 99 D.Hunter .C 62 N.Easton, DT 72 | P 7 M.King, CB 29 D.Am M.Reece, FE L.Alexander, M.Rivera, Tf QB 14 M.Mc CB 21 D.McI M.McCants, de () & miss 1 10 0 ng Plays) Ilsh kick) (8-80 | WR 1 ersor 3-RB 4 , LB 5 E 88 (Gloin Dona WR 8 ed) _ | 10 S.Roberts, K n, CB 31 N.Tho 49 J.Olawale, I 7 R.Armstrong C.Walford, DT , G-C 68 J.Feli Id, RB 26 R.He 30 R.Streater, 7 10 14 | (11 S.Janikowski, rrpe, CB 39 K.McGi B 51 B.Heeney, LI g, LS 59 J.Condo, T 92 S.McGee, DE 92 Did Not Play — ciano Not Active — lu, LB 58 N.Ball, C TE 82 G.Holmes 3 4 0 10 | RB 2 II, S 4 3 54 I-G 6 5 B.M | 2 T.Jon 42 L.Asa K.Toom 9 K.Bar layowa, | es, S 27 ante, FB er, LB 50 nes, TE 2 . DL 96 E n, T-G 7)T 0 0 Visitor 7 10 13 | T.Mays 45 6 81 D.Autry 3 3 Total 30 14 Home |
| A. Thielen, S 36 R.Bla E. Robinso WR 84 C.I QB 13 S.F QB 6 T.He K.Ellis, T 7 B. Walsh VISITOR: HOME: 'ikings /ikings Raiders | , CB 26 T. anton, RB on, LB 58 Patterson Hill, G 67 I einicke, C 78 J.Sirles Qtr 1 1 2 2 2 | Waynes, RE 44 M.Asiata B.Watts, OL , TE 85 R.El Z.Kerin B 21 J.Robir 5, DE 94 J.Ti Minnesota V Oakland Ra 10:59 1:32 10:33 5:54 | n, WR 17 J.Wright, F 3 31 J.McKinnon, S 3 a, LS 47 K.McDermo B 59 J.Trusnik, DT 3 lison, DE 95 S.Crich - Did Not Play — - Not Active — nson, LB 54 E.Kendr rattou (20) (38) Vikings niders Play Descriptior R.Ellison 11 yd. pa B.Walsh 20 yd. Fie B.Walsh 38 yd. Fie C.Walford 10 yd. p | 2 18 32 A tt, F 73 S ton, | J.Locke, WR 19 .Exum, CB 35 M.Sherels, B 48 Z.Line, LB 51 .Floyd, T 74 A.Shepherd, DE 99 D.Hunter . C 62 N.Easton, DT 72 Field Goals (ma WR 39B (34) Scorin ktra Point) (Drive Info rom T.Bridgewater (B.Wa Goal (6-39, 2:17) Goal (8-48, 4:19) from D.Carr (S.Janikowsl | P 7 M.King, CB 29 D.Am M.Reece, FE L.Alexander, M.Rivera, TF QB 14 M.Mc CB 21 D.Mcl M.McCants, de () & miss 1 10 0 mg Plays | WR 1 ersor 3-RB 4 , LB 5 E 88 0 Gloin Dona WR 8 eed) - | 10 S.Roberts, K h, CB 31 N.Tho 49 J.Olawale, I 7 R.Armstrong C.Walford, DT , G-C 68 J.Feli Id, RB 26 R.He 30 R.Streater, 2 10 14 1) | (11 S.Janikowski, rrpe, CB 39 K.McGi B 51 B.Heeney, LI g, LS 59 J.Condo, T 92 S.McGee, DE 92 Did Not Play — ciano Not Active — lu, LB 58 N.Ball, C TE 82 G.Holmes 3 4 0 10 | RB 2 II, S 4 3 54 I-G 6 5 B.M | 2 T.Jon 42 L.Asa K.Toom 9 K.Bar layowa, | es, S 27 ante, FB ler, LB 50 nes, TE 1 . DL 96 E n, T-G 7 DT 0 0 Visitor 7 10 13 13 | T.Mays 45 6 81 D.Autry 3 3 Total 30 14 Homo (0 0 |
| A.Thielen, S 36 R.Bla E.Robinso WR 84 C.I QB 13 S.H QB 6 T.He K.Ellis, T 7 B.Walsh VISITOR: HOME: HOME: /ikings /ikings Raiders Raiders | , CB 26 T. anton, RB on, LB 58 Patterson Hill, G 67 : einicke, C 78 J.Sirles Qtr 1 1 2 2 2 2 2 | Waynes, RE 44 M.Asiata B.Watts, OL , TE 85 R.El Z.Kerin B 21 J.Robir B 21 J.Robir B 21 J.Robir Gakland Ra Oakland Ra 10:59 1:32 10:33 5:54 1:52 | n, WR 17 J.Wright, F 3 31 J.McKinnon, S 3 a, LS 47 K.McDermo B 59 J.Trusnik, DT 3 lison, DE 95 S.Crich - Did Not Play — - Not Active — nson, LB 54 E.Kendr rattou (20) (38) Vikings hiders Play Descriptior R.Ellison 11 yd. pa B.Walsh 20 yd. Fie G.Walford 10 yd. pi A.Holmes 34 yd. p | 2 18 32 A 515 A 51 | J.Locke, WR 19 .Exum, CB 35 M.Sherels, B 48 Z.Line, LB 51 .Floyd, T 74 A.Shepherd, DE 99 D.Hunter . C 62 N.Easton, DT 72 Field Goals (ma WR 39B (34) Scorin ktra Point) (Drive Info rom T.Bridgewater (B.Wa Goal (6-39, 2:17) Goal (8-48, 4:19) from D.Carr (S.Janikowsk from D.Carr (S.Janikowsk | P 7 M.King, CB 29 D.Am M.Reece, FE L.Alexander, M.Rivera, Tf QB 14 M.Mc CB 21 D.Mcl M.McCants, ode () & miss 1 10 0 g Plays) ilsh kick) (8-80 ki kick) (9-68, ci kick) (9-68, | WR 1 ersor 3-RB 4 , LB 5 E 88 0 Gloin Dona WR 8 eed) - | 10 S.Roberts, K h, CB 31 N.Tho 49 J.Olawale, I 7 R.Armstrong C.Walford, DT , G-C 68 J.Feli Id, RB 26 R.He 30 R.Streater, 2 10 14 1) | (11 S.Janikowski, rrpe, CB 39 K.McGi B 51 B.Heeney, LI g, LS 59 J.Condo, T 92 S.McGee, DE 92 Did Not Play — ciano Not Active — lu, LB 58 N.Ball, C TE 82 G.Holmes 3 4 0 10 | RB 2 II, S 4 3 54 I-G 6 5 B.M | 2 T.Jon 42 L.Asa K.Toom 9 K.Bar layowa, | es, S 27 ante, FB ler, LB 50 nes, TE , DL 96 E n, T-G 7 0 0 0 Visitor 7 10 13 13 13 | T.Mays 45 6 81 D.Autry 3 3 Total 30 14 Home ((() 14 |
| A.Thielen, S 36 R.Bla E.Robinso WR 84 C.I QB 13 S.H QB 6 T.He K.Ellis, T 7 B.Walsh VISITOR: HOME: HOME: Feam /ikings /ikings Raiders Raiders /ikings | , CB 26 T. anton, RB on, LB 58 Patterson Hill, G 67 Z einicke, Cl 78 J.Sirles Qtr 1 1 1 2 2 2 2 2 2 | Waynes, RE 44 M.Asiata B.Watts, OL , TE 85 R.El Z.Kerin B 21 J.Robir B 21 J.Robir B 21 J.Robir Gakland Ra Oakland Ra 10:59 1:32 10:33 5:54 1:52 1:39 | n, WR 17 J.Wright, F 3 31 J.McKinnon, S 3 a, LS 47 K.McDermo B 59 J.Trusnik, DT 3 lison, DE 95 S.Crich - Did Not Play — - Not Active — nson, LB 54 E.Kendr rattou (20) (38) Vikings aiders Play Descriptior R.Ellison 11 yd. pa B.Walsh 20 yd. Fie G.Walford 10 yd. p A.Holmes 34 yd. p C.Patterson 93 yd | 2 18 32 A bit, F 73 S ton, icks,) 53\) 53\) 53\) 53\) 53\) 6 c (E) ass fi eld G pass pass . kicl | J.Locke, WR 19 .Exum, CB 35 M.Sherels, B 48 Z.Line, LB 51 .Floyd, T 74 A.Shepherd, DE 99 D.Hunter C 62 N.Easton, DT 72 Field Goals (ma WR 39B (34) Scorin ktra Point) (Drive Info rom T.Bridgewater (B.Wa Goal (6-39, 2:17) Goal (8-48, 4:19) from D.Carr (S.Janikowski koff return (B.Walsh kick) | P 7 M.King, CB 29 D.Am M.Reece, FE L.Alexander, M.Rivera, Tf QB 14 M.Mc CB 21 D.Mcl M.McCants, ode () & miss 1 10 0 g Plays) ilsh kick) (8-80 ki kick) (9-68, ci kick) (9-68, | WR 1 ersor 3-RB 4 , LB 5 E 88 0 Gloin Dona WR 8 eed) - | 10 S.Roberts, K h, CB 31 N.Tho 49 J.Olawale, I 7 R.Armstrong C.Walford, DT , G-C 68 J.Feli Id, RB 26 R.He 30 R.Streater, 2 10 14 1) | (11 S.Janikowski, rrpe, CB 39 K.McGi B 51 B.Heeney, LI g, LS 59 J.Condo, T 92 S.McGee, DE 92 Did Not Play — ciano Not Active — lu, LB 58 N.Ball, C TE 82 G.Holmes 3 4 0 10 | RB 2 II, S 4 3 54 I-G 6 5 B.M | 2 T.Jon 42 L.Asa K.Toom 9 K.Bar layowa, | es, S 27 ante, FB er, LB 50 nes, TE 5 . DL 96 E n, T-G 7 0 0 0 Visitor 7 10 13 13 13 13 20 | T.Mays, 45 6 81 D.Autry 3 Total 30 14 Home (((() 2 14 14 |
| A.Thielen, S 36 R.Bla E.Robinso WR 84 C.I QB 13 S.H QB 6 T.He K.Ellis, T 7 B.Walsh VISITOR: HOME: VISITOR: VISITOR: HOME: VISITOR: HOME: VISITOR: HOME: VISITOR: VISITOR: HOME: VISITOR: HOME: VISITOR: HOME: VISITOR: VISITOR: HOME: VISITOR: VISITOR: HOME: VISITOR | , CB 26 T. anton, RB on, LB 58 Patterson Hill, G 67 Z einicke, Cl 78 J.Sirles Qtr 1 1 2 2 2 2 2 4 | Waynes, RE 44 M.Asiata B.Watts, OL , TE 85 R.El Z.Kerin B 21 J.Robir B 21 J.Robir B 21 J.Robir Gakland Ra 10:59 1:32 10:33 5:54 1:52 1:39 3:50 | n, WR 17 J.Wright, F 3 31 J.McKinnon, S 3 a, LS 47 K.McDermo B 59 J.Trusnik, DT 3 lison, DE 95 S.Crich - Did Not Play — - Not Active — nson, LB 54 E.Kendr rattou (20) (38) Vikings hiders Play Description R.Ellison 11 yd. pa B.Walsh 20 yd. Fie B.Walsh 38 yd. Fie C.Walford 10 yd. p A.Holmes 34 yd. p C.Patterson 93 yd B.Walsh 34 yd. Fie | 2 18 32 A btt, F 73 S ton, icks,) 53\) 53\) 53\) 53\) 53\ eld G eld G pass pass . kicl eld G | J.Locke, WR 19 Exum, CB 35 M.Sherels, B 48 Z.Line, LB 51 .Floyd, T 74 A.Shepherd, DE 99 D.Hunter C 62 N.Easton, DT 72 Field Goals (ma WR 39B (34) Scorin ktra Point) (Drive Info rom T.Bridgewater (B.Wa Goal (6-39, 2:17) Goal (8-48, 4:19) from D.Carr (S.Janikowski koff return (B.Walsh kick) Goal (10-63, 5:41) | P 7 M.King, CB 29 D.Am M.Reece, FE L.Alexander, M.Rivera, Tf QB 14 M.Mc CB 21 D.McI M.McCants, de () & miss 1 10 0 mg Plays) lish kick) (8-80 ki kick) (9-68, ki kick) (4-74, 0 (0-0, 0:13) | WR 1 ersor 3-RB 4 , LB 5 E 88 0 Gloin Dona WR 8 eed) - | 10 S.Roberts, K h, CB 31 N.Tho 49 J.Olawale, I 7 R.Armstrong C.Walford, DT , G-C 68 J.Feli Id, RB 26 R.He 30 R.Streater, 2 10 14 1) | (11 S.Janikowski, rrpe, CB 39 K.McGi B 51 B.Heeney, LI g, LS 59 J.Condo, T 92 S.McGee, DE 92 Did Not Play — ciano Not Active — lu, LB 58 N.Ball, C TE 82 G.Holmes 3 4 0 10 | RB 2 II, S 4 3 54 I-G 6 5 B.M | 2 T.Jon 42 L.Asa K.Toom 9 K.Bar layowa, | es, S 27 ante, FB er, LB 50 nes, TE 5 . DL 96 E n, T-G 7 0 0 0 Visitor 7 10 13 13 13 13 20 23 | T.Mays, 45 6 81 D.Autry 3 3 Total 30 14 Home (((() 2 14 14 |
| A.Thielen, S 36 R.Bla E.Robinso WR 84 C.I QB 13 S.F QB 6 T.He K.Ellis, T 7 B.Walsh VISITOR: | , CB 26 T. anton, RB on, LB 58 Patterson Hill, G 67 J einicke, C 78 J.Sirles Qtr 1 1 2 2 2 2 2 4 4 4 | Waynes, RE 44 M.Asiata B.Watts, OL , TE 85 R.El Z.Kerin B 21 J.Robir B 21 J.Robir B 21 J.Robir S, DE 94 J.Tr Oakland Ra 10:59 1:32 10:33 5:54 1:52 1:39 3:50 | n, WR 17 J.Wright, F 3 31 J.McKinnon, S 3 a, LS 47 K.McDermo B 59 J.Trusnik, DT 3 lison, DE 95 S.Crich - Did Not Play — - Not Active — nson, LB 54 E.Kendr rattou (20) (38) Vikings hiders Play Description R.Ellison 11 yd. pa B.Walsh 20 yd. Fie B.Walsh 38 yd. Fie C.Walford 10 yd. p A.Holmes 34 yd. p C.Patterson 93 yd B.Walsh 34 yd. Fie | 2 18 32 A btt, F 73 S ton, icks,) 53\) 53\) 53\) 53\) 53\ eld G eld G pass pass . kicl eld G | J.Locke, WR 19 .Exum, CB 35 M.Sherels, B 48 Z.Line, LB 51 .Floyd, T 74 A.Shepherd, DE 99 D.Hunter C 62 N.Easton, DT 72 Field Goals (ma WR 39B (34) Scorin ktra Point) (Drive Info rom T.Bridgewater (B.Wa Goal (6-39, 2:17) Goal (8-48, 4:19) from D.Carr (S.Janikowski koff return (B.Walsh kick) | P 7 M.King, CB 29 D.Am M.Reece, FE L.Alexander, M.Rivera, Tf QB 14 M.Mc CB 21 D.McI M.McCants, de () & miss 1 10 0 mg Plays) lish kick) (8-80 ki kick) (9-68, ki kick) (4-74, 0 (0-0, 0:13) | WR 1 ersor 3-RB 4 , LB 5 E 88 0 Gloin Dona WR 8 eed) - | 10 S.Roberts, K h, CB 31 N.Tho 49 J.Olawale, I 7 R.Armstrong C.Walford, DT , G-C 68 J.Feli Id, RB 26 R.He 30 R.Streater, 2 10 14 1) | (11 S.Janikowski, rrpe, CB 39 K.McGi B 51 B.Heeney, LI g, LS 59 J.Condo, T 92 S.McGee, DE 92 Did Not Play — ciano Not Active — lu, LB 58 N.Ball, C TE 82 G.Holmes 3 4 0 10 | RB 2 II, S 4 3 54 I-G 6 5 B.M | 2 T.Jon 42 L.Asa K.Toom 9 K.Bar layowa, | es, S 27 ante, FB er, LB 50 nes, TE : . DL 96 E n, T-G 7. DT 0 0 Visitor 7 10 13 13 13 20 23 30 | T.Mays 45 6 81 D.Autry 3 3 Total 30 14 Home |

Final Individual Statistics

| | Min | nesot | a Viki | ings | | | | | | | | Oa | kland | l Raid | lers | | | |
|-------------------|---------|-------|--------|-------|------|--------|---------|--------|--------|--------|--------|-----|--------|--------|--------|---------|--------|------|
| RUSHING | | | ATT | YDS | AVG | L | .G 1 | TD | RUSH | ING | | | | ATT | YDS | AVG | LG | TD |
| A.Peterson | | | 26 | 203 | 7.8 | 8 | 30 | 1 | L.Murr | ay | | | | 12 | 48 | 4.0 | 14 | 0 |
| T.Bridgewater | | | 2 | 23 | 11.5 | 1 | 18 | 0 | J.Olaw | ale | | | | 5 | 24 | 4.8 | 10 | 0 |
| A.Thielen | | | 1 | 14 | 14.0 | 1 | 14 | 0 | D.Carr | • | | | | 2 | 12 | 6.0 | 11 | 0 |
| S.Diggs | | | 1 | 10 | 10.0 | 1 | 10 | 0 | | | | | | | | | | |
| M.Asiata | | | 2 | 7 | 3.5 | | 6 | 0 | | | | | | | | | | |
| C.Patterson | | | 1 | 6 | 6.0 | | 6 | 0 | | | | | | | | | | |
| Total | | | 33 | 263 | 8.0 | 8 | 30 | 1 | Total | | | | | 19 | 84 | 4.4 | 14 | 0 |
| PASSING | ATT | СМР | YDS | SK/YD | TD | LG I | N F | RT | PASS | ING | | ATT | СМР | YDS | SK/YD | TD | LG IN | RT |
| T.Bridgewater | 22 | 14 | 140 | 4/18 | 1 | 37 | 0 96 | 5.8 | D.Carr | | | 43 | 29 | 302 | 2/15 | 2 | 38 2 | 83.7 |
| Total | 22 | 14 | 140 | 4/18 | 1 | 37 | 0 96 | 5.8 | Total | | | 43 | 29 | 302 | 2/15 | 2 | 38 2 | 83.7 |
| PASS RECEIVING | | TAR | REC | YDS | AVG | L | .G 1 | TD | PASS | RECE | IVING | | TAR | REC | YDS | AVG | LG | TD |
| S.Diggs | | 2 | 2 | 46 | 23.0 | 3 | 37 | 0 | M.Rive | era | | | 7 | 6 | 46 | 7.7 | 17 | 0 |
| R.Ellison | | 2 | 2 | 18 | 9.0 | 1 | 1 | 1 | A.Coo | per | | | 9 | 5 | 79 | 15.8 | 38 | 0 |
| M.Asiata | | 2 | 2 | 18 | 9.0 | 1 | 11 | 0 | L.Murr | ay | | | 5 | 5 | 29 | 5.8 | 8 | 0 |
| A.Peterson | | 3 | 2 | 13 | 6.5 | 1 | 16 | 0 | M.Cral | otree | | | 5 | 4 | 55 | 13.8 | 22 | 0 |
| M.Pruitt | | 2 | 2 | 7 | 3.5 | | 4 | 0 | J.Olaw | ale | | | 3 | 3 | 35 | 11.7 | 14 | 0 |
| M.Wallace | | 2 | 1 | 22 | 22.0 | 2 | 22 | 0 | C.Walf | ord | | | 3 | 2 | 18 | 9.0 | 10 | 1 |
| K.Rudolph | | 4 | 1 | 7 | 7.0 | | 7 | 0 | A.Holn | nes | | | 2 | 1 | 34 | 34.0 | 34 | 1 |
| J.McKinnon | | 2 | 1 | 7 | 7.0 | | 7 | 0 | S.Robe | erts | | | 4 | 1 | 5 | 5.0 | 5 | 0 |
| J.Wright | | 2 | 1 | 2 | 2.0 | | 2 | 0 | L.Smit | h | | | 1 | 1 | 1 | 1.0 | 1 | 0 |
| | | | | | | | | | M.Ree | ce | | | 2 | 1 | 0 | 0.0 | 0 | 0 |
| Total | | 21 | 14 | 140 | 10.0 | 3 | 37 | 1 | Total | | | | 41 | 29 | 302 | 10.4 | 38 | 2 |
| INTERCEPTIONS | | | NO | YDS | AVG | L | G | TD | INTE | RCEPT | IONS | | | NO | YDS | AVG | LG | TD |
| T.Newman | | | 2 | 4 | 2.0 | | 4 | 0 | | | | | | | | | | |
| Total | | | 2 | 4 | 2.0 | | 4 | 0 | Total | | | | | 0 | 0 | 0 | 0 | 0 |
| PUNTING | NO | YDS | AVG | NET | ТВ | IN2 | 20 | LG | PUNT | ING | | NO | YDS | AVG | NET | ТВ | IN20 | LG |
| J.Locke | 3 | 143 | 47.7 | 40.3 | 1 | | 0 | 53 | M.King | J | | 6 | 257 | 42.8 | 40.3 | 0 | 2 | 50 |
| Total | 3 | 143 | 47.7 | 40.3 | 1 | | 0 | 53 | Total | | | 6 | 257 | 42.8 | 40.3 | 0 | 2 | 50 |
| PUNT RETURNS | | NO | YDS | AVG | FC | L | G | TD | PUNT | RETU | IRNS | | NO | YDS | AVG | FC | LG | TD |
| M.Sherels | | 2 | 15 | 7.5 | 0 | | 9 | 0 | T.Carr | | | | 2 | 2 | 1.0 | 0 | 2 | 0 |
| [DOWNED] | | 3 | 0 | 0.0 | 0 | | 0 | 0 | [TOUC | HBACI | K] | | 1 | 0 | 0.0 | 0 | 0 | 0 |
| [OUT OF BOUNDS] | | 1 | 0 | 0.0 | 0 | | 0 | 0 | | | | | | | | | | |
| Total | | 2 | 15 | 7.5 | 0 | | 9 | 0 | Total | | | | 2 | 2 | 1.0 | 0 | 2 | 0 |
| KICKOFF RETURNS | | NO | YDS | AVG | FC | L | G | TD | KICK | OFF R | ETURNS | | NO | YDS | AVG | FC | LG | TD |
| C.Patterson | | 1 | 93 | 93.0 | 0 | 9 | 3 | 1 | T.Jone | es | | | 6 | 145 | 24.2 | 0 | 37 | 0 |
| M.Pruitt | | 1 | 12 | 12.0 | 0 | 1 | 12 | 0 | [TOUC | HBACI | K] | | 1 | 0 | 0.0 | 0 | 0 | 0 |
| [TOUCHBACK] | | 1 | 0 | 0.0 | 0 | | 0 | 0 | | | | | | | | | | |
| Total | | 2 | 105 | 52.5 | 0 | 9 | 93 | 1 | Total | | | | 6 | 145 | 24.2 | 0 | 37 | 0 |
| Minnesota V | 'ikings | | | | | - | <u></u> | | VDC | | | | | VDC | | | | |
| FUMBLES | | | | | LOS | | OWN- | | YDS | | FORCED | OPP | -REC | YDS | TD | OUT- | | |
| L.Joseph Total | | | | 0 | | 0 0 | | 0 0 | | 0 0 | 1 | | 0 0 | 0 0 | 0 0 | | 0 0 | |
| Oakland Rai | ders | | | 0 | | - | | 5 | 0 | Ŭ | - | | 5 | Ũ | Ŭ | | - | |
| FUMBLES | | | | FUM | LOS | т | OWN- | REC | YDS | TD | FORCED | OPP | -REC | YDS | TD | OUT | BDS | |
| M.Rivera | | | | 1 | | 0 | | 1 | 0 | 0 | 0 | | 0 | 0 | 0 | | 0 | |
| Total | | | | 1 | | 0 | | 1 | 0 | 0 | 0 | | 0 | 0 | 0 | | 0 | |
| | | | | | | | | | | | | | | | | | | |

Final Team Statistics

| | Visitor Vikings | Home Raiders |
|---|--------------------|-----------------|
| TOTAL FIRST DOWNS | 21 | 20 |
| By Rushing | 13 | 5 |
| By Passing | 6 | 15 |
| By Penalty | 2 | C |
| THIRD DOWN EFFICIENCY | 4-11-36% | 7-14-50% |
| FOURTH DOWN EFFICIENCY | 0-0-0% | 0-0-0% |
| TOTAL NET YARDS | 385 | 371 |
| Total Offensive Plays (inc. times thrown passing) | 59 | 64 |
| Average gain per offensive play | 6.5 | 5.8 |
| NET YARDS RUSHING | 263 | 84 |
| Total Rushing Plays | 33 | 19 |
| Average gain per rushing play | 8.0 | 4.4 |
| Tackles for a loss-number and yards | 2-5 | 0-0 |
| NET YARDS PASSING | 122 | 287 |
| Times thrown - yards lost attempting to pass | 4-18 | 2-15 |
| Gross yards passing | 140 | 302 |
| PASS ATTEMPTS-COMPLETIONS-HAD INTERCEPTED | 22-14-0 | 43-29-2 |
| Avg gain per pass play (inc.# thrown passing) | 4.7 | 6.4 |
| KICKOFFS Number-In End Zone-Touchbacks | 7-4-1 | 3-1-1 |
| PUNTS Number and Average | 3-47.7 | 6-42.8 |
| Had Blocked | 0 | 0 |
| FGs - PATs Had Blocked | 1-0 | 0-0 |
| Net Punting Average | 40.3 | 40.3 |
| TOTAL RETURN YARDAGE (Not Including Kickoffs) | 19 | 2 |
| No. and Yards Punt Returns | 2-15 | 2-2 |
| No. and Yards Kickoff Returns | 2-105 | 6-145 |
| No. and Yards Interception Returns | 2-4 | 0-0 |
| PENALTIES Number and Yards | 3-15 | 8-82 |
| FUMBLES Number and Lost | 0-0 | 1-0 |
| TOUCHDOWNS | 3 | 2 |
| Rushing | 1 | 0 |
| Passing | 1 | 2 |
| Kickoff Returns | 1 | 0 |
| EXTRA POINTS Made-Attempts | 3-3 | 2-2 |
| Kicking Made-Attempts | 3-3 | 2-2 |
| FIELD GOALS Made-Attempts | 3-5 | 0-0 |
| RED ZONE EFFICIENCY | 1-3-33% | 1-3-33% |
| GOAL TO GO EFFICIENCY | 0-1-0% | 0-1-0% |
| SAFETIES | 0 | 0 |
| FINAL SCORE | 30 | 14 |
| TIME OF POSSESSION | 33:01 | 26:59 |

Ball Possession And Drive Chart

Minnesota Vikings

| # | Time Recd | Time Lost | | How Ball Obtained | Drive Began | # Play | Yds Gain | Yds Pen | Net Yds | 1st Down | Last Scrm | How Given Up |
|----|--------------|--------------|------|----------------------|----------------|-----------|-------------|------------|------------|-------------|--------------|-----------------|
| 1 | 15:00 | 10:59 | 4:01 | Kickoff | MIN 20 | 8 | 48 | 32 | 80 | 4 | * OAK 11 | Touchdown |
| 2 | 9:20 | 5:14 | 4:06 | Punt | MIN 40 | 7 | 15 | 5 | 20 | 2 | OAK 40 | Punt |
| 3 | 3:49 | 1:32 | 2:17 | Interception | OAK 41 | 6 | 39 | 0 | 39 | 2 | * OAK 2 | Field Goal |
| 4 | 14:52 | 10:33 | 4:19 | Punt | MIN 32 | 8 | 53 | -5 | 48 | 3 | OAK 20 | Field Goal |
| 5 | 5:54 | 3:21 | 2:33 | Kickoff | MIN 33 | 3 | -9 | 0 | -9 | 1 | MIN 24 | Punt |
| 6 | 1:52 | 1:39 | 0:13 | Kickoff | | 0 | 0 | 0 | 0 | 0 | | Touchdown |
| 7 | 0:49 | 0:00 | 0:49 | Punt | MIN 48 | 5 | 17 | 0 | 17 | 1 | OAK 35 | Missed FG |
| 8 | 10:03 | 6:22 | 3:41 | Punt | MIN 3 | 6 | 19 | 0 | 19 | 1 | MIN 22 | Punt |
| 9 | 1:01 | 10:53 | 5:08 | Punt | MIN 19 | 10 | 60 | 0 | 60 | 3 | OAK 21 | Missed FG |
| 10 | 9:31 | 3:50 | 5:41 | Punt | MIN 21 | 10 | 63 | 0 | 63 | 3 | * OAK 16 | Field Goal |
| 11 | 2:03 | 1:50 | 0:13 | Interception | MIN 20 | 1 | 80 | 0 | 80 | 1 | MIN 20 | Touchdown |

(295) Average MIN 30

| | • | 0 |
|--|---|------|
| | | |

| Oa | akland R | aiders | | | | | | | | | | |
|----|--------------|--------------|------|----------------------|----------------|-----------|-------------|------------|------------|-------------|--------------|-----------------|
| # | Time Recd | Time Lost | | How Ball Obtained | Drive Began | # Play | Yds Gain | Yds Pen | Net Yds | 1st Down | Last Scrm | How Given Up |
| 1 | 10:59 | 9:20 | 1:39 | Kickoff | OAK 15 | 3 | 4 | 0 | 4 | 0 | OAK 19 | Punt |
| 2 | 5:14 | 3:49 | 1:25 | Punt | OAK 20 | 4 | 15 | 0 | 15 | 1 | OAK 35 | Interception |
| 3 | 1:32 | 14:52 | 1:40 | Kickoff | OAK 40 | 3 | 10 | -10 | 0 | 0 | OAK 40 | Punt |
| 4 | 10:33 | 5:54 | 4:39 | Kickoff | OAK 32 | 9 | 68 | 0 | 68 | 5 | * MIN 10 | Touchdown |
| 5 | 3:21 | 1:52 | 1:29 | Punt | OAK 26 | 4 | 74 | 0 | 74 | 2 | MIN 34 | Touchdown |
| 6 | 1:39 | 0:49 | 0:50 | Kickoff | OAK 21 | 3 | 3 | -5 | -2 | 0 | OAK 19 | Punt |
| 7 | 15:00 | 10:03 | 4:57 | Kickoff | OAK 20 | 9 | 29 | 0 | 29 | 2 | OAK 49 | Punt |
| 8 | 6:22 | 1:01 | 5:21 | Punt | OAK 27 | 8 | 21 | 0 | 21 | 2 | OAK 48 | Punt |
| 9 | 10:53 | 9:31 | 1:22 | Missed FG | OAK 29 | 3 | 6 | 0 | 6 | 0 | OAK 35 | Punt |
| 10 | 3:50 | 2:03 | 1:47 | Kickoff | OAK 21 | 8 | 68 | 0 | 68 | 4 | * MIN 11 | Interception |
| 11 | 1:50 | 0:00 | 1:50 | Kickoff | OAK 17 | 10 | 73 | 0 | 73 | 4 | * MIN 10 | End of Game |

(268) Average OAK 24

* inside opponent's 20

| Time of | Possession by Quarter | 1st | 2nd | 3rd | 4th | ОТ | Total |
|-----------|-----------------------|--------------|--------|-------|--------------|--------|-------|
| Visitor | Minnesota Vikings | 10:24 | 7:54 | 4:42 | 10:01 | | 33:01 |
| Home | Oakland Raiders | 4:36 | 7:06 | 10:18 | 4:59 | | 26:59 |
| Kickoff I | Drive NoStart Average | Vikings: 2 - | MIN 26 | F | Raiders: 7 - | OAK 24 | |

Final Defensive Statistics

| Minnesota Vikings | | | R | egular | Defens | ive Pl | ays | | | | | S | pecial [·] | Team | S | | | Misc | | |
|-------------------|-----|-----|------|--------|--------|--------|-----|----|----|----|----|-----|---------------------|------|----|----|-----|------|----|----|
| | TKL | AST | СОМВ | SK | / YDS | TFL | Q | IN | PD | FF | FR | TKL | AST | FF | FR | BL | TKL | AST | FF | FR |
| C.Munnerlyn | 7 | 1 | 8 | 0 | 0 | 0 | 0 | 0 | 0 | 0 | 0 | 0 | 0 | 0 | 0 | 0 | 0 | 0 | 0 | 0 |
| L.Joseph | 5 | 3 | 8 | 1 | 10 | 1 | 1 | 0 | 0 | 1 | 0 | 0 | 0 | 0 | 0 | 0 | 0 | 0 | 0 | 0 |
| C.Greenway | 4 | 4 | 8 | 0 | 0 | 0 | 0 | 0 | 0 | 0 | 0 | 0 | 0 | 0 | 0 | 0 | 0 | 0 | 0 | 0 |
| A.Sendejo | 6 | 1 | 7 | 0 | 0 | 0 | 0 | 0 | 0 | 0 | 0 | 0 | 0 | 0 | 0 | 0 | 0 | 0 | 0 | 0 |
| H.Smith | 6 | 0 | 6 | 0 | 0 | 0 | 1 | 0 | 0 | 0 | 0 | 0 | 0 | 0 | 0 | 0 | 0 | 0 | 0 | 0 |
| A.Barr | 6 | 0 | 6 | 0 | 0 | 0 | 0 | 0 | 1 | 0 | 0 | 0 | 0 | 0 | 0 | 0 | 0 | 0 | 0 | 0 |
| T.Newman | 2 | 2 | 4 | 0 | 0 | 1 | 0 | 2 | 5 | 0 | 0 | 0 | 0 | 0 | 0 | 0 | 0 | 0 | 0 | 0 |
| X.Rhodes | 3 | 0 | 3 | 0 | 0 | 0 | 0 | 0 | 0 | 0 | 0 | 0 | 0 | 0 | 0 | 0 | 0 | 0 | 0 | 0 |
| E.Griffen | 2 | 1 | 3 | 1 | 5 | 1 | 2 | 0 | 0 | 0 | 0 | 0 | 0 | 0 | 0 | 0 | 0 | 0 | 0 | 0 |
| T.Waynes | 1 | 1 | 2 | 0 | 0 | 0 | 0 | 0 | 0 | 0 | 0 | 0 | 1 | 0 | 0 | 0 | 0 | 0 | 0 | 0 |
| B.Watts | 1 | 1 | 2 | 0 | 0 | 0 | 0 | 0 | 0 | 0 | 0 | 0 | 0 | 0 | 0 | 0 | 0 | 0 | 0 | 0 |
| B.Robison | 1 | 0 | 1 | 0 | 0 | 0 | 0 | 0 | 1 | 0 | 0 | 0 | 0 | 0 | 0 | 0 | 0 | 0 | 0 | 0 |
| D.Hunter | 1 | 0 | 1 | 0 | 0 | 0 | 0 | 0 | 0 | 0 | 0 | 0 | 0 | 0 | 0 | 0 | 0 | 0 | 0 | 0 |
| T.Johnson | 0 | 1 | 1 | 0 | 0 | 0 | 1 | 0 | 0 | 0 | 0 | 0 | 0 | 0 | 0 | 0 | 0 | 0 | 0 | 0 |
| M.Sherels | 0 | 0 | 0 | 0 | 0 | 0 | 0 | 0 | 0 | 0 | 0 | 2 | 0 | 0 | 0 | 0 | 0 | 0 | 0 | 0 |
| E.Robinson | 0 | 0 | 0 | 0 | 0 | 0 | 0 | 0 | 0 | 0 | 0 | 2 | 0 | 0 | 0 | 0 | 0 | 0 | 0 | 0 |
| A.Exum | 0 | 0 | 0 | 0 | 0 | 0 | 0 | 0 | 0 | 0 | 0 | 1 | 1 | 0 | 0 | 0 | 0 | 0 | 0 | 0 |
| J.Trusnik | 0 | 0 | 0 | 0 | 0 | 0 | 0 | 0 | 0 | 0 | 0 | 1 | 0 | 0 | 0 | 0 | 0 | 0 | 0 | 0 |
| R.Blanton | 0 | 0 | 0 | 0 | 0 | 0 | 0 | 0 | 0 | 0 | 0 | 1 | 0 | 0 | 0 | 0 | 0 | 0 | 0 | 0 |
| M.Asiata | 0 | 0 | 0 | 0 | 0 | 0 | 0 | 0 | 0 | 0 | 0 | 1 | 0 | 0 | 0 | 0 | 0 | 0 | 0 | 0 |
| Total | 45 | 15 | 60 | 2 | 15 | 3 | 5 | 2 | 7 | 1 | 0 | 8 | 2 | 0 | 0 | 0 | 0 | 0 | 0 | 0 |

TKL = Tackle AST = Assist COMB = Combined QH=QB Hit IN = Interception PD = Pass Defense FF = Forced Fumble FR = Fumble Recovery

| Oakland Raiders | | | Re | egular | Defens | ive P | lays | | | | | S | pecial ⁻ | Геат | S | | | Misc | | |
|-----------------|-----|-----|------|--------|--------|-------|------|----|----|----|----|-----|---------------------|------|----|----|-----|------|----|----|
| | TKL | AST | СОМВ | SK | / YDS | TFL | QH | IN | PD | FF | FR | TKL | AST | FF | FR | BL | TKL | AST | FF | FR |
| M.Edwards | 8 | 3 | 11 | 1 | 6 | 1 | . 2 | 0 | 0 | 0 | 0 | 0 | 0 | 0 | 0 | 0 | 0 | 0 | 0 | 0 |
| M.Smith | 6 | 3 | 9 | 0 | 0 | 1 | . 0 | 0 | 0 | 0 | 0 | 0 | 0 | 0 | 0 | 0 | 0 | 0 | 0 | 0 |
| C.Lofton | 5 | 2 | 7 | 1 | 0 | 1 | . 1 | 0 | 0 | 0 | 0 | 0 | 0 | 0 | 0 | 0 | 0 | 0 | 0 | 0 |
| D.Williams | 5 | 2 | 7 | 0 | 0 | 1 | . 0 | 0 | 0 | 0 | 0 | 0 | 0 | 0 | 0 | 0 | 0 | 0 | 0 | 0 |
| C.Woodson | 5 | 0 | 5 | 0 | 0 | C |) () | 0 | 0 | 0 | 0 | 0 | 0 | 0 | 0 | 0 | 0 | 0 | 0 | 0 |
| K.Mack | 2 | 2 | 4 | 1 | 6 | 1 | . 2 | 0 | 0 | 0 | 0 | 0 | 0 | 0 | 0 | 0 | 0 | 0 | 0 | 0 |
| N.Allen | 2 | 2 | 4 | 0 | 0 | C |) () | 0 | 0 | 0 | 0 | 0 | 0 | 0 | 0 | 0 | 0 | 0 | 0 | 0 |
| A.Smith | 3 | 0 | 3 | 1 | 6 | 1 | . 1 | 0 | 0 | 0 | 0 | 0 | 0 | 0 | 0 | 0 | 0 | 0 | 0 | 0 |
| D.Hayden | 3 | 0 | 3 | 0 | 0 | C |) () | 0 | 0 | 0 | 0 | 0 | 0 | 0 | 0 | 0 | 0 | 0 | 0 | 0 |
| J.Ellis | 2 | 1 | 3 | 0 | 0 | C | 0 (| 0 | 0 | 0 | 0 | 0 | 0 | 0 | 0 | 0 | 0 | 0 | 0 | 0 |
| D.Autry | 1 | 1 | 2 | 0 | 0 | C |) () | 0 | 0 | 0 | 0 | 0 | 0 | 0 | 0 | 0 | 0 | 0 | 0 | 0 |
| T.Carrie | 1 | 1 | 2 | 0 | 0 | C |) () | 0 | 0 | 0 | 0 | 0 | 0 | 0 | 0 | 0 | 0 | 0 | 0 | 0 |
| S.McGee | 1 | 0 | 1 | 0 | 0 | C |) () | 0 | 0 | 0 | 0 | 0 | 0 | 0 | 0 | 0 | 0 | 0 | 0 | 0 |
| D.Amerson | 1 | 0 | 1 | 0 | 0 | C |) () | 0 | 0 | 0 | 0 | 0 | 0 | 0 | 0 | 0 | 0 | 0 | 0 | 0 |
| T.Mays | 0 | 1 | 1 | 0 | 0 | C |) () | 0 | 0 | 0 | 0 | 0 | 0 | 0 | 0 | 0 | 0 | 0 | 0 | 0 |
| B.Mayowa | 0 | 1 | 1 | 0 | 0 | C |) () | 0 | 0 | 0 | 0 | 0 | 0 | 0 | 0 | 0 | 0 | 0 | 0 | 0 |
| R.Armstrong | 0 | 0 | 0 | 0 | 0 | C |) 1 | 0 | 0 | 0 | 0 | 1 | 0 | 0 | 0 | 0 | 0 | 0 | 0 | 0 |
| J.Olawale | 0 | 0 | 0 | 0 | 0 | C |) () | 0 | 0 | 0 | 0 | 1 | 0 | 0 | 0 | 0 | 0 | 0 | 0 | 0 |
| T.Jones | 0 | 0 | 0 | 0 | 0 | C |) () | 0 | 0 | 0 | 0 | 1 | 0 | 0 | 0 | 0 | 0 | 0 | 0 | 0 |
| K.McGill | 0 | 0 | 0 | 0 | 0 | C |) () | 0 | 0 | 0 | 0 | 0 | 0 | 0 | 0 | 1 | 0 | 0 | 0 | 0 |
| L.Murray | 0 | 0 | 0 | 0 | 0 | C |) () | 0 | 0 | 0 | 0 | 0 | 0 | 0 | 0 | 0 | 0 | 1 | 0 | 0 |
| A.Cooper | 0 | 0 | 0 | 0 | 0 | C |) () | 0 | 0 | 0 | 0 | 0 | 0 | 0 | 0 | 0 | 0 | 1 | 0 | 0 |
| M.Rivera | 0 | 0 | 0 | 0 | 0 | C | 0 (| 0 | 0 | 0 | 0 | 0 | 0 | 0 | 0 | 0 | 0 | 0 | 0 | 1 |
| Total | 45 | 19 | 64 | 4 | 18 | 6 | 57 | 0 | 0 | 0 | 0 | 3 | 0 | 0 | 0 | 1 | 0 | 2 | 0 | 1 |

First Half Summary

| | | Р | ERIOD SCORES | | TIME OF POSSESSION | | |
|---------|-----|-------|-------------------------------|--|--------------------|-----------|--------|
| Vikings | | | 10 10 = 20 | Vikings | 18:18 | | |
| Raiders | | | 0 14 = 14 | Raiders | 11:42 | | |
| | | | | —————————————————————————————————————— | | | |
| Team | Qtr | Time | Play Description (Extra P | oint) (Drive Info) | | Visitor | Home |
| Vikings | 1 | 10:59 | R.Ellison 11 yd. pass from T | .Bridgewater (B.Walsh kick) (8- | 80, 4:01) | 7 | 0 |
| Vikings | 1 | 1:32 | B.Walsh 20 yd. Field Goal (6 | -39, 2:17) | | 10 | 0 |
| Vikings | 2 | 10:33 | B.Walsh 38 yd. Field Goal (8 | -48, 4:19) | | 13 | 0 |
| Raiders | 2 | 5:54 | C.Walford 10 yd. pass from | D.Carr (S.Janikowski kick) (9-6 | 8, 4:39) | 13 | 7 |
| Raiders | 2 | 1:52 | A.Holmes 34 yd. pass from I | D.Carr (S.Janikowski kick) (4-74 | ł, 1:29) | 13 | 14 |
| Vikings | 2 | 1:39 | C.Patterson 93 yd. kickoff re | eturn (B.Walsh kick) (0-0, 0:13) | | 20 | 14 |
| | | | | | Minnesota Vikings | Oakland R | aiders |

| Minnesota Vikings | Oakland Paidors | |
|--|-------------------|-----------------|
| Average Drive Start | MIN 39 | OAK 26 |
| Red Zone Efficiency | 1-2-50% | 1-1-100% |
| Fumbles-Number and Lost | 0 - 0 | 1 - 0 |
| Penalties-Number and Yards | 3 - 15 | 8 - 82 |
| Punts-Number and Average | 2 - 45 | 3 - 39 |
| Pass Attempts-Completions-Had Intercepted | 14 - 9 - 0 | 17 - 12 - 1 |
| Times thrown-yards lost attempting to pass | 3-12 | 0-0 |
| Gross Yards Passing | 85 | 129 |
| NET YARDS PASSING | 73 | 129 |
| NET YARDS RUSHING | 90 | 45 |
| Total Offensive Plays | 34 | 26 |
| TOTAL NET YARDS | 163 | 174 |
| THIRD DOWN EFFICIENCY | 2-6-33% | 3-6-50% |
| First Downs Rushing-Passing-by Penalty | 7 - 4 - 2 | 2 - 6 - 0 |
| TOTAL FIRST DOWNS | 13 | 8 |
| | Minnesota Vikings | Oakland Raiders |

| | Mi | innesot | a Vikir | ngs | | | | | | Oa | akland | Raider | S | | | | |
|-------------------|-----|---------|---------|-------|-------|------|------|-------|----------------|---------|--------|--------|-------|-----|------|----|-------|
| RUSHING | | | ATT | YDS | AV | G | LG | TD | RUSHING | | | ATT | YDS | AV | G | LG | TD |
| A.Peterson | | | 12 | 49 | 4. | 1 | 17 | 0 | L.Murray | | | 6 | 29 | 4. | 8 | 14 | 0 |
| A.Thielen | | | 1 | 14 | 14. | 0 | 14 | 0 | J.Olawale | | | 3 | 16 | 5. | 3 | 10 | 0 |
| S.Diggs | | | 1 | 10 | 10. | 0 | 10 | 0 | | | | | | | | | |
| M.Asiata | | | 1 | 6 | 6. | 0 | 6 | 0 | | | | | | | | | |
| C.Patterson | | | 1 | 6 | 6. | 0 | 6 | 0 | | | | | | | | | |
| T.Bridgewater | | | 1 | 5 | 5. | 0 | 5 | 0 | | | | | | | | | |
| Total | | | 17 | 90 | 5. | 3 | 17 | 0 | Total | | | 9 | 45 | 5. | 0 | 14 | 0 |
| PASSING | ATT | СМР | YDS | SK/YD | TD | LG | IN | RT | PASSING | ATT | СМР | YDS | SK/YD | TD | LG | IN | RT |
| T.Bridgewater | 14 | 9 | 85 | 3/12 | 1 | 22 | 0 | 104.8 | D.Carr | 17 | 12 | 129 | 0/0 | 2 | 38 | 1 | 107.2 |
| Total | 14 | 9 | 85 | 3/12 | 1 | 22 | 0 | 104.8 | Total | 17 | 12 | 129 | 0/0 | 2 | 38 | 1 | 107.2 |
| PASS RECEIVING | | TAR | REC | YDS | AV | G | LG | TD | PASS RECEIVING | | TAR | REC | YDS | AV | G | LG | TD |
| R.Ellison | | 2 | 2 | 18 | 9. | 0 | 11 | 1 | A.Cooper | | 5 | 3 | 60 | 20. | 0 | 38 | 0 |
| M.Wallace | | 1 | 1 | 22 | 22. | 0 | 22 | 0 | C.Walford | | 2 | 2 | 18 | 9. | 0 | 10 | 1 |
| A.Peterson | | 1 | 1 | 16 | 16. | 0 | 16 | 0 | M.Rivera | | 3 | 2 | 3 | 1. | 5 | 4 | 0 |
| S.Diggs | | 1 | 1 | 9 | 9. | 0 | 9 | 0 | A.Holmes | | 1 | 1 | 34 | 34. | 0 | 34 | 1 |
| J.McKinnon | | 2 | 1 | 7 | 7. | 0 | 7 | 0 | M.Crabtree | | 1 | 1 | 13 | 13. | 0 | 13 | 0 |
| M.Asiata | | 1 | 1 | 7 | 7. | 0 | 7 | 0 | L.Smith | | 1 | 1 | 1 | 1. | 0 | 1 | 0 |
| M.Pruitt | | 1 | 1 | 4 | 4. | 0 | 4 | 0 | L.Murray | | 1 | 1 | 0 | 0. | 0 | 0 | 0 |
| J.Wright | | 2 | 1 | 2 | 2. | 0 | 2 | 0 | M.Reece | | 1 | 1 | 0 | 0. | 0 | 0 | 0 |
| K.Rudolph | | 3 | 0 | 0 | 0. | 0 | 0 | 0 | S.Roberts | | 1 | 0 | 0 | 0. | 0 | 0 | 0 |
| Total | | 14 | 9 | 85 | 9. | 4 | 22 | 1 | Total | | 16 | 12 | 129 | 10. | 8 | 38 | 2 |
| Minnesota Vikings | | | | Requ | lar D | efen | sive | Plays | | Special | Teams | | | | Misc | | |

Minnesota Vikings

Regular Defensive Plays

Special Teams

Misc

First Half Summary

| | | | | | | | | | | | - | | | | | | | | | |
|------------|-----|-----|------|----|-------|-----|---|----|----|----|----|-----|-----|----|----|----|-----|-----|----|----|
| | TKL | AST | СОМВ | SK | / YDS | TFL | Q | IN | PD | FF | FR | TKL | AST | FF | FR | BL | TKL | AST | FF | FR |
| L.Joseph | 4 | 0 | 4 | 0 | 0 | 0 | 0 | 0 | 0 | 1 | 0 | 0 | 0 | 0 | 0 | 0 | 0 | 0 | 0 | 0 |
| C.Greenway | 3 | 1 | 4 | 0 | 0 | 0 | 0 | 0 | 0 | 0 | 0 | 0 | 0 | 0 | 0 | 0 | 0 | 0 | 0 | 0 |
| A.Sendejo | 3 | 0 | 3 | 0 | 0 | 0 | 0 | 0 | 0 | 0 | 0 | 0 | 0 | 0 | 0 | 0 | 0 | 0 | 0 | 0 |
| H.Smith | 3 | 0 | 3 | 0 | 0 | 0 | 1 | 0 | 0 | 0 | 0 | 0 | 0 | 0 | 0 | 0 | 0 | 0 | 0 | 0 |
| Total | 13 | 1 | 14 | 0 | 0 | 0 | 1 | 0 | 0 | 1 | 0 | 0 | 0 | 0 | 0 | 0 | 0 | 0 | 0 | 0 |

| Oakland Raiders | | | R | egular | Defens | ive Pla | ays | | | | | S | pecial ⁻ | Геат | S | | | Misc | | |
|-----------------|-----|-----|------|--------|--------|---------|-----|----|----|----|----|-----|---------------------|------|----|----|-----|------|----|----|
| | TKL | AST | СОМВ | SK | / YDS | TFL | QH | IN | PD | FF | FR | TKL | AST | FF | FR | BL | TKL | AST | FF | FR |
| M.Smith | 5 | 3 | 8 | 0 | 0 | 0 | 0 | 0 | 0 | 0 | 0 | 0 | 0 | 0 | 0 | 0 | 0 | 0 | 0 | C |
| M.Edwards | 4 | 1 | 5 | 1 | 6 | 1 | 2 | 0 | 0 | 0 | 0 | 0 | 0 | 0 | 0 | 0 | 0 | 0 | 0 | C |
| C.Woodson | 4 | 0 | 4 | 0 | 0 | 0 | 0 | 0 | 0 | 0 | 0 | 0 | 0 | 0 | 0 | 0 | 0 | 0 | 0 | C |
| C.Lofton | 3 | 1 | 4 | 1 | 0 | 0 | 1 | 0 | 0 | 0 | 0 | 0 | 0 | 0 | 0 | 0 | 0 | 0 | 0 | C |
| Total | 16 | 5 | 21 | 2 | 6 | 1 | 3 | 0 | 0 | 0 | 0 | 0 | 0 | 0 | 0 | 0 | 0 | 0 | 0 | 0 |

Play By Play

First Quarter

OAK wins the coin toss and elects to defer. MIN elects to Receive, and OAK elects to defend the south goal.

Raider Captains: #4 D.Carr, #24 C.Woodson, #45 M.Reece, #49 J.Olawale, #50 C.Lofton, #76 J.Webb

Vikings Captains: #5 T.Bridgewater, #28 A.Peterson, #62 N.Easton, #85 R.Ellison, #97 E.Griffen S.Janikowski kicks 65 yards from OAK 35 to end zone, Touchback.

Minnesota Vikings at 15:00

| - | | |
|--------------------|--|----|
| 1-10-MIN 20 | (15:00) A.Peterson left guard to MIN 23 for 3 yards (M.Edwards, D.Williams). | |
| 2-7-MIN 23 | (14:26) (Shotgun) T.Bridgewater pass short left to M.Pruitt to MIN 27 for 4 yards (M.Smith). | |
| 3-3-MIN 27 | (13:56) (Shotgun) T.Bridgewater scrambles up the middle to MIN 32 for 5 yards (D.Autry). | R1 |
| <u>1-10-MIN 32</u> | (13:20) A.Peterson left tackle to MIN 35 for 3 yards (D.Williams). | |
| 2-7-MIN 35 | (12:46) (No Huddle, Shotgun) T.Bridgewater pass incomplete deep right to S.Diggs [A.Smith]. | |
| <u>1-10-OAK 33</u> | Penalty on OAK-D.Hayden, Illegal Contact, declined. PENALTY on OAK-D.Hayden, Defensive Pass Interference, 32 yards, enforced at MIN 35 - No Play. (12:38) C.Patterson right end to OAK 27 for 6 yards (M.Smith). | X2 |
| 2-4-OAK 27 | (12:04) A.Thielen right end to OAK 13 for 14 yards (C.Woodson). | R3 |
| <u>1-10-OAK 13</u> | (11:44) A.Peterson right tackle to OAK 11 for 2 yards (M.Edwards, C.Lofton). | |
| 2-8-OAK 11 | (11:06) (Shotgun) T.Bridgewater pass short right to R.Ellison for 11 yards, TOUCHDOWN. | P4 |
| | B.Walsh extra point is GOOD, Center-K.McDermott, Holder-J.Locke. | |

MIN 7 OAK 0, 8 plays, 80 yards, 1 penalty, 4:01 drive, 4:01 elapsed

B.Walsh kicks 62 yards from MIN 35 to OAK 3. T.Jones to OAK 33 for 30 yards (M.Sherels).

PENALTY on OAK-L.Alexander, Offensive Holding, 10 yards, enforced at OAK 25.

kland Daidars at 10:50 (1st play from scrimm 10.50 0

| | Oakland Raiders at | 10:59, (1st play from scrimmage 10:50) | |
|---|--------------------|---|----|
| | 1-10-OAK 15 | (10:50) L.Murray up the middle to OAK 16 for 1 yard (L.Joseph). | |
| | 2-9-OAK 16 | (10:14) L.Murray up the middle to OAK 19 for 3 yards (B.Robison). | |
| | 3-6-OAK 19 | (9:34) (Shotgun) D.Carr pass incomplete short right. | |
| | 4-6-OAK 19 | (9:27) M.King punts 41 yards to MIN 40, Center-J.Condo, out of bounds. | |
|] | Minnesota Vikings | at 9:20 | |
| | 1-10-MIN 40 | (9:20) T.Bridgewater pass short right to R.Ellison to MIN 47 for 7 yards (C.Lofton). | |
| | 2-3-MIN 47 | (8:39) A.Peterson up the middle to MIN 48 for 1 yard (N.Allen, M.Smith). | |
| | 3-2-MIN 48 | (7:58) (Shotgun) T.Bridgewater pass short middle to M.Asiata to OAK 45 for 7 yards (M.Smith; T.Mays). | P5 |
| | <u>1-10-OAK 45</u> | (7:20) A.Peterson up the middle to OAK 38 for 7 yards (C.Lofton). | |
| | | PENALTY on OAK-S.McGee, Defensive Offside, 5 yards, enforced at OAK 45 - No Play. | |
| | 1-5-OAK 40 | (6:53) A.Peterson right guard to OAK 35 for 5 yards (J.Ellis). | R6 |
| | <u>1-10-OAK 35</u> | (6:17) A.Peterson left end to OAK 34 for 1 yard (M.Smith). | |
| | 2-9-OAK 34 | (5:36) T.Bridgewater pass incomplete short right to J.McKinnon [K.Mack]. | |
| | | Timeout #1 by MIN at 05:30. | |
| | 3-9-OAK 34 | (5:30) (Shotgun) T.Bridgewater sacked at OAK 40 for -6 yards (M.Edwards). | |
| | 4-15-OAK 40 | (5:21) J.Locke punts 40 yards to end zone, Center-K.McDermott, Touchback. | |
| 0 | Oakland Raiders at | 5:14 | |
| | 1-10-OAK 20 | (5:14) D.Carr pass incomplete short middle to S.Roberts (A.Barr). | |
| | 2-10-OAK 20 | (5:10) (Shotgun) D.Carr pass short left to A.Cooper to OAK 27 for 7 yards (X.Rhodes). | |
| | 3-3-OAK 27 | (4:39) (Shotgun) D.Carr pass short right to C.Walford to OAK 35 for 8 yards (T.Newman). | P1 |
| | <u>1-10-OAK 35</u> | (3:59) D.Carr pass short right intended for A.Cooper INTERCEPTED by T.Newman at OAK 45. T.Newman to OAK 41 for 4 yards (L.Murray; | |
|] | Minnesota Vikings | A.Cooper). at 3:49 | |
| | 1-10-OAK 41 | (3:49) (Shotgun) T.Bridgewater pass short right to M.Wallace to OAK 19 for 22 yards (C.Woodson, N.Allen). | P7 |
| | <u>1-10-OAK 19</u> | (3:12) A.Peterson right end to OAK 2 for 17 yards (C.Woodson). | R8 |
| | <u>1-2-OAK 2</u> | (2:28) A.Peterson left guard to OAK 2 for no gain (J.Ellis, M.Smith). | |
| | 2-2-OAK 2 | (1:51) A.Shepherd reported in as eligible. T.Bridgewater pass incomplete short right to K.Rudolph. | |
| | 3-2-OAK 2 | (1:44) T.Bridgewater pass incomplete short right to K.Rudolph. | |
| | 4-2-OAK 2 | (1:36) B.Walsh 20 yard field goal is GOOD, Center-K.McDermott, Holder-J.Locke. | |
| ſ | | MIN 10 OAK 0, 6 plays, 39 yards, 2:17 drive, 13:28 elapsed |] |

B.Walsh kicks 62 yards from MIN 35 to OAK 3. T.Jones to OAK 40 for 37 yards (A.Exum, T.Waynes).

2/4

1/3

0/0

0/0

Oakland Raiders at 1:32, (1st play from scrimmage 1:26)

Minnesota Vikings

Oakland Raiders

1-10-OAK 40 (1:26) L.Murray left guard to OAK 44 for 4 yards (C.Greenway). 2-6-OAK 44 (1:02) PENALTY on OAK, Offensive 12 On-field, 5 yards, enforced at OAK 44 - No Play. (:44) (Shotgun) L.Murray up the middle to OAK 44 for 5 yards (E.Griffen; C.Greenway). 2-11-OAK 39 3-6-OAK 44 (:05) (Shotgun) D.Carr pass short middle to L.Smith to OAK 45 for 1 yard (A.Barr). END OF QUARTER Efficiencies Time **First Downs** Poss Score R Р Х Т 3 Down 4 Down

10:24

4:36

4 3 1 8

0 1

0 1

10

0

Second Quarter

| FIAY DY FIAY | | 1/15/2013 |
|----------------------|--|-----------|
| Oakland Raiders con | tinued. | |
| 4-5-OAK 45 | (15:00) (Punt formation) PENALTY on OAK-R.Armstrong, False Start, 5 yards, enforced at OAK 45 - No Play. | |
| 4-10-OAK 40 | (15:00) M.King punts 28 yards to MIN 32, Center-J.Condo, downed by OAK-A.Holmes. | |
| Minnesota Vikings | at 14:52 | |
| 1-10-MIN 32 | (14:52) S.Diggs left end to MIN 42 for 10 yards (T.Carrie; N.Allen). | R9 |
| <u>1-10-MIN 42</u> | (14:11) A.Peterson up the middle to OAK 47 for 11 yards (C.Woodson). | R10 |
| <u>1-10-OAK 47</u> | (13:32) A.Peterson right guard to OAK 40 for 7 yards (S.McGee). | |
| 2-3-OAK 40 | (12:54) T.Bridgewater pass short left to A.Peterson to OAK 24 for 16 yards (C.Lofton). | P11 |
| <u>1-10-OAK 24</u> | (12:20) PENALTY on MIN-B.Fusco, False Start, 5 yards, enforced at OAK 24 - No Play. | |
| 1-15-OAK 29 | (12:06) (Shotgun) T.Bridgewater pass short left to J.McKinnon to OAK 22 for 7 yards (M.Smith). | |
| 2-8-OAK 22 | (11:24) A.Peterson up the middle to OAK 20 for 2 yards (M.Edwards). | |
| 3-6-OAK 20 | (10:46) (Shotgun) T.Bridgewater pass incomplete deep left to J.Wright. | |
| 4-6-OAK 20 | (10:36) B.Walsh 38 yard field goal is GOOD, Center-K.McDermott, Holder-J.Locke. | |
| | MIN 13 OAK 0, 8 plays, 48 yards, 4:19 drive, 4:27 elapsed | |
| B.Walsh kicks 66 ya | rds from MIN 35 to OAK -1. T.Jones to OAK 27 for 28 yards (J.Trusnik). Ball held by #35 M.Sherels. | |
| PENALTY on MIN, C | Offside on Free Kick, 5 yards, enforced at OAK 27. | |
| Oakland Raiders at | 10:33, (1st play from scrimmage 10:27) | |
| 1-10-OAK 32 | (10:27) D.Carr pass short right to A.Cooper to OAK 47 for 15 yards (H.Smith). | P2 |
| <u>1-10-OAK 47</u> | (10:05) (Shotgun) J.Olawale left tackle to MIN 49 for 4 yards (A.Barr). | |
| 2-6-MIN 49 | (9:25) D.Carr pass short middle to M.Crabtree to MIN 36 for 13 yards (H.Smith). | P3 |
| 1-10-MIN 36 | (8:42) K.Barnes reported in as eligible. L.Murray left end to MIN 22 for 14 yards (C.Greenway). MIN-C.Greenway was injured during the play | |
| <u>1-10-MIN 22</u> | His return is Questionable. (8:03) (Shotgun) D.Carr pass short left to L.Murray to MIN 22 for no gain (H.Smith) [E.Griffen]. | |
| 2-10-MIN 22 | (7:23) J.Olawale up the middle to MIN 12 for 10 yards (A.Sendejo, T.Johnson). | R5 |
| 1-10-MIN 12 | (6:41) (Shotgun) D.Carr pass incomplete short left to A.Cooper. | |
| 2-10-MIN 12 | (6:36) J.Olawale left guard to MIN 10 for 2 yards (A.Sendejo). | |
| 3-8-MIN 10 | (5:59) (Shotgun) D.Carr pass short left to C.Walford for 10 yards, TOUCHDOWN. | P6 |
| | Penalty on MIN-C.Munnerlyn, Illegal Use of Hands, declined. | |
| | S.Janikowski extra point is GOOD, Center-J.Condo, Holder-M.King. | |
| | MIN 13 OAK 7, 9 plays, 68 yards, 4:39 drive, 9:06 elapsed | |
| S.Janikowski kicks 4 | 4 yards from OAK 35 to MIN 21. M.Pruitt to MIN 33 for 12 yards (J.Olawale). | |
| Minnesota Vikings | at 5:54, (1st play from scrimmage 5:49) | |
| 1-10-MIN 33 | (5:49) T.Bridgewater pass incomplete short left to Z.Line. | |
| | PENALTY on OAK-T.Carrie, Defensive Holding, 5 yards, enforced at MIN 33 - No Play. | X12 |
| <u>1-10-MIN 38</u> | (5:42) T.Bridgewater sacked at MIN 38 for 0 yards (C.Lofton). | |
| 2-10-MIN 38 | (4:57) A.Peterson up the middle to MIN 35 for -3 yards (D.Williams, B.Mayowa). | |
| 3-13-MIN 35 | (4:10) (Shotgun) T.Bridgewater sacked at MIN 29 for -6 yards (K.Mack). | |
| 4-19-MIN 29 | (3:39) (Punt formation) PENALTY on MIN-E.Robinson, False Start, 5 yards, enforced at MIN 29 - No Play. | |
| 4-24-MIN 24 | (3:31) J.Locke punts 50 yards to OAK 26, Center-K.McDermott. T.Carrie pushed ob at OAK 26 for no gain (R.Blanton). | |
| Oakland Raiders at | | |
| 1-10-OAK 26 | (3:21) (Shotgun) D.Carr pass deep left to A.Cooper to MIN 36 for 38 yards (A.Sendejo). | P7 |
| 1 10 0111 20 | Penalty on MIN-X.Rhodes, Defensive Holding, declined. | 1, |
| <u>1-10-MIN 36</u> | (2:53) (Shotgun) D.Carr pass short right to M.Reece to MIN 36 for no gain (C.Greenway, T.Newman). | |
| 2-10-MIN 36 | (2:17) L.Murray up the middle to MIN 34 for 2 yards (L.Joseph). | |
| Two-Minute Warnin | | |
| 3-8-MIN 34 | ع (2:00) (Shotgun) D.Carr pass deep right to A.Holmes for 34 yards, TOUCHDOWN [H.Smith]. | P8 |
| 5 5 1111 57 | S.Janikowski extra point is GOOD, Center-J.Condo, Holder-M.King. | 10 |
| | S.Janikowski ekita pullit is OOOD, Center-J.Condo, Holder-WI.Killy. | |

Minnesota Vikings at 1:52

Play By Play

B.Walsh extra point is GOOD, Center-K.McDermott, Holder-J.Locke.

R13

| MIN 20 OAK 14, 0 plays, 93 yards, 0:13 drive, 13:21 elapsed |
|--|
| rds from MIN 35 to OAK -2. T.Jones to OAK 21 for 23 yards (E.Robinson, A.Exum). |
| t 1:39, (1st play from scrimmage 1:35) |
| (1:35) (Shotgun) PENALTY on OAK-T.Bergstrom, False Start, 5 yards, enforced at OAK 21 - No Play. |
| (1:35) (Shotgun) D.Carr pass short left to M.Rivera to OAK 15 for -1 yards (T.Newman). |
| (1:11) (No Huddle, Shotgun) D.Carr pass incomplete short right to M.Rivera (T.Newman). |
| (1:07) (Shotgun) D.Carr pass short middle to M.Rivera to OAK 18 for 3 yards (L.Joseph). FUMBLES (L.Joseph), and recovers at OAK 19. M.Rivera to OAK 19 for no gain (L.Joseph). Timeout #2 by MIN at 00:58. |
| (:58) M.King punts 48 yards to MIN 33, Center-J.Condo, downed by OAK. |
| PENALTY on OAK-T. Jones, Interference with Opportunity to Catch, 15 yards, enforced at MIN 33. |
| at 0:49 |
| (:49) (Shotgun) T.Bridgewater pass short right to S.Diggs to OAK 43 for 9 yards (D.Hayden). The Replay Official reviewed the pass completion ruling, and the play was Upheld. The ruling on the field stands. |
| (:42) (Shotgun) M.Asiata right guard to OAK 37 for 6 yards (K.Mack). |
| (:23) (No Huddle, Shotgun) T.Bridgewater pass incomplete deep right to K.Rudolph [M.Edwards]. |
| (:15) (Shotgun) T.Bridgewater pass short left to J.Wright to OAK 35 for 2 yards (M.Smith, M.Edwards). |
| Timeout #3 by MIN at 00:04. |
| Timeout #1 by OAK at 00:04. |
| (:04) B.Walsh 53 yard field goal is No Good, Wide Right, Center-K.McDermott, Holder-J.Locke. |
| |

| END OF QUARTER | | Time | F | irst D | owns | | Efficiencies | | |
|-------------------|-------|------|---|--------|------|---|--------------|--------|--|
| | Score | Poss | R | Р | Х | Т | 3 Down | 4 Down | |
| Minnesota Vikings | 20 | 7:54 | 3 | 1 | 1 | 5 | 0/2 | 0/0 | |
| Oakland Raiders | 14 | 7:06 | 2 | 5 | 0 | 7 | 2/3 | 0/0 | |

Third Quarter

Play By Play

OAK elects to Receive, and MIN elects to defend the South goal.

11/15/2015

| | ed from MIN 25 to and zone. To | e | • | | | | | | | |
|-----------------------------------|---|--------------|----------|------------|---------|----------------|----------|-------------|------------------------------------|-----|
| Oakland Raiders at | ds from MIN 35 to end zone, To | uchback. | | | | | | | | |
| 1-10-OAK 20 | (15:00) L.Murray left guard to | OAK 22 f | or 2 va | urds (L.Je | seph: 7 | Г Newman) | | | | |
| 2-8-OAK 22 | (14:21) (Shotgun) D.Carr sack | | | | | | | | | |
| 3-13-OAK 17 | (13:36) (Shotgun) D.Carr pass | | | | | | ards (C | Munnerl | lvn) | P9 |
| <u>1-10-OAK 32</u> | (13:10) K.Barnes reported in a | - | | | | • | | | • | ., |
| 2-5-OAK 37 | (12:34) (Shotgun) L.Murray le | • | | | | | e juiu | | | |
| 3-4-OAK 38 | (11:54) (Shotgun) D.Carr pass | | | • | | | rds (A | Barr) | | P10 |
| 1-10-OAK 43 | (11:13) (Shotgun) D.Carr pass | | | | | • | | | | |
| 2-10-OAK 43 | (11:08) D.Carr pass incomplet | | | - | | | | | | |
| 3-10-OAK 43 | (11:03) (Shotgun) D.Carr pass | • | | - | | | ls (C.M | lunnerlvn. | C.Greenway) [T.Johnson]. | |
| 4-4-OAK 49 | (10:15) M.King punts 48 yard Minnesota challenged the kick | s to MIN 3 | , Cente | er-J.Cond | o, dow | ned by OAK | -K.Too | omer. | eld stands. (Timeout #1 at 10:03.) | |
| Minnesota Vikings a 1-10-MIN 3 | (10:03) A.Peterson up the mid | dla ta MIN | [10 for | . 7 vorde | (A Smi | ith) | | | | |
| 2-3-MIN 10 | (9:32) A.Peterson up the midd | | | • | | <i>.</i> | | | | |
| 3-1-MIN 12 | (8:49) A.Peterson right tackle | | | | | <i>,</i> | | | | R14 |
| 1-10-MIN 14 | (8:04) T.Bridgewater pass sho | | | | | | | h) | | K14 |
| 2-13-MIN 11 | (7:20) (Shotgun) T.Bridgewater | | | | | | 1.51110 | | | |
| 3-13-MIN 11 | (7:14) (Shotgun) T.Bridgewate | • | - | | | | N 22 fc | or 11 vard | s (M Edwards) | |
| 4-2-MIN 22 | (6:31) J.Locke punts 53 yards | • | | | • | | | • | | |
| Oakland Raiders at | | 10 0/11 25 | , cent | | Dermot | a. r.earne a |) 0/ IIC | 27 101 2 y | | |
| 1-10-OAK 27 | (6:22) (Shotgun) J.Olawale lef | t guard to (| DAK 3 | 3 for 6 v | ards (D |) Hunter, L. J | oseph) | | | |
| 2-4-OAK 33 | (5:48) (Shotgun) L.Murray up | - | | | | | • | | | |
| 3-2-OAK 35 | (5:08) J.Olawale up the middle | | | | • | | , , | | | R11 |
| 1-10-OAK 37 | (4:16) (Shotgun) D.Carr pass | | | • | | | (H.Sm | nith. C.Gre | eenway). | |
| 2-2-OAK 45 | (3:30) K.Barnes reported in as | • | | • | | • | | | | R12 |
| 1-10-50 | (2:46) (Shotgun) D.Carr pass i | • | | • | | j | | j., | | |
| 2-10-50 | (2:39) (Shotgun) D.Carr sacke | - | | | (L.Jos | eph). | | | | |
| 3-20-OAK 40 | (1:52) (Shotgun) D.Carr pass | | | | | | ds (A. | Barr). | | |
| 4-12-OAK 48 | (1:08) M.King punts 42 yards | | | | | • | | | For 9 yards (T.Jones). | |
| Minnesota Vikings a | nt 1:01 | | | | | | | | | |
| 1-10-MIN 19 | (1:01) T.Bridgewater pass inco | omplete she | ort righ | nt [R.Arn | istrong |]. | | | | |
| 2-10-MIN 19 | (:51) A.Peterson right guard to | • | | - | | - | | | | |
| 3-4-MIN 25 | (:06) (Shotgun) T.Bridgewater | scrambles | right e | end push | ed ob a | t MIN 43 for | 18 yar | rds (A.Sm | ith). | R15 |
| END OF QUARTE | R | Time | Fi | rst Dow | ns | Е | fficien | cies | | |
| | Score | Poss | R | P y | к т | 3 Dow | 'n | 4 Down | | |
| Minnesota Vikings | 20 | 4:42 | 2 | | 0 2 | | | 0/0 | | |
| Oakland Raiders | 14 | 10:18 | 2 | 2 | 0 4 | 3/5 | | 0/0 | | |

4 0 .

| Play By Play | Fourth Quarter | 1/15/2015 |
|-----------------------------------|---|-------------|
| Minnesota Vikings c | - | 1,10,2010 |
| <u>1-10-MIN 43</u> | (15:00) A.Peterson left end to OAK 44 for 13 yards (N.Allen). | R16 |
| 1-10-OAK 44 | (14:34) A.Peterson left guard to OAK 36 for 8 yards (C.Woodson). | |
| 2-2-OAK 36 | (13:50) A.Peterson up the middle to OAK 21 for 15 yards (D.Hayden). | R17 |
| <u>1-10-OAK 21</u> | (13:05) A.Peterson right tackle to OAK 23 for -2 yards (C.Lofton). | |
| 2-12-OAK 23 | (12:21) (Shotgun) T.Bridgewater sacked at OAK 29 for -6 yards (A.Smith). OAK-M.Edwards was injured during the play. His return is Probab | ole. |
| 3-18-OAK 29 | (11:36) A.Peterson up the middle to OAK 21 for 8 yards (D.Amerson). | |
| 4-10-OAK 21 | (10:57) B.Walsh 39 yard field goal is BLOCKED (K.McGill), Center-K.McDermott, Holder-J.Locke. | |
| Oakland Raiders at | t 10:53 | |
| 1-10-OAK 29 | (10:53) L.Murray right tackle to OAK 33 for 4 yards (B.Watts, A.Sendejo). | |
| 2-6-OAK 33 | (10:17) (Shotgun) D.Carr pass short left to A.Cooper to OAK 35 for 2 yards (C.Munnerlyn). | |
| 3-4-OAK 35 | (9:47) (Shotgun) D.Carr pass incomplete short right to A.Cooper. | |
| 4-4-OAK 35 | (9:42) M.King punts 50 yards to MIN 15, Center-J.Condo. M.Sherels to MIN 21 for 6 yards (R.Armstrong). | |
| Minnesota Vikings | at 9:31 | |
| 1-10-MIN 21 | (9:31) A.Peterson up the middle to MIN 22 for 1 yard (D.Williams, J.Ellis). | |
| 2-9-MIN 22 | (8:52) (Shotgun) T.Bridgewater pass short middle to S.Diggs to OAK 41 for 37 yards (T.Carrie). | P18 |
| <u>1-10-OAK 41</u> | (8:06) A.Peterson up the middle to OAK 38 for 3 yards (D.Williams; M.Edwards). | |
| 2-7-OAK 38 | (7:22) (Shotgun) T.Bridgewater pass short middle to K.Rudolph to OAK 31 for 7 yards (D.Hayden). | P19 |
| <u>1-10-OAK 31</u> | (6:45) A.Peterson up the middle to OAK 26 for 5 yards (M.Edwards). | |
| 2-5-OAK 26 | (6:08) A.Peterson up the middle to OAK 20 for 6 yards (M.Edwards, C.Lofton). | R20 |
| <u>1-10-OAK 20</u> | (5:30) M.Asiata up the middle to OAK 19 for 1 yard (D.Williams). | |
| 2-9-OAK 19 | (4:48) T.Bridgewater pass short right to M.Pruitt to OAK 16 for 3 yards (C.Lofton, M.Edwards). | |
| 3-6-OAK 16 | (4:00) (Shotgun) T.Bridgewater pass incomplete deep left to M.Wallace. | |
| 4-6-OAK 16 | (3:54) B.Walsh 34 yard field goal is GOOD, Center-K.McDermott, Holder-J.Locke. | |
| | MIN 23 OAK 14, 10 plays, 63 yards, 5:41 drive, 11:10 elapsed | |
| B.Walsh kicks 60 ya | rds from MIN 35 to OAK 5. T.Jones to OAK 21 for 16 yards (M.Asiata). | |
| Oakland Raiders at | t 3:50, (1st play from scrimmage 3:43) | |
| 1-10-OAK 21 | (3:43) (Shotgun) D.Carr pass short left to M.Rivera to OAK 26 for 5 yards (C.Munnerlyn). | |
| 2-5-OAK 26 | (3:21) (No Huddle, Shotgun) D.Carr pass deep left to A.Cooper pushed ob at OAK 43 for 17 yards (X.Rhodes). | P13 |
| <u>1-10-OAK 43</u> | (3:16) (Shotgun) D.Carr pass short middle to M.Crabtree to MIN 35 for 22 yards (H.Smith). | P14 |
| <u>1-10-MIN 35</u> | (2:55) (No Huddle, Shotgun) D.Carr pass short middle to L.Murray to MIN 27 for 8 yards (A.Barr). | |
| 2-2-MIN 27 | (2:36) (No Huddle, Shotgun) D.Carr pass short left to S.Roberts to MIN 22 for 5 yards (X.Rhodes). | P15 |
| <u>1-10-MIN 22</u> | (2:30) (Shotgun) D.Carr pass incomplete short right to C.Walford (B.Robison). | |
| 2-10-MIN 22 | (2:27) (Shotgun) D.Carr scrambles up the middle to MIN 11 for 11 yards (A.Sendejo). | R16 |
| <u>1-10-MIN 11</u> | (2:15) (No Huddle, Shotgun) D.Carr pass deep right intended for A.Holmes INTERCEPTED by T.Newman at MIN -8. Touchback. | |
| Minnesota Vikings | | |
| 1-10-MIN 20 | (2:03) A.Peterson right guard for 80 yards, TOUCHDOWN. | R21 |
| | B.Walsh extra point is GOOD, Center-K.McDermott, Holder-J.Locke. | |
| Two-Minute Warnin | | |
| | MIN 30 OAK 14, 1 plays, 80 yards, 0:13 drive, 13:10 elapsed | |
| | rds from MIN 35 to OAK -2. T.Jones to OAK 17 for 19 yards (E.Robinson). | |
| | t 1:50, (1st play from scrimmage 1:42) (1.42)(Cluster) > D(Cluster) = 1 + (1.14) + | |
| 1-10-OAK 17 | (1:42) (Shotgun) D.Carr pass short right to L.Murray to OAK 24 for 7 yards (A.Barr). | |
| 2-3-OAK 24 | (1:35) (Shotgun) D.Carr scrambles right end ran ob at OAK 25 for 1 yard (E.Griffen). | D17 |
| 3-2-OAK 25 | (1:26) (Shotgun) D.Carr pass short middle to M.Rivera to OAK 42 for 17 yards (C.Munnerlyn). | P17 |
| <u>1-10-OAK 42</u> | (1:02) (No Huddle, Shotgun) D.Carr pass short middle to J.Olawale to MIN 44 for 14 yards (T.Waynes; C.Munnerlyn). | P18 |
| 1 10 MIN 44 | Timeout #1 by OAK at 00:54. (:54) (Shotgun) D.Carr pass short right to M.Rivera to MIN 30 for 14 yards (C.Munnerlyn, B.Watts). | P19 |
| <u>1-10-MIN 44</u> 1-10-MIN 30 | | F 19 |
| <u>1-10-MIN 30</u> | (:31) (No Huddle, Shotgun) D.Carr pass short right to M.Rivera to MIN 23 for 7 yards (T.Waynes). | D2 0 |

2-3-MIN 23 (:25) (Shotgun) D.Carr pass short middle to J.Olawale to MIN 10 for 13 yards (C.Munnerlyn). P20

Timeout #2 by OAK at 00:17.

| <u>1-10-MIN 10</u> | (:17) (Shotgun) D.Carr pass incomplete short right to M.Crabtree. |
|--------------------|---|
|--------------------|---|

2-10-MIN 10 (:13) (Shotgun) D.Carr pass incomplete short left to S.Roberts.

3-10-MIN 10 (:08) (Shotgun) D.Carr pass incomplete short right to S.Roberts.

| END OF QUARTER | | Time | F | irst D | owns | | Efficiencies | | |
|-------------------|-------|-------|---|--------|------|---|--------------|--------|--|
| | Score | Poss | R | Р | Х | Т | 3 Down | 4 Down | |
| Minnesota Vikings | 30 | 10:01 | 4 | 2 | 0 | 6 | 0/2 | 0/0 | |
| Oakland Raiders | 14 | 4:59 | 1 | 7 | 0 | 8 | 1/3 | 0/0 | |

Miscellaneous Statistics Report

Minnesota Vikings vs Oakland Raiders

11/15/2015 at O.co Coliseum

Ten Longest Plays for Minnesota Vikings

| Yards | Qtr | Play Start | Play Description |
|-------|-----|-------------|---|
| 80 | 4 | 1-10-MIN 20 | (2:03) A.Peterson right guard for 80 yards, TOUCHDOWN. |
| 37 | 4 | 2-9-MIN 22 | (8:52) (Shotgun) T.Bridgewater pass short middle to S.Diggs to OAK 41 for 37 yards (T.Carrie). |
| 22 | 1 | 1-10-OAK 41 | (3:49) (Shotgun) T.Bridgewater pass short right to M.Wallace to OAK 19 for 22 yards (C.Woodson, N.Allen). |
| 18 | 3 | 3-4-MIN 25 | (:06) (Shotgun) T.Bridgewater scrambles right end pushed ob at MIN 43 for 18 yards (A.Smith). |
| 17 | 1 | 1-10-OAK 19 | (3:12) A.Peterson right end to OAK 2 for 17 yards (C.Woodson). |
| 16 | 2 | 2-3-OAK 40 | (12:54) T.Bridgewater pass short left to A.Peterson to OAK 24 for 16 yards (C.Lofton). |
| 15 | 4 | 2-2-OAK 36 | (13:50) A.Peterson up the middle to OAK 21 for 15 yards (D.Hayden). |
| 14 | 1 | 2-4-OAK 27 | (12:04) A.Thielen right end to OAK 13 for 14 yards (C.Woodson). |
| 13 | 4 | 1-10-MIN 43 | (15:00) A.Peterson left end to OAK 44 for 13 yards (N.Allen). |
| 11 | 1 | 2-8-OAK 11 | (11:06) (Shotgun) T.Bridgewater pass short right to R.Ellison for 11 yards, TOUCHDOWN. |

Ten Longest Plays for Oakland Raiders

| Yards | Qtr | Play Start | Play Description |
|-------|-----|-------------|--|
| 38 | 2 | 1-10-OAK 26 | (3:21) (Shotgun) D.Carr pass deep left to A.Cooper to MIN 36 for 38 yards (A.Sendejo). |
| 34 | 2 | 3-8-MIN 34 | (2:00) (Shotgun) D.Carr pass deep right to A.Holmes for 34 yards, TOUCHDOWN [H.Smith]. |
| 22 | 4 | 1-10-OAK 43 | (3:16) (Shotgun) D.Carr pass short middle to M.Crabtree to MIN 35 for 22 yards (H.Smith). |
| 17 | 4 | 2-5-OAK 26 | (3:21) (No Huddle, Shotgun) D.Carr pass deep left to A.Cooper pushed ob at OAK 43 for 17 yards (X.Rhodes). |
| 17 | 4 | 3-2-OAK 25 | (1:26) (Shotgun) D.Carr pass short middle to M.Rivera to OAK 42 for 17 yards (C.Munnerlyn). |
| 15 | 2 | 1-10-OAK 32 | (10:27) D.Carr pass short right to A.Cooper to OAK 47 for 15 yards (H.Smith). |
| 15 | 3 | 3-13-OAK 17 | (13:36) (Shotgun) D.Carr pass short right to M.Crabtree to OAK 32 for 15 yards (C.Munnerlyn). |
| 14 | 2 | 1-10-MIN 36 | (8:42) K.Barnes reported in as eligible. L.Murray left end to MIN 22 for 14 yards (C.Greenway). MIN-C.Greenway was injured |
| 14 | 4 | 1-10-OAK 42 | (1:02) (No Huddle, Shotgun) D.Carr pass short middle to J.Olawale to MIN 44 for 14 yards (T.Waynes; C.Munnerlyn). |
| 14 | 4 | 1-10-MIN 44 | (:54) (Shotgun) D.Carr pass short right to M.Rivera to MIN 30 for 14 yards (C.Munnerlyn, B.Watts). |

| Touchdown S | Scoring Information | Offense | Defense | Special Teams | | | |
|----------------------------|---------------------|---------|---------|---------------|--|--|--|
| VISITOR | Minnesota Vikings | 2 | 0 | 1 | | | |
| HOME | Oakland Raiders | 2 | 0 | 0 | | | |
| Player Scoring Information | | | | | | | |

| Playe | er Scoring Information | | | | | | | | | | | | | | | |
|-------|------------------------|----|------------|-------------|------|---------------|------|-----------|------------|----|----|-------------|------------|------|--------|--|
| Club | Player | TD | Rush TD | Rec K TD | O TD | Punt In TD | t TD | Fum TD | Misc TD | FG | ХР | 2Pt Rush | 2Pt Rec | Sfty | Points | |
| MIN | B.Walsh | 0 | 0 | 0 | 0 | 0 | 0 | 0 | 0 | 3 | 3 | 0 | 0 | 0 | 12 | |
| MIN | A.Peterson | 0 | 1 | 0 | 0 | 0 | 0 | 0 | 0 | 0 | 0 | 0 | 0 | 0 | 6 | |
| MIN | R.Ellison | 0 | 0 | 1 | 0 | 0 | 0 | 0 | 0 | 0 | 0 | 0 | 0 | 0 | 6 | |
| MIN | C.Patterson | 0 | 0 | 0 | 1 | 0 | 0 | 0 | 0 | 0 | 0 | 0 | 0 | 0 | 6 | |
| OAK | C.Walford | 0 | 0 | 1 | 0 | 0 | 0 | 0 | 0 | 0 | 0 | 0 | 0 | 0 | 6 | |
| OAK | A.Holmes | 0 | 0 | 1 | 0 | 0 | 0 | 0 | 0 | 0 | 0 | 0 | 0 | 0 | 6 | |
| OAK | S.Janikowski | 0 | 0 | 0 | 0 | 0 | 0 | 0 | 0 | 0 | 2 | 0 | 0 | 0 | 2 | |

| Possession Detail | First Ha | alf | Second I | Half | Game | | |
|-----------------------------|----------|-------|----------|-------|---------|-------|--|
| | Visitor | Home | Visitor | Home | Visitor | Home | |
| Largest Lead | 13 | 1 | 16 | 0 | 16 | 1 | |
| Drives Leading | 6 | 0 | 4 | 0 | 10 | 0 | |
| Time of Possession Leading | 14:17 | 0:00 | 14:43 | 0:00 | 29:00 | 0:00 | |
| Largest Deficit | -1 | -13 | 0 | -16 | -1 | -16 | |
| Drives Trailing | 0 | 6 | 0 | 5 | 0 | 11 | |
| Time of Possession Trailing | 0:00 | 11:42 | 0:00 | 15:17 | 0:00 | 26:59 | |
| Times Score Tied Up | | 0 | | 0 | | 0 | |
| Lead Changes | | 3 | | 0 | | 3 | |

Playtime Percentage

Percent of playtime per player on offense, defense and special teams

| | Mir | <i>Perc</i> Inesota Viki | | me per pla | yer on | offense, defense and | | ams Ikland Raide | rs | | |
|---------------|-----|-----------------------------|---------|------------|--------|----------------------|----|---------------------|---------|---------|------------|
| | | Offense | Defense | Special | Teams | | | Offense | Defense | Special | Teams |
| B Fusco | G | 62 100% | | 8 | 28% | D Penn | т | 64 100% | | 2 | 7% |
| M Kalil | т | 62 100% | | 8 | 28% | J Webb | G | 64 100% | | 2 | 7% |
| M Harris | G | 62 100% | | 8 | 28% | A Howard | т | 64 100% | | 2 | 7% |
| T Clemmings | т | 62 100% | | 8 | 28% | T Bergstrom | С | 64 100% | | 2 | 7% |
| J Berger | С | 62 100% | | 2 | | G Jackson | G | 64 100% | | 2 | 7% |
| T Bridgewater | QB | 62 100% | | | | D Carr | QB | 64 100% | | | |
| K Rudolph | TE | 53 85% | | 8 | 28% | | WR | 59 92% | | | |
| A Peterson | RB | 45 73% | | | | M Crabtree | WR | 56 88% | | | |
| S Diggs | WR | 45 73% | | | | S Roberts | WR | 39 61% | | 2 | 7% |
| M Wallace | WR | 42 68% | | | | L Murray | RB | 38 59% | | | |
| R Ellison | TE | 37 60% | | 15 | 52% | • | TE | 30 47% | | 7 | 24% |
| Z Line | FB | 18 29% | | 3 | 10% | M Rivera | TE | 27 42% | | 7 | 24% |
| M Pruitt | TE | 17 27% | | 6 | 21% | | WR | 19 30% | | 16 | 55% |
| J Wright | WR | 17 27% | | | | J Olawale | FB | 17 27% | | 18 | 62% |
| C Johnson | WR | 15 24% | | | | M Reece | FB | 17 27% | | 4 | 14% |
| M Asiata | RB | 13 21% | | 10 | 34% | C Walford | TE | 15 23% | | 1 | 11/0 |
| J McKinnon | RB | 4 6% | | 16 | 55% | K Barnes | T | 3 5% | | 2 | 7% |
| C Patterson | WR | 2 3% | | 3 | 10% | M Smith | LB | 5 570 | 62 100% | 2 | 770 |
| A Thielen | WR | 1 2% | | 17 | 59% | C Woodson | FS | | 60 97% | | |
| A Shepherd | G | 1 2% | | 6 | 21% | N Allen | SS | | 59 95% | 9 | 31% |
| A Sendejo | SS | | 64 100% | 8 | 28% | K Mack | DE | | 55 89% | 9 | 31% |
| H Smith | FS | | 64 100% | 2 | 7% | | CB | | | | 31% |
| X Rhodes | CB | | 64 100% | | | T Carrie A Smith | LB | | 51 82% | 11 | 30% 31% |
| C Greenway | LB | | 63 98% | 2 | 7% | | | | 51 82% | 9 | |
| B Robison | DE | | 62 97% | 2 | 7% | D Hayden | CB | | 51 82% | 2 | 7% |
| E Griffen | DE | | 58 91% | 2 | 7% | C Lofton | LB | | 49 79% | 9 | 31% |
| A Barr | LB | | 57 89% | 2 | 7% | M Edwards | DE | | 48 77% | | |
| T Newman | CB | | 53 83% | | | J Ellis | NT | | 45 73% | 0 | 210/ |
| C Munnerlyn | CB | | 49 77% | 1 | 3% | D Williams | DT | | 40 65% | 9 | 31% |
| L Joseph | NT | | 46 72% | 2 | 7% | D Autry | DT | | 25 40% | 9 | 31% |
| T Johnson | DT | | 44 69% | 1 | 3% | D Amerson | CB | | 22 35% | 0 | 210/ |
| B Watts | LB | | 23 36% | 11 | 38% | S McGee | NT | | 17 27% | 9 | 31% |
| S Floyd | DT | | 23 36% | 1 | 3% | T Mays | FS | | 13 21% | 5 | 17% |
| D Hunter | DE | | 22 34% | 6 | 21% | N Thorpe | CB | | 12 19% | 14 | 48% |
| T Waynes | CB | | 11 17% | 17 | 59% | B Mayowa | DE | | 12 19% | 9 | 31% |
| R Blanton | SS | | 1 2% | 19 | 66% | R Armstrong | LB | | 6 10% | 9 | 31% |
| S Crichton | DE | | | 24 | 83% | B Heeney | LB | | 2 3% | 18 | 62% |
| E Robinson | LB | | | 19 | 66% | L Asante | FS | | 2 3% | 16 | 55% |
| M Sherels | CB | | | 18 | 62% | L Alexander | LB | | | 27 | 93% |
| A Exum | FS | | | 16 | 55% | K McGill | CB | | | 27 | 93% |
| B Walsh | К | | | 15 | 52% | T Jones | RB | | | 18 | 62% |
| J Locke | Р | | | 11 | 38% | K Toomer | LB | | | 13 | 45% |
| K McDermott | LS | | | 11 | 38% | M King | Р | | | 8 | 28% |
| J Trusnik | LB | | | 11 | 38% | | LS | | | 8 | 28% |
| | | | | | | S Janikowski | К | | | 5 | 17% |



GAME RECAP CLIPS RAIDERS VS VIKINGS

BAY AREA NEWS GROUP

Raiders' rush to relevance dealt 30-14 blow by Vikings

By Jimmy Durkin November 15, 2015

OAKLAND -- The Raiders' major push to relevancy took a hit with Sunday's 30-14 loss to the Minnesota Vikings.

Oakland's second-straight loss drops them back below .500 as it prepares for consecutive road games at Detroit and Tennessee.

It came against a team in the Vikings (7-2) that moved into sole possession of first-place in the NFC North with the victory, while the Raiders (4-5) now find themselves looking at a tie for second place in the AFC West with the Kansas City Chiefs routing the Denver Broncos.

Raiders quarterback Derek Carr threw two interceptions in a game for the first time all season and Oakland's running game was muzzled, with Latavius Murray gaining just 48 yards on 12 carries as he played a week after suffering a concussion.

It added up to the Raiders' second two-game losing streak of the season and one they'll need to quickly rebound from if they stand to get back into the playoff hunt.

KEY MOMENTS

With the Raiders trying to rally back late, Derek Carr threw in the end zone to Andre Holmes, who already had one touchdown on the day. But Terence Newman tipped the ball, then corralled the interception with 2:03 remaining to end any thoughts of a comeback. On the next play, Minnesota's Adrian Peterson raced 80 yards for a touchdown that wrapped up the defeat.

The Raiders were very much still in the game thanks to Keith McGill, who got his hand on Blair Walsh's 39-yard field goal with 10:57 to play to keep it a one-score deficit at 20-14. But Oakland failed to take advantage, going three-and-out on its ensuing drive to give Minnesota the ball right back. The Vikings made the most of their second chance as Walsh booted a 34-yard field goal with 3:54 left that gave them the edge they needed.

The first of several back-breakers on the day came late in the first half. The Raiders charged back from a 13-0 deficit to grab a 14-13 lead when Carr hit Holmes from 34 yards out with 1:52 left in the first half. Kicking off into the wind, Sebastian Janikowski squibbed it ad Minnesota's Cordarrelle Patterson had troubling scooping it up initially. But once he did, he was off to the races. Patterson raced up the left sideline and went 93 yards for a touchdown to steal back the momentum and give the Vikings a 20-14 lead at halftime.

IMPACT PLAYERS

TEDDY BRIDGEWATER

The Vikings quarterback didn't put up big numbers, which is typical for him. But his ability to scramble out of pressure was big, particularly a 19-yard run on a third-and-4 late in the third quarter. Minnesota didn't score on that drive, but it was indicative of how Bridgewater made plays when his team needed him too.

ADRIAN PETERSON

The NFL's leading rusher consistently pounded his way through the Raiders defense, finishing with 203 yards. He already had a big day and then exploded for the 80-yard touchdown that sent Raiders fans to the exits.

TERENCE NEWMAN

The Vikings' cornerback had two interceptions on the day. The first came on the Raiders' second possession to set up a field goal that made it 10-0 in the first quarter. The second was essentially the clinch, coming in the end zone with 2:03 to play.

MARIO EDWARDS JR.

Even in a losing effort, the second-round pick had a noteworthy day with 11 tackles, eight of them solo, and a sack of Bridgewater.

SAN FRANCISCO CHRONICLE

Raiders fall flat, lose 30-14 to Vikings

By Vic Tafur November 15, 2015

The answers were not blowing in the wind.

And they weren't really coming after the Raiders' 30-14 loss to the Vikings on Sunday, either.

Oakland couldn't get anything going offensively — after scoring 106 points in its previous three games — and its defense didn't offer any help. Head coachJack Del Rio didn't like the word, "flat," but his team didn't really show a pulse for the first quarter and was quickly down 13-0 five minutes into the second quarter.

The stiff breeze that was blowing all day at the Coliseum definitely cooled off any playoff talk.

What happened? What didn't happen? Why? Del Rio and his players basically shrugged after laying an egg for the first time since the opener and falling to 4-5.

"We just didn't get it done today," Del Rio said. "We lost the turnover battle. ... We wanted to stop (Adrian) Peterson and we didn't get that done. ... They coached better, they played better.

"We have to take our lumps and move on."

Peterson capped a 203-yard day with an 80-yard touchdown run with 1:50 left. It made the final score more indicative of what the paying customers endured, even though Oakland was down only 20-14 going into the fourth quarter.

"We came out sluggish and it bit us in the butt," left tackle Donald Penn said. "We're disappointed, but we're glad there are seven games left. We are sad and down, but still upbeat.

"We lost a game. There is no panic at all."

A week after losing 38-35 in Pittsburgh, the Raiders couldn't get into a rhythm offensively with starting center Rodney Hudson out with a sprained ankle. The run game hardly got going, and the Vikings (7-2) were able to contain receivers Amari Cooper and Michael Crabtree.

Oakland's offense awakened in the second quarter, scoring two touchdowns in a 4:02 span to take a 14-13 lead. But that lasted all of 13 seconds — the time it took Cordarrelle Patterson to return the kickoff 93 yards for a touchdown with 1:39 left in the half.

Because the wind was preventing Sebastian Janikowski from being able to kick it deep, the Raiders opted to squib it. The ball still bounced all the way to Patterson, who briefly bobbled it before grabbing it and racing to the left sideline.

Neiko Thorpe made the mistake of giving up the outside containment. He was blocked and watched Patterson race by him.

"Anytime you have it go all the way for a touchdown, it certainly wasn't executed the way you were looking for it to be executed," Del Rio said. "He made us pay."

The Raiders denied the play deflated them, but Peterson said it had quite an effect on the Vikings.

"It was like I got electrocuted after that play," Peterson said. "It gave us the momentum."

The Raiders didn't really have the push to do much in the second half.

Trailing 23-14, they did take advantage of the Vikings' prevent defense to drive to the 11 with 2:15 to play. On first down, Carr's pass to 6-foot-4 Andre Holmes in the corner of the end zone went off the receiver's hands and 5-10 cornerback Terence Newman pulled down his second interception of the day.

On the next play, Peterson went 80 yards.

"We didn't move the ball as much as we thought we would," Holmes said. "We have to make the plays that come to us."

Take away a 38-yard pass that Cooper jumped to grab, and Carr completed only eight other passes to Cooper and Crabtree for 96 yards. The Vikings tackle well, so there weren't a lot of yards to be had after catches.

The Raiders' quarterback threw touchdown passes to Clive Walford and Holmes, and made more plays than counterpartTeddy Bridgewater. Carr, though, threw two interceptions. The QB picked four spots ahead of him last year didn't throw any.

Carr said it was merely a bad day at the office, and his teammates agreed.

"If you look back and worry about the losses, they will pile up on you for real," defensive end Khalil Mack said.

Raiders' 3 notables

RB Adrian Peterson: The Raiders got off to a good start, holding the Vikings' RB to 21 yards on his first six carries. Then he ran for 182 yards on the next 20.

QB Derek Carr: Threw two interceptions and didn't get into a rhythm, outside of a five-minute span in the second quarter. Was under pressure a lot as offensive line struggled at times.

WR Cordarrelle Patterson: He touched the ball twice all afternoon. One was a 6-yard run. The other time, he picked it up off the ground and ran a kickoff back 93 yards for a touchdown — and the lead. And that was the ballgame.

CSN BAY AREA

Instant Replay: Raiders lose to Vikings at home, fall to 4-5

By Scott Bair November 15, 2015

OAKLAND – The Raiders typically start fast, jump out to quick leads and dictate early tempo. The Minnesota Vikings played that role on Sunday afternoon at O.co Coliseum.

They scored a touchdown on their first series, tacked on some field goals and got some magic from special teams.

This game was a grinder for the hometown team outside a stretch where the Raiders offense cranked up. The Vikings played solid, fundamental defense. They didn't turn the ball over, got two big takeaways and a kickoff return touchdown from Cordarrelle Patterson eventually surged to a 30-14 victory.

The Raiders are 4-5 and fall under .500 for the first time since Week 5. They didn't play bad, but the offense couldn't get cranking and eventually made a few mistakes.

The biggest came with the Raiders on the comeback trail late in the fourth quarter. Carr's second interception of the day came 11 yards from pay dirt. He was trying to find Andre Holmes but Terence Newman got in the way, eliminating any hope of a late-game comeback.

Star running back Adrian Peterson compounded that mistake on the next play, with an 80-yard touchdown run that iced a Vikings victory with less than two minutes remaining.

Peterson found a solid rhythm in the second half and kept it cranking, especially on a fourth-quarter drive that put the Vikings up two scores. Peterson finished with 203 yards on 26 carries, a solid showing turned great with his big touchdown run.

Raiders quarterback Derek Carr completed 29-of-43 passes for 302 yards, two touchdowns and two costly interceptions in the loss. The Raiders ran well at times, but weren't able to sustain enough drives to get on top of the Vikings.

The Minnesota defense was as good as advertised, especially in pass defense. That helped the Vikings fast start stand.

The Vikings scored 13 straight points to start the game with a Teddy Bridgewater touchdown pass and two field goals from kicker Blair Walsh.

One of them came from a Carr interception. The Raiders quarterback tried to force one to Amari Cooper and Terence Newman stole it instead, setting up a field goal that would put the Vikings up 10-0.

The Raiders eventually kicked it in gear, using big plays to get back in it. Carr worked his offense downfield and found the end zone on a 10-yard touchdown pass to Clive Walford. He doubled down on the next series, completing a four-play touchdown drive with a 34-yard strike to Andre Holmes.

Vikings' tide-turning return: The Raiders were down double digits in the first quarter, but jumped on top with 14 straight points. They were feeling good near halftime, hoping to take momentum into the break.

Didn't happen. Cordarrelle Patterson stole it back on the ensuing kickoff. He fielded a squib kick and returned it 93 yards down the left sideline for a touchdown. The Vikings set up a return left, and had plenty of protection as he headed downfield.

McGill's big block: The Vikings were in position to go up two scores on with a 39-yard field goal, but Blair Walsh's effort was blocked by reserve cornerback Keith McGill. He got a hand on it, which sent the attempt wide right and well short of the uprights.

That kept the Raiders deficit with 11 minutes left in the game.

Injury update: Raiders cornerback DJ Hayden went down with an ankle injury in the first quarter, but returned later in that period. He started at cornerback opposite TJ Carrie, who returned to the position with Nate Allen back at safety.

Hudson among inactives: Center Rodney Hudson was doubtful to play Sunday after missing the practice week with a sprained right ankle.

Hudson was seen on the field without crutches or a walking boot protecting his ankle, but he wasn't ready to play a game a week after getting hurt. Tony Bergstrom started in his place.

Other Raiders inactives: CB Dexter McDonald, WR Rod Streater, OL Matt McCants, RB Roy Helu, LB Neiron Ball, TE Gabe Holmes.

What's next: The Raiders start a two-game road trip in Detroit, where they'll face a Lions team fresh off a victory against the rival Green Bay Packers.

THE ASSOCIATED PRESS

Peterson helps Vikings run past Raiders 30-14 By Josh Dubow November 16, 2015

OAKLAND, Calif. (AP) — A game billed as a matchup between emerging second-year quarterbacks Teddy Bridgewater and Derek Carr was overshadowed by a more established star.

Adrian Peterson ran for 203 yards and a touchdown in his record-tying sixth career 200-yard game, Cordarrelle Patterson returned a kick 93 yards for a score and the Vikings beat the Oakland Raiders 30-14 on Sunday to take over sole possession of first place in the NFC North.

Peterson has four straight games with at least 100 yards and leads the NFL with 961 yards on the ground this season. Peterson also tied O.J. Simpson with his sixth 200-yard game, getting there with an 80-yard TD in the closing minutes.

"I was wired up," Peterson said. "Even after that play, I could have gone longer. That's a good thing. It makes me feel good to know in a tough-fought game, even after making the big play I still was ready and wired to go more if we needed it."

Bridgewater threw a touchdown pass, and the Vikings (7-2) held the Raiders' potent offense in check. Minnesota has won five straight games heading into next week's division showdown at home with Green Bay (6-3).

Carr threw for 302 yards and two touchdowns for Oakland, but also was intercepted twice. The Raiders (4-5) lost their second straight game to fall further behind in the AFC playoff race.

"We lost a game. We're not about to go crazy," left tackle Donald Penn said. "There's no panic at all, none of that at all. We're positive and upbeat. We're a little sad because we know we left a lot out on the field today."

Here are some other takeaways from Minnesota's win:

MOMENTUM CHANGER: The Raiders erased a 13-0 deficit with two touchdown passes from Carr in the second quarter. The lead lasted just 13 seconds. Patterson bobbled a squib kick from Sebastian Janikowski before taking it back all the way untouched for his third career kick return touchdown, making it 20-14 at the break.

"It was certainly a momentum breaker," Raiders coach Jack Del Rio said. "We had really captured the momentum and were playing well at that time so it was definitely a blow."

HEALTHY HEAD: Bridgewater showed no ill effects from the concussion that knocked him out of last week's win over St. Louis. He was limited early in the week in practice and not cleared to play until Friday. He completed 14 of 22 passes for 140 yards and scrambled for 23 more as he was able to avoid some of the heavy pressure applied by the Raiders.

"Last week is in the past," he said. "I can't let one play or one hit determine the way I play the next game. I'm still going to continue to play the game the way I play it."

RUN TO DAYLIGHT: The run defense had been the strength for the Raiders early in the season. But after big days by Pittsburgh's DeAngelo Williams and Peterson the past two weeks, that has all changed. Oakland has allowed 458 yards rushing the past two games after giving up just 453 the previous six. Peterson had 137 of his yards in the fourth quarter.

"You have to be sharp the whole game with him," linebacker Malcolm Smith said. "Obviously, he made us pay. We just have to be sharper, more detailed and just finish better. Obviously, that's been kind of our downfall."

TRAVELING SHOW: Minnesota got its first win in the Pacific Time Zone since beating San Francisco in 2007. The Vikings had lost their last four trips to the West Coast, including a 20-3 loss to San Francisco to open the season.

"People always say you can't win on the road, you can't do this, but it's not about where you play, it's about how you play," coach Mike Zimmer said. TOUGH TACKLE: Vikings safety Antone Exum Jr. tackled a fan who ran onto the field before a kickoff in the fourth quarter. Exum held the fan down long enough for security to apprehend him.



RAIDERS FEATURE CLIPS

TABLE OF CONTENTS

| Head Coach Jack Del Rio | 2-12 |
|-------------------------------------|-------|
| Offensive Coordinator Bill Musgrave | 13-14 |
| LB Neiron Ball | 15-24 |
| QB Derek Carr | 25-34 |
| WR Amari Cooper | 35-39 |
| WR Michael Crabtree | 40-42 |
| DE Mario Edwards Jr. | 43-46 |
| G/C Jon Feliciano | 47-50 |
| DE Khalil Mack | 51-55 |
| RB Latavius Murray | 56-57 |
| T Donald Penn | 58-60 |
| WR Seth Roberts | 61-63 |
| TE Clive Walford | 64-67 |
| DT Dan Williams | 68-71 |
| S Charles Woodson | 72-73 |

OAKLAND RAIDERS FEATURE CLIPS

HEAD COACH JACK DEL RIO

BAY AREA NEWS GROUP

Looking into Jack Del Rio's past for clues about the future By Jerry McDonald September 13, 2015

From the time he was a kid growing up in Hayward until his early 30s, Jack Del Rio was too busy playing football to think much about coaching it.

But it's telling that his coaches, from youth sports to Hayward High to John Robinson at USC, remain close friends and mentors. As his career as an NFL linebacker progressed, Del Rio began to see himself as a budding NFL head coach.

He learned about enthusiasm and dedication from Jimmy Johnson while a member of the Dallas Cowboys from 1989 to 1991. Then he moved on to the Minnesota Vikings, where head coach Dennis Green, defensive coordinator Tony Dungy and offensive coordinator Brian Billick provided a triple shot of coaching philosophy and wisdom.

Yet upon retirement, after Johnson had cut him from the Miami Dolphins in 1996, Del Rio was all set to begin his second career as a financial consultant. He'd even spent the previous four offseasons with Merrill Lynch.

But football wouldn't let him go. At Dungy's urging, Del Rio decided to see what the football coaching market had to bear. It was yet another coaching giant, Mike Ditka, who hired him as an assistant with the New Orleans Saints in 1997. (An eight-year stint as head coach of the Jacksonville Jaguars would begin in 2003.)

So how will Del Rio, hired by the Raiders in January, fare in his second head coaching stint? We posed that question to the list of top-shelf NFL coaches who helped shape the football leader he is today.

JIMMY JOHNSON

Del Rio signed with the Cowboys in 1989 after two years with the Kansas City Chiefs, the same season Johnson was hired from the University of Miami.

Johnson ran a brutally tough camp and turned over most of the roster within three seasons, during which time the Cowboys went from 1-15 to 7-9 to 11-5. Del Rio, a starting linebacker all three seasons, had a role in turning around a failing NFL franchise.

"Jack was smart, tough, very much a leader," Johnson said. "We didn't talk about it at the time, but I could certainly tell he had all the qualities he would need to be a head coach. Later, when he had a chance to be the head coach in Jacksonville, I recommended him highly."

Del Rio recalled Johnson's physical, two-a-day practices in the sweltering heat of Austin, Texas. Regardless of the conditions, Johnson demanded to see a fire from his team every day.

"Jimmy Johnson reminded me of the passion necessary to play at a high level, the commitment necessary," Del Rio said.

OAKLAND RAIDERS FEATURE CLIPS

Del Rio departed as an unrestricted free agent just as the Cowboys were headed to their first Super Bowl championship under Johnson. But he signed on for a second dose of Johnson when the coach joined Miami in 1996.

With the Dolphins, Del Rio learned firsthand that a head coach must make tough decisions. Johnson cut Del Rio because of the presence of Zach Thomas, a fifth-round draft pick out of Texas Tech.

"Releasing Jack was one of the most difficult things I ever had to do in coaching," Johnson said. "I told him I didn't bring him in to be a second-string player, and I had a young player who was ready to start."

Johnson, a Fox Sports analyst, believes Del Rio and defensive coordinator Ken Norton Jr., a Cowboys linebacker alongside Del Rio, will change the way the Raiders play defense.

"At Dallas, we always tried to be aggressive, and if you look at what Ken did in Seattle, I'm sure that's what they have in mind," Johnson said.

DENNIS GREEN

Green was already a Jack Del Rio fan after watching him play at USC, so it was no surprise that he scooped up the linebacker when a contract agreement couldn't be reached with the Cowboys. Like Johnson had been, Green was in his first year as an NFL head coach.

"We knew we were starting a new program, and when you're trying to rebuild, you want guys who are natural leaders," Green said. "That's what Jack brought us. I think maybe there was a perception his career was over, but we didn't feel that way."

The Vikings went from 8-8 to 11-5 in Green's first year. Del Rio's four-season stretch in Minnesota was his longest with an NFL team.

Green, having worked for the 49ers and Bill Walsh, believed in keeping players fresh with less contact during practices and more work in the classroom. Del Rio responded with his only Pro Bowl season in 1994 at age 31.

"If you're going to run around and be a speed team, you have to be fresh to do that," Green said. "Jack not only helped us, but established his own name as a player."

Green, who was close with Al Davis and whose name came up periodically in Raiders coaching searches, likes Del Rio's chances of turning things around in Oakland.

"He's got to come in and be very insistent. If you want to have the least number of penalties, be insistent on it," Green said. "You want to rely on the tradition of what has been established. I don't care if it was 20 years ago, it's there.

"It's what Al always wanted, and it's a shame he's not here right now because Jack is the kind of guy he's always respected, and he's going to do a great job."

TONY DUNGY

Dungy, Green's defensive coordinator in Minnesota from 1992 through 1995, was the first person to put the bug in Del Rio's ear about coaching when he took over the head job in Tampa Bay.

OAKLAND RAIDERS FEATURE CLIPS

"I told him it's something I thought he'd be good at," Dungy said. "He was intrigued but wanted to play another year. Then Jimmy signed him in Miami, and I was never able to coach with him."

As middle linebacker of the Vikings, Del Rio did more than simply digest Dungy's weekly game plan.

"He was one of those guys who was always wondering not only what we were going to call, but why we were going to call it," Dungy said. "He had a lot of suggestions, and it was a lot of fun coaching him."

Dungy, who led the Bucs to an NFC championship game but didn't win a Super Bowl until he had moved on to the Indianapolis Colts, believes Del Rio's first go-round as a head coach will help him with the Raiders.

"You definitely learn things," Dungy said. "I think the second time you have a little more credibility when you go into training camp and into that first game. He is coming to Oakland with a track record, has coached playoff teams. He's seen what does work, what might not work. And a chance to start over again can be invigorating."

While Del Rio may not have known he was going into coaching, Dungy said he was always looking at the Vikings from the perspective of the entire team and not just his own unit.

"Jack wasn't a guy who was there to play his position and nothing else," Dungy said. "He talked to everybody. He built relationships with the entire team."

BRIAN BILLICK

One of the relationships Del Rio built was with Billick, the Vikings' offensive coordinator.

"I wasn't on the defensive side of the ball, but was around him and you knew he was a very smart player. You knew if he was one of those guys who wanted to get into coaching, he could."

Many former players simply aren't aware of the time demands of an assistant coach, with a fraction of the salary they were getting as players.

"A lot of guys say, 'Yeah, I think I'll coach,' " Billick said. "Then they say, 'You mean I don't get Tuesdays off? I have to be here until how late? And you're going to pay me how much?' "

Billick described Del Rio as a "good player who played beyond his ability," and like Dungy, took notice of how he interacted with teammates and coaches.

When Billick became coach of the Baltimore Ravens, he hired Del Rio to coach a group of linebackers that included Ray Lewis, Jamie Sharper and Peter Boulware.

Billick said Del Rio's reputation as a former player carried some weight initially, but that it was his ability to coach and teach that made him a success.

"You have credibility and players respond to it. But then, it's 'What can you do for me?' " Billick said. "I thought Jack would be a perfect fit for Ray Lewis. Jack was such a well-prepared mental player, and I think Ray tapped into that with Jack more than anything else."

Billick said the timing is right for Del Rio in Oakland.

"They've got a quarterback, they've rectified issues with the checkbook, so to speak," Billick said. "There was a price to pay for a few years, and no question Dennis Allen paid for that. But I think now they've got the potential to go forward with a playoff-caliber team."

MIKE DITKA

Ditka never had Del Rio as a player, but had admired his game from afar. Once Del Rio determined the financial consulting business wasn't for him, Ditka was happy to help him stay in the game.

Del Rio's title was "assistant strength and conditioning coach," but mostly it was a way to get him in the building and get started on his career.

"I reached out because he had a good football mind, I knew he was looking for a job, and it was one of the best decisions we made," Ditka said. "We didn't win a lot of games there, but I take the blame for that. We had good coaches, and Jack was one of them."

Del Rio began working with linebackers in his second season in New Orleans, and Ditka said by the end of the season "he was calling the plays," although not listed as the coordinator.

Mindful of his experience in New Orleans, Ditka thinks Del Rio has a chance to do well in Oakland, but realizes it's a tough job.

"Listen, it hasn't been a bed of roses out there," Ditka said. "I don't think somebody is going to come in and wave the magic wand and change it overnight. The trick is to put the pieces into the puzzle. I think that's what they're trying to do right now, and Jack is a good man to start with."

Del Rio to Raiders: Pride of Hayward comes home

By Daniel Brown January 14, 2015

Hayward High sits 10.1 miles from the Oakland Coliseum. If all is clear on I-880 North, the commute should take less than 15 minutes.

It took Jack Del Rio almost 34 years. But at long last, the East Bay native, whose father worshipped Raiders stars like Ken Stabler and John Matuszak, will be working for his home team.

The Raiders hired Del Rio, 51, on Wednesday to serve as their next head coach. Among the first to hear the news were Del Rio's old pals from Hayward High. Andy Miller, a friend since the fifth grade, said he got a text from Del Rio early Wednesday morning.

Miller declined to read the exact contents of the exchange but said the message was, essentially: I'm coming home and I'm proud to be leading the Silver & Black.

"It's almost impossible to believe. It's something I've been dreaming about since he got into coaching," Miller said. "To have him come home to the Raiders just boggles the mind."

Del Rio, who graduated in '81, was a three-sport star at Hayward High -- football, baseball and basketball -- and remains closely connected to the school. His former teammates include Don Wakamatsu, the Kansas City

Royals bench coach and former Seattle Mariners manager, who said Wednesday that he was "thrilled for him. I think it's the perfect place."

Del Rio, previously a head coach with the Jacksonville Jaguars, is the second Hayward High graduate to coach in the NFL. Bill Walsh, a Hall of Famer with the 49ers, played running back at the school.

Wakamatsu, like others who knew Del Rio growing up, recall a player who was good at whatever sport he tried. But they stressed that Raiders fans should know their new coach has brains, too.

Miller, now an attorney in Pleasant Hill, remembered playing alongside the linebacker on the freshman football team. The coach had a "very simple defense," he said, so Del Rio sometimes shrugged off one of the three blitz packages being signaled from the sideline.

"Jack would look over at the coach and get the call and then he would ignore what the coach said and then call his own defense," Miller said. "That was as a freshman."

Around that same time, Miller said Del Rio would come over to his house sometimes and sit there drawing up X's and O's on binder paper. He's hoping he still has a few of those schemes in his boxes of childhood souvenirs.

Wakamatsu, who also grew up to coach at the Coliseum -- as the A's bench coach in 2008 -- said Del Rio "had a great feel for whatever game he played. That leads to where he is now. I think he understood defenses. He understood the bigger picture in whatever he did. It's no shock to me that he's doing all this now."

'WE CAN BEAT ANYBODY'

Del Rio, who was born in Castro Valley, played 11 seasons as an NFL linebacker and made the Pro Bowl in 1994 while with the Minnesota Vikings. In his previous stint as a head coach, he went 68-71 (.489) for the Jacksonville Jaguars from 2003-11.

Along they way, friends say, he's demonstrated an attitude his father taught him in Little League. Jack Sr. -even the other boys called him "Pops" -- was a Raiders fan who admired the way John Madden's teams embraced the underdog role.

"That's really where that mindset of, 'We can beat anybody' came from," said Jim Gurule, who was two years behind Del Rio at Hayward High and grew up to become a distinguished rugby coach. "That's very much from the Raiders days and the Super Bowls that they were winning at that time."

Del Rio remains so grateful to his Hayward High mentors that when he coached against the 49ers at Candlestick Park in 2009, he invited former coaches to the game. That included Jim Bisenius (baseball), Charley Kendall (basketball), Joe Fuccy (basketball) and Jeff Rankin (football).

"There's no question the man I am today, the type of coach I am, they all have shaped who I am," Del Rio said at the time. "I definitely appreciate that. I'm talking about Little League coaches, youth coaches, high school coaches, all the way through."

Del Rio had a lot of coaches because he played a lot of sports. He was a sensational shooter in basketball who once hit a turnaround jumper at the buzzer to beat powerhouse Berkeley High. Wakamatsu said he thinks his friend once topped 50 points in a game. ("He was the prototypical 6-foot-4, 240 guard," he joked.)

Del Rio was also a power-hitting catcher/pitcher/first baseman who went on to spend some time behind the plate at USC. His teammates included a wild-armed left-hander named Randy Johnson, who was recently elected to the Baseball Hall of Fame.

"Randy had wicked movement. He crossed me up once and got me right in the cup," Del Rio once told The Denver Post. "At UCLA's baseball stadium. And, of course, they all delighted in that."

The Toronto Blue Jays liked him enough to draft him in the 22nd round out of Hayward High in 1981, but his high school teammates knew all along that his future was in football. Del Rio proved that on the same field where he'll soon be coaching.

In the NCS 2A championship at the Oakland Coliseum in 1979, the Hayward High Farmers were being tormented by the brilliant short passing game of Miramonte High quarterback Bryan McKeen.

The Miramonte game plan was smart enough to keep rolling away from Del Rio's side of the field. But early in the third quarter, Del Rio solved the riddle, blasted through the line and delivered a clean but potent hit that left McKeen with a broken collarbone.

Hayward went on to beat the Matadors 12-10 for the title.

Miller, who also played in that game, can't believe Del Rio will now be calling NFL plays from the same sideline.

"It's such a Hollywood story," said Miller, a Raiders season-ticket holder since 1995. "I've been imploring him to come save this franchise for a long time. Now, it's a remarkable day today. And my phone has just been blowing up."

Raiders' choice of Del Rio ushers in new era

By Jerry McDonald January 14, 2015

The Raiders decided on a head coach from their own backyard rather than one from their own building Wednesday.

Jack Del Rio, 51, grew up a Raiders fan with East Bay roots as a three-sport start athlete at Hayward High, which makes for an interesting story even if it has little to do with why he was hired over interim coach Tony Sparano.

An announcement isn't expected until Thursday. According to CSN-Bay Area, the press conference will be Friday.

Del Rio, the Denver Broncos defensive coordinator the past two seasons, was busy lining up possibilities for a coaching staff even before details of a reported four-year contract were being worked out. The Associated Press reported Sparano was told Wednesday morning he was out of the running.

The Raiders interviewed seven candidates for the job, five of them with NFL head coaching experience, before zeroing in on Del Rio and Sparano. Del Rio got the job the morning after a four-hour off-site interview that included owner Mark Davis, general manager Reggie McKenzie and Hall of Fame coach John Madden.

Sparano, who still has a year left on his contract, will be freed to explore other options after posting a 3-9 record and making an impassioned pitch for the job at his postseason press conference.

While Sparano cited a need for continuity, Davis ultimately decided he wanted change given the direction of a franchise which hasn't had a winning season since 2002 and is 11-37 over the past three seasons with 24 of those losses coming by 10 points or more.

The Broncos had the NFL's third-ranked defense in 2014 and were second in 2013. Pro Bowl defensive tackle Terrance Knighton, a pending free agent, said in a tweet, "The Raiders are getting a great damn coach. He will revive that locker room and that organization."

In 2013, Del Rio was interim head coach for four games when coach John Fox was out following heart surgery, going 3-1.

The head coach of the Jacksonville Jaguars from 2003 through 2011, Del Rio had playoff appearances in 2005 and 2007 with a regular-season record of 68-71. He was fired with a 3-8 record in 2011 and hired the next season as the defensive coordinator for the Broncos.

Former Raiders quarterback and CBS analyst Rich Gannon was a teammate of Del Rio's with the Minnesota Vikings in 1992 and believes the move was a good one.

"I think he felt like he had some unfinished business after the way things ended in Jacksonville," Gannon said. "They made some personnel decisions that weren't the best, he was looking to land in a better place, and I think he thinks he found that in Oakland."

Del Rio is targeting Mike Smith, the former Falcons head coach, as defensive coordinator. Smith was the defensive coordinator under Del Rio in Jacksonville from 2003 through 2007. According to Fox Sports, Del Rio is interested in Marc Trestman as a possible offensive coordinator.

Trestman, who is under consideration for that post in Cleveland, was the Chicago Bears head coach the past two seasons and the Raiders offensive coordinator under Bill Callahan in 2002 and 2003. He also is rumored to be in the mix with the 49ers, where he was offensive coordinator in 1995-96.

In Jacksonville, Del Rio stressed defense and the running game. A defensive coordinator in Carolina for a season before taking over in Jacksonville, Del Rio's teams were considered fundamentally sound but were not known for blitzing heavily.

Gannon thinks Del Rio has the right mindset to deal with a team that has gone a long time without winning.

"He's not going to be a class clown or a comedian," Gannon said. "He's honest, and players won't feel they're having the wool pulled over their eyes. He'll dig in, find out what the issues are and go to work."

A third-round draft pick out of USC, Del Rio played 11 seasons in the NFL for the Rams, Chiefs, Cowboys and Vikings. He played in 160 games, starting 128, with 13 sacks, 13 interceptions and 12 forced fumbles.

Del Rio worked his way up through the coaching ranks, starting as a strength and conditioning coach under Mike Ditka in New Orleans in 1997. He became linebackers coach with the Baltimore Ravens in 1999 and was there when the Ravens beat the Raiders 16-3 in the AFC championshpi game en route to a Super Bowl victory.

The Carolina Panthers made Del Rio their defensive coordinator in 2002 and he was hired by Jacksonville to be head coach the following season.

Other Raiders coaches under contract include offensive coordinator Greg Olson and special teams coordinator Bobby April. Olson is not expected to return and reportedly will interview with Jacksonville to be offensive coordinator.

SAN FRANCISCO CHRONICLE

Raiders' Jack Del Rio creates sound approach

By Ann Killion August 6, 2015

The music blasts out of the loudspeakers over the practice field behind the Napa Valley Marriott. Rap, some hip-hop, a bit of country and occasionally a classic rock hit.

If it's the last, you know that's the head coach's contribution to the playlist.

"Blue Oyster Cult, Ted Nugent, AC/DC," said Jack Del Rio, who saw many of the bands at the Day on the Green concerts at the Oakland Coliseum when he was growing up in Hayward. "Journey, Foreigner. When you hear classic rock, that's coming from me."

The Raiders' summer soundtrack is significant in a couple of ways. First, it's part of the high-energy, upbeat mood around the team.

"We want them to get used to playing with noise and we also want to connect with guys," Del Rio said. "It keeps the mood light and fresh."

That's a big emphasis with the Raiders this training camp. Del Rio is working — on virtually every level — at changing attitudes, energy levels and mind-sets.

"Everything we're doing is with an eye on creating and sustaining a high-performance environment," he said.

To that end, he also has hired a high-performance coach — Scott Peltin of the firm Tignum — to work with coaches and players on positive energy and mind-set.

"He came in and talked to us about ways to communicate with each other in a positive way," Del Rio. "How you eat, sleep. Everything that has to do with performance."

Del Rio uses phrases like "being mindful" and "bringing positive energy." He's not exactly new-agey but he is employing whatever tactics are available to get his team moving in the right direction. The Raiders have been mired in negativity for too long.

"I'm definitely making a concentrated effort to turn the page on all that and look to the future," said Del Rio, who went as far as asking the alumni who visited camp not to discuss past failures. "This is one of the many ways that we're going to invest in ourselves, in creating the best environment possible for players and staff."

Del Rio has collected ideas and strategies for years. From his playing days, his days as the head coach in Jacksonville, his time as Denver's defensive coordinator.

"I definitely am far more prepared now," he said. "You're able to spend some time and think through how you'd do it if you got another opportunity. And apply some of those lessons."

So you'll see a little Denny Green, some Jimmy Johnson, a dash of Pete Carroll (who plays music at his practices). Some Bum Phillips, who taught Del Rio that players respond better if they feel like their coaches truly care about them.

And some John Wooden, a legend Del Rio admires. In Jacksonville, Del Rio had Wooden's Pyramid of Success on the locker room wall and he might introduce it to the Raiders.

"I believe in building a team that way," Del Rio said of the pyramid, which has a foundation of strong character traits. "It's simple. It's wisdom."

Del Rio is also pleased with the current \$8 million investment to improve the team's Alameda training facility, something he convinced owner Mark Davis was mandatory.

"We want to create an environment where coaches are excited and players are excited about coming to work every day," he said.

Del Rio speaks and carries himself with more authority and swagger than any other head coach in the Raiders' recent history. He seems comfortable in his own skin, comfortable enough for a little sartorial splendor, like the cool white Stetson — complete with black Raiders hatband — he wears to deal with the Napa sun. (Del Rio was the only head coach besides the 49ers' Mike Nolan to wear that black Reebok suit on the sideline a decade ago).

Of course, Del Rio played at USC and had a long NFL career as a linebacker. His exterior confidence is similar to Jim Harbaugh's, though he has a much more extensive NFL coaching resume and doesn't seem to have the manic Harbaugh tendencies. But the swagger is similar.

What's the other reason a little shot of Aerosmith's "Dream On" coming over the Napa loudspeakers is relevant?

Because it's a nod to Del Rio's roots, planted deep in the East Bay, including at those Bill Graham productions on the same field where his team will play this season. Del Rio also has roots in Napa, where his grandfather had a farm not too far from the Raiders' training grounds, before the valley's wine boom. He has had old friends stop by training camp to say hello.

Sometimes, Del Rio finds himself overwhelmed at his new position, coaching his childhood team, wearing the colors he loves, surrounded by the familiar.

"Yes, I get sentimental at times," he said, "because it's so cool to be home."

Raiders head coach Jack Del Rio still hero in Hayward By Vic Tafur January 21, 2015

It's been a week since Jack Del Rio was named head coach of the Raiders. He's been busy doing all the things required of an NFL coach, which hasn't given the East Bay native much of an opportunity to relive his glory days in Hayward or reach out to all the people who helped him along the way.

But he will.

"Overwhelming," Del Rio, 51, said of the reaction in his hometown. "It's been great. They've all reached out. I haven't had the time or chance to really sit and take it all in because it's a whirlwind. ... Just a text response saying, 'Thank you, appreciate that.'"

While Del Rio has been too busy to recount his story of becoming a Bay Area high school sports legend, his former coaches have been more than happy to do so.

Del Rio, who was born in Castro Valley, graduated from Hayward High School in 1981 after a trophy- and accolade-filled career that saw the Farmers take home seven consecutive Hayward Area Athletic League titles in three sports: football, basketball and baseball.

The greatest ever?

Charley Kendall, the basketball coach at Hayward High in Del Rio's junior and senior seasons, thinks tales of Del Rio should be told throughout the region.

"There is a real argument that Jack was the greatest athlete in the history of NorCal high school sports," Kendall said. "Nobody was as good in all three sports."

Former Farmers defensive coordinator Jeff Rankin agrees.

"He is the guy," Rankin said.

Rankin said it was borderline cruel for opposing players to go against the muscular 6-foot-3 Del Rio at linebacker.

"Right from the beginning, it was amazing how much better he was than the people he was going against," Rankin said. "It really was a man going against boys. Jack was too strong, too fast, too smart."

Just like his old man, Jack Sr., who was a star running back for the Farmers in 1954.

"People like to say John Elway was the greatest all-around Bay Area athlete, but he couldn't play basketball like Jack did," said Joe Fuccy, Del Rio's basketball coach his sophomore season. "Jack had great body control and could knock down 17-foot jumpers all day."

A born leader

Fuccy, who said Del Rio could have started as a freshman, made Del Rio a co-captain.

"Some of the seniors on the team didn't like that, but it was clear he was a leader and I wanted him to be in that role," Fuccy said. "It was a nonissue. He was great."

Del Rio was also the defensive captain of the football team as a sophomore.

"He wasn't afraid of it," Rankin said.

Kendall said Del Rio made his job easier as coach.

"He was the first one to kick his teammates in the butt if they didn't play hard," Kendall said. "I never had to."

Del Rio primarily knocked down jumpers but also dunked during a game in which Hayward High reportedly became the first school to score 100 points against perennial power McClymonds-Oakland.

All the coaches interviewed said basketball was clearly Del Rio's favorite sport, but "there are no 6-foot-4 power forwards in the NBA," Rankin said.

Del Rio saw that his future was in football, even though he also might have cracked the major leagues as a power-hitting catcher. He was even called on to pitch to bail out an injured staff. He struck out 16 in a playoff game against Mission San Jose-Fremont.

"No question he would have made the major leagues if he stuck to baseball," former Farmers baseball coach Jim Bisenius said. "He was so smart that I could tell, whichever sport he chose, one day he was going to be a coach."

That's the same career path blazed by another Hayward graduate, onetime Farmers running back and 49ers Hall of Fame coach Bill Walsh.

Besides dominating in three sports, Del Rio also found time to work at the student newspaper and was sports editor his senior year.

"All the kids in school looked up to him," said Kendall, who supervised students on the newspaper. "But he was never arrogant and was good to everybody around him."

And there were plenty of chances to get a big head: buzzer-beating jump shots; tackles that led to a North Coast Section 2A Championship defeat of Miramonte at the Oakland Coliseum in 1979; two home runs in the HAAL playoffs at Chabot College (which has major-league dimensions); being drafted by the Toronto Blue Jays in the 22nd round of the 1981 draft.

Del Rio instead chose a football scholarship to the University of Southern California, where he also played baseball and caught for Hall of Fame pitcher Randy Johnson.

Del Rio went on to play 11 years at linebacker in the NFL for the Saints, Chiefs, Cowboys and Vikings. He had three stops as an assistant coach before being the head coach in Jacksonville from 2003 to 2011.

Staying true to his school

But Del Rio also kept a foothold in Hayward.

"I'm still close with all my high school coaches from Hayward High," Del Rio said. "They all had an impact on me."

Del Rio has had former coaches and teammates as his guests at Jaguars games, in Jacksonville and on the road.

"He appreciates loyalty," Fuccy said. "And he is extremely loyal himself."

Del Rio has hosted golf tournaments and luaus to raise money for the Hayward High football program in the past 10 years, and current Farmers coach Justin Redemer said Del Rio often makes donations "out of his own pocket."

"The name Del Rio means something in Hayward," Rankin said. "And hopefully it will for the Raiders as well."

OFFENSIVE COORDINATOR BILL MUSGRAVE

SAN FRANCISCO CHRONICLE

Raiders' Bill Musgrave has offense clicking By Ann Killion November 5, 2015

A quarter century ago, a solid quarterback from Oregon was drafted by the Dallas Cowboys but was cut in training camp.

Turned out to be the greatest thing that ever happened to Bill Musgrave.

The Raiders' first-year offensive coordinator ended up in offense nirvana. Because someone named Joe Montana was placed on injured reserve in late August 1991, the 49ers needed an extra quarterback.

That quarterback was Musgrave, who was signed to the practice roster and ended up spending four years with the 49ers. He was quiet; the beat writers privately called him "Muskrat" with a dry sense of humor.

But he was soaking it all in, learning offense from first Mike Holmgren and then Mike Shanahan, sharing a quarterback room with Montana and Steve Young and Steve Bono, even playing tennis in Atherton with Bill Walsh and Montana a few times.

"Definitely the right place at the right time," Musgrave said. "It was just a tremendous experience for me to witness all of that."

There have been moments in the past two weeks when the Raiders' offense has clicked, dare we say it, like a well-oiled West Coast machine, with Derek Carr directing traffic, moving the ball down the field, short passes, long passes, runs. The Raiders are eighth in points per game and 10th in passing yards per game.

Musgrave, who followed Shanahan to Denver in 1995 and who coached for Ray Rhodes and George Seifert, among others, considers himself a West Coast disciple.

"We have quite a bit of that language," Musgrave said. "We're a hybrid."

He even runs a play named for his old teammate, John Taylor. And some plays straight out of the Walsh archives. Musgrave has evolved and a huge influence came last season when he was the quarterbacks coach in Philadelphia.

"The majority of what we're doing is Chip Kelly stuff," Musgrave said. "Shotgun runs. Shotgun play actions. Derek's really good at that."

Carr was a huge attraction for Musgrave when he was interviewing for the job. Musgrave was looking to become an offensive coordinator again. Jack Del Rio already had hired Mike Tice as offensive line coach before he hired Musgrave.

It was an inriguing hire because Del Rio had fired Musgrave after two seasons in Jacksonville. Their current working relationship shows that, despite evidence to the contrary, football men can put aside egos and past feelings to work together.

"I was excited for the original opportunity in Jacksonville and enjoyed those two years and wish I'd done a better job to make it last longer," Musgrave said. "When we did lose games, it was when the offense fell short. It was an objective decision made by Jack that I completely understand. I wanted to win as much as him. Over the years, we moved on. Both of us."

Over the years, Musgrave was tagged as a run-first coordinator. He traces that to his three years with the Minnesota Vikings.

"Anyone would be when you have Adrian Peterson," he said. "One thing I've learned is that we need to think of players first and then plays. You need to know your roster and where your strong suit lies."

And the Raiders' receiving tandem of Amari Cooper and Michael Crabtree?

"Definitely a strong suit," he said with a smile.

Crabtree calls Musgrave's meeting room his "lab." Musgrave referred to it as his "kitchen." Whatever is coming out is working and having a young QB like Carr is a huge part of the equation.

"He's an amazing kid," Musgrave said. "There are guys that are able to come off the field and not be surprised by anything, who see the game better on the field than the coaches on the sideline or in the press box.

"John Elway used to come off the field and say, 'The O linebacker came through the B gap,' and all of us on the sideline hadn't seen that detail. Derek's like that."

Musgrave was Elway's backup in Denver. Musgrave was hurt at the end of 1996 season, when Junior Seau sacked him, basically ending his playing career. Rhodes called him and asked him to come to Philadelphia, launching his coaching career.

Now he's back in the Bay Area, and being here has brought up plenty of memories of his early years, trying to toss rolls of tape into the top of the goalpost (a favorite game of the 49ers' quarterbacks) or hiding teammates' bikes in the trees in training camp at Rocklin.

And most of all, sitting in a quarterbacks room with some of the greatest quarterbacks and coaches of all time and soaking up the lessons.

"The way Joe would study his formations," Musgrave remembered. "He would know his game plan forward, backward, upside down."

It was a hell of a laboratory in which to work at age 23. Now Musgrave is running his own lab.

LB NEIRON BALL

ESPN.COM

Raiders rookie LB Neiron Ball has persevered through crisis after crisis By Bill Williamson June 9, 2015

Tuesday marks the first day of what Neiron Ball hopes will be many minicamps in his NFL career.

Four years ago, the idea of practicing football suddenly became insignificant in Ball's world.

"Football wasn't on my mind much, I was just trying to live," Ball said in a telephone interview Monday after working out at the Oakland Raiders' facility. "I just wanted to live."

After dealing with unspeakable tragedy as a child, Ball, a high-energy outside linebacker, was preparing for his sophomore season at the University of Florida when he had to stop a workout.

"I developed a headache and was feeling off balance," Ball recalled. "I was sent home to rest and I never felt any better. I was taken to the emergency room and then everything was discovered and it all got kind of fuzzy after that."

Ball underwent emergency brain surgery after physicians discovered that he was bleeding on his brain. Ball was diagnosed with a rare condition called an arteriovenous malformation (AVM). It's a congenital condition in which the brain's blood vessels get tangled and rupture.

It was another in a series of shocking, life-altering events for Ball, then 18-years old.

When he was 6, Ball's mother, Johanna, who was fighting cancer, died on Mother's Day after suffering a heart attack.

Three years later, Ball's father, Ronnie, was diagnosed with lung cancer. Soon after, Ball watched his father have a sudden seizure. He died that night.

"When Neiron had his brain surgery, it was so tough to see," said Dary Myricks, Ball's brother-in-law. Myricks, who entered Ball's life when Ball was a toddler, was a high school football coach in the Atlanta area. Myricks also became a father figure to Ball after his dad died.

"This is a kid who has gone through a lot in life -- a lot," Myricks said. "He's seen so much death. ... For him to be dealing with an uncertain future, it was just so hard to watch."

However, the surgery was a success and physicians assured Ball and his family he eventually would be able to resume a normal life. Ball sat out the 2011 season. Physically, he focused on regaining his balance and dealing with some sensitivity to light. Myricks credits the Florida coaching staff for sticking with Ball and helping him focus on his academics while he recovered. A year later, he was cleared to resume playing football.

"I will never forget the day I was cleared," Ball said. "It was one of the greatest moments of my life. I will always cherish it."

Doctors told Ball and his family that while there is a small chance of a recurrence of his AVM, it's highly unlikely. Myricks said physicians assured the family that football presents no specific danger because of Ball's condition, and if he were to have a complication, it would be just as likely to occur if he were mowing the lawn as if he were running on a football field.

Once he resumed football, Ball continued to excel for the Gators. Even though his 2014 season was cut short with a knee injury that required microfracture surgery, Ball was closely scouted. He had an excellent showing at the Florida pro day and he visited about a dozen NFL teams prior to the Raiders taking Ball in the fifth round on May 2.

"NFL teams did their homework on him medically," Myricks said. "It was an emotional day when the Raiders took him. It was such a long road.

"But to me, what I think the Raiders are getting in Neiron as much as a good football player, is a great kid. He's a great kid. The Raider Nation should feel good that he is going to represent them and the people who drafted him well."

Myricks said Ball's ability to get through the hard times of his life has made him a stronger, more mature person. Perhaps that's one of the reasons Ball continues to make strides after having microfracture surgery, which can come with big complications.

Ball has his sights set on contributing on special teams early in his Oakland career. He is thankful for getting this far.

"I try to get stronger every day in life," Ball said. "I thank God every day for getting me this far and allowing me to function through all of this."

FOOTBALL INSIDERS

Neiron Ball Is Beating the Odds to Become an NFL Draft Prospect By Bo Marchionte

March 18, 2015

Former Florida Gators linebacker Neiron Ball spent five years in Gainesville, Florida. The fifth-year senior is now doing NFL Draft Prep (training) at Bommarito Performance Systems as he readies himself for his Pro Day which is slated for April 7th. What Ball is doing is similar to basically every other top prospect across the country making their path towards the NFL Draft.

That is where the similarities stop.

"I didn't want to die," said Ball.

It first began with pain in his neck during practice. The throbbing discomfort continued to persist in the morning session and led Florida head trainer Anthony Pass to send Ball home for some rest.

Ball left practice on Valentines Day (2011). The unbearable aching did not cease for Ball. It only worsened as the day continued on.

"Excruciating," said Ball referring to the pain he felt. "I could not even look down. My initial thought was I just want this pain to go away. I was hoping it wasn't life threatening."

It was the last thing Ball expected to encounter after leaving Jackson High School (Georgia) as a four-star recruit who the Gators envisioned as their future defensive end.

"Football wasn't even a thought when I was going through that," said Ball. I wasn't just trying to survive."

Ball woke up the next day and doctors determined he had a rare medical condition known as arteriovenous malformation (AVM), where the brain's blood vessels get knotted and rupture. The bleeding on Ball's brain could have cost him his life.

Fortunately, Ball recovered and was given another chance at life. He is taking on the next challenge in his path and looking to earn his keep on a 53-man NFL roster.

"It is like a dream come true," Ball said as he is readying himself for the NFL Draft.

He originally played quarterback growing up and spent some time as a defensive back before moving to linebacker. Former Gators head coach Urban Meyer wanted him to be up front playing defensive end, but that changed once they got him to Gainesville.

"They wanted me to play defensive end," said Ball. "They saw my athletic ability and that I could drop in coverage and they moved me to linebacker."

Ball appeared in all 13 games as a true freshman before missing the next year due to his illness. He returned to full strength one year later (2012) and started two games. He continued to work his way back to form and Ball made his first career sack in 2013 against Florida State quarterback Jameis Winston.

In his final season with the Gators, Ball played in nine games, making seven starts. He finished with a career high 49 tackles, three tackles-for-loss, two sacks, two fumble recoveries, and one forced fumble. He missed the last three games of the year after hurting his meniscus that required surgery. Ball was tied for second on the Gators defense in tackles at the time of the injury.

Only a couple short months ago Ball said he "was walking with a limp" and now he is pushing on all cylinders when attacking his 40-yard dash in practice. He arrived at Bommarito Performance System at 217 pounds and added nearly 20 pounds (19) of muscle to his lean frame.

"My rehab went well," stated Ball. "I'm training for my drills. I feel good. Injuries come and go."

With a clean bill of health, Ball can now focus on his Pro Day and the chance to impress the teams that attend.

"I'm able to play in the box," says Ball referring to some of the qualities scouts will revel in when breaking down Ball as a player. "I can drop in coverage and plus I can rush the passer."

Ball's versatility is his ticket to the next level as a three-down linebacker. In a league that emphases the passing game the talent Ball brings to the table plays well in his favor. He can be stout against the run and use his size (6-foot-3, 236 pounds) to show his fluid smooth hips and quick feet to drop in coverage. Those intangibles few possess at his position, but Ball is not a one-trick pony. He can do it all.

"I really like Von Miller (Denver Broncos) and Jamie Collins (New England Patriots)," said Ball. "I really like to watch those guys. I kind of remind myself of them and Justin Brown (Kansas City Chiefs) too."

Each one of those linebackers he mentions are able to stay on the field and provide their respective teams with three-down play at an extremely high level.

In limited action throughout his career at Florida and rehabbing his injury, Ball was still an invitee to the NFL Scouting Combine. It validates the potential NFL teams see in Ball. Projected to be a fourth to sixth round pick, his Pro Day will be paramount in determining his value on draft day.

Ball anxiously awaits the opportunity to display his array of talents to NFL Scouts, and conquer another obstacle in his path.

GOLDEN GATE SPORTS (SI.COM)

Raiders' Neiron Ball has Already Overcome Insurmountable Odds By Sean Bialaszek May 5, 2015

With the 161st pick in the NFL Draft, the Oakland Raiders selected Neiron Ball, an outside linebacker from Florida. The pick wasn't the most highly regarded, but after everything he's gone through, finding a role on an NFL team seems like child's play.

Ball stands 6'2", and tips the scales around 235 pounds. In his college career, he totaled 5.5 tackles for loss, three sacks, an interception, and three pass deflections.

He has NFL size, and is versatile. He played outside linebacker in both 3-4 and 4-3 schemes, and has played inside linebacker as well. Ball possess good speed, and the non-stop motor that coaches love.

The numbers are not all that impressive, and they won't make your eyes pop. But his story is incredible. He underwent knee surgery last November. Microfracture surgery to be exact, the same procedure that Jadeveon Clowney underwent during the 2014 season. But after everything that Ball went through before that, that surgery seems almost trivial.

The term "lucky to be alive" is used quite a lot, and when it's used, it doesn't always mean exactly what it says. However, when you say Ball is lucky to be alive, you mean it.

Ball lost both parents when he was a child. His mother, Johanna, died when he was six, on Mother's Day in 1998, from a heart attack.

A few years later, his father, Ronnie, was diagnosed with lung cancer, and underwent surgery on his throat. The nine-year-old Ball had to help his father eat through a tube, and one night during this ritual, Ronnie suffered a seizure, and passed away later that night. He watched his father die.

Ball stuck with football, and eventually became a Florida Gator. He played all 13 games in 2010, his freshman year, in his familiar linebacker spot. But after his inaugural college campaign, he experienced something that nearly cost him his own life.

In a February practice in 2011, Ball was forced to leave practice with a migraine that caused him horrible pain. When the aching persisted, he found himself in the hospital, and had to sit in a dark room, because the pain was just too much to handle.

It turned out that Ball had bleeding in his brain. The diagnosis came back as Arteriovenous Malformation (AVM), which is defined as "a tangle of abnormal blood vessels connecting arteries and veins in the brain." In other words, the blood vessels in the brain get tangled up, and eventually rupture, causing bleeding.

AVM is a congenital condition, meaning if a person has it, they were born with it. Less than one percent of the population, one in approximately 200-500 people, have the condition. Once the brain starts to bleed for the first time, 10 to 15 percent of people don't survive. If another hemorrhage were to occur, that percentage vastly increases. Another 30 percent suffer permanent brain damage.

If he hadn't gone to the hospital, if he had continued on with practice like normal and the bleeding continued and eventually worsened, he might have ended up with irreparable brain damage, or worse.

Surgery occurred a little later for Ball, with surgeons basically untangling the vessels, stopping the bleeding, and putting them back where they're supposed to be. Ball was essentially fixed, but his journey, another journey, was just starting.

He worked hard in recovery, the same way he worked hard on the field, putting his non-stop motor to use in a different area. Little by little, Ball regained strength, but he missed the 2011 season, and his football future remained in doubt. Even though Ball's brain condition had been fixed, he had still gone through brain surgery, and there is always that nagging thought that maybe his head can't take another blow.

He continued his trek back, and in June of 2012, 16 months after his brain operation, he was cleared to play again. Another two months passed before he strapped on the pads again. But one and a half years after a dangerous condition nearly took his life, he suited up and practiced with his team. In 2012, Ball ended up playing 11 games for the Gators, and totaled 10 tackles with his only career interception.

The knee surgery is likely to cost Ball his rookie year, as the recovery for a microfracture procedure can take anywhere from nine to 15 months. NBA players have returned in six months, but that's a completely different game. It usually takes football players longer to get back. If Ball approaches this recovery with the same vigor and gusto he's become known for, his return could fall on the lower end of the scale.

Ball may never become an impact player in the NFL. He may never change a game single-handedly. Quite honestly, he may never play a down in the league. But he will work harder than anyone else who steps on the practice field. He has no choice. You never know when it all is going to go away.

SAN FRANCISCO CHRONICLE

Raiders rookie Neiron Ball loving life after nearly losing his

By Vic Tafur October 17, 2015

Neiron Ball came out of nowhere, which is to say he has overcome many obstacles that would have stopped most people. On this particular day, in a game three weeks ago against the Browns in Cleveland, the seldom-used Raiders rookie linebacker burst through the line to sack Josh McCown.

"It felt really good," Ball said. "My eyes got really big when I saw it coming, And then when it happened, I knew I had to celebrate, gotta make it cool."

So Ball proceeded to dab, a dance move in which he swings his arms up while taking small steps forward and what looks like sneezing into the inside of each arm.

"That's what you do when you are dripping in sauce," Ball said.

Ah yes, dripping in sauce. Urbandictionary.com defines that as "when one walks around with such an abundance of flavor, swag, style, and extravagance, that they are literally dripping sauce."

Ball, 22, is soaked in sauce now, after shutting down Denver tight end Owen Daniels in a larger role last Sunday. And for him, he is also walking around with an abundance of perseverance, heart and a feeling of raw thrill just to be on the football field. Or walking around at all.

"At one point, I remember thinking that I didn't want to die," Ball said. "I was very scared."

Ball started getting headaches four years ago, during his sophomore season at the University of Florida. Then he felt a pain in his neck. And a loss of balance.

Coaches sent him home from the spring practice, and before the day was out, Ball was in an emergency room at the hospital. A CT scan showed that he had a rare medical condition known as arteriovenous malformation (AVM), where the brain's blood vessels get knotted and rupture.

Ball could have died from the bleeding on his brain, and underwent surgery involving radiation.

He sat out the 2011 season, which wasn't a big concession considering playing football again wasn't high on his list when he was in the hospital.

"Football wasn't even a thought in my mind then," Ball said. "I just wanted to live, and enjoy my life."

When he first got out of the hospital, Ball still had some balance issues as well as being very sensitive to light. He focused on academics the year that he sat out, and the Florida trainers slowly brought him back.

"I know it was tough for him to watch the games he missed," Florida trainer Anthony Pass said, "but Neiron is a guy who you always see smiling. He doesn't stay down for long ... if at all."

Ball credits his sister, Natalie, and the rest of his family for being there for him. They helped him stay patient.

After six months, Ball resumed weightlifting and a year after he had left practice that February day in 2011, he returned to the practice field.

Ball was cleared for the 2012 season.

"One of the greatest days of my life," Ball said. "To go from the emergency room wondering if you are going to live, to working hard to try to get football back, to being cleared. ... It's something I think back on often."

Unfortunately, Ball had a lot of perspective to draw from as even at 18, he had long been hardened to life's unexpected attacks.

When he was 6 years old, Ball's mother, Johanna, died of a heart attack on Mother's Day. She had been dealing with cancer.

When he was 9, Ball's father, Ronnie, was diagnosed with lung cancer and had surgery on his throat. He died one night, hours after Neiron, feeding his father through a tube, saw him have a sudden seizure.

Ball said his grandmother, Josephine White, didn't let him fall from the tragedies.

"She made sure I never gave up, worked hard and gave me all the values to help me get where I am today," Ball said. "What happened to my parents was a terrible thing that I had no control of, but I had control of a lot still."

Ball pushed to get back on the football field after his surgery (doctors say there is a very slim chance of a recurrence) and his senior year, he had 49 tackles and two sacks in the first nine games. That's when he tore up his knee.

"That was nothing compared to what I had been through," Ball said.

The 6-foot-2, 230-pounder came back once again and turned some heads at the NFL combine this year with a 4.50 40-yard dash and 34.5-inch vertical leap.

Florida teammate Dante Fowler Jr., who was picked third in the first round, wanted to yell at scouts and coaches to draft Ball.

"Neiron is freakishly athletic," Fowler told reporters at the combine. "Any coach would love to get him. I know he's going to be a surprise."

The Raiders agreed and drafted him in the fifth round — "great character kid, with a lot of speed and upside," general manager Reggie McKenzie said — and Ball has been brought on slowly but surely at all the linebacker spots. After playing only a handful of snaps in that win over the Browns, Ball played 36 snaps, 14 more than starting middle linebacker Curtis Lofton, against the Broncos as he took over tight-end-coverage duties.

Oakland had allowed career highs in receptions to tight ends in each of the first four games. Daniels had zero catches on five attempts last Sunday.

"We see the skills that he brings and the work ethic that he has every day and the way that he prepares, so we increased his role," Raiders head coach Jack Del Rio said. "He did a nice job in his first extended activity.

"He's got speed and athleticism. He's a very instinctive guy. He can really run, has a good feel for the game."

Ball weighed 215 pounds last season and has added 15. He plans to get up to 240 pounds after a full offseason in the weight room.

"Until then, I am just playing with what I got," Ball said. "Speed."

And one other thing.

"Playing every play like it's your last," Ball said.

BAY AREA NEWS GROUP

A 10-year-old kid, a Raiders rookie and a rare blood vessel disorder By Jerry McDonald October 23, 2015

The heart of Angela Ramirez Holmes was already full.

She and her husband, Garrett, had seen the eyes of their 10-year-old son, Andrew, beam upon meeting a professional football player who had successfully beaten the same, rare blood vessel affliction he was now battling himself.

But as Neiron Ball, the Raiders' rookie linebacker, walked toward an awaiting car in the aftermath of that preseason game against the Arizona Cardinals in August, something made him turn back around.

"I want to hang out with you guys. Do you want to have dinner?" he asked the Pleasanton family.

It was Valentine's Day, 2011, when Ball felt a pain in his neck following practice at the University of Florida. That pain morphed into an "excruciating" headache, immediately sending Ball to the doctor.

He was eventually diagnosed with arteriovenous malformation, a congenital defect that leads to blood vessels in the brain becoming knotted and prone to rupturing. The condition can occur in different portions of the brain and varies wildly in terms of severity.

Ball's AVM was alleviated with a radiation procedure called "gamma knife," which targets the affected area. Miraculously, Ball returned to full strength a year later from a condition that can leave its victims disabled -- if they survive at all.

In March 2013 -- a few months before Ball made his first career sack, against Florida State quarterback Jameis Winston -- 8-year-old Andrew went on a family bike ride with his parents and was planning on playing in an afternoon baseball game.

But after Andrew complained of feeling ill and took an unscheduled nap, he woke up complaining of pain in the head and neck. Angela and Garrett raced him to the emergency room. There, his parents were told Andrew's brain was bleeding, and a critical care ambulance transported him to Children's Hospital Oakland.

Brain surgery stopped the bleeding, and doctors diagnosed an AVM. After recovering from the initial rupture, Andrew underwent the same gamma knife radiation procedure that Ball had undergone. But Andrew would be faced with a far more difficult recovery.

A side effect from the procedure caused Andrew's brain to swell, resulting in paralysis on his right side. Intense sessions of physical therapy, speech therapy and occupational therapy followed. He emerged from the hospital in a wheelchair and braces on his legs.

Angela stumbled upon Ball's story while researching AVMs and contacted the Raiders in hopes of setting up a meeting. The Raiders obliged with a day at training camp. Andrew met with quarterback Derek Carr and other players. He connected instantly with Ball.

"It was like a dream, just amazing. Cool," Andrew said. "I was excited, definitely, to meet someone who is like me."

Ball, 23, had a football autographed by as many Raiders as he could muster for Andrew, even stopping teammates in mid-workout or during medical treatment to sign.

"There was definitely a bond, and it just got stronger as I got to know him," Ball said. "I know how it feels, and I'm on the other end of it. He's just so young, he gives me more inspiration than I could ever give him. I have never seen him when he's not smiling. To see that natural joy is incredible."

The two text each other regularly, with Andrew congratulating Ball for his first NFL sack at Cleveland and again for a strong performance against Denver. His parents presented Andrew with a No. 58 jersey, which he immediately wore for a photo to send to his friend and favorite player.

"I was blown away -- the first person I'd ever seen with a jersey with my name on it," Ball said.

Ball has twice been to the Holmes house for dinner, and he is taking note of Andrew's progress.

Angela said she initially "managed Andrew's expectations" regarding dinner invitations and the like.

"When a 10-year-old hears, 'Call me any time,' he's going to call," Angela said. "But we certainly were not anticipating developing the kind of relationship that has happened."

Ball, who lost both his parents at a young age and had never been to California before being drafted by the Raiders, is partial to Angela's "corn casserole" and grateful for new relationships outside the team setting.

"It's nice to step away, and nice to get a home-cooked meal, too," Ball said. "It's so nice to have their support. ... It feels like family."

The radiation procedure, in Andrew's case, is working slowly. He still has an AVM, but it is diminishing in size and the family hopes he will be AVM-free in 2016. In the meantime, Andrew works on regaining the use of the right side of his body through electrical stimulation and rehabilitation.

In a fall youth baseball league, Andrew is throwing and catching with his left hand. He read a book on former major league player Jim Abbott, who was born without a right hand, and is taking Ball's pep talks to heart.

"He's so positive," Andrew said, "that it makes me want to work harder."

Working hard comes naturally to Ball, who needed a little more than five months to recover from microfracture knee surgery and put himself in line to be drafted by the Raiders.

"I'd heard a lot of bad stories about microfracture surgery and that most people don't come back from it," Ball said. "But I went through a head injury that was life-threatening. It was definitely a smaller bump in the road."

Ball, whose play against Denver may have put him in line to start Sunday against the San Diego Chargers, finds that Andrew's situation helps put things in perspective.

"When he told me he was learning how to catch and throw with the same hand, I was overwhelmed," Ball said.

Ball has recently become popular on the Aneurysm and AVM Foundation Twitter page and is just beginning to realize the impact he has with more people than just Andrew. October is the foundation's Aneurysm and AVM Awareness Month.

At an AVM benefit walk in San Francisco two years ago, the family saw firsthand how destructive the condition can be

"You see a lot of people that are really struggling, people in wheelchairs, people carrying signs for their loved ones that passed away," Garrett said. "It was really, really tough."

Dina Chon, community engagement manager for the Aneurysm and AVM Foundation, said Ball is an inspiration for victims of the condition.

"So few people come out of something like this, like Neiron has, without having to relearn how to walk or talk," Chon said. "It's huge for people like Andrew to see someone who is living his dream, doing what he always wanted to do."

At a visit Wednesday to the Raiders facility, Andrew was starry-eyed at a chance to meet Justin Tuck but went up to Ball like an old friend.

Andrew and his father were invited to a taping of the "Silver and Black Show," with Ball as a guest. Andrew sat alongside Ball at the interview table, and producer Vittorio DeBartolo asked off-camera if he had any tough questions for his friend.

Andrew giggled and said, "When are we going to see an interception, man?"

"Hopefully this Sunday," Ball replied. "Interceptions are hard to come by."

"You've just got to keep working hard," Andrew said.

"Keep working hard," repeated Ball. "That's what we do."

QB DEREK CARR

BAY AREA NEWS GROUP

Why Derek Carr shows maturity beyond his years By Jerry McDonald September 13, 2015

Rodger Carr will never forget the sight of his oldest son being greeted by Commissioner Paul Tagliabue at Madison Square Garden on NFL Draft day.

Or the follow-up sight, that of his precocious youngest son, Derek, then 11, making his own Tagliabue moment.

It was April 20, 2002, when the Houston Texans made David Carr the No. 1 pick in the NFL draft. Derek, already brimming with enthusiasm and good at working a room, wasn't about to let the bright lights of the NFL's biggest offseason stage unnerve him.

"He walked up, shook the commissioner's hand and said, 'I'll be back,' "Rodger Carr said.

Rodger let that sink in for a moment then repeated, "I'll be back," shaking his head in amazement before continuing his story.

"When Dave got drafted, Derek was determined to become an NFL quarterback, too," Rodger said. "He was already that focused."

Thirteen years later, Derek goes into his second season as the unquestioned leader of the Raiders. The leaguewide feeling is that he has given the franchise stability at football's most important position for the first time since Rich Gannon retired in 2005 due to a neck injury.

Carr is charged with leading the Raiders out of the wilderness of 12 consecutive nonwinning seasons, 10 of them with double-digit losses, and halting the never-ending conga line of starting quarterbacks.

The Carr family knows all about bad football teams. Taking over as the would-be savior for the first-year Texans, David was 22-53 as a starter in five seasons and absorbed 249 sacks

The way it works with the Carr family is that if you draft one, you draft them all. So every time David hit the deck, there was a collective wince from Rodger, mother Sheryl and brothers Darren and Derek.

Derek, by contrast, was sacked only 24 times in 16 games as a rookie starter, taking more lumps in the win-loss column (3-13) than on the field.

While David's experiences provided the black-and-blueprint, Derek's journey to the NFL has been just as much a family affair. In a world where kids are lucky to have two parents around even some of the time, the Carrs are a tight-knit, deeply religious bunch who are unafraid to keep each other in line.

And back before he was staring NFL stardom in the eye, Derek Carr needed to check himself.

The only reason a second-round pick out of Fresno State could be so polished, and act as if he'd seen it all before, is because he had. David Carr had some successes, but he mostly took a beating. Derek had a front-row seat and unlimited access to information.

The Houston Texans were a first-year expansion team, and it wasn't pretty.

"You hear people saying, 'The Raiders are terrible,' but you don't know what terrible is," Darren said. "I went through the inaugural season with David, and it was bad. Really bad. The Raiders, by comparison, had some talented guys."

David, 34, remains philosophical, without a trace of bitterness. After Houston let him go and signed Matt Schaub, he played for three other teams -- the 49ers, Carolina Panthers and New York Giants. David has a Super Bowl ring and passed for 14,452 yards with 65 touchdowns and 71 interceptions.

"When you get picked first, your team is usually pretty bad," David said. "Some teams climb out of it, some don't. It wasn't until I got to New York until I saw how a team was supposed to be run."

With the Carr family following David to Houston, Derek immersed himself in the life of his older brother. Derek learned the NFL routine, hung out with the Texans and had all the pass codes to the club's facility. Star wide receiver Andre Johnson came to his youth football games.

"I was preparing to play Peyton Manning 14 years ago, and now he's playing Peyton," David said. "He had experience going through all those years before he ever set foot on a field."

The age difference, if anything, made the brothers even closer.

"It makes it OK to be the little brother," Derek said. "If you're three, four years apart, you don't want to be the little brother. You want to beat 'em. I wasn't going to beat David at anything. I loved being around him, and he said, 'I'm going to take you under my wing and show you the way.' "

David remains a go-to for Derek in matters of football and life, and it's a relationship that wouldn't have been possible had it not been for the years between them.

"If we were closer in age, maybe we wouldn't be like this," David said. "I played with Eli Manning and was around him for five years. Eli and Peyton have a great relationship, but it's not like ours. Because they're closer in age, they were kind of doing their own thing, while Derek was jumping in the boat with me, and we were riding together."

Derek maintains that some of the biggest lessons imparted from David came from observation. Sometimes he didn't understand the significance of what he saw until years later. Derek remains flabbergasted that during the NFL scouting process, unattributed reports suggested being David's brother was a negative trait rather than a positive.

"I couldn't believe people were saying this stuff," Derek said. "How could that possibly be a bad thing? What I realized was David was a man of character. I mean, there would be times where he'd be ready to throw the game-winning touchdown, and he'd get hit. Or he'd get sacked eight times in a game.

"I remember going to family dinners after those games, and he never once said, I can't believe he didn't block that guy, or I can't believe he didn't finish that route or tipped the ball to a defender. It finally hit me later, and it blew my mind. Those are characteristics I want to have."

Derek threw the letter away, but he remembers its contents as clearly as he does the Bible scripture he reads regularly.

It arrived in 2010 from Heather Neel, a friend and fellow student with whom Derek had a budding relationship. She was instantly drawn in by Derek's gregarious, outgoing personality, as well as the fact that he espoused the same Christian values.

Yet she'd begun to hear the stories circulating around Fresno State. Derek, quarterback and big man on a campus where his brother was still revered, was getting around. Derek has since opened up to church youth groups in general terms about experiences with parties, women, alcohol and marijuana.

The way they tell it, Derek might have been well on his way to becoming the next Johnny Manziel.

The message of Heather's letter was succinct: "Derek, you're not the man I thought you were."

Sitting on a bench following a training camp practice, Carr shakes his head at the memory of being exposed -- and the anger and regret that followed.

"She caught me," Carr said of the woman who eventually would forgive him and accept his marriage proposal. "I was such a hypocrite. I was the biggest one. I'm glad I'm not anymore."

Derek wasn't only being called out by Heather. His parents and brothers were making their voices heard, even if Derek wasn't ready to listen.

"We had a big altercation about a week or so before that all went down," Sheryl said. "I told him, 'This is not the son I raised, you are not the person I know, and I won't accept it. You're either going to straighten up, or we're going to have problems.' "

Darren, nine years older than Derek, described what sounds like a family intervention.

"We won't get into details, but we sat down and talked to him ... yelled at him, screamed at him, threatened him," Darren said. "Eventually, only God can take care of him."

David acknowledged that Derek's behavior wasn't out of the norm in terms of the college experience. It wasn't the rebellion and experimentation that was an issue as much as Derek living a different life than the one he professed to lead.

"It would be one thing if he had said, 'I'm a college kid. This is the life I want to live. I'm having fun,' " David said. "But if you're saying one thing and doing another, that's a different story."

Sheryl Joyner didn't have brothers. She grew up with a sister and her father. There were aunts around but no uncles.

"I thought when I had kids, I would have girls," Sheryl said.

Then she met and married Rodger, and life became a parade of sports activities with three sons. First came David then Darren three years later. Nine years after Darren was born, Derek arrived.

The boys remember their dad coming home from long days at work then working them out for various sports under the parking lot lights of a local high school.

"They're all hard workers, like their dad," Sheryl said.

Not surprisingly, Rodger is proud of the football work his boys put in, David at Fresno State and in the NFL, Darren as an offensive lineman at the University of Houston, and now Derek with Fresno State and the Raiders.

"Derek is like his brothers -- he thinks he is going to outwork everybody," Rodger said. "He thinks, 'You might have more talent, but I'm going to outwork you.'"

Sheryl grew up the daughter of a preacher, her life rooted in her Christian faith as well as people in general, and that is reflected in her sons.

"All of them have a spiritual side and a gentle spirit," Sheryl said. "They have a tough, hard-core side on the field -- they'll fight a bear if they have to -- but also a soft, gentle side that can confuse people who don't know them."

Derek, like his mother, is comfortable striking up a conversation with anyone willing to listen and has been like that since a young age.

When the family went to Los Angeles Dodgers games when Derek was barely old enough to talk, he would stand on his stadium seat and recite the names and numbers of Eric Karros, Raúl Mondesí and Mike Piazza to the amusement of fans sitting in the vicinity.

"You'd turn around in the grocery store, and he'd be talking to people he didn't know," Sheryl said. "I'd tell him, 'Honey, you don't know them. You can't talk to strangers like that.' He just loved talking to people -- and he's still that way."

When David was a star at Fresno State, Sheryl became panicked when she lost sight of Derek following a game against Louisiana Tech. Frantic, she finally saw her grade school son walking alone from the visiting team's locker room.

Derek had gone to console Luke McCown, the Louisiana Tech quarterback, whose team had lost to David's Fresno State team.

Derek's explanation, as recalled by his mother?

"I went to the other team's buses. I found the quarterback and told him he did a good job. I didn't want him to be sad."

Derek doesn't think what he did was unusual.

"I just wanted to go up and say, 'Hey, great game, I appreciate what you do,' " Derek said. "I guess I just wanted to tell him I looked up to him."

Added Heather: "He can walk into a room and be friends with everyone. He just has that mentality, and it's genuine. He's a kind, loving personality that cares about everyone."

At Derek and Heather's wedding, following David's toast as best man, Darren took the microphone and announced, "I'm the other Carr -- I'm Darren!"

As Sheryl said, "He takes it really well."

While David and Darren have the athletic build of quarterbacks, Darren, a former college linebacker, has a thick beard and the body of a man who enjoys dirty work in the trenches.

"I guess he ate all the food growing up, because he took all the size," Derek said. "From the outside looking in, people don't see it, but it's the three of us, all together."

Darren is the head coach at Bakersfield Christian High, where Derek starred at quarterback. David, who was the star quarterback across town at Stockdale High, will serve as Darren's offensive coordinator this fall.

"We'll all sit down, and I'm a sponge, man," Darren said. "It's an absolute blessing to have two brothers that played in the NFL. I think only a couple of other people can say that."

Darren, in fact, once met Cooper Manning, brother of Peyton and Eli, and the two jokingly commiserated on what it's like to be a third wheel.

During a session of the Carr Elite camp in late July in Bakersfield, as Derek, David, Darren and Rodger were instructing players on football and good sportsmanship, Dallas Carr was in constant motion, wearing a T-shirt that said "Never stop moving."

On Aug. 5, Dallas enjoyed his second birthday, although probably not as much as the rest of the Carr family, thankful at the sight of a typical 2-year-old making a mess of his cake.

As a newborn, Dallas began throwing up and was diagnosed with intestinal malrotation, a serious condition that is sometimes fatal. Derek called Sheryl in tears, but when doctors came in to inform the Carrs a second surgery was necessary, a calm came over him.

"Heather was sitting in a wheelchair, kind of in shock, and Derek took her by the shoulders and said, 'We're going to go in there, talk to the doctors, figure out what's wrong, and we're going to fix it. Don't cry,' " Sheryl said. "I asked him if he needed his dad and I at the meeting. He said, 'No, mom. This is my family. I'm going to be all right.' "

Derek concedes to being initially terrified, but said, "I had faith everything would be OK. ... Something like that happens, it changes your perspective. Nothing that ever happens in a football game can compare. I'm always going to be the same person."

Dallas eventually made a complete recovery, and the circumstance, according to Darren, "toughened him up."

Heather agreed.

"You just saw this man, this father," she said. "It was incredible to watch how he became our leader, our rock, through the hard times."

In the East Bay neighborhood where Derek lives during the season, it isn't unusual to see him in a local park playing with the neighborhood kids.

"We were visiting him once -- they've got this soccer field and a basketball court -- and Derek knows all these kids, and they all want him to come out," Darren said.

One young friend would come to his door, asking, "Can Derek come out and play?"

At the same time, David knows the cutthroat, competitive side to his brother all too well.

"He'll be at the end of a workout, play a game of H-O-R-S-E with my two boys, and he'll reach this point where, 'There is no way I'm going to lose this game,' " he said.

David calls it Derek's "default mechanism" to push through a difficult situation. Derek said something just comes over him, much as it does on Sunday afternoons in a Raiders uniform.

"There are times when you can mess around and just play catch or something like that, but if I'm competing -- really competing -- I don't know what it is," Carr said. "All of a sudden, I'm dunking on my nephews. It just switches."

Raiders fans have taken notice and are anxious to hitch their hopes to that Carr intensity. No one in the Carr household is surprised at the path the youngest, most precocious Carr brother finds himself on. Even if it took a few wrong turns to get there.

"He enjoys the game and his life so much," his mom said. "The more time that goes by, the more comfortable he gets, the environment will flourish around him because he's at peace."

CSN BAY AREA

'Faith, family, football' puts Raiders QB Carr on brink of stardom By Scott Bair August 24, 2015

BAKERSFIELD – Derek Carr was born to play quarterback, equipped with a perfect combination of nature and nurture to hone a difficult craft. He was athletically predisposed with size, speed, smarts and a cannon right arm accented with the right amount of touch.

He had guidance worthy of a crown prince, with a father to mentor him early on and an older brother who had already been king. Rodger Carr taught his son about fundamentals and work ethic. David Carr, an excellent quarterback in his own right, bestowed football knowledge and life lessons he experienced as a Fresno State star and an NFL signal-caller to a brother 12 years younger.

Thanks to David's labor of love, little Derek had a blueprint for success. Work hard, stay focused, maximize talent and follow a pre-travelled path to the pros. Do that Derek, and you'll get there. Stumble along the way? Pops and big brother will pick you back up.

Support certainly helped Derek Carr become a Fresno State legend and a Raider with the No. 36 overall pick in last year's NFL draft.

Assuming that made everything easy is oversimplification. Hard times made Derek Carr the man he is today, someone able to weather adversity without crumbling under its weight. That's a trait only discovered by doing.

There was no instruction manual detailing how to handle 10 straight losses to start a pro career or stay above water in tidal waves of change, with three head coaches and two offensive schemes in 12 months. Yet here he stands, on the verge of a second season as Raiders quarterback, confident as ever that this is the start of something great.

There was no instruction manual for how to act with a son at death's door just days after taking his first breath. Yet there he stood at 22 years old, a pillar of strength while baby Dallas spent his first 23 days clinging to life.

While he's learned from his mentors, individual experiences like these make Derek unique and properly equipped to handle the pressure of his current position. He's a person with fixed priorities and overflowing optimism in difficult situations, even when frustration might play better to the crowd.

"People wonder if bad times impact me because I have a smile on my face," Carr said last month in an extended interview with CSNBayArea.com at one of his family's Carr Elite football camps. "Of course they do. They rip my heart out, but I'm going to fight harder than anyone because I lean on my faith in tough times. That's where I find my strength. When a doctor says, 'Dallas might not make it,' all I can do is lean on my faith to keep from crumbling. That's all I know how to do. And I trust it's right because I've seen it come through time and time again."

The Carr family mantra is a priority list: Faith. Family. Football. In that order.

You've certainly heard that cadence before. It was a common refrain during Derek's rookie press conferences, often combating questions about the wear and tear of a Raiders season quickly circling the drain. The point: Losses ruin Derek's evening, not his entire week.

Football isn't life. It's a game, a job he loves dearly. He's grateful for every moment in a jersey, but it doesn't compare to the time spent with his wife and son.

Derek the quarterback is an incredibly early riser, someone who arrives at the Raiders' Alameda facility with the sun and returns to his Dublin home after it sets behind him.

Carr has the unique ability to leave No. 4 in the car, turning himself over to his wife Heather and son Dallas upon walking through the door.

"It's good to be able to get away from it all," Heather Carr said. "Derek will tell you that football is his job, it's not who he is. That's so true. When he comes home, he isn't NFL quarterback. He's dad. He's husband. We don't really talk about football at home unless he wants to. He doesn't let bad days bleed into his home life. We just get to be family."

Those times are never, ever taken for granted. Whether it's an extra 90 seconds engaged with Dallas or a friendly game of Nerf basketball between husband and wife (please, watch this video), the Carrs try to maximize each minute together.

Through simple pleasantries and grand gestures, Derek and Heather walk an extra mile to honor this dynamic and the three weeks when it was nearly ripped apart.

"I always think about those times," Heather said. "You can still see the scar on Dallas' belly and when you do, you just thank God that he's alive. It could have all been taken from us. That's why we cherish every moment we have as a family. We know that, no matter what happens, family will always be our top priority."

Dallas' scar symbolizes a young life saved. The boy was born on Aug. 5, 2013, just before Derek started his senior season at Fresno State. Derek was a Heisman hopeful and the San Joaquin Valley's favorite son, with an NFL gig ahead on a career path paved in gold.

Early, frequent vomiting was the first sign of trouble. It led to panic and eventually a life-threatening diagnosis. Dallas Mason Carr had intestinal malrotation, meaning his intestines weren't properly aligned and cutting off the flow of his digestive tract. Dallas needed surgery, and was taken by ambulance from a Clovis hospital to Children's Hospital Central California in Madera.

He underwent one procedure, then another during a touch-and-go 23-day period that coincided with Bulldogs training camp. Derek rarely missed a practice, and spent most every other minute at the hospital with his wife and son.

The schedule was emotionally and physically draining. It wore on Derek, who broke down several times over the phone with his parents and coaches.

In front of his wife, Derek held strong. He would read Bible verses aloud well into the night, and remained a source of positivity as the couple prayed for a happy ending that was not guaranteed.

"I always had my faith, but that was a real test of it," Derek Carr said. "Everyone knew who we were in Fresno. It was my senior year and everything was going great. Life was good, and we didn't worry about much. Then Dallas' ordeal comes up and it ripped my heart out. At that point, I thought, 'am I still going to be the man I say that I am? Am I going to be strong and be there for my wife and child?' Saying those things is easy. Living and doing can be extremely difficult."

This was, and always will be, Derek's defining moment.

"There was no way to tell him how to get through it," said Rodger Carr, Derek's father. "Derek had to be the man of the house, and he stepped up in a big way. He had things under control and believed God would help him and his family through it. You won't find anyone in the family who didn't have faith Dallas was going to make it.

"That's how we looked at it. We knew Derek and Heather would do their part and that God would do the rest."

Dallas underwent a third procedure in September 2013, but was eventually given a clean bill of health. He recently celebrated his second birthday and carries on with the exuberance of a young child unaware of a scary period that put life in proper perspective.

Faith. Family. Football. In that order. That was something Rodger Carr often told his three young sons.

Before Heather, before Dallas, that mantra didn't belong to Derek. It was something he heard, not advice he heeded. He was a teenager interested in teenager things, especially after enrolling at Fresno State in the footsteps of his famous older brother. He was a rock star before throwing a college pass, especially as a big fish in a small pond.

After Heather, after Dallas, Derek's priorities came into focus. They all stem from faith. He has faith his family will offer unconditional support. He has faith in his own character and work ethic. Dallas' ordeal taught Derek that his faith in God is a sturdy crutch, one that won't let him buckle under stresses he can't control.

"I knew faith, family and football was my foundation, but I wasn't living by it until I grew up and figured it out on my own," Derek Carr said. "It wasn't people saying things to me. I found the path through experience. I've lived both ways, and I like the path I'm on a whole lot more."

Derek Carr is mature beyond his 24 years, overqualified to survive 0-10 and eventually 3-13 without permanent damage.

Talented quarterbacks have been beaten down by losses, but Derek weathered a trying rookie season with aplomb because he knows that football isn't life. It's just a game, one with problems he can work through.

His optimism and determination never waned, even late in a chaotic season where the Raiders hit rock bottom.

"I am human, and I feel each loss as much as anyone," Carr said. "I hate to lose. There were moments where I took time to be disappointed and admit just how hard winning is at this level. There were times when I'd talk to my brother or my wife about just how difficult all the losing was, but they never lasted long. It does me no good to feel sorry for myself or wallow in disappointment. I didn't worry or stress out because I knew I would keep working and I had faith there were better days ahead."

David Carr experienced his youngest brother's trying rookie season from the couch. He didn't travel to road games and stayed away from Raiders home dates on purpose, to avoid the inevitable comparisons between them. David didn't want cameras searching for a reaction every time Derek did something on the field, so he chose to babysit nephew Dallas while momma and family watched games in person.

It wasn't just games experienced from afar. David Carr has stayed away from Raiders training camps and inseason practices. He was loathe to go on the record last season, while Derek was getting used to life in the league.

"The comparisons between us always come, from his rookie year through each stage of his progress," David Carr said. "I just want him to have his own career and let him do his own thing. I can take a step back, but he knows I'll always be there for him no matter what."

The two still have an open dialogue, and Derek would be crazy not to use David's intelligent football mind. David knows a phone call is coming after road games, when brothers freely discuss what went right and wrong. David typically stays in Dublin after home games, ready to break down tape after baby brother returns from a long, hard Sunday.

They used to do something similar a decade ago, when David quarterbacked the expansion Houston Texans and young Derek was an aspiring signal-caller obsessed with football scheme and strategy. Derek became proficient at X's and O's working with David – Derek even called his own plays in high school -- who also helped him refine form, technique and his life around the game.

David "put extra tools in the toolbox," but Derek now has to build his own house.

"My hands are off," David Carr said. "If he specifically asks me a question or something comes up in conversation about a coverage or a play, we'll discuss. He's pretty savvy chalkboard-wise, but there's no equal to experience. I'm trying to let his NFL development happen naturally over time ... Hopefully I give him enough information to help him grow, but Derek has to take ownership of himself. He's done a great job of that since getting drafted."

Derek Carr's better for the 16 games played his rookie year, and many believe he's on the path to stardom with an upgraded supporting cast heading into the 2015 season.

He was far from perfect as a rookie, with plenty to work on as his career advances. Unlike last year at this time, Carr is not the quarterback of the future. He's the quarterback right now, someone counted on to produce each week.

Teammates and coaches believe in his brand of leadership and have faith he can make strides necessary to spark a Raiders renaissance.

A resurgence won't happen without quality quarterbacking, but that doesn't add pressure to this fall's proceedings.

Outside expectations will never match his own benchmarks, which are sky high because Carr has been to the puppet show and seen the strings. There are no illusions about NFL life and what it takes to succeed.

"It was such a blessing to be able to play all 16 games and gain that experience because now, coming into it, I don't just have a film point of view," Carr said. "I have a 'from where I stood' point of view. I know what works. I know what I can and can't get away with. The experience is just a huge factor."

No matter what he experiences this year, Carr knows he can handle it. He is supremely comfortable in his own skin and the knowledge that faith, family and football will carry him through.

WR AMARI COOPER

BAY AREA NEWS GROUP

With Amari Cooper, Raiders are in good hands By Daniel Brown May 7, 2015

ALAMEDA -- Amari Cooper reports for duty Friday with the opening of Raiders rookie minicamp. Fred Biletnikoff, who is already a Cooper expert, expects the No. 4 overall draft pick to get off on a better foot than he himself did back in 1965.

"Oh, I was horrible," Biletnikoff said. "I had a hell of a time making the adjustments. Lots of dropped balls."

Cooper, in contrast, appears ready to make an immediate impact. On draft day, general manager Reggie McKenzie and coach Jack Del Rio described the Alabama star, who officially signed his deal Thursday, as "polished" so often you started to think the Raiders drafted a pair of Oxford wingtips.

Biletnikoff, who recovered from his shaky early Raiders days to earn a place in the Pro Football Hall of Fame, agreed. And he ought to know: Cooper won the honor that bears his name, the Biletnikoff Award, as the top receiver in college football.

"If you know nothing about football, you might not see that he's mature beyond his years," Biletnikoff, 72, said in a phone interview. "But he's a step ahead when it comes to the things required to be a receiver. The way he runs his routes, catches balls, gets open. He can do it against man-to-man coverage or press or zone. This guy is not one-dimensional.

"He can line up inside, outside, right or left and do a good job wherever he is. Jack and Reggie and the staff were dead on when they talked about him."

TOP IN HIS CLASS

The numbers support the case. Pro Football Focus, which analyzed every play and player on the college schedule last season, evaluated 1,800 receivers. They ranked Cooper No. 1, in part because of his complete game.

Playing against top competition while at Alabama, Cooper led the country in targets and receptions and finished second in receiving yards and touchdowns. PFF found a few hidden measures of success, noting Cooper tied for the most missed tackles forced (26) and finished third in total yards after the catch (878).

Del Rio praised Cooper on draft day for his ability to run the entire route tree. PFF determined that Cooper logged 30 catches on screens, 57 on stops, slants, crosses or outs and 16 on posts or go-routes. Half of his catches on post/gos resulted in touchdowns.

As it turns out, Cooper was running those patterns as early as 5 years old. He just didn't know what they were called. In a constant search of ways to juke his friends during backyard games in Miami, Cooper learned the science of planting, cutting, turning and blasting his way out of a break.

"So when I had to run a slant route or a comeback route, which the coach called it, I was already familiar with running and getting open," he says now. "It came easy."

Teddy Bridgewater was among the first beneficiaries. Before he grew up to be the quarterback of the Minnesota Vikings, Bridgewater was a star at Miami Northwestern Senior High, a local football powerhouse.

Cooper was one of his top targets. "He was always in the right place at the right time," Bridgewater recalled.

Bridgewater, in a phone interview, said that the football team's tradition called for the best receiver on the team to wear jersey No. 2. This was hallowed territory. Miami Northwestern receivers over the years have included Antonio Bryant, Brett Perriman and Tony Martin -- all of whom went on to produce 1,000-yard seasons in the NFL.

Bridgewater said that Cooper, well aware of the lineage, set his sights on the jersey early.

"He wound up wearing No. 2 for two years," the quarterback said. "He took pride in running the best routes. And he didn't want to just be the best on the team. He wanted to be the best in the state of Florida."

Cooper's seriousness about his craft can make for stilted conversation. At his first news conference with the Raiders, the 6-foot-1, 211-pounder looked as happy as the last guy in line at the DMV. He barely smiled for photos and answered questions in a quiet monotone.

Reporter: "The team hasn't had a 1,000-yard receiver in 10 years. Do you think you can end the drought?"

Cooper: "Hopefully."

Reporter: "You mentioned running routes as a kid. Was the NFL the main dream you had growing up?"

Cooper: "Yes."

And so on.

It was a jarring introduction, but Bridgewater recognized the look. He said Cooper was intensely seriousminded even as a teenager. The two were so determined to follow in the footsteps of the college-bound players from their high school that they treated schoolwork and practice as a job.

The duo proved so influential on campus that they wound up changing the culture of the school. Principal Wallace Aristide credits Cooper and Bridgewater for setting a new academic tone at what had been a sports-focused campus.

Aristide said Miami Northwestern went from annually getting "F" and "D" grades in the state's annual evaluation to becoming the first inner-city school in Miami to receive a "B" grade in 2011.

"People like Amari and Teddy were instrumental in helping us really change the climate," Aristide said. "When you're on campus -- especially one like ours -- the people with the most influence are the football players. Everybody looks up to them.

"And when they carry themselves the right way, they help you sell the importance of academic success. And I think Amari helped us do that here. ... He carried himself around campus like he was all about business. He was a tremendous student when he was here at this institution."

IN NEED OF A BOOST

Now, the Raiders hope Cooper can transform another moribund institution. Oakland hasn't had a 1,000-yard receiver since Randy Moss in 2005 and is coming off a season in which it finished last in overall offense.

The Raiders had only 30 connections of 20 yards or more. The Indianapolis Colts, in contrast, had 78.

Cooper offers some big-play potential. Over three years with the Crimson Tide, he averaged 15.2 yards on his 228 receptions.

He also shown a knack for the end zone: His 31 career touchdowns catches are the most by an SEC player since 1956.

At the scouting combine -- where he ran a 4.42 in the 40-yard dash -- Cooper credited Alabama offensive coordinator Lane Kiffin for making the most of his talents. Cooper said the former Raiders head coach "moves me around a lot, so a team can't really prepare for me. He'll line me up at the H, Z to X, he'll even put me in the backfield to create some mismatches."

Wherever he was, Cooper caught passes -- and attention. As soon as the Raiders called his name, some key voices cheered the selection on Twitter.

Rich Gannon, the former Raiders quarterback and NFL MVP, posted: "(Derek) Carr and Cooper ... Match made in heaven for the Oakland Raiders!"

Another former Raider, Hall of Fame receiver Tim Brown, wrote: "Young brother! Welcome to the dark side! If you need me I'm here for you!"

Chad Johnson, the six-time All-Pro receiver wrote: "Who's the offensive coordinator in Oakland? It's a blessing to have a receiver you don't have to move around to get open."

Biletnikoff isn't of the social media generation, but he, too, was enthusiastic in his review. With Cooper and fellow Biletnikoff Award winner Michael Crabtree added to the mix, the former Raider expects Carr to enjoy a breakthrough season.

"Derek's confidence has to be going sky high," Biletnikoff said. "You know how pitchers can get by as long as guys are making plays behind them? It's the same way with quarterbacks.

"You catch the ball for him, he's going to win some games. And Amari can catch the football as well as anybody."

SANTA ROSA PRESS DEMOCRAT

Raiders expect an elite wide receiver with Amari Cooper draft pick By Phil Barber

April 30, 2015

OAKLAND — Derek Carr made great strides during his rookie season, cementing his place as the Raiders' quarterback for years to come. Carr may have taken another leap Thursday, without even stepping on the field.

With their young passer in mind, the Raiders used the No. 4 overall selection in the NFL Draft to acquire something they haven't had since the days of Rich Gannon flinging the football to Jerry Rice and Tim Brown: an elite wide receiver.

In Alabama's Amari Cooper, the Raiders got a guy whose epic college production is matched only by his NFLquality route-running and reading of coverages, according to the scouts.

"He can run a route," Oakland general manager Reggie McKenzie said after making the pick. "Seems like he can do that with his eyes closed. He's exceptionally quick, he's fast and he understands the game. You can tell the guy's been playing football and playing that position all his life."

A fact quickly confirmed by Cooper, who explained on a conference call that he started to take his routes and cuts seriously when he was 5 or 6 years old, even before he had played organized football; by the time he joined a youth team in Miami in third grade, he had only to learn the names of the routes.

That team happened to have a couple of good running backs, including the coach's son, so Cooper tried his hands at wide receiver. He's never wandered from the position. The Raiders, in essence, are getting an athlete whose entire life has prepared him to catch passes in the NFL.

"It's unusual when words like polished are thrown out," Oakland head coach Jack Del Rio said. "But that's what you see. He's been lined up all across the board: outside, both sides, inside in the slot, moved around, even lined up in the backfield some. He's been exposed to a lot and utilized a lot of different ways. He's run the entire route tree."

Cooper is fast (4.42 seconds in the 40-yard dash at the scouting combine), but there are other receivers in this draft who can outrace him. He has good size (6-foot-1, 211 pounds), but won't tower over most NFL cornerbacks.

What set Cooper apart were his technique, his "football IQ" (if you can pardon the cliché) and his college production, the latter being light years ahead of the Raiders' previous top-10 pick at wide receiver, Darrius Heyward-Bey in 2009.

Alabama has been known as a run-first team for ages, but head coach Nick Saban and offensive coordinator Lane Kiffin – remember him, Raiders fans? – changed the philosophy with Cooper in the arsenal. The Crimson Tide targeted the junior an astounding 178 times in 2014. Cooper caught 124 of those passes (best in the nation) for 1,727 yards (tops among draft-eligible players) and 16 touchdowns (ditto).

Sometimes the college receivers with the biggest numbers are products of their offenses. That doesn't seem to be the case with Cooper, who is beloved by most NFL analysts.

College Football Focus, which breaks down film of every FBS game, had this to say about Cooper: "He can use his hands at the line to defeat the jam and contact from defensive backs like it's already instinct. This is something most college receivers struggle with and it takes them a while to learn it in the NFL. Cooper is already a master."

CFF added this appraisal of Cooper's mental game: "He also shows a fantastic understanding of defenses and zone coverage, knowing exactly what he's looking at and when to throttle down to sit in an open space."

"I'm a wide receiver," Cooper said. "There are only two ways you can get open at wide receiver, your releases and the top of your route. The whole route-running process is really important. I just focus on it and try to be the best that I can at it so I can create as much separation as I can for my quarterback."

In other words, Cooper is NFL-ready, maybe the most NFL-ready player on the entire board.

That's great news to new Raiders offensive coordinator Bill Musgrave, who is charged with adding some zip to an offense that ranked 26th in the NFL with 204.7 passing yards per game last season, 31st in scoring with 253 points and dead last with 30 completions of 20-plus yards.

Carr already had a stable of decent young receivers like Rod Streater, Andre Holmes, Brice Butler and tight end Mychal Rivera, and a proven newcomer in Michael Crabtree. But none of them is a clear No. 1 receiver. The Raiders hope they have found their top dog in Cooper.

The void he seeks to fill goes back for more than a decade. Oakland hasn't had a 1,000-yard receiver since Rice totaled 1,211 in 2002. That also happens to be the last time the Raiders made the playoffs.

The first two picks of this draft offered no surprises, with a pair of quarterbacks, Florida State's Jameis Winston and Oregon's Marcus Mariota, going to Tampa Bay and Tennessee, respectively. When the Jaguars took outside linebacker Dante Fowler at No. 3, the Raiders had at least a couple of strong possibilities: Cooper and Leonard Williams, the USC defensive lineman that some touted as the top talent in the draft.

Surprisingly, trading down might not have been much of an option. McKenzie said he got plenty of calls leading up to the draft, but none when the Raiders were on the clock.

To hear the general manager tell it, Williams wasn't strongly debated either. The Raiders had targeted Amari Cooper, just as his quarterbacks did 178 times last year.

WR MICHAEL CRABTREE

SAN FRANCISCO CHRONICLE

Raiders' Michael Crabtree 'blessed' to have a fresh start By Vic Tafur September 13, 2015

It was time for a new beginning, so Michael Crabtree packed his belongings this spring and moved. About 40 miles.

The former 49ers receiver relocated from San Jose to San Francisco, to be closer to his new team, the Oakland Raiders. It has seemed like a much longer journey, considering how well Crabtree has fit in with his new team heading into Sunday's season opener against the Bengals.

At training camp and in the preseason, he is looking again like the sure-handed threat who had 85 catches for 1,105 yards in 2012.

"It's been a great move, for both parties," Crabtree said, in a one-on-one interview with The Chronicle. "I feel really good about it. ... Blessed, really."

For the first time in years, Crabtree is healthy in body and healthy in spirit, done with what he thought was a lot of negativity on his old team.

"A lot of people don't know that the Niners offered me a contract, I just didn't take it," Crabtree said. "I wanted a fresh start. It was more money too — the Niners offered me more money than anybody did — but business is business and I wanted to come to a team that really wanted and needed me."

He is excited about how the Raiders have come together the last few months.

"I like the guys around me and I would do anything for them, on or off the field," Crabtree said. "We're going to have fun."

Crabtree might have been misunderstood with the 49ers, at times labeled a diva or a malcontent. And he can be hard to read at times, as Rodney Baker, the executive director of Crabtree's charitable foundation, will attest.

"If you know him, he is going to show you love," Baker said. "But if he doesn't know you, he doesn't know you. As Mike likes to say, he is an authentic guy. He is not going to pretend, or try to pretend."

With the Raiders, Crabtree immediately hit it off with quarterback Derek Carr. Crabtree knew Derek's brother, David, when they were teammates in San Francisco, and immediately liked Derek's competitive nature.

"Little brother has a chip on his shoulder," Crabtree said, laughing.

Crabtree and Carr always seem to be in the other's ear on the practice field.

"He's awesome, one of the coolest people I've ever been around," Carr said. "He makes catching look really boring and easy. It's like catching the ball is something he has to do so he can have it. I can't say enough good things about him."

Crabtree doesn't want to take shots at any of his former teammates but sometimes he can't help it.

"I needed new scenery. It wasn't for me," Crabtree said. "I needed a quarterback that can deliver the ball, and that was hungry like I was."

Niners quarterback Colin Kaepernick actually is one of the few players still standing after a tumultuous offseason down in Santa Clara.

"With all the stuff going on on the other side, it just feels so good to be on this side," Crabtree said. "Just play ball and don't worry about too much. Just play ball."

Crabtree insists he doesn't pay much attention to all of the 49ers' defections, retirements and arrests. He is not very convincing.

"All I can do is just focus on me, I don't really get into all that stuff," he said. "They said all types of stuff about me that was false. They said I was this type of guy or that type of guy. I'm the same dude, man. I don't bother nobody. ... I play ball, that's what I do."

And Crabtree is playing well again, the team's most impressive player at training camp. He finally is all the way back from a nagging foot injury and a torn Achilles tendon from a couple of years ago.

"With an Achilles injury, you might feel like you're healthy but the burst is not there," said Crabtree, who turns 28 on Monday. "I came back in six months, usually it takes a year, but I came back really fast to do what I could to help the team make the playoffs.

"Now, I look forward to see what I can contribute to this team. Injuries slow you down, man. You aren't the same person."

Carr echoes former 49ers coach Jim Harbaugh's sentiment that Crabtree has the best hands he's ever seen. And he makes up for a lack of elite speed with know-how.

"He knows coverage," Carr said. "He knows how to set up his routes so that he can win. He plays that chess match with the corner throughout the game. If there's a certain coverage and he knows the read's not coming to him, he'll make it look like something to set something else up down the line."

Crabtree also has been a mentor to first-round pick Amari Cooper, giving him tips and urging Carr to throw more passes to the rookie in the preseason.

"Coop is nice," Crabtree said. "He's like my little brother, and watching him do work is going to be exciting. It's important to get a feel for the game in the preseason."

Crabtree has a lot of little brothers and sisters, thanks to his Crab5 Foundation back in his hometown Dallas area. The foundation has annual free football camps as well as opportunities for inner city kids to explore and develop their interests in the arts, music, other sports and academics.

"We'll send the whole band to the Grambling-Prairie View game, fashion kids to New York, actors to Los Angeles," Crabtree said. "They get that exposure. I was really big on that because I never had that. Open the doors a little bit for these guys."

Crabtree never went to a football camp as a kid. But he found a way to get the swag that he now gives out to kids at his camps.

His mom, Bessie Turner, sold concessions at Texas Stadium, and Crabtree would help to raise money for his little league team. After the games, he would run down to the field to get gloves and towels from players that he would wear in his games.

Crabtree grew up in the same Oak Cliff area of Dallas that former Raiders great Tim Brown did.

"He was from my neighborhood," Crabtree said. "He made it possible. 'I can make it, man.' ... I used to sneak in and watch him work out. He didn't know that.

"He used to work out at a middle school and I would sneak in, and watch him run all the different routes. Then, I finally met him about eight years ago. That's my dude."

Which made it even cooler when Crabtree decided to sign a one-year, incentive-heavy deal with the Raiders.

Not that anybody back home could figure out why he would sign with a team that was 11-37 the last three years.

"If everybody goes left, Mike is going to go right," Baker said. "People were like, 'Why would you go to the Raiders?' But he had a real connection with Derek Carr and he just knew that was going to be his home."

Home, 40 miles north, is where the heart is for Crabtree.

DE MARIO EDWARDS JR.

CBS SPORTS

Mario Edwards, a likely first-rounder you're not seeing in many mock drafts By Jason La Canfora April 13, 2015

It is inevitable, come the start of the NFL Draft on April 30, there will be a player or two selected in the first round who virtually no one was chattering about leading up to the event. There will be first-round picks who showed up on nary a mock draft, generated precious little buzz, who teams were loathe to speak about lest they give away a secret or two, and who many in the media overlooked.

In 2015, one such player could be Florida State junior defensive lineman Mario Edwards Jr.You won't find him projected high and he might have mediocre grades from some draft sites, but plenty of evaluators I trust believe he's a legit first-round talent. In fact, I wouldn't be shocked if this kid ends up going somewhere in the teens, depending on the first 10 picks.

Execs I know who've studied Edwards are very impressed with his athleticism. They project a pass rush at the next level, making him potentially much more impactful as a pro than in college, where he was first-team All-ACC in 2014. And in 2012 he was the only true freshman to start on the Seminoles' vaunted defense.

"Why aren't any of you guys writing about Mario Edwards?" one evaluator asked. "I look around the Internet at these mock drafts and I don't think I've seen him in the first round in one of them. He's not showing up in any of them. I think you're missing on him. He's going to surprise some people. I think he goes in the first round. In this [not overly talented] draft, he's definitely a first-rounder for me."

For what it's worth, in my years of dealing with this particular scout, he has been overwhelmingly right. He's a big reason why I called for Deone Buchannon going in the first round before last year's draft. The hard-hitting safety largely was considered a mid-round guy who ended up going 27th overall. And this phenomenon occurs seemingly every year, be it Bruce Irvin or Tyson Alualu or Kyle Long. It's part of the process, and reactions I got from some evaluators regarding Edwards was pretty telling.

Some were loathe to talk about him because, well, they would prefer I not write this column. They would prefer no one shine a light on Edwards. When the same names of defensive linemen show up over and over in mock drafts, you get a lot of smiles in the scouting community. They're perfectly fine with it. They don't want a lot of hype about a kid who they think may be falling through the cracks.

"Everybody [doing a mock draft] pretty much ends up with the same names, but in a different order," said another evaluator who doesn't believe his team is a great fit for Edwards but expects he goes high. "That's usually how it works. So why should I give you a name [outside that group]? Why would a team want to let you in on that? But, since you're asking me, do I think Edwards could be that kind of guy? You could be on to something there."

Edwards is raw, and had he stayed in school we might have heard a lot about him before the 2016 draft. But there is no denying the talent, some still untapped (that is the very nature of the draft -- projecting, projecting). His father was a star at FSU and played corner in the NFL. Edwards was considered perhaps the nation's best defender coming out of high school. He is strong and powerful at 6-feet-3, 279 pounds, and can

play with burst and explosiveness. He could be a fit in a 3-4 or a 4-3 scheme, though the scouts I talked to saw him more projected as a 4-3 tackle and believe he will be more of a pass-rushing factor as he develops.

One evaluator who did extensive work on him thought Edwards should be one of the first three defensive linemen off the board, and attributed some overall dropoff in FSU's defense in 2014 to the loss of defensive coordinator Jeremy Pruitt (who left after their national title in 2013 to go to Georgia).

"There was a dropoff across the board from that defense, and a lot of it I think was from losing their coordinator," he said. "He was the man. But if you look at some of those kids over the last two or three years, man, there are a lot of players there. I think Edwards and [Seminoles defensive tackle Eddie] Goldman are first-rounders."

Within the Florida State program, Edwards was viewed as a difference maker still coming into his own. He picked up valuable scheme diversity having to work with three coordinators in three years -- all three coordinators speak very highly of Edwards, I'm told -- and someone who performed often selfless tasks in that defense at a very high level.

"There were some very high expectations on him coming as the No. 1 recruit in the nation, so I guess maybe to some on the outside it might seem like his numbers aren't huge or something like that," said someone who worked closely with him while at Florida State. "But if you evaluate his entire Florida State career, he played a very major role on a team that went 39-3 with him here, and that was just 9-4 the season before he and Jameis [Winston] got here.

"He has great leadership qualities. He was one of the most coachable kids you could work with. You could always count on him on the field and off the field. He did everything that was asked of him and expected of him. He was incredibly well-liked within the program. He's very comfortable with the professional game because of his legacy with his father playing in the NFL. He's built for the league and he will keep getting better."

Certain teams definitely seem to like Edwards more than others, including the Vikings, who pick No. 11 overall. That might be high for Edwards -- plenty of mocks have nose tackle Danny Shelton going there -- though I wouldn't rule it out. And if perhaps you see the Vikings trade down out of that spot, definitely keep an eye on Edwards as a target. It wouldn't shock me at all if the Bengals, 49ers, Cowboys, Lions, Seahawks or Browns invested a top pick in him.

He would fill a need with plenty of 3-4 teams as well, though some have said they aren't sure he would fit at defensive end and doubt he could move to outside linebacker. Others believe he could play inside in a 3-4 in certain packages. Regardless, he has people talking, or perhaps whispering. His 4.74 time in the 40 and video of him doing a standing backflip -- at 300 pounds! -- and his athletic prowess are very difficult to ignore.

Personally, I won't consider it a surprise if he ends up going somewhere between 11th and 19th. After reading this, I suppose neither should you. I assure you in some draft meetings and war rooms, it won't be looked at as a stunner, either, if things play out that way.

ESPN.COM

Can slimmer, motivated Mario Edwards Jr. convince NFL he's first-round material?

By Jared Shanker April 27, 2015

The morning of the NFL draft, Mario Edwards Jr. will look at himself in the mirror, just as he's done every morning since declaring for the draft. He'll pose a question to his reflection, knowing he doesn't have a satisfying answer.

"Why did I take so long?"

The former Florida State defensive lineman, who entered the draft after his junior season, is 6-foot-3 and weighs 279 pounds and is in such good shape he spent pro day wearing the football equivalent of spandex. It's a stark contrast to where he was less than a year ago.

The last draft-eligible No. 1 high school prospect was Jadeveon Clowney, who was drafted first overall in 2014. Edwards, who succeeded Clowney as ESPN RecruitingNation's No. 1 recruit, isn't following the same trajectory. Instead, Edwards' name draws varying opinions. There's talk of him sneaking into the second half of the first round or falling all the way to the end of the second day.

NFL front offices have to ask why it took so long for Edwards, who ballooned to 310 pounds at FSU, to turn himself into the player people expected -- and whether the change is permanent.

"In order for me to be great, I've got to take care of my body," Edwards said. "The 310, it's a closed chapter."

Edwards' reputation preceded him when he arrived at Florida State in 2012. He was described as a pass-rusher with first-step quickness who also possessed the power to play defensive tackle. The Seminoles had aspirations of competing for a national championship, and the decorated recruit was expected to contribute. Unprepared and overweight, though, he would have redshirted if not for an injury to a starter.

Part of the problem was he always ate until he felt full. It might take a bucket of hot wings or a burrito bowl with quadruple meat and three tacos to do that. That would be lunch, and he'd reorder it in the evening for dinner.

Teammates cracked fat jokes, but it didn't faze Edwards. Even at 300 pounds, he could still do standing back flips. The problem, he said, was he couldn't sustain his performance all four quarters. His weight caused him to wilt.

"I couldn't blame anybody but myself," he said.

The other problem was the hype and publicity, said Edwards' father, Mario Sr., who has coached his son the last six years -- the last three as Florida State's director of development.

"I think he had the big head, because all his life he's been more talented than most guys he faced. Like a lot of kids, he felt like he already arrived," Mario Sr. said. "Being humbled and not realizing I'm not the big dog on the block anymore, it was the wake-up call he needed.

"The seed needed to be watered and nourished, and it blossomed into something beautiful."

As a sophomore, Edwards showed flashes of brilliance and dominated in the 2013 national championship. This past season, Edwards was voted a team captain. His numbers aren't staggering when compared to those of other linemen, but his role as a 3-4 defensive end differed play to play, a team-oriented role he learned to relish.

"I was an all-about-me player and not about the team," Edwards said, "and I had to learn it wasn't about me and support my teammates. I'm the guy that does my job that you don't have to worry about."

Still, NFL teams will worry. In pre-draft workouts, Edwards outperformed most other linemen and was one of the biggest risers to come from the combine. But central to the pre-draft process is convincing teams the weight will stay off. Edwards weighed 276 pounds at the Rose Bowl and 272 at pro day. He's at 279 now. That question is put to bed, he said.

Training with EXOS, a health and performance consulting company, Edwards worked with dietician and performance nutritionist Bob Calvin. Calvin said Edwards was motivated to change his eating habits, which consisted of about 80 percent of his calories coming from poor food choices.

Calvin heard all the right things from Edwards, but he still had to see whether Edwards was applying it. One of the ways Calvin gauges a player's level of sincerity is if they're eating vegetables at breakfast and eschewing sugary drinks for water. That's exactly what Edwards was doing on a daily basis, and he was ending nights with Caesar salads and sweet potatoes.

"He made upgrades in his habits and saw the rewards and benefits," Calvin said.

Weekdays at EXOS before the draft have also consisted of four workouts. Edwards was in the top linemen group, joined by potential first-round picks Dante Fowler Jr., Cam Erving and D.J. Humphries. Edwards said he wasn't the quintessential teammate early in his Florida State career, but EXOS performance specialist Stefan Underwood said he has been a valuable asset in group settings during training.

"He elevated the people around him," Underwood said. "He was there to work and brought a business mentality."

Because of his size, Edwards is being looked at as a 4-3 defensive end -- he said he'll play end in either scheme or even stand up as a linebacker -- which means he'll have to improve his pass rush. For the past month, Edwards has worked with three-time Pro Bowl left tackle Tra Thomas.

Edwards and Thomas worked on the rookie's stance and spin moves. The two watched film and Thomas offered insight into the tricks that annoy offenses most. There was no lack of motivation, Thomas said.

"He'll give a lot of O-linemen fits," Thomas said. "He's going to be a huge success."

On draft morning, Edwards might not have an answer for himself when he looks in the mirror, but he knows the person staring back is here to stay.

How does he know?

"I love what I see in the morning now."

G/C JON FELICIANO

ESPN.COM

Miami OL Feliciano has found his way home

By Andrea Adelson October 13, 2014

He had no home. Scratch that. Technically, he had a home, but it was condemned. So he bounced around here and there, staying with his best friend or his girlfriend. On days he felt too proud to ask for another favor, he went back to the condemned house, with no water or power. He just needed a place to fall asleep.

All those nights he had nothing, Jon Feliciano thought about football. He thought about the University of Miami, the only place he ever wanted to go to college. Somehow, he thought, I have to get there. Football will get me there.

Never mind that Miami had never shown any interest in him, even though he went to high school in Davie, Florida, 40 minutes north of the campus. If Feliciano wanted to change his fate, he would have to do it himself.

So he and his high school football coach, Rashad West, arrived at Lockhart Stadium in Fort Lauderdale, Florida, for the 2008 Miami spring game with a plan.

A junior offensive lineman at the time, the 6-foot-4, 280-pound Feliciano put together a highlight tape to handdeliver to the coach recruiting his area, Tommie Robinson. Feliciano and West initially wanted to sneak down to the field when the game ended, but there were too many people to make it far. Feliciano was crushed.

West, familiar with the stadium layout, knew where the Miami buses would be parked. He drove Feliciano to the back of the stadium, where they waited for the team to emerge. When Robinson came out, Feliciano gave him the tape.

"You pass the eyeball test," Robinson told him. "I'll watch your highlight tape, and we'll see how it goes."

The fact that Feliciano could run, let alone play football, should be regarded as a minor miracle. He was born breech and with a foot deformity that required braces, or "magic shoes," as his mother called them. For two years, he wore the braces. Doctors told Alicia Feliciano that her son would never play sports. She told the doctors they would be wrong. She spent hours pulling on his legs, willing them to work, massaging his feet until her hands hurt.

Her youngest son, Christopher, had even more health problems. He was born deaf and requiring a feeding tube and heart monitors. Her marriage deteriorated, and she got divorced when her three sons were still young. She wanted to move far away, so she left her family and home in New York with \$300 in her pocket and a car worth \$200 and headed to Florida.

She never had a steady job but made ends meet, always making sure her children were clean and fed. When she worked nights, Jon would take care of his little brother, cooking him dinner or helping with homework. His older brother was not always around, so it was up to Jon to be the man of the house.

When Jon was in eighth grade, Alicia developed breast cancer. She kept her diagnosis a secret because she did not want her sons to worry. She went to treatments alone and would come home with a smile, tuck her kids into bed and then scream in pain through the night. When Jon asked what was wrong, she claimed she was watching a scary movie.

When she lost her hair, Jon asked why she wore a wig. She told him her hairdresser was at fault. But after a few months, Alicia finally broke down.

"She told me, 'I've had breast cancer the last few months, but I'm OK,'" Jon said. "I was like, 'Thanks, Mom. I would have liked to know that a few months ago. I could have helped you.' She just didn't want me to worry about her."

Jon wanted to quit school to take care of her. His mother was outraged.

"Never say that again," she told him.

Jon always loved football, but he could not afford to play in the local Optimist league. Even if he had the money, he had no way to get there. Instead, he grew up idolizing Ray Lewis and Sean Taylor and dreamed about playing tight end for the Canes.

The summer before his freshman year of high school, a friend asked him to go check out football practice. They rode their bikes over to the field. The coaches took one look at Jon and told him, "You're going to play football."

He began to excel on the field and on the basketball court -- his first love -- but at home his mother was struggling to pay the bills. Sometimes the water and electricity would be turned off. She had a generator for food and one light. They would sometimes sleep at a cousin's house or in their car.

Jon was too proud to tell his coaches what was happening at home; his mother was too proud to ask anybody for help. She wanted to provide for her children, but she no longer could when Jon was a junior and their house was condemned.

She took Jon to lunch and delivered the news.

"I was really upset about it, but I didn't want to let my mother or younger brother know how much it was bothering me," Jon said. "My mom was very upset, crying. She would always say, 'I don't want to be a bad mother,' and I'd tell her, 'Mom, you're not a bad mother. It's not your fault.' I didn't want to put more pressure on my mother with me being upset or letting her know I was upset. I tried to stay strong for my family."

She wanted him to move back to New York with her and Christopher. Jon thought it would be best if he stayed in Florida and kept playing football, hoping to get a scholarship. Alicia reluctantly agreed.

"Promise me you'll go to school and become somebody," she told him.

He promised.

When she left, Jon spent as much time at school as possible, arriving first thing in the morning and staying until the last person left.

"I would just focus on school and playing football and playing basketball. Those things kept me away from everything. But there were times I didn't know what house I'd be able to stay at," he said. "It was challenging looking back at it, but I really just try to think about the positives. If I can get through this, I don't think there will be anything in my life harder to get through."

Jon freely admits he gets his pride from his mother. Pride kept him from giving West or his basketball coach, Steve Todd, any indication that something was wrong at home. He wanted to try to manage on his own.

"He never let on how bad it may have been," West said. "There are some things I'm finding out now that you had a clue about but you didn't know to what extreme."

Shortly after Feliciano delivered his highlight tape to Robinson, Miami called and invited him on an unofficial visit.

Feliciano and his mother, in town from New York at the time, went down to Coral Gables. Everything was how he envisioned, from the coaching staff to the facilities to the campus and community. They left, not knowing what to expect as they drove to a friend's house.

Then the phone rang. It was Miami offensive line coach Jeff Stoutland.

"Jon, we want to offer you a scholarship to the University of Miami," he said.

"OK," Feliciano said. "I'm going to commit right now."

"Are you sure?" Stoutland asked. "Do you want to talk to your mom about it?"

Feliciano turned to his mother.

"Mom," he said. "I'm committing to Miami."

She cried.

"Since he was 6 years old, all he ever said was, 'I want to go to that team, Mom!'" she recalled. "He doesn't even remember being in braces, but I always said to him, 'You're going to do it, Jon!' And he did it."

Shortly after, Alicia moved back to Florida with her parents, who bought a house for them to live in. A year later, Jon arrived at Miami, but he started doubting whether he belonged. The plan was to redshirt, so he played on the scout team every day, facing stronger guys like Sean Spence, Colin McCarthy and Marcus Forston -- all in the NFL now.

Then Randy Shannon and his staff were fired. Al Golden came in with a new offensive line coach. Feliciano had no idea what to expect. After the first spring, he went in for his exit interview with Golden.

"Jon, you have four more years. Do you know how good a player you're going to be?" Golden said.

Feliciano looked at him and thought, "Do you see what I see?"

Golden saw much more. "He's tough, he's durable, and he's versatile, and that's a great combination to have," Golden said. "You could see early on that he was a very humble kid from a humble background, lunch-pail ethic, and [he was] grateful for the opportunity to be here."

Feliciano worked harder than he ever had that summer and used Christopher as inspiration. He had no reason to be down, not when he was playing the game his brother never could.

When fall camp opened, Feliciano competed for a starting job. He made his first career start at left guard, as a redshirt freshman, against Ohio State in 2011.

Feliciano has started 38 games since then while facing even more difficulty at home. Alicia was diagnosed with cancer again several years ago and had her uterus removed. She asked the coaches not to tell Jon, but they thought he already knew.

Jon wanted to go back home to help her, but Alicia refused, adamant that he finish college.

"I've been through a lot," she told him. "What I deserve is for you to stay in school."

In May, Feliciano became the first person in his family to graduate from college. His father, who has maintains a presence in Jon's life, flew down from New York for the ceremony, attending with his brothers, grandparents and, of course, Alicia, grateful to be alive to see Jon walk across the stage.

"Of all the kids who had a reason to go the other way, he is one of them," said West, his high school football coach. "But he didn't. We always say it's a great story. It could be made into a movie."

Jon and Alicia struggle to reveal all the details of their past, but it has shaped them both.

"It just taught me to be strong," Jon says. "No matter what you're going through, you'll get through it if you keep a positive attitude and work hard. Everything will be all right."

Turns out everything is more than all right. Feliciano has a football career, a college degree and a future. He has his family.

He has a home.

DE KHALIL MACK

ESPN.COM

Khalil Mack is busy paving a path to stardom By Jeffri Chadiha June 5, 2015

Khalil Mack's eyes narrowed as he crouched into a two-point stance in early September. Standing across from the Oakland Raiders outside linebacker was Houston Texans Pro Bowl left tackle Duane Brown, a 6-foot-4, 320-pound mammoth of a blocker eager to test a first-year player in a game that was quickly turning into a Houston blowout. But as soon as Brown fired across the line of scrimmage after the snap, the 6-3, 252-pound Mack deftly slid away from the oncoming lineman, then easily tackled Texans running back Alfred Blue for no gain.

A few plays later, Mack was even more determined, as he noticed Texans backup tight end Ryan Griffin lining up across from him. I played against this guy in college, Mack thought to himself. If he's out here, I know I can play this game at a high level. Mack easily tossed Griffin aside on a couple more runs to remind the former UConn star that little had changed now that they were competing on football's biggest stage.

In fact, the longer Mack played in that 30-14 Week 2 loss, the more he felt as though he was making a statement with every play. The Raiders may not have been winning, but the rookie was telling the world something about a player who had been selected fifth overall in the 2014 draft. "I learned early on that it's hard to win games in this league," Mack said. "You have to pay attention to detail. You have to always have the right technique. And you really do have to play every down like it's your last."

The lessons Mack learned during his rookie season undoubtedly will come in handy this fall. There are still many questions surrounding a Raiders team that hasn't enjoyed a winning campaign since 2002 -- including the mysterious hand injury that has hampered second-year quarterback Derek Carr throughout organized team activities -- but one spot the franchise shouldn't worry about is strongside outside linebacker. At 24 years old, Mack already has flashed so much potential that Raiders safety Charles Woodson told the San Jose Mercury News last season the "dude is going to be special."

In his first season, Mack finished with 75 tackles, four sacks and a forced fumble, numbers that helped him finish third in voting for the league's defensive rookie of the year award (behind St. Louis' Aaron Donald and Baltimore's C.J. Mosley). This year the Raiders have much bigger expectations for Mack, especially with new head coach Jack Del Rio starting his first season and defensive coordinator Ken Norton installing new schemes. Del Rio wouldn't give many specifics on how Mack's role would change but he did make it apparent that Mack won't spend nearly as much time in pass coverage as he did in 2014. This time around, Mack will be chasing quarterbacks as much as possible, which is something he did quite well when given the chance, even if the sack totals don't look significant. Mack had 40 QB hurries last season to go with his exceptional run defending.

Since Del Rio coached Pro Bowl outside linebacker Von Miller as the Denver Broncos defensive coordinator from 2012-14, he'd like to see Mack have a similar impact on opposing passing attacks. "I think Khalil is way more physical than Von," Del Rio said. "Von got up to somewhere around 250 pounds when I had him but he's naturally closer to 240. Khalil can be up around 260 or 265 and they both play that strongside linebacker position and sub-pass-rusher role. Since most teams use their sub packages for two-thirds of the game, there will be some opportunities there. They're different but they're both special."

"I definitely want to get after the quarterback more this year," Mack said. "I got some hits [in 2014], but people didn't really see what I can do. Those sack numbers I had really weren't me. At the end of the day, you want people to see you at your best."

That explains why Mack didn't spend his offseason in trendy hot spots such as South Florida or Scottsdale, Arizona, the typical areas where many young NFL players prefer to train. Despite being a Florida native -- Mack grew up in Fort Pierce -- he returned to the University of Buffalo to work out with trainer John Opfer. When Mack wasn't running steep hills or lifting weights with his former college teammates, he was focusing on areas that could fine-tune his physique for a strong second year. Some of the most vital elements of Mack's conditioning program involved strengthening his hands (so he can shed blockers far more easily) and building his core muscles (to increase his overall explosiveness).

Why train in upstate New York? "It's very easy to focus in Buffalo," Mack said. The decision speaks volumes about his approach to his career in general. Mack's road to the NFL was filled with several setbacks and plenty of people who questioned if he'd ever be a difference-maker in college. The last thing he wants to do now is forget the same ideals that brought him this far in the first place.

As Mack recently leaned against a wall outside the team's training facility following an organized training activity session, it wasn't hard to see the appreciation he has for his current standing. He laughed when thinking about this time of year last season, when he walked into the locker room for his first minicamp and bumped into defensive end Justin Tuck, a veteran of 11 NFL seasons. Tuck told Mack that he was impressed with his game, then offered a bit of invaluable advice. "Whatever you do this year, just shut up and listen," Tuck said. "You're a great player but you don't have any idea of what you're doing yet."

That suggestion helped Mack understand that his road to success in pro football would come down to how well he did the little things -- such as studying film and refining his techniques -- instead of overwhelming opponents with jaw-dropping athleticism. It was a lesson quite similar to the one he learned while growing up in a deeply religious, two-parent household, with a father who worked as both a program specialist and a deacon. Sandy Mack Sr. had long ago counseled his son to spend more time listening to his elders than speaking his mind. In his father's eyes, that was the best approach for young Khalil to find his way through the hurdles that eventually would challenge him.

That combination of humility and faith helped Mack when a torn patella tendon ended his hopes of earning a basketball scholarship when he was only a sophomore at Fort Pierce Westwood high. It also meant plenty when he was a lightly regarded football recruit who wound up at Buffalo only because the coach who was previously recruiting him to Liberty University decided to take a job at that program. Of course, there's also the story of why Mack wore number 46 in college. He donned it because the video game "EA Sports College Football 10" had given him a rating of 46 (an extremely low mark) before he started his redshirt freshman season in 2010.

Mack ultimately became an All-American by his senior year and left Buffalo as the NCAA's career leader in forced fumbles and tied for career tackles for loss. "I don't know if Khalil really understood all his talents when he was in high school," said Opfer, who also has become a mentor to Mack. "He didn't go to the big [exposure] camps in the summer and he didn't play competitively until his junior and senior years. So to have that little experience and end up blowing up college football says a lot. When he started to believe he could be great, that's when he took off."

Still, all that success in college had some repercussions once Mack arrived in Oakland. When his first NFL season began, he found himself pressing to make the same splash plays that had defined him in college. "I knew the only way to make a strong impression was to make the big plays," Mack said. "But I wasn't making

the same plays I was making in college when I first got here. Eventually I had to understand that this is a group effort. We all have to be involved in order to make the plays we need to make."

Just as difficult for Mack was grinding through a season during which the Raiders won only three games. He leaned on the wisdom of veterans like Tuck and Woodson but Opfer also saw a player who learned how to play the longer the season went on. "Khalil is a smart guy but he got away with being a read-and-react player in college," Opfer said. "He had so much God-given ability that he could miss a read and still react fast enough to make a play. But as last season went on, you saw his football IQ grow. He became a lot more proficient at putting himself in the best possible positions to make plays."

Mack drew plenty of praise in the process. Seattle Seahawks coach Pete Carroll told reporters last season that Mack "jumped off the film" when his staff studied the Raiders. Former Cleveland Browns quarterback Brian Hoyer, now with Houston, said Mack was one of the best players that team faced in 2014 and added that "he gained the respect of everybody on our team." Del Rio said the Broncos had similar impressions. "Our offensive guys always wanted to know where he was," Del Rio. "That tells you a lot about what he can do."

Now the Raiders need to see even more growth as Mack heads into this coming season. The popular belief in the NFL is that players show the greatest improvement between their first and second years in the league, which means Mack should be poised for a huge leap in productivity. That goal weighed heavily on his mind whenever he strapped on a weighted vest in Buffalo this offseason and trudged toward a steep hill near the facility where he trained. Joined there by former Buffalo players such as San Diego Chargers running back Branden Oliver, Mack charged up that incline at least three times a week, all with the hopes of chiseling his thick legs and testing his willpower.

Mack had followed a similar routine in college, when he helped the Bulls grow from a program that won two games during his freshman season to one that finished second in the MAC during his senior year. A similar challenge now awaits him in Oakland. The Raiders know they still have plenty of changes to make in order to become a playoff contender. But if Mack can become the foundation of a young defense, that task will prove to be much easier.

"I can definitely say we will be relentless on defense this year," Mack said. "We're going to be dominant and physical and we're going to fly to the football. That's what this game comes down -- playing with that kind of effort. And we want to be the kind of defense that takes the ball away and gives it back to our offense as much as we possibly can."

THE ASSOCIATED PRESS

Raiders LB Mack looks to build on big rookie season

By Josh Dubow August 5, 2015

NAPA, Calif. (AP) — Despite being a top five draft pick, a heralded rookie and a selection on the NFL's top 100 players list, Oakland Raiders linebacker Khalil Mack is far from satisfied heading into his second pro season.

That attitude is fueled by the rejection he faced coming out of high school when he got only one scholarship offer to Buffalo rather than the opportunity to play at a higher-profile school.

It helped Mack pass all those five-star recruits to become the second defensive player drafted in 2014 and become one of the top outside linebackers — not just rookies — in the league last season.

"I had a lot of space between Buffalo and those elite conferences, so I had to do a lot of work in order to get to that level, in my mind," he said. "I'm still the same way. I feel like it's a lot of people on this level that are still great, but there's still a gap, so I'm trying to close it every day."

That work ethic has been evident all offseason as Mack has impressed a new coaching staff that had seen him from the other side of the field and on film bit not up close.

So far, only one thing has been missing for Mack, and the Raiders believe that will change this season. Mack had just four sacks as he was unable to turn all that pressure into big plays.

"Everybody is saying how good he is and he got four sacks," new defensive coordinator Ken Norton Jr. said. "I thought to myself, 'How many great players have four sacks?' You have to get in double digits. So he has a lot of growth to make. If they're thinking he's this good and he's done so little, imagine when he actually does what he's supposed to do."

In order to get to the quarterback more often, Mack added some extra pounds of muscle to allow him to use power as well as speed to beat NFL tackles.

Mack also could get more time as a defensive end this season under the new coaching staff after having a close to even split last season as a stand-up linebacker and a rush end with his hand on the ground.

"He's pretty doggone good getting after the quarterback," general manager Reggie McKenzie said. "He's just really good going forward and it's an opportunity really to do a lot of things with him. They're going to use Khalil all kinds of ways and that's the way it should be. He's a dominant defensive player, so let him do what he does best and move him around."

Mack hopes the added strength will help him deal with the longer NFL season and deliver the sacks that he was close to getting a year ago.

"It was a little frustrating," he said. "Even then, I had talks with Justin Tuck. He let me know everybody gets lucky. It's not all just because of technique and being fundamentally sound. Everybody gets lucky and you have to know how teams are scheming against you."

While many outside linebackers make their names by sacking the quarterback, Mack has been at his best against the run where he fights off blocks to make plays in the backfield every week. Mack was second in the NFL to Houston's J.J. Watt with 11 1/2 tackles at or behind the line against the run, according to STATS.

Mack is no slouch rushing the passer despite seeing more than his share of double-teams. In addition to his four sacks, he was tied for sixth among all linebackers with 51 quarterback pressures. Mack ranked third in quarterback pressures among linebackers over the last 11 weeks.

"Khalil is special," Norton said. "There are a lot of players that might be similar. But he's in a class of his own. Bruce Irvin in Seattle was similar. But, at the same time, Khalil is built. He's athletic. He's smart. And he's relentless. ... He's amazing."

Mack has earned comparisons with many of the top pass rushers in the league with former coach Dennis Allen likening him to Von Miller as soon as he was drafted.

Quarterback Derek Carr said Mack was similar to Kansas City's Justin Houston and Tamba Hali and Denver's DeMarcus Ware as well.

"I'm trying to go out there and be the best player I can be," Mack said. "My name is Khalil. I want to be the best Khalil. Whatever he says about me, I appreciate it but I still have a long way to go."

RB LATAVIUS MURRAY

SAN FRANCISCO CHRONICLE

Latavius Murray looks ready to become Raiders' top back By Vic Tafur August 5, 2015

One look at Raiders running back Latavius Murray, and it's hard not to think of Adrian Peterson and DeMarco Murray. Yes, those are two of the best running backs in the NFL, and Latavius Murray has only 82 career carries.

But just look at him. How many running backs are 6-foot-3, with a chiseled 230 pounds and speed to burn?

"Size and speed," said Murray, who was asked to switch to linebacker by his coaches at Central Florida. "Not many guys with that combination. I do watch those two guys, but I know I have to stick to my game."

And — not putting the cart before the bell cow — he has to win a starting job.

Murray, who missed his rookie season in 2013 with a foot injury, had some highlight-reel runs last season and started the last three games. But new head coach Jack Del Rio still brought in Trent Richardson to compete with Murray for the starting job.

Well, Richardson has missed the first week of training camp with an injury, and Murray isn't looking back. He is getting all of the first-team reps and has looked powerful, especially in a scrimmage late in Wednesday afternoon's practice in Napa.

"My mentality is to stay where I am at and be that guy," Murray said. "It's big being able to get a series of carries together and getting comfortable back there. Get used to the scheme and the guys I am in there with."

Murray wasn't able to prove that he was a starter to the head coaches last year, Dennis Allen and interim man Tony Sparano. It took 10 losses of Darren McFadden and Maurice Jones-Drew running into tacklers before Sparano finally threw his hands up and gave Murray a shot.

General manager Reggie McKenzie was asked what took so long, what was holding back Murray.

"I think he's holding himself back," McKenzie said. "Being able to practice all the time, not having nitpicking injuries. Last season, leading up to it, he was nicked up. So, if he could stay healthy, nothing is holding him back."

This year the 2013 sixth-round pick is coming off the first offseason in which he was 100 percent healthy, and he was even a little faster, he says, coming into camp.

Is Murray ready to be a 1,000-yard, No. 1 running back in the NFL?

"No question," McKenzie said. "He can do it all."

Murray had the foot injury his rookie year and an ankle injury and concussion last year. He still finished with 75 carries for 413 yards (5.5 average) and two touchdowns, one a 90-yarder against Kansas City, in the final seven games.

"I had a great offseason, and I want that to carry over," he said.

It started with renting a house in Newport Beach (Orange County) and working out with former Central Florida teammate and current Jacksonville quarterback Blake Bortles. From there, he went back home to New York and did whatever friend and trainer Vinny Scollo told him. Murray hit the weights, ran hills with a flak jacket and played dodge ball — with large, four-square balls being flung at him.

"The biggest improvement has been in his explosiveness and his conditioning," Scollo told Syracuse.com. "Last year, we really had to taper the workouts and work around his injury. This year, his conditioning, his wind, is 100 percent there."

Raiders offensive line coach Mike Tice had heard Murray was a hard worker. Tice, back in the day, played for longtime coach George O'Leary, who coached Murray at Central Florida.

"We talk about it a lot, like 'That's something O'Leary would do or say," Murray said. "It's pretty cool. The O'Leary mentality is tough, physical. We still talk, and he knows I am in good hands with Coach Tice, and I know that as well."

O'Leary said Murray had to learn to run between the tackles in college instead of trying to bounce everything outside. Instead of reading the defensive linemen, Murray learned to read the linebackers.

"George (said) he is a hard worker and a tough kid," Tice said. "So I know Latavius was raised the right way, and I know he got yelled at a lot."

Tice likes Murray's jump-cut move and how he can change direction. But the main thing, again, is the combination of speed and power.

"For a big guy, Latavius has extremely good quickness," Tice said. "And when he gets behind his pads, he is hard to tackle. Smaller linebackers might be in serious trouble."

T DONALD PENN

DAILY BREEZE

St. Bernard High product Donald Penn of Raiders is sort of a big deal By Dave Thorpe August 10, 2015

On the small campus of St. Bernard High, the hulking Donald Penn, who transferred from Manual Arts, was easy to spot.

St. Bernard football coach Greg Dixon saw him coming a mile away.

"He was one of the bigger guys on campus, if not the biggest," Dixon said. "I had to try."

Penn was a basketball player, not a football player, so Dixon had work to do.

"He was a basketball guy, and he was good," Dixon said. "I had to convince him to come out to football."

The 6-foot-4, 340-pound Penn, who is embarking upon his ninth year in the National Football League and second with the Oakland Raiders, didn't start playing football at St. Bernard until his junior year.

"I grew up playing basketball, but everybody kept telling me I'm a big guy, I should play football," Penn said. "Coach Greg Dixon asked me to tryout, and things picked up fast."

Basketball was Penn's first love, but it soon became clear football was his future.

"I had basketball dreams, but letters were coming in from colleges for football, not basketball," Penn said.

Penn was a junior on St. Bernard's 1999-2000 basketball team that reached the CIF Southern Section Division 4-AA final and the CIF Division 4 State championship game.

Serra High boys assistant basketball coach Bernard McCrumby was a senior on that team with Penn.

"It's one of my fondest memories, just playing with him," McCrumby said. "He was a light-hearted dude who kept everyone laughing."

Everyone except opposing post players.

"He was the big clog in the middle, he took up a lot of space inside," McCrumby said. "He had soft hands. Even though he was a big boy, he had the most nimble feet of anyone his size I ever played with, just excellent footwork."

Penn's nimble feet helped him adjust to being a lineman.

"For a big guy he is so athletic, great footwork, strong and big," Dixon said.

Penn's personality helped him become a favorite at St. Bernard.

"Donald was a team leader, one of the more popular guys on campus, all the kids loved him," Dixon said.

Penn was only lightly recruited out of high school.

"Being at a small school like St. Bernard, he flew under the radar," McCrumby said. "In this day in age of social media, he would have been a big-time lineman getting tons of offers."

There were a few Pac-10 schools interested in Penn, but nothing worked out.

"The Oregon schools were interested, but they were hesitant, I'm not quite sure why," Dixon said. "It was unfortunate, we felt he could play at that level by his senior year."

Penn actually committed to Arizona at one point, but at the end of the college season, Arizona coach Dick Tomey was replaced by John Mackoric, and the offer went to someone else.

"The new coach wanted to go in a different direction," Penn said.

Penn said Oregon presented a gray-shirt situation, but that his family could not get a loan to pay for the first semester.

"I still had a couple of offers hanging around," Penn said.

Penn ended up signing with Utah State, where he redshirted his first year before becoming a four-year standout starter. Despite his success at Utah State, he went undrafted in 2006 before signing with the Minnesota Vikings as a free agent. The Vikings released Penn, then he signed with Tampa Bay. Penn started the last 12 games of the season for the Buccaneers in 2007, and hasn't missed a start since. He's started 124 consecutive NFL games, showing amazing durability.

Penn credits Hall of Fame linebacker Derrick Brooks with helping him gain traction in the NFL.

"He really took me under his wing, he saw a lot of potential in me that I didn't really even see in myself," Penn said. "I started shutting guys down and stirring things up."

After eight years with Tampa Bay, including one Pro Bowl year, Penn was released and the Raiders picked him up before last season.

"It hurt when Tampa Bay released me, but I look at it like everything happens for a reason," Penn said.

It helped that Penn grew up rooting for the Raiders.

"It brought me closer to home, and I'm ecstatic to play for the team I grew up cheering for," Penn said. "Playing for the Raiders is like a dream come true, and hopefully I can help turn things around here, the goal is to win a Super Bowl and retire a Raider."

And what if the Raiders end up coming to Los Angeles after this season with Penn as the starting left tackle?

"Deep down in my heart, how would I not want to play at home?" Penn said. "Of course it would be amazing. But we have some of the best fans in the country, Raider Nation is everywhere, I love playing here in Oakland, but I'm happy wherever we play."

Penn immediately helped shore up Oakland's offensive line, locking down the left tackle position and allowing rookie quarterback Derek Carr to blossom.

Now he's a veteran leader on the left side of Oakland's offensive line, mentoring younger players like Gabe Jackson and Matt McCants.

"It's crazy, when I was younger I'd joke around about how old the other guys were, it seems like just yesterday I was that young," Penn said. "It's kind of funny, but I embrace it, I make sure I do everything right, take notes heavily, come early, stay late, work hard, the younger guys see that and follow your lead."

The likability factor with Penn makes him easy to follow; it's on display every June at St. Bernard High when Penn and his foundation, which is designed to help low-income youth, host a free football camp.

"I hung out with him a couple of years ago, he's down to earth, very humble, approachable, qualities a lot of guys don't have that have his stature," McCrumby said.

WR SETH ROBERTS

TALLAHASSEE DEMOCRAT

Maclay alum Seth Roberts goes reaches NFL with Oakland Raiders

By Brian Miller September 11, 2015

When Seth Roberts got the highly anticipated yet nerve-wracking phone call he was standing in his bathroom.

The words from the Oakland Raiders' director of player personnel took him to his knees, where he offered up a prayer of thankfulness.

Roberts, a class of 2010 Maclay School alum, had made the Raiders' 53-man roster. He was an NFL player despite a non-traditional route and dreams that centered on another sport entirely.

"I just thanked the Lord, because without him I couldn't have made it," said Roberts via phone exclusively to the Tallahassee Democrat. "It was a struggle out here in California, but I told myself there'd be better days to come.

"That's where I'm at right now, but I'm still not satisfied. I have more work to do."

Not there yet

Roberts was watching the 2014 NFL Draft when his father joined him after work. Round by round teams passed him by.

Scouts from the Seattle Seahawks and Green Bay Packers were most interested in him following pro days and visits to each team's headquarters. But their draft slots slipped by in the final rounds and Roberts went undrafted.

Immediately after the Raiders called.

"His phone was ringing off the hook and the Raiders' scout was trying to tie the line up so he wouldn't get any more calls," Ronnie Roberts said. "Finally, he hangs up, Seattle calls, Green Bay calls, and Seattle wants him to start on practice squad. But Seth wanted to compete to be on a roster."

Roberts asked his father what to do, and Oakland, which hadn't drafted any receivers, became his choice.

He ultimately wound up on Oakland's practice squad, where he came to work every day preparing for the next opportunity.

He knew he'd come a long way since picking up football later than most. He was bigger, faster and stronger.

It hit Roberts how much had changed when former Florida State wide receiver Kenny Shaw also wound up on the Raiders' practice squad with him.

Shaw was one of the top wide receivers in the nation out of high school in 2010, starring for the Seminoles for four years.

"I used to sit at home at the desktop and look at Rivals, all these kids with five stars, four stars, and I didn't have any stars," Roberts said. "I saw Kenny on practice squad and thought, 'Wow, he played at Florida State and they bypassed me.' I felt like I was so much farther along, faster and stronger and had separated myself on the practice squad.

"It's crazy, but it was all about my work ethic. It's not going to happen overnight."

Shaw is now in the Canadian Football League with the Toronto Argonauts.

This preseason, Roberts led the AFC in receiving and turned in a seven-catch, 110-yard game with a touchdown against the Seahawks to earn a spot on the coveted 53-man roster and become an NFL player.

"I learn something new every day, every year," Roberts said. "I try to get better. I tell the reporters out here when they ask me the difference between practice squad last year and this year that I understand the scheme of what's going on. I watch everything. I always have my ears open. I don't think I know everything."

Starting at the bottom

Roberts was born in Moultrie, Georgia, but his family moved to Tallahassee when he was 1. As he grew up, he caught passes from his dad in the front yard at their house.

It's been over 15 years since those beginning days with football, and along the way Roberts thought he'd become a basketball player.

He played his freshman and sophomore years of high school at North Florida Christian, and was nearly talked into staying to play football by former Florida State quarterback and NFC alum Casey Weldon, who had become head coach for the Eagles.

Wanting to prepare him for college, however, Ronnie and Jill Roberts enrolled their son a few miles north at college preparatory Maclay.

He could play basketball there, which he did and quite well as the Marauders' point guard, for the next two years.

But Roberts also joined Maclay's newly-created football team, which needed bodies.

He became a wide receiver and soon used his natural athleticism and silky-smooth running to turn everything he touched into gold.

"I didn't really love it at first," Roberts said. "My high school coaches just told me I had a better chance of getting a scholarship through football than basketball because there were more guys on the field than on the court.

"I took that to heart going into offseason before senior year. I tried to get stronger and faster. It didn't happen overnight. I just stayed at it."

The next level

Roberts parlayed a 1,500-plus offensive senior year into a scholarship with Pearl River Community College in Poplarville, Mississippi.

In signing, he became the first Maclay player to sign a college scholarship in only the program's third year of existence.

"Maclay really drilled it in me that you can be anything you want to be in life," Roberts said. "It was probably the best years of school in my life, because I was well-known and the teachers loved me. I'd love for my jersey to go up there."

As a college freshman for the Wildcats, Roberts posted a team-leading 49 receptions for 733 yards. He scored six touchdowns, then as a sophomore became a preseason All-American.

He validated the accolade by nearly doubling his previous year's numbers with 105 catches for 1,290 yards and 12 touchdowns.

"It's easy to see it now, but he looked like a football player when I first saw him," said former FSU Hall of Fame wide receiver Kez McCorvey, who was Roberts' head coach his senior year. "He was 6-2, had great ball skills, all the things you want in a receiver. I just didn't know if he wanted to love football. In college, I think he fell in love with football."

Roberts was getting interest from Division I schools, but ultimately never received an offer.

"The D-1 schools were always saying I was too small," Roberts said. "I needed to gain weight, eat more."

He signed with Division II West Alabama, and in his senior season caught 40 balls for 857 yards and 12 touchdowns to be named to the All-Gulf South Conference second team.

"My father had a big role in my success, because he kept me training in the offseason," Roberts said. "When no one was watching, I was working out."

Playing on Sundays

Roberts is far from finished with the sport. His biggest stage catching passes on the greenest of grasses begins in four days.

He's surrounded now by veterans such as Michael Crabtree or 2015 No. 4 pick Amari Cooper that are teaching him even more about his craft.

Roberts plays his first regular-season NFL game on Sunday against the Cincinnati Bengals at 4:25 eastern time.

"I'm just going to stay humble," Roberts said. "I can't get too hyped because we have work to do."

Ronnie Roberts never missed a game when his son was in college. He's making the trek to the west coast to watch that little boy he once threw passes to run out of the tunnel and catch passes for a living.

"It will be very emotional, because we've been through a lot as a family," Ronnie Roberts said. "That's the only son and only kid I have. It will be a dream come true."

TE CLIVE WALFORD

MIAMI HERALD

For UM tight end Clive Walford, football is now a family matter

By Susan Miller Degnan September 18, 2013

Clive Walford has a sleek new haircut, precious new son and proud new attitude.

Now all the Miami tight end needs is some old-school Hurricanes production.

"My overall favorite tight end is Kellen Winslow," Walford said of the former Cane, recalling Winslow's famous "It's about this U!" rant after Miami's 2003 loss to Tennessee. "I always looked up to him when I was younger."

Walford, UM's third-leading receiver as a sophomore last season with 451 yards and four touchdowns on 25 catches, said baby Clive III — born Aug. 2 — has afforded him a fresh perspective and burning desire to do right by his namesake.

His closely cropped haircut, which he gave himself after 6 1/2 years of growing dreadlocks, has added to Walford's new, more serious image. He said he and his late cousin grew dreads together. The two made a pact that when the cousin's hair "caught up" to Walford's length, Walford would get shorn.

Tragically, his cousin died in a car accident Walford's freshman year.

"I felt like this was probably the time he would have caught me," noted Walford, 21, who said he decided on the haircut in August but needed more time to muster the courage.

"It took almost an hour to cut my first dread — my fiancée cut that one. Then it took not even six minutes to cut the rest. Once I snipped my first one, I was snipping away."

He pulled out a purple brush and began to repeatedly run it over his hair.

"With dreads it was kind of tough, having to tie them up all the time and at night sleeping. Now I feel free. I feel the breeze. My scalp can actually feel the air. I sleep more comfortably at home."

And straight home to little Clive (8 pounds, 3 ounces and 22 inches at birth) and his fiancée Aneliz — a UM senior who took the semester off to care for the baby — is where Walford goes after each day of classes, football and meetings.

"I can't even put in words what it's like being a father," said Walford, who has five catches for 58 yards and a touchdown in two games.

"It's special. You see things differently. Things that used to be fun — all the partying and stuff like that — aren't as fun. I owe it to my son."

A powerful, 6-4, 260-pounder after putting on 15 pounds of muscle in the offseason, Walford plans to graduate in December with a degree in sports administration. The fourth-year junior was a standout basketball player at Belle Glade Glades Central, and didn't play football until his senior year of high school.

He misses "being the guy" in basketball, but is intent on putting all his focus on football.

He is fast (4.6 seconds in the 40-yard dash), has a knack for big plays and said he loves blocking. In his final four games of 2012, he tallied 303 yards and three touchdowns on 11 catches. Against Duke in the season finale, he had four catches for 99 yards and a score. Just 1 more yard would have made him the first UM tight end since 2003 with two consecutive games of at least 100 receiving yards.

The last one to do that? Kellen Winslow II.

Coach Al Golden said he wants Walford to get the ball more, especially on third down, an area in which UM sorely lacks. "He's been one of the guys we've been pushing to get his timing down, run everything full speed so Stephen [Morris] knows exactly where he is."

UM offensive coordinator James Coley described Walford as "a big guy who's fast. If you're fast, you've got to learn how to get open. ... Can he get open on that safety? Can he change up his speed and burst and get out of his break? He's been working really hard at it."

Walford believes he's ready to take that next step.

"I still have a long way to go, but I'm more focused than I've ever been," he said. "I have a major responsibility to my family and myself.

"This is my time."

MILWAUKEE JOURNAL SENTINEL

Prospect Watch: Miami (Fla.) TE Clive Walford Driven by Late Cousin

By Tyler Dunne April 10, 2015

Green Bay — Injuries are bound to happen. Hardship. Pain to some degree. Clive Walford battled through a knee injury at the Senior Bowl and knows more dings are inevitable.

And whenever he does sprain an ankle — whatever the ailment — he'll think about his cousin.

"If I'm hurt or have a small injury," Walford said, pausing, "his life is gone. So there isn't any injury worse than having your life taken away from you."

Alonzo Jones was a virtual big brother to Walford. Blood. The one he looked up to as a kid.

And in 2010, Jones lost his life in a tragic car accident. As Walford re-tells it, Jones crashed into a canal, was knocked unconscious and drowned. A freshman at Miami (Fla.) at the time, Walford has thought about his cousin "every day" since. Heading into the NFL draft as one of the top tight end prospects, he'll keep thinking about him, too.

"I was very close to him," Walford said. "He was like my oldest brother, even though he actually wasn't my brother. I saw him that way."

The Packers' tight end duo of Andrew Quarless and Richard Rodgers did yeoman's work in 2014, combining for 58 catches, 627 yards and seven touchdowns.

If the team does decide to gamble at tight end early in the draft, the choice may be between Minnesota's athletic, highlight-waiting-to-happen Maxx Williams and the 6-foot-4, 251-pound Walford, who brands himself as a complete tight end. Last season, Walford had 44 receptions, 676 yards and seven touchdowns — and he was asked to block plenty.

Walford didn't back down from his NFL scouting combine statement that he is the best tight end in this year's draft.

"Because I'm a dual-threat tight end," he said. "I don't only catch the ball. I get down and dirty and I block. I do everything that a tight end is expected to do. ... It's very rare. A lot of guys don't take pride in their blocking or don't take pride in catching the ball. I take pride in both of them, so that's what helps me excel at both positions."

And experiences — often the tragic ones — shape us all.

Walford's most traumatic, the one that stuck with him his entire collegiate career struck when he was leaving a class that freshman year. His younger cousin called him with the news.

Alonzo was dead.

"Your heart drops," he said. "You don't know how to deal with that situation. You've got to let God handle it. Just pray about it. Memories pop in your head. The good times you had. And you just cherish those moments."

Like all the times the two played video games together. Like the time Jones bought his first car and let Walford drive even though he didn't have a license. Any down time was spent together at Jones' house.

And now, any time he plays a video game or sees a picture on his cell phone, Walford thinks of Jones. He says his cousin was "a laidback guy," who was "well-respected" by a lot of people. "A person you want to be around."

Losing this presence in life, abruptly, shaped Walford into who he is today.

"It helped me become the man I am," he said. "You realize that some things aren't going to be there forever. It made me step my game up a little more and realize what I was supposed to do. I actually think about him every day. There hasn't been a day that goes by that I don't think about him."

No wonder Walford says he'll play in his cousin's honor at the next level.

"He's up there smiling down, watching me progress," he said. "I know if he could be here and actually enjoy these moments with me, I could see the smile on his face. That just motivates me to continue to go.

"You can't measure someone's heart. I feel that I play with my heart every time I'm out there."

Walford won't get into comparisons with Williams, the one hurdling defenders and making 1-handed catches.

Turn on the tape, he says. That'll answer any questions.

"Put in the film and you tell me who you like the best," he said. "If you feel like he's better, you have to take him."

Walford does try to study New England's Rob Gronkowski when possible. Not surprisingly, he admires Gronkowski's raw heart-on-sleeve playing style above all.

He did meet with the Packers at the combine and sees a fit here, too.

"Of course," he said. "They have a great quarterback. Aaron Rodgers is very versatile and can get the ball to anybody. With my ability, if you combine it with his ability, you've got greatness. So I feel like I'd fit right in."

Wherever he goes, he has an idea what his cousin would be thinking.

Over the phone, Walford chuckles.

"Oh man, honestly I can't even tell you," he said. "I can just see the smile on his face."

DT DAN WILLIAMS

THE PLAYERS' TRIBUNE

My Biggest Fan By Dan Williams September 15, 2015

We were in the hotel in New York City the morning of the 2010 NFL Draft, and my phone started ringing. I was projected to be a first-round pick, but with other defensive tackles like N'damukong Suh and Gerald McCoy projected to go in the top five, I knew I probably wasn't going at the very top. But I was still getting calls.

That's the truth about the NFL draft: Unless you're at the very top — and sometimes not even then — you really have no idea who'll draft you. I was rumored to be going to Miami. Buffalo had already called the morning of the draft. And now, a third team was on the line.

"Who's that?" my dad asked. I covered my cell phone mouthpiece and whispered exactly what he wanted to hear.

"The Raiders."

I knew he'd love that. My dad had been a Raiders fanatic his whole life. He grew up in Tennessee when there was no NFL team there, but he watched the Raiders back in the 70s and just loved the way they played. He loved the Black Hole and the whole "Raider Way". He loved the logo, the colors, everything. When I was eight years old, he got me a Raiders Starter jacket for Christmas so we'd have matching jackets. The first NFL game I ever went to was when the Titans first moved to Tennessee. They were still called the Oilers back then, and they played their first season in Memphis, where we lived, before moving to Nashville. When the Raiders came to town that year, my dad made sure we got tickets.

He even wore a silver and black fedora and a matching tie in the Green Room that night.

The call turned out to be nothing big. It was just the D-line coach doing his standard draft day check-in. Sometimes they just give guys one last little feel before the draft, and they always leave it open, like, Be ready ... we might call your name. I got a couple of those calls that day.

When I hung up the phone, my dad said, "You know, son, if you got the chance to go to the silver and black, we'd all be pretty happy."

And by "we all," he definitely meant him. It was his dream to see his son in a Raiders uniform.

The Raiders had the No. 8 overall pick, and they went with Rolando McClain, a linebacker from Alabama. I didn't end up getting drafted until 26th overall, when the Cardinals picked me.

My dad, decked out in his silver and black, gave me a hug, and I think he forgot about the Raiders for just a moment. He coached me when I was a kid, and he always took me to practice — first ones there and last ones to leave — and now I was a first-round NFL draft pick.

Raiders or not, we made it.

My dad would always say, "You know, son, fan is short for fanatic." And that's the kind of fan he was. He was a true fanatic.

I remember the first time I played against his beloved Raiders. It was the third game of my rookie season and the Raiders came to Arizona. My dad would always call me on game day and give me a little pep talk and his thoughts on the game. But this time, he was at the game, and when we talked, he didn't talk about the game, and it wasn't much of a pep talk.

"Well, son," he said, all serious, "I want you to know I'm always your biggest fan, and I'm wearing my Cardinals jersey today. But you better believe I have my Raiders t-shirt on underneath!"

He never missed a game when I was growing up, so it always felt good to know my biggest fan was up in the stands watching.

I was like, "C'mon, I'm your son! You can't turn the Raiders fan off for one day?"

We had a good laugh about it, but I'm pretty sure he was serious, because after the game — after the Raiders missed a last-second field goal and we won the game by one point — he said, still serious, "Congratulations, son. This is bittersweet for me, but you're my son, and I'll always support you. I'm glad ya'll won, but hey, that one still hurt a little bit!"

I only wish I could have seen his face when the Raiders missed that kick...

He was able to come see me play that weekend, but he couldn't make it to every game. If he could have, he would have. Instead, he came to some games in Arizona, and if we were playing on the road anywhere near Memphis, he'd pack up whatever family members he could and make the drive to the game. He never missed a game when I was growing up, so it always felt good to know my biggest fan was up in the stands watching.

It was 2013, my fourth year in the league. We were coming off a 5-11 season the year before, and we had a new head coach in Bruce Arians. I went through a coaching change when I was at Tennessee, so I know that when a new coach comes in, everyone's job is usually up for grabs. My dad and I talked a lot during training camp that year. He wanted to know everything that was going on.

In Week 3, we were getting ready to fly to New Orleans to play the Saints. I was excited, because New Orleans is only about five-and-a-half hours down I-55 from Memphis, and my dad, my mom and my sister were making the drive down.

The Friday evening before the game, I was at home packing and getting ready to head to the airport to catch the team plane when I got a phone call from a police officer. I could tell in his voice that something serious had happened. He told me that just outside of Jackson, Mississippi, about halfway between Memphis and New Orleans, my family had been in a car accident. My mom and my sister were in the hospital.

I asked the officer if my father was okay, but he kind of deflected, only talked about my mother and my sister.

You try not to be frantic in situations like that, but it's hard to think clearly. I actually got off the phone without hearing from the officer whether or not my father was okay. I just turned my focus to my mom and my sister, and I wanted to be there for them.

I thought, He didn't tell me anything about my dad because there was nothing to tell. He's fine.

Then I thought, Wait, if my dad was fine, he would've been the one to call me and tell me about my mom and my sister and he'd want to reassure me that everything was gonna be okay.

I hoped for the best, but in the back of my mind, I kind of knew the truth.

I have two sisters. One was in the car with my parents on their way to New Orleans and the other was back in Memphis. When my sister in Memphis got the call about the accident, she went straight to Jackson. I guess the officer didn't tell her anything about my father either, because when she got to the hospital, she got the news, and she broke it to me over the phone.

My father — my biggest fan — was killed in the accident while he was on his way to see his son play.

I didn't get on the plane to New Orleans. I didn't play that weekend. I went to Jackson, Mississippi to identify my dad's body so my sister didn't have to do it. Coach Arians told me to take as much time as I needed, and I just tried to focus on my mom and my sister. They weren't severely injured, so it could have been much worse.

Even when we were sitting in the hospital together watching the Saints game, my mom was telling me to go play. She's a strong woman, and I know she just wanted me to take my mind off what happened, but in the same way that I'd just lost a father, she'd lost a husband. I needed to be there for her. My dad's funeral was the following Saturday, the day before my Cardinals played a road game in Tampa Bay. I didn't play in that game, either.

My dad believed that when you face tragedy, you mourn and you let it out. He also would say that the reason you create memories is so you can remember people and the good times, so you can carry on when they're gone. So two days after his funeral and the day after I missed my second straight game, I went back to Arizona and rejoined my team. The following week, we played the Panthers at home.

That's when it all became real for me. It really sunk in that my dad was gone when I didn't get that pregame phone call and pep talk. It was just weird not getting that call.

Mom and my sister were okay, and they were surrounded by family back in Memphis. So when I didn't get that pregame phone call, I did the only thing I could do: I took my dad's advice. I thought of all the great memories I had of him from over the years: The Raiders jacket he gave me. The youth football practices. The Raiders game against Tennessee. Draft night.

It really sunk in that my dad was gone when I didn't get that pregame phone call and pep talk. It was just weird not getting that call.

And I went out and played.

It's been almost two years to the day since I lost my dad in that car accident, and I still think about him all the time. The time when I miss him most is usually on game day, when I don't get that phone call or when they play the National Anthem before the game. My dad was a retired veteran, so he always saluted during the National Anthem, and when we were kids, it didn't matter what the sport was, he was always that parent who yelled out, "Let's play ball!" He always said it with so much enthusiasm because he was always so excited for the game to start.

That was him. He was just a happy-go-lucky sports fanatic who always went crazy over the littlest things. When he'd go to games, he'd always spend the extra \$2 on the bigger drink to get the souvenir cup. They always had different players on them, and he collected them all.

One time during my second season, I was featured on the souvenir cup for a preseason game, and he almost cried. He was like, "Wow, son. You earned the cup." I think he was more excited about that cup than the fact that I was actually playing in the NFL. He even had me get him extra cups so he could give them away to everybody. He definitely found joy in the little things.

In the two years he's been gone, there's one moment I really wish he was here for. The moment I made his dream come true.

This last offseason, I hit free agency. I had a few teams I was looking at and that were considering signing me, but there was one that turned out to be the perfect fit.

My dad's Raiders.

The scheme was right. I liked the coaches — who wouldn't want to play for Ken Norton and Jack Del Rio? It really was the best fit for me. But I'd be lying if I said I didn't think about my dad when I was making the decision. Maybe he was the tiebreaker that put the Raiders over the top.

When I went out to Oakland to meet with the team and sign my contract, I wish my dad could have been in that room with me. I wish I could have told him the news when we agreed on the deal: "Dad, I'm going to be a Raider!" I wish he could have come to the facility with me, walked through the halls and seen all the history. I probably wouldn't have been able to get him to leave. He'd probably still be staying with me out here now if I brought him out. I'd have a new roommate.

There have been some tough moments since my dad passed. Moments I really wished I could've shared with him. But the toughest one yet was probably when I took the field on Sunday for my first regular season game as a Raider in Oakland. It would have been his dream come true to see his son on the Raiders' home sideline in the silver and black, looking down to the end zone and into the Black Hole. I definitely cried a little when I heard the National Anthem, because when it was over, there was only thing missing.

My dad saluting from the stands, yelling, "Let's play ball!"

S CHARLES WOODSON

BAY AREA NEWS GROUP

What's in a name? For Woodsons, Charles and Rod, a Hall of Fame pedigree By Jerry McDonald October 31, 2015

OAKLAND -- There are times when Charles Woodson and Rod Woodson communicate with little more than a look and a nod.

It's a world known to precious few, one that includes early athletic superiority, explosive play-making ability, a crowning achievement within a team setting and, finally, inexplicable success at a relatively advanced age.

"We've been in the same position, and I think we played the game in similar ways," Charles Woodson said. "As a player, it's a natural thing. It's not like anyone has to tell you, 'When you get this, this is going to happen.' You just kind of know it. I'm pretty sure he was the same way.

"There isn't a whole lot that needs to be said."

Charles and Rod Woodson were teammates with the Raiders in 2002 and 2003, with Charles injured through most of 2002, Rod out for most of 2003 and the organization going from AFC champions to a run of losing seasons that continues to this day.

Charles will be at free safety and Rod on the sideline coaching the defensive secondary when the Raiders host the New York Jets on Sunday (1:05 p.m.).

They're not related but may as well be brothers, given the way their careers took shape.

"We both played outside corner, we played nickel, dime, we played safety," Rod Woodson said.

Rod Woodson, 50, was a first-round draft pick by the Pittsburgh Steelers out of Purdue in 1986. He quickly established himself as a star player, at which time Charles, while growing up in Fremont, Ohio, was idolizing Walter Payton, Deion Sanders and, yes, a young Rod Woodson.

"As far as watching the back end, Rod was definitely one of my guys," Charles said.

Now the Woodsons can't turn a page in the record book without bumping into each other.

Rod is third all-time in interceptions with 71, Charles is tied for sixth with 64 -- including four this season at age 39. They are tied for first all-time with Darren Sharper with 13 defensive touchdowns.

Each was a fixture in the Pro Bowl -- Rod 11 times and Charles with eight. Rod was the NFL's defensive player of the year in 1993, Charles won the award in 2009 with Green Bay.

When the Woodsons won a Super Bowl, it came with an organization other than the team that drafted them. With Rod at free safety, the 2000 Baltimore Ravens won the championship (including an AFC title game win

over Charles' Raiders). With Charles as a jack-of-all-trades corner, the Green Bay Packers became world champions in 2009.

With Charles battling through a broken shoulder and then a broken ankle in 2002, and Rod going down with a knee injury that would end his career in 2003, they never excelled on the same team at the same time as players.

Now Rod is urging Charles to break the record they share for defensive touchdowns.

"Obviously, he's a future Hall of Famer, a first-ballot, gold-jacket guy. We all know that," Rod said. "But what I didn't know about him was how tough he is mentally. I mean, he's been banged up and beat up out there. He could shut it down in practice or games and nobody would blame him. But he's been out there every play."

When Rod was 37, he had eight interceptions for the Raiders and his 98-yard interception return against Denver on a Monday night helped turn a 4-4 season into an AFC championship.

Likewise, Charles is thriving at 39 and Rod is marveling at his skill set.

"I think what separates Wood is that he's aggressive toward the ball," Rod said. "Most DBs are trying to get knockdowns and tackles. I don't know how many fumbles he's caused (27), but it's a lot. You've got 11 players on offense and 11 on defense. They're all playing for one ball and Charles knows how to get it, and that makes him valuable."

Rod acknowledges that Charles doesn't need much coaching. Their conversations have more to do with what Charles is seeing and how that can be related to other players.

"He can self-correct and he knows when he's wrong, knows when he's right," Rod said. "What we really want is for him to speak to the young guys, for him to teach them what he knows."

When Rod had a big year at 37, he was relying on experience as much as skill. Same goes for Charles at 39.

"Your skills diminish. Wood's skill set, comparable to when he came from Michigan, is completely different," Rod said. "But he's way smarter than he's ever been. He knows angles and he anticipates. He's seen every formation. He sees it, believes it, and he goes.

"Plus, his name is Woodson, so that's pretty good too."