

LOS ANGELES RAMS



LOS ANGELES RAMS AT OAKLAND RAIDERS
PRESEASON WEEK 1
SATURDAY, AUGUST 10, 2019
5:00 P.M. PDT
OAKLAND-ALAMEDA COUNTY COLISEUM
OAKLAND, CALIF.











THE LOS ANGELES RAMS EMBARK **ON 2019 CAMPAIGN SEEKING** THIRD-STRAIGHT NFC WEST TITLE



2019 SCHEDULE

PRESEASON

Aug. 10	at Oakland Raiders	5:00 p.m. (Sat.)	KCBS
Aug. 17	Dallas Cowboys (Honolulu)	7:00 p.m. (Sat.)	KCBS
	,	' '	
Aug. 24	Denver Broncos	6:00 p.m. (Sat.)	KCBS
Aug. 29	at Houston Texans	5:00 p.m. (Thur.)	KCBS

ı	REGULAR SEASON						
ı	Sept. 8	at Carolina Panthers	10:00 a.m.	FOX			
ı	Sept. 15	New Orleans Saints	1:25 p.m.	FOX			
ı	Sept. 22	at Cleveland Browns	5:20 p.m. (SNF)	NBC			
ı	Sept. 29	Tampa Bay Buccaneers	1:05 p.m.	FOX			
ı	Oct. 3	at Seattle Seahawks	5:20 p.m. (Thur.)	FOX/NFLN			
ı	Oct. 13	San Francisco 49ers	1:05 p.m.	FOX			
ı	Oct. 20	at Atlanta Falcons	10:00 a.m.	FOX			
ı	Oct. 27	Cincinnati Bengas (London)	10:00 a.m.	CBS			
ı		BYE WEEK					
ı	Nov. 10	at Pittsburgh Steelers	1:25 p.m.	FOX			
ı	Nov. 17	Chicago Bears	5:20 p.m. (SNF)	NBC			
ı	Nov. 25	Baltimore Ravens	5:15 p.m. (Mon.)				
ı	Dec. 1	at Arizona Cardinals	1:05 p.m.	FOX			
ı	Dec. 8	Seattle Seahawks	5:20 p.m. (SNF)	NBC			
ı	Dec. 15	at Dallas Cowboys	1:25 p.m.	FOX			
ı	TBD	at San Francisco 49ers	TBD	TBD			

For information on tickets, please visit: www.therams.com/tickets

1:25 p.m.

Dec. 29

RAMS COMMUNICATIONS

Visit the Rams Media Information Portal

for weekly releases, media guide, access to the Rams media credential system and other perteninent media information at

www.therams.com/media

MEET OUR STAFF

ARTIS TWYMAN ATwyman@Rams.NFL.com

JULIA FARON JFaron@Rams.NFL.com

TIFFANY WHITE TWhite@Rams.NFL.com

TRAVIS LANGER
TLanger@Rams.NFL.com

JOANNA HUNTER JHunter@Rams.NFL.com

CHASE ISAACS Clsaacs@Rams.NFL.com

Arizona Cardinals



FOX

KONICA MINOLTA

FINAL 2018 NFC WEST STANDINGS

Team Los Angeles						PA 384	Conf. 9-3	<u>Div.</u> 6-0
_		6		.625		347		3-3
San Francisco	4	12	0	.250	342	435	2-10	1-4
Arizona	3	13	0	.188	225	425	3-9	2-4

RAMS START PRESEASON AT RAIDERS





Rams WR KhaDarel Hodge

Los Angeles, Calif. - For the third consecutive season, the Los Angeles Rams will square off against the Oakland Raiders in preseason action.

The 2019 preseason contest will be at Oakland-Alameda County Coliseum following a pair of joint practices at the home of the Raiders training camp in Napa

The Rams-Raiders joint practices will take place at the Napa Valley Training Complex on Wed., Aug. 7 and Thur., Aug. 8 leading up to Saturday's preseason contest.

The Rams defeated the Raiders, 24-21, in their 2017 preseason matchup. In 2018, L.A. hosted Oakland and walked away with a 19-15 victory at the Los Angeles Memorial Coliseum. The

In last season's preseason contest against the Raiders, it was RB John Kelly who led the Rams' rushing efforts. Kelly posted 56 yards on 18 carries, averaging just over three yards per rush. WR KhaDarel Hodge started making his case to be a member of the Rams 53-man roster, posting a team-high 57 yards receiving on two catches, including a 47-varder.

Raiders hold a 12-9 all-time advantage in preseason action.

LB Bryce Hager led the Rams' defensive efforts in the contest, finishing with four solo tackles.

RAMS BROADCAST INFORMATION





TELEVISION:

Play-By-Play: Andrew Siciliano Color Analysts: Nate Burleson

Mina Kimes

Sideline Reporter: Jaime Maggio

TA RADIO:

ESPN 710 AM

Play-By-Play: J.B. Long Color Analyst: Maurice Jones-Drew

Sideline Reporter: D'Marco Farr



1330 FM)) SPANISH RADIO:

ESPN Deportes, 1330 AM Play-By-Play: Troy Santiago Color Analyst: Ricardo Lopez

RamDOM FACT



Saturday's contest will mark the final NFL preseason contest ever played at Oakland-Alameda County Coliseum.

The Raiders have called the Oakland Coliseum home from 1966-1981, and 1995-present.

Last season, the Rams won a Week 1 contest in Oakland 33-13.

RAMS AT RAIDERS - PRESEASON WEEK 1



CONNECTIONS

College Connections:

Rams QB Brandon Allen and Raiders WR Keon Hatcher were teammates at Arkansas from 2012-2016.

· Rams rookie LB Dakota Allen and Raiders RB Deandre Washington played together at Texas Tech during the 2014 season.

· Rams rookie WR Alex Bachman and rookie RB Matt Colburn played with Raiders LB Marquel Lee at Wake Forest from 2015-2016.

Rams rookie TE Romello Brooker played with Raiders CB Isaiah Johnson at Houston from 2014-2018.

Rams RB Justin Davis and Raiders CB Isaiah Langley were teammates at USC from 2015-2016.

· Rams rookie T David Edwards played with Raiders FB Alec Ingold from 2015-18 at Wisconsin. Edwards also teamed up with Raiders CB Nick Nelson from 2016-2017.

• Rams OLB Dante Fowler Jr. played alongside Raiders T Trent Brown at Florida from 2013-2014. He also played with Raiders T David Sharpe and P Johnny Townsend in 2014.

Rams WR KhaDarel Hodge played at Praire View A&M with Raiders

• Rams rookie DB **David Long Jr.** teamed up with Raiders DT **Maurice**• Rams LS **Jake McQuaide** played with Raiders DT **Johnathan**• Hankins at Ohio State from 2010-2011.

 Rams CB Kevin Peterson shared the practice field with Raiders WR Marcell Ateman at Oklahoma State from 2013-2015. Rams CB Ramon Richards also teamed up with Ateman at Oklahoma State for the 2017 season.

 Rams rookie S Nick Scott played at Penn State with Raiders LB Jason Cabinda from 2014-2017 and with Raiders LB Koa Farmer from 2014-2018.

• Rams DT Tanzel Smart played with Raiders WR Ryan Grant at Tulane in 2013.

· Rams WR Mike Thomas and Raiders RB Jalen Richard played together from 2014-2015 at Southern Mississippi.

Rams DB Darious Williams played at Alabama-Birmingham with Raiders WR J.J. Nelson in 2014.

Rams OLB Trevon Young and Raiders G Lukayus McNeil played together at Louisville from 2014-2017.

Former Raiders:

Los Angeles Special Teams Coordinator John Fassel held the same position with the Raiders from 2008-2011.

 Los Angeles Run Game Coordinator Aaron Kromer was the Raiders Assistant Offensive Line Coach in 2001. He was promoted to offensive line coach from 2002-2004.

Los Angeles Running Backs Coach Skip Peete held the same position with the Raiders from 1998-2006.

Former Rams:
• Raiders TE Derek Carrier played for the Rams in 2017.

• Raiders G Richie Incognito was drafted by the Rams (third round, 81st overall) in the 2005 NFL Draft. Incognito spent the first four seasons of his career with the Rams.

Rams S Lamarcus Joyner was drafted by the Rams (second round, 41st overall) in the 2014 NFL Draft. Joyner spent the first five seasons of his career with the Rams.

Raiders offensive coordinator Greg Olson served as the Rams quarterbacks coach during the 2017 season. He also coached in the Rams organization from 2006-07 as the offensive coordinator.

Southern California Connections:

- Raiders T Andre James played collegiately at UCLA
- Raiders CB Isaiah Langley played collegiately at USC.
- · Raiders T Kolton Miller played collegiately at UCLA.

Raiders DT Eddie Vanderdoes played collegiately at UCLA.

· Raiders Head Coach Jon Gruden served as the wide receivers coach at University of Pacific in 1989.

Raiders Offensive Line Coach Tom Cable was the offensive coordinator and offensive line coach at UCLA from 2004-2005.

· Raiders Running Backs Coach Kirby Wilson spent one year on staff at USC as the wide receivers coach in 2001.

Coaching Connections:

 Rams Head Coach Sean McVay was the coaching assistant for the Buccaneers in 2008 under Jon Gruden in Tampa Bay while current Raiders Offensive Quality Control Coach Tim Berbenich was Tampa Bay's assistant running backs coach.

· Rams Wide Receiver Coach Eric Yarber was the secondary coach at the University of Idaho when Raiders Offensive Coordinator Greg Olson

was the school's quarterback coach in 1996.

· When Raiders Head Coach Jon Gruden was previously the team's head coach in 2001, Rams Run Game Coordinator Aaron Kromer was Oakland's assistant offensive line coach.

 While Jon Gruden was the head coach in Tampa Bay, Aaron Kromer joined the Buccaneers as the senior assistant/offensive line coach from 2006-2007. Rams Safeties Coach Ejiro Evero was a defensive quality coach under Gruden from 2007-2008.

 Rams Assistant Head Coach/Linebackers/Front Coordinator Joe Barry also worked with Jon Gruden in Tampa Bay as the team's linebackers

coach from 2002-2006.

· Aaron Kromer was the senior assistant/offensive line coach in Tampa Bay from 2006-2007 when Tim Berbenich was an offensive quality

control coach for the Buccaneers.

• Joe Barry was the linebackers coach in Tampa Bay when Tim Berbenich was the assistant wide receivers coach for the Buccaneers in 2009. Ejiro Evero was in Tampa Bay from 2007-2009 with Berbenich.

 In 2009, Raiders Assistant Special Teams Coach Byron Storer was an assistant special teams coach, Greg Olson was the offensive coordinator, Joe Barry was the linebackers coach. Eric Yarber was the wide receivers coach for the Buccaneers as well.

• Joe Barry was the linebackers coach in Tampa Bay when Raiders Assistant Head Coach/Special Teams Coordinator Rich Bisaccia was the special teams coordinator between 2002-2006. Aaron Kromer was the senior assistant/offensive line coach for the Buccaneers from 2006-

 Sean McVay and Ejiro Evero were in Tampa Bay in 2008 when Rich Bisaccia was the associate head coach/special teams and running backs coach. Raiders Offensive Coordinator Greg Olson was the quarterbacks coach and Jon Gruden was the head coach.

Andy Dickerson was a coach's assistant for the New York Jets when Raiders Senior Defensive Assistant Jim O'Neil was the assistant defensive back coach in 2011.

· Joe Barry was the linebackers coach for the San Diego Chargers in 2012 while Tim Berbenich was the assistant head coach/special teams coordinator and Byron Storer was the special teams assistant.

 Rams Special Teams Coordinator John Fassel held the same position in Oakland when Tom Cable served as the Raiders head coach from

 Rams Assistant Strength and Conditioning Coach Dustin Woods was a part-time strength and conditioning assistant in Cincinnati when Raiders Defensive Coordinator **Paul Guenther** was the team's defensive coordinator and Raiders Linebackers Coach David Lippincott was an

assistant linebackers/quality control coach for the Bengals in 2015.
• Sean McVay, Joe Barry, Rams Cornerbacks Coach Aubrey Pleasant and Rams Pass Game Coordinator Shane Waldron were all with the

Redskins in 2016 when Raiders Strength and Conditioning Assistant

Deuce Gruden was a strength and conditioning intern.

• Ejiro Evero was a defensive quality control coach for the Green Bay

Packers in 2016 while Raiders Wide Receivers Coach Edgar Bennett

was the effensive coordinator and Paiders Defensive Line Green Mike was the offensive coordinator and Raiders Defensive Line Coach Mike Trgovac held the same title.

•Rams Assistant to the Head Coach Bill Nayes held the same position in San Francisco when Jim O'Neil was the defensive coordinator for the 49ers in 2016.

• In 2017, Greg Olson was the quarterbacks coach for the Los Angeles Rams under Head Coach Sean McVay



RAMS AT RAIDERS - PRESEASON WEEK 1



TALE OF THE 2018 TAPE

	TALE OF THE 2016 TAPE	
Rams		Raiders
(NFL Rank)		(NFL Rank)
32.9 (2)	Points Per Game	18.1 (28)
421.1 (2)	Total Offense	336.2 (23)
139.4 (3)	Rush Offense	101.8 (25)
281.7 (5)	Pass Offense	234.4 (18)
30:42 (12)	Time of Possession Average	30:43 (10t)
24.0 (20)	Opponent Points Per Game	29.2 (32)
358.6 (19)	Total Defense	381.4 (26)
122.3 (23)	Rush Defense	140.5 (30)
236.3 (14)	Pass Defense	240.8 (19)
41.0/326 (15)	Sacks Made/Yards	13.0/80 (32)
18 (3t)	Interceptions	14 (14)
+11 (4)	Turnover Differential	-7 (26)
10.2 (10)	Punt Return Average	11.6 (4)
21.4 (22t)	Kickoff Return Average	22.9 (15)
21 (23t)	Punts Inside the 20	17 (29t)
82.9 (19)	Field Goal Percentage	84.4 (16t)

BY THE NUMBERS

U

0

The Rams have held the Raiders to **0** points twice in 14 contests between the two teams. The most recent shutout came in 2014 when the Rams blanked the Raiders, 52-0.

3rd

2019 marks the **third**-consecutive season the Rams and Raiders have met in the preseason. The Rams have won each of the previous two meetings - 24-21, in 2017 and 19-15 in 2018.

28

Saturday's preseason opener against the Raiders will mark the first NFL game for **28** rookies on the Rams roster.

311

The Rams have scored **311** points across 14 regular season meetings against the Raiders, averaging 22.2 points per game.

RAMS 2018 LEADERS

l						
	Passing Jared Goff	Comp/Att. 364/561	Yards 4,688	TDs 32	INTs 12	Rtg. 101.1
	Rushing Todd Gurley II	Att. 256	Yards 1,251	Avg. 4.9	Long 36	TDs 17
	Receptions Robert Woods	Rec. 86	Yards 1,219	Avg. 14.2	Long 39t	TDs 6
	Receiving Yard Robert Woods		Rec. 86	Avg. 14.2	Long 39t	TDs 6
	Tackles Cory Littleton	Total 125	Solo 90	Asst. 35		
	Sacks Aaron Donald	No. 20.5	Yards 183.5			
	Interceptions John Johnson		Yards 46	Avg. 11.5	Long 35	TD 0
	Punting Johnny Hekke	No./Yards r 43/1,992	Avg. 46.3	Net Avg. 43.0	In20 21	Long 68
	Kicking Greg Zuerlein	FGM 27	FGA 31	FG Pct. 87.1	Long 56	Points 116
	Punt Returns JoJo Natson	Ret/FC 26/10	Yards 280	tAvg. 10.8	Long 60	TDs 0
	Kickoff Return Blake Countes		Yards 419	Avg. 24.6	Long 40	TDs 0

RAIDERS 2018 LEADERS

Passing David Carr	Comp/Att. 381/553	Yards 4,049	TDs 19	INTs 10	Rtg. 93.9
Rushing Dustin Martin	Att. 172	Yards 723	Avg. 4.2	Long 29	TDs 4
Receptions Jared Cook	Rec . 68	Yards 896	Avg. 13.2	Long 45	TDs 6
Receiving Ya Jared Cook	rdsYards 896	Rec. 68	Avg. 13.2	Long 45	TDs 6
Tackles Tahir Whitehe	Total ad 126	Solo 89	Asst . 37		
Sacks Maurice Hurst	No. 4.0	Yards 18.0			
Interceptions Gareon Conle Marcus Gilcres	y 3	Yards 64 2	Avg. 21.3 0.7	Long 36t 2	TD 1 0
Punting Johnny Townsen	No./Yards ad 70/3,022	Avg. 43.2	Net Avg. 38.2	In20 17	Long 64
Kicking Daniel Carlsor	FGM n 16	FGA 17	FG Pct. 94.1	Long 50	Points 66
Punt Returns Dwayne Harris		Yards 281	Avg. 14.1	Long 99t	TDs 1
Kickoff Retur Dwayne Harris		Yards 663	Avg. 22.9	Long 34	TDs 0

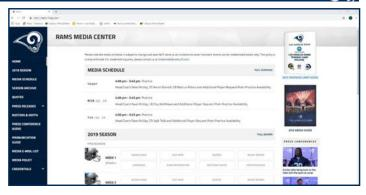
RAMS MEDIA PORTAL

The Los Angeles Rams Communications team invite all media members to visit the Rams Media Portal at:

www.therams.com/media

The Rams Media Portal features an in-depth pronunciation guide, featuring players pronouncing their own names, press releases, quotes, rosters, and more — which will be available for viewing and downloading on the site. Media may also apply for credentials to Rams events on the portal and subscribe to the team's media email list (credential and email subscription requests are subject to approval by the Rams Communications Office).

Please note that this site is intended for working media only to assist with their coverage of the Los Angeles Rams.



COACHES' CORNER





On January 12, 2017, Los Angeles Rams Owner/ Chairman E. Stanley Kroenke named Sean McVay the 23rd full-time head coach in franchise history. McVay became the youngest coach in modern NFL history.

In McVay's second season guiding the Rams, the 32-year-old leader turned in one of the best seasons in franchise history. The Rams posted a 13-3 record, which tied for the second-best record in franchise history, won a pair of playoff games and advanced to the Rams fourth Super Bowl appearance days after his 33rd birthday, becoming the youngest NFL head coach to ever help his team to a Super Bowl.

The 2018 Los Angeles Rams built on the successful foundation McVay and company laid in their first season in 2017. With the guidance of McVay, the Rams' passing attack finished among the top-10 in passing yards per attempt (8.33, 4th), passing yards per game (295.6, 5th) and touchdowns (32, tied for 8th). Third-year QB Jared Goff set career-bests across the stat sheet, amassing 4,688 passing yards, the second-best single-season output in Rams history.

In the run game, RB Todd Gurley II followed up an MVP caliber 2017 season with an equally impressive 2018 campaign in which he led the NFL in touchdowns (21) and points socred amongst non-kickers (132) for the second-consecutive year. His 17 rushing touchdowns were a career-high and the second-most single season rushing scores in Rams history.

The Rams are the league's top-scoring team (1,005) since the start of the 2017 season and are the only team in the NFL to have scored over 1,000 points in the two-year span.

L.A. added star power to its defensive unit following the 2017 season. The Rams played stout defensive football down the stretch, securing a first-round bye in the 2018 playoffs. The Rams held the Patriots offensive attack to only 13 points in Super Bowl LIII. The defense was led by DT Aaron Donald, who posted a franchise-best 20.5 sacks, the most ever by a defensive tackle. Donald recorded 183.5 sack yards, the most ever by a defender in a single season. As a unit, the Rams ranked sixth with 1.6 takeaways per game.

The Rams special teams unit continued to flourish during the 2018 season, highlighted by LB Cory Littleton earning his first-career Pro Bowl nod. Littleton blocked a pair of punts during the 2018 season. K Greg Zuerlein converted on a 57-yard game winning field goal in overtime of the NFC Championship game to send the Rams to the Super Bowl. The 57-yarder marked the longest game-winning kick in playoff history.

In his first season guiding the Rams, McVay completed one of the greatest offensive turnarounds in NFL history. He helped the Rams move from the 32nd-ranked scoring offense in 2016 to the league's top-scoring team in 2017, marking the first time in league history a team has gone from last to first in scoring. The first-year head coach led the Rams to an 11-5 record and their first NFC West title since the 2003 season, earning the team's first playoff berth since 2004.

Following his first season in L.A., McVay was named The Associated Press Coach rollowing his list season in L.A., includy was harried the Associated Press Coach of the Year, becoming the youngest head coach to ever win the award. RB Todd Gurley II brought home Offensive Player of the Year honors, while DT Aaron Donald was named the Defensive Player of the Year, marking the first time in the 45 year history of the awards there was a sweep of three of the league's top awards. The Rams placed eight players in the 2018 Pro Bowl, the most in a single season by the franchise since the 1999 campaign.

Under McVay's guidance in 2017, second-year QB Jared Goff flourished, earning his first Pro Bowl appearance. Goff completed 296-of-477 (62.1 percent) of his passes for 3,804 yards with 28 touchdowns and seven interceptions posting a 100.5 QB rating on the season. Gurley led the league in scrimmage yards finishing the year with 2,003 yards, including 1,305 rushing yards and 788 receiving yards. Additionally, Gurley was the league's highest scoring non-kicker posting 19 total touchdowns on the season.

The Rams defense posted the fourth-most sacks (48.0), tied for sixth in interceptions (18) and finished the 2017 campaign fifth in total takeaways with 28 on the season. The 28 takeaways directly resulted in 126 points for L.A., the second-best total in the NFL.

In his first season as head coach, the Rams special teams unit played an integral part in the team's success and was rewarded with a total of four special teamers being named to the Pro Bowl. The L.A. special teams unit was a top-10 finisher in 18 of the 22 statistical categories in the 2017 special-teams rankings.

Before joining the Rams, McVay completed his third season as the Redskins' offensive coordinator in 2016 after initially being promoted to the position on January 15, 2014. Prior to his promotion during the 2014 offseason, McVay spent three seasons as the team's tight ends coach (2011-13) and one as an offensive assistant (2010).

McVay served as an offensive assistant to the Redskins in 2010 in addition to working with the tight ends during the final four weeks of the season following coach Jon Embree's departure. The Redskins offense ranked eighth in the NFL in passing yards per game (244.6) and tight end Chris Cooley ranked second among NFL tight ends in receptions (77) and third in receiving yards (849).

McVay joined the Redskins prior to the 2010 season after an undefeated regular season with the Florida Tuskers of the United Football League (UFL). The Tuskers finished a perfect 6-0 before losing in the UFL's inaugural championship game.

During his time in Tampa Bay, McVay worked closely with wide receiver Antonio Bryant, who recorded career highs in receptions (83), receiving yards (1,248), and touchdowns (seven), en route to winning The Sporting News Comeback Player of

Following his second season as an NFL head coach, McVay ranked 17th on Fortune Magazine's World's Greatest Leaders Top-50 List. McVay is joined on the list by the likes of Bill Gates and Jacinda Ardern, the Prime Minister of New Zeland. The complete rankings are found in the May 2019 issue of Fortune.

McVay graduated from Miami University (Ohio) where he played wide receiver from 2004-07, earning Miami's Scholar- Athlete Award in 2007. His grandfather, John, served in various roles – including vice president/director of football operations from 1983-94 – for the San Francisco 49ers from 1979-95, overseeing five Super Bowl championship squads and earning induction into the 49ers Hall of Fame in 2013.

Jon Gruden returns as head coach of the Oakland Raiders, welcoming back one of the most respected and successful coaches in the storied history of the Silver and Black. Gruden, who was first introduced as head coach of the Raiders 20 years ago, served four seasons with the Raiders from 1998-2001.

The naming of Gruden marks his return to coaching after spending nearly a decade in broadcasting, including color analyst duties on the Monday Night Football franchise from 2009-2017. Gruden compiled a 95-81 (.540) regular season mark in 11 seasons as a head coach with the Raiders and the Tampa Bay Buccaneers (2002-08), and a 5-4 record (.556) in postseason contests, which includes a victory in Super Bowl XXXVII.

The youngest head coach in the NFL at age 34 upon his initial hire by Raiders Owner Al Davis in 1998, Gruden posted a 38-26 record (.594) and led the Silver and Black to back-to-back AFC West titles in 2000 and 2001. He guided the Raiders to an AFC Championship Game appearance in 2000, a campaign in which the Raiders set a franchise record with 479 points and led the NFL in rubbing (454.4 ave.) rushing (154.4 avg.).

The Raiders ranked in the top-seven in total offense in three of Gruden's four seasons in Oakland, including the top-three in rushing twice and the top-seven in passing once. Defensively, Gruden's units twice ranked among the league's top-10 in total defense, including the fifth-overall rush defense in 2000 and two top-nine finishes in passing defense.

In all, Gruden-led teams have claimed five division championships and have recorded six seasons with nine-or-more wins. As a head coach, he has seen 21 different players combine for 39 Pro Bowl selections. He has also coached recipients of the Associated Press' Defensive Rookie of the Year (Charles Woodson – 1998), Defensive Player of the Year (Derrick Brooks – 2002) and Offensive Rookie of the Year (Carnell "Cadillac" Williams – 2005) Awards. In addition, Rich Gannon was tabbed for the Maxwell Club's Bert Bell Award as the league's Most Valuable Player in 2000 and four players who Gruden tutored as a head coach have been enshrined in the Pro Football Hall of Fame: Jerry Rice (2010), Warren Sapp (2013), Brooks (2014) and Tim Brown (2015).

Regarded as one of the league's top quarterback mentors, Gruden tutored Gannon to three Pro Bowl selections in Oakland and two of the then-top three single-season passing yardage totals in Raiders history. Gannon was the first of three quarterbacks under Gruden as a head coach to be selected for the Pro Bowl (1999-2001), as both Brad Johnson (2002) and Jeff Garcia (2007) earned recognition during his time with the Buccaneers. Gruden became just the fifth head coach since 1980 to win four-or-more division titles with four different quarterbacks starting in the playoffs. starting in the playoffs.

Gruden joined ESPN in 2009 as an analyst for Monday Night Football and contributed analysis year-round on ESPN's platforms, earning six Sports Emmy nominations. In addition to Monday Night Football, Gruden was part of ESPN's annual NFL Draft coverage and his Gruden's QB Camp series became one of the network's most anticipated programs each year.

His QB Camp primetime series debuted in 2010, featuring in-depth, one-on-one interviews and film sessions in which he mentored top quarterback prospects, including Raiders current signal-callers Derek Carr, Connor Cook and EJ Manuel. The success of Gruden's QB Camp show led to similar specials, including a Gruden's Champ Camp special with New Orleans Saints Super Bowl winners Drew Brees and Sean Payton in 2010, as well as a SportsCenter Special with Brett Favre prior to his enshrinement in the Pro Football Hall of Fame.

In addition to his NFL role, Gruden called numerous college football telecasts for ESPN, including the Rose Bowl (2010) and BCS National Championship games (2010 and 2011) for ESPN Radio, and the 2011 and 2012 Outback and Orange Bowl games, where he worked alongside former MNF partner Mike Tirico and

Prior to beginning his initial tenure in Oakland, Gruden was a seven-year NFL assistant, helping his teams qualify for the playoffs five times. Gruden spent three seasons (1995-97) as offensive coordinator for the Philadelphia Eagles. He was the NFL's youngest offensive coordinator at age 31 when head coach Ray Rhodes hired him in 1995. The Eagles posted a record of 26-21-1 during his time in Philadelphia, including playoff appearances in 1995 and 1996.

Before joining Philadelphia, Gruden worked for three years at Green Bay from 1992-94. He served as an offensive assistant to head coach Mike Holmgren in 1992 and spent the 1993 and 1994 seasons as Green Bay's wide receivers coach. Gruden worked as offensive assistant to head coach George Seifert with the San Francisco 49ers in 1990, also assisting then-offensive coordinator Holmgren and helping the 49ers to a 14-2 record and an NFC Championship Game appearance.

Gruden served five years in the college ranks, spending the 1991 season as wide receivers coach under Paul Hackett at the University of Pittsburgh after coaching wide receivers at University of Pacific in 1989 and logging a stint as passing game coordinator at Southeast Missouri State in 1988.

Born August 17, 1963 in Sandusky, Ohio, Gruden attended South Bend (Ind.) Clay High School and was a three-year letterman at quarterback at the University of Dayton, graduating in 1985 with a degree in communications. He helped the Flyers to a 24-7 record in three years and was honored with the prestigious Lt. Andy Zulli Memorial Award, given to the senior player who best exemplifies the qualities of sportsmanship and character. Gruden and his wife, Cindy, a former University of Tennessee cheerleader, have three sons, Deuce, who is in his first season as an assistant strength and conditioning coach for the Silver and Black, Michael and Jayson Michael and Jayson.

Heavily involved in the community at each of his coaching stops, Gruden and his wife have hosted youth groups at games and camps, worked on fundraising and awareness campaigns for the American Red Cross, the Humane Society of Tampa Bay and the Muscular Dystrophy Association. Gruden has worked to raise awareness about youth sports funding through the FFCA, hosting events that recognize the work of local high school coaches and presenting deserving programs with grant support and equipment. In 2015, the Moffitt Cancer Center dedicated the Gruden Huddle Room at the Moffitt McKinley Outpatient Center in Tampa in recognition of the Gruden family's support.



COORDINATORS' CORNER



RUN AND PASS GAME COORDINATORS

Aaron Kromer, Run Game Coordinator: Aaron Kromer begins his third season with the Los Angeles Rams, his second season serving as the team's run game coordinator. In his first two seasons with the Rams, Kromer served as the offensive line coach overseeing one of the most stable offensive line units. During the 2018 campaign, the offensive front kept the same five starters for all 16 regular season games, catapulting QB Jared Goff to a career-year and a rushing attack that finished in the top-three in touchdowns (2nd), rushing first downs (t2nd) and rush yards per game (3rd).

In 2017, with the help of Kromer and the offensive coaching staff, the Rams improved from the 32nd ranked scoring team in 2016 to the league's top-scoring team in 2017.

A veteran of more than 18 years as an offensive line coach, Kromer came to Los Angeles prior to the 2017 season after serving the past two seasons in the same capacity with the Buffalo Bills. In his 19 years as an NFL offensive line coach or coordinator, Kromer has helped 16 players earn a total of 23 Pro Bowl appearances.

<u>Shane Waldron, Pass Game Coordinator:</u> Waldron is entering his sixth NFL season, third with the Los Angeles Rams, second season serving as the team's passing game coordinator and first season as quarterbacks coach.

In 2018, Waldon helped lead a Rams' passing attack that finished among the top-10 in passing yards per attempt (4th), passing yards per game (5th) and touchdowns (tied-8th) and saw QB third-year Jared Goff set career-bests across the stat sheet.

Under Waldron's guidance in 2017, the tight end duo of Tyler Higbee and Gerald Everett combined for 539 yards, three touchdowns and averaged 13.1 yards per reception. Everett recorded a 69-yard reception in his second game as a professional which tied for the second-longest reception by a tight end during the 2017 season.

Previously, Waldron served as the Washington Redskins offensive quality control coach for the 2016 season. That season, Washington's offense broke the franchise record for total net yards in a single season (6,454), surpassing the previous team record set in 1989.

9

FASSEL'S FLYERS

The Rams have developed a reputation for delivering the unexpected in the kicking game, and special teams coordinator John Fassel is at the helm of the trickery that has helped the Rams become one of the NFL's best when it comes to special teams.

In his seventh season leading the Rams special teams, Fassel's group continued to flourish in 2018 in all four-core phases of special teams, despite using multiple kickers and returners during the regular season.

P Johnny Hekker demonstrated his versatility in a Week 2 shutout over the Arizona Cardinals, Hekker was thrust into emergency kicking duties.



Special Teams Coordinator John Fassel

Hekker made his first career field goal, a 20-yard attempt, connected on a point after try, recorded five kickoffs, two of which went for touchbacks and punted twice with a 41.0 net average.

A special team standout, LB Cory Littleton took over starting linebacker duties in addition to his special teams roles and flourished doing both.

K Greg Zuerlein converted on a 57-yard game winning field goal in overtime of the NFC Championship game to send the Rams to the Super Bowl. The 57-yarder marked the longest gamewinning kick in playoff history.

PHILLIPS' PHILOSOPHIES

(1)

Wade Phillips, who is in his 50th year of coaching, enters his third season with the Rams as defensive coordinator on Head Coach Sean McVay's staff.

A veteran coach entering his 42nd NFL season, Phillips owns 37 years of experience as a defensive coordinator or head coach. Phillips continued his streak of helping teams to the playoffs in his first season with the organization when the Rams clinched the NFC West in 2017, marking the eighthstraight team that has made the postseason in Phillips' first year with the organization.



Defensive Coordinator Wade Phillips

After adding defensive star power in advance of the 2018 campaign, the Rams defensive unit jelled in the second half of a season and was a major contributor to the playoff success of the franchise. In 2018, L.A. ranked third in the league in takeaways (30).

DT Aaron Donald was named The Associated Press Defensive Player of the Year for a second-consecutive season in 2018 after posting a franchise-best 20.5 sacks, the most by an interior defensive lineman since sacks became official in 1982. As a team, the Rams recorded 41.0 sacks and 100 quarterback hits in Phillips' second season leading the Rams defense.

Donald was named AP Defensive Player of the Year for his efforts. Donald became the first player in Rams history to ever earn the distinction of AP Defensive Player of the Year. In 2017, Donald racked up 52 tackles, 31 solo (according to coaches' stats), 11.0 sacks for 95 yards, five forced fumbles, one fumble recovery and two passes defensed, despite playing in only 14 games. Donald had team highs in sacks (11.0), quarterback hits (27) and forced fumbles (5).

Phillips has been a part of 21 different top-10 defensive units during his NFL career and has coached a total of 31 Pro Bowlers, including Pro Football Hall of Famers Elvin Bethea, Curley Culp, Rickey Jackson, Bruce Smith and Reggie White.

LOS ANGELES RAMS COACHES



KEY CONTRIBUTORS



(1)

OFFENSE

- WR Cooper Kupp Third-year pro has played in 23 regular season games with 14 starts and appeared in one postseason contest. Through the first seven games of 2018, ranked fourth on the team in receptions (35) and third in receiving yards (527) before being placed on injured reserve. Posted a career-high 162 yards receiving with two touchdowns on nine receptions vs. Minnesota (9/27/18). Kupp was the first Rams rookie in franchise history to catch eight passes in a postseason game (vs. Atlanta, 1/6/18). Has 102 career-receptions for 1,435 yards and 11 touchdowns
- TE Tyler Higbee Played in 48 career regular season games with 39 starts in addition to starting all four postseason contests he's appeared in. Posted 24 receptions for 292 yards and two touchdowns in 16 games played during the 2018 campaign. Has caught 60 passes for 672 yards with four touchdowns in his career. Posted a career-best 98 yards receiving on four receptions against the Seahawks in a 2017 Week 5 contest.
- LT Andrew Whitworth 14th-year pro has started 195-of-199 career regular season games played and started all 10 postseason games he has played in. Named the team's 2018 Walter Payton Man of the Year candidate for his work in the community. Voted a team captain by his peers his first two seasons with the Rams. Named to his fourth-career Pro Bowl following the 2017 campaign.
- **LG** Joe Noteboom Second-year pro out of Texas Christian, appeared in all 16 regular season games and three postseason contests as a rookie in 2018. Was drafted in the third round, No. 89 overall in the 2018 NFL Draft.
- C Brian Allen Second-year pro out of Michigan State, appeared in all 16 regular season games and three postseason contests as a rookle in 2018. Was drafted in the fourth round, No. 111 overall in the 2018 NFL Draft.
- RG Austin Blythe Fourth-year pro has appeared in 40 regular season games with 18 starts, including all 16 games of the 2018 campaign at the right guard position. Earned his first postseason start in his second-career playoff game in 2018 NFC Divisional Round, the first-of-three postseason starts. Joined the team via waivers from the Indianapolis Colts prior to the 2017 campaign. Committed only one penalty and allowed only one sack in 16 starts during the 2018 regular season.
- RT Rob Havenstein Fifth-year pro, started all 59 career regular season games played and all four postseason contests. Has committed only 11 penalties in 59 regular season games. A second-round selection (No. 57 overall) by the Rams in the 2015 NFL Draft, signed a contract extension prior to the 2018 campaign.
- WR Brandin Cooks Acquired by the Rams via a trade that sent the Rams 2018 first-round pick to the Patriots. Signed a five-year contract extension prior to reporting to training camp. Sixth-year pro has played in 74 regular season games with 62 starts. Finished second on the team with 80 receptions and receiving yards (1,204) with a 15.1 yards per reception average in 2018. Posted at least 1,000 yards receiving in each of the last four seasons. Became the first player in NFL history to record three-straight 1,000-yard receiving seasons on three different teams. Recorded 360 career receptions for 5,147 yards and 32 touchdowns. Started all six postseason contests in his career, including back-to-back Super Bowl appearances. Led the Rams in Super Bowl LIII with 120 yards receiving.
- WR Robert Woods The USC product has played in 85 regular season games with 75 starts through the 2018 regular season. Led the team with 86 receptions for 1,219 yards, which are both new single-season career highs during the 2018 regular season. Led the team in receptions (nine) and receiving yards (142) against the Falcons in the 2017 NFC Wild Card game. Woods' 142 receiving yards were the fourth-highest output in a single postseason game in Rams history and is the fourth receiver in franchise history to post 100-plus receiving yards in their postseason debut with the Rams. Started all four postseason games played.
- QB Jared Goff Started all 38 regular season games he has played in as a professional and all four postseason contests. During the 2018 regular season, completed 364-of-561 passing attempts for 4,688 yards, 32 touchdowns, 12 interceptions and a 101.1 QB rating. Recorded three-straight games with over 350 yards while completing at least 75 percent of his passes, the longest streak in league history (Weeks 2-4). Established a career-best 465 yards passing vs. Minnesota in Week 4 win with a career-high 158.3 QB rating, the most passing attempts by a QB with a perfect QB rating in league history. Became the fourth-youngest quarterback to start a Super Bowl.
- RB Todd Gurley II Fifth-year pro has started 57-of-58 career regular season games played. Recorded his first-career 200-plus yard rushing game against Denver (10/14/18), totaling 208 yards on 28 attempts with two rushing touchdowns. Posted 1,251 yards rushing on 256 attempts (4.9 yards/rush) with 17 touchdowns on the ground and caught 59 passes for 580 yards and four receiving touchdowns and 1,831 yards from scrimmage in 2018. Rushed 14 times for 101 yards in his playoff debut against Atlanta, becoming the first Rams running back to notch a 100-plus yard game in his postseason debut since 1945. Posted over 100 yards rushing in back-to-back playoff games in 2017 Wildcard and 2018 Divisional Round.
- TE Gerald Everett Third-year pro has played in all 32 regular season games with two starts, in addition to one postseason start in four postseason games played. Posted a career-best 320 yards and three touchdowns on 33 receptions during the 2018 regular season, including a 40-yard game-winning score against the Chiefs in Week 11. In his career, totaled 564 yards receiving on 49 receptions.
- WR Josh Reynolds Third-year pro has played in 32 regular season games with nine starts and appeared in four postseason contests with two starts. During the 2018 regular season, posted career highs in receptions (29) and receiving yards (402), while averaging 13.9 yards per reception, with five touchdowns. The Texas A&M product has rushed the ball twice for a total of eight yards in 2018. In his career, Reynolds has posted 506 yards on 40 receptions with six total touchdowns.

DEFENSE



- **DE Michael Brockers** The eighth-year pro started 105-of-107 career regular season games played and all four postseason contests. Tallied the Rams first sack of the 2018 season in Week 1 at Oakland. The LSU product has 20.0 career sacks, eight passes defensed, two forced fumbles and one fumble recovery. Finished seventh on the team with 54 tackles (33 solo) during the 2018 regular season. Started his playoff debut, a 2017 Wild Card contest against the Falcons, recorded 0.5 sack in 2017 Wild Card contest, a sack split with DT Aaron Donald.
- NT Sebastian Joseph-Day First-year pro was inactive for all 16 regular season games and all three postseason contests as a rookie in 2018. Selected in the sixth-round, No. 195 overall of the 2018 NFL Draft.
- **DT** Aaron Donald Five-time Pro Bowler has started 74-of-78 regular season games played in addition to all four postseason games. Posted first 2.0 sacks of 2018, his eighth-career multi-sack game, in a Week 4 win over Minnesota, tallied at least 1.0 sack in 10 of the final 13 games of the 2018 regular season, including a career-best 4.0 sacks in a Week 7 win at San Francisco. Posted seven multi-sack games in 2018, finishing with 20.5 sacks on the season, a new career-best and the most in a single season by a Rams defender. Won back-to-back NFL Defensive Player of the Year awards in 2017 and 2018. Has 59.5 career sacks.
- OLB Samson Ebukam Third-year pro out of Eastern Washington played in 32 regular season games with 16 starts through his first two seasons as a pro, in addition to four postseason games with two postseason starts. Posted his first sack of 2018 (third career) in Week 2 win over Arizona. Forced a fumble in back-to-back games, at Denver, at San Francisco (Weeks 5-6) and his third of the season at New Orleans in a Week 9 contest. Tallied 39 tackles (24 solo) and 3.0 sacks during the 2018 regular season. Became the first player to record a sack, an interception and two touchdowns since sacks became an official stat in 1982.
- OLB Dante Fowler Jr. Fifth-year pro has played in 47 regular season games with seven starts entering 2019, started six games as a Ram in 2018. Joined the Rams via a trade before the 2018 trade deadline. Has 27 career QB hits, 18 tackles for loss, 16.0 sacks, four forced fumbles and four fumble recoveries. Posted his first sack as a Ram, a strip sack, of Seahawks QB Russell Wilson setting up a touchdown in a 2018 Week 10 game. Recorded the Rams first sack of the 2018 postseason in his first postseason start in the NFC Divisional Round. Started the NFC Championship and pressured Drew Brees in OT, forcing an interception.
- LB Clay Matthews 11th-year pro out of USC returns to Southern California for the 2019 campaign. Started 143-of-137 regular season games played, in addition to 15 starts in 15 postseason contests. In his career, recorded 83.5 sacks, 189 quarterback hits, 118 tackles for loss, 15 forced fumbles, recovered five fumbles, snared six interceptions and scored two touchdowns. The six-time Pro Bowler is tied for the fourth-most seasons with six-plus sacks among active players in the NFL since 2009 with eight. The Agoura Hills, native is the Packers all-time leading sack holder with 83.5 sacks in his 10 seasons in Green Bay.
- LB Cory Littleton Fourth-year pro has played in all 48 regular season games and four postseason games since joining the team as an undrafted free agent following the 2016 NFL Draft. Earned 21 career regular season starts, including all 16 in 2018. In 2018 Week 1 contest, recorded 13 total tackles and one interception. Led the team with 125 total tackles in 2018 (90 solo). Tallied 17 passes defensed, seven quarterback hits, 11 tackles for loss, one forced fumble, four interceptions and 5.0 sacks in his career. Blocked a punt vs. Chargers in Week 3 and at San Francisco Week 7, deflected a punt in a Week 5 win at Seattle in 2018. His 125 tackles were tied for the 10th-most in the NFL during the 2018 campaign. Earned Pro Bowl honors as a special teamer following the 2018 season.
- CB Aqib Talib 12th-year professional, acquired via trade during 2018 offseason. Played in 143 regular season games with 129 starts. Recorded a 103-yard interception returned for a touchdown in 2017. Has 10 career pick-sixes, two short of matching the all-time NFL record for interceptions returned for touchdowns (12) set by Rod Woodson. Tallied his first interception as a Ram in a Week 15 loss to the Eagles. Started all 11 postseason games he has appeared in, including a Super Bowl 50 win, as a member of the Denver Broncos. Five-time Pro Bowler, most recently following the 2016 season.
- CB Marcus Peters Fifth-year pro joined the Rams via a trade with the Kansas City Chiefs in the 2018 offseason. Recorded a pick-six in Rams debut, intercepting Raiders QB Derek Carr and returning it 50 yards for a TD. Since entering the league in 2015, has recorded 22 interceptions, most in the NFL during that span. Started all 61 career regular season games played, including all 16 in 2018, in addition to starting all seven career-postseason games he has appeared in. Named to consecutive Pro Bowls following the 2015 and 2016 seasons.
- FS Eric Weddle A six-time Pro Bowler, has appeared in 185 games with 170 in his first 12 years in the league, including 16 starts in each of his last three seasons. His 29-career interceptions stand third among active safeties. In 2017, posted six interceptions, one of which he returned for a touchdown. Earned three Pro Bowl honors the last three-consecutive seasons. Help Baltimore become the top-ranked defense during the 2018 season.
- SS John Johnson III Third-year pro out of Boston College played in all 32 regular season games for the Rams with 27 starts through the 2018 regular season. Posted Rams first interception of 2018 in season opener at Oakland, led the team with four interceptions on the season. Earned first-career start in team's 2017 Week 5 game against the Seahawks, recorded first-career interception and returned it 69 yards setting up a FG in his first start. Finished second on the team with 118 total tackles (81 solo) during the 2018 regular season. Intercepted Saints QB Drew Brees in NFC Championship. Started all four postseason games played.
- CB Nickell Robey-Coleman Sixth-year CB earned first start as a Ram in a 2017 Week 2 contest. Played in 95 regular season games with 20 starts in his career. Tallied 35 total tackles (24 solo) in 2018 regular season. Posted six career interceptions and two returned for touchdowns. Registered 50 total tackles, including 36 solo with two interceptions and nine passes defensed in 2017.



PRO BOWL RAMS



Rams 2018 Pro Bowl Participants P Johnny Hekker, QB Jared Goff, KR/PR Pharoh Cooper, T Andrew Whitworth, LS Jake McQuaide, RB Todd Gurley II

Following a strong 2018 season, four members of the Los Angeles Rams were named to the 2019 Pro Bowl, DT Aaron Donald, QB Jared Goff, RB Todd Gurley II and special teams ace, LB Cory Littleton. It marked Littleton's first-career appearance in the all-star game.

During the 2019 offseason, the Rams added defensive star power in LB Clay Matthews (six) and S Eric Weddle (six), who have combined for 12 total Pro Bowls.

Since entering the NFL in 2014, Donald has concluded each season with a Pro Bowl nomination. McQuaide made his second-consecutive appearance following the 2017 campaign.

Current Rams Pro Bowl Appearances

Player		Year
DT Aaron Donald	2015, 2016, 2017, 2018,	2019
QB Jared Goff	2018,	2019
RB Todd Gurley II	2016, 2018,	2019
P Johnny Hekker	2014, 2016, 2017,	2018
ST (LB) Cory Littleton		2019
LB Clay Matthews	2009, 2010, 2011, 2012, 2014,	2015
LS Jake McQuaide	2017,	2018
CB Marcus Peters	2016,	2017
CB Aqib Talib	2014, 2015, 2016, 2017,	
S Eric Weddle	2011, 2013, 2014, 2017, 2018,	2019
T Andrew Whitworth	2012, 2015, 2016,	2018
K Greg Zuerlein		2018

LONGEST TENURED RAMS



There are five current Rams who have played at least 75 regular season games for the franchise, led by LS Jake McQuaide with 128 career regular season games played in a Rams uniform. McQuaide has played in every game since joining the franchise as an undrafted free agent following the 2011 NFL Draft.

P Johnny Hekker (112), DL Michael Brockers (107), K Greg Zuerlein (103) and DT Aaron Donáld (78) join McQuaide for most games played for the Rams organization.

McQuaide is the longest-tenured Ram and is the only player on the team that was signed or drafted prior to the arrival of General Manager Les Snead in advance of the 2012 NFL Draft.

<u> </u>	os.	Player	Games Played for the Rams
I E	S	Jake McQuaide	128
F)	Johnny Hekker	112
	DL	Michael Brockers	107
		Greg Zuerlein	103
K	TC	Aaron Donald	78

T Andrew Whitworth (199) has the most NFL games played of anyone on roster. His 199 games played rankes 24th amongst active players.

FRESH FACES

Despite returning 18-of-22 starters from the team's 2018 Super Bowl run, the Rams have 33 new faces, including 28 rookies, as the team opens this season's training camp.

Of the 33 new faces, 16 are on defense, including a pair of six-time Pro Bowlers in LB Clay Matthews and S Eric Weddle. The Rams used five-of-eight 2019 draft selections on the defensive side of the ball, including L.A.'s top draft selection, S Taylor Rapp, in the second round of the 2019 NFL Draft.

Offensively, the Rams added reserve quarterbacks Blake Bortles and John Wolford in free agency before using a thirdround selection on RB Darrell Henderson Jr. out of Memphis. L.A. used two additional draft picks on a pair of tackles in Bobby Evans out of Oklahoma and David Edwards out of Wisconsin.

	Name	College Hei	ght	Weight	Obtained
QB LB LB S QB	Agents (5): Blake Bortles Josh Carraway Clay Matthews Eric Weddle John Wolford	Central Florida Texas Christian USC Utah Wake Forest		236 242 255 1 195 200	FA-'19 FA-'19 FA-'19 FA-'19
ROOK S RCT DT S LWTG TTRBDDS WG C DOLBWLBBTR	cies (28): Taylor Rapp Darrell Henderson Jr. David Long Jr. Bobby Evans Greg Gains David Edwards Nick Scott Dakota Allen Alex Bachman Kendall Blanton Chandler Brewer Romello Brooker Kennen Brown Matt Colburn Marquise Copeland Landis Durham Jake Gervase Jalen Greene Brandon Hitner Vitas Hrynkiewicz Bryant Jones Matt Kaskey Ketner Kupp Johnathan Lloyd Natrez Patrick Troy Reeder Boogie Roberts Nsimba Webster	Michigan Oklahoma Washington Wisconsin Penn State Texas Tech Wake Forest Missouri Middle. Tenn. St. Houston Texas State Wake Forest	6-5 6-3 5-10 6-2 6-3 6-1 6-2 6-6 6-4 6-1 6-7	312 312 308 1 201 232 190 262 320 253 250 2 200 287 255 212 205 305 300 304 325 225 190 242 245 289	D2-'19 D3A-'19 D3B-'19 D4-'19 D5-'19 D7A-'19 D7A-'19 UDFA-'19

Additionally, there were three coaches added to the Rams this offseason - Defensive Line Coach Eric Henderson, Tight Ends Coach Wes Phillips and Assistant Quarterbacks Coach Zac Robinson.

HOME IS WHERE THE HEART IS





The Los Angeles Rams once again call the Los Angeles Memorial Coliseum home, the original home of the Los Angeles Rams from 1946-1979 and once again from 2016 through the 2019 campaign.

Los Angeles has a regular season record of 153-86-8 in games played at the Coliseum. Los Angeles also

hosted 11 playoff contests at the Coliseum. Los Angeles went 7-0 at home twice in its first 34 seasons in the Coliseum, during the 1973 and 1977 seasons.



(J)

DOMINATING THE DIVISION

Under Head Coach Sean McVay, the Rams are 10-2 against NFC West opponents, including a perfect 4-0 against the Arizona Cardinals and have outscored the Cardinals 130-25. L.A. has outscored NFC West foes, 392-225, through McVay's first 12 divisional games. The Rams finished 6-0 in the NFC West during the 2018 season. The last time an NFC West team accomplished the feat was the Cardinals in 2008. It marked the first time the Rams swept the NFC West since 1999.

After defeating the Seahawks at CenturyLink Field on Oct. 7, 2018, the 49ers at Levi's Stadium two weeks later and the Cardinals in Week 16, the Rams improved to 6-0 in NFC West road contests and a perfect 2-0 under McVay at CenturyLink Field, State Farm Stadium and Levi's Stadium. The Rams swept the Seahawks in 2018, marking the first time since 2015 L.A. has swept the Seahawks.

The Rams entered Week 17 of the 2017 season with a twogame lead in the NFC West and an 11-4 record when they decided to rest their starters against the 49ers.

The Rams outscored their divisional opponents, 171-112, during the 2017 season, which was a 59-point differential. It was the highest positive point differential in the division for the Rams since 2001, when the Rams outscored their divisional opponents 274-160, for a 114-point differential. The 2001 Rams played in a five team division and therefore had eight divisional games that season.

The Rams also posted 30-plus points against all three of their divisional opponents last season. The 2002 Rams were the last team to accomplish that feat.

Rams NFC	West Contests Und	er Head Coach	Sean McVay
<u>Date</u>	Opponent	Score	<u>Differential</u>
09/21/17	at San Francisco	41-39	+2
10/08/17	vs. Seattle	10-16	-6
10/22/17	vs. Arizona	33-0	+33
12/03/17	at Arizona	32-16	+16
12/17/17	at Seattle	42-7	+35
12/31/17	vs. San Francisco	13-34	+35 -21 +34 +2
9/16/18	vs. Arizona	34-0	+34
10/7/18	at Seattle	33-31	+2
10/21/18	at San Francisco	39-10	+29 +5
11/11/18	vs. Seattle	36-31	+5
12/23/18	at Arizona	31-9	+22
12/30/18	vs. San Francisco	48-32	+16
Total		392-225	+167

(9)

NO FIRST, AND 10

The 2019 NFL Draft marked the 83rd draft for the Rams franchise dating back to the second-ever NFL draft in 1937. The team has not had a first-round selection in 10 of those drafts, including a three-year span from 2017-2019.

The season following a draft in which the team didn't make a selection in the first round, the Rams went on to win at least 10 games on six different occasions (1967, 1968, 1973, 1984, 2017, 2018), including four seasons where the Rams claimed the NFC West title (1967, 1973, 2017, 2018).

Additionally, five of the franchise's 21 ties have come during those 10 seasons.

Year	(Traded to)	Record, Divisional Finish
	(choice to Atlanta)	TBD
2018	(choice to New England)	13-3, first in NFC West
		n Tenn.) 11-5, first in NFC West
1987	(choice to Houston)	6-9, third in NFC West
1984	(choice to Kansas City)	10-6, second in NFC West
1973	(choice to New England)	12-2, first in NFC West
		n N.E.) 6-7-1, third in NFC West
1968	(choice to Detroit)	10-3-1, second in NFC West
1967	(choice to Minnesota)	11-1-2, first in NFC West
1948	(choice to Detroit) 6-5	-1, third in Western Conference

In total, the Rams are 85-41-5 (.649) all-time the season after not selecting in the first round of that year's draft.

TOP-SCORING TEAMS





The Rams have scored 30-plus points 21 times since the start of the 2017 regular season, a feat the franchise achieved only three times during the 2015 and 2016 seasons combined. The Rams have scored 1,005 points since the start of the 2017 season and are 19-2 when scoring at least 30 points under McVay.

In 2018, the Rams scored 30 or more points in 12 of their 16 games, finished second in the NFL in points scored (527) and points per game average (32.9), trailing the only Chiefs.

Rams Head Coach Sean McVay immediately fixed the team's scoring issues surpassing the

scoring issues, surpassing the 224 points scored in 2016 in only eight games in 2017 and seven games in 2018. The Rams not only improved, they went from worst to first in total scoring and points per game from the 2016 to the 2017 season with 478 points scored and averaged 29.9 points per game.

Points Scored 2018 Season Sorted By Points/Game Team Points Points/GM 1. Kansas City Chiefs 565 35.3 2. Los Angeles Rams 527 32.9 2. New Orleans Spints 504 21.9

 2. Los Angeles Rams
 527

 3. New Orleans Saints
 504

 4. New England Patriots
 436

 5. Indianapolis Colts
 433

Points Scored 2017-2018 Seasons	Sorted By F	oints/Game
Team	Points	Points/GM
1. Los Angeles Rams	1,005	31.4
2. Kansas City Chiefs	980	30.6
3. New Orleans Saints	952	29.8
New England Patriots	894	27.9
5. Pittsburgh Steelers	834	26.1

Since the start of the 2017 season, RB Todd Gurley II has scored 246 points by way of 30 rushing touchdowns, 10 receiving touchdowns and three two-point conversions. The 246 points ranks seventh in the NFL over the last two seasons and Gurley is the only non-kicker in the top-15 individual points scored over the last two seasons.

MARGINALLY GREAT



The Rams were one-of-two teams with 13 wins during the 2018 season. L.A.'s average margin of victory of 13.00 points in those wins was the second-largest margin of victory amongst the top-two teams with at least 13 wins on the season.

Average Margin of Victory Amongst Teams With At Least 13 Wins in 2018

Team	Avg. Margin of Victory	Record
1. New Orleans Saints	13.92	13-3
2. Los Angeles Rams	13.00	13-3

The Rams not only won games during the 2017 season, but they won by a large margin. They finished the 2017 season ranked second in the league in margin of victory, outscoring opponents by an average of 18.91 points per game.

Average N	<i>l</i> largin of	Victory	in 2017
-----------	--------------------	---------	---------

Team	Avg. Margin of Victory	Record
1. Jacksonville Jaguars	20.20	10-6
2. Los Angeles Rams	18.91	11-5
Baltimore Ravens	18.33	9-7



FIRST ROUND FOCUS

The Rams possess 10 players who entered the league as firstround selections in the NFL Draft, four of their 10 current firstround selections were drafted by the Rams.

L.A. has a pair of third overall selections made by the Jacksonville Jaguars in 2014 and 2015 in QB Blake Bortles and OLB Dante Fowler Jr. The Rams defensive unit features six former firstround selections.

First-Round	Р	layers	on	the	Rams
-------------	---	--------	----	-----	------

Player	Position	Draft	<u>Selection</u>
Blake Bortles (Jax)	QB	2014	3rd overall
Michael Brockers	DL	2012	14th overall
Brandin Cooks (NO)	WR	2014	20th overall
Aaron Donald ` ´	DT	2014	13th overall
Dante Fowler Jr. (Jax)	DE	2015	3rd overall
Jared Goff	QB	2016	1st overall
Todd Gurley II	RB	2015	10th overall
Clay Matthews	LB	2009	26th overall
Marcus Peters (KC)	CB	2015	18th overall
Aqib Talib (TB) `	CB	2008	20th overall



Rams QB Jared Goff and NFL Commissioner Roger Goodell during 2016 NFL Draft

TAKING IT TO THE CRIB

The Rams were one-of-six teams to record a pick-six in the 2018 season opener, continuing a trend of scoring on defense. L.A. is oneof-three teams in the league with at least six interceptions returned for a touchdown since defensive coordinator Wade Phillips took over the defense prior to the 2017 season.

CB Marcus Peters posted the first pick-six of the 2018 season for the Rams. OLB Samson Ebukam had a monster game in the team's Week 11 contest against the Chiefs. Ebukam recorded a sack, an interception and scored two defensive touchdowns, including CB Marcus Peters a pick-six, the second for the



Rams this season. LB Cory Littleton recorded two picks and scored one touchdown in Week 17.

Most Interception Return for TDs Since Start of 2017 Season

l eam	INIS	IDS
1. Chicago Bears	35	7
2t. Los Ångeles Rams	36	6
2t. Cincinnati Bengals	23	6
4t. Houston Texans	26	5
4t. Detroit Lions	26	5
4t. New York Giants	29	5
_		

BEST OF THE BEST

Since Head Coach Sean McVay took over, the Rams have been amongst the best in the NFL in numerous offensive, defensive and special teams rankings. Below is a list of several categories that the Rams are ranked top three in the league over the past two seasons combined under Head Coach Sean McVay.

Top Rams Rankings in the NFL (2017-2018)

Rams Critical Variables	Rams Result	
Team Wins-Losses	24-8	Tied 1st
Team Point Differential	+292	1st
Team Turnover Differential	+18	3rd

Rams Offense	Rams Result	NFL Rank
Points/Game	31.4	1st
Points/Off Takeaways	239	1st
Red Zone TDs	84	1st
Red Zone Drives	149	1st
Yards/Reception	12.7	Tied 1st
Average Drive Start (all drives)	31.3	1st
Receiving 1st Down Percentage	61%	2nd
Rushing TDs	40	2nd
YAC/Reception	6.2	2nd
Explosive Plays (12+ rush, 16+ pas	s) 274	2nd
Passing Yards/Attempt	8.1	2nd
Explosive Passes (12+ pass)	195	3rd
Interceptions	19	3rd
Yards/Ġame	392	3rd
Points/Drive	2.65	3rd

Rams Defense	Rams Result	NFL Rank
Takeaways	58	Tied 1st
Interceptions	36	1st
Fumble Recoveries	22	3rd

Rams Special Teams	Rams Result	NFL Rank
Punts/Net Average	43.8	1st
Punts/Percent Inside 20	47%	1st
Punt Blocks	5	1st
Opponent Net Punt Average	38%	2nd
Punts	108	2nd
Opponent Punt Return Yards	256	2nd
Kickoff/Average	64.0	2nd
Punts/Gross Äverage	47.3	3rd
Kickoff Return/Average Start	26.5	3rd
Kickoff/Touchback Percentage	74%	3rd

FOLLOW OUR LEAD



The Los Angeles Rams haven't had to worry much about making a comeback since Head Coach Sean McVay arrived in 2017 Through two seasons, opposing teams have spent a total of 601 minutes and 41 seconds trailing the Rams. The time stamp is equivalent to just over 40 quarters of playing time. During the 2018 Divisional Round, the Dallas Cowboys spent an extra 21 minutes and 27 seconds trailing the Rams. Additionally, the Rams have had 13 games in the two seasons under McVay where they haven't trailed their opponents the entire game. McVay and the Rams haven't trailed their divisional opponents during the entirety of the game for seven-of-12 games played.

Games Where Rams Never Trailed Their Opponent (McVay Era)

Season, Week, Opponent	Opp. Trailing Time
2017, Week 1, vs. Indianapolis Colts	25:35
2017, Week 3, at San Francisco 49ers	30:09
2017, Week 7, vs. Arizona Cardinals	16:03
2017, Week 9, at New York Giants	27:15
2017, Week 12, vs. New Orleans Saints	24:34
2017, Week 13, at Arizona Cardinals	31:02
2017, Week 15, at Seattle Seahawks	21:50
2018, Week 2, vs. Arizona Cardinals	20:01
2018, Week 3, vs. Los Angeles Chargers	24:48
2018, Week 6, at Denver Broncos	23:16
2018, Week 7, at San Francisco 49ers	24:09
2018, Week 13, at Detroit Lions	26:15
2018, Week 17, vs. San Francisco	26:15



5)

HONOR ROLL

During L.A.'s 2018 season, six Rams combined for 12 conference honors during the regular season, including nine NFC Player of the Week accolades and three NFC Player of the Month

In his first game of the 2018 season, K Greg Zuerlein connected on four-of-five field goal attempts, including a 55-yarder from the dirt to earn the first player of the week honors for the Rams during the 2018 season. Two weeks later, DB Blake Countess was named the Special Teams Player of the Week for his Week 3 efforts in which he returned a blocked punt for a touchdown and returned two kickoffs for 51 yards (25.5 yards/return).

QB Jared Goff earned his second-career NFC Player of the Week accolades after posting career numbers against the Vikings in a Week 4 game. Two days later, Goff was named the NFC's Offensive Player of the Month for September.

RB Todd Gurley II received his first 2018 Player of the Week accolades following a Week 6 performance at Denver which featured him rushing a career-high 208 yards and two touchdowns. Gurley went on to win Offensive Player of the Month for October. Gurley was named NFC POW for a Week 13 effort.

DT Aaron Donald received his first Player of the Week Accolades since the 2016 season after establishing a career-high 4.0 sacks against the 49ers in a Week 7 win. Donald earned his first-career Player of the Month accolades for October 2018 and again for December 2018. OLB Samson Ebukam earned NFC Defensive Player of the Week accolades following his 1.0 sack, one interception and two touchdown game against the Chiefs in Week 11. Donald was named Week 16 POW for a 3.0-sack performance against the Cardinals.

There were five Rams honored 10 times during the 2017 campaign with two NFC Special Teams Players of the Week, four NFC Offensive Players of the Week, one NFC Defensive Player of the Week, two NFC Offensive Players of the Month and two Special Teams Players of the Month. Gurley's six touchdowns led the NFC and were tied for first in the NFL in the opening month of the 2017 season.

Zuerlein booted his way into the Rams history books in the 2017 Week 4 win over Dallas with a 7-of-7 showing on field goal attempts, establishing a new franchise record for single-game made field goals and posting 23 points. Zuerlein was named the NFC Special Teams Player of the Month for October 2017, his first-career player of the month accolades. Zuerlein continued his hot streak becoming the first player in NFL history to be named the NFC Special Teams Player of the month in back-to-back months. months.

COACH 'EM UP

Rams Head Coach Sean McVay took over a team that was coming off of a 4-12 season and ranked 32nd in scoring and helped transform it into the No. 1 scoring team in the league and helped secure the franchise's first NFC West title since 2003.

Due to his excellent first season and his instrumental part in revamping the Rams offense, McVay was chosen as the Associated Press Coach of the Year for 2017. He is the fourth head coach in franchise history to achieve this honor.



The last Rams head coach to win HC Sean McVay the award was Dick Vermeil in 1999.

Vermeil helped guide the Rams to a 13-3 record, winning the NFC West and culminating with the franchise's lone Super Bowl victory over the Titans, 23-16, in Super Bowl XXXIV. Chuck Knox was the only other rookie head coach in franchise history to win the award.

McVay became the youngest coach in NFL history to win the Associated Press Coach of the Year award. McVay was 31 years old during the team's final game of the season. Previously, Don Shula (34 years old) was the youngest coach to win the

Youngest Coaches to Win AP Coach of the Year Coach, Year, Team <u>Age</u> 1. Sean McVay, 2017, LA 2. Don Shula, 1964, Baltimore Colts

McVay became the seventh active head coach to win the Associated Press Coach of the Year Award. McVay is 2-0 against the coaches on this list. The Rams defeated Jason Garrett and the Cowboys, 35-30 in Week 4 and they defeated Sean Payton and the Saints, 26-20 in Week 12.

Active AP Coach of the Year Winners		
Coach, Team Won With	Year(s) won AP Award	
Sean McVay, LA	2017	
Jason Garrett, Dal	2016	
Ron Rivera, Car	2015 & 2013	
Bill Belichick, NE	2010, 2007 & 2003	
Marvin Lewis, Cin	2009	
Sean Payton, NO	2006	
Andy Reid, Phi	2002	

Following his second season with L.A., McVay led the Rams to Super Bowl LIII, becoming the youngest head coach in Super Bowl history (33 years old) to guide his team to a World Championship appearance.

THAT'S MY COACH



Head Coach Sean McVay's record through the first 32 regular season games of his coaching tenure is one of the best starts of all coaches hired since 2000.

McVay won 24-of-32 games during his first two regular seasons as a head coach. He trails only former 49ers Head Coach Jim Harbaugh for the most wins through the first two seasons. Harbaugh had a tie in his first two years as a head coach.

Most Wins as Head Coach Through First 32 Games		nes since 2000
Team	W-L	Win %
1. Jim Harbaugh, SF 2t. Sean McVay, LA	24-7-1	77%
2t. Sean McVay, LA	24-8	75%
2t. Jim Caldwell, Ind 2t. Mike Martz, Stl	24-8	75%
2t Mike Martz Stl	24-8	75%

RAMS POSTSEASON NOTES



(5)

AGE IS JUST A NUMBER

According to the Elias Sports Bureau, in 2017 Rams Head Coach Sean McVay became the youngest coach to win his division (since 1970), and make the NFL playoffs. McVay was just 31 years old in his first season as head coach of the Rams. At 32 years old, in 2018, he became the youngest head coach to win a playoff game when the Rams defeated the Cowboys in the NFC Divisional Round.

McVay is also the youngest head coach to ever lead a team in a Super Bowl (33 years old). Steelers Head Coach Mike Tomlin, who was 36 years old when he HC Sean McVav guided Pittsburgh to a Super Bowl



title and is the youngest head coach in NFL history to ever win a World Championship.

Below is a look at the previous youngest head coaches in the aforementioned categories.

Previous youngest head coach to win NFC West: Dick Nolan, San Francisco, 1970 - 38 years, 269 days old on last day of regular season.

Previous youngest head coach to win his division (since 1970): John Madden, Oakland, 1970 – 34 years, 254 days old on last day of regular season. Madden was also the previous youngest to win a playoff game at 33 years old when he won his first game with the Raiders in 1969.

Previous youngest head coach to appear in a postseason game: Ray Flaherty, Dec. 13, 1936: 33 years, 103 days old.

WADE'ING FOR THE PLAYOFFS





joining the Broncos for his first stint with the organization in 1989, the last eight teams Defensive Coordinator Wade Phillips has joined either as a defensive coordinator or head coach have all made the playoffs in his first season with the team.

Prior to joining the L.A. coaching staff, Phillips helped the Denver Broncos to a Super Bowl 50 title in his second stint with the Broncos organization, this time serving as the team's defensive coordinator.

Phillips, who is in his 41st year coaching in the NFL, will make his 21st appearance in the post

season following the 2018 regular season.

In his 20 playoff campaigns, Phillips' teams have a 16-20 overall record with two Super Bowl appearances and one Super Bowl title.

Coach Phillips' Playoff Berth in First Season with Team

Team	Year
Denver Broncos	1989
Buffalo Bills	1995
Atlanta Falcons	2002
San Diego Chargers	2004
Dallas Cowboys	2007
Houston Texans	2011
Denver Broncos	2015
Los Angeles Rams	2017

ROUND-BY-ROUND BREAKDOWN

2018 was the 29th playoff berth in franchise history. Los Angeles holds a 21-26 postseason record and is 12-8 in home playoff games.

The 2018 campaign marked the second time that the Rams advanced to the playoffs since the 2004 campaign, when they defeated the Seahawks, 27-20, in the Wild Card Round and fell to Atlanta, 47-17, on Jan. 15, 2005 in the Divisional Round.

Round	Overall	Home	Away
Wild Card	3-6	0-2	3-4
Divisional	11-8	8-2	3-6
Conference	6-9	4-4	2-5
Super Bowl	1-3	N/A	N/A
Super Bowl Totals	21-26	12-8	7-15
*Played in four Super Bowls in a neutral location with a 1-3		a 1-3	

record.



POSTSEASON POINTS

The 2018 Rams (59) posted the third-most postseason points by any single team in Rams history. L.A. was 32 points short of the current franchise record-holders, the 2001 'Greatest Show on Turf' Rams.

During the 2018 regular season, the Rams averaged 32.9 points per game, the second-best total across the entire NFL.

Rams Postseason Scoring (by Season)		
Team	Games	Tótal Points
1. 2001 Rams	3	91
2. 1999 Rams	3	83
3. 2018 Rams	3	59


MAKING THE BEST OF IT



The Los Angeles Rams are only the second team in NFL history to host a playoff game in a temporary stadium and the first team in NFL history to win a playoff game in a temporary stadium, in addition to being the first team to host a playoff game in back-to-back seasons in a temporary venue.

The Rams posted a 13-3 record in 2018, the third-of-four seasons at Los Ángeles Memorial Coliseum, and won the NFC West, earning the No. 2 seed in the 2019 NFC Playoffs.

L.A. finished the 2017 season with an 11-5 record and won the Memorial Coliseum NFC West. The Rams hosted the



defending NFC Champion Atlanta Falcons in last year's Wild Card Round at the Coliseum and fell by a score of 26-13.

In 2015, the Minnesota Vikings finished their second season of a two-year stint at TCF Bank Stadium on the campus of the University of Minnesota. The Vikings hosted the Seattle Seahawks in the third-coldest game in NFL history, a game Minnesota lost by a score of 10-9.

The 2017 Wild Card game marked the Rams' first playoff game at the Los Angeles Memorial Coliseum since Jan. 7, 1979, when the Rams lost to the Dallas Cowboys in the NFC Championship Game.

RAMS POSTSEASON NOTES



SAME COOKS, DIFFERENT SEASON(ING)

After finishing the 2018 regular season with an average of 15.1 yards per reception, WR Brandin Cooks continued to make bigtime catches in the postseason. Cooks (15.4) finished ranked fifth among receivers in yards per reception (minimum seven receptions) in the postseason and is the only receiver in the top five that played in Super Bowl LIII.

In his career, Cooks has played in six playoff contests, including back-to-back trips to the Super Bowl with the Patriots in 2017 and the Rams in 2018. The Oregon State product has caught WR Brandin Cooks 29 passes for 447 yards and averaged 15.4 yards per reception.



2018 Postseason Leaders in Average Yards Per Reception

(William Seven Receptions)	
Player, Team '	Yards/Rec.
1. Šammy Watkins, KC	17.6
2. Michael Gallup, Dal	17.1
3. T.Y. Hilton, Ind	16.1
4. Mike Williams, LAC	15.7
5. Brandin Cooks, LA	15.4



NO PUN(T) INTENDED

P Johnny Hekker (six) finished the 2018 postseason tied for the most punts inside the 20-yard line. Additionally, Hekker set an NFL Super Bowl record when he punted for a long of 65 yards.

Most Punts Inside the 20-Yard Line in the 2018 Postseason

Team	Punts
1t. Johnny Hekker, LA	6
1t. Ryan Allen, NE	6
3t. Pat O'Donnell, Chi	4
3t. Rigoberto Sanchez, Ind	4
3t. Cameron Johnston, Phi	4
,	



THIRD DOWN DOMINATORS

In the Rams Divisional Playoff Game against the Dallas Cowboys, L.A. allowed only one third down conversion in 10 attempts by Dallas. Against New Orleans in the NFC Championship, L.A. held the Saints to a six-of-14 showing. The Rams 27.8 percent third down playoff defense is the best amongst the final four teams.

2018 Third Down Defense Amongst Final Four Teams

Team		ttempts	Conversions	Pct.
	1. Los Angeles Rams	36	10	27.8%
	3. New England Patriots	35	12	34.3%
	3. New Orleans Saints	23	8	34.8%
	4. Kansas City Chiefs	28	13	46.4%

ABOVE AVERAGE 'BACKS

The Los Angeles Rams had not one, but two running backs to each produce 100-plus yard rushing games in the 2018 Divisional Round. In the 2018 postseason, RB Todd Gurley II and RB C.J. Anderson were among the leaders in average yards per carry (minimum 12 rushes).

2018 Postseason Leaders in Average Yards Per Rusl	n (Min. 12 Rushes)
Player, Team	Rushing Avg.
1. Marlon Mack, Ind	5.88
2. Todd Gurley II, LA	5.33
3. Sony Michel, NE	4.73

4. Mark Ingram II, NO 4.54 4.17 Damien Williams, KC 6. Rex Burkhead, NE 7. C.J. Anderson, LA 4.11

TACKLES CAME BACK NEGATIVE



The Los Angeles Rams totaled 12 tackles for loss in the 2018 postseason, which was tied for the third most in the playoffs. Rams OLB Dante Fowler Jr. led the league in postseason tackles for loss with four.

Most Tackles For Loss in the 2018 Postseason

Team	TFL
1t. Los Angeles Chargers	15
1t. New England Patriots	15
3t. Los Angeles Rams	12
3t. Indianapolis Colts	12
5. Philadelphia Eagles	9

KEEPING THE QB GOFF THE GROUND



The Los Angeles Rams offensive line neutralized the Dallas Cowboys pass rush and did not allow a sack for the third time this season (Week 9 at New Orleans, Week 17 vs. San Francisco). It marked only the second game during the 2018 campaign (including playoffs) that the Cowboys did not register a sack.

In the Divisional Round, QB Jared Goff was only pressured once on his 28 drop backs, per NextGenStats. Goff's pressure rate of 3.4 percent was the second-lowest in a game for any QB this season (minimum of 20 drop backs).

2018 Postseason Fewest Sacks Allowed Amongst Final Four Teams

Sacks Allowed 1. New England Patriots 2. New Orleans Saints 4 3. Los Angeles Rams 5 4. Kansas City Chiefs 8

ONE-TWO PUNCH



Against the Dallas Cowboys in the Divisional Round, the Rams featured two running backs, C.J. Anderson (123 yards) and Todd Gurley II (115 yards), each posting 100-plus yards on the ground, marking the first time in franchise postseason history and only the sixth time it has happened in an NFL postseason since 1966.

Teams with Multiple 100-Plus Yard Postseason Rushers Since 1966 Player (yards) Player (vards)

<u>rear, ream</u>	riayei (yaius)	Flayel (yai	<u>uə</u>
2018, Rams	C.J. Anderson (123)	Todd Gurley II (1	15)
2012, 49ers	Colin Kaepernick (181)	Frank Gore (1	19)
2004, Falcons	Warrick Dunn (142)	Michael Vick (1	19)
1997, Broncos	Terrell Davis (184)	Derek Loville (1	03)
1976, Vikings	Chuck Foreman (105) B	rent McClanahan (1	01)
1967, Raiders	Hewritt Dixon (144)	Pete Banaszak (1	16)

In every postseason game in the NFL since 1966 that featured two 100-plus yard rushers, their team has won the game.

RAMS POSTSEASON NOTES



POSTSEASON POINT PRODUCER



Rams K Greg Zuerlein scored double-digit points in two of his three postseason games played. His 29 total points this postseason are the most by any Rams player in a single postseason in franchise history.

Zuerlein scored 26 points in the team's first two playoff games, which are also the most in any two-game postseason stretch in franchise history, a record previously held by TE Tom Fears who scored 18 points in two postseason contests in 1950.

Zuerlein was a perfect four-of-four on his field goal attempts in the NFC Championship at the New

Orleans Saints, including a game-winning 57-yarder in overtime. That 57-yard made field goal proved the be the longest gamewinning field goal in NFL playoff history, sending the Rams to Super Bowl Lill.

Rams Highest Single-Postseason Point Totals

Player	Season	<u>Points</u>
1. K Greg Zuerlein (3 games)	2018	29
2. K Jeff Wilkins (3 games)	2001	25
3. K Jeff Wilkins (3 games	1999	21
4. K Frank Corral (3 games)	1979	19
5t. TE Tom Fears (2 games)	1950	18
5t. RB Marshall Faulk (3 games)	2001	18

POSTSEASON RUSHING LEADERS

The 2018 Rams totalled 412 total rushing yards in their three postseason games following the 2018 regular season. The 412 yards rushing is the second-highest single postseason total in franchise history.

L.A. posted a postseason franchise-best 273 yards rushing in the team's NFC Divisional Round win over the Dallas Cowboys.

Rams Total Postseason Single-Season Rushing Yards

Team	Games Rushing	Yards
1. 1979 Rams	3	482
2. 2018 Rams	3	412
3. 1985 Rams	2	355

POSTSEASON SCRIMMAGE YARD LEADERS

L.A. posted the third-most scrimmage yards in a single postseason in franchise history (1,105) after compiling 845 through their three 2018 postseason contests against the Cowboys, Saints and Patriots.

WR Brandin Cooks, who played in his second-consecutive Super Bowl, led the Rams in scrimmage yards last postseason, amassing 297 yards from scrimmage in three games played, including two-consecutive games with over 100 yards receiving (NFC Championship, Super Bowl LIII).

Rams Postseason Single-Season Scrimmage Yards

Team	Games	Scrim. Yards
1. 1999 Rams	3	1,174
2. 2001 Rams	3	1,135
3. 2018 Rams	3	1,105
4. 1979 Rams	3	1,091
5. 1989 Rams	3	1,053

CHAMPIONS OF THEIR YOUTH



Rams rookie RB John Kelly (22 years, 122 days) became the third youngest player in franchise history to play in a Super Bowl. The rookie out of Tennessee played six special teams snaps in his Super Bowl debut.

There have been 11 22-year-old players to play in a Super Bowl for the Rams - four in 1979, four in 1999 and three in 2001.

Youngest Rams Players to Play in a Super Bowl

<u>Player</u>	Age
1. TE Brandon Manumaleuna	22 years, 30 days
DT Ryan Pickett	22 years, 118 days
3. RB John Kelly	22 years, 122 days

Youngest Rams Players to Win a Super Bowl

Player	Age
1. WR Az-Zahir Hakim	22 years, 242 days
2. DB Dre' Bly	22 years, 254 days
3. FB James Hodgins	22 years, 276 days

POSTSEASON SEPARATION SENSATION 6

Rams pass catchers provided QB Jared Goff plenty of space to throw into during the 2018 postseason. Among all eligible L.A. receivers with at least five targets, RB C.J. Anderson led the way with 5.46 yards of separation at the time of throw.

Rams Average Yards of Separation at Throw (2018 Postseason)

<u>Player</u>	Avg. Yards
RB C.J. Anderson	5.46
RB Todd Gurlev II	5.29
TE Tvler Higbeé	5.27
RB Todd Gurley II TE Tyler Higbee WR Robert Woods	3.76
WR Brandin Cooks	3.09
WR Josh Reynolds	2.98
TE Gerald Everett	2.61

POSTSEASON CENTURY CLUB



Including Super Bowl LIII, there were six players to post 100-plus yard rushing games in the 2018 postseason. The Los Angeles Rams were the only team to have two running backs with 100-plus yard rushing games. Denver Broncos RB Terrell Davis (184) and RB Derek Loville (103) were the last duo to each break 100 rushing yards in the same postseason game in 1997.

Top Rushing Single-Game Performances (2018 Postseason)

ı	Top readming dingle define i differmanded (2010 i dottoddoon)	
ı	Players, Team	Rushing Yards
ı	1. Marlon Mack, Ind (at Houston)	148
ı	2. Ezekiel Elliott, Dal`(vs. Seattle)	137
	3. Sony Michel, NE (vs. Los Angéles Chargers)	129
	4. Damien Williams, KC (vs. Indianapolis)	129
	5. C.J. Anderson, LA (vs. Dallas)	123
	6. Todd Gurley II. LA (vs. Dallas)	115

POSTSEASON PASSING LEADERS



The Rams threw for 724 yards in three postseason games following the 2018 regular season. It is the fourth-highest passing total of any Rams team in postseason action in franchise history.

The Rams threw for 309 yards in the NFC Championship win over New Orleans, which included a 12-yard completion from P Johnny Hekker in a clutch fourth-down conversion on a fake punt attempt.

Pame Total Poetenseon Paceing Varde (by Soscon)

Name Total Postseason Passing Tarus (by Season)		
Team	Games	Passing Yards
1. 1999 Rams	3	1,063
2. 2001 Rams	3	793
3. 1989 Rams	3	737
4. 2018 Rams	3	724
5. 2004 Rams	2	612
6t. 1950 Rams	2	609
6t. 1979 Rams	3	609



THREE'S COMPANY

Through Weeks 1-7 of the 2018 season, RB Todd Gurley II scored three touchdowns in three different games, marking the fifth time since 1950 a player had three, three-score games in the team's first seven games.

Hall of Famer Jim Brown (1958), Emerson Boozer (1972) and Priest Holmes (2002, 2004) all achieved the feat. Brown earned MVP honors following the 1958 season, while Holmes brought home NFL Offensive Player of the Year accolades following the 2002 campaign.



Gurley scored three touchdowns RB Todd Gurley II performing a trust fall as

against the Cardinals in Week 2, a touchdown celebration at Seattle in Week 5 and at San Francisco in a Week 7 contest.

Gurley has five games in his career with at least three touchdowns and scored a career-best four touchdowns against the Seahawks in a 2017 Week 15 win at CenturyLink Field.

A NOSE FOR THE RED ZONE

The Los Angeles Rams finished the 2018 regular season leading in red zone drives after creating 80 different opportunities to score within 20 yards of the end zone. Of those 80 drives in the red zone, the Rams offense has converted 88.8 percent of the drives into points.

Most Red Zone Drives in 2018

Team	Red Zone Drives
1. Los Angeles Rams	80
Kansas City Chiefs	71
New Orleans Saints	69
4. Indianapolis Colts	64
5t. Tampa Bay Buccaneers	60
5t. Houston Téxans	60

SCORING BY ANY MEANS

The Rams lit up the scoreboard with the third-most scrimmage touchdowns (55) during the 2018 regular season. However, they also ranked highly in non-offensive touchdowns and were only one-of-six teams with at least five this season.

Non-Offensive Touchdown Leaders (2018)

Team	Total	Non-Offense
1. Chicago Bears	50	6
2t. Kansas City Chiefs	71	5
2t. Kansas City Chiefs 2t. Los Angeles Rams	60	5
2t Cincinnati Bengals	45	5
2t. Miami Dolphins	38	5
2t. Miami Dolphins 2t. New York Jets	34	5
I		

Four of L.A.'s five non-offensive scores this season came against AFC West opponents. The Rams' three pick-sixes were tied for the second-most (seven teams) in the NFL this season.

Rams Non-Offensive Touchdowns (2018)

Play Description	Opponent	Result
M. Peters 50-yard INT return	ÖAK	W, 33-13
B.Countess 0-yard punt block recovery	y LAC	W, 35-23
S. Ebukam 11-yard fumble recovery	KC	W, 54-51
S. Ebukam 25-yard INT return	KC	W, 54-51
C.Littleton 19-yard INT return	SF	W, 48-32

TOP OF THE PACK TODD



A season after being an MVP candidate and earning Offensive Player of the Year accolades, Rams RB Todd Gurley II continued his dominance into the 2018 season.

Gurley finished amongst the best in the NFL in essentially every major rushing category including rushing yards (1,251, 3rd), rush yards per game (89.4. 2nd) and 10-plus yard rushes (35, 2nd) during the 2018 regular season.

The former Georgia Bulldog also added 580 receiving yards and four receiving touchdowns. Gurley ranked fourth in the league in scrimmage yards (1,831), led the RB Todd Gurley II



league in rushing touchdowns (17) and scrimmage touchdowns (21) and finished fourth in total points scored (132) despite playing only 14 games last season.

2018 Rushing Yards Leaders

Player	Rushing Yards
Ezekiel Elliott, Dal	1,434
2. Saquon Barkley, NYG	1,307
3. Todd Gurley II, LA	1,251
4. Joe Mixon, Čin	1,168
5. Chris Carson, Sea	1,151

2018 Rushing Yards Per Game Leaders (Min. 6 Games) Rushing Yards Per Game

Ezekiel Elliott, Dal	95.6
2. Todd Gurley II, LA	89.4
3. Joe Mixon, Čin	83.4
4. Chris Carson, Sea	82.2
5. Saguon Barkley, NYG	81.7

2018 10-Plus Yard Rush Leaders	
Player	10+ Rushes
Ezekiel Elliott, Dal	41
2. Todd Gurley II, LA	35
3. Joe Mixon, Čin´	34
4. Chris Carson, Sea	33
5t. Christian McCaffrey, Car	31
5t. Saquon Barkley, NÝG	31

2018 Rushing Touchdown Leaders

Player	Rushing TDs
1. Todd Gurley II, LA	17
2. Alvin Kamara, ŃO	14
3t. James Connor, Pit	12
3t. Derrick Henry, Ten	12

2018 Scrimmage Yards Leaders

Player	Scrimmage Yards
1. Saguon Barkley, NYG	2,028
Ezekiel Elliott, Dal	2,001
Christian McCaffrey, Car	1,965
4. Todd Gurley II, LA	1,831
5. Julio Jones, Atl	1,592

2018 Scrimmage Yards Per Game Leaders

Player	Scrimmage Yards Per Game
Ezekiel Elliott, Dal	133.4
2. Todd Gurley II, LA	130.8
3. Saguon Barkley, NYG	126.8
4. Christian McCáffrey, Car	122.8
5. Melvin Gordon, LAĆ	114.6

2018 Scrimmage Touchdown Leaders

ZOTO OCITITITA GO TOUCHAOWH ECUACIO			
Player 1. Todd Gurley II, LA 2. Alvin Kamara, NO	Scrimmage TDs		
1. Todd Gurley II, LA	21		
2. Alvin Kamara, NO	18		
3t. Antonio Brown, Pit	15		
3t. Antonio Brown, Pit 3t. Saquon Barkley, NYG	15		



(C)

25 AND UNDER, 8-0 CLUB

Third-year quarterback Jared Goff celebrated his 24th birthday with a 23-20 win in the Mile High City against the Denver Broncos, helping the Rams to their sixth win to start the 2018 season.

The Rams improved to 8-0 before dropping a Week 9 contest at New Orleans. Goff became only the second quarterback in the Super Bowl era to win their teams first eight games of a season all while under the age of 25. He joins Hall of Fame QB Dan Marino (1984 Dolphins) as the only quarterbacks to achieve the feat.



QB Jared Got

The 1984 Dolphins finished the season 14-2 and advanced to Super Bowl XIX where they fell to the San Francisco 49ers.

Vikings QB Daunte Culpepper started the 2000 season 6-0 while he was under the age of 25, but dropped the next two games.

(5)

WINNING BIG

Since Head Coach Sean McVay took over prior to the start of the 2017 season, the Rams have won six games by at least 29 points. Other than the New Orleans Saints (three), no other NFL team has more than two wins of at least 29 points in that time frame

The Rams big wins have come twice against the Cardinals, once against the 49ers, Seahawks, Giants and the Colts.

The Ravens, Jaguars, Bears, Chargers, Chiefs, Patriots and Cowboys are the only seven teams with two big wins over the past two regular seasons.

Big Wins, Defined As Outscoring a Team by At Least 29 points Team 29-plus point wins

ream	29-plus point wins
1. Los Angeles Rams	6
New Orleans Saints	3
3t. Jacksonville Jaguars	2
3t. Baltimore Ravens	2
3t. Chicago Bears	2
3t. Los Angeles Chargers	2
3t. Kansas City Chiefs	2
3t. New England Patriots	2
3t. Dallas Cowboys	2

RUNNING THROUGH THE WOODS

WR Robert Woods isn't only good at catching, but also rushing. Amongst all wide receivers throughout the league in 2018, Woods (157) finished third in the league in rushing yards.

Woods had 19 rushing attempts for 157 yards and averaged 8.3 yards per rushing attempt. The former Trojan recorded a 56-yard rushing attempt in a Week 5 win over the Seahawks and a 4-yard rushing touchdown in a Week 16 win over the Cardinals.

Most Rushing Yards by Receiver in 2018

Player, Team	Rushing Yards			
1. Cordarrelle Patterson, NE	228			
2. D.J. Moore, Car	172			
3. Robert Woods, LA	157			
4. Tyreek Hill, KC	151			
5. Julian Edelman, NE	107			

WE'RE GOING STREAKING!





RB Todd Gurlev II

Rams RB Todd Gurley II had a touchdown streak of 13-straight regular season games from 2017 Week 14 game against the Philadelphia Eagles to Week 10 of the 2018 regular season.

Gurley's streak is a franchise record for the longest consecutive regular season game stretch with a touchdown. In the team's Week 9 loss at New Orleans, Gurley passed Elroy 'Crazylegs' Hirsch who previously held the Rams franchise record for consecutive regular season games with a touchdown, when he went 11-straight games played with a touchdown spanning the 1950-51 seasons.

Hall of Fame RB LaDainian Tomlinson has the longest regularseason touchdown streak since 1970, going 18-straight regular season games with a touchdown from 10/3/04 to 10/16/05.

Additionally, former Bill O.J. Simpson had a 14-game touchdown streak and former Redskin John Riggins, Redskin George Rogers and 49er Jerry Rice all have had 13-game touchdown streaks since 1970.

RUMBLING, BUMBLING, NOT FUMBLING



Ball security is a crucial point of emphasis for Sean McVay's Rams - and L.A. practiced what they preached throughout the regular season.

Rams' ballcarriers fumbled only 17 times (tied sixth fewest) last season, putting the ball on the ground on 2.06 percent of their total touches (sixth fewest).

Fumble/Touch Percentage (2018)

i dilibic/ i odelli i ci cellage (2010)				
Player	Fum/Lost	Fum/Touch%		
New England Patriots	11/7	1.29		
Cincinnati Bengals	11/4	1.59		
3. Detroit Lions	14/7	1.80		
4. Minnesota Vikings	15/10	1.92		
5. Indianapolis Colts	17/9	2.02		
6. Los Angeles Rams	17/7	2.06		

COOKING ON THE TURF



WR Brandin Cooks made several big catches in 2018. Cooks ended the 2018 regular season sixth in the league in average yards per reception (min. 60 receptions) with 15.1 yards/rec. WR Robert Woods ended the season ranked eighth (14.2).

2018 League Leaders in Average Yards Per Reception (Minimum 60 Receptions)

Player, Team	Avg. Yards./Rec.
1. Mike Evans, TB	17.7
2. Tyreek Hill, KC	16.8
3. T.Y. Hilton, Ind	16.7
4. George Kittle, SF	15.6
5. Kenny Golladay, Det	15.2
6. Brandin Cooks, LA	15.1



AN ODE TO THE GREATEST SHOW ON TURF

The Rams Week 4 win over the Vikings featured three receivers each with over 100 yards receiving, which is the first time for the Rams since the 2000 season. Hall of Fame QB Kurt Warner noted similarities between the 2018 Los Angeles Rams and the 1999 Rams, which earned the nickname, the Greatest Show on Turf.

Below is a look at how the Rams 2018 season compares to the Rams 1999 season. Both teams posted a 13-3 record. The 1999 season ended with a 23-16 victory over the Tennessee Titans in Super Bowl XXXIV, which was Top: Former WR Isaac Bruce played in Atlanta, which was also Bottom: WR Cooper Kupp the host city of Super Bowl LIII.



1999 Rams Offensive Stats vs. 2018 Rams Offensive Stats **Statistic** 1999 Points Scored 526 527 Opponents' Points Score 242 384 Point Differential +284 +143 **Total First Downs** 337 401 Rushing First Downs 102 134 Passing First Downs 207 236 First Downs By Penalty 28 31 Third Down Conversions 91/194 (.469) 86/191 (.450) **Total Net Yards** 6,412 6,738 Net Passing Yards Yards Per Passing Attempt 4,353 4,507 8.3 8.6 Rushing Yards 2,059 2,231 Yards Per Rushing Attempt 4.8 4.9

TOP GUN QUARTERBACK



Rams QB Jared Goff improved in each of the first four games of the season. He became the first quarterback in league history to post three consecutive games with over 350 yards passing while completing at least 75 percent of his passes in Weeks 2-4.

Goff established career highs in passing yards (465), quarterback rating (158.3) and passing touchdowns (five) against the Vikings in the team's Week 4 win. In that game, Goff attempted 33 passes, which are the most pass attempts by a QB with a perfect rating in NFL history.

During the 2018 regular season, Goff finished amongst the best in the league in passing yards (4,688, 4th) and yards per attempt (8.36, 4th), His 32 passing touchdowns were tied for the sixth-most during the 2018 season.

2018 NFL Passing Leaders Sorted by Passing Yards

Player	Comp/Att.	Yards	TDs`	QB Rating
 Ben Roethlisberger, P 	Pit 452/675	5,129	34	96.5
2. Patrick Mahomes, K	C 383/580	5,097	50	113.8
3. Matt Ryan, Atl	422/608	4,924	35	108.1
4. Jared Goff, LA	364/561	4,688	32	101.1
5. Andrew Luck, Ind	430/639	4,416	39	98.7

COOKS WITH CONSISTENCY



WR Brandin Cooks

Player

Rams WR Brandin Cooks has been a consistent pass catcher since he entered the league in 2014 as a first-round draft pick by the New Orleans Saints.

Cooks posted his first 1,000-plus yard receiving season in 2015 (1,138 yards receiving) and is the only player in NFL history to post three consecutive 1,000-plus yards receiving on three different teams in a three-year span. Cooks has 5,050 career receiving yards on 352 receptions.

Since entering the league in 2014, Cooks ranks sixth in the NFL in 25-yard receptions, hauling in 55 catches of over 25

yards, including eight in 2018.

6. Brandin Cooks, LA

Most 25-Plus Yard Receptions Since 2014 25-Plus Yard Receptions 1. Antonio Brown, Pit 2. T.Y. Hilton, Ind 75 74 3. Julio Jones, Atl 68 4. DeAndre Hopkins, Hou 61 5. Mike Evans, TB 56

WARNING! HIGH SPEEDS AHEAD



55

The Rams roster is deep with speedsters capable of reaching top gears of 20+ miles per hour. In 2018, Los Angeles has had 13 players surpass the 20mph mark with the ball in their hands or while making a play a total of 28 times.

WR Brandin Cooks and CB Sam Shields have each eclipsed the 21 MPH mark in games this season. Cooks ran a 4.33 40-yard dash at the 2014 NFL Combine, while Shields posted a 4.30 40-yard dash at the 2010 NFL Combine.

Rams Players to Reach 20mph in 2018				
Player		Speed (mph)		
WR Brandin Cooks	Week 4	21.23		
2. CB Sam Shields	Week 11	21.17		
3. WR JoJo Natson	Week 2	20.93		
4. WR Brandin Cooks	Week 10	20.80		
5. S Lamarcus Joyner	Week 10	20.76		
6. WR KhaDarel Hodge	Week 16	20.76		
7. WR Robert Woods	Week 16	20.74		
8. RB Todd Gurley II	Week 6	20.72		
9. WR Cooper Kupp	Week 4	20.70		
10. WR Cooper Kupp	Week 4	20.58		
11. CB Troy Hill	Week 6	20.55		
12. WR Josh Reynolds	Week 13	20.49		
13. CB Sam Shiélds	Week 4	20.43		
14. CB Sam Shields	Week 16	20.43		
15. WR JoJo Natson	Week 16	20.41		
16. WR JoJo Natson	Week 2	20.40		
17. WR Brandin Cooks	Week 2	20.35		
18. WR Brandin Cooks	Week 6	20.25		
19. S Lamarcus Joyner	NFC Div.	20.21		
20. S Marqui Christian	Week 9	20.19		
21. CB Marcus Peters	NFC Conf.	20.15		
22. WR Brandin Cooks	Week 11	20.15		
23. WR Brandin Cooks	Week 16	20.15		
24. CB Marcus Peters	Week 15	20.09		
25. WR Josh Reynolds	NFC Conf.	20.07		
26. CB Troy Hill	Week 10	20.07		
27. WR Pharoh Cooper	Week 1	20.03		
28. RB Todd Gurley II	Week 9	20.00		



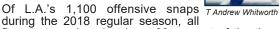
5)

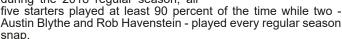
LINING THEM UP

Entering the 2019 season, the Rams will see two new starters on the offensive line in C Brian Allen and G Joe Noteboom.

Last season, the Rams were the only team in the league to use the same five offensive linemen for every game this season.

During the 2018 season, L.A. allowed 33 sacks, tied for the eighth-fewest sacks allowed during the regular season.





In 2017, four Rams offensive linemen cracked the top-10 for the most total snaps played by a lineman in a single season in franchise history, including former G Jamon Brown whose 1,127 snaps were the most by an offensive lineman in Rams history.

One of Head Coach Sean McVay's first tasks was shoring up the Rams offensive line - a unit that saw six different starting combinations during the 2016 campaign. The Rams were the only team in the NFL to use the same five starting offensive linemen in 15 of their contests last season before resting starters during Week 17.



THE LONGEST YARD



During the 2018 regular season, the Los Angeles Rams finished second in the league in scrimmage yards (6,961). The Rams also finished second in the league in scrimmage yards per game (435.1), scored the third-most scrimmage touchdowns (55) and were tied for the fourth-most in scrimmage yards per touch (8.4).

The Rams offense amassed over 500 yards of offense in consecutive weeks (Weeks 3-4), including 556 yards in the team's Week 4 win over the Vikings, in which they averaged over 10 yards per play. The two games with over 500 yards were the


first two 500-plus yard outings by the Rams since Head Coach Sean McVay took over in 2017.

Individually, RB Todd Gurley II finished fourth in the league in scrimmage yards (1,831), led the league in scrimmage touchdowns (21) and averaged 5.8 scrimmage yards per touch and 130.8 yards from scrimmage per game in his 14 games played during the 2018 campaign.

2018 NFL Scrimmage Yardage Leaders Sorted by Scrimmage Yards

	<u>scrim. Yards</u>	Yards/Touch Y	ards/Game
1. Kansas City Chiefs	6,981	9.0	436.3
2. Los Angeles Rams	6,961	8.4	435.1
3. Tampa Bay Bucs	6,881	8.6	430.1
4. Pittsburgh Steelers	6,619	8.2	413.7
5. Atlanta Falcons	6,522	8.5	407.6
	,		

GOING GOFF IN THE SCORING COLUMN



QB Jared Goff

QB Jared Goff became the first player in league history to pass for at least 350 yards while completing at least 75 percent of his passes in three consecutive games, capped off with one of the best performances by a quarterback in league history in the team's Week 4 win over the Minnesota Vikings.

Against the Vikings, Goff established career highs in passing yards (465), passing touchdowns (5) and quarterback rating (158.3). Goff attempted 33 passes, which are the most pass attempts by a QB with a perfect rating in NFL history.

During the 2018 regular season, Goff was amongst the best in the league in passing yards (4,688, 4th), yards per attempt (8.4, 4th), and QB rating (101.1, 8th). His 32 passing touchdowns were tied for the sixth-most with Drew Brees and Philip Rivers.

WRs Robert Woods and Cooper Kupp have emerged as Goff's favorite end zone targets. Kupp has caught 11 touchdowns from Goff in his first 23 NFL games before being place on IR.

Goff was one of only four quarterbacks to pass for over 300 yards with four passing touchdowns a season ago in the team's 51-17 win over the New York Giants.

In his first road start of his sophomore campaign, a Thursday Night game at San Francisco, the Cal product had what was then his most efficient day in the NFL, completing 22-of-28 passing attempts (79 percent) for 292 yards, three touchdowns and no interceptions with a 145.8 QB rating, earning his first road victory.

Goff threw three touchdowns in the first half of his first-career road start as a rookie in a Week 12 matchup with the New Orleans Saints in 2016, becoming the third rookie to throw three touchdowns in their first-career road start over the past 20 years.

Jared Goff Career TD Passes by Receiver		
Receiver	TD Passes	
Cooper Kupp	11	
Robert Woods	11	
Todd Gurley II	10	
Todd Gurley II Sammy Watkins	8	
Josh Reynolds	6	
Brandin Cooks	8 6 5 4 2	
Gerald Everett	5	
Tyler Higbee	4	
Kenny Britt	2	
Malcolm Brown	1	
Tavon Austin	1	
Lance Kendricks	1	
Total	65	

WOODS MOVES THE STICKS



Throughout the 2018 regular season, WR Robert Woods helped the Rams offense continue driving down the field by making catches for a first down. Woods finished with a total of 66 receptions that resulted in a first down, ranking him tied for eighth in the league. Among the receivers with at least 70 receptions this season, the second-year Ram (76.7 percent) ranked third in average percentage in first down gains per reception.

Highest Percentage in First Downs Per Reception (Min	. 70 Receptions)
Player, Team	Percentage
1. Mike Evans, TB	79.1
2. Kenny Golladay, Det	78.6
3. Robert Woods, LA	76.7
4. T.Y. Hilton, Ind	72.4
5. Tyler Boyd, Cin	71.1



5

FINDING FIRST DOWNS

The Los Angeles Rams moved the ball on offense during the 2018 regular season. L.A. led the league with 401 first downs, 74 more than the league average of 307 and 51 more than the average of all teams that qualified for the 2018 playoffs (350).

Of the Rams' 401 first downs, L.A. had 134 rushing first downs, 236 passing first downs and gained 31 first downs via penalty.

Teams	First Downs
1. Los Angeles Rams	401
2. Tampa Bay Bucs	388
3. Kansas City Chiefs	384
4. Pittsburgh Steelers	378
5. New Orleans Saints	377



MULTI-SCORE THREAT

Since entering the league in 2015, RB Todd Gurley II leads all running backs with 13 games of scoring multiple rushing touchdowns.

In those 13 games, Gurley has run 259 times for 1,343 yards (694 after contact), 77 first downs, 29 touchdowns and averaged 5.2 yards per carry.

Multiple Rushing TD Perform	ances since 2015
Player, Team	Multi-TD Games
1. Todd Gurley II, LA	13
2. David Johnson, Ari	8
3t. Ezekiel Elliott, Dal	7
3t. Carlos Hyde, Jax	7
3t. Mark Ingram II, NO	7
3t. LeGarrette Blount, Det	7



TREMENDOUS THIRD DOWNS

L.A. faced 191 third downs during the 2018 regular season and converted 86 of those attempts (45.0 percent), which was the fifth-best third-down conversion rate in the NFL.

In the team's Week 4 contest against the Vikings, the Rams only faced six third down attempts, the fewest third down plays by L.A. this season.

2018 Regular Season Third Down Conversions

zo lo riogalar ocacon illina bonni convolcicio				
Team	3rd downs	Converted	Percentage	
1. Indianapolis Colts	214	104	48.6%	
2. Kansas City Chiefs	176	83	47.2%	
3. Tampa Bay Bucs	187	86	46.0%	
4. Atlanta Falcons	203	92	45.3%	
5. Los Angeles Rams	191	86	45.0%	



TRIPLE THREAT TODD

RB Todd Gurley II scored three rushing touchdowns against the Seattle Seahawks in the team's 33-31 Week 5 win, marking Gurley's third-career three rushing touchdown game. He joins Hall of Fame company in Eric Dickerson and Marshall Faulk as the only Rams running backs with at least three, three rushing touchdown games in franchise history.



RB Todd Gurley II

Most Three Rushing	Touchdown Games in Franchise History
Player	3 Rushing TD Games
4 8 4 1 11 - 11	

1. Marshall Faulk	6
2. Eric Dickerson	4
3. Todd Gurley II	3

SCORING SUMMARIES





During the 2018 campaign, the Rams outscored their opponents 527-384 with an average margin of victory of 13.0 points. The 527 points were the second-most in the league during the 2018 regular season, while the 143 point differential was the third-best in the league in 2018.

The Los Angeles Rams defense didn't allow a fourth quarter touchdown through the first five games of the season and allowed only 82 fourth quarter points, the sixth-fewest fourth_quarter_points

allowed in the NFL in 2018. The Rams outscored opponents by 60 points in the second half of games, the third-best second-half differential in the NFL.

2018 Regular Season Scoring Differential

Zo io itegulai	ocason oc	ornig Dineren	liai
Team	Scored	Ällowed	Differential
1. New Orleans Saints	504	353	151
2. Kansas City Chiefs	565	421	144
3. Los Angelés Rams	527	384	143
4. Chicago Bears	421	283	138
5. New Ĕngland Patriots	436	325	111
· ·			

2018 Regular Season Scoring Differential By Quarter 1. New Orleans Saints 2. Kansas City Chiefs 19 36 3. Los Angelés Rams 21 62 25 35 47 80 Chicago Bears 16 5. New England Patriots 8 33

YACITY YAC, DON'T COME BACK



Since entering the league in 2015, RB Todd Gurley II leads the NFL by a wide margin in rushing yards gained after first contact.

Gurley tallied at least 587 rushing yards after contact (YAC) in each of his first three pro campaigns. With 617 yards (2nd most) after contact during the 2018 season, Gurley surpassed that mark for the fourth consecutive season.

In 2017, the Rams dual-threat back also led the NFL in receiving yards after first contact (262) and combined yards after first contact (882 - rushing and receiving).

Rushing Yards After First Contact (2015-present)

Player	Rush YAC
1. Todd Gurley II	2,503
2. Frank Gore	2,001
3. Mark Ingram II	1,991

COOKS UP A STREAK



WR Brandin Cooks posted at least 100 yards receiving in threestraight games, from Weeks 9-11, which is tied for the fifthlongest 100-yard game streak in franchise history. Isaac Bruce had 100-yard game streaks of four and six in his Rams tenure.

Cooks posted five 100-yard games in his first season as a member of the Los Angeles Rams.

Most Consecutive 100-Yard Games in Franchise History

Wide Consecutive 100-1 and Gar			anico in Francinoc inolory	
	Player	Streak	Year	
	1. Isaac Bruce	6 games	1995	
	2t. Elroy Hirsch	5 ğames	1951	
	2t. Bob Boyd	5 ğames	1954	
	4. Isaac Bruce	4 dames	2004	
	5t. Brandin Cooks	3 games	2018	
	5t. Torry Holt	3 games	2003	
	5t. Torrý Holt	3 games	2000	
	5t. Torry Holt	3 games	2000 (spanned two seasons)	



THREE IS THE MAGIC NUMBER

The Los Angeles Rams averaged 30:42 minutes of possession per game during the 2018 regular season, thanks to a league-low 10.4 percent of their offensive drives ending in three-and-outs.

After going three-and-out on the first series of the season at Oakland, the Rams didn't have another threeand-out until the team's Week 4 game against the Vikings.

Of the Rams' 183 offensive series during the regular season, there were only 19 three-and-outs,



meaning the Rams went three-and-out on only 10.4 percent of the offensive drives. L.A. was the only team in the league to go three-and-out less than 13 percent (10.4 percent) of their offensive drives. New Orleans had the league's second-best three-and-out percentage (13.1 percent). The Jets had the worst three-and-out percentage at 29.6 during the 2018 season.

	_		_
2018	Three-	And-Out	Drives

Team	Off. Series	3-&-outs	Percentage
1. Los Angeles Rams	183	19	10.4%
2. New Orleans Saints	168	22	13.1%
3. Tampa Bay Bucs	184	25	13.6%
4. Kansas City Chiefs	170	26	15.3%
5. Pittsburgh Steelers	182	30	16.5%

OFFENSIVE EXPLOSION

Under Head Coach Sean McVay, the Rams have shown a knack for creating explosive plays in all phases of the game. During the 2018 regular season, L.A recorded 115 explosive plays, an average of over seven per game.

During the 2017 regular season, the Rams tallied 105 total explosive plays, 30 of which came during the second quarter of play - the most in any single quarter a season ago.

*Explosive plays are defined as 20-plus yard passes, rushes, receptions or returns.

Rams 2018 Explosive Plays (by Player) Fynlosive Plays

ı	Player, Team	Explosive Plays
	QB Jared Goff	69
	WR Brandin Cooks	22
	WR Robert Woods	21
	RB Todd Gurley II	16
	DB Blake Countess	9
	WR Cooper Kupp	9
	WR Pharoh Cooper	8
	WR JoJo Natson	7
	WR Josh Reynolds	6
	TE Gerald Everett	4
	TE Tyler Higbee	3
	RB C.J. Anderson	2
	CB Marcus Peters	2
	CB Agib Talib	2
	CB Sam Shields	1
	OLB Samson Ebukam	1
	S John Johnson III	1
	LB Cory Littleton	1

Rams 2018 Explosive Plays (by Quarter)

Player, Team	Explosive Plays
First Quarter	24
Second Quarter	29
Third Quarter	34
Fourth Quarter	28
Total	115

MASTERS OF SEPARATION

Rams pass catchers have provided QB Jared Goff plenty of space to throw into this season. Among all eligible L.A. receivers (min. 10 targets), RB Todd Gurley II led the way with 4.80 yards of separation at the time of throw during the 2018 campaign.

Rams Average Yards of Separation at Throw (2018)

ramo rivorago rarao or coparation at rimon (2010)	
Player	<u> Avg. Ýards</u>
RB Todd Gurley II	4.80
TE Gerald Everett	4.15
WR Cooper Kupp	3.86
WR Robert Woods	3.69
WR Josh Reynolds	3.68
TE Tyler Higbee	3.64
WR Brandin Cooks	3.03

NIXING THE BLITZING



Since entering the league in 2016, QB Jared Goff has picked apart opponents' blitzes. He holds the fifth-highest passer rating among signal callers with at least 200 passing attempts against the blitz. Goff is one of only six QBs with a rating over 100.0 in that time.

The Rams quarterback has also benefited from avoiding negative plays. Goff has thrown only five interceptions (tied-sixth fewest) and his 24 sacks taken are the tenth-fewest during that span.

In 2018, Goff's 105.2 passer rating against the blitz ranked sixth among all quarterbacks with at least 50 attempts.

Highest Passer Rating vs. the Blitz Since 2016

Player	TD/INT	Rating
Deshaun Watson	12/2	109.6
2. Matt Ryan	32/6	105.9
3. Tom Brady	27/6	105.1
4. Drew Brees	23/8	104.8
5. Jared Goff	22/5	104.5

BOBBY TREES GETTING 60 CONSISTENTLY 6



WR Robert Woods

Wide receiver Robert reached the 1,000-yard mark for the first season in his career in a 2018 Week 14 contest in Chicago.

Woods reached the milestone delivering week-to-week in consistent fashion this season and that trend continued through the 2018 regular

Woods became just the fourth player in NFL history to record 14-straight games with at least 60 yards receiving (Weeks 2-16), joining Antonio Brown, Andre Johnson and

Marvin Harrison as some of the most consistent wide receivers in a single season in NFL history.

The former USC Trojan finished the season with a team-best 86 receptions for 1,219 yards with six receiving touchdowns. Woods average 79.2 receiving yards per game and 14.2 yards per reception in his second season with the Rams in 2018.



SECOND HALF SUCCESS

Since Head Coach Sean McVay took over control of the Rams in 2017, L.A. has been amongst the best at making adjustments at halftime and outscoring their opponents in the second half.

Through the 2018 regular season, the Rams outscored their opponents by 35 points in the fourth quarter, continuing a trend set in motion a season ago of second-half success.



The Los Angeles Rams outscored the Oakland Raiders 10-0 in the K Greg Zuerlein third quarter of the teams' 2018

Week 1 contest. L.A. followed it up outscoring the Cardinals 8-0 in the third quarter of the teams' Week 2 contest at the Coliseum. The Rams outscored their first three opponents 32-7 in the third quarter.

2018 Fourth Quarter Points Differential Leaders

Team	Scored	Allowed	Differential
New Orleans Saints	162	83	+79
2. Indianapolis Colts	125	83	+42
3. Tennessee Titans	101	62	+39
4. Houston Texans	110	72	+38
5t. Cincinnati Bengals	119	84	+35
5t. Los Angeles Rams	117	82	+35

The Rams were the third-best second-half team in football during the 2018 regular season. L.A. outscored its opponents 248-188 in the second half of its 16 games. The +60 point second half differential was the third-best in the NFL this season.

2018 Second Half Point Differential Leaders

Team	Scored	Allowed	<u>Differential</u>
New Orleans Saints	256	154	+102
Baltimore Ravens	193	111	+82
3. Los Angeles Rams	248	188	+60
Seattle Seahawks	221	167	+54
5t. Indianapolis Colts	212	163	+49
5t. Philadelphia Eagles	216	167	+49



PASSING LEADERS

The Los Angeles Rams amassed 4,730 gross yards passing during the 2018 regular season, thanks in large part to a passing attack that has stretched the field.

During the 2018 campaign, the Rams averaged 8.33 yards per passing attempt, the fourth-best average in the league and 40 completions of over 25 yards, the second-most in the league this season.

Average Yards Per Passing Attempt (2018)

<u>ream</u>	Yards/Passing Att.
Kansas City Chiefs	8.79
2. Tampa Bay Bucs	8.57
3. Los Angelés Chargers	8.43
4. Los Angeles Rams	8.33
5. Houston Texans	8.23



BRING 'EM OUT, BRING 'EM OUT

Since 2017, the Los Angeles Rams offense have been starting their offensive drives with great field position. The Rams are ranked first in the league in average starting field position with starting their drives at an average of 31.3-yard line

Average Starting Field Position for Offenses Since 2017

<u>i eam</u>	rieia Position
1. Los Angeles Rams	31.3
Baltimore Ravens	31.0
New Orleans Saints	30.3
5t. Kansas City Chiefs	29.8
5t. Minnesota Vikings	29.8

LET'S SCORE SOME MORE





RB Todd Gurlev II

Despite missing the last two games of the regular season, RB Todd Gurley II posted the fifth-most points during the 2018 season with 132 points, which was the highest-scoring output by a non-kicker during the 2018 season. Saints RB Alvin Kamara is the next closest non-kicker, he scored 114 points and averaged 7.6 points per game.

Gurley had a 22-point effort in the team's 34-0 Week 2 win over the Cardinals and an 18-point game against the Seahawks in Week 5 and the 49ers in Week 7.

Since entering the league in 2015, Gurley leads the league in touchdowns (56) with 46 rushing touchdowns and 10 receiving touchdowns. His 342 total points since 2015 are the 21st-most points scored in that time frame and the most by a non-kicker.

2018 NFL Individual Leading Scorers

Player	•	Total Points
1. K Ka'imi Fairbairn, Hou		150
K Justin Tucker, Bal		141
3. K Harrison Butker, KC		137
4. K Wil Lutz, NO		136
5. RB Todd Gurley II, LA		132

Despite only playing in 14 games in 2017, K Greg Zuerlein still led the league in total points scored during the 2017 regular season with 158 points scored. Zuerlein kicked off the 2018 season with a 15-point effort at Oakland in the team's Week 1 game. Zuerlein fell two points shy of former RB Marshall Faulk for the second-best single season scoring (160 points in 2000) and five points shy of former K Jeff Wilkins for the highest scoring season by a Ram in franchise history (163 points in 2003). Former Chargers RB LaDainian Tomlinson holds the NFL singlé season record with 186 points scored in 2006.

Gurley finished 13th in the NFL in 2017 with 114 points scored, the highest total by a non-kicker.

2017 NFL Individual Leading Scorers

Player	Total Points
1. Greg Zuerlein, LA	158
Stephen Gostkowski, NE	156
3. Robbie Gould, SF	145
4. Chris Boswell, Pit	142
5. Harrison Butker, KC	142

TEN AND TEN AGAIN



Led by QB Jared Goff and RB Todd Gurley II, the Rams offense ranked first in the NFL in offensive plays of 10-plus yards during the 2018 regular season. L.A. has scored 22 of their 54 offensive touchdowns (41 percent) on plays of the 10-plus yard variety.

Most Offensive Plays of 10+ Yards (2018)

moot onononon ayo or ros rarao (2010)	
Team	Plays
1. Los Angeles Rams	266
2. Tampa Bay Buccaneers	263
3. Kansas City Chiefs	251
4. Atlanta Falcons	250
5. Los Angeles Chargers	247



TAKE IT AND 'LEEB IT

Rams CB Aqib Talib has made a career of taking the ball away - Talib ranks second among all active players in interceptions (35), which is first among active cornerbacks.

The Kansas State product leads all active players in career pick-sixes (10), which ranks fourth all-time. Talib is one-of-seven defenders that has ever recorded two or more pick-sixes in three different seasons (2011, 2014, 2015). Talib trails former defensive back Rod Woodson for the all-time pick-six record (12). With his next interception returned for a touchdown, Talib will move into a three-way tie for CB Agib Talib second place with former DBs Darren Sharper and Charles Woodson (11).



All-Time Pick-Sixes

Player	Ints returned for TDs
1. Rod Woodson	12
2t. Darren Sharper	11
2t. Charles Woodson	11
4. Aqib Talib	10

Pick-Sixes Among Active Players

<u>Player</u>	Ints returned for TDs
1. Aqib Talib, LA	10
2t. Janoris Jenkins, NYG	7
2t. Johnathan Joseph, Hou	7
4. Malcolm Jenkins, Phi	6

Interceptions Among Active Defensive Backs

into coptions Among Active Beloneite Backs		
<u>Interceptions</u>		
38		
35		
33		
32		
32		

Aqib Talib returned an interception 103 yards for a touchdown against Dallas in a 2017 Week 2 which is fied for the third-longest interception return in NFL history. The play also represented the third-longest return of any kind in Broncos' history.

Longest Interceptions Returned for TDs in NFL History Plaver Distance

Distance
107t
106t
103t
103t
102t

Talib's Interceptions Sorted By Quarterback

Quarterback	Ints	Quarterback Ints
Jason Campbell	3	Max Hall1
Matt Ryan	3	Matt Hasselbeck1
Geno Śmith	3	Colin Kaepernick1
Joe Flacco	2	Carson Palmer1
Andrew Luck	2	Dak Prescott1
Jameis Winston	2	Philip Rivers1
Derek Anderson	1	Aaron Rodgers1
Charlie Batch	1	Tony Romo1
Tom Brady	1	Matthew Stafford1
Jimmy Clausen		Alex Smith1
Andy Dalton	1	Seneca Wallace1
Dak Prescott		Jake Delhomme1
Josh Freeman	1	Nick Foles1

PETERS' PICKS





Through his fourth professional regular season, CB Marcus Peters has collected more interceptions than anyone else since he entered the league in 2015.

Peters not only leads the league in interceptions (22) since 2015, he also leads all players with over 10 interceptions in average interception return yardage (26.7 yards per return).

Among all active cornerbacks, no one else has had more interceptions before their 25th birthday.

In addition to leading the league in interceptions since 2015, the Oakland native ranks third in pass break-ups with 63, trailing Darius Slay (69) and Robert Alford (65) for the league lead.

2015-Present Interception Leaders

Player	Interceptions
1. Marcus Peters, LA	22
2. Reggie Nelson, Oak	16
3. Darius Slay, Det	15
4t. Trumaine Johnson, NYJ	14
4t. Damarious Randall, Cle	14
6t. Micah Hyde, Buf	13
6t. Ha Ha Clinton-Dix, GB/Was	13

2015-Present Interception Return Average (Min. 10 Ints) <u>Player</u> Int Return Avg.

1. Marcus Peters, LA	26.7 yards
2. Josh Norman, Was	22.7 yards
3. Reshad Jones, Mia	22.3 yards
4. Stephon Gilmore, N.E.	18.9 yards
5. Eric Weddle, Bal	17.7 yards

Interceptions Before 25th Birthday (Active DBs)

interceptions before 25th birthday	(ACTIVE DDS)
Player	Interceptions
1. Marcus Peters, LA	19
2t. Aqib Talib, LA	15
2t. Patrick Peterson, Ari	15
2t. Earl Thomas, Sea	15
5. Joe Haden, Pit	13

2015-Present Pass Break-Uns

2013-Present Pass Dreak-Ups		
<u>Player</u> PBUs since	<u> 2015</u>	
1. Darius Slay, Det	69	
2. Robert Alford, Atl	65	
3. Marcus Peters, LA	63	
4. Stephon Gilmore, N.E.	59	
5t. Casey Hayward Jr., LAC	57	
5t. Janoris Jenkins, NYG	57	

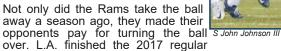
Peters' Interceptions Sorted By Quarterback

Quarterback	Ints	Quarterback Ints
Philip Rivers	4	Teddy Bridgewater1
Derek Carr	3	Brian Hoyer1
Jimmy Clausen	2	Patrick Mahomes1
Ryan Fitzpatrick	2	Johnny Manziel1
Peyton Manning	2	Ben Roethlisberger1
Brock Osweiler	2	Trevor Siemian1
Mitchell Trubisky	1	



TAKE IT AWAY AND MAKE 'EM PAY

The Rams took the ball away from their opponents 30 times during the 2018 regular season, the third-most in the NFL and 58 times since the start of the 2017 season which is tied for the best total over the last two seasons. L.A. has scored 239 points off takeaways since Sean McVay became the head coach, the most in the league since the start of the 2017 season. L.A. scored a league-best 113 points off takeaways during the 2018 regular season.



season ranked fifth in the league in total takeaways with 28.

The Rams scored 126 points off of turnovers, the second-best total created by the defensive unit in 2017. 26.4 percent of the team's points last season came following a takeaway, which was the fourth-highest percentage in the NFL.

Most Points Off Takeaways in 2017-18 Seasons

Team	Points Off Takeaways
1. Los Angeles Rams	239
2. Chicago Bears	179
3t. Baltimore Ravens	177
3t. Jacksonville Jaguars	177
5. Kansas City Chiefs	170

The Rams pass rush made its presence known to opposing quarterbacks in 2018. L.A. finished with the fourth-most quarterback hurries (91) in the league during the 2018 regular

DT Aaron Donald ranked second among all defenders with 29 hurries, including four games with at least four hurries this season.

*Hurry is defined as a situation when a QB is forced to throw the ball earlier than intended or is chased around/out of the pocket as the result of defensive pressure.

Quarterback Hurries (2018)

Player, Team	QB Hurries
1. J.J. Watt, Hou	32
2. Aaron Donald, LA	29
3t. Khalil Mack, Chi	27
3t. Jadeveon Clowney, Hou	27
5. Cameron Jordan, ŃO	25

Rams rookie DL John Franklin-Myers, L.A.'s second of two fourth-round picks this year, finished tied for third among all 2018 rookies with 10 defensive hurries.

Franklin-Myers also ranked tied for third on the team in hurries (10) and fourth in total pressures (16.0), trailing Donald and OLB Samson Ebukam in hurries.

Quarterback Hurries (2018 Rookies)

Player, Team	Drafted	QB Hurries
1t. Bradley Chubb, Den	Round 1	13
1t. Harold Landry, Ten	Round 2	13
3t. John Franklin-Myers, LA	Round 4	10
3t. Genard Avery, Cle	Round 5	10
3t. Lorenzo Carter, NYG	Round 3	10
3t. Arden Key, Oak	Round 3	10

COUNT IT ALL FOR LOSS

Both against the run and the pass, the Rams defense is among the NFL's best over the past three-plus seasons when it comes to making plays behind the line of scrimmage.

Since the start of the 2015 season, the Rams rank seventh in the league in opponents' negative plays, preventing 420 of the opponents' plays from reaching the line of scrimmage.

The Rams forced 88 negative plays in 2018 after recording 91 negative plays during the 2017 regular season. The Rams defense forced 113 negative plays by opposing offenses in 2016, the third-most in the NFL that season.



DT Aaron Donald

The Rams finished the 2015 season with a league-best 132 negative plays, which included 82 negative rushes and 50 negative passing plays by their opponents.

2015-Present NFL Leaders, Opponent Negative Plays

Team	,	<u>Plays</u>
Arizona Cardinals		466
Jacksonville Jaguars		440
Carolina Panthers		438
 Philadelphia Eagles 		436
5. Miami Dolphins		430
Dallas Cowboys		425
7. Los Angeles Rams		424

BROCKERS BRINGING IT

HURRIES ON THE UP

DL Michael Brockers recorded the Rams first sack of the 2018 campaign, bringing down Raiders QB Derek Carr for a three-yard loss. Brockers has the third-most tackles of all Rams defensive linemen and finished seventh on the team during the 2018 regular season with 54 total tackles

(33 solo).

Brockers led the Rams defensive line with 65 total tackles during the 2017 season, the fifth-most on the team. The LSU product also added eight TFL, 4.5 sacks, eight QB hits and four PDs in 2017.



DL Michael Brockers

Since entering the league as a firstround pick in 2012, Brockers has started 104-of-106 games played. Brockers was one-of-three defensive linemen during the . 2017 season to have multiple PDs in one game.

In 2016, he recorded the second-most tackles on the team by an interior defensive lineman (58). His 58 total tackles ranked eighth on the team two seasons ago. In 2016, the LSU product tallied seven quarterback pressures and four quarterback hits despite missing two games in the middle of the season.

Brockers finished the 2015 season with career highs in tackles (74) and tackles for loss (12). His tackle for loss total was tied for third among all Rams.

Brockers has posted 40 TFL, 43 QB hits, 20.0 sacks, eight PDs, forced two fumbles and recovered one fumble appearing in 107 games with 105 starts through his seventh regular season in the National Football League.



FORCING FUMBLES



Rams defenders forcing a fumble

The Los Angeles Rams forced two fumbles against the Los Angeles Chargers in the teams' Week 3 contest, the first two forced fumbles by the Rams this season. The Rams 12 forced fumbles during the 2018 season was tied for the 14th-most in the league during the 2018 season.

As a team, the Rams have forced 102 fumbles since 2012. The 102 forced fumbles is tied for the fourth-best total in the NFL during that span.

Defensive Coordinator Wade Phillips continues to build defenses predicated on forcing turnovers. The Rams

defense forced 17 fumbles during Phillips' first season as defensive coordinator in 2017. The 17 forced fumbles were tied for the most in the league a season ago with the Jacksonville Jaguars. Phillips' Broncos defensive unit forced 34 fumbles in his two seasons as coordinator, tied for the fourth-best total in those two seasons.

Team Forced Fumble Totals 2012-Present

<u>Player</u>	Forced Fumbles
Carolina Panthers	108
New England Patriots	107
Washington Redskins	104
4t. Los Angeles Rams	102
4t. Denver Broncos	102



WEDDLE WAITS FOR PICKS

S Eric Weddle has earned Pro Bowl honors in three-consecutive years all while playing for the Ravens (six career Pro Bowl honors). In 2018, Weddle helped lead the Ravens' No. 1 defense, which allowed the NFL's fewest yards (292.9) per game.

Weddle has recorded 29-career interceptions since entering the league as a second-round draft choice (No. 37 overall) by the San Diego Chargers in the 2007 NFL Draft. Weddle's 29 interceptions is tied for the 14th-most by anyone in the NFL since 2007 and ranks first amongst active safeties on a roster heading into the 2019 preseason.



The SoCal native has returned four of his 29 interceptions for touchdowns.

Active NFL Safety Leaders - Intercep	otions
Player (Team)	Interceptions
1. Eric Weddle, SD/Bal/LA	29
2. Earl Thomas, Sea/Bal	28
3. Antoine Bethea, Ind/SF/Ari/NYG	24
4t. Kurt Coleman, Phi/KC/Car/NO/Buf	21
4t. Reshad Jones, Mia	21
4t. Devin McCourty, NE	21
, ,	

Additionally, Weddle has recorded 9.5 sacks in his career, that is tied for the third-most by any active safety in the NFL. Weddle recorded 1.0 sack in each of the last three seasons.

TALKING TACKLES FOR LOSS

Rams DT Aaron Donald has used an explosive first step to make a living in opponents' backfields since entering the league in 2014. Since the start of the 2014 season, Donald leads the league in tackles for loss, tallying 97 in 78 games played.

The Pitt product finished first in the NFL with 25 tackles for loss during the 2018 regular season. Donald posted 15 TFL in 14 games during the 2017 season. The 15 TFL was tied for the ninth-most last season and the most by an interior defensive lineman. Donald recorded a then career-high 22 tackles for loss in his second season DT Aaron Donald in the NFL in 2015.



2014-Present NFL Leaders - Most Tackles for Loss

<u>Player</u>	TFL
1. Aaron Donald, LA	97
2. J.J. Watt, Hou	80
3t. Khalil Mack, Chi	78
3t. Calais Campbell, Jax	78
5t. Cameron Jordan, NO	75
5t. Michael Bennett, Phi	75

SERIOUS SACK NUMBERS





LB Clay Matthews returned to Southern California for his 11th NFL season - the region he was raised and played his college ball after spending his first 10 NFL seasons in Green Bay.

After being drafted by the Packers in the first round of the 2009 NFL Draft, Matthews went on to become the franchise's leading sack artist, amassing 83.5 sacks in his time in Green and Gold.

The former Trojan recorded at least 6.0 sacks in eight of his first 10 NFL seasons, which is tied for the third-most seasons with six-plus sacks among active players in the NFL since 2009. Additionally, Matthews has had

four seasons with at least 10.0 sacks.

Among all active players, Matthews' 83.5 sacks ranks in the topfive in sacks since 2009.

2009-Present Active NFL Leaders - Sacks

Player (Team)	Sacks Sacks
1t. Von Miller, Den	98.0
1t. Cameron Wake, Mia	98.0
3. J.J. Watt, Hou	92.0
4. Ryan Kerrigan, Was	84.5
5. Clay Matthews, GB/LA	83.5
4. Ryan Kerrigan, Was	84.5

2009-Present Active NFL Leaders 6.0-Plus Sack Seasons Player (Team) 6.0-Plus Sack Seasons

1. Calais Campbell, Ari/Jax	9
2. Cameron Wake, Mia	8
3t. Clay Matthews, GB/LA	8
3t. Carlos Dunlap, Cin	8
3t. Ryan Kerrigan, Was	8



TAKE FIVE

Keeping L.A.'s offense on the field has been an objective of the Rams defense. Out of 179 opponent drives, the Rams defense allowed only 15 of those drives to last five minutes or longer tied for the fewest in the NFL during the 2018 regular season.

Opponent 5+ Minu	ute Drives (2018)	
Player	Opp. Drives	5+ Mins.
1t. New England Patriots	187	15
1t. Los Angeles Rams	179	15
3t. San Francisco 49ers	182	16
3t. Seattle Seahawks	176	16
5. Pittsburgh Steelers	184	17

The Los Angeles Rams defense made big-time sacks in 2018. Of the team's 41.0 sacks, the Rams (7.95) ranked first in the league in average yards per sack.

BIG PLAYERS MAKING BIG SACKS

Team	Avg. Yards/Sack
1. Los Angeles Rams	7.95
New England Patriots	7.93
3. New York Jets	7.51
4. Green Bay Packers	7.32
5. Minnesotá Vikings	7.22
l .	

INTERCEPTING THE RANKS

Since 2017, the Los Angeles Rams defense ranks first in the league in interceptions (36) and total interception yards (691).

moot mitorooption rando omico zo m		
Team	Interception Yards	
1. Los Angeles Rams	691	
2. Chicago Bears	583	
Cincinnati Bengals	561	
4. Los Angeles Chargers	549	
5. Baltimore Ravens	484	

CAN'T CATCH THIS



Since Defensive Coordinator Wade Phillips took over the Rams defense in 2017, the team ranks fourth in passes defensed in the NFL with 164. In the 2018 regular season, the Rams totaled 68 passes defensed and was led by LB Cory Littleton with 13.

Most Passes Defensed Since 2017

Team	Passes Defensed
Baltimore Ravens	172
New Orleans Saints	171
3. Chicago Bears	167
4. Los Angeles Rams	164
5. Philadelphia Eagles	160

SACK IT ON BACK

The Los Angeles Rams defense posted 41.0 sacks last season. Of those 41.0 sacks, the defense pushed back teams a total of 326.0 yards and finished sixth in the NFL in defensive sack yards.

Most Defensive Sack Yards in 2018

Team	Def. Sack Yards
1. Minnesota Vikings	361.0
2t. Kansas City Chiefs	347.0
2t. Pittsburgh Steelers	347.0
4. Chicago Bears	339.0
5. Arizona Cardinals	333.0
6. Los Angeles Rams	326.0

ANYTHING BUT LITTLE(TON)



During the 2018 campaign, Rams LB Cory Littleton led the team in total tackles (125). The third-year linebacker finished tied for the 10th-most tackles among all NFL defenders.

Littleton also posted 13 passes defensed this season, which was the most by a linebacker and tied for the 13th-most by any defender in 2018.

During the season finale against the 49ers, Littleton notched two interceptions of 49ers QB Nick Mullens, returning the latter 19 yards to the end zone for his first career



Littleton also recorded at least five LB Cory Littleton tackles and one pass defensed in five of L.A.'s first six games of 2018.

In his 48 career regular season games played, Littleton has 17 passes defensed, 11 tackles for loss, seven QB hits, 5.0 sacks, four interceptions and one forced fumble.

JOHNSON KEEPING THE DEFENSE SAFE

Since S John Johnson III was drafted by the Los Angeles Rams in 2017, he has proved to be a problem for opposing offenses. The second-year pro finished the 2018 regular season with four interceptions, one forced fumble, 11 passes defensed and 118 total tackles. Johnson (22) ranks second in the NFL in most passes defensed amongst all safeties since 2017. He is also ranked fourth in total tackles with 188 amongst all safeties since his rookie season in 2017.

Most Passes Defensed by a Safety Since 2017

Player, Team	Passes Defensed
1. Kevin Byard, Ten	24
2. John Johnson III, LA	22
3. D.J. Swearinger, Ŵas/Ari	20
4. Jamal Adams, NYJ	18
5. Harrison Smith, Min	17
,	

Most Tackles by a Safety Since 2017

<u>Player, Team</u>	<u>l otal Tackles</u>
1. Jamal Adams, NYJ	197
2. Landon Collins, NYG	195
3. Reshad Jones, Mia	194
4. John Johnson III, LA	188
5. Antoine Bethea, Ari	178

PUSH 'EM BACK, ALL (THE) TIME



In 2018, DT Aaron Donald broke former Giants DE Michael Strahan's NFL record for total defensive sack yards in a single season. With Donald's 20.5 sacks, the All-Pro defensive tackle was able to move offenses back a total of 183.5 yards and led the league in defensive sack yards by a player by 61.5 yards.

Donald (183.5) ended the 2018 regular season with more defensive sack yards than two teams - the Bengals (173.0) and Raiders (80.0).

Most Defensive Sack Yards in a Single Season(All-Time)

1. Aaron Donald, 2018	183.5
2. Michael Strahan, 2001	177.5
3. Jason Taylor, 2002	162.5
4. DeMarcus Lawrence, 2017	160.0
5. Jared Allen, 2011	150.5

RAMS SPECIAL TEAMS NOTES



A LEG UP IN THE SCORING COLUMN

Against Buffalo in the Rams 2016 Week 5 contest, K Greg Zuerlein made his 100th career field goal. He now has connected on 177 field goals and 222 PATs in his seven-year NFL career.

Against the Cowboys in the 2017 Week 4 contest, Zuerlein booted the Rams to their third win of the season, accounting for 23 of the team's 35 points, connecting on 7-of-7 field goal attempts and 2-of-2 PATs. The seven made field goals established a franchise record for single-game field goals and his 23 points is the second-highest total for a Ram in a single game. Zuerlein ties Billy Cundiff



for the third-most points by a kicker in a single game in NFL history, falling three points short of Rob Bironas' 26-point effort on 10/21/07. On the season, Zuerlein was 36-of-38 on field goal attempts and 35-of-36 on PATs.

Zuerlein's 97.4 percent PAT success rate is the fourth-highest percentage in franchise history. Zuerlein is the only kicker in franchise history that has kicked PATs from the 2-yard line and the 15-yard line.

In his career, Zuerlein has scored 753 points and connected on 177-of-212 FG attempts and 222-of-228 PATs.

Zuerlein ranks third in franchise history with 753 career points, and posted a personal-best 158 points, which was the most points by anyone during the 2017 regular season.

GREG THE LEG

Rams K Greg "The Leg" Zuerlein is one of the most prolific long-distance kickers in NFL history and against the Bears in a 2018 Week 14 contest, set the franchise record for 50-plus yard field goals, connecting on his 27th from at least 50 yards. In his career, Zuerlein has hit 28-of-48 field goals from long distance.

At Minnesota (11/8/15), he broke his own team record with a 61-yard field goal. In the process, he became just the second kicker in NFL history to make two 60-yard field goals in a career, joining Sebastian Janikowski. Coincidentally, Rams Special Teams Coordinator John Fassel held the same position with the Raiders when Janikowski accomplished his feat.

Zuerlein owns five of the six longest field goals made in Rams history, and his 61-yard kick in Minnesota was the longest in the NFL during the 2015 season.

Zuerlein has been one of the best deep ball kickers in the league since he arrived in 2012. With 28 career kicks from 50 yards or more, Zuerlein is tied for the most field goals of 50 yards or more in team history.

He passed Josh Brown during the 2017 season to move into second on the Rams all-time scoring list. He has the fifth-most 50-yard field goals in the NFL since 2012. Justin Tucker has connected on a league-best 36 field goals from 50-plus since 2012.

Most FG made from 50 yards or more, Rams History

<u>Player</u>	Years	FG Made	
1t. Greg Zuerlein	2012-present	28	
2. Jeff Wilkins	1997-07	26	
3. Josh Brown	2008-11	15	
4. Tony Zendejas	1991-94	8	

SPECIAL. SPECIAL TEAMS

Rams LB Cory Littleton blocked a punt in the 2018 Week 3 contest against the Los Angeles Chargers and against the 49ers in Week 7. His four blocked punts since the start of the 2017 season are the most in the NFL and is one of four players with four blocked punts since 2000.

During the 2017 season, Littleton was the first player to block multiple punts in a single season since 2014 when Tennessee's Jurrell Casey and Buffalo's Anthony Dixon each had two blocks.

DB Blake Countess returned a blocked punt for a touchdown vs. Philadelphia (12/10/17) and against the Los Angeles Chargers (9/23/18), becoming the first player to score on a blocked punt in consecutive seasons since Ed Reed returned three blocked punts for touchdowns during the 2002 and 2003 seasons.

The Rams were one-of-five teams in the NFL to block a punt during the 2017 season and they are the only team with multiple blocked punts, marking the 12th season in which a Rams team has blocked multiple punts in a single season. They are the first team to do so in franchise history since the 2003 Rams.

The 2017 Rams were the first team to block multiple punts and return them for touchdowns since 2014 when the Philadelphia Eagles (three) and Minnesota Vikings (two) achieved the feat. On the season, L.A. blocked three punts, one PAT and one field goal.



LB Cory Littleton's blocked punt against the Chargers in Week 3 of 2018

JOHNNY BE GOOD!



In the Rams' 2018 Week 2 win over the Arizona Cardinals, P Johnny Hekker had to step in as the place kicker for the injured K Greg Zuerlein in addition to his punting duties.

Hekker made his first career field goal, a 20-yard attempt, connected on a point after try, recorded five kickoffs, two of which went for touchbacks and punted twice with a 41.0 net average.

Hekker joins Cardinals K Phil Dawson as the only active players with at least one made field goal and a touchdown pass. P Johnny Hekker



In his career, Hekker has 542 punts with a 43.4 net average and 217 punts downed inside the 20-yard line, is one-of-one on field goal attempts and PATs and has completed 12-of-20 passing attempts for 168 yards, one touchdown and a 103.8 QB rating (including playoffs). Hekker recorded his first NFL rushing attempt on a fake field goal in a Week 9 game at New Orleans. Hekker gained three yards on the play and was marked just short of the line-to-gain.

RAMS SPECIAL TEAMS NOTES



RETURN ON INVESTMENT

Despite having five different players return a punt during the 2018 regular season, the Los Angeles Rams finished 10th in the NFL in punt return average (10.2 yards/return).

WR JoJo Natson has returned 26 punts for 280 yards (10.8 yards/return) with 10 fair catches. Natson ranked seventh in the NFL amongst qualified punt returners in average return (10.8) and sixth in total punt return yards (280).

Former WR Pharoh Cooper returned two punts for 12 yards (6.0 yards/return) with one fair catch. DB Marqui Christian returned a punt deflected by LB Cory



Littleton 11 yards. WR Cooper Kupp returned one punt for four yards with three fair catches. WR Robert Woods has one fair catch on the season.

Avg.
14.1
14.1
13.8
13.2
12.5
12.0
10.8

2018 Individual Punt Return Yardage Leaders			
Team	<u>Yards</u>		
1. Tarik Cohen, Chi	411		
2. Andre Roberts, NYJ	324		
3. Desmond King II, LAC	318		
4. Cvrus Jones, NE/Bal	304		
5. Dwayne Harris, Oak	281		
6. JoJó Natson, ĹA	280		
7. Marcus Sherels, Min	276		

2018 Team Punt Return Average Leaders

Avg.
13.0
12.5
11.9
11.6
11.5
10.9
10.7
10.5
10.5
10.2



FAKE IT 'TIL YOU MAKE IT

Rams Special Teams Coordinator John Fassel has been finding ways to scheme against opponents since joining the team in 2012. Fassel has attempted 20 fake plays (18 punts, one field goal, one PAT) and has successfully converted on 12 of them - 10 fake punts, one field goal and one PAT. Since then, the Rams have a fake play success rate of 60 percent. Additionally, the special teams unit scored a touchdown in 2012 and a two-point conversion in 2014 off of fake play calls.

The Rams special teams have averaged over 15 yards per play on their 10 successful fake punts since 2012.

Fassel's Fake Play Success By Season			
<u>Season</u>	Fake Success/Attempts		
2012	3/3		
2013	0/2		
2014	3/3		
2015	1/2		
2016	$1/\overline{2}$		
2017	1/3		
2018	3/5		

JOHNNY ON THE SPOT

Johnny Hekker posted the third-best net average in NFL history with a 44.3 net average during the 2017 regular season, the second-best average of Hekker's career. Tennessee punter Brett Kern led the league in 2017 with a 44.6-yard net average.

Hekker enjoyed a record-breaking 2016 season, recording the most punts downed inside opponents' 20-yard line in NFL history. Additionally, Hekker broke his own NFL single-season net punting average record (46.0). Hekker booted a then careerlong 75-yard punt against the Carolina Panthers in the Rams' 2016 Week 9 contest, and bested himself a week later with a 78-yarder against the New York Jets.

The Oregon State product finished the 2016 season with 98 punts, a 47.8-yard gross punting average, 51 punts inside opponents 20-yard line with only one touchback. As a unit, the Rams punt coverage team limited opponents to 152 return yards on 35 attempts and limited opponents to a league-best 4.3-yard average. With the outstanding coverage unit and directional punting, Hekker posted a 46.0-yard net average on the season, the best in NFL history.

Hekker led the NFL in 2015 in net average (43.7), gross average (47.9) and punts downed inside the opponents' 20 yard-line (41). Since the NFL began tracking punts inside 20 yard-line in 1976. Hekker is the first player to lead the league in gross, net and punts placed inside the 20-yard line in the same season.

Highest Net Punting Average in a Season (Since 1976)

Player	Punts	Net Avg
1. Johnny Hekker, LA - 2016	98	46.0
2. Brett Kern, Ten - 2017	75	44.6
3. Johnny Hekker - LA - 2017	65	44.3
4t. Johnny Hekker, LA- 2013	78	44.2
4t. Sam Martin, Det - 2016	62	44.2
5. Andy Lee, SF - 2011	78	44.0

HE'S WORTH AN ARM AND A LEG



Since entering the league in 2012, Rams P Johnny Hekker has been utilized as a weapon on special teams in a variety of ways, including with his arm. To date including playoffs, Hekker has attempted 20 passes, completing 12 of them for 156 yards and a 102.1 passer rating. He has completed at least one pass in sixof-seven seasons, including the last five in a row. Hekker set a single-season high for completions (3) in his rookie year in 2012.

Johnny Hekker Career Passing (2012-present)

Player	Comp/Att.	Yards	TDs	QB Rating
Johnny Hekker	12/20	168	1	103.8

Hekker's 12 completions have gone to 11 different players and 11-of-12 have been successful first down conversions, most recently to CB Sam Shields in a clutch fake punt in the NFC Championship. The Rams punter also completed a pass for a successful two-point conversion in 2014.

Johnny Hekker Career Completions

Play (Year)	Qtr.	Down/Distance
12 yards to Sam Shields (2018)	2	4th-and-5
7 yards to Gerald Everett (2018)	2	4th-and-7
12 yards to Sam Shields (2018)	2	4th-and-3
6 yards to Pharoh Cooper (2017)	2	4th-and-7
28 yards to Josh Reynolds (2017)	4	4th-and-6
4 yards to Chase Reynolds (2016)	3	4th-and-1
20 yards to Cody Davis (2015)	3	4th-and-2
19 yards to Stedman Bailey (2014)	4	4th-and-4
18 yards to Benny Cunningham (2014)	4	4th-and-3
21 yards to Rodney McLeod (2012)	2	4th-and-4
19 yards to Lance Kendricks (2012)	4	4th-and-8
2-yard TD to Danny Amendolà (2012)	2	4th-and-2

RAMS SPECIAL TEAMS NOTES



(1)

FLIPPING FIELDS

P Johnny Hekker continues to be not only one of the most accurate punters in the NFL, but has developed into a complete special teams weapon at flipping the field.

Hekker became the first punter in the NFL to record a 75-plus yard punt in back-to-back games since Patriots' P Luke Prestridge in 1984.

The Oregon State product established a career-long 75-yard punt in the team's 2016 Week 9 contest against the Carolina Panthers, a record that stuck for a week before he booted a 78-yarder against the New York Jets in the Rams' Week 10 contest. On the season, Hekker had three punts over 75 yards.



P Johnny Hekker

There were only nine 70-plus yard punts during the 2016 NFL campaign, Hekker and Jaguars' Brad Norton each had a 78-yarder to their name. There had not been one 70-yard punt through the first three weeks of the 2017 season.

Hekker's 46.0-yard net average led the league in 2016, and ranks first in NFL history for a single season. Previously, the 16-game record was 44.2, a record Hekker himself set in 2013.

Since the NFL went to a 16-game season in 1978, the lowest opponent punt return average, with a minimum of 25 returns, is 2.6 yards, set by the Rams in 2013. The 2016 version of the Rams saw its opponents return 35 punts for just a 4.3 yards per return average.

Longest Punts Since 2012

Player, Team	Distance
1. Robert Malone, NYJ	84
2t. Jordan Berry, Pit	79
2t. Drew Butler, Pit	79
2t. Brett Kern, Ten	79
2t. Britton Colquitt, Cle	79
6t. Johnny Hekker, LA	78
6t. Brad Nortman, Jax	78



GAME-WINNING GREG

Since joining the Rams in 2012 as a sixth-round selection, K Greg Zuerlein has been clutch when it counts. The 2018 Pro Bowler has completed eight game-winning field goals for the Rams in his career and holds an average of 43.75 yards per game-deciding field goal.

Greg Zuerlein's Career Game-Winning Field Goals

Year, Week, Opponent	<u>Distance</u>
2012, Week 13, vs. San Francisco 49ers	54 yards
2013, Week 1, vs. Arizona Cardinals	48 yards
2014, Week 2, at Tampa Bay Buccaneers	38 yards
2014, Week 9, at San Francisco 49ers	39 yards
2015, Week 1, vs. Seattle Seahawks	37 yards
2016, Week 10, at New York Jets	34 yards
2018, Week 8, vs. Green Bay Packers	43 yards
2018, NFC Champ. at New Orleans Saints	57 yards

ONE 'HEK' OF A RECORD





P Johnny Hekker went on a 13-game streak without a touchback, the longest of his career. He had previously posted two separate nine-game streaks without a touchback.

In the team's 2016 Week 16 game against the San Francisco 49ers, Hekker recorded four punts inside the 20-yard line, moving him in to sole possession of the single-season record with 51 punts downed inside opponents' 20-yard line. The punts downed inside the 20 aided his 46.0 net yard average, the best in league history.

The record was previously held by Arizona punter Dave Zastudil, who

amassed 46 punts inside opponents territory during the 2012 season. Zastudil needed 112 punting attempts to reach the record and also recorded eight touchbacks. Hekker reached 51 punts inside the 20 with 98 punting attempts and only committed one touchback during the 2016 season. Hekker punted a careerhigh 98 times in 2016.

Single-Season Punts Inside the 20 Record

Player	Punts	Inside 20
1. Johnny Hekker, LA - 2016	98	51
2. Dave Zastudil, Ari - 2012	112	46
3. Dustin Colquitt, KC - 2012	83	45

SHORT CHANGED RETURN





LS Jake McQua

The Rams allowed their opponents 8.7 yards per punt return during the 2018 regular season on only 12 opponent punt returns. Hekker posted a net punting average of 43.0 yards in 2018.

Hekker and the Rams coverage units have backed opponents up deep in their own territory and limited opponents to average just 6.5 yards per punt return, which is the lowest average in the NFL since the start of the 2012 season.

The Rams special teams units have flourished since Special Teams Coordinator John Fassel took over prior to the 2012 season. During the 2017 regular season,

the Rams opponents averaged 6.1 yards per return, the ninthbest mark in the league, while P Johnny Hekker's 44.3 net yard average was the second-best total last season.

2012-Present Team Punting Leaders	Avg. Opp. Return
1. Los Angeles Rams	6.5
2. Kansas City Chiefs	7.3
3t. San Francisco 49ers	7.4
3t. Minnesota Vikings	7.4
5. New England Patriots	7.6

LOS ANGELES RAMS STATISTICS



RAMS 2018 STATS



Won 13, Lost 3 9/10 9/16 W 9/23 W 9/27 10/7 W 10/7 W 10/21 W 10/21 W 11/4 L 11/11 W 11/19 W 12/2 W 12/9 L 12/16 L 12/23 W 12/30 W	33-13 34-0 35-23 38-31 33-31 23-20 39-10 29-27 45-35 36-31 50-16 15-6 30-23 31-9 42-38	at Oakland vs. Arizona vs. Los An vs. Minnes at Seattle S at Denver E at San Fran vs. Green I at New Orle vs. Seattle vs. Kansas at Detroit Li at Chicago vs. Philade at Arizona O vs. San Fra	n Cardinal gels Chai ota Viking eahawks broncos ucisco 49e Bay Pack eans Saint Seahawk City ons Bears elphia Eag Cardinals	rgers gs rs ers s s	Rushing T.Gurley II C.Anderson M.Brown R.Woods J.Goff J.Kelly B.Cooks C.Kupp J.Davis G.Everett J.Reynolds J.Hekker S.Mannion Rams Opponents	No. 256 43 43 19 43 27 10 4 2 2 2 1 7 459 386	Yds 1,251 299 212 157 108 74 68 25 19 16 8 3 -9 2,231 1,957	Avg 4.9 7.0 4.9 8.3 2.5 6.8 6.3 9.5 8.0 4.0 3.0 -1.3 4.9 5.1	Long 36 46 19 56 16 7 17 12 19 12 10 3 3 56 51	TD 17 2 0 1 2 0 1 0 0 0 0 0 0 0 0 0 0 0 0 0 0
Total First Downs Rushing Passing Penalty 3rd Down: Made/Att 3rd Down: Made/Att 4th Down: Made/Att 4th Down: Made/Att 4th Down Pct. Possession Avg. Total Net Yards Avg. Per Game Total Plays Avg. Per Play Net Yards Rushing Avg. Per Game Total Rushes	Rams 401 134 236 31 86/191 45.0% 6/15 40.0% 30:42 6,738 421.1 1,060 6.4 2,231 139.4 459	32 10 18 36 77 37 96 29 5, 38 6. 1, 13	01 35 6 6)/188 7.2% 15 0.0% 9:18 7737 58.6 60 0 9557 22.3		Receiving R. Woods B. Cooks T. Gurley C. Kupp G. Everett J. Reynolds T. Higbee M. Brown C. Anderson J. Kelly K. Hodge N. Williams S. Shields J. Mundt Rams Opponents	No. 86 80 59 40 33 29 24 5 4 2 2 1 1 368 347	Yds 1,219 1,204 580 566 320 402 292 52 17 27 17 17 12 5 4,730 4,106	Avg 14.2 15.1 9.8 14.2 9.7 13.9 12.2 10.4 4.3 13.5 8.5 12.0 5.0 12.9 11.8	Long 39t 57 56 70t 40t 33 36 18t 13 18 14 11 12 5 70t 73t	TD 6 5 4 6 3 5 2 1 0 0 0 0 0 32 31
Net Yards Passing Avg. Per Game Sacked/Yards Lost Gross Yards Attempts/Completions Completion Pct. Had Intercepted Punts/Average Net Punting Avg. Penalties/Yards Fumbles/Ball Lost Touchdowns Rushing Passing Returns	4,507 281.7 33/223 4,730 568/36 64.8% 12 43/46.3 43.0 96/878 17/7 60 23 32 5	25 4, 8 55 18 66 38	6/44.1 3.6 9/852 1/12 1			No. 4 3 3 2 1 1 1 1 1 1 18 12 No Yds		Avg 11.5 35.7 16.0 3.5 30.0 25.0 22.0 5.0 0.0 16.1 6.1	Long 35 50t 22 7 30 25t 22 5 0 50t 26 In L 21 6	TD 0 1 1 1 0 0 0 0 0 3 0 0 g B
Rams 1	Q1 Q2 05 174 34 112	Q3 Q4 131 117 106 82	OT 0 0	Pts 527 384	Rams 4	1,992 13 1,992 66 2,912	46.3 43	3.0 2 3.0 2 3.6 3	21 6 21 6 26 6	8 0
Scoring TD Ru T.Gurley I 21 17 G.Zuerlein 0 0 R.Woods 7 1 B.Cooks 6 1 C.Kupp 6 0 J.Reynolds 5 0 G.Everett 3 0	Pa Rt 4 0 0 0 0 0 0 0 0 0 0 0 0 0	PAT FG 0/0 0/0 35/36 27/31 0/0 0/0 0/0 0/0 0/0 0/0 0/0 0/0 0/0 0/0 0/0 0/0	2Pt 3 0 0 0 0	Pts 132 116 42 36 36 30 20	Punt Returns J.Natson P.Cooper M.Christian C.Kupp R.Woods Rams Opponents	Ret 26 2 1 1 0 30 12	FC Yds 10 280 1 12 0 11 3 4 1 0 15 307 7 104	Avg 10.8 6.0 11.0 4.0 0 10.2 8.7	Long 60 12 11 4 0 60 22	TD 0 0 0 0 0 0
C.Santos 0 0 S.Ficken 0 0 S.Ebukam 2 0 J.Goff 2 2 T.Higbee 2 0 C.Anderson 2 2 M.Brown 1 0 C.Littleton 1 0 B.Countess 1 0	0 2 0 0 2 0 0 0 1 0 0 1	5/6 5/6 10/10 1/3 0/0 0/0 0/0 0/0 0/0 0/0 0/0 0/0 0/0 0/0 0/0 0/0 0/0 0/0 0/0 0/0	0 0 0 0 0 1 0	20 13 12 12 12 12 12 8 8	Kickoff Return B.Countess P.Cooper J.Natson M.Longacre R.Woods Rams Opponents	No. 17 13 6 2 1 39 29	Yds 419 277 108 30 0 834 652	Avg 24.6 21.3 18.0 15.0 0.0 21.4 22.5	Long 40 28 24 16 0 40 42	TD 0 0 0 0 0
M.Peters 1 0 J.Hekker 0 0 M.Barron 0 0 Rams 60 23 Opponents 44 12 2-Pt. Conversions: Ram	0 1 0 0 0 0 32 5 31 1	0/0 0/0 1/1 1/1 0/0 0/0 51/53 34/41 39/42 25/28	3 2	6 4 2 527 384	Field Goals G.Zuerlein C.Santos S.Ficken J.Hekker Rams Opponents	1-19 0/0 1/1 0/0 0/0 1/1 0/0	20-29 9/9 2/2 0/1 1/1 11/12 7/7	30-39 10/10 2/2 1/1 0/0 13/13 8/9	40-49 4/6 0/1 0/1 0/0 4/8 4/4	50+ 4/6 0/0 0/0 0/0 3/5 5/7
Sacks: A.Donald 20.5, I 3.0, D.Fowler 2.0, J.Fran E.Westbrooks 1.0, M.Br Team: 41.0, Opponents	nklin 2.0, L.J ockers 1.0, I	loyner 1.0, M.I	Barron 1.0	n),	Fumbles Lost: Opponent Fum J.Franklin 1, T.Y. Total: 12	ble Recover	ies: N.Suh 2.	A.Donald 2.	S.Ebukan	n 2, wler 1
Passing J.Goff S.Mannion J.Hekker Rams Opponent	Att 561 3 4 568	Cmp Yds 364 4,688 2 23 2 19 368 4,730 347 4,106	Cmp% 64.9% 66.7% 50.0% 64.8% 65.1%	Yds/Att 8.4 7.7 4.8 8.3 7.7	TD TD% Int 32 5.7% 12 0 0.0% 0 0 0.0% 0 32 5.6% 12 31 5.8% 18	2.1% 0.0% 0.0% 2.1%	Long Sack 70t 33/22 18 0/0 12 0/0 70t 33/22 73t 41/32	89 63 23 100	.1).6 3.5	

RAMS 2018 POSTSEASON STATS



1/20/19	W 30-22 W 26-23 L 13-3 Rams 63 24	vs. Dallas Cowboys at New Orleans vs. New England Opponent 60 17	Rushi C.And T.Gurle J.Reyr J.Goff R.Woc B.Cool Rams	erson 46 ey II 30 olds 2 9	Yds 189 160 25 22 11 5	Avg 4.1 5.3 12.5 2.4 2.8 5.0 4.5	Long TD 15 2 35t 2 16 0 11 0 9 0 5 0 35t 4
Passing	36	35	Oppor		252	3.4	26 3
Penalty 3rd Down: Made/Ati 3rd Down Pct. 4th Down: Made/Ati 4th Down Pct. Possession Avg. Total Net Yards Avg. Per Game Total Plays Avg. Per Play Net Yards Rushing Avg. Per Game	35.0% t 3/3 100.00 31:19 1,097 365.7 204 5.4	8 10/36 27.8% 3/5 60.0% 28:41 1,005 335.0 187 5.4 252 84.0	Receiv B.Cool R.Woo J.Reyr T.Higb T.Gurld C.And G.Eve S.Shie Rams	xs 19 ds 17 lolds 8 ee 6 ey II 4 erson 3 rett 2 lds 1	Yds 292 172 121 55 5 17 50 12 495 515	Avg 15.4 10.1 15.1 9.2 1.3 5.7 25.0 12.0 12.1	Long TD 36 0 18 0 33 0 19 1 7 0 9 0 39 0 12 0 39 1 44 3
Total Rushes Net Yards Passing Avg. Per Game Sacked/Yards Lost Gross Yards Attempts/Completio	, 228.3 5/39 724	75 753 251.0 4/24 777 108/67 62.0%	• • •	eptions No. ston 1 son 1 2	Yds 0 0 0 1	Avg 0.0 0.0 0.0 0.5	Long TD 0 0 0 0 0 0 1 0
Completion Pct. Had Intercepted Punts/Average Net Punting Avg.	2 14/44. 44.8	2	Puntir J.Hekk Rams		9 44.9	Net TB 44.8 0 44.8 0	In Lg B 6 65 0 6 65 0
Penalties/Yards Fumbles/Ball Lost	20/170		Oppor			39.2 0	5 53 0
Touchdowns Rushing Passing Returns	5 4 1 0	6 3 3 0	J.Nats S.Shie Rams	lds 1 4	FC Yd 2 24 0 17 2 29 2 0		Long TD 13 0 17 0 17 0 0 0
Score By Periods Rams Opponents	Q1 Q2 3 27 20 3	Q3 Q4 OT 13 13 3 15 20 0	58 J.Nats	f Returns No.	Yds 44 44	Avg 22.0 22.0	Long TD 27 0
Scoring TD	Ru Pa Rt	PAT FG 2Pt	Rams Pts Oppor		217	27.1	27 0 38 0
G.Zuerlein 0 C.Anderson 2 T.Gurley 2 T.Higbee 1 Rams 5 Opponents 6	0 0 0 2 0 0 2 0 0 0 1 0 4 1 0 3 3 0	5/5 8/10 0 0/0 0/0 0 0/0 0/0 0 0/0 0/0 0 5/5 8/10 0 5/5 5/6 1	29 12 Field 0 12 G.Zue 6 Rams 59 Oppor	lein 0/0 0/0	20-29 3/3 3/3 1/1	30-39 1/1 1/1 2/2	40-49 50+ 2/3 2/3 2/3 2/3 2/3 0/0

2-Pt. Conversions: Rams 0/0, Opponents: 1/1 Sacks: D.Fowler 1.5, N.Suh 1.5, J.Franklin 1.0 Rams: 4.0, Opponents: 5.0

Fumbles Lost: Opponent Fumble Recoveries:

Passing	Att	Cmp	Yds	Cmp%	Yds/Att	TD	TD%	Int	Int%	Long	Sack /Lost	Rating
J.Goff	106	59	712	55.7%	6.7	1	0.9%	2	1.9%	39	5/39	71.7
J.Hekker	1	1	12	100.0%	12.0	0	0.0%	0	0.0%	12	0/0	116.7
Rams	107	60	724	56.1%	6.8	1	0.9%	2	1.9%	39	5/39	72.3
Opponents	108	67	777	62.0%	7.2	3	2.8%	2	1.9%	44	4/24	85.3

RAMS REGULAR SEASON 2018 DEFENSIVE STATS



Player	Total	Solo	Assisted	Sacks	Sack Yds	FF	PD	Safeties	QBH	TFL
Cory Littleton	125	90	35	4.0	43.0	0	13	1	4	9
John Johnson III	118	81	37	0.0	0.0	1	11	0	2	3
Lamarcus Joyner	78	58	20	1.0	11.0	0	3	0	1	3
Mark Barron	60	43	17	1.0	10.0	1	1	1	1	3
Aaron Donald	59	41	18	20.5	183.5	4	1	0	41	25
Ndamukong Suh	59	36	23	4.5	25.5	0	4	0	19	4
Michael Brockers	54	33	21	1.0	3.0	0	0	0	4	4
Marcus Peters	43	33	10	0.0	0.0	0	8	0	1	0
Samson Ebukam	39	24	15	3.0	11.0	3	1	0	6	6
Nickell Robey-Coleman	35	24	11	0.0	0.0	0	4	0	0	3
Troy Hill	34	29	5	0.0	0.0	0	5	0	0	1
Marqui Christian	33	26	7	0.0	0.0	0	1	0	1	0
Ramik Wilson	31	22	9	0.0	0.0	1	2	0	0	3
Aqib Talib	23	18	5	0.0	0.0	1	5	0	0	0
Dante Fowler Jr.	21	15	6	2.0	18.0	1	1	0	5	4
Sam Shields	19	16	3	0.0	0.0	0	4	0	0	1
Matt Longacre	17	8	9	1.0	0.0	0	0	0	6	0
John Franklin-Myers	10	6	4	2.0	14.0	1	0	0	6	1
Bryce Hager	10	6	4	0.0	0.0	0	1	0	0	0
Ethan Westbrooks	8	5	3	1.0	7.0	0	1	0	2	1
Blake Countess	4	2	2	0.0	0.0	0	2	0	0	0
Dominique Easley	4	4	0	0.0	0.0	0	0	0	0	0
Justin Lawler	4	3	1	0.0	0.0	0	0	0	0	1
KhaDarel Hodge	1	1	0	0.0	0.0	0	0	0	0	0
Isaiah Johnson	0	0	0	0.0	0.0	0	0	0	11	0
Total	889	624	265	41.0	326.0	13	68	2	100	72
Opponent	922	685	237	33.0	223.0	11	64	1	72	70

2018 REGULAR SEASON SPECIAL TEAMS TACKLES



Player	Total	Solo	Assisted
Blake Countess	5	5	0
Ramik Wilson	4	4	0
Bryce Hager	4	4	0
Micah Kiser	4	2	2
Justin Davis	3	3	0
KhaDarel Hodge	3	3	1
Marqui Christian	3	2	1
Sam Shields	3	2	1
Jake McQuaide	2	1	1
Malcolm Brown	2	2	0
Nickell Robey-Coleman	2	1	1
Isaiah Johnson	1	1	0
Sam Ficken	1	1	0
Samson Ebukam	1	1	0
Josh Reynolds	1	1	0
John Johnson III	1	1	0
Dominique Hatfield	1	0	1
Justin Lawler	1	0	1
Johnny Hekker	1	1	0
Greg Zuerlein	1	1	0
Justin Lawler	1	1	0
JoJo Natson	1	1	0

RAMS 2018 POSTSEASON DEFENSIVE STATS

NO.

Player	Total	Solo	Assisted	Sacks	Sack Yds	FF	PD	Safeties	QBH	TFL
Cory Littleton	29	22	7	0.0	0.0	0	3	0	0	1
Mark Barron	22	14	8	0.0	0.0	0	1	0	0	0
John Johnson III	18	12	6	0.0	0.0	0	1	0	0	0
Lamarcus Joyner	15	10	5	0.0	0.0	0	0	0	0	0
Michael Brockers	13	7	6	0.0	0.0	0	1	0	0	0
Aqib Talib	13	11	2	0.0	0.0	1	0	0	1	0
Dante Fowler Jr.	12	8	4	1.5	8.5	0	0	0	3	4
Marcus Peters	11	8	3	0.0	0.0	0	2	0	0	1
Ndamukong Suh	10	6	4	1.5	6.5	0	0	0	5	2
Aaron Donald	9	5	4	0.0	0.0	0	0	0	4	3
Samson Ebukam	8	7	1	0.0	0.0	1	1	0	0	1
Nickell Robey-Coleman	5	4	1	0.0	0.0	0	3	0	0	0
John Franklin-Myers	3	2	1	1.0	9.0	1	0	0	1	0
Bryce Hager	1	1	0	0.0	0.0	0	0	0	0	0
Total	103	74	29	3.0	15.0	2	7	0	10	10
Opponent	140	94	46	1.0	8.0	0	5	0	7	8

2018 POSTSEASON SPECIAL TEAMS TACKLES



Player	Total	Solo	Assisted
Bryce Hager	3	1	2
Micah Kiser	2	2	0
Troy Hill	1	1	0
John Kelly	1	1	0
KhaDarel Hodge	1	1	0
Samson Ebukam	1	1	0
Johnny Mundt	1	1	0
Greg Žuerlein	1	1	0

LOS ANGELES RAMS ROSTER



LOS ANGELES RAMS PRONUNCIATION



15	Alex BACHMAN	BOCK-man
66	Austin BLYTHE	. BLY-th
41	MARQUI Christian	. MAR-key
93	MARQUISE Copeland	mar-KEES
27	DONT'E DEAYON	. DAWN-tae/dee-ON
64	JAMIL DEMBY	. JAH-meal/Dem-BEE
50	Samson EBUKAM	ay-BOO-kahm
39	Jake GERVASE	. JIR-voss
30	Todd GURLEY II	
79	Rob HAVENSTEIN	. HAY-vin-stine
11	KHADAREL Hodge	
48	TRAVIN Howard	
63	VITAS HRYNKIEWICZ	. VEE-tas/Ha-rank-AH-witz
61	Jeremiah KOLONE	. Ka-low-knee
44	Jake McQUAIDE	
45	OGBONNIA OKORONKWO	
87	Austin PROEHL	. PROLE
47	RAMON Richards	ruh-moan
23	NICKELL ROBEY-Coleman	
21	AQIB TALIB	
14	NSIMBA Webster	. Simba (silent N)
49	TREVON Young	TRAH-von
4	Greg ZUERLEIN	. ZURR-line

LOS ANGELES RAMS UNOFFICIAL DEPTH CHART



Unofficial Depth Chart as of 8/5/19

OFFENSE

Underlined denotes rookies

WR	18 Cooper Kupp	83 Josh Reynolds	88 Michael Thomas	3 Jalen Greene		
TE	89 Tyler Higbee	81 Gerald Everett	82 Johnny Mundt	86 Kendall Blanton	84 Romello Brooker	48 Keenen Brown
LT	77 Andrew Whitworth	73 <u>David Edwards</u>				
LG	70 Joseph Noteboom	64 Jamil Demby	68 Matt Kaskey	60 Brandon Hitner		
С	55 Brian Allen	72 Aaron Neary	63 Vitas Hrynkiewicz			
RG	66 Austin Blythe	61 Jeremiah Kolone	67 Chandler Brewer			
RT	79 Rob Havenstein	71 Bobby Evans				
WR	12 Brandin Cooks	19 JoJo Natson	87 Austin Proehl	10 Johnathan Llyod		
WR	17 Robert Woods	11 KhaDarel Hodge	14 Nsimba Webster	15 Alex Bachman		
QB	16 Jared Goff	5 Blake Bortles	8 Brandon Allen	9 John Wolford		
НВ	30 Todd Gurley II	34 Malcolm Brown	42 John Kelly	33 Justin Davis	27 Darrell Henderson Jr,	37 Matt Colburn
DEL	ENSE					
DEI	LNSE					
DE	90 Michael Brockers	94 John Franklin-Myers	97 Morgan Fox	93 Marquise Copeland		
		94 John Franklin-Myers 91 <u>Greg Gaines</u>	97 Morgan Fox	93 <u>Marquise Copeland</u>		
DE	90 Michael Brockers	,	97 Morgan Fox 65 Boogle Roberts	93 Marquise Copeland 62 Bryant Jones		
DE NT DT	90 Michael Brockers 69 Sebastian Joseph-Day	91 Greg Gaines	G			
DE NT DT WILL	90 Michael Brockers 69 Sebastian Joseph-Day 99 Aaron Donald	91 <u>Greg Gaines</u> 92 Tanzel Smart	65 <u>Boogie Roberts</u>	62 <u>Bryant Jones</u>	57 <u>Natrez Patrick</u>	
DE NT DT WILL	90 Michael Brockers 69 Sebastian Joseph-Day 99 Aaron Donald . 56 Dante Fowler Jr.	91 <u>Greg Gaines</u> 92 Tanzel Smart 50 Samson Ebukam	65 <u>Boogie Roberts</u> 45 Ogbonnia Okoronkwo	62 <u>Bryant Jones</u> 42 Josh Carraway	57 <u>Natrez Patrick</u>	
DE NT DT WILL	90 Michael Brockers 69 Sebastian Joseph-Day 99 Aaron Donald 56 Dante Fowler Jr. 52 Clay Matthews	91 <u>Greq Gaines</u> 92 Tanzel Smart 50 Samson Ebukam 53 Justin Lawler	65 <u>Boogie Roberts</u> 45 Ogbonnia Okoronkwo 49 Trevon Young	62 <u>Bryant Jones</u> 42 Josh Carraway 96 <u>Landis Durham</u>	57 <u>Natrez Patrick</u>	
DE NT DT WILL OLB	90 Michael Brockers 69 Sebastian Joseph-Day 99 Aaron Donald . 56 Dante Fowler Jr. 52 Clay Matthews 58 Cory Littleton 59 Micah Kiser	91 Greg Gaines 92 Tanzel Smart 50 Samson Ebukam 53 Justin Lawler 48 Travin Howard	65 <u>Boogie Roberts</u> 45 Ogbonnia Okoronkwo 49 Trevon Young 51 <u>Dakota Allen</u>	62 <u>Bryant Jones</u> 42 Josh Carraway 96 <u>Landis Durham</u>	57 <u>Natrez Patrick</u> 27 Dont'e Deayon	
DE NT DT WILL OLB ILB ILB	90 Michael Brockers 69 Sebastian Joseph-Day 99 Aaron Donald . 56 Dante Fowler Jr. 52 Clay Matthews 58 Cory Littleton 59 Micah Kiser	91 Greg Gaines 92 Tanzel Smart 50 Samson Ebukam 53 Justin Lawler 48 Travin Howard 54 Bryce Hager	65 <u>Boogie Roberts</u> 45 Ogbonnia Okoronkwo 49 Trevon Young 51 <u>Dakota Allen</u> 95 <u>Troy Reeder</u>	62 <u>Bryant Jones</u> 42 Josh Carraway 96 <u>Landis Durham</u> 55 <u>Ketner Kupp</u>		
DE NT DT WILL OLB ILB ILB	90 Michael Brockers 69 Sebastian Joseph-Day 99 Aaron Donald 56 Dante Fowler Jr. 52 Clay Matthews 58 Cory Littleton 59 Micah Kiser 22 Marcus Peters	91 Greq Gaines 92 Tanzel Smart 50 Samson Ebukam 53 Justin Lawler 48 Travin Howard 54 Bryce Hager 23 Nickell Robey-Coleman	65 Boogie Roberts 45 Ogbonnia Okoronkwo 49 Trevon Young 51 Dakota Allen 95 Troy Reeder 31 Darious Williams	62 <u>Bryant Jones</u> 42 Josh Carraway 96 <u>Landis Durham</u> 55 <u>Ketner Kupp</u> 36 Dominique Hatfield	27 Dont'e Deayon	
DE NT DT WILL OLB ILB ILB LCB	90 Michael Brockers 69 Sebastian Joseph-Day 99 Aaron Donald . 56 Dante Fowler Jr. 52 Clay Matthews 58 Cory Littleton 59 Micah Kiser 22 Marcus Peters 21 Aqib Talib	91 Greq Gaines 92 Tanzel Smart 50 Samson Ebukam 53 Justin Lawler 48 Travin Howard 54 Bryce Hager 23 Nickell Robey-Coleman 20 Troy Hill	65 Boogie Roberts 45 Ogbonnia Okoronkwo 49 Trevon Young 51 Dakota Allen 95 Troy Reeder 31 Darious Williams 25 Kevin Peterson	62 Bryant Jones 42 Josh Carraway 96 Landis Durham 55 Ketner Kupp 36 Dominique Hatfield 41 David Long Jr.	27 Dont'e Deayon	

- 6 Johnny Hekker
- Κ 4 Greg Zuerlein
- 6 Johnny Hekker
- LS 44 Jake McQuaide
- PR 19 JoJo Natson
- KR 19 JoJo Natson

LOS ANGELES RAMS ALPHABETICAL ROSTER



NO.	PLAYER	POS	HT	WT	DOB	AGE	EXP	COLLEGE	H.S. HOMETOWN	ACQUIRED
8	Allen, Brandon	QB	6-2	209	9/5/1992	26	1	Arkansas	Fayetteville, Ark.	FA-'17
									-	
55B	Allen, Brian	С	6-2	303	10/11/1995	23	2	Michigan State	Hinsdale, III.	D4A-'18
51	Allen, Dakota	LB	6-1	232	11/2/1995	23	R	Texas Tech	Humble, Texas	D7B-'19
15	Bachman, Alex	WR	6-0	190	5/29/1996	23	R	Wake Forest	Westlake Village, Calif.	FA-'19
86	Blanton, Kendall	TE	6-6	262	11/10/1995	23	R	Missouri	Blue Springs, Mo.	FA-'19
66		OL	6-3	298		27	4	lowa	Williamsburg, Iowa	W(IND)-'17
	Blythe, Austin				6/16/1992					` '
5	Bortles, Blake	QB	6-5	236	4/28/1992	27	6	Central Florida	Oviedo, Fla.	FA-'19
67	Brewer, Chandler	G	6-6	320	6/12/1997	22	R	Middle Tennessee State	Florence, Ala.	FA-'19
90	Brockers, Michael	DL	6-5	305	12/21/1990	28	8	LSU	Houston, Texas	D1-'12
84	Brooker, Romello	TE	6-5	253	12/11/1995	23	R	Houston	Houston, Texas	FA-'19
48B	Brown, Keenen	TE	6-3	250	12/22/1995	23	R	Texas State	Houston, Texas	FA-'19
34	Brown, Malcolm	RB	5-11	222	5/15/1993	26	4	Texas	Cibolo, Texas	FA-'15
42w	Carraway, Josh	LB	6-3	242	4/13/1994	25	1	Texas Christian	Flower Mound, Texas	FA-'19
26	Christian, Marqui	S	5-11	207	10/27/1994	24	4	Midwestern State	Spring, Texas	W(AZ) - '16
37	Colburn, Matt	RB	5-10	200	7/27/1997	22	R	Wake Forest	Irmo, S.C.	FA-'19
12	Cooks, Brandin	WR	5-10	183	9/25/1993	25	6	Oregon State	Stockton, Calif.	T(NE) - '18
93	Copeland, Marquise	DT	6-2	287	5/9/1997	22	R	Cincinnati	Cleveland, Ohio	FA-'19
33	Davis, Justin	RB	6-1	199	11/11/1995	23	3	Southern California	Stockton, Calif.	FA-'17
	Deayon, Dont'e	DB	5-9	159	1/28/1994	25	3	Boise State	Rialto, Calif.	FA-'18
	•									
64	Demby, Jamil	OL	6-5	321	6/20/1996	23	1	Maine	Vineland, N.J.	D6B-'18
99	Donald, Aaron	DT	6-1	280	5/23/1991	28	6	Pittsburgh	Pittsburgh, Pa.	D1B-'14
96	Durham, Landis	OLB	6-3	255	8/31/1997	21	R	Texas A&M	Plano, Texas	FA-'19
50	Ebukam, Samson	OLB	6-3	245	5/9/1995	24	3	Eastern Washington	Portland, Ore.	D4B-'17
73	Edwards, David	Т	6-6	308	3/20/1997	22	R	Wisconsin	Downers Grove, III.	D5-'19
71		Ť	6-4	312		22	R	Oklahoma	·	D3C-'19
	Evans, Bobby				3/24/1997				Allen, Texas	
81	Everett, Gerald	TE	6-3	240	6/25/1994	25	3	South Alabama	Decatur, Ga.	D2-'17
56	Fowler Jr., Dante	OLB	6-3	255	8/3/1994	25	5	Florida	St. Petersburg, Fla.	T(JAX)-'18
97	Fox, Morgan	DE	6-3	275	9/12/1994	24	3	Colorado State Pueblo	Colorado Springs, Colo	FA-'16
94	Franklin-Myers, John	DL	6-4	288	9/26/1996	22	2	Stephen F. Austin	Greenville, Texas	D4B-'18
91	Gaines, Greg	DT	6-1	312	5/6/1996	23	R	Washington	La Habra, Calif.	D4-'19
39	Gervase, Jake	S	6-1	212	9/18/1995	23	R	lowa	Davenport, Iowa	FA-'19
16	Goff, Jared	QB	6-4	222	10/14/1994	24	4	California	Novato, Calif.	D1-'16
3	Greene, Jalen	WR	6-2	205	6/13/1996	23	R	Utah State	Inglewood, Calif.	FA-'19
30	Gurley II, Todd	RB	6-1	224	8/3/1994	25	5	Georgia	Tarboro, N.C.	D1-'15
54	Hager, Bryce	LB	6-1	237	5/4/1992	26	5	Baylor	Austin, Texas	D7A-'15
36	Hatfield, Dominique	CB	5-10	178	12/13/1994	24	3	Utah	Los Angeles, Calif.	FA-'17
79	Havenstein, Rob	T	6-8	330	5/13/1992	27	5	Wisconsin	Mount Airy, Md.	D2-'15
6	Hekker, Johnny	Р	6-5	241	2/8/1990	29	8	Oregon State	Bothell, Wash.	FA-'12
27B	Henderson Jr., Darrell	RB	5-8	208	8/19/1997	21	R	Memphis	Batesville, Miss.	D3A-'19
89	Higbee, Tyler	TE	6-6	255	1/1/1993	26	4	Western Kentucky	Clearwater, Fla.	D4A-'16
20	Hill, Troy	CB	5-11	183	8/29/1991	27	5	Oregon	Youngstown, Ohio	W(NE) - '15
60	Hitner, Brandon	G	6-6	305	5/15/1995	24	R	Villanova	Glen Mills, Pa.	FA-'19
11	Hodge, KhaDarel	WR	6-2	205	1/3/1995	24	2	Prairie View A&M	D'Lo, Miss.	FA-'18
48W	Howard, Travin	LB	6-1	219	5/10/1996	23	1	Texas Christian	Longview, Texas	D7A-'18
63	Hrynkiewicz, Vitas	С	6-4	300	10/27/1995	23	R	Youngstown State	Somerset, N.J.	FA-'19
43	Johnson III, John	S	6-0	209	12/19/1995	23	3	Boston College	West Hyattsville, Md.	D3B-'17
62	Jones, Bryant	DL	6-1	304	4/15/1997	22	R	Miss. Valley State	Riverside, Calif.	FA-'19
69	Joseph-Day, Sebastian	DT	6-4	310		24	1	Rutgers		D6C-'18
					3/21/1995				Stroudsburg, Pa.	
68	Kaskey, Matt	OL	6-7	325	3/17/1997	22	R	Dartmouth	Winnetka, III.	FA-'19
42B	Kelly, John	RB	5-10	205	10/4/1996	22	2	Tennessee	Detroit, Mich.	D6A-'18
59	Kiser, Micah	LB	6-0	244	1/25/1995	24	2	Virginia	Baltimore, Md.	D5A-'18
61	Kolone, Jeremiah	OL	6-3	316	10/23/1994	24	1	San Jose State	Fallbrook, Calif.	FA-'19
18	Kupp, Cooper	WR	6-2	208	6/15/1993	26	3	Eastern Washington	Yakima, Wash.	D3A-'17
	Kupp, Ketner	LB	6-0	225	11/15/1996	22	R	Eastern Washington	Yakima, Wash.	FA-'19
									-	
53	Lawler, Justin	DL	6-4	265	12/23/1994	24	2	SMU	Pottsboro, Texas	D7B-'18
58	Littleton, Cory	LB	6-3	228	11/18/1993	25	4	Washington	Spring Valley, Calif.	FA-'16
10	Lloyd, Johnathan	WR	6-0	190	12/4/1995	23	R	Duke	Graham, N.C.	FA-'19
41	Long Jr., David	CB	5-11	196	2/6/1998	21	R	Michigan	Los Angeles, Calif.	D3B-'19
52	Matthews, Clay	LB	6-3	255	5/14/1986	33	11	Southern California	Agoura Hills, Calif.	FA-'19
44	McQuaide, Jake	LS	6-2	235	12/7/1987	31	9	Ohio State	Cincinnati, Ohio	FA-'11
82	Mundt, Johnny	TE	6-4	233	11/23/1994	24	2		Modesto, Calif.	FA-'17
								Oregon		
19	Natson, JoJo	WR	5-7	153	2/1/1994	25	3	Akron	Fort Lauderdale, Fla.	FA-'18
72		C/G	6-4	299	11/15/1992	26	1	Eastern Washington	Richland, Wash.	W(PHI)-'17
70	Noteboom, Joe	Т	6-5	321	6/19/1995	24	2	Texas Christian	Plano, Texas	D3-'18
45	Okoronkwo, Ogbonnia	OLB	6-2	253	4/24/1995	24	1	Oklahoma	Houston, Texas	D5B-'18
38	Parker, Steven	DB	6-1	210	12/14/1995	23	1	Oklahoma	Tulsa, Okla.	FA-'18
57	Patrick, Natrez	LB	6-3	242	7/9/1997	22	R	Georgia	Atlanta, Ga.	FA-'19
22	Peters, Marcus	CB	6-0	195	1/9/1993	26	5	Washington	Oakland, Calif.	T(KC)-'18
		CB			3/22/1994			Oklahoma State	Muskogee, Okla.	
25	Peterson, Kevin		5-11	185		25	2			FA-'16
87	Proehl, Austin	WR	5-10	175	10/11/1995	23	1	North Carolina	Charlotte, N.C.	FA-'18
24	Rapp, Taylor	S	6-0	208	12/22/1997	21	R	Washington	Bellingham, Wash.	D2-'19
95	Reeder, Troy	LB	6-3	245	9/13/1994	24	R	Delaware	Hockessin, Del.	FA-'19
83	Reynolds, Josh	WR	6-3	196	2/16/1995	24	3	Texas A&M	San Antonio, Texas	D4A-'17
47	Richards, Ramon	CB	5-11	188	11/29/1995	23	1	Oklahoma State	San Antonio, Texas	FA-'18
		DT					R			
65	Roberts, Boogie		6-2	289	1/19/1996	23		San Jose State	Los Angeles, Calif.	FA-'19
23	Robey-Coleman, Nickell	CB	5-8	180	1/17/1992	27	7	Southern California	Frostproof, Fla.	FA-'17
46	Scott, Nick	S	5-11	201	5/17/1995	24	R	Penn State	Fairfax, Va.	D7A-'19
92	Smart, Tanzel	DT	6-1	295	11/6/1994	24	2	Tulane	Baton Rouge, La.	D6A-'17
21	Talib, Aqib	CB	6-1	209	2/13/1986	33	12	Kansas	Richardson, Texas	T(DEN)-'18
88	Thomas, Michael	WR	6-1	189	8/16/1994	24	3	Southern Mississippi	Chicago, III.	D6C-'16
14	Webster, Nsimba	WR	5-10	180	1/27/1996	23	R	Eastern Washington	Antioch, Calif	FA-'19
32		S	5-11	195	1/4/1985	34	13	Utah	Rancho Cucamonga, Calif.	FA-'19
77	Whitworth, Andrew	T	6-7	330	12/12/1981	37	14	LSU	Monroe, La.	FA-'17
31	Williams, Darious	DB	5-9	187	3/15/1993	26	2	Alabama-Birmingham	Jacksonville, Fla.	W(BAL)-'18
9	Wolford, John	QB	6-1	200	10/16/1995	23	1	Wake Forest	Jacksonville, Fla.	FA-'19
17	Woods, Robert	WR	6-0	195	4/10/1992	27	7	Southern California	Gardena, Calif.	FA-'17
49	Young, Trevon	OLB	6-4	259	4/1/1995	24	1	Louisville	Des Moines, Iowa	D6D-'18
49	Zuerlein, Greg	K	6-0	191	12/27/1987	31	8	Missouri Western	Lincoln, Neb.	D6-112
4	Zuenem, Grey	IV.	0-0	191	12/2//190/	31	0	wissoull Westell	Eniconi, Neb.	
										Active Roster: 88

LOS ANGELES RAMS NUMERICAL ROSTER



3	Jalen Greene	WR	6-2	205	6/13/1996	23	R	Utah State	Inglewood, Calif.	FA-'19
4	Greg Zuerlein	K	6-0	191	12/27/1987	31	8	Missouri Western	Lincoln, Neb.	D6-'12
5	Blake Bortles	QB	6-5	236		27	6	Central Florida	•	FA-'19
					4/28/1992				Oviedo, Fla.	
6	Johnny Hekker	Р	6-5	241	2/8/1990	29	8	Oregon State	Bothell, Wash.	FA-'12
8	Brandon Allen	QB	6-2	209	9/5/1992	26	1	Arkansas	Fayetteville, Ark.	FA-'17
9	John Wolford	QB	6-1	200	10/16/1995	23	1	Wake Forest	Jacksonville, Fla.	FA-'19
10	Johnathan Lloyd	WR	6-0	190	12/4/1995	23	R	Duke	Graham, N.C.	FA-'19
	•									
11	KhaDarel Hodge	WR	6-2	205	1/3/1995	24	2	Prairie View A&M	D'Lo, Miss.	FA-'18
12	Brandin Cooks	WR	5-10	183	9/25/1993	25	6	Oregon State	Stockton, Calif.	T(NE) - '18
14	Nsimba Webster	WR	5-10	180	1/27/1996	23	R	Eastern Washington	Antioch, Calif	FA-'19
	Alex Bachman	WR	6-0	190		23	R	Wake Forest		FA-'19
15					5/29/1996				Westlake Village, Calif.	
16	Jared Goff	QB	6-4	222	10/14/1994	24	4	California	Novato, Calif.	D1-'16
17	Robert Woods	WR	6-0	195	4/10/1992	27	7	Southern California	Gardena, Calif	FA-'17
			6-2		6/15/1993	26				
18	Cooper Kupp	WR		208			3	Eastern Washington	Yakima, Wash.	D3A-'17
19	JoJo Natson	WR	5-7	153	2/1/1994	25	3	Akron	Fort Lauderdale, Fla.	FA-'18
20	Troy Hill	CB	5-11	183	8/29/1991	27	5	Oregon	Youngstown, Ohio	W(NE) - '15
21	Aqib Talib	CB	6-1	209	2/13/1986	33	12	Kansas	Richardson, Texas	T(DEN)-'18
22		CB	6-0	195			5		Oakland, Calif.	
	Marcus Peters				1/9/1993	26		Washington		T(KC)-'18
23	Nickell Robey-Coleman	CB	5-8	180	1/17/1992	27	7	Southern California	Frostproof, Fla.	FA-'17
24	Taylor Rapp	S	6-0	208	12/22/1997	21	R	Washington	Bellingham, Wash.	D2-'19
25	Kevin Peterson	CB	5-11	185	3/22/1994	25	2	Oklahoma State	Muskogee, Okla.	FA-'16
26	Marqui Christian	S	5-11	207	10/27/1994	24	4	Midwestern State	Spring, Texas	W(AZ) - '16
	•								1 0	
27B	Darrell Henderson Jr.	RB	5-8	208	8/19/1997	21	R	Memphis	Batesville, Miss.	D3A-'19
27W	Dont'e Deayon	DB	5-9	159	1/28/1994	25	3	Boise State	Rialto, Calif.	FA-'18
30	Todd Gurley II	RB	6-1	224	8/3/1994	25	5	Georgia	Tarboro, N.C.	D1-'15
31	Darious Williams	DB	5-9	187	3/15/1993	26	2	Alabama-Birmingham	Jacksonville, Fla.	W(BAL)-'18
										` '
32	Eric Weddle	S	5-11	195	1/4/1985	34	13	Utah	Rancho Cucamonga, Calif.	FA-'18
33	Justin Davis	RB	6-1	199	11/11/1995	23	3	Southern California	Stockton, Calif.	FA-'17
34	Malcolm Brown	RB	5-11	222	5/15/1993	26	4	Texas	Cibolo, Texas	FA-'15
36	Dominique Hatfield	CB	5-10	178	12/13/1994	24	3	Utah	Los Angeles, Calif.	FA-'17
37	Matt Colburn	RB	5-10	200	7/27/1997	22	R	Wake Forest	Irmo, S.C.	FA-'19
38	Steven Parker	DB	6-1	210	12/14/1995	23	1	Oklahoma	Tulsa, Okla.	FA-'18
39	Jake Gervase	S	6-1	212	9/18/1995	23	R	lowa	Davenport, Iowa	FA-'19
41	David Long Jr.	СВ	5-11	196	2/6/1998	21	R	Michigan	Los Angeles, Calif.	D3B-'19
	•							•		
42B	John Kelly	RB	5-10	205	10/4/1996	22	2	Tennessee	Detroit, Mich.	D6A-'18
42W	Josh Carraway	LB	6-3	242	4/13/1994	25	1	Texas Christian	Flower Mound, Texas	FA-'19
43	John Johnson III	S	6-0	209	12/19/1995	23	3	Boston College	West Hyattsville, Md.	D3B-'17
44	Jake McQuaide	LS	6-2	235	12/7/1987	31	9	Ohio State	Cincinnati, Ohio	FA-'11
			6-2						,	
45	Ogbonnia Okoronkwo	OLB		253	4/24/1995	24	1	Oklahoma	Houston, Texas	D5B-'18
46	Nick Scott	S	5-11	201	5/17/1995	24	R	Penn State	Fairfax, Va.	D7A-'19
47	Ramon Richards	CB	5-11	188	11/29/1995	23	1	Oklahoma State	San Antonio, Texas	FA-'18
48B	Keenen Brown	TE	6-3	250	12/22/1995	23	R	Texas State	Houston, Texas	FA-'19
48W		LB	6-1	219	5/10/1996	23	1	Texas Christian	Longview, Texas	D7A-'18
49	Trevon Young	OLB	6-4	259	4/1/1995	24	1	Louisville	Des Moines, Iowa	D6D-'18
50	Samson Ebukam	OLB	6-3	245	5/9/1995	24	3	Eastern Washington	Portland, Ore.	D4B-'17
51	Dakota Allen	LB	6-1	232	11/2/1995	23	R	Texas Tech	Humble, Texas	D7B-'19
52	Clay Matthews	LB	6-3	255	5/14/1986	33	11	Southern California	Agoura Hills, Calif.	FA-'19
53	Justin Lawler	DL	6-4	265	12/23/1994	24	2	SMU	Pottsboro, Texas	D7B-'18
54	Bryce Hager	LB	6-1	237	5/4/1992	26	5	Baylor	Austin, Texas	D7A-'15
55B	Brian Allen	С	6-2	303	10/11/1995	23	2	Michigan State	Hinsdale, III.	D4A-'18
55W	Ketner Kupp	LB	6-0	225	11/15/1996	22	R	Eastern Washington	Yakima, Wash.	FA-'19
								•	·	
56	Dante Fowler Jr.	OLB	6-3	255	8/3/1994	25	5	Florida	St. Petersburg, Fla.	T(JAX)-'18
57	Natrez Patrick	LB	6-3	242	7/9/1997	22	R	Georgia	Atlanta, Ga.	FA-'19
58	Cory Littleton	LB	6-3	228	11/18/1993	25	4	Washington	Spring Valley, Calif.	FA-'16
59	Micah Kiser	LB	6-0	244	1/25/1995	24	2	Virginia	Baltimore, Md.	D5A-'18
60	Brandon Hitner	G	6-6	305	5/15/1995	24	R	Villanova	Glen Mills, Pa.	FA-'19
61	Jeremiah Kolone	OL	6-3	316	10/23/1994	24	1	San Jose State	Fallbrook, Calif.	FA-'19
62	Bryant Jones	DL	6-1	304	4/15/1997	22	R	Miss. Valley State	Riverside, Calif.	FA-'19
63	Vitas Hrynkiewicz	С	6-4	300	10/27/1995	23	R	Youngstown State	Somerset, N.J.	FA-'19
64	Jamil Demby	OL	6-5	321	6/20/1996	23	1	Maine	Vineland, N.J.	D6B-'18
65	Boogie Roberts	DT	6-2	289	1/19/1996	23	R	San Jose State	Los Angeles, Calif.	FA-'19
66	Austin Blythe	OL	6-3	298	6/16/1992	27	4	Iowa	Williamsburg, Iowa	W(IND)-'17
67	Chandler Brewer	G	6-6	320	6/12/1997	22	R	Middle Tennessee State	Florence, Ala.	FA-'19
	Matt Kaskey		6-7		3/17/1997					
68		OL		325		22	R	Dartmouth	Winnetka, III.	FA-'19
69	Sebastian Joseph-Day	DT	6-4	310	3/21/1995	24	1	Rutgers	Stroudsburg, Pa.	D6C-'18
70	Joe Noteboom	Т	6-5	321	6/19/1995	24	2	Texas Christian	Plano, Texas	D3-'18
71	Bobby Evans	Ť	6-4	312	3/24/1997	22	R	Oklahoma	Allen, Texas	D3C-'19
			6-4					Eastern Washington		W(PHI)-'17
72	Aaron Neary	C/G		299	11/15/1992	26	1		Richland, Wash.	' '
73	David Edwards	T	6-6	308	3/20/1997	22	R	Wisconsin	Downers Grove, III.	D5-'19
77	Andrew Whitworth	T	6-7	330	12/12/1981	37	14	LSU	Monroe, La.	FA-'17
79	Rob Havenstein	Ť	6-8	330	5/13/1992	27	5	Wisconsin	Mount Airy, Md.	D2-'15
			6-3				3	South Alabama		
81	Gerald Everett	TE		240	6/25/1994	25			Decatur, Ga.	D2-'17
82	Johnny Mundt	TE	6-4	233	11/23/1994	24	2	Oregon	Modesto, Calif.	FA-'17
83	Josh Reynolds	WR	6-3	196	2/16/1995	24	3	Texas A&M	San Antonio, Texas	D4A-'17
84	Romello Brooker	TE	6-5	253	12/11/1995	23	R	Houston	Houston, Texas	FA-'19
86	Kendall Blanton	TE	6-6	262	11/10/1995	23	R	Missouri	Blue Springs, Mo.	FA-'19
87	Austin Proehl	WR	5-10	175	10/11/1995	23	1	North Carolina	Charlotte, N.C.	FA-'18
88	Michael Thomas	WR	6-1	189	8/16/1994	24	3	Southern Mississippi	Chicago, III.	D6C-'16
89	Tyler Higbee	TE	6-6	255	1/1/1993	26	4	Western Kentucky	Clearwater, Fla.	D4A-'16
90	Michael Brockers	DL	6-5	305	12/21/1990	28	8	LSU	Houston, Texas	D1-'12
		DT	6-1	312	5/6/1996	23	R	Washington	La Habra, Calif.	D4-'19
91	Greg Gaines		6-1	295	11/6/1994	24	2	Tulane	Baton Rouge, La.	D6A-'17
		Di		287	5/9/1997		R	Cincinnati		FA-'19
92	Tanzel Smart	DT	6 0		ə/ə/ 199 <i>f</i>	22			Cleveland, Ohio	
92 93	Tanzel Smart Marquise Copeland	DT	6-2				2			
92 93 94	Tanzel Smart Marquise Copeland John Franklin-Myers	DT DL	6-4	288	9/26/1996	22		Stephen F. Austin	Greenville, Texas	D4B-'18
92 93	Tanzel Smart Marquise Copeland	DT				22 24	R	Delaware	Greenville, Texas Hockessin, Del.	D4B-'18 FA-'19
92 93 94 95	Tanzel Smart Marquise Copeland John Franklin-Myers Troy Reeder	DT DL LB	6-4 6-3	288 245	9/26/1996 9/13/1994	24	R	Delaware	Hockessin, Del.	FA-'19
92 93 94 95 96	Tanzel Smart Marquise Copeland John Franklin-Myers Troy Reeder Landis Durham	DT DL LB OLB	6-4 6-3 6-3	288 245 255	9/26/1996 9/13/1994 8/31/1997	24 21	R	Delaware Texas A&M	Hockessin, Del. Plano, Texas	FA-'19 FA-'19
92 93 94 95 96 97	Tanzel Smart Marquise Copeland John Franklin-Myers Troy Reeder Landis Durham Morgan Fox	DT DL LB OLB DE	6-4 6-3 6-3 6-3	288 245 255 275	9/26/1996 9/13/1994 8/31/1997 9/12/1994	24 21 24	R R 3	Delaware Texas A&M Colorado State Pueblo	Hockessin, Del. Plano, Texas Colorado Springs, Colo.	FA-'19 FA-'19 FA-'16
92 93 94 95 96	Tanzel Smart Marquise Copeland John Franklin-Myers Troy Reeder Landis Durham	DT DL LB OLB	6-4 6-3 6-3	288 245 255	9/26/1996 9/13/1994 8/31/1997	24 21	R	Delaware Texas A&M	Hockessin, Del. Plano, Texas	FA-'19 FA-'19 FA-'16 D1B-'14
92 93 94 95 96 97	Tanzel Smart Marquise Copeland John Franklin-Myers Troy Reeder Landis Durham Morgan Fox	DT DL LB OLB DE	6-4 6-3 6-3 6-3	288 245 255 275	9/26/1996 9/13/1994 8/31/1997 9/12/1994	24 21 24	R R 3	Delaware Texas A&M Colorado State Pueblo	Hockessin, Del. Plano, Texas Colorado Springs, Colo.	FA-'19 FA-'19 FA-'16

LOS ANGELES RAMS EXPERIENCE ROSTER



14th Year (1)	NO.	PLAYER Whitworth, Andrew	POS T	HT 6-7	WT 330	DOB 12/12/1981	AGE 37	EXP 14	COLLEGE LSU	H.S. HOMETOWN Monroe, La.	ACQUIRED FA-'17
13th Year (1)	32	Weddle, Eric	S	5-11	195	1/4/1985	34	13	Utah	Rancho Cucamonga, Calif.	FA-'19
12th Year (1)	21	Talib, Aqib	СВ	6-1	209	2/13/1986	33	12	Kansas	Richardson, Texas	T(DEN)-'18
11th Year (1)	52	Matthews, Clay	LB	6-3	255	5/14/1986	33	11	Southern California	Agoura Hills, Calif.	FA-'19
9th Year (1)	44	McQuaide, Jake	LS	6-2	235	12/7/1987	31	9	Ohio State	Cincinnati, Ohio	FA-'11
8th Year (3)	4	Zuerlein, Greg Hekker, Johnny	K P	6-0 6-5	191 241	12/27/1987 2/8/1990	31 29	8	Missouri Western Oregon State	Lincoln, Neb. Bothell, Wash.	D6-'12 FA-'12
	90	Brockers, Michael	DL	6-5	305	12/21/1990	28	8	LSU	Houston, Texas	D1-'12
7th Year (2)	17 23	Woods, Robert Robey-Coleman, Nickell	WR CB	6-0 5-8	195 180	4/10/1992 1/17/1992	27 27	7 7	Southern California Southern California	Gardena, Calif. Frostproof, Fla.	FA-'17 FA-'17
6th Year (3)	5 12	Bortles, Blake Cooks, Brandin	QB WR	6-5 5-10	236 183	4/28/1992 9/25/1993	27 25	6 6	Central Florida Oregon State	Oviedo, Fla. Stockton, Calif.	FA-'19 T(NE) - '18
	99	Donald, Aaron	DT	6-1	280	5/23/1991	28	6	Pittsburgh	Pittsburgh, Pa.	D1B-'14
5th Year (6)	20 22	Hill, Troy Peters, Marcus	CB CB	5-11 6-0	183 195	8/29/1991 1/9/1993	27 26	5 5	Oregon Washington	Youngstown, Ohio Oakland, Calif.	W(NE) - '15 T(KC)-'18
	30 54	Gurley II, Todd Hager, Bryce	RB LB	6-1 6-1	224 237	8/3/1994 5/4/1992	25 26	5 5	Georgia Baylor	Tarboro, N.C. Austin, Texas	D1-'15 D7A-'15
	56 79	Fowler Jr., Dante Havenstein, Rob	OLB T	6-3 6-8	255 330	8/3/1994 5/13/1992	25 27	5 5	Florida Wisconsin	St. Petersburg, Fla.	T(JAX)-'18 D2-'15
44b W (C)										Mount Airy, Md.	
4th Year (6)	16 26	Goff, Jared Christian, Marqui	QB S	6-4 5-11	222 207	10/14/1994 10/27/1994	24 24	4 4	California Midwestern State	Novato, Calif. Spring, Texas	D1-'16 W(AZ) - '16
	34 58	Brown, Malcolm Littleton, Cory	RB LB	5-11 6-3	222 228	5/15/1993 11/18/1993	26 25	4	Texas Washington	Cibolo, Texas Spring Valley, Calif.	FA-'15 FA-'16
	66	Blythe, Austin	OL	6-3	298	6/16/1992	27	4	lowa	Williamsburg, Iowa	W(IND)-'17
	89	Higbee, Tyler	TE	6-6	255	1/1/1993	26	4	Western Kentucky	Clearwater, Fla.	D4A-'16
3rd Year (11)	18 19	Kupp, Cooper Natson, JoJo	WR WR	6-2 5-7	208 153	6/15/1993 2/1/1994	26 25	3	Eastern Washington Akron	Yakima, Wash. Fort Lauderdale, Fla.	D3A-'17 FA-'18
	27 33	Deayon, Dont'e Davis, Justin	DB RB	5-9 6-1	159 199	1/28/1994 11/11/1995	25 23	3	Boise State Southern California	Rialto, Calif. Stockton, Calif.	FA-'18 FA-'17
	36	Hatfield, Dominique	СВ	5-10	178	12/13/1994	24	3	Utah	Los Angeles, Calif.	FA-'17
	43 50	Johnson III, John Ebukam, Samson	S OLB	6-0 6-3	209 245	12/19/1995 5/9/1995	23 24	3	Boston College Eastern Washington	West Hyattsville, Md. Portland, Ore.	D3B-'17 D4B-'17
	81	Everett, Gerald	TE	6-3	240	6/25/1994	25	3	South Alabama	Decatur, Ga.	D2-'17
	83 88	Reynolds, Josh Thomas, Michael	WR WR	6-3 6-1	196 189	2/16/1995 8/16/1994	24 24	3	Texas A&M Southern Mississippi	San Antonio, Texas Chicago, III.	D4A-'17 D6C-'16
	97	Fox, Morgan	DE	6-3	275	9/12/1994	24	3	Colorado State Pueblo	Colorado Springs, Colo	FA-'16
2nd Year (11)	11 25	Hodge, KhaDarel Peterson, Kevin	WR CB	6-2 5-11	205 185	1/3/1995 3/22/1994	24 25	2	Prarie View A&M Oklahoma State	D'Lo, Miss. Muskogee, Okla.	FA-'18 FA-'16
	31	Williams, Darious	DB	5-9	187	3/15/1993	26	2	Alabama-Birmingham	Jacksonville, Fla.	W(BAL)-'18
	42B 53	Kelly, John Lawler, Justin	RB DL	5-10 6-4	205 265	10/4/1996 12/23/1994	22 24	2	Tennessee SMU	Detroit, Mich. Pottsboro, Texas	D6A-'18 D7B-'18
	55B	Allen, Brian	С	6-2	303	10/11/1995	23	2	Michigan State	Hinsdale, III.	D4A-'18
	59 70	Kiser, Micah Noteboom, Joe	LB T	6-0 6-5	244 321	1/25/1995 6/19/1995	24 24	2	Virginia Texas Christian	Baltimore, Md. Plano, Texas	D5A-'18 D3-'18
	82 92	Mundt, Johnny Smart, Tanzel	TE DT	6-4 6-1	233 295	11/23/1994 11/6/1994	24 24	2	Oregon Tulane	Modesto, Calif. Baton Rouge, La.	FA-'17 D6A-'17
	94	Franklin-Myers, John	DL	6-4	288	9/26/1996	22	2	Stephen F. Austin	Greenville, Texas	D4B-'18
1st Year (13)	8	Allen, Brandon	QB	6-2	209	9/5/1992	26	1	Arkansas	Fayetteville, Ark.	FA-'17
	9 13	Wolford, John Proehl, Austin	QB WR	6-1 5-10	200 175	10/16/1995 10/11/1995	23 23	1 1	Wake Forest North Carolina	Jacksonville, Fla. Charlotte, N.C.	FA-'19 FA-'18
	38 45	Parker, Steven Okoronkwo, Ogbonnia	DB OLB	6-1 6-2	210 253	12/14/1995 4/24/1995	23 24	1 1	Oklahoma Oklahoma	Tulsa, Okla. Houston, Texas	FA-'18 D5B-'18
	47	Richards, Ramon	CB	5-11	188	11/29/1995	23	1	Oklahoma State	San Antonio, Texas	FA-'18
	48 49	Howard, Travin Young, Trevon	LB OLB	6-1 6-4	219 259	5/10/1996 4/1/1995	23 24	1 1	Texas Christian Louisville	Longview, Texas Des Moines, Iowa	D7A-'18 D6D-'18
	64 69	Demby, Jamil Joseph-Day, Sebastian	OL DT	6-5 6-4	321 310	6/20/1996 3/21/1995	23 24	1 1	Maine Rutgers	Vineland, N.J. Stroudsburg, Pa.	D6B-'18 D6C-'18
	72	Neary, Aaron	C/G	6-4	299	11/15/1992	26	1	Eastern Washington	Richland, Wash.	W(PHI)-'17
	61 42W	Kolone, Jeremiah Carraway, Josh	OL LB	6-3 6-3	316 242	10/23/1994 4/13/1994	24 25	1	San Jose State Texas Christian	Fallbrook, Calif. Flower Mound, Texas	FA-'19 FA-'19
Rookie (28)	3	Greene, Jalen	WR	6-2	205	6/13/1996	23	R	Utah State	Inglewood, Calif.	FA-'19
	10 14	Lloyd, Johnathan Webster, Nsimba	WR WR	6-0 5-10	190 180	12/4/1995 1/27/1996	23 23	R R	Duke Eastern Washington	Graham, N.C. Antioch, Calif	FA-'19 FA-'19
	15 24	Bachman, Alex Rapp, Taylor	WR S	6-0 6-0	190 208	5/29/1996 12/22/1997	23 21	R R	Wake Forest Washington	Westlake Village, Calif. Bellingham, Wash.	FA-'19 D2-'19
	27B	Henderson Jr., Darrell	RB	5-8	208	8/19/1997	21	R	Memphis	Batesville, Miss.	D3A-'19
	37 39	Colburn, Matt Gervase, Jake	RB S	5-10 6-1	200 212	7/27/1997 9/18/1995	22 23	R R	Wake Forest lowa	Irmo, S.C. Davenport, Iowa	FA-'19 FA-'19
	41	Long Jr., David Scott, Nick	CB	5-11	196	2/6/1998	21	R	Michigan Ponn State	Los Angeles, Calif.	D3B-'19
		Brown, Keenen	S TE	5-11 6-3	201 250	5/17/1995 12/22/1995	24 23	R R	Penn State Texas State	Fairfax, Va. Houston, Texas	D7A-'19 FA-'19
	51 55W	Allen, Dakota Kupp, Ketner	LB LB	6-1 6-0	232 225	11/2/1995 11/15/1996	23 22	R R	Texas Tech Eastern Washington	Humble, Texas Yakima, Wash.	D7B-'19 FA-'19
	57	Patrick, Natrez	LB	6-3	242	7/9/1997	22	R	Georgia	Atlanta, Ga.	FA-'19
	60 62	Hitner, Brandon Jones, Bryant	G DL	6-6 6-1	305 304	5/15/1995 4/15/1997	24 22	R R	Villanova Miss. Valley State	Glen Mills, Pa. Riverside, Calif.	FA-'19 FA-'19
	63 65	Hrynkiewicz, Vitas Roberts, Boogie	C DT	6-4 6-2	300 289	10/27/1995 1/19/1996	23 23	R R	Youngstown State San Jose State	Somerset, N.J. Los Angeles, Calif.	FA-'19 FA-'19
	67	Brewer, Chandler	G	6-6	320	6/12/1997	22	R	Middle Tennessee State	Florence, Ala.	FA-'19
	68 71	Kaskey, Matt Evans, Bobby	OL T	6-7 6-4	325 312	3/17/1997 3/24/1997	22 22	R R	Dartmouth Oklahoma	Winnetka, III. Allen, Texas	FA-'19 D3C-'19
	73	Edwards, David	T	6-6	308	3/20/1997	22	R	Wisconsin	Downers Grove, III.	D5-'19
	84 86	Brooker, Romello Blanton, Kendall	TE TE	6-5 6-6	253 262	12/11/1995 11/10/1995	23 23	R R	Houston Missouri	Houston, Texas Blue Springs, Mo.	FA-'19 FA-'19
	91 93	Gaines, Greg Copeland, Marquise	DT DT	6-1 6-2	312 287	5/6/1996 5/9/1997	23 22	R R	Washington Cincinnati	La Habra, Calif. Cleveland, Ohio	D4-'19 FA-'19
	95	Reeder, Troy	LB	6-3	245	9/13/1994	24	R	Delaware	Hockessin, Del.	FA-'19
	96	Durham, Landis	OLB	6-3	255	8/31/1997	21	R	Texas A&M	Plano, Texas	FA-'19

LOS ANGELES RAMS POSITIONAL ROSTER 🤏



QUARTER	BACKS (4)	POS	нт	WT	DOB	AGE	EXP	COLLEGE	H.S. HOMETOWN	ACQUIRED
5	Bortles, Blake	QB	6-5	236	4/28/1992	27	6	Central Florida	Oviedo, Fla.	FA-'19
8	Allen, Brandon	QB	6-2	209	9/5/1992	26	1	Arkansas	Fayetteville, Ark.	FA-'17
9	Wolford, John	QB	6-1	200	10/16/1995	23	1	Wake Forest	Jacksonville, Fla.	FA-'19
16	Goff, Jared	QB	6-4	222	10/14/1994	24	4	California	Novato, Calif.	D1-'16
27B	BACKS (6)	DR	5-8	208	8/10/1007	21	R	Memphis	Ratesville Miss	D3A '10
27B 30	Henderson Jr., Darrell Gurley II, Todd	RB RB	5-8 6-1	208	8/19/1997 8/3/1994	25	5	Memphis Georgia	Batesville, Miss. Tarboro, N.C.	D3A-'19 D1-'15
33	Davis, Justin	RB	6-1	199	11/11/1995	23	3	Southern California	Stockton, Calif.	FA-'17
34	Brown, Malcolm	RB	5-11	222	5/15/1993	26	4	Texas	Cibolo, Texas	FA-'15
37 42B	Colburn, Matt Kelly, John	RB RB	5-10 5-10	200 205	7/27/1997 10/4/1996	22 22	R 2	Wake Forest Tennessee	Irmo, S.C. Detroit, Mich.	FA-'19 D6A-'18
	EIVERS (12)	ND	0-10	200	10/4/1000		-	Termessee	Betroit, Wilon.	D0/1-10
3	Greene, Jalen	WR	6-2	205	6/13/1996	23	R	Utah State	Inglewood, Calif.	FA-'19
10	Lloyd, Johnathan	WR	6-0	190	12/4/1995	23	R	Duke	Graham, N.C.	FA-'19
11	Hodge, KhaDarel	WR	6-2	205	1/3/1995	24	2	Prarie View A&M	D'Lo, Miss.	FA-'18
12 14	Cooks, Brandin Webster, Nsimba	WR WR	5-10 5-10	183 180	9/25/1993 1/27/1996	25 23	6 R	Oregon State Eastern Washington	Stockton, Calif.	T(NE) - '18 FA-'19
15	Bachman, Alex	WR	6-0	190	5/29/1996	23	R	Wake Forest	Antioch, Calif Westlake Village, Calif.	FA-19
17	Woods, Robert	WR	6-0	195	4/10/1992	27	7	Southern California	Gardena, Calif.	FA-'17
18	Kupp, Cooper	WR	6-2	208	6/15/1993	26	3	Eastern Washington	Yakima, Wash.	D3A-'17
19 83	Natson, JoJo Reynolds, Josh	WR WR	5-7 6-3	153 196	2/1/1994 2/16/1995	25 24	3	Akron Texas A&M	Fort Lauderdale, Fla. San Antonio, Texas	FA-'18 D4A-'17
87	Proehl, Austin	WR	5-10	175	10/11/1995	23	1	North Carolina	Charlotte, N.C.	FA-'18
88	Thomas, Michael	WR	6-1	189	8/16/1994	24	3	Southern Mississippi	Chicago, III.	D6C-'16
TIGHT ENI		TE	6-3	250	12/22/1995	23	R	Texas State	Houston, Texas	FA-'19
81	Everett, Gerald	TE	6-3	240	6/25/1995	25 25	3	South Alabama	Decatur, Ga.	D2-'17
82	Mundt, Johnny	TE	6-4	233	11/23/1994	24	2	Oregon	Modesto, Calif.	FA-'17
84	Brooker, Romello	TE TE	6-5 6-6	253 262	12/11/1995 11/10/1995	23 23	R R	Houston	Houston, Texas Blue Springs, Mo.	FA-'19 FA-'19
86 89	Blanton, Kendall Higbee, Tyler	TE	6-6	255	11/10/1995	23 26	4	Missouri Western Kentucky	Clearwater, Fla.	FA-'19 D4A-'16
OFFENSIV	/E LINE (14)									
55B		С	6-2	303	10/11/1995	23	2	Michigan State	Hinsdale, III.	D4A-'18
60 61	Hitner, Brandon Kolone, Jeremiah	G OL	6-6 6-3	305 316	5/15/1995 10/23/1994	24 24	R 1	Villanova San Jose State	Glen Mills, Pa. Fallbrook, Calif.	FA-'19 FA-'19
63	Hrynkiewicz, Vitas	C	6-4	300	10/23/1994	23	R	Youngstown State	Somerset, N.J.	FA-19 FA-'19
64	Demby, Jamil	OL	6-5	321	6/20/1996	23	1	Maine	Vineland, N.J.	D6B-'18
66 67	Blythe, Austin	OL G	6-3 6-6	298 320	6/16/1992 6/12/1997	27 22	4 R	lowa Middle Tennessee State	Williamsburg, Iowa Florence, Ala.	W(IND)-'17 FA-'19
68	Brewer, Chandler Kaskey, Matt	OL	6-6 6-7	320	3/17/1997	22	R	Dartmouth	Winnetka, III.	FA-'19 FA-'19
70	Noteboom, Joe	T	6-5	321	6/19/1995	24	2	Texas Christian	Plano, Texas	D3-'18
71	Evans, Bobby	Т	6-4	312	3/24/1997	22	R	Oklahoma	Allen, Texas	D3C-'19
72 73	Neary, Aaron Edwards, David	C/G T	6-4 6-6	299 308	11/15/1992 3/20/1997	26 22	1 R	Eastern Washington Wisconsin	Richland, Wash. Downers Grove, III.	W(PHI)-'17
77	Whitworth, Andrew	Ť	6-7	330	12/12/1981	37	14	LSU	Monroe, La.	D5-'19 FA-'17
79	Havenstein, Rob	Ť	6-8	330	5/13/1992	27	5	Wisconsin	Mount Airy, Md.	D2-'15
DEFENSIV	/E LINE (11)									
53	Lawler, Justin	DL	6-4	265	12/23/1994	24	2	SMU	Pottsboro, Texas	D7B-'18
62	Jones, Bryant	DL	6-1	304	4/15/1997	22	R	Miss. Valley State	Riverside, Calif.	FA-'19
69	Joseph-Day, Sebastian	DT	6-4	310	3/21/1995	24	1	Rutgers	Stroudsburg, Pa.	D6C-'18
90	Brockers, Michael	DL	6-5	305	12/21/1990	28	8	LSU	Houston, Texas	D1-'12
91	Gaines, Greg	DT	6-1	312	5/6/1996	23 24	R 2	Washington Tulane	La Habra, Calif.	D4-'19
92 93	Smart, Tanzel Copeland, Marquise	DT DT	6-1 6-2	295 287	11/6/1994 5/9/1997	22	R	Cincinnati	Baton Rouge, La. Cleveland, Ohio	D6A-'17 FA-'19
94	Franklin-Myers, John	DL	6-4	288	9/26/1996	22	2	Stephen F. Austin	Greenville, Texas	D4B-'18
95	Roberts, Boogie	DT	6-2	289	1/19/1996	23	R	San Jose State	Los Angeles, Calif.	FA-'19
97	Fox, Morgan	DE	6-3	275	9/12/1994	24	3	Colorado State Pueblo	Colorado Springs, Colo	FA-'16
99	Donald, Aaron	DT	6-1	280	5/23/1991	28	6	Pittsburgh	Pittsburgh, Pa.	D1B-'14
LINEBACE				0.10		0.5		- OL: //		51.110
42W 45	Carraway, Josh Okoronkwo, Ogbonnia	LB OLB	6-3 6-2	242 253	4/13/1994 4/24/1995	25 24	1	Texas Christian Oklahoma	Flower Mound, Texas Houston, Texas	FA-'19 D5B-'18
48	Howard, Travin	LB	6-1	219	5/10/1996	23	1	Texas Christian	Longview, Texas	D7A-'18
49	Young, Trevon	OLB	6-4	259	4/1/1995	24	1	Louisville	Des Moines, Iowa	D6D-'18
50	Ebukam, Samson	OLB	6-3	245	5/9/1995	24	3	Eastern Washington	Portland, Ore.	D4B-'17
51	Allen, Dakota	LB	6-1	232	11/2/1995	23	R	Texas Tech	Humble, Texas	D7B-'19
52	Matthews, Clay	LB	6-3	255	5/14/1986	33	11	Southern California	Agoura Hills, Calif.	FA-'19
54	Hager, Bryce	LB	6-1	237	5/4/1992	26	5	Baylor	Austin, Texas	D7A-'15
55W		LB	6-0	225	11/15/1996	22	R	Eastern Washington	Yakima, Wash.	FA-'19
56	Fowler Jr., Dante	OLB	6-3	255	8/3/1994	25	5	Florida	St. Petersburg, Fla.	T(JAX)-'18
57	Patrick, Natrez	LB	6-3	242	7/9/1997	22	R	Georgia	Atlanta, Ga.	FA-'19
58 59	Littleton, Cory Kiser, Micah	LB LB	6-3 6-0	228 244	11/18/1993 1/25/1995	25 24	4	Washington Virginia	Spring Valley, Calif. Baltimore, Md.	FA-'16 D5A-'18
59 95	Riser, Mican Reeder, Troy	LB	6-3	244	9/13/1995	24 24	R	virginia Delaware	Hockessin, Del.	FA-'19
96	Durham, Landis	OLB	6-3	255	8/31/1997	21	R	Texas A&M	Plano, Texas	FA-'19
SECONDA	RY (17)									
20	Hill, Troy	CB	5-11	183	8/29/1991	27	5	Oregon	Youngstown, Ohio	W(NE) - '15
21	Talib, Aqib	CB	6-1	209	2/13/1986	33	12	Kansas	Richardson, Texas	T(DEN)-'18
22 23	Peters, Marcus Robey-Coleman, Nickell	CB CB	6-0 5-8	195 180	1/9/1993 1/17/1992	26 27	5 7	Washington Southern California	Oakland, Calif. Frostproof, Fla.	T(KC)-'18 FA-'17
23	Robey-Coleman, Nickell Rapp, Taylor	S	5-8 6-0	208	1/17/1992	21	/ R	Washington	Frostproot, Fla. Bellingham, Wash.	D2-'19
25	Peterson, Kevin	СВ	5-11	185	3/22/1994	25	2	Oklahoma State	Muskogee, Okla.	FA-'16
26	Christian, Marqui	S	5-11	207	10/27/1994	24	4	Midwestern State	Spring, Texas	W(AZ) - '16
27	Deayon, Dont'e	DB	5-9	159	1/28/1994	25	3	Boise State	Rialto, Calif.	FA-'18
31	Williams, Darious	DB	5-9	187	3/15/1993	26	2	Alabama-Birmingham	Jacksonville, Fla.	W(BAL)-'18
32	Weddle, Eric	S	5-11	195	1/4/1985	34	13	Utah	Rancho Cucamonga, Calif.	FA-'19
36	Hatfield, Dominique	CB	5-10	178	12/13/1994	24	3	Utah	Los Angeles, Calif.	FA-'17
38 39	Parker, Steven Gervase, Jake	DB S	6-1 6-1	210 212	12/14/1995 9/18/1995	23 23	1 R	Oklahoma Iowa	Tulsa, Okla. Davenport, Iowa	FA-'18 FA-'19
39 41	Long Jr., David	CB	5-11	196	2/6/1998	23	R	Michigan	Los Angeles, Calif.	D3B-'19
43	Johnson III, John	S	6-0	209	12/19/1995	23	3	Boston College	West Hyattsville, Md.	D3B-'17
46	Scott, Nick	S	5-11	201	5/17/1995	24	R	Penn State	Fairfax, Va.	D7A-'19
47	Richards, Ramon	СВ	5-11	188	11/29/1995	23	1	Oklahoma State	San Antonio, Texas	FA-'18
SPECIALIS										
	Zaradala Osasa	K	6-0	191	12/27/1987	31	8	Missouri Western	Lincoln, Neb.	D6-'12
4	Zuerlein, Greg									
4 6 44	Hekker, Johnny McQuaide, Jake	P LS	6-5 6-2	241 235	2/8/1990 12/7/1987	29 31	8 9	Oregon State Ohio State	Bothell, Wash. Cincinnati, Ohio	FA-'12 FA-'11

LOS ANGELES RAMS 2019 TRANSACTIONS

DATE



DATE	NAME	MOVE
Feb. 6	DB Dont'e Deayon	Free Agent Signing
Feb. 6	LB Travin Howard	Free Agent Signing
Feb. 6	T Kyle Murphy	Free Agent Signing
Feb. 6	WR Austin Proehl	
		Free Agent Signing
Feb. 7	QB Brandon Allen	Free Agent Signing
Feb. 7	T Darrell Williams	Free Agent Signing
Feb. 8	C/G Aaron Neary	Free Agent Signing
Feb. 8	DB Steven Parker	Free Agent Signing
Feb. 8	DB Ramon Richards	Free Agent Signing
March 7	LB Mark Barron	Waived
March 8	S Eric Weddle	Signed
March 19	QB Blake Bortles	Signed
March 21	LB Clay Matthews	Signed
March 22	RB Malcolm Brown	First Refusal Rights Exercised
April 10	OB John Wolford	Signed
April 15	DE Morgan Fox	Exclusive Rights Signing
April 15	DB Dominique Hatfield	Exclusive Rights Signing
April 15	WR KhaDarel Hodge	Exclusive Rights Signing
April 15 April 15	WR JoJo Natson DB Kevin Peterson	Exclusive Rights Signing Exclusive Rights Signing
April 15 April 15	DB Blake Countess	Signed RFA Tender
April 16	T Kyle Murphy	Waived, Non-Football Injury
April 29	G Jeremiah Kolone	Signed
May 1	T Darrell Williams	Waived
May 2	DB Blake Countess	Waived
May 2	LB Josh Carraway	Signed
May 6	LB Bryce Hager	Signed
May 14	WR Alex Bachman	Signed
May 14	TE Kendall Blanton	Signed
May 14	T Chandler Brewer	Signed
May 14	TE Romello Brooker	Signed
May 14	TE Keenen Brown	Signed
May 14	RB Matt Colburn	Signed
May 14	DT Marquise Copeland	Signed
May 14	OLB Landis Durham	Signed
May 14	DB Jake Gervase WR Jalen Greene	Signed
May 14 May 14	T Brandon Hitner	Signed Signed
May 14	C Vitas Hyrnkiewicz	Signed
May 14	DT Brant Jones	Signed
May 14	T Matt Kaskev	Signed
May 14	WR Johnathan Lloyd	Signed
May 14	LB Natrez Patrick	Signed
May 14	T Justice Powers	Signed
May 14	LB Troy Reeder	Signed
May 14	DT Boogie Roberts	Signed
May 14	WR Justin Sumpter	Signed
May 14	T Tyrell Thompson	Signed
May 14	WR Nsimba Webster	Signed
May 15	WR Justin Sumpter	Waived, Non-Football Injury
May 15	LB Ketner Kupp	Signed
May 21	T Justice Powers	Waived
June 13	DT Tyrell Thompson	Waived/Injured

NAME

MOVE

HOW THE 2019 LOS ANGELES RAMS WERE BUILT



	DRAFTEES (34)	FREE /	AGENTS (45)	TRAD	DES/WAIVERS (9)
2019	S Taylor Rapp (2)	WR	Alex Bachman (UDFA)		
	RB Darrell Henderson Jr. (3a)	TE	Kendall Blanton (UDFA)		
	CB David Long Jr. (3b)	QB	Blake Bortles (FA)		
	T Bobby Evans (3c)	G	Chandler Brewer (UDFA)		
	DT Greg Gaines (4)	TE	Romello Brooker (UDFA)		
	T David Edwards (5)	TE	Keenen Brown (UDFA)		
	S Nick Scott (7a)	LB	Josh Callaway (FA)		
	LB Dakota Allen (7b)	RB	Matt Colburn (UDFA)		
		DT	Marquise Copeland (UDFA)		
		DL	Landis Durham (UDFA)		
		S	Jake Gervase (UDFA)		
		WR	Jalen Greene (UDFA)		
		G	Brandon Hitner (UDFA)		
		С	Vitas Hrynkiewicz (UDFA)		
		DT	Bryant Jones (UDFA)		
		OL	Matt Kaskey (UDFA)		
		LB	Ketner Kupp (UDFA)		
		WR	Johnathan Lloyd (UDFA)		
		LB	Clay Matthews (FA)		
		LB	Natrez Patrick (UDFA)		
		LB	Troy Reeder (UDFA)		
		DT	Boogie Roberts (UDFA)		
		WR	Nsimba Webster (UDFA)		
		S	Eric Weddle (FA)		
		QB	John Wolford (FA)		
2018	T Joe Noteboom (3)	DB	Dont'e Deayon (FA)	WR	Brandin Cooks (T-NE)
	OL Brian Allen (4a)	WR	KhaDarel Hodge (FA)	СВ	Marcus Peters (T-KC)
	DE John Franklin-Myers (4b)	Т	Kyle Murphy (FA)	СВ	Aqib Talib (T-DEN)
	LB Micah Kiser (5a)	WR	JoJo Natson (FA)	DB	Darious Williams (W-BAL)
	OLB Ogbonnia Okoronkwo (5b)	DB	Steven Parker (UDFA)	DE	Dante Fowler Jr. (T-JAX)
	RB John Kelly (6a)	WR	Austin Proehl (FA)		
	OL Jamil Demby (6b)	СВ	Ramon Richards (UDFA)		
	DL Sebastian Joseph (6c)				
	OLB Trevon Young (6d)				
	LB Travin Howard (7a)				
	DL Justin Lawler (7b)				
2017	TE Gerald Everett (2)	QB	Brandon Allen (FA)	С	Austin Blythe (W-IND)
	WR Cooper Kupp (3a)	RB	Justin Davis (UDFA)	C/G	Aaron Neary (W-PHI)
	S John Johnson III (3b)	СВ	Dominique Hatfield (UDFA)		
	WR Josh Reynolds (4a)	TE	Johnny Mundt (UDFA)		
	OLB Samson Ebukam (4b)	СВ	Nickell Robey-Coleman (FA)		
	DT Tanzel Smart (6)	Т	Andrew Whitworth (FA)		
		WR	Robert Woods (FA)		
2016	QB Jared Goff (1)	DE	Morgan Fox (UDFA)	S	Marqui Christian (W-AZ)
	TE Tyler Higbee (4a)	LB	Cory Littleton (UDFA)		
	WR Michael Thomas (6c)	СВ	Kevin Peterson (FA)		
2015	RB Todd Gurley II (1)	RB	Malcolm Brown (UDFA)	CB	Troy Hill (W-NE)
	T Rob Havenstein (2)		. ()		,,
	LB Bryce Hager (7)				
	LD DIVOG Hayel (1)				
2014	DT Aaron Donald (1)				

2011 LS Jake McQuaide (UDFA)

DL Michael Brockers (1)

K Greg Zuerlein (6)

2012

Johnny Hekker (UDFA)



TRANSACTIONS: Signed with the Los Angeles Rams (2/7/19)... signed to the Rams practice squad (9/20/18)...waived by the Rams (9/19/18)...placed on injured reserve (12/20/17)...signed by the Rams (9/3/17)...waived by the Jaguars (9/2/17)...originally selected by the Jacksonville Jaguars in the sixth round of the 2016 NFL Draft (201st overall).

PRO: In his third season on the Rams roster...originally drafted by Jacksonville.

2018 SEASON: Declared inactive Weeks 1-2...spent Weeks 3-17 and the postseason on the Rams practice squad.

2017 SEASON: Declared inactive Week 1 through Week 15, before being placed on injured/reserve (12/20/17).

2016 SEASON: Spent the season with the Jacksonville Jaguars.

COLLEGE: Made 38 career starts at QB, including final 34 games of his career, which was the longest streak for an Arkansas QB since joining the SEC in 1992...totaled 7,463 passing yards,

which ranks third in program history...finished collegiate career ranked second in program history in pass completions (583), second in attempts (1,016) and third in completion percentage (57.4)...his 64 career passing touchdowns is a school record... as a senior in 2015, started and participated in all 13 contests and ended the season going 244-of-370 passing for 3,440 yards and 30 passing touchdowns along with one rushing touchdown... the 30 passing touchdowns ranks second in single-season school history and second in the SEC.

PERSONAL: Attended Fayetteville (Ark.) High School and was rated as the fifth-best pro-style quarterback in the nation... honored with the Landers Award, given annually to the top prep football player in the state of Arkansas...led Fayetteville High School to the Arkansas Class 7A state title game in 2010, finishing the season with a 10-4...son of Bobby, the Razorbacks' director of high school and NFL relations, and Marcela Allen and has a younger brother, Austin, who is a free agent quarterback.



TRANSACTIONS: Selected by the Rams in the fourth round (111th overall) of the 2018 NFL Draft (4/28/18).

PRO: Second-year pro out of Michigan state, played in 13 regular season games during his rookie campaign and all three postseason contests.

2018 SEASON: Played in 13 games during his rookie season in addition to three postseason games...at Oakland (9/10): Made NFL debut...played nine special teams snaps...vs. Arizona (9/16): Made offensive debut, playing seven snaps at center in the fourth quarter...vs. Minnesota (9/27): Played seven special teams snaps...at Seattle (10/7): Played six special teams snaps... at New Orleans (11/4): Played seven special teams snaps... at New Orleans (11/4): Played nine special teams snaps... at Detroit (12/2): Played six special teams snaps... at Chicago (12/9): Played three snaps at the center position, in addition to three special teams snaps...vs. Philadelphia (12/16): Played five special teams snaps...vs. Arizona (12/23): Played eight offensive snaps in the fourth quarter in addition to six special teams snaps throughout the game...vs. San Francisco (12/30): Played 18 snaps at the center position late in the game in addition to eight plays on special teams...Divisional Round vs. Dallas (1/12/19): Made postseason debut...played seven special teams snaps... Championship Round at New Orleans (1/20/19): Played seven special teams snaps...Super Bowl LIII (2/3/19): Played two special teams snaps...Super Bowl LIII (2/3/19): Played two special teams snaps...

COLLEGE: Four-year letter winner, played in 51 career games, including 38 starts (17 at center, 16 at left guard, five at right guard)...was voted a 2017 team captain...earned second-team All-Big Ten accolades three straight years (2015-17)...extremely durable lineman finished his career starting in 28 consecutive games, including all 13 games at center in 2017...three-time Academic All-Big Ten honoree...versatile lineman played both guard spots and center throughout his collegiate career...as a senior in 2017, led the offensive line with 98 knockdowns...played a team-high 977 snaps...voted the team's most inspirational player (Biggie Munn Award) on offense...received the Downtown Coaches Club Award, given to the team's most outstanding offensive player and the Up Front Award (most outstanding lineman: offense)...named a semifinalist for the William V. Campbell Trophy, widely known as the 'Academic Heisman'...was the 2017 Michael R. Sadler Scholar-Athlete Award recipient (top Division I college football scholar-athlete in state of Michigan)...

as a junior in 2016, was one of only three players on the team and the only offensive lineman to start all 12 games...named second-team All-Big Ten choice by the media and third-team pick by the coaches...appeared in all 14 games, including 12 starts (10 at left guard; two at center) as a sophomore in 2015...collected 82.5 knockdowns during the regular season, second most on the team...as a freshman in 2014, named a first-team Freshman All-American by the Football Writers Association of America and Scout.com.

PERSONAL: Three-year starter at Hinsdale Central for Coach Rich Tarka...earned first-team all-state honors (8A) from the Illinois High School Coaches Association and Chicago Tribune as a senior...two-time All-West Suburban Conference first-team honoree... also played on the defensive line recorded 16 tackles, including three for losses and 1.0 sack (11 yards), along with an interception and fumble recovery in 2013...first wrestler in Hinsdale Central history to win four state medals (second at 285 pounds in 2014; first at 285 in 2013; third at 285 in 2012; third at 215 in 2011)...as a junior, won the 2013 3A state wrestling championship at heavyweight (285 pounds), finishing the season with a perfect 48-0 record...nearly claimed back-to-back state titles at 285 pounds, but lost in overtime in the championship match; finished his senior year with a 45-2 record...ranked sixth nationally at 285 pounds by IntermatWrestle.com...also won the state title in the shot put in 2013...selected Chicago Sun-Times Male Athlete of the Year for 2013-14...was named the No. 1 Doings/Pioneer Press West Group sports story of 2013...son of John and Leslie Allen.. his older brother, Jack, was a four-year letter winner (2012-15) and two-time first-team All-American center (2014-15) at Michigan State; he spent his rookie season (2016) in the NFL with the New Orleans Saints...his younger brother, Matt, is an offensive lineman at Michigan State...majored in economics.

Allen's Career Games/Starts:

Year	Teams	GP/GS
2018	Los Angeles Rams	13/0
	Postseason	3/0
Totals		13/0
	Postseason	3/0



TRANSACTIONS: Claimed by the Rams off waivers (5/16/17)... waived by the Colts (5/15/17)...drafted by the Indianapolis Colts in the seventh round (No. 248 overall) in the 2016 NFL Draft.

PRO: Fourth-year pro, joined the Rams via waivers in 2017... appeared in 40 career regular season games with 18 starts and started three-of-four postseason contests.

2018 SEASON: Started all 16 games and was part of the offensive line that was named Ford Built Tough Offensive Line of the Year...helped pave the way for RB Todd Gurley II to lead the league in scoring with 21 total touchdowns...vs. Chargers (9/23): Started at right guard...provided time for QB Jared Goff to throw for 350-plus yards in consecutive games...vs. Minnesota (9/27): Started at right guard...provided time for QB Jared Goff to post a perfect QB rating and third-straight game with 350plus yards while completing over 75 percent of his passes, the longest streak in league history...at Seattle (10/7): Started at right guard...led the way for QB Jared Goff to rush for two yards on a game-clinching fourth-and-one attempt...at Denver (10/14): Started at right guard...helped pave the way for RB Todd Gurley Il to post a career-best 208 yards rushing (7.4 yards/rush) and two touchdowns...at San Francisco (10/21): Started at right guard...opened holes for RB Todd Gurley II to score three total touchdowns...vs. Green Bay (10/28): Started at right guard... paved the way for RB Todd Gurley II to amass 195 yards from scrimmage....played all 78 offensive snaps...vs. Seattle (11/11): Started at guard...paved the way for RB Todd Gurley II to amass 160 scrimmage yards...vs. Kansas City (11/19): Played all 80 offensive snaps...provided a pocket for QB Jared Goff to complete 31-of-49 passing attempts for 413 yards...at Detroit (12/2): Started at guard...paved the way for RB Todd Gurley II to rush for 132 yards and two touchdowns...played all 69 offensive snaps... vs. Arizona (12/23): Start at guard...played all 68 offensive snaps...paved the way for newly signed RB C.J. Anderson to rush for 167 yards and a touchdown...vs. San Francisco (12/30): Started at right guard...played all 73 offensive snaps...blocked for RB C.J. Anderson to record his second-consecutive 130-plus yard rushing game...Divisional Round vs. Dallas (1/12/19): Started at right guard...paved the way for two running backs to record 100-plus yards rushing...blocked for the Rams to amass 273 total rushing yards...Championship Round at New Orleans (1/20/19): Started at right guard...provided time for QB Jared Goff to throw for 297 yards...Super Bowl LIII (2/3/19): Started at right guard in Super Bowl debut...played all 65 offensive snaps.

2017 SEASON: Saw action in all 16 regular season games and made one start...at **San Francisco** (9/21): Entered the game at center after John Sullivan sustained an injury...played 36 snaps at

center and aided a line that helped produce 126 yards rushing on 32 carries (3.9 avg.)...vs. Arizona (10/22): Saw action at center and on special teams...entered game at center after John Sullivan sustained an injury...vs. San Francisco (12/31): Started at left guard...Wild Card vs. Atlanta (1/6/18): Saw action on special teams.

2016 SEASON: Competed in eight games and made one start at right guard...saw action in his first career NFL game as an eligible lineman and on special teams in a Week 3 win against San Diego (9/25)...first career start at right guard in a Week 4 contest against Jacksonville...participated on special teams Weeks 5-9 and Week 15

COLLEGE: Saw action in 52 games with 51 starts as a four-year starter for lowa...helped bolster a Hawkeye offensive line that allowed the team to start the 2015 campaign 12-0 and earn a spot in the Big Ten Championship and Rose Bowl games...started all 14 games in 2015 and named a team captain...an All-American third-team selection by Associated Press...in 2014, started all 13 games including six games at C, one at RG, and the final six at LG...started all 13 games at C in 2013 and helped the Hawkeyes to an 8-4 record and an Outback Bowl appearance as a redshirt sophomore...played in 10 games earning nine starts at right guard as a redshirt freshman in 2012...redshirted as a true freshman in 2011.

PERSONAL: Name pronounced "BLY-th"...attended Williamsburg (lowa) High School where he was a senior captain, two-time first team all-state selection, three-time first team all-district and All-America honorable mention...a member of the high school wrestling team where he earned three consecutive state heavyweight wrestling titles and placed second as a freshman...holds the state record with 143 career pins...studied communications at lowa.

Blythe's Career Games/Starts:

Year	Teams	GP/GS
2018	Los Angeles Rams	16/16
	Postseason	3/3
2017	Los Angeles Rams	16/1
	Postseason	1/0
2016	Indianapolis Colts	8/1
Totals		40/18
	Postseason	4/3



TRANSACTIONS: Signed by Los Angeles (3/19/19)...released by the Jaguars (3/13/19)...originally drafted by Jacksonville in the first round (3rd overall) of the 2014 draft.

PRO: Ranks second in Jaguars history in career passing yards (17,646), pass attempts (2,632), pass completions (1,561) and passing touchdowns (103)...the first player in Jacksonville history to have multiple games with four-plus passing touchdowns (five games)...joins Russell Wilson, Cam Newton and Jeff Garcia as the only players in NFL history to throw for at least 15,000 yards and rush for at least 1,500 yards in their first five NFL seasons.

2018 SEASON: Selected as an offensive captain by his teammates for the 2018 season...played in 13 games with 12 stars... completed 243-of-403 passes (60.8 percent) for 2,718 yards, 13 touchdowns and 11 interceptions for a 79.8 QB rating...rushed for 365 yards on 58 carries (6.3 yards/rush)...at New York Giants (9/9): Completed 18-of-31 passes for 176 yards, one touchdown, one interception and rushed four times for 42 yards, including a career-long rush of 41 yards...vs. New England Patriots (9/16): Completed 29-of-45 passes (64.4 percent) for 376 yards, four touchdowns and one interception...his 376 passing yards were the third-most in a game in his career and the most ever in a Jaguars victory...vs. Tennessee (9/23): Completed 21-of-34 passes (61.8 percent) for 155 yards...rushed for 27 yards on five carries...vs. New York Jets (9/30): Passed David Garrard (16,003) and moved into second on the team's all-time passing yardage list, and also passed Garrard (1,406) and moved into second on the team's all-time pass completions list...completed 29-of-38 passes (76.3 percent) for a then career-high 388 yards, two touchdowns and one interception for a passer rating of 114.8...rushed three times for 28 yards...at Kansas City (10/7): Completed 33-of-61 passes for a career-high 430 yards, one touchdown and four interceptions...rushed four times for 34 yards, including a 21-yard touchdown run...his 430 yards passing are the second-most passing yards in Jaguars history...at Dallas (10/14): Completed 15-of-26 passes for 149 yards, one touchdown and one interception...rushed four times for 22 yards...at Indianapolis (11/11): Completed 26-of-38 passes (68.4 percent) for 320 yards and two touchdowns...his 20th career 300-yard passing game, which ties Peyton Manning for sixth-most in NFL history through a player's first five seasons.

2017 SEASON: Started all 15 games...completed 315-of-523 passes (60.2 percent) for 3,687 yards, 21 touchdowns and 13 interceptions for a 84.7 QB rating...marked his third-consecutive season with more than 3,500 passing yards and 20 touchdowns... finished the postseason completing 49-of-85 passes for 549 yards, 3 touchdowns and no interceptions for a franchise-best 91.0 passer rating in the postseason...vs. Tennessee (9/17): Completed 20-of-34 passes (58.8 percent) for 223 yards, one touchdown and two interceptions...added four rushes for 29 yards...vs. Baltimore (9/24): Completed 20-of-31 passes for 244 yards, four touchdowns...rushed for 18 yards on three carries... vs. Los Angeles (10/15): Completed 23-of-35 passes for 241 yards, one touchdown and one interception...at Indianapolis (10/22): Completed 18-of-26 passes (69.2 percent) for 330 yards and one touchdown...threw for a career-high 282 yards in the first half...finished game with 124.7 QB rating...vs. Los Angeles

Chargers (11/12): Completed 29-of-51 passes for 273 yards, one touchdown, two interceptions...rushed for 34 yards on five carries...led an 11-play, 84 yard drive (all passes) that concluded with a WR Marqise Lee TD to tie the game in the third quarter...vs. Houston (12/17): Completed 21-of-29 passes (72.4 percent) for 326 yards, three touchdowns and a career-high 143.8 QB rating... at San Francisco (12/24): Completed 30-of-52 passes (64.0 percent) for a then career-high 382 yards, two touchdowns and three interceptions...rushed for 31 yards on five attempts...AFC Championship at New England (1/21/18): Completed 23-of-36 passes (63.9 percent) for a single-game postseason Jaguars record 293 yards...added one touchdown for a QB rating of 98.5.

2016 SEASON: Started all 16 games...completed 368-of-625 passes, both being single-season Jaguars records, for 3,905 yards, 23 touchdowns and 16 interceptions with a 78.8 passer rating...marked his second-consecutive season with more than 3,500 passing yards and 20 touchdowns, the first player in Jacksonville history to achieve this feat...threw his 1,000th career completion against Indianapolis in Week 17 to become the sixthfastest player in NFL history...was one-of-two players (Atlanta's Matt Ryan) in the league responsible for a touchdown (passing/ rushing/ receiving) in every game of 2016...vs. Green Bay (9/11): Completed 24-of-39 passes (61.5 percent) for 320 yards, one touchdown and one interception for an 85.4 passer rating...his 187 first-half passing yards were most for his career...the 320 yards are the most by a Jaguars quarterback on kickoff weekend in franchise history...vs. Baltimore (9/25): Completed 24-of-38 passes (63.2 percent) for 194 yards, two touchdowns and three interceptions for a 60.6 passer rating...eclipsed 50-career passing touchdowns in his 33rd career game, becoming the fastest Jaguars quarterback to 50 career passing touchdowns, surpassing the previous mark set by Mark Brunell (41 games)...at Chicago (10/16): Completed 20-of-33 passes (60.6 percent) for 271 yards, one touchdown and one interception for an 84.3 passer rating...trailing 16-10 with 3:18 remaining in the fourth quarter, Bortles engineered a four-play, 78-yard drive that culminated in a 51-yard touchdown pass to WR Arrelious Benn with 2:58 remaining...the victory marked Bortles' fifth come-from-behind fourth-quarter victory...vs. Tennessee (12/24): Completed 26-of-38 passes for 325 yards and one touchdown...his 103.5 passer rating was a season-high and his best mark since he posted a 124.5 passer rating at New Orleans on Dec. 27, 2015...also had a receiving touchdown on a throw-back pass from WR Marqise Lee, becoming the first player in NFL history to record 300plus passing yards and at least one receiving touchdown...at Indianapolis (1/1/17): Completed 25-of-39 passes for 301 yards, one touchdown and posted a 96.2 passer rating...threw for 300-plus yards in back-to-back games for the second time during the 2016 season and the fourth time in his career.

2015 SEASON: Completed 355-of-606 passes (58.6 percent) for 4,428, 35 touchdowns and 18 interceptions for an 88.2 passer rating...set single-season franchise records for yards, completions, attempts and touchdowns...threw a touchdown in 15-straight games from 9/13/15 to 12/27/15, the longest streak in Jaguars history...threw for the NFL's second-most passing touchdowns (35) in 2015, behind only New England's Tom Brady...joins Dan Marino (1984) as the only first or second-year quarterbacks in

NFL history to throw for 4,400-plus yards and 35-plus touchdowns in a single season...became the youngest QB in NFL history to throw for 4,000-plus yards and 35-plus touchdowns and rush for 300-plus yards in a season...the only other players in NFL history to achieve the feat are Daunte Culpepper (2004) and Steve Young (1998)...finished the season with 72 completions of 20-plus yards, the most in the NFL and the most in a season in Jaguars history (the previous record for completions of 20-plus yards by a Jaguars quarterback was 44, set by Mark Brunell in 1997 and 2001 and David Garrard in 2004)...threw for 300-plus yards on six occasions in 2015, tied for the most 300-yard passing games by a Jaguars QB in a single season...youngest quarterback in NFL history to throw for at least 25 touchdowns and rush for at least one touchdown in a single season...vs. Carolina (9/13): Became the second quarterback in franchise history to start on opening day before turning 24 years old...completed 22-of-40 for 183 yards and one touchdown, while also rushing four times for 26 yards (6.5 yards/rush)...surpassed 3,000 career passing yards on a six-yard touchdown completion to Rashad Greene in the second quarter... his 22 completions are tied for the seventh-most in a season opener in Jacksonville history...at Indianapolis (10/4): Completed 28-of-50 passes (56.0 percent) for 298 yards and one touchdown for an 80.2 passer rating...the 50 pass attempts by Bortles were the most of his career and the fifth-most in Jaguars history...joins Byron Leftwich (54), Mark Brunell (52, 50) and Chad Henne (51, 51) as the only players in Jaguars history to register 50-plus pass attempts in a single game...at New York Jets (11/8): Completed 24-of-40 passes for a career-high 381 yards, two touchdowns and two interceptions...381 passing yards were fourth-most in Jaguars history...joins Mark Brunell as the only quarterbacks in franchise history to throw for 375-plus yards in a single game...has thrown for two-plus touchdowns in four consecutive games, tying the franchise record for most consecutive games with two-plus passing TDs (Chad Henne in 2013 and David Garrard in 2007)... at Tennessee (12/6): Completed 24-of-36 passes for 322 yards and a career-high five touchdowns...became the youngest player in NFL history to throw for 320-plus yards, five-plus touchdowns and no interceptions in a single game...his five touchdowns is the most by a Jaguars quarterback in a single game...joins Dan Marino (22, 1984) and Matthew Stafford (23, 2011) as the only QBs age 23-or-younger in NFL history to throw for 27 or more touchdowns through the first 12 games of the season...tallied a career-high 134.5 passer rating...at New Orleans (12/27): Completed 27-of-35 passes (77.1 percent) for 368 yards, four touchdowns and two interceptions for a passer rating of 124.5, his third highest of the season...Bortles' 77.1 completion percentage was the second-highest in his NFL career...in the second half, completed 18-of-21 passes (85.7 percent) for 288 yards, three touchdowns and no interceptions for a perfect 158.3 passer rating.

2014 SEASON: Set franchise single-season records for a rookie with 2,908 passing yards and 280 completions while throwing for 11 touchdowns...led all NFL quarterbacks with a 7.48 average per rush, rushing 56 times for 419 yards...marked the highest single-

season rushing average by a quarterback in team history and his 419 rushing yards were second-most in team history (480, Mark Brunell, 1995)...finished with 37 completions of 20-plus yards... became 16th quarterback in Jaguars history to start a game and was one of seven rookie quarterbacks to make their NFL debut in 2014...took over as the team's starting QB in Week 4 and started the final 13 games...was 280-of-475 passing for 2,908 yards with 11 touchdowns and 17 interceptions for a 69.5 rating...had 21 completions of 25-plus yards...rushed for 419 yards on 56 carries (7.48 yards/rush), the highest average by a NFL QB and secondmost rushing yards by a Jaguars quarterback in a season...vs. Indianapolis (9/21): Made his NFL debut after he was inserted into the lineup to start the second half and finished 14-of-24 passing for 223 yards with two touchdowns and two interceptions for an 82.5 passer rating...had four completions of 20-plus yards including a 63-yard touchdown pass to Allen Hurns...also had 30 rushing yards including a 20-yard rush...engineered the offense to 289 yards in the second half after the club managed only 55 yards in the first half...at San Diego (9/28): Made first career start and totaled 29 of 37 passing for 254 yards with one touchdown and two interceptions for an 81.7 passer rating...completed 78.4 percent of his passes, the highest in NFL history for a rookie quarterback in his first career start with a minimum 30 attempts... posted five carries for 24 yards...his 29 completions set singlegame Jacksonville record by a rookie and his completions, attempts and yards were most by a Jaguars rookie quarterback in first career start...at Tennessee (10/12): Threw for 336 yards and one touchdown on 32-of-46 passing (69.6 percent), tying Byron Leftwich (10/5/03 vs. San Diego) for most passing yards by a rookie in team history...the 46 attempts and 32 completions were the most in Jaguars history by a rookie...had a 59-yard completion to TE Clay Harbor and hooked up with Harbor for a 20-yard touchdown pass in the fourth quarter...led team in rushing with five carries for 38 yards.

COLLEGE: Played in 37 games with 30 starts...declared for the NFL Draft following his junior season...compiled a 22-5 record as a starter...career totals included 585-of-891 passing for 7,598 yards with 56 touchdowns and 19 interceptions...ranked fourth in school history for passing yards and touchdowns...as a junior, finished 259-of-382 passing (67.8 percent) for 3,581 yards with 25 touchdowns and nine interceptions...led UCF to a 12-1 mark and a Fiesta Bowl win...named MVP of the Fiesta Bowl with a win over Baylor, throwing for 301 yards and three touchdowns...majored in interpersonal/organizational communication and minored in sports and fitness.

PERSONAL: Attended Oviedo High School where he finished his career by setting Seminole County records with 5,576 yards and 53 touchdowns...earned MVP award at the Central Florida All-Star game following senior year...also lettered in baseball...his brother, Colby, was drafted by the Detroit Tigers in the 22nd round of the 2017 MLB Draft...the son of Suzy and Rob Bortles.

BLAKE BORTLES NFL STATISTICS



					REGU	JLAR SE Passino						
Year	Team	G/S	Att.	Comp.	Pct.	Yards	Yds/Att.	TD	Int.	Long	Sack-Yards	Rating
2014	Jacksonville Jaguars	14/13	475	280	58.9	2,908	6.1	11	17	63t	55-345	69.5
2015	Jacksonville Jaguars		606	355	58.6	4,428	7.3	35	18	90t	51-320	88.2
2016	Jacksonville Jaguars		625	368	58.9	3,905	6.2	23	16	51t	34-197	78.8
2017	Jacksonville Jaguars	16/16	523	315	60.2	3,687	7.0	21	13	75t	24-123	84.7
2018	Jacksonville Jaguars	13/12	403	243	60.3	2,718	6.7	13	11	80t	31-173	79.8
Totals	•	75/73	2.632	1.561	59.3	17.646	6.7	103	75	90t	195-1.158	80.6

			Rushing			
Year	Team	Att.	Yards	Avg.	Long	TD
2014	Jacksonville Jaguars	56	419	7.5	34	0
2015	Jacksonville Jaguars	52	310	6.0	28	2
2016	Jacksonville Jaguars	58	359	6.2	27	3
2017	Jacksonville Jaguars	57	322	5.6	28	2
2018	Jacksonville Jaguars	58	365	6.3	41	1
Totals	ď	281	1,775	6.3	41	8

POSTSEASON

						Passing	4					
Year	Team	G/S	Att.	Comp.	Pct.	Yards	Yds/Att.	TD	Int.	Long	Sack-Yards	Rating
2017	Jacksonville Jaguars	3/3	85	49	57.6	594	7.0	3	0	45	5-32	91. <u>0</u>
Totals	•	3/3	85	49	57.6	594	7.0	3	0	45	5-32	91.0

Year	Team	Att.	Rushing Yards	Ava.	Lona	TD
2017	Jacksonville Jaquars	17	121	7.1	20	0
Totals	· ·	17	121	7.1	20	0

BLAKE BORTLES GAME-BY-GAME



2018 Jack	sonv	، ille،	lagu	ars										
							Yards/	1			Sack-			
Game	W/L	P/S	Att.	Comp.	Pct.	Yards	Att.	TD	Int.	Long				
at NYG 9/9	W	1/1	33	18	54.5	176	5.3	1	1	31	1-8 67.2			
NE 9/16	W	1/1	45	29	64.4	376	8.4	4	1	61t	0-0 111.0			
Ten 9/23	L	1/1	34	21	61.8	155	4.6	0	0	19	3-10 72.5			
NYJ 9/30	W	1/1	38	29	76.3	388	10.2	2	1	67t	2-11 114.8			
at KC 10/7	L	1/1	61	33	54.1	430	7.0	1	4	38	5-29 54.7			
at Dal 10/14	L	1/1	26	15	57.7	149	5.7	1	1	34t	3-10 70.8			
Hou 10/21	L	1/1	12											
Phi 10/28	L	1/1	41	24	58.5	286	7.0	1	0	37	4-21 88.1			
at Ind 11/11	L	1/1	38	26	68.4	320	8.9	2	0	80t	0-0 111.7			
Pit 11/18	L	1/1	18	10	55.6	104	5.8	0	0	26	6-40 72.5			
at Buf 11/25	L	1/1	23	12	52.1	127	5.5	1	2	29	3-20 46.8			
Ind 12/2	W	0/0				id Not Pl								
at Ten 12/6	L	0/0				id Not Pl								
Was 12/16	L	0/0				id Not Pl								
at Mia 12/23	W	1/0	6	5	83.3	39	6.5	0	0	19	1-6 93.8			
at Hou 12/30	L_	1/1	28	15	53.6	107	3.8	0	1_	22	3-18 47.8			
Totals	5-11	13/12	403	243	60.3	2,718	6.7	13	11	80t	31-173 79.8			

n	17	.lac	kson	ville	.lagi	uars

							t arus	/			Sack-	
Game	W/L	P/S	Att.	Comp.	Pct.	Yards	Att.	TD	Int.	Long	Yards	Rtg.
at Hou 9/10	W	1/1	21	11	52.4	125	6.0	1	0	20	0-0	86.4
Ten 9/17	L	1/1	34	20	58.8	223	6.6	1	2	29	2-12	63.7
Bal 9/24	W	1/1	31	20	64.5	244	7.9	4	0	35	0-0	128.2
at NYJ 10/1	L	1/1	35	15	42.9	140	4.0	1	1	28	1-4	52.1
at Pit 10/8	W	1/1	14	8	57.1	95	6.8	0	1	31	2-13	48.0
LA 10/15	L	1/1	35	23	65.7	241	6.9	1	1	22t	5-21	83.2
at Ind 10/22	W	1/1	26	18	69.2	330	12.7	1	0	52	1-0	124.7
Cin 11/5	W	1/1	38	24	63.1	259	6.6	1	0	37	0-0	91.9
LAC 11/12	W	1/1	51	28	54.9	278	5.4	1	2	36	3-10	60.3
at Cle 11/19	W	1/1	30	17	56.7	154	5.1	1	0	28	2-9	81.8
at Ari 11/26	L	1/1	33	19	57.6	160	4.8	0	1	24	3-32	57.6
Ind 12/3	W	1/1	35	26	74.3	309	9.4	2	0	32	1-8	119.8
Sea 12/10	W	1/1	27	18	66.7	268	9.9	2	0	75t	0-0	123.7
vs. Hou 12/17	W	1/1	29	21	72.4	326	11.2	3	0	73	1-0	143.8
at SF 12/24	L	1/1	50	32	64.0	382	7.6	2	3	32	1-2	75.6
at Ten 12/31	L	1/1	34	15	44.1	158	4.6	0	2	23	2-12	33.7
Totals	10-6	16/16	523	315	60.2	3,687	7.0	21	13	75t	24-123	84.7

2017 Postseason

					Yards/					Sack-				
Game	W/L	P/S	Att.	Comp.	Pct.	Yards	Att.	TD	Int.	Long	Yards	Rtg.		
Buf 1/7/18 *	W	1/1	23	12	52.2	87	3.8	1	0	20	2-12	75.8		
at Pit 1/14/18	^ W	1/1	26	14	53.8	214	8.2	1	0	45	0-0	94.1		
at NE 1/21/18	3! L	1/1	36	23	63.9	293	8.1	1	0	29	3-20	98.5		
Totals	2-1	3/3	85	49	57.6	594	7.0	3	0	45	5-32	91.0		
* D 4 A F	O 14/31-	10	0	- AD	4 A F	O D: :-:-	ID		O	- 10	-4 A F			

* Denotes AFC Wild Card Game, ^ Denotes AFC Divisional Round Game, ! Denotes AFC Championship

BLAKE BORTLES GAME-BY-GAME



2016 Jacksonville Jaguars

2016 Jack	SOM	/IIIe 、	Jagu	ars								
			•			,	Yards	1			Sack-	
Game	W/L	P/S	Att.	Comp.	Pct.	Yards	Att.	TD	Int.	Long	Yards	Rtg.
GB 9/11	L	1/1	39	24	61.5	320	8.2	1	1	38	3-20	85.4
at S.D. 9/18	L	1/1	50	31	62.0	329	6.6	2	2	35	2-10	77.8
Bal 9/25	L	1/1	38	24	63.2	194	5.1	2	3	20	4-26	60.6
Ind 10/2	W	1/1	33	19	57.6	207	6.3	2	0	42t	3-12	96.4
at Chi 10/16	W	1/1	33	20	60.6	271	8.2	1	1	51t	2-8	84.3
Oak 10/23	L	1/1	43	23	53.5	246	5.7	1	2	39	1-7	58.9
at Ten 10/27	L	1/1	54	33	61.1	337	6.2	3	0	31	2-15	97.5
at K.C. 11/6	L	1/1	41	22	53.7	252	6.1	2	1	51	2-8	78.5
Hou 11/13	L	1/1	49	32	65.3	265	5.4	2	1	19	2-18	84.1
at Det 11/20	L	1/1	35	22	62.9	202	5.8	2	2	29	0-0	73.8
at Buf 11/27	L	1/1	26	13	50.0	126	4.9	2	0	24	2-8	89.6
Den 12/4	L	1/1	42	19	45.2	181	4.3	0	2	21	1-2	37.9
Min 12/11	L	1/1	37	23	62.2	257	6.9	1	0	39	4-27	91.8
at Hou 12/18	L	1/1	28	12	42.9	92	3.3	0	1	15	2-9	36.6
Ten 12/24	W	1/1	38	26	68.4	325	8.6	1	0	37		103.5
at Ind 1/1/17	L_	1/1	39	25	64.1	301	7.7	1	0	42	2-13	96.2
Totals	3-13	16/16	625	368	58.9	3 905	62	23	16	51t	34-197	78 R

2015 Jacksonville Jaguars

ZUIU UUCK	30111	,,,,,	uyu	ais								
			•			,	Yards/	1			Sack-	
Game	W/L	P/S	Att.	Comp.	Pct.	Yards	Att.	TD	Int.	Long	Yards	Rtg.
Car 9/13	L	1/1	40	22	55.0	183	4.6	1	2	27	5-14	54.5
Mia 9/20	W	1/1	33	18	54.5	273	8.3	2	0	52	0-0	102.2
at NE 9/27	L	1/1	33	17	51.5	242	7.3	2	1	59t	2-6	83.1
at Ind 10/4	L	1/1	50	28	56.0	298	6.0	1	0	48	1-9	80.2
at TB 10/11	L	1/1	33	23	69.7	303	9.2	4	1	59	6-33	125.4
Hou 10/18	L	1/1	53	30	56.6	331	6.2	3	3	29t	3-20	70.6
Buf 10/25	W	1/1	29	13	44.8	182	6.3	2	1	31t	2-7	74.2
at NYJ 11/8	L	1/1	40	24	60.0	381	9.5	2	2	44	6-43	87.6
at Bal 11/15	W	1/1	45	22	48.9	188	4.2	2	1	21	3-20	65.8
Ten 11/19	W	1/1	30	21	70.0	242	8.1	1	1	38	4-24	91.2
S.D. 11/29	L	1/1	49	30	61.2	329	6.7	2	1	34	2-11	86.2
at Ten 12/6	L	1/1	36	24	66.7	322	8.9	5	0	67	2-20	134.5
Ind 12/13	W	1/1	30	16	53.3	250	8.3	3	0	80t	3-24	114.6
Atl 12/20	L	1/1	38	23	60.5	297	7.8	1	1	30	2-12	82.9
at NO 12/27	L	1/1	35	27	77.1	368	10.5	4	2	90t	2-21	124.5
at Hou 1/3/16	L	1/1	32	17	53.1	239	7.5	0	2	45	8-56	51.4
Totals	5-11	16/16	606	355	58.6	4,428	7.3	35	18	90	51-320	88.2

2014 Jacksonville Jaguars

							Sack-					
Game	W/L	P/S	Att.	Comp.	Pct.	Yards	Att.	TD	Int.	Long	Yards	Rtg.
at Phi 9/7	L	0/0			D	id Not Pl	ay			_		•
at Was 9/14	L	0/0			D	id Not Pl	ay					
Ind 9/21	L	1/0	24	14	58.3	223	9.3	2	2	63t	1-6	82.5
at S.D. 9/28	L	1/1	37	29	78.4	254	6.9	1	2	44	3-19	81.8
Pit 10/5	L	1/1	36	22	61.1	191	5.3	0	2	20	1-4	52.0
at Ten 10/12	L	1/1	46	32	69.6	336	7.3	1	1	59	6-39	88.6
Cle 10/19	W	1/1	31	17	54.8	159	5.1	1	3	31t	2-8	40.3
Mia 10/26	L	1/1	34	18	52.9	221	6.5	1	2	48t	4-20	58.6
at Cin 11/2	L	1/1	33	22	66.8	247	7.5	2	1	40t	2-14	96.4
Dal 11/9	L	1/1	37	22	59.5	290	7.8	0	1	53	4-28	73.0
at Ind 11/23	L	1/1	27	15	55.6	146	5.4	0	1	37	4-32	55.5
NYG 11/30	W	1/1	35	21	60.0	194	5.5	1	0	30t	7-54	84.7
Hou 12/7	L	1/1	39	20	51.3	205	5.3	1	1	35	4-17	64.6
at Bal 12/14	L	1/1	37	21	56.8	210	5.7	0	1	30	8-63	61.8
Ten 12/18	W	1/1	26	13	50.0	115	4.4	1	0	34	4-13	75.0
at Hou 12/28	L	1/1	33	14	42.4	117	3.5	0	0	24	5-28	52.2
Totals	3-13	1/1 33 14 42.4 11/ 3.5 0 0 24 5-28 52.2 3 14/13 475 280 58.9 2,908 6.1 11 17 63t 55-345 69.5										



TRANSACTIONS: Selected by the Rams in the first round (14th overall) of the 2012 NFL Draft (4/26/12).

PRO: Eighth-year pro has played in 107 career regular season games with 105 starts...started all four playoff games in his career, including Super Bowl LIII...recorded 462 career tackles (253 solo), with 20.0 sacks...named to the Pro Football Writers of America/Pro Football Weekly All-Rookie team in 2012...voted a captain for the 2018 season by his teammates.

2018 SEASON: Started all 16 games at defensive line...played in his 100th-career game in Week 9 and started his 100th-career game in Week 11...finished third among Rams defensive linemen with 54 tackles...recorded 1.0 sack and four quarterback hits... at Oakland (9/10): Started and recorded five tackles (four solo), tallied the Rams first sack of the 2018 season...vs. Chargers (9/23): Started and recorded two tackles (one solo)... vs. Minnesota (9/27): Started and recorded three tackles (one solo)...at Seattle (10/7): Started and recorded four tackles (one solo)...at Denver (10/14): Started at defensive end... led all defensive linemen with five tackles (four solo)...at San Francisco (10/21): Started at defensive end...finished with five tackles (four solo)...added two tackles for loss and one QB hit... vs. Green Bay (10/28): Started at defensive end...tallied two solo tackles, including one tackle for loss...at New Orleans (11/4): Started at defensive end, his 100th-career game played...led all defensive linemen with five tackles (four solo)...vs. Seattle (11/11): Started at defensive end...recorded three solo tackles... vs. Kánsas City (11/19): Started his 100th game...posted two tackles (one solo)...at Detroit (12/2): Started at defensive end... posted one solo tackle...added one QB hit...at Chicago (12/9): Started at defensive end...recorded six tackles (four solo)...vs. Philadelphia (12/16): Started at defensive end and played 48 defensive snaps...recorded five tackles (two solo)... vs. Arizona (12/23): Started at defensive end...recorded one solo tackle...vs. San Francisco (12/30): Started at defensive end...recorded four assisted tackles and one quarterback hit... Divisional Round vs. Dallas (1/12/19): Started at defensive end...posted two assisted tackles...Championship Round at New Orleans (1/20/19): Started at defensive end...recorded four tackles (two solo)... added one pass defensed, a tipped ball on the first play from scrimmage in the overtime period...Super Bowl LIII (2/3/19): Started at defensive end...recorded seven tackles, including five solo stops.

2017 SEASON: Started 15-of-16 regular season games, finished fifth on the team with 65 tackles...recorded 4.5 sacks, the secondmost in a season in his career...vs. Indianapolis (9/10): Led the team in tackles with six (three solo), including one tackle for loss...also notched one hit on the quarterback...at Dallas (10/1): Recorded five tackles (three solo), including one for loss...tallied 1.0 sack, two quarterback hits and two passes defensed...at Jacksonville (10/16): Collected five tackles (four solo), including one for loss...added 1.0 sack and one hit of the quarterback...vs. Houston (11/12): Registered four tackles (two solo), including one for loss...tallied 1.0 sack, a pass defensed and a hit on the quarterback...at Arizona (12/3): Made five tackles (three solo)... also blocked a field goal attempt...vs. Philadelphia (12/10): Started at defensive tackle...tallied three tackles (two solo), including one for a loss...notched 1.0 sack and one quarterback

hit...**Wild Card vs. Atlanta (1/6/18):** Made first career postseason started at defensive tackle...registered one tackle and 0.5 sack.

2016 SEASON: Started all 14 games he played, finished third among Rams defensive linemen with 58 tackles...at San Francisco (9/12): Recorded seven total tackles (two solo)...at New Orleans (11/27): Led the defensive line with six tackles (four solo)...also added two quarterback hits.

2015 SEASON: Started 16 games at defensive tackle...tallied 74 tackles (44 solo), 3.0 sacks, 18 quarterback pressures and six quarterback hits on the season... vs. Seattle (9/13): Established a new career-high in tackles with 13, good for the team lead in tackles...vs. Cleveland (10/25): Recorded four tackles (three solo)...vs. San Francisco (11/1): Sacked 49ers QB Colin Kaepernick for a 3-yard loss, his second sack of the season... registered six tackles (four solo)...vs. Detroit (12/13): Sacked QB Matt Stafford for an eight-yard loss...marked his third sack of the season and 14.5 career...also credited with two assisted tackles, two quarterback pressures and one hit on the quarterback.

2014 SEASON: Started 16 games...finished the season with 73 tackles (31 solo), two sacks and 14 quarterback pressures... **at San Francisco (11/2):** Tallied five tackles (four solo) and 1.0 sack, his first of the season...**at San Diego (11/23):** Tallied five tackles (two solo) and 1.0 sack...**at Seattle (12/28):** Posted a season-high 10 tackles (three solo).

2013 SEASON: Started 16 games at defensive tackle...led all Rams defensive linemen with 75 tackles...finished with a careerhigh 5.5 sacks on the year...vs. Jacksonville (10/6): Sacked Jaguars QB Blaine Gabbert for a 4-yard loss...marked his first sack of the season...tallied four tackles (two solo)...also caused one fumble...at Houston (10/13): Recorded 2.0 sacks on Texans QB Matt Schaub...marked second-consecutive game with a sack, pushes his season total to 3.5 and career to 7.5...added seven solo tackles, including three for loss...vs. Seattle (10/28): Tallied six tackles (one solo)...part of a defensive line that helped limit the Seahawks to just 44 rushing yards...vs. Chicago (11/24): Recorded two tackles (one solo)...also forced one fumble and had two quarterback pressures...at San Francisco (12/1): Sacked 49ers QB Colin Kaepernick...added a second sack on Kaepernick to give him four career multiple sack games...added seven tackles (two solo)...vs. New Orleans (12/15): Batted down a Saints K Garrett Hartley 36-yard field goal attempt...recorded six tackles (four solo) and one hit on the quarterback...at Seattle (12/29): Posted a season-high 10 tackles (eight solo), including two for

2012 SEASON: Named to Pro Football Weekly's All-Rookie Team...led all Rams defensive linemen in tackles (63) despite missing three games...also had 4.0 sacks and 13 quarterback pressures during rookie season...vs. Seattle (9/30): Saw his first NFL action, starting at defensive tackle...recorded two assisted tackles...vs. Green Bay (10/21): Started at defensive tackle... sacked Packers' QB Aaron Rodgers for a loss of four yards, his first career sack...notched a season-high seven tackles (four solo)...at San Francisco (11/11): Started at defensive tackle... split a sack on 49ers QB Alex Smith with DE Robert Quinn for a two-yard loss...notched a solo sack on Smith to give him 1.5 on the day and 2.5 on the season...also made five tackles (three

solo), one quarterback pressure and one hit on the quarterback... vs. San Francisco (12/2): Started at defensive tackle...notched a season-high among Rams defensive linemen in tackles with 11 (five solo), including one for loss...at Buffalo (12/9): Started at right defensive tackle...split a sack on Buffalo QB Ryan Fitzpatrick on the first drive of the game...tallied a solo sack for a loss of six yards to push his season total to 4.0...forced a RB Fred Jackson fumble, which was recovered by LB James Laurinaitis and returned four yards...marks the first forced fumble of his career... also made six tackles (five solo), including one for loss...added two quarterback pressures and two quarterback hits...at Tampa Bay (12/23): Started at defensive tackle...tallied five tackles (one solo)...tipped one pass that was intercepted by DE Eugene Sims.

COLLEGE: Earned Associated Press second-team All-Southeastern Conference honors...in two seasons at Louisiana State, Brockers appeared in 27 games, starting 15 contests at defensive tackle...credited with 79 tackles (34 solo), two sacks (16 yards), 11 tackles for loss (33 yards) and five quarterback pressures...caused two fumbles, blocked one kick, intercepted one pass and deflected three others.

PERSONAL: Attended Chavez High School in Houston, Texas, playing football for Lobos head coach Mike Jackson...a dominating defensive end that was considered among the top prospects in the state of Texas for the Class of 2009...was rated the 10th defensive end in the country and 23rd prospect in the state of Texas by Rivals.com...Scout.com regarded him as the nation's 16th defensive end, with both recruiting services giving him a four-star rating...added Super Prep All-American honors while leading the Lobos to the first round of the Texas Class 5A state playoffs in 2008, as he also earned First-Team All-Region and All-State honors as a senior...had previously established himself as one of the state's up-and-coming defenders after finishing his junior season with 59 tackles and 10.0 sacks in 2007...blocked one punt and one field goal...general studies major...one-of-five children of Tiffany Brockers...born Michael Seth Brockers in Houston, Texas...participated in numerous community events, including the Make-A-Wish Celebrity Server dinner, Motion for Kids Holiday Party Chair, Defensive Line Paintball Tournament to benefit St. Patrick Center and the All-Community Team Ticket program - Brockers' Show Stoppers...married to Faith, they have two kids: Makaela and Makhi.

MICHAEL BROCKERS NFL STATISTICS



	REGULAR SEASON														
	Tackles Interceptions											Fumbles			
Year	Team	G/S	Total	Solo	Asst.	Sacks	Yards	Int.	Yards	Long	TD	PD	FF	FR	Yards
2012	St. Louis Rams	13/12	63	31	32	4.0	18.5	0	0	0	0	2	1	0	0
2013	St. Louis Rams	16/16	75	40	35	5.5	24.0	0	0	0	0	0	2	0	0
2014	St. Louis Rams	16/16	73	31	42	2.0	8.0	0	0	0	0	0	0	1	0
2015	St. Louis Rams	16/16	74	44	30	3.0	14.0	0	0	0	0	0	0	0	0
2016	Los Angeles Rams	14/14	58	33	25	0.0	0.0	0	0	0	0	3	1	0	0
2017	Los Angeles Rams	16/15	65	41	24	4.5	18.0	0	0	0	0	4	0	0	0
<u>2018</u>	Los Angeles Rams	16/16	54	33	21	1.0	3.0	0	0	0	0	0	0	00	0
Totals	-	107/105	462	253	209	20.0	85.5	0	0	0	0	9	4	1	0

	POSTSEASON														
		Tack	les		Interceptions								Fur	nbles	
Year	Team	G/S	Total	Solo	Asst.	Sacks	Yards	Int.	Yards	Long	TD	PD	FF	FR	Yards
2017	Los Angeles Rams	1/1	1	0	1	0.5	3.5	0	0	0	0	0	0	0	0
2018	Los Angeles Rams	3/3	13	7	6	0.0	0.0	0	0	0	0	1	0	0	0
Totals	<u> </u>	4/4	14	7	7	0.5	3.5	0	0	0	0	1	0	0	0

Additional Career Statistics: Blocked a field goal attempt at AZ (12/3/17), blocked a field goal attempt vs. NO (12/15/13).

Regular Season Single Game Career Highs:

Total Tackles – 13, vs. Seattle (9/13/15) Solo Tackles – 9, at Washington (9/20/15)

Sacks – 2.0, two times, last at San Francisco (12/1/13)

Postseason Single Game Career Highs:

Tackles – 7, vs. New England (2/3/19, Super Bowl LIII) Sacks – 0.5, vs. Atlanta (1/6/18, NFC Wild Card)

MICHAEL BROCKERS GAME-BY-GAME



0 0 0 **0 0** 0

2018 Los Angeles Rams Game WL P/S T S A Sk Yds Int Yds Lg TD PD FF FR Yds at Oak 9/10 W 1/1 5 4 1 1.0 3.0 0 0 0 0 0 0 0 0 0 0 Ari 9/16 W 1/1 2 0 2 0.0 0.0 0 0 0 0 0 0 0 0 0 Ari 9/16 W 1/1 1 0 0.0 0.0 0 0 0 0 0 0 0 0 0 Min 9/27 W 1/1 3 1 2 0.0 0.0 0 0 0 0 0 0 0 0 0 Min 9/27 W 1/1 4 1 3 0.0 0.0 0 0 0 0 0 0 0 0 0 at Sea 10/7 W 1/1 4 1 3 0.0 0.0 0 0 0 0 0 0 0 0 0 at Sea 10/7 W 1/1 5 4 1 0.0 0.0 0 0 0 0 0 0 0 0 at SF 10/21 W 1/1 5 4 1 0.0 0.0 0 0 0 0 0 0 0 0 GB 10/28 W 1/1 2 2 0 0.0 0.0 0 0 0 0 0 0 0 0 at NO 11/4 L 1/1 5 4 1 0.0 0.0 0 0 0 0 0 0 0 0 Sea 11/11 W 1/1 1 5 4 1 0.0 0.0 0 0 0 0 0 0 0 0 KC 11/19 W 1/1 2 1 1 0.0 0.0 0 0 0 0 0 0 0 0 KC 11/19 W 1/1 1 1 0 0.0 0.0 0 0 0 0 0 0 0 at Chi 12/2 W 1/1 1 1 0 0.0 0.0 0 0 0 0 0 0 0 Phi 12/16 L 1/1 5 2 3 0.0 0.0 0 0 0 0 0 0 0 0 at Ani 12/23 W 1/1 1 1 0 0.0 0.0 0 0 0 0 0 0 0 Totals 13.3 16/16 54 33 21 1.0 3.0 0 0 0 0 0 0 0 0 *Denotes NFC Divisional Playoff Game, ^ Denotes NFC Championship, ! Denotes Super Bowl LIII	2017 Los Angeles Rams Game WIL P/S T S A Sk Yds Int Yds Lg TD Ind 9/10 W 1/1 6 3 3 0.0 0.0 0 0 0 0 0 Was 9/17 L 1/1 4 4 0 0.0 0.0 0 0 0 0 0 at SF 9/21 W 1/1 5 3 2 1.0 1.0 0 0 0 0 Sea 10/8 L 1/1 4 2 2 0.0 0.0 0 0 0 0 0 At Jax 10/15 W 1/1 5 3 2 0.0 0.0 0 0 0 0 At Jax 10/15 W 1/1 5 3 2 0.0 0.0 0 0 0 0 At NYG 11/5 W 1/1 5 4 1 1.0 5.0 0 0 0 0 At NYG 11/5 W 1/1 5 4 1 0.0 0.0 0 0 0 At NYG 11/5 W 1/1 5 4 1 0.0 0.0 0 0 0 At NYG 11/5 W 1/1 4 2 2 1.0 3.0 0 0 0 0 At NYG 11/5 W 1/1 4 2 2 1.0 3.0 0 0 0 0 At MYG 11/5 W 1/1 4 2 2 1.0 3.0 0 0 0 0 At At 11/2 W 1/1 4 2 2 0.0 0.0 0 0 0 0 NO 11/26 W 1/1 4 2 2 0.0 0.0 0 0 0 0 NO 11/26 W 1/1 4 2 2 0.0 0.0 0 0 0 0 NO 11/26 W 1/1 4 2 2 0.0 0.0 0 0 0 0 At Sea 12/17 W 1/1 5 3 2 1.0 7.0 0 0 At Sea 12/17 W 1/1 1 0 1 0.5 2.0 0 0 0 Totals 11-5 16/15 65 41 24 4.5 18.0 0 0 0 *Denotes NFC Wild Card Playoff Game
2016 Los Angeles Rams Game	2015 St. Louis Rams Game W/L P/S T S A Sk Yds Int Yds Lg TD Sea 9/13 W 1/1 13 6 7 0.0 0.0 0 0 0 0 0 at Was 9/20 L 1/1 9 6 3 0.0 0.0 0 0 0 0 0 Pit 9/27 L 1/1 5 4 1 0.0 0.0 0 0 0 0 0 at GB 10/11 L 1/1 5 3 2 1.0 3.0 0 0 0 0 0 Cle 10/25 W 1/1 4 3 1 0.0 0.0 0 0 0 0 SF 11/1 W 1/1 6 4 2 1.0 3.0 0 0 0 0 SF 11/1 W 1/1 6 4 2 1.0 3.0 0 0 0 0 Chi 11/15 L 1/1 4 3 1 0.0 0.0 0 0 0 0 Chi 11/15 L 1/1 4 3 1 0.0 0.0 0 0 0 0 Chi 11/15 L 1/1 7 4 3 0.0 0.0 0 0 0 0 at Bal 11/22 L 1/1 7 4 3 0.0 0.0 0 0 0 0 Ari 12/6 L 1/1 3 0 3 0.0 0.0 0 0 0 Ari 12/6 L 1/1 3 0 3 0.0 0.0 0 0 0 Det 12/13 W 1/1 2 0 2 1.0 8.0 0 0 0 TB 12/17 W 1/1 3 1 2 0.0 0.0 0 0 0 at Sea 12/27 W 1/1 3 1 2 0.0 0.0 0 0 0 Totals 7-9 16/16 74 44 30 3.0 14.0 0 0 0
2014 St. Louis Rams Game W/L P/S T S A Sk Yds Int Yds Lg TD PD FF FR Yds Min 9/7 L 1/1 3 2 1 0.0 0.0 0 0 0 0 0 0 0 0 0 0 at TB 9/14 W 1/1 1 0 1 0.0 0.0 0 0 0 0 0 0 0 0 0 0 Dal 9/21 L 1/1 6 4 2 0.0 0.0 0 0 0 0 0 0 0 0 0 0 0 Phi 10/5 L 1/1 1 0 1 0.0 0.0 0 0 0 0 0 0 0 0 0 0 SF 10/13 L 1/1 4 3 1 0.0 0.0 0 0 0 0 0 0 0 0 0 0 0 SF 10/13 L 1/1 4 0 4 0.0 0.0 0 0 0 0 0 0 0 0 0 0 at KC 10/26 L 1/1 3 2 1 0.0 0.0 0 0 0 0 0 0 0 0 0 0 at SF 11/2 W 1/1 5 4 1 1.0 4.0 0 0 0 0 0 0 0 0 0 0 0 at SF 11/8 W 1/1 2 0 2 0.0 0.0 0 0 0 0 0 0 0 0 0 Den 11/16 W 1/1 2 1 1 0.0 0.0 0 0 0 0 0 0 0 0 0 at SD 11/23 L 1/1 5 2 3 1.0 4.0 0 0 0 0 0 0 0 0 0 0 at Was 12/7 W 1/1 5 2 0 2 0.0 0.0 0 0 0 0 0 0 0 0 0 Af 12/21 L 1/1 8 6 2 0.0 0.0 0 0 0 0 0 0 0 0 0 Af 12/21 L 1/1 8 2 6 0.0 0.0 0 0 0 0 0 0 0 0 0 Totals 6-10 16/16 73 31 42 2.0 8.0 0 0 0 0 0 0 0 0 0 0	2013 St. Louis Rams Game WL P/S T S A Sk Yds Int Yds Lg TD Ari 9/8 W 1/1 4 3 1 0.0 0.0 0
2012 St. Louis Rams Game W/L P/S T S A Sk Yds Int Yds Lg TD PD FF FR Yds at Det 9/9 L Was 9/16 W at Chi 9/23 L Sea 9/30 W 1/1 2 0 2 0.0 0 0 0 0 0 0 0 0 0 0 0 Ari 10/4 W 1/1 2 2 0 0.0 0 0 0 0 0 0 0 0 0 0 0 0 at Mia 10/14 L 1/1 1 0 1 0.0 0 0 0 0 0 0 0 0 0 0 0 GB 10/21 L 1/1 7 4 3 1.0 4 0 0 0 0 0 0 0 0 0 at SF 11/11 T 1/1 5 3 2 1.5 8 0 0 0 0 0 0 0 0 0 at Ari 11/25 W 1/1 6 3 3 0.0 0 0 0 0 0 0 0 0 0 0 at Ari 11/25 W 1/1 6 3 3 0.0 0 0 0 0 0 0 0 0 0 0 at SF 12/2 W 1/1 11 5 6 0.0 0 0 0 0 0 0 0 0 at SF 12/2 W 1/1 11 5 6 5.5 0 0 0 0 0 0 0 0 at SF 12/2 W 1/1 6 5 1 1.5 6.5 0 0 0 0 0 0 0 0 at SF 12/23 W 1/1 5 1 4 0.0 0 0 0 0 0 0 0 0 0 at SF 12/23 W 1/1 5 1 4 0.0 0 0 0 0 0 0 0 0 0 at SF 12/23 W 1/1 5 1 4 0.0 0 0 0 0 0 0 0 0 0 at SF 12/23 W 1/1 5 1 4 0.0 0 0 0 0 0 0 0 0 0 at SE 12/30 L 1/1 3 2 1 0.0 0 0 0 0 0 0 0 0 0 at Sea 12/30 L 1/1 3 2 1 0.0 0 0 0 0 0 0 0 0 0 Totals 7-8-1 13/12 63 31 32 4.0 18.5 0 0 0 0 0 0 2 2 1 0 0	



TRANSACTIONS: Signed to the Rams active roster (12/31/15)... added to the practice squad (9/6/15), after being released (9/5/15)...originally joined the team as an undrafted free agent (5/8/15)

PRO: Fourth-year pro has played in 40 regular season games and one playoff game...earned his first career start and set careerhighs in every offensive category in 2017 while also playing a prominent role on special teams.

2018 SEASON: at Oakland (9/10): Saw action at running back and on special teams...rushed once for five yards...caught two passes for nine yards...vs. Arizona (9/16): Saw action at running back and on special teams...led the team with 46 rushing yards on 12 carries...caught one pass on a successful two-point conversion...vs. Chargers (9/23): Saw action at running back and special teams...carried the ball five times for 42 yards (8.4 yards/ rush)...vs. Minnesota (9/27): Played on offense and special teams, did not record any stats...at Seattle (10/7): Played 14 special teams snaps...at Denver (10/14): Posted five rushing attempts for 24 yards...averaged 4.8 yards per rush...played 15 special teams plays...at San Francisco (10/21): Played on offense and special teams...led the team with a career-high 65 yards rushing...averaged 5.0 yards per carry...vs. Green Bay (10/28): Played on offense and special teams...recorded one rush for seven yards...at New Orleans (11/4): Played six offensive snaps and 10 special teams snaps...caught one pass for 18 yards and a touchdown, marked his first-career receiving touchdown... vs. Seattle (11/11): Appeared on offense and special teams... recorded one reception for 10 yards...vs. Kansas City (11/19): Played 14 offensive snaps and 15 special teams snaps...rushed four times for 15 yards...at Detroit (12/2): Rushed twice for a total of eight yards...at Chicago (12/9): Declared inactive.

2017 SEASON: Played in 11 regular season games and made one start...finished the season setting career-highs in carries (63), rushing yards (246), receptions (nine) and receiving yards (53)... **vs. Indianapolis (9/10):** Saw action on offense and special teams...recorded his first career touchdown on a three-yard rush... **at Jacksonville (10/16):** Saw action at running back and on

special teams...registered 17 yards on three carries...scooped up a Jaguars' blocked punt at their eight-yard line and ran it in for a touchdown...vs. Arizona (10/22): Saw action at running back... rushed for 48 yards on 11 carries...made a seven-yard reception... at New York Giants (11/5): Saw action at running back...rushed for a career-high 57 yards on a career-high 15 carries...at Seattle (12/17): Saw action at running back...rushed for 45 yards on 10 carries (4.5 avg.)...vs. San Francisco (12/31): Made first-career start at running back...had 14 carries for 54 yards...recorded a career-long 20-yard rush...Wild Card vs. Atlanta (1/6/18): Saw action at running back and on special teams...recorded 14 rushing yards on two carries.

2016 SEASON: Played in all 16 games, rushed 18 times for 39 yards...finished with three special teams tackles...at San Francisco (9/12): Recorded one rush for five yards and one reception for eight yards...vs. Buffalo (10/9): Saw action on offense and special teams...helped the Rams get into opponent territory with a career-long 26-yard reception in the fourth quarter...vs. Atlanta (12/11): Rushed four times for 14 yards, with a 10 yard long...at Seattle (12/15): Hauled in one pass for 12 yards while also rushing one time.

2015 SEASON: Played in one game for the Rams.

COLLEGE: Played at Texas for four seasons, appearing in 44 games (25 starts). In his four-year career with the Longhorns, Brown tallied 2,678 rushing yards on 630 carries (4.3 yards/rush) with 24 touchdowns. Also recorded 51 receptions resulting in 382 yards (7.5 yards/reception) and three touchdowns. As a true freshman in 2011, rushed for 742 yards and five touchdowns, earning the Big 12's Newcomer of the Year award. As a junior in 2013, Brown's 904 rushing yards and 1,099 all-purpose yards led the Longhorns. Started all 13 games at running back as a senior in 2014, was a second-team All-Big 12 selection.

PERSONAL: Born in Biloxi, Miss., on May 15, 1993...Brown's father, Tommy, played collegiately at Northwest Mississippi JUCO from 1982-84...graduated from Texas with a degree in physical culture and sports in December 2014.

MALCOLM BROWN NFL STATISTICS



	REGULAR SEASON												
				F	Receiving	g			Rushi	ing			
Year	Team	G/S	No.	Yards	Avg.	Long	TD	Att.	Yards	Avg.	Long	TD	
2015	St. Louis Rams	1/0	1	-2	-2.0	-2	0	4	17	4.3	13	0	
2016	Los Angeles Rams	16/0	3	46	15.3	26	0	18	39	2.2	10	0	
2017	Los Angeles Rams	11/1	9	53	5.9	16	0	63	246	3.9	20	1	
2018	Los Angeles Rams	12/0	5	52	10.4	18t	1	43	212	4.9	19	0	
Totals	•	40/1	18	149	8.3	26	1	128	514	4.0	20	1	

					POS	ISEASON	N .					
				F	Receivin	g			Rush	ing		
Year	Team	G/S	No.	Yards	Avg.	Long	TD	Att.	Yards	Avg.	Long	TD
2017	Los Angeles Rams	1/0	0	0	0.0	0	0	2	14	7.0	11	0
Totals		1/0	0	0	0.0	0	0	2	14	7.0	11	0

Additional Career Statistics: Returned a blocked punt 8 yards for a touchdown at Jacksonville (10/15/17). Special teams tackles: 2016

Regular Season Single Game Career Highs: Rushes – 15, at New York Giants (11/5/17) Rush yards – 65, at San Francisco (10/21/18)

Postseason Single Game Career Highs: Rushes – 2, vs. Atlanta (1/6/18, NFC Wild Card) Rush yards – 14, vs. Atlanta (1/6/18, NFC Wild Card)

MALCOLM BROWN GAME-BY-GAME



2018 Los A	ngele	s Ra							Duchi			
Game	W/L	P/S		eiving Yards	Δνα	Long	TD	Att.	Rushi		Long	TD
at Oak 9/10	W	1/0	2	18	9.0	9	0	AII.	5	5.0	5	0
							-	10	-			
Ari 9/16	W	1/0	0	0	0.0	0	0	12	46	3.8	19	0
LAC 9/23	W	1/0	0	0	0.0	0	0	5	42	8.4	14	0
Min 9/27	W	1/0	0	0	0.0	0	0	0	0	0.0	0	0
at Sea 10/7	W	1/0	0	0	0.0	0	0	0	0	0.0	0	0
at Den 10/14	W	1/0	0	0	0.0	0	0	5	24	4.8	9	0
at SF 10/21	W	1/0	1	6	6.0	0	0	13	65	5.0	10	0
GB 10/28	W	1/0	0	0	0.0	0	0	1	7	7.0	7	0
at NO 11/4	Ĺ	1/0	Ĭ.	18	18.0	18t	ĩ	Ó	Ò	0.0	Ö	Õ
Sea 11/11	W	1/0	1	10	10.0	10	Ó	Õ	Õ	0.0	Ö	Õ
KC 11/19	W	1/0	Ö	0	0.0	0	Õ	4	15	3.8	8	Õ
at Det 12/2	Ŵ	1/0	Õ	ŏ	0.0	Õ	Õ	2	8	4.0	7	ŏ
at Chi 12/9	ï	1,0	•	•	0.0		nactive		•	1.0	•	Ü
Phi 12/16	_					"	iacuv	C				
at Ari 12/13												
SF 12/30												
Totals	11-2	12/0	5	52	10.4	18t	1	43	212	4.9	19	0

2016 Los Angeles Rams														
				eiving					Rushin					
Game	W/L	P/S	No.			Long	TD	Att.	Yards		Long	TD		
at SF 9/12	L	1/0	1	8	8.0	8	0	1	5	5.0	5	0		
Sea 9/18	W	1/0	0	0	0.0	0	0	0	0	0.0	0	0		
at TB 9/25	W	1/0	0	0	0.0	0	0	0	0	0.0	0	0		
at Ari 10/2	W	1/0	0	0	0.0	0	0	0	0	0.0	0	0		
Buf 10/9	L	1/0	1	26	26.0	26	0	2	2	1.0	2	0		
at Det 10/16	L	1/0	0	0	0.0	0	0	0	0	0.0	0	0		
NYG 10/23	L	1/0	0	0	0.0	0	0	0	0	0.0	0	0		
Car 11/6	L	1/0	0	0	0.0	0	0	1	0	0.0	0	0		
at NYJ 11/13	W	1/0	0	0	0.0	0	0	0	0	0.0	0	0		
Mia 11/20	L	1/0	0	0	0.0	0	0	0	0	0.0	0	0		
at NO 11/27	L	1/0	0	0	0.0	0	0	3	9	3.0	4	0		
at NE 12/4	L	1/0	0	0	0.0	0	0	0	0	0.0	0	0		
Atl 12/11	L	1/0	0	0	0.0	0	0	4	14	3.5	10	0		
at Sea 12/15	L	1/0	1	12	12.0	12	0	1	-4	-4.0	-4	0		
SF 12/24	L	1/0	0	0	0.0	0	0	1	2	2.0	2	0		
Ari 1/1/17	L	1/0	0	0	0.0	0	0	5	11	2.2	4	0		
Totals	4-12	16/0	3	46	15.3	26	0	18	39	2.2	10	0		

2017 Los Angeles Rams Receiving Rushing														
Game	W/L	P/S		eiving Yards	Δνα	Long	TD	Att.			Long	TD		
Ind 9/10	W	1/0	0	0	0.0	0	0	7	16	2.3	5	1		
Was 9/17	Ë	1/0	1	-4	-4.0	-4	Õ	0	0	0.0	Ö	Ó		
at SF 9/21	W					1	nactive	е						
at Dal 10/1	W	1/0	1	14	14.0	14	0	1	0	0.0	0	0		
Sea 10/8	L	1/0	2	29	14.5	16	0	0	0	0.0	0	0		
at Jax 10/15	W	1/0	0	0	0.0	0	0	3	17	5.7	8	0		
Ari 10/22	W	1/0	1	7	7.0	7	0	11	48	4.4	11	0		
at NYG 11/5	W	1/0	0	0	0.0	0	0	15	57	3.8	16	0		
Hou 11/12	W						nactive							
at Min 11/19	L						nactive							
NO 11/26	W						nactive							
at Ari 12/3		1/0	^	0	0.0		nactive	9	E	E 0	E	0		
Phi 12/10 at Sea 12/17	L W	1/0	0	0	0.0	0	0	10	5 45	5.0	5	0		
at Ten 12/24	W	1/0 1/0	0	0	0.0	0	0	10	45 4	4.5 4.0	14 4	0		
SF 12/3	VV	1/1	4	7	1.8	5	0	14	54	3.9	20	0		
Totals	11-5	11/1	9	53	5.9	16	ŏ	63	246	3.9	20	<u>_</u>		
iouis	11-0	• • • •	•	00	0.0	10	·	00	240	0.5	20			
2017 Postseas	on													
ATL 1/6/18	L	1/0	0	0	0.0	0	0	2	14	7.0	11	0		
Totals	0-1	1/0	0	0	0.0	0	0	2	14	7.0	11	0		



TRANSACTIONS: Signed to the Los Angeles Rams as a free agent (5/2/19)...waived from the Redskins practice squad (1/7/19)... signed to the Redskins practice squad (11/26/18)...waived by the Titans (9/1/18)...activated to the Titans roster from practice squad (12/9/17)...added to the Titans practice squad (10/5/17)...waived by the Titans (10/3/17)...signed with the Titans (5/15/17).

PRO: First-year pro, appeared in one regular season game for the Titans during the 2017 season.

2018 SEASON: Spent the final four weeks of the regular season on the Redskins practice squad...a member of the Titans for the offseason and training camp.

2017 SEASON: Spent time on Tennessee's practice squad and active roster...apperaed in one game, a Week 14 contest at Arizona...did not record any stats.

COLLEGE: A two-time First-Team All-Big 12 selection at TCU...played in 43 games for the Horned Frogs, totaling 133 tackles (64 solo), 27.5 tackles for loss, 19.0 sacks, four fumble recoveries, three forced fumbles, three passes defensed and

one interception...in 2016, received First-Team All-Big 12 and Academic All-Big 12 recognition...played as a graduate student after earning his degree in May 2016...played in 13 games... recorded 49 tackles (25 solo) and 8.0 sacks...in 2017, as a junior, started all 13 games ...named First-Team All-Big 12 and Second-Team Associated Press All-Big 12...posted 47 tackles (25 solo), with 11.5 tackles for loss and 9.0 sacks...recorded three fumble recoveries and two pass breakups with a forced fumble...as a sophomore in 2014, appeared in all 13 games, including seven starts...totaled 33 tackles (10 solo) on the year with five for loss... found the end zone with a 33-yard interception return...redshirted his second season on campus in 2013...as a true freshman in 2012, appeared in four games, adding depth on the defensive line...made four solo tackles on the year.

PERSONAL: Prepped at Marcus High School...totaled 51 tackles, including 13.0 sacks, as a senior...named First-team All-District 8-5A his final year as a prep...received honorable-mention all-state.



41 CHRISTIAN

Safety // Midwestern St. // Spring, Texas

Ht./Wt.: 5-11/207 NFL Exp.: 4th (4th Rams) GP/GS, (Playoffs): 39/0, (3/0) Birth Date: 10/27/1994 Acquired: W(AZ)-2016

TRANSACTIONS: Acquired via waivers by the Rams (9/28/16)... released by the Cardinals (9/27/16)... originally entered the NFL as Arizona's fifth-round draft choice (167th overall) in the 2016 NFL Draft (5/6/16).

PRO: Fourth-year pro, acquired by the Rams via waivers from Arizona...appeared in 39 regular season games and three postseason contests for the Rams...tallied 39 career tackles on defense and 10 career special teams tackles.

2018 SEASON: Played in all 16 games...finished with 33 total tackles (26 solo), one pass defensed and one quarterback hit... vs. Arizona (9/16): Saw action on defense and special teams... recorded five tackles (four solo) on defense...vs. Chargers (9/23): Saw action on defense and special teams...recorded three solo tackles on defense...vs. Minnesota (9/27): Played on defense and special teams...recorded six tackles (five solo) on defense...added first-career pass defensed...at Seattle (10/7): Played on defense and special teams, recorded one assisted tackle...scooped up a deflected punt and returned it 11 yards...at Denver (10/14): Played 21 special teams snaps and posted one special teams tackle...played 26 defensive snaps and recorded two tackles (one solo)...vs. Kansas City (11/19): Played 34 special teams snaps and 18 defensive snaps...recorded one solo tackle on defense and one solo special teams stop...at Detroit (12/2): Contributed on defense and special teams...totaled three tackles (two solo) on defense...vs. Philadelphia (12/16): Played 10 snaps on defense in addition to 26 special teams plays... recorded one solo tackle on defense...vs. San Francisco (12/30): Played 38 defensive snaps and 15 special teams plays...recorded four defensive tackles (two solo)...Divisional Round vs. Dallas (1/12/19): Made his playoff debut...played two defensive snaps and 19 special teams snaps... Championship Round at New Orleans (1/20/19): Played 28 special teams snaps, tied for

the most on the team...**Super Bowl LIII (2/3/19):** Played one defensive snap and 22 special teams plays.

2017 SEASON: Appeared in 12 games before being placed on injured/reserve (12/27/17)...finished the regular season with six tackles on defense and four tackles on special teams...vs. Arizona (10/22): Saw action on defense and on special teams... collected one tackle...at Seattle (12/17): Saw action on defense and on special teams...had one solo tackle...added two tackles on special teams...at Tennessee (12/24): Saw action on defense and on special teams...registered one tackle on defense.

2016 SEASON: Played in 11 games in his rookie season before being placed on injured/reserve on December 19...finished the season with three special teams tackles...at Arizona (10/2): Made his NFL debut playing on defense and special teams...vs. Buffalo (10/9): Appeared on defense and special teams...recorded two special teams tackles...at New York Jets (11/13): Served as a key contributor on special teams, registered one special teams tackle.

COLLEGE: Finished his career at Midwestern State as the Mustangs' all-time leading tackler...a three-time First-Team All-Lone Star Conference selection...played in 41 games (30 starts)... recorded 295 tackles, three interceptions, four fumble recoveries, with one returned for touchdown, and three forced fumbles... as a special teams performer, returned a botched punt for a touchdown...in addition to being named a First-Team All-American, was the recipient of the Cliff Harris Award, an honor given to the nation's top small college defensive player as a senior.

PERSONAL: Name pronounced "MAR-key"...attended Spring High School in Spring, Texas...registered 90 tackles, two touchdowns and two fumble recoveries, making him a first-team All-District 13-5A selection as a senior in 2011.

MARQUI CHRISTIAN NFL STATISTICS

REGULAR SEASON



	1120027111 02710011														
		Tack	les				Inte	ercept	ions				Fur	nbles	
Year	Team	G/S	Total	Solo	Asst.	Sacks	Yards	Int.	Yards	Long	TD	PD	FF	FR	Yards
2016	Los Angeles Rams	11/0	0	0	0	0.0	0.0	0	0	0	0	0	0	0	0
2017	Los Angeles Rams	12/0	6	3	3	0.0	0.0	0	0	0	0	0	0	0	0
<u>2018</u>	Los Angeles Rams	16/0	33	26	7	0.0	0.0	0	0	0	0	1	0	0	0
Totals		39/0	39	29	10	0.0	0.0	0	0	0	0	1	0	0	0

POSTSEASON Tackles Interceptions Fumbles Year Team G/S Total Solo Asst. Sacks Yards Int. Yards Long TD PD FF FR Yards 2018 Los Angeles Rams 3/0 0

MARQUI CHRISTIAN GAME-BY-GAME



2018 Los Game at Oak 9/10 Ari 9/16 LAC 9/23 Min 9/27 at Sea 10/7 at Den10/14 at SF 10/21 GB 10/28 at NO 11/4 Sea 11/11 KC 11/19 at Det 12/2 at Chi 12/9 Phi 12/16 at Ari 12/23 SF 12/30 Totals	W/L W W W W W L W W 13-3	P/S 1/0 1/0 1/0 1/0 1/0 1/0 1/0 1/0 1/0 1/0	T 3 5 3 6 1 2 1 0 1 1 1 3 1 1 0 2 33	\$ 3 4 3 5 0 1 1 1 1 2 1 1 1 0 2 2 26 0	A 0 1 0 1 1 1 0 0 0 0 0 1 7 0 0	Sk 0.0 0.0 0.0 0.0 0.0 0.0 0.0 0.0 0.0 0.	Yds 0.0 0.0 0.0 0.0 0.0 0.0 0.0 0.0 0.0 0.	Int 0 0 0 0 0 0 0 0 0 0 0 0 0 0 0 0 0 0 0	Yds 0 0 0 0 0 0 0 0 0 0 0 0 0 0 0 0 0 0 0	Lg 0 0 0 0 0 0 0 0 0 0 0 0 0 0 0 0 0 0 0	TD 0 0 0 0 0 0 0 0 0 0 0 0 0 0 0 0 0 0 0	PD 0 0 0 0 1 0 0 0 0 0 0 0 0 0 0 0 0 0 0	0 0 0 0 0 0 0 0 0 0 0 0 0 0 0 0 0 0 0	FR 0 0 0 0 0 0 0 0 0 0 0 0 0 0 0 0 0 0 0	0 0 0 0 0 0 0 0 0 0 0
at NO 1/20/19 NE 2/3/19 !	9^W	1/0 1/0	0	0	0	0.0	0.0	0	0	0	0	0	0	0	0
Totals * Denotes NF Bowl LIII	2-1 -C Divi	3/0	0	0	Ō	0.0	0.0	Ō	Ō	0	Ō	0	Ō	0	0
2016 Los						OI-	V-I-	l4	V-I-		TD	-			Vala
Game at SF 9/12 Sea 9/18 at TR 9/25	W/L L W	P/S	Т	S	Α	No No	Yds ot on T ot on T	eam eam	Yds	Lg	TD	PD	FF	FK	Yds
at TB 9/25 at Ari 10/2 buf 10/9 at Det 10/16 NYG 10/23 Car 11/6 at NYJ 11/13 Mia 11/20 at NO 11/27 at NE 12/4 All 12/11 at Sea 12/15 SF 12/24 Ari 1/1/17 Totals	W U L L L L L L L L L L L L L L L L L L	1/0 1/0 1/0 1/0 1/0 1/0 1/0 1/0 1/0 1/0	0 0 0 0 0 0 0 0 0	0 0 0 0 0 0 0 0	00000000000	0.0 0.0 0.0 0.0 0.0 0.0 0.0 0.0 0.0 0.0	ot on T 0.0 0.0 0.0 0.0 0.0 0.0 0.0 0.0 0.0 ured F ured F	0 0 0 0 0 0 0 0 0 Reser	ve	0 0 0 0 0 0 0 0 0 0 0 0	0 0 0 0 0 0 0 0 0 0 0 0	0 0 0 0 0 0 0 0 0 0	0 0 0 0 0 0 0 0 0 0 0	0 0 0 0 0 0 0 0 0 0	0 0 0 0 0 0 0 0 0 0 0 0 0
		11/(1)	- 11	()	0	0.0	0	0	0	0	0	0	0	0	0

2017 Los	2017 Los Angeles Rams														
Game	W/L	P/S	Т	S	Α	Sk	Yds	Int	Yds	Lg	TD	PD	FF	FR	Yds
Ind 9/10	W					li	nactive	Э		_					
Was 9/17	L					li li	nactive	Э							
at SF 9/21	W					li	nactive	Э							
at Dal 10/1	W	1/0	0	0	0	0.0	0.0	0	0	0	0	0	0	0	0
Sea 10/8	L	1/0	1	1	0	0.0	0.0	0	0	0	0	0	0	0	0
at Jax 10/15	W	1/0	0	0	0	0.0	0.0	0	0	0	0	0	0	0	0
Ari 10/22	W	1/0	1	0	1	0.0	0.0	0	0	0	0	0	0	0	0
at NYG 11/5	W	1/0	2	1	1	0.0	0.0	0	0	0	0	0	0	0	0
Hou 11/12	W	1/0	0	0	0	0.0	0.0	0	0	0	0	0	0	0	0
at Min 11/19	L	1/0	0	0	0	0.0	0.0	0	0	0	0	0	0	0	0
NO 11/26	W	1/0	0	0	0	0.0	0.0	0	0	0	0	0	0	0	0
at Ari 12/3	W	1/0	0	0	0	0.0	0.0	0	0	0	0	0	0	0	0
Phi 12/10	W	1/0	0	0	0	0.0	0.0	0	0	0	0	0	0	0	0
at Sea 12/17	W	1/0	1	1	0	0.0	0.0	0	0	0	0	0	0	0	0
at Ten 12/24	W	1/0	1	0	1	0.0	0.0	0	0	0	0	0	0	0	0
SF 12/31	L					<u>Inj</u> u	ured F	leser	ve						
Totals	11-5	12/0	6	3	3	0.0	0.0	0	0	0	0	0	0	0	0



TRANSACTIONS: Traded to the Rams (4/5/18)...Patriots exercised fifth-year option (4/29/17)...traded to New England (3/10/17)...selected by New Orleans as a first-round draft choice (20th overall) (5/18/14).

PRO: Sixth-year pro has played in 74 regular season games with 62 starts...totaled 360 receptions for 5,147 yards and 32 receiving touchdowns...one of only four players to record at least three seasons of 1,000-plus receiving yards and seven touchdowns before his 25th birthday, (Randy Moss, John Jefferson and Odell Beckham Jr.)...joins only Steelers WR Antonio Brown as only wide receivers with at least 1,000 receiving yards and seven touchdowns in each season from 2015-17...became the first player in NFL history to record three consecutive 1,000-plus yard seasons on three different teams...started back-to-back Super Rowls

2018 SEASON: Started all 16 games in his first season with the Rams...finished with a career-best 1,204 receiving yards and had his fourth-consecutive season with 1,000-plus receiving yards... tallied five receiving touchdowns...rushed the ball 10 times for 68 yards and one touchdown...at Oakland (9/10): Caught five passes for 87 yards...rushed the ball once for a six-yard gain... drew two pass interference calls resulting in 87 penalty yards... vs. Arizona (9/16): Led the team in receptions (seven) and yards (159)...the 159 yards receiving was the third-highest output of his career...vs. Chargers (9/23): Started and recorded seven receptions for 90 yards...averaged 12.9 yards per reception...vs. Minnesota (9/27): Started and recorded 116 yards on seven receptions, his 11th-career 100-plus yard receiving outing... posted first touchdown as a Ram...was one-of-three Rams wide receivers to record over 100 yards receiving, marking the first time three wide receivers have gone over 100 yards receiving, fourth time in franchise history three different pass catchers have posted over 100 yards receiving in a game...at Seattle (10/7): Started but did not record any stats before exiting the game with an injury in the second quarter...at Denver (10/14): Started at wide receiver... tallied two receptions for 53 yards (26.5 yards/reception)...at San Francisco (10/21): Started at wide receiver...caught four passes for 64 yards (16.0 yards/reception)...scored his second touchdown as a Ram, his 29th-career touchdown...rushed the ball once for a seven-yard gain...vs. Green Bay (10/28): Started at wide receiver...recorded three receptions for 74 yards...added two rushes resulting in nine yards...at New Orleans (11/4): Started at wide receiver...recorded a team-best 114 yards receiving on six receptions...marked his third 100-plus receiving yard game as a Ram...vs. Seattle (11/11): Started at wide receiver...recorded 10 receptions for 100 yards...added one rushing attempt, a nineyard touchdown scamper...vs. Kansas City (11/19): Started at wide receiver...recorded eight receptions for 107 yards...his third-straight 100 yard-plus outing...at Detroit (12/2): Started and recorded four receptions for 62 yards...averaged 15.5 yards per reception...eclipsed the 1,000-yard receiving mark for the fourthstraight season...played one snap on special teams...at Chicago (12/9): Started at wide receiver...caught three passes for 22 yards...vs. Philadelphia (12/16): Started at wide receiver...caught six passes for 59 yards...surpassed the 5,000 yard receiving mark in his career...vs. Arizona (12/23): Started at wide receiver... caught three passes for 35 yards...rushed the ball three times for

27 yards with a 17-yard long...vs. San Francisco (12/30): Started at wide receiver and led the team with 62 yards receiving on five receptions...tallied two receiving touchdowns, his first multitouchdown game with L.A., the sixth of his career...Divisional Round vs. Dallas (1/12/19): Started at wide receiver...caught four passes for 65 yards (16.3 yards/reception)...tallied one rushing attempt for a five-yard gain...Championship Round at New Orleans (1/20/19): Started at wide receiver...led the team with 107 yards receiving on seven receptions...averaged 15.3 yards per reception...Super Bowl LIII (2/3/19): Started his second-consecutive Super Bowl at wide receiver...led the Rams with 120 yards receiving on eight catches (15.0 yards/reception).

2017 SEASON: Played in all 16 regular season games with 15 starts and totaled 65 receptions for 1,082 yards and seven touchdowns...tallied 40-yards rushing on nine attempts...started all three postseason contests and registered 10 receptions for 155 yards and one rush for one yard...vs. Kansas City (9/17): Caught three passes for 88 yards, including a team-long 54-yard reception in his Patriots debut...vs. Houston (9/24): Led the team in receiving with 131 yards on five catches, including two for touchdowns...vs. Atlanta (10/22): Caught four passes for 65 yards including the game's opening score...vs. Oakland (11/19): Posted six catches for a game-high 149 yards receiving and a touchdown in a game played in Mexico City...vs. Miami (11/26): Led the team in receiving yards with 83 yards on six receptions, including a five-yard touchdown...added one rushing attempt resulting in 11 yards...vs. Buffalo (12/24): Recorded two receptions for 19 yards...tallied one rushing attempt resulting in 19 yards....vs. New York Jets (12/31): Caught five passes for a game-high 79 yards and one touchdown...rushed three times for eight yards...vs. Jacksonville (1/21/18): Tallied six catches for 100 yards in the AFC Championship Game...vs. Philadelphia (2/4/18): Caught one pass for 23 yards before exiting Super Bowl LII with an injury.

2016 SEASON: Appeared in all 16 games with 12 starts... recorded 78 catches for a then career-high 1,173 yards...tallied eight touchdown receptions, his second-consecutive season of at least 1,000 yards...recorded six rushing attempts for 30 yards... fielded one punt return for two yards...posted touchdown catches of 98 and 87 yards, giving him the club's longest and fourth-longest receiving touchdowns...became the first player in NFL history to have two touchdown receptions of 85-plus yards in his team's first five games....vs. Oakland (9/11): Caught six passes for 143 yards and two touchdowns...recorded a career-long 98-yard reception... added one rushing attempt for 11 yards...vs. Carolina (10/16): Caught seven passes for a then career-high 173 yards and a touchdown...at Kansas City (10/23): Recorded seven receptions for 58 yards and a nine-yard touchdown...at Carolina (11/17): Caught seven passes for 42 yards...became the third player to start his career with the Saints to record at least 50 receptions in his first three seasons, joining WR Danny Abramowicz and RB Reggie Bush...at Arizona (12/18): Posted seven receptions for a career-best 186 yards and two touchdowns...marked the thirdhighest receiving total in Saints record books.

2015 SEASON: Appeared in all 16 games with 12 starts... recorded 84 receptions for 1,138 yards and nine touchdowns... led the Saints in receptions, receiving yardage and touchdowns...

his 84 receptions were the most by a Saints receiver since 2010... also rushed eight times for 18 yards and returned two punts for 12 yards...at Carolina (9/27): Totaled seven receptions for 79 yards...at Philadelphia (10/11): Hauled in five passes for 107 yards with one touchdown...marked his first career 100-yard receiving game...at Indianapolis (10/25): Finished with a teamhigh 81 yards on six receptions...vs. New York Giants (11/1): Caught six passes for 88 yards and tied a single-game high two touchdowns...at Washington (11/15): Posted five receptions for 98 yards, including two scoring grabs to tie a career-high...vs. Carolina (12/6): Caught six passes for 104 yards, including a 54-yard touchdown...vs. Detroit (12/21): Caught 10 passes for 124 yards with a touchdown, setting a single-game career-high in receptions...returned two punts for 12 yards...vs. Jacksonville (12/27): Registered five receptions for 123 yards with a 71-yard touchdown...rushed a career-high four times for 10 yards...totaled 133 yards from scrimmage.

2014 SEASON: Played in 10 games with six starts...totaled 53 receptions for 550 yards and three touchdowns...rushed seven times for 73 yards and one touchdown...recorded 10 punt returns for 35 yards...added one kickoff return for 12 yards...at Atlanta (9/7): Played in first career game...caught seven passes (tied for the most by a Saints rookie in their debut) for 77 yards and a touchdown...rushed once for 18 yards...vs. Minnesota (9/21): Started and led the team with eight receptions for 74 yards...vs. Tampa Bay (10/5): Caught a team-high nine passes for 56 yards...rushed twice for 15 yards...returned one kickoff for 12 yards...vs. Green Bay (10/26): Caught a team-high six passes for 94 yards, including a 50-yard reception for a touchdown...scored first-career rushing touchdown on a four-yard sweep...became the youngest player in NFL history to record both a touchdown catch and run in the same game...vs. San Francisco (11/9): Played on

offense and special teams...posted five catches for a team-leading 90 yards and a touchdown...placed on injured reserve on Nov. 18.

COLLEGE: Started 29 of the 38 career games played in at Oregon State as a two-year starter for the Beavers...posted 226 receptions for 3,272 yards with 24 touchdowns...added 61 carries for 340 yards...returned 12 punts for 72 yards...fielded eight kickoffs for 179 yards for a career total of 3,863 all-purpose yards...as a junior in 2013, captured the Biletnikoff Award...named a consensus firstteam All-American and All-Pac 12 choice...started all 13 games during the 2013 season...set school and conference singleseason receiving records with 128 receptions for 1,730 yards... scored a school-record 16 touchdowns...gained 217 yards rushing with two touchdowns on 32 carries...added 72 yards on 12 punt returns...his 2,019 all-purpose yards ranked second on the school annual record charts...as a sophomore in 2012, was a Biletnikoff Award semi-finalist...received All-Pac 12 first-team honors from the NFL Draft report and received honorable mention from league coaches...started 13 games in 2012...recorded 67 receptions for 1,151 yards with five touchdowns...rushed 19 times for 82 yards to amass 1,233 total yards from scrimmage as a sophomore.

PERSONAL: Attended Lincoln High School (Stockton, Calif.)... was a two-time Section Offensive Player of the Year, All-Area selection and team Most Valuable Player.... as a senior, registered 66 receptions for 1,125 yards and 11 touchdowns...finished senior campaign with 1,525 all-purpose yards...as a junior, posted 46 catches for 783 yards and 10 touchdowns...added 29 receptions for 600 yards and seven scores as a sophomore...closed out prep career earning six total letters – three in football, two in track and one in basketball...majored in human development and family sciences at Oregon State.

BRANDIN COOKS NFL STATISTICS



	REGULAR SEASON													
				F	Receiving	g			Rushi	ng				
Year	Team	G/S	No.	Yards	Avg.	Long	TD	Att.	Yards	Avg.	Long	TD		
2014	New Orleans Saints	10/7	53	550	10.4	50t	3	7	73	10.4	28	1		
2015	New Orleans Saints	16/12	84	1,138	13.5	71t	9	8	18	2.3	11	0		
2016	New Orleans Saints	16/12	78	1,173	15.0	98t	8	6	30	5.0	11	0		
2017	New England Patriots	16/15	65	1,082	16.6	64t	7	9	40	4.4	13	0		
2018	Los Angeles Rams	16/16	80	1,204	15.1	57	5	10	68	6.8	17	1		
Totals	3	74/62	360	5,147	14.3	98t	32	40	229	5.7	28	2		

					PU5	ISEASU	N					
				F	Receiving	g			Rush	ing		
Year	Team	G/S	No.	Yards	Avg.	Long	TD	Att.	Yards	Avg.	Long	TD
2017	New England Patriots	3/3	10	155	15.5	31	0	1	1	1.0	1	0
2018	Los Angeles Rams	3/3	19	292	15.4	36	0	1	5	5.0	5	0
Totals	,	6/6	29	447	15.4	36	0	2	6	3.0	5	0

Regular Season Single Game Career Highs:

Receptions – 10, vs. Detroit (12/21/15)

Receiving Yards – 186, at Arizona (12/18/16)

Touchdowns – 2 (four times), last at Arizona (12/18/16)

Longest Reception – 98t, vs. Oakland (9/11/16)

Postseason Single Game Career Highs:

Receptions – 8, vs. New England (2/3/19, Super Bowl LIII)
Receiving Yards – 120, vs. New England (2/3/19, Super Bowl LIII)
Longest Reception – 36, at New Orleans (1/20/19, NFC Championship)

BRANDIN COOKS GAME-BY-GAME



2018	Los	Angeles	Rams
		•	Receiving

2010 LUS A	2010 LOS Aligeles Kallis													
	•		Rec	eiving					Rushi	ng				
Game	W/L	P/S	No.	Yards	Avg.	Long	TD	Att.	Yards	Ävg.	Long	TD		
at Oak 9/10	W	1/1	5	87	17.4	30	0	1	6	6.0	6	0		
Ari 9/16	W	1/1	7	159	22.7	57	0	0	0	0.0	0	0		
LAC 9/23	W	1/1	7	90	12.9	21	0	0	0	0.0	0	0		
Min 9/27	W	1/1	7	116	16.6	47t	1	1	10	10.0	10	0		
at Sea 10/7	W	1/1	0	0	0.0	0	0	0	0	0.0	0	0		
at Den 10/14	W	1/1	2	53	26.5	44	0	0	0	0.0	0	0		
at SF 10/21	W	1/1	4	64	16.0	23	1	1	7	7.0	7	0		
GB 10/28	W	1/1	3	74	24.7	32	0	2	9	4.5	5	0		
at NO 11/4	L	1/1	6	114	19.0	48	1	0	0	0.0	0	0		
Sea 11/11	W	1/1	10	100	10.0	17	0	1	9	9.0	9t	1		
KC 11/19	W	1/1	8	107	13.4	30	0	1	0	0.0	0	0		
at Det 12/2	W	1/1	4	62	15.5	26	0	0	0	0.0	0	0		
at Chi 12/9	L	1/1	3	22	7.3	12	0	0	0	0.0	0	0		
Phi 12/16	L	1/1	6	59	9.8	20	0	0	0	0.0	0	0		
at Ari 12/23	W	1/1	3	35	11.7	18	0	3	27	9.0	17	0		
SF 12/30	W	1/1	5	62	12.4	21	2	0	0	0.0	0	0		
Totals	13-3	16/16	80	1,204	15.1	57	5	10	68	6.8	17	1		
2040 Deetees														
2018 Postseas	on \\/	1/1	1	65	16.2	21	0	4	5	5 O	5	0		

2016 New Orleans Saints

			Rec	eiving				R	ushin	g		
Game	W/L	P/S	No.	Yds	Avg.	Lg	TD	Att.	Yds	Avg.	Lg	TD
Oak 9/11	L	1/1	6	143	23.8	98t	2	1	11	11.0	11	0
at NYG 9/18	L	1/0	7	68	9.7	18	0	0	0	0.0	0	0
Atl 9/26	L	1/0	2	13	6.5	9	0	1	6	6.0	6	0
at SD 10/2	W	1/1	3	31	10.3	15	0	0	0	0.0	0	0
Car 10/16	W	1/1	7	173	24.7	87t	1	1	2	20	2	0
at KC 10/23	L	1/1	7	58	8.3	14	1	0	0	0.0	0	0
Sea 10/30	W	1/1	4	44	11	20	1	0	0	0.0	0	0
at SF 11/6	W	1/0	5	66	13.2	28	0	0	0	0.0	0	0
Den11/13	L	1/1	3	98	32.7	37	1	0	0	0.0	0	0
at Car 11/17	L	1/1	7	42	6.0	12	0	2	7	3.5	4	0
LA 11/27	W	1/1	0	0	0.0	0	0	0	0	0.0	0	0
Det 12/4	L	1/1	7	73	10.4	39	0	1	4	4.0	4	0
at TB 12/11	L	1/1	5	61	12.2	38	0	0	0	0.0	0	0
at Ari 12/18	W	1/0	7	186	26.6	65t	2	0	0	0.0	0	0
TB 12/24	W	1/1	5	98	19.6	42	0	0	0	0.0	0	0
at Atl 1/1/17	L	1/1	3	19	6.3	12	0	0	0	0.0	0	0
Totals	7-9	16/12	78	1 173	15.0	981	8	6	30	5.0	11	0

2014 New Orleans Saints

			Rec	eiving				R	usnin	g		
Game	W/L	P/S	No.	Yds	Avg.	Lg	TD	Att.	Yds	Avg.	Lg	TD
at Atl 9/7	L	1/0	7	77	11.0	32	1	1	18	18.0	18	0
at Cle 9/14	L	1/1	3	17	5.7	13	0	2	31	15.5	28	0
Min 9/21	W	1/1	8	74	9.3	19	0	0	0	0.0	0	0
at Dal 9/28	L	1/1	5	31	6.2	12	0	0	0	0.0	0	0
TB 10/5	W	1/1	9	56	6.2	16	0	2	15	7.5	12	0
at Det 10/19	L	1/1	2	23	11.5	14	0	0	0	0.0	0	0
GB 10/26	W	1/1	6	94	15.7	50t	1	1	4	4.0	4t	1
at Car 10/30	W	1/1	3	38	12.7	18	0	0	0	0.0	0	0
SF 11/9	L	1/0	5	90	18.0	40	1	0	0	0.0	0	0
Cin 11/16	L	1/0	5	50	10.0	14	0	1	5	5.0	0	0
Bal 11/24	L			Pla	ced in	Injure	d Rese	erve (1	1/18/1	4)		
Totals	7-9	10/7	53	550	10.4	50t	3	7	73	10.4	28	1

2017 New England Patriots Receiving

2017 New E	:ngıa	na Pi	atrio	เร								
	_		Rec	eiving					Rushi			
Game	W/L	P/S	No.	Yds	Avg.	Lg	TD	Att.	Yds	Ăvg.	Lg	TD
KC 9/7	L	1/1	3	88	29.3	54	0	0	0	0.0	0	0
at NO 9/17	W	1/0	2	37	18.5	22	0	2	6	3.0	13	0
Hou 9/24	W	1/1	5	131	26.2	44	2	0	0	0.0	0	0
Car 10/1	L	1/1	3	38	12.7	17	0	1	4	4.0	4	0
at TB 10/5	W	1/1	5	85	17.0	34	0	0	0	0.0	0	0
at NYJ 10/15	W	1/1	6	93	15.5	42	0	0	0	0.0	0	0
Atl 10/22	W	1/1	4	65	16.3	27	1	0	0	0.0	0	0
LAC	W	1/1	5	26	5.2	9	0	0	0	0.0	0	0
at Den 11/12	W	1/1	6	74	12.3	27	0	0	0	0.0	0	0
at Oak 11/19	W	1/1	6	149	24.8	64t	1	0	0	0.0	0	0
Mia 11/26	W	1/1	6	83	13.8	37	1	1	11	11.0	11	0
at Buf 12/3	W	1/1	2	17	8.5	13	0	1	5	5.0	5	0
at Mia 12/11	L	1/1	1	38	38.0	38	0	0	0	0.0	0	0
at Pit 12/17	W	1/1	4	60	15.0	43	1	0	0	0.0	0	0
Buf 12/24	W	1/1	2	19	9.5	14	0	1	6	6.0	6	0
NYJ 12/31	W	1/1	5	79	15.8	37	1	3	8	2.7	12	0
Totals	13-3	16/15	65	1,082	16.6	64t	7	9	40	4.4	13	0
0047 Dantasas												
2017 Postseas		1/1	2	20	10.7	10	0	0	0	0	0	0
Ten 1/13/18 †	W	1/1	3	32	10.7	13	0	0	0	0	0	0
Jax 1/21/18#	W	1/1	6	100	16.7	31	0	0	0	0	0	0
Phi 2/4/18 \$		1/1	1	23	23.0	23	0		1	1.0	1	<u>0</u>
Totals	2-1	3/3	10	155	15.5	31	0	1	1	1.0	1	U

[†] Denotes AFC Divisional Playoff Game; #AFC Championship Game; \$ Super Bowl LII

2015 New Orleans Saints

			Rec	eiving					Rushi	ng		
Game	W/L	P/S	No.	Yds	Avg.	Lg	TD	Att.	Yds	Āvg.	Lg	TD
at Ari 9/13	L	1/1	4	49	12.3	30	0	1	4	4.0	4	0
TB 9/20	L	1/1	5	62	12.4	21	0	1	4	4.0	4	0
at Car 9/27	L	1/1	7	79	11.3	16	0	0	0	0.0	0	0
Dal 10/4	W	1/1	4	25	6.3	13	0	0	0	0.0	0	0
at Phi 10/11	L	1/1	5	107	21.4	46	1	0	0	0.0	0	0
Atl 10/15	W	1/0	4	41	10.3	26	0	0	0	0.0	0	0
at Ind 10/25	W	1/1	6	81	13.5	47	0	0	0	0.0	0	0
NYG 11/1	W	1/0	6	88	14.7	26t	2	1	3	3.0	3	0
Ten 11/8	L	1/1	4	71	17.8	38t	1	0	0	0.0	0	0
at Was 11/15	L	1/1	5	98	19.6	60t	2	1	11	11.0	11	0
at Hou 11/29	L	1/1	5	35	7.0	11	0	0	0	0.0	0	0
Car 12/6	L	1/1	6	104	17.3	54t	1	0	0	0.0	0	0
at TB 12/13	W	1/0	3	29	9.7	14	0	0	0	0.0	0	0
Det 12/21	L	1/0	10	124	12.4	28	1	0	0	0.0	0	0
Jax 12/27	W	1/1	5	123	24.6	71t	1	4	10	2.5	5	0
at Atl 1/3/16	W	1/1	5	22	4.4	12	0	0	0	0.0	0	0
Totals	7-9	16/12	84	1,138	13.5	71t	9	8	18	2.3	11	0



TRANSACTIONS: Signed by the Rams as an undrafted free agent (5/12/17).

PRO: Third-year pro, played in 15 career games...carried the ball three times for a total of 20 yards.

2018 SEASON: Played in 11 games...finished with two rushing attempts for 19 yards...vs. Chargers (9/23): Played 14 special teams snaps...vs. Minnesota (9/27): Played 15 special teams snaps...vs. Kansas City (11/19): Played 19 special teams snaps...at Chicago (12/9): Played one offensive snap and eight special teams snaps...carried the ball once for a 19-yard gain... vs. Philadelphia (12/16): Played four offensive and 10 special teams snaps...recorded one rushing attempt for no gain...vs. San Francisco (12/30): Played four special teams snaps, but did not record any stats.

2017 SEASON: Appeared in four games...vs. Indianapolis (9/10): Saw action on offense and special teams...rushed one time for one yard...vs. New Orleans (11/26): Saw action on special teams and at running back....vs. San Francisco (12/31): Saw action on special teams...Wild Card vs. Atlanta (1/6/18): Declared inactive.

COLLEGE: Earned 15 career starts in 43 career games played... amassed 2,465 yards on 461 carries (5.3 yards/rush) with 19 touchdowns, plus 46 receptions for 400 yards (8.7 yards/reception) with two touchdowns and seven kickoff returns for 211 yards (19.2 yards/return) in his career...his 2,465 career rushing yards is 12th on USC's all-time list...recorded five 100-

yard rushing games in his collegiate career...as a senior in 2016, started the first six games at tailback but an injury in the sixth game (Colorado) sidelined him for the next three games...appeared in 10 games as a senior, recording 607 yards on 110 carries (5.5 yards/rush) with two touchdowns and 14 receptions for 112 yards (8.0 yards/reception)...won USC's 2016 Trojan Commitment Award and Lifter of the Year Award...was invited to the 2017 East-West Shrine Game...In 2015, started the last eight games at tailback as a junior...appeared in 13 games...ran for 902 yards on 169 carries (5.3 yards/rush) with seven touchdowns, caught 18 passes for 189 yards (10.5 yards/reception) and had 11 kickoff returns for 211 yards (19.2 yards/return)...earned 2015 All-Pac-12 honorable mention and Phil Steele All-Pac- 12 Third Team...toted the rock 129 time for 595 yards (4.6 yards/rush) as a sophomore in 2014...added four rushing touchdowns, plus 13 receptions for 92 yards (7.1 yards/reception) with two touchdowns through the air...saw action in all 13 games...enrolled at USC as a freshman in the spring of 2013 after graduating a semester early from high school...made an immediate impression as a backup tailback as a first-year freshman in 2013 before suffering a season-ending injury...appeared in the first seven games, rushing for 361 yards on 53 carries (6.8 yards/rush) with six touchdowns.

PERSONAL: Was a social sciences (economics) major at USC... born in Stockton, Calif...also ran track at Lincoln HS, with bests of 11.09 in the 100 meters, 22.76 in the 200 meters and 19-10 long jump.

JUSTIN DAVIS NFL STATISTICS



REGULAR SEASON

				Receivi	ng				Rushi	ing		
Year	Team	G/S	No.	Yards	Avg.	Long	TD	Att.	Yards	Avg.	Long	TD
2017	Los Angeles Rams	4/0	0	0	0.0	0	0	1	1	1.0	1	0
2018	Los Angeles Rams	11/0	0	0	0.0	0	0	2	19	9.5	19	0
Totals	<u> </u>	15/0	0	0	0.0	0	0	3	20	6.7	19	0

JUSTIN DAVIS GAME-BY-GAME



2018 Los A				eiving					Rushi	ng		
Game	W/L	P/S	No.	Yards	Avg.	Long	TD	Att.	Yards	Ävg.	Long	TD
at Oak 9/10	W				- I	nactive	9			_	_	
Ari 9/16	W	1/0	0	0	0.0	0	0	0	0	0.0	0	0
LAC 9/23	W	1/0	0	0	0.0	0	0	0	0	0.0	0	0
Min 9/27	W	1/0	0	0	0.0	0	0	0	0	0.0	0	0
at Sea 10/7	W	1/0	0	0	0.0	0	0	0	0	0.0	0	0
at Den 10/14	W	1/0	0	0	0.0	0	0	0	0	0.0	0	0
at SF 10/21	W				l l	nactive	Э					
GB 10/28	W				li li	nactive	9					
at NO 11/4	L	1/0	0	0	0.0	0	0	0	0	0.0	0	0
Sea 11/11	W	1/0	0	0	0.0	0	0	0	0	0.0	0	0
KC 11/19	W	1/0	0	0	0.0	0	0	0	0	0.0	0	0
at Det 12/2	W				li	nactive	9					
at Chi 12/9	L	1/0	0	0	0.0	0	0	1	19	19.0	19	0
Phi 12/16	L	1/0	0	0	0.0	0	0	1	0	0.0	0	0
at Ari 12/23	W				Did	Not P	lay					
SF 12/30	W	1/0	0	0	0.0	0	0	0	0	0.0	0	0
Totals	13-3	11/0	0	0	0.0	0	0	2	19	9.5	19	0

2018 PostseasonDal 1/12/19 * W
at NO 1/20/19 ^ W Inactive Inactive Inactive

2017 LOS A	ngeie	s ĸa	ms									
	_		Rec	eiving					Rushi	ing		
Game	W/L	P/S	No.	Yards	Avg	. Long	TD	Att.	Yards	Ävg.	Long	TD
Ind 9/10	W	1/0	0	0	0.0	0	0	1	1	1.0	1	0
Was 9/17	L					Inactive						
at SF 9/21	W	1/0	0	0	0.0	0	0	0	0	0.0	0	0
at Dal 10/1	W					Inactive						
Sea 10/8	L					Inactive						
at Jax 10/15	W					Inactive						
Ari 10/22	W					Inactive						
at NYG 11/5	W					Inactive						
Hou 11/12	W					Inactive						
at Min 11/19	L					Inactive						
NO 11/26	W	1/0	0	0	0.0	0	0	0	0	0.0	0	0
at Ari 12/3	W					Inactive						
Phi 12/10	L					Inactive						
at Sea 12/17	W					Inactive						
at Ten 12/24	W					Inactive						
SF 12/31	L_	1/0	0	0	0.0	00	0	0	0	0.0	0	0
Totals	11-5	4/0	0	0	0.0	0	0	1	1	1.0	1	0

2017 Postseason Atl 1/6/18 * Totals Inactive 0-1

^{*} Denotes NFC Wild Card Playoff Game



TRANSACTIONS: Signed with the Rams (2/6/19)...added to the Los Angeles Rams practice squad (12/13/18)...waived by the New York Giants (10/17/18)...placed on the reserve/injured list (11/27/17)...activated from the practice squad (10/12/17)...added to the Giants practice squad (9/4/16)...signed as a free agent with the Giants (5/6/16).

PRO: Played in eight games with the Giants (four in 2017, four in 2018)...totaled 13 tackles (10 solo) and one TFL.

2018 SEASON: Played in four games for the New York Giants... recorded six tackles (four solo).

2017 SEASON: Played in four games for the Giants...recorded seven tackles (six solo), including one tackle for loss.

COLLEGE: Earned All-Mountain West Second Team three times (2013-15)...was a two-time preseason Jim Thorpe Award candidate (2014-15)...with 17 career interceptions, finished fifth on Boise State's all-time list and third on Mountain West's...started

10 games as a senior...intercepted four passes and added seven passes defensed...made three tackles for loss and 38 tackles (27 solo)...as a junior in 2014, scored three times - two pick-sixes and one punt return for 75 yards...finished the season seventh on the team with 46 tackles (33 solo) and led the team with nine passes defensed...as a sophomore, started all 13 games and recorded the sixth-most tackles on the team (54 total, 40 solo)...in 2012, as a freshman, played in final five games with the Broncos...totaled 17 tackles (11 solo)...made first-career interception against the Hawaii Warriors.

PERSONAL: Attended Summit High School...as a senior, earned Sunkist League Most Valuable Player and All-CIF MVP honors... named First-Team All-State and All-County...registered 236 total tackles, 23 interceptions, four blocked field goals and two blocked punts from sophomore year to senior year...lettered four times in track and field.

DONT'E DEAYON NFL STATISTICS



Fumbles

REGULAR SEASO	N	
	Interceptions	

				-											
Year	Team	G/S	Total	Solo	Asst.	Sacks Ya	ırds	Int.	Yards	Long	TD	PD	FF	FR	Yards
2017	New York Giants	4/0	7	6	1	0.0	0.0	0	0	0	0	1	0	0	0
2018	Giants/Rams	4/0	6	4	2	0.0 0	0.0	0	0	0	0	2	0	0	0
Totals		8/0	13	10	3	0.0 0	0.0	0	0	0	0	3	0	0	0

Tackles

POSTSEASON

			Tackle	es				Inte	erceptio	ns			Fur	nbles	
Year	Team	G/S	Total	Solo	Asst.	Sacks	Yards	Int.	Yards	Long	TD	PD	FF	FR	Yards
2018	Los Angeles Rams	0/0	0	0	0	0.0	0.0	0	0	0	0	0	0	0	0
Totals	3	0/0	0	0	0	0.0	0.0	0	0	0	0	0	0	0	0

DONT'E DEAYON GAME-BY-GAME



2018 Los	Ange	les l	Ran	าร											
Game	W/L	P/S	Т	S	Α	Sk	Yds	Int	Yds	Lg	TD	PD	FF	FR	Yds
Phi 12/16	L					Pr	actice	Squa	ad	_					
at Ari 12/23	W					Pr	actice	Squa	ad						
SF 12/30	W														
Totals	2-1	0/0	0	0	0	0.0	0.0	Ó	0	0	0	0	0	0	0

2018 Postseason

_0.0.000			_	_	_			_		-					
Game	W/L	P/S	Т	S	Α	Sk	Yds	Int	Yds	Lg	TD	PD	FF	FR	Yds
Dal 1/12/19*		0/0				Pr	actice	e Squ	uad	_					
at NO 1/20/19	9^W	0/0				Pr	actice	e Sqi	uad						
NE 2/3/19!	L	0/0				Pr	actice	e Sqi	uad						
Totals	2-1	0/0	0	0	0	0.0	0.0	0	0	0	0	0	0	0	0

* Denotes NFC Divisional Playoff Game, * Denotes NFC Championship Playoff Game, ! Denotes Super Bowl LIII

2018 New York Giants

Game	W/L	P/S	Т	S	Α	Sk	Yds	Int	Yds	Lg	TD	PD	FF	FR	Yds
at Dal 9/16	L	1/0	0	0	0	0.0	0.0	0	0	Õ	0	1	0	0	0
at Hou 9/23	W	1/0	4	3	1	0.0	0.0	0	0	0	0	0	0	0	0
NO 9/30	L	1/0	2	1	1	0.0	0.0	0	0	0	0	1	0	0	0
at Car 10/7	L	1/0	0	0	0	0.0	0.0	0	0	0	0	0	0	0	0
Totals	1-3	4/0	6	4	2	0.0	0.0	0	0	0	0	2	0	0	0

2017 New	York	Giants	ŝ

Game	W/L	P/S	Т	S	Α	Sk	Yds	Int	Yds	Lg	TD	PD	FF	FR	Yds
at Den10/15	W	1/0	1	1	0	0.0	0.0	0	0	Õ	0	0	0	0	0
Sea 10/22	L	1/0	3	3	0	0.0	0.0	0	0	0	0	0	0	0	0
KC 11/19	W	1/0	1	0	1	0.0	0.0	0	0	0	0	0	0	0	0
at Was 11/23	L	1/0	2	2	0	0.0	0.0	0	0	0	0	1	0	0	0
Totals	2-2	4/0	7	6	1	0.0	0.0	0	0	0	0	1	0	0	0



TRANSACTIONS: Signed to the Rams active roster from the Lions practice squad (12/12/18)...added to Detroit's practice squad (9/20/18)...waived by the Lions (9/18/18)...acquired by the Detroit Lions off waivers (9/11/18)...waived by the Rams (9/8/18)... selected by the Los Angeles Rams in the sixth round (192nd overall) of the 2018 NFL Draft (4/28/18).

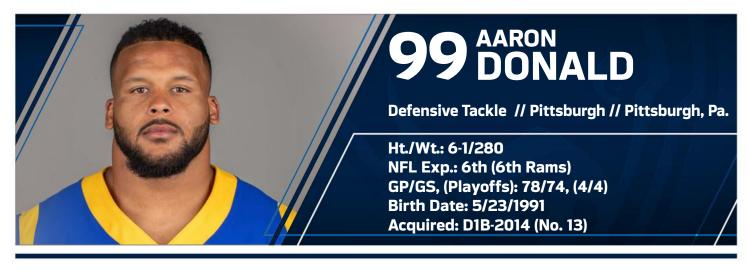
PRO: Originally drafted by the Los Angeles Rams in the 2018 NFL Draft...spent time with the Lions on the practice squad and active roster before signing from Detroit's practice squad to the Rams active roster for the final weeks of the 2018 season and Super Bowl run.

2018 SEASON: Spent Weeks 1-12 with the Detroit Lions...rejoined the Rams (12/12/18) and was declared inactive Weeks 14-17 and all three postseason games.

COLLEGE: A member of the Black Bear offensive line that helped the offense average 24.6 points per game as a senior in 2017... Maine ball carriers averaged 4.5 yards per attempt with Demby

providing blocks...in 2016, as a junior, received All-CAA Third Team honors...named a team captain...voted Maine Offensive Lineman of the Year...started all 10 games he appeared in... helped lead an offensive line which tied for fourth-fewest sacks allowed (14) in the CAA...as a sophomore in 2015, started 10 games...led an offensive line which tied for fourth in sacks allowed (18), down 23 from the prior season...named to CAA All-Academic team...in 2014, as a freshman, started 10 games at left tackle... played a large part in building Maine's run game which produced 100-plus yard rushers in two of its final three games...named a Maine Scholar-Athlete Rising Star...received CAA All-Academic Team honors.

PERSONAL: As a prep, named First-Team All-South Jersey... voted First-Team All-Conference...named First-Team Atlantic City Press All-Star...won "King Scholar of the Year" award...graduated Summa Cum Laude...son of Jasmine and Shane Demby...majored in kinesiology/physical education at Maine.



TRANSACTIONS: Selected by the Rams in the first round (13th overall) of the 2014 NFL Draft (5/8/14).



PRO: Earned All-Pro and PFWA All-NFL Team honors in 2015, '16, '17 and '18... started 74-of-78 career games on the defensive line...became the first Rams defender to be named Associated Press Defensive Player of the Year following the 2017 season...became only the third player in NFL history to be named backto-back defensive player of the year after earning the award following the 2018 season...collected 330 career tackles (224 solo), with 59.5 sacks and 13 forced fumbles...recipient of the club's Daniel F. Donald was named the 2017 and Reeves Memorial Award as the Rams Most Valuable Player in 2016...named to

five-consecutive Pro Bowls in his first five seasons (2015-18)... became the third Rams defensive tackle to be selected to three or more consecutive Pro Bowls...turned in one of the best defensive seasons in NFL history in 2018, finishing with 20.5 sacks, the most ever by a defensive tackle...in 2017, led the Rams with 11.0 sacks, 27 quarterbacks hits and five forced fumbles...in 2016, led the Rams with 8.0 sacks and finished second among Rams defensive linemen with 62 tackles...in 2015, notched 11.0 sacks which led the NFL at the defensive tackle position...also had a team-high 49 quarterback pressures and 29 hits on the quarterback...in 2014, posted 9.0 sacks, which led all rookies and are the most ever by a Rams' rookie...was first Rams rookie selected to the Pro Bowl since RB Jerome Bettis in 1993...also named PFWA Defensive Rookie of the Year...established a single-season franchise-record 20.5 sacks during the 2018 season.

2018 SEASON: Earned fifth-consecutive Pro Bowl berth... named AP DPOY for the second-

consecutive season...was the player unanimously voted as an AP First Team All-Pro...started all 16 games at defensive tackle...finished with a leagueleading, franchise-best and career-best 20.5 sacks...broke the league record for most defensive sack yards in a season with 183.5 yards...led the team with 41 quarterback hits...tallied 59 tackles (41 solo) and 25 tackles for loss...earned team MVP voted on by his teammates... was named DPOW in Week 7 and Week 16 and DPOM in October...vs. Arizona (9/16): Recorded four tackles (one solo)...



Donald earned NFL All-Pro Honors in '15, '16, '17 & '18

vs. Chargers (9/23): Started and recorded two tackles (one solo)...vs. Minnesota (9/27): Started and posted his first sacks of the 2018 season, his eighth-career multi-sack game...added five tackles (three solo) and four QB hits...at Seattle (10/7): Started and recorded two total tackles (one solo)...posted his third sack of the season, the 42nd of his career, Donald passed Grant Wistrom (41.5) for seventh place on the Rams all-time sacks list....the sack resulted in a seven-yard loss...at Denver (10/14): Started at defensive tackle...recorded sack number 4.0





on the season...added three tackles (two solo)...recorded two quarterback hits...at San Francisco (10/21): Started at defensive tackle...recorded a career-high 4.0 sacks resulting in 29 yards lost....finished with nine tackles (eight solo)...added six tackles for loss...five QB hits...forced and recovered one fumble...vs. Green Bay (10/28): Started at defensive tackle...recorded three total tackles (two solo)...tallied 2.0 sacks resulting in 12 yards lost...hit Packers QB Aaron Rodgers four times...fifth-straight game with at least 1.0 sack...matched a career-best five-game sack streak...at New Orleans (11/4): Started at defensive tackle...recorded one solo tackle, a tackle for loss...posted four hits on Saints QB Drew Brees...added one pass defensed...recovered one fumble...vs. Seattle (11/11): Finished with four tackles (three solo)...posted his fourth multi-sack game, finishing with 2.5 sacks...established a new career-best 12.5 sacks in only 10 games...passed former DT D'Marco Farr (11.5 in 1995) for the most sacks by a Rams DT in a single season...vs. Kansas City (11/19): Recorded four total tackles (two solo) and 2.0 sacks increasing his season total to 14.5...both sacks were strip-sacks of Chiefs QB Patrick Mahomes...at Detroit (12/2): Started at defensive tackle...added 2.0 sacks, his third-straight game with at least 2.0 sacks...forced one fumble...added five solo tackles and four QB hits...passed Chris Long for fifth place on the Rams all-time sack leaders list...at Chicago (12/9): Started at defensive tackle...recoded two tackles (one solo)...added one quarterback hit...vs. Philadelphia (12/16): Started at defensive tackle and played all 64 defensive snaps... recorded two tackles (one solo)... vs. Arizona (12/23): Started at defensive tackle...recorded seven tackles (five solo)...added 3.0 sacks, establishing a new franchise single-season sack record (19.5)...finished with four tackles for loss...vs. San Francisco 12/30): Started at defensive tackle...recorded a franchise-best 20.5th sack of the season...finished with 183.5 sack yards on the season, the most by any defensive player in NFL history...finished with four solo tackles, including 1.0 sack and one tackle for loss... added three quarterback hits...Divisional Round vs. Dallas (1/12/19): Started at defensive tackle and played all 58 defensive snaps...recorded two solo tackles, including one tackle for loss... Championship Round at New Orleans (1/20/19): Started at defensive tackle...recorded two solo stops, both were tackles for loss...added three QB hits...Super Bowl LIII (2/3/19): Started at

defensive tackle...recorded five tackles (one solo)...added one quarterback hit.

2017 SEASON: Earned fourth-consecutive Pro Bowl berth... named AP DPOY...started in all 14 regular season game and one postseason contest he played in...finished the regular season with team-highs in sacks (11.0), quarterback hits (27) and forced fumbles (five)...recorded 52 tackles (31 solo)...led the NFL in sacks (11.0) among interior linemen...his five forced fumbles is a career-high and his 11.0 sacks tied his career-high for a single season, despite only playing in 14 games...at San Francisco (9/21): Recorded three tackles (two solo), including one for loss, two quarterback hits and a game-clinching sack...vs. Seattle (10/8): Registered six tackles (three solo), including two for a loss...also recorded three quarterback hits...vs. Arizona (10/22): Recorded three tackles (two solo), including two for a loss...picked up a sack and two quarterback hits...at New York Giants (11/5): Collected five tackles (three solo)...notched one sack, forced a fumble and recovered a fumble...added one quarterback hit and one pass defensed...vs. Houston (11/12): Registered four tackles (two solo), including one for loss...added one strip sack, making him the first Ram to force a fumble during the first drive of the game in back-to-back games...also had one quarterback hit and one pass defensed...vs. New Orleans (11/26): Notched five tackles (three solo), including two for loss...added one sack and one quarterback hit...at Arizona (12/3): Registered 2.0 sacks, marked his sixth multi-sack game of his career...also recorded four tackles (three solo), including two for loss...added two quarterback hits...at Seattle (12/17): Tallied five tackles (four solo), including two for loss...recorded a team-high three sacks, tying his career high in a single game...added four quarterback hits and one forced fumble...at Tennessee (12/24): Registered two tackles and forced a fumble...Wild Card vs. Atlanta (1/6/18): Made first career postseason start at defensive tackle...recorded five tackles (four solo), including one for a loss...registered one quarterback hit and split a sack.

2016 SEASON: Named to his third-consecutive Pro Bowl after starting all 16 games...was the recipient of the club's Daniel F. Reeves Memorial Award as the Rams' Most Valuable Player...one of two defensive captains, as voted on by his teammates...finished the season with 62 tackles and 8.0 sacks...had career-highs in passes defensed (six) and forced fumbles (two)...vs. Seattle (9/18): Recorded five total tackles (four solo)...compiled three quarterback pressures and four quarterback hits...at Arizona (10/2): Registered five tackles (three solo)...registered his first sack of the season and added a forced fumble on the play...also split a sack with DE Eugene Sims...named NFC Defensive Player of the Week...at Detroit (10/16): Registered two tackles (three solo)...notched one sack for five yards, moved into the top-15 in Rams history with his 23rd career sack...added four quarterback pressures and two quarterback hits on the day...vs. Carolina (11/6): Registered two total tackles...added a season-high two sacks for a loss of 19 yards...pressured Panthers QB Cam Newton six times...led all defensive tackles in sacks through nine weeks... at New Orleans (11/27): Notched three solo tackles (three solo). added one sack for a loss of eight yards, while forcing a QB Drew Brees fumble...also recorded three quarterback pressures and one quarterback hit...vs. Atlanta (12/11): Registered three tackles (two solo)...sacked QB Matt Ryan for a loss of six yards... added one quarterback hit and one quarterback pressure...vs. San Francisco (12/24): Notched a season-high seven tackles (six solo)...sacked QB Colin Kaepernick for a loss of three yards...added a season-high six quarterback pressures and three quarterback hits.

2015 SEASON: Started 16 games at defensive tackle...earned second consecutive Pro Bowl berth...notched 11.0 sacks to set a new single season-high and earn the team lead in the category... the mark also led the NFL at the defensive tackle position... also had a team-high 49 quarterback pressures and 29 hits on the quarterback...recorded a personal-best 85 tackles on the season (60 solo)...voted Rams' MVP by teammates... vs. Seattle (9/13): Sacked QB Russell Wilson two times to bump his career sack total to 11...marked his first multi-sack game of his career... added 11 tackles to establish a new career-high...earned NFC Defensive Player of the Week honors...at Washington (9/20): Split a sack on QB Kirk Cousins with DE Chris Long...tallied five tackles (four tackles)...vs. Pittsburgh (9/27): Sacked Steelers QB Ben Roethlisberger for an 8-yard loss...registered six tackles (four solo)...vs. Cleveland (10/25): Compiled 1.0 sack, two solo tackles, three quarterback hits and two forced fumbles...

vs. Chicago (11/15): Split a sack with DE Williams Hayes on Bears QB Jay Cutler for a nine yard loss...added a solo sack on Cutler marked his second career multi-sack game...also notched five tackles (four solo) and one quarterback hit and pressure...at Baltimore (11/22): Sacked Ravens QB Joe Flacco for a seven yard loss...registered 10 tackles (eight solo), five quarterback pressures and one hit on the quarterback...vs. Arizona (12/6): Sacked Arizona QB Carson Palmer...also had seven tackles (six solo), two quarterback pressures and five quarterback hits...vs. Detroit (12/13): Notched a career-high 3.0 sacks on QB Matt Stafford...marked his third career multi-sack game, and first 3.0 sack game...also registered two solo tackles and three quarterback hits...vs. Tampa Bay (12/17): Started at defensive tackle...recorded six tackles (four solo)...also had two quarterback pressures and three hits...at Seattle (12/27): Recorded seven tackles (four solo)...also registered nine quarterback pressures and three hits on the quarterback.

2014 SEASON: Finished the season with 72 tackles (49 solo), 9.0 sacks and 38 quarterback pressures...from weeks 10-15, he had a sack in five straight games...also posted a team-high 17 tackles for loss on the season and coaches credited him with 32 quarterback pressures and 12 quarterback hits...his 9.0 sacks are the most ever by a Rams rookie regardless of position...vs. Minnesota (9/7): Made his NFL debut...recorded six tackles (five solo)...at Tampa Bay (9/14): Saw action on defense and special teams...recorded six tackles (five solo)...recorded his first career sack...vs. San Francisco (10/13): Made his first career start at defensive tackle...tallied seven tackles (five solo)...vs. Seattle (10/16): Started at defensive tackle...notched six solo tackles and 1.0 sack...at Kansas City (10/26): Started at defensive tackle...tallied three solo tackles and one forced fumble...at San Francisco (11/2): Started at defensive tackle...registered one solo tackle and 1.0 sack...vs. Denver (11/16): Started at defensive tackle...registered two solo tackles and 1.0 sack...at San Diego (11/23): Started at defensive tackle...notched seven tackles (four solo) and 1.0 sack...vs. Oakland (11/30): Started at defensive tackle...tallied five tackles (three solo) and 1.0 sack... at Washington (12/7): Started at defensive tackle...notched five tackles (two solo) and 1.0 sack...vs. Arizona (12/11): Recorded his 10th career start at defensive tackle...registered six tackles (two solo) and 1.0 sack...at Seattle (12/28): Started at defensive tackle...posted seven tackles (four solo) and 1.0 sack...led all rookies with 9.0 sacks.

COLLEGE: Recipient of the Bronko Nagurski Trophy (nation's most outstanding defensive player), Chuck Bednarik (defensive player of the year), Outland Trophy (nation's best offensive or defensive interior lineman) and Rotary Lombardi Award (nation's most outstanding lineman or linebacker)...also named Athlon Sports National Defensive Player of the Year, CBSSports.com National Defensive Player of the Year and Lindy's Sports National Defensive Player of the Year...named All-American first-team by The NFL Draft Report, American Football Coaches Association, Associated Press, Athlon Sports, ESPN.com, Football Writers Association of America, Lindy's Sports, Sl.com, Sporting News, USA Today and Walter Camp Football Foundation...was also the recipient of the Atlantic Coast Conference Defensive Player of the Year Award by the league's coaches, media and Athlon Sports... added All-ACC First-Team honors...earned unanimous first-team All-American status, he became the first Pitt defensive player to accomplish that feat since legendary defensive end Hugh Green in 1980...started 30-of-51 games at Pittsburgh - 25 at strong-side defensive tackle and five at strong-side defensive end...recorded 181 tackles (115 solos) with 29.5 sacks for minus 200 yards, 66.0 stops for losses totaling 315 yards, 43 quarterback pressures, 11 pass deflections and six forced fumbles...ranks fourth in NCAA FBS history with his 66.0 tackles-for-loss...his 29.5 sacks and 28 solo sacks both ranked third among active players, as his lost yardage via sacks (200) placed fourth...his 66 tackles-for-loss are the most by a Panther since the NCAA began recognizing that category in 1999... in 2013, earned Player of the Week honors for his performance vs. Virginia from the Bednarik Award and Athlon Sports...received National Player of the Week from the Bednarik Award vs. Georgia Tech and was also named ACC Player of the Week for that effort...closed out the regular schedule with Lott IMPACT Player of the Week and Walter Čamp National Defensive Player of the Week recognition for the Syracuse clash...in 2012, earned third-team All-American honors from The NFL Draft Report after he led the team with 5.5 sacks for minus 36 yards, 18.5 stops for losses of 78 yards and eleven quarterback pressures...in

2011, received All-Big East Conference second-team honors from the league's coaches...played in all thirteen games as a reserve defensive tackle in 2010.

PERSONAL: Attended Penn Hills (Pa.) High School, playing football for head coach Ron Graham...selected first team All-State Class AAAA by the Pennsylvania Sports Writers Association each of his final two seasons...The Pennsylvania Football News All-Class AAAA, Pittsburgh Post-Gazette WPIAL Class AAAA Player of the Year, Pittsburgh Post-Gazette "Fabulous 22" and Pittsburgh Tribune-Review "Terrific 25" choice compiled 63 tackles, including fifteen for loss and eleven sacks as a senior...also started at offensive guard and was a three-year starter on both sides of the

ball...the Indians advanced to the WPIAL Class AAAA playoffs in each of Donald's three years as a starter...selected to play in the Big 33 Football Classic and was rated one of the country's top 25 defensive tackles by Scout.com...majored in Communications... son of Anita Goggins and Archie Donald...his brother, Archie, played linebacker at Toledo...his sister, Akita, is a dentist and graduated from Carlou College Masters program...resides in Penn Hills, Pennsylvania...participated in numerous community events, including the 6th Annual Playground Build at Marygrove, United Way Kickoff to Charity Luncheon, St. Louis Rams Training Academy Youth Camp and the All-Community Team Ticket Program - Donald's Drop Squad.

AARON DONALD NFL STATISTICS



REGULAR SEASON															
Tackles Interceptions Fumbles															
Year	Team	G/S	Total	Solo	Asst.	Sacks	Yards	Int.	Yards	Long	TD	PD	FF	FR	Yards
2014	St. Louis Rams	16/12	72	49	23	9.0	60.0	0	0	0	0	0	2	0	0
2015	St. Louis Rams	16/16	85	60	25	11.0	59.5	0	0	0	0	0	0	1	0
2016	Los Angeles Rams	16/16	62	43	19	8.0	54.0	0	0	0	0	6	2	0	0
2017	Los Angeles Rams	14/14	52	31	21	11.0	95.0	0	0	0	0	2	5	1	0
2018	Los Angeles Rams	16/16	59	41	18	20.5	183.5	0	0	0	0	1	4	2	0
Totals	<u> </u>	78/74	330	224	106	59.5	460.0	0	0	0	0	9	13	4	0

POSTSEASON Tackles Interceptions **Fumbles** Solo Asst. Yards Long G/S Total Sacks Yards Int. TD PD FF FR **Yards** Year Team Los Angeles Rams 2017 1/1 5 0.5 3.5 0 0 0 0 0 0 0 2018 Los Angeles Rams 0.0 **Totals** 0.5

Regular Season Single Game Career Highs:

Total Tackles – 11, vs. Seattle (9/13/15)

Solo Tackles – 8, twice - last, at San Francisco (10/21/18)

Sacks – 4.0, at San Francisco (10/21/18)

Postseason Single Game Career Highs:

Total Tackles – 5, twice- last, vs. New England (2/3/19 Super Bowl LIII) Solo Tackles – 4, vs. Atlanta (1/6/18 NFC Wild Card)

Sacks – 0.5, vs. Atlanta (1/6/18 NFC Wild Card)

AARON DONALD GAME-BY-GAME



2018 Los /	Ange	les F	Ram	ıs											
Game	W/L	P/S	T	S	Α	Sk	Yds	Int	Yds	Lg	TD	PD	FF	FR	Yds
at Oak 9/10	W	1/1	i	1	Ô	0.0	0	0	0	0	0	0	Ö	0	0
Ari 9/16	W	1/1	4	i	3	0.0	Õ	Ö	Ö	Ö	ő	ő	Ö	ő	Ő
	W	1/1		i	1		0		0	0	0		0	Ö	Ö
LAC 9/23			2			0.0		0				0			
Min 9/27	W	1/1	5	3	2	2.0	18.0	0	0	0	0	0	0	0	0
at Sea 10/7	W	1/1	2	1	1	1.0	7.0	0	0	0	0	0	0	0	0
at Den10/14	W	1/1	3	2	1	1.0	14.0	0	0	0	0	0	0	0	0
at SF 10/21	W	1/1	9	8	1	4.0	29.0	0	0	0	0	0	1	1	0
GB 10/28	W	1/1	3	2	1	2.0	19.0	0	0	0	0	0	0	0	0
at NO 11/4	Ë	1/1	ĭ	1	Ö	0.0	0.0	Ŏ	Ŏ	Ŏ	Õ	1	Ŏ	1	ŏ
Sea 11/11	w	1/1	4	3	ĭ	2.5	16.5	ŏ	ŏ	Õ	Õ	ó	ŏ	Ó	ŏ
KC 11/19	W	1/1	4		2	2.0	27.0	Ö	0	Ö	Ö	ő	2	Ö	
				2											0
at Det 12/2	W	1/1	6	5	1	2.0	24.0	0	0	0	0	0	1	0	0
at Chi 12/9	L	1/1	2	1	1	0.0	0.0	0	0	0	0	0	0	0	0
Phi 12/16	L	1/1	2	1	1	0.0	0.0	0	0	0	0	0	0	0	0
at Ari 12/23	W	1/1	7	5	2	3.0	21.0	0	0	0	0	0	0	0	0
SF 12/30	W	1/1	4	4	0	1.0	8.0	0	0	0	0	0	0	0	0
Totals	13-3	16/16	59	41	18	20.5	183.5	0	0	0	0	1	4	2	0
Totalo		.0, .0	-			_0.0	.00.0	•	•	•	•	•	•	-	•
2018 Postsea	ason														
Dal 1/12/19 *	W	1/1	2	2	0	0.0	0.0	0	0	0	0	0	0	0	0
at NO 1/20/19		1/1	2	2	0	0.0	0.0	0	0	0	0	0	0	0	0
NE 2/3/19!	W	1/1	5	1	4	0.0	0.0	0	0	0	0	0_	0	0	0
Totals	2-1	3/3	9	5	4	0.0	0.0	0.0	0	0	0	0	0	0	0
* Denotes NF	C Divis	sional	Play	off G	ame,	^ Der	notes l	NFC	Cham	pions	ship, !	Deno	otes	Supe	r
Bowl LIII											-				
2016 Los /	Anae	les F	Ram	าร											
Game	W/L	P/S	Т	S	Α	Sk	Yds	Int	Yds	Lg	TD	PD	FF	FR	Yds
at SF 9/12	1	1/1	4	3	1	0.0	0.0	0	0	0	0	0	0	0	0
				4											
Sea 9/18	W	1/1	5		1	0.0	0.0	0	0	0	0	0	0	0	0
at TB 9/25	W	1/1	3	1	2	0.0	0.0	0	0	0	0	2	0	0	0
at Ari 10/2	W	1/1	5	3	2	1.5	9.5	0	0	0	0	1	1	0	0
Buf 10/9	L	1/1	2	2	0	0.5	3.5	0	0	0	0	0	0	0	0
at Det 10/16	L	1/1	4	3	1	1.0	5.0	0	0	0	0	0	0	0	0
NYG 10/23	L	1/1	6	4	2	0.0	0.0	0	0	0	0	0	0	0	0
Car 11/6	Ē	1/1	2	2	ō	2.0	19.0	Ŏ	ŏ	Ŏ	Ŏ	ŏ	ŏ	ŏ	ŏ
at NYJ 11/13	w		4	2	2	0.0	0.0	Õ	ő	Õ	Õ	Õ			
											U		Λ	Λ	Λ
	- : -	1/1						Λ	Λ	Λ	Λ		0	0	0
Mia 11/20	Ĺ	1/1	5	2	3	0.0	0.0	0	0	0	0	Ĩ.	Ō	Õ	Ō
at NO 11/27	L	1/1 1/1	5	2	3	0.0	0.0	0	0	0	0	1	0	0	0
at NO 11/27 at NE 12/4	L L	1/1 1/1 1/1	5 3 4	3	3 0 1	0.0 1.0 0.0	0.0 8.0 0.0	0	0	0	0	1 0 0	0 1 0	0 0	0 0
at NO 11/27 at NE 12/4 Atl 12/11	L L L	1/1 1/1 1/1 1/1	5 3 4 3	2 3 3 2	3 0 1 1	0.0 1.0 0.0 1.0	0.0 8.0 0.0 6.0	0 0	0 0	0 0	0 0	1 0 0 0	0 1 0 0	0 0 0	0 0 0 0
at NO 11/27 at NE 12/4	L L	1/1 1/1 1/1 1/1 1/1	5 3 4	3	3 0 1 1 2	0.0 1.0 0.0	0.0 8.0 0.0	0	0	0	0	1 0 0	0 1 0	0 0	0 0 0 0
at NO 11/27 at NE 12/4 Atl 12/11	L L L	1/1 1/1 1/1 1/1	5 3 4 3	2 3 3 2	3 0 1 1	0.0 1.0 0.0 1.0	0.0 8.0 0.0 6.0	0 0	0 0	0 0	0 0	1 0 0 0	0 1 0 0	0 0 0	0 0 0 0
at NO 11/27 at NE 12/4 Atl 12/11 at Sea 12/15 SF 12/24	L L L	1/1 1/1 1/1 1/1 1/1	5 3 4 3 5	2 3 3 2 3	3 0 1 1 2	0.0 1.0 0.0 1.0 0.0 1.0	0.0 8.0 0.0 6.0 0.0 3.0	0 0 0	0 0 0	0 0 0	0 0 0	1 0 0 0 1	0 1 0 0	0 0 0 0 0	0 0 0 0
at NO 11/27 at NE 12/4 Atl 12/11 at Sea 12/15 SF 12/24 Ari 1/1/17		1/1 1/1 1/1 1/1 1/1 1/1 1/1	5 3 4 3 5 7 0	3 3 2 3 6	3 0 1 1 2 1 0	0.0 1.0 0.0 1.0 0.0 1.0 0.0	0.0 8.0 0.0 6.0 0.0 3.0 0.0	0 0 0 0	0 0 0 0	0 0 0 0	0 0 0 0	1 0 0 0 1	0 1 0 0 0 0	0 0 0 0 0 0	0 0 0 0 0
at NO 11/27 at NE 12/4 Atl 12/11 at Sea 12/15 SF 12/24	L L L	1/1 1/1 1/1 1/1 1/1 1/1	5 3 4 3 5 7 0	2 3 3 2 3 6 0	3 0 1 1 2	0.0 1.0 0.0 1.0 0.0 1.0	0.0 8.0 0.0 6.0 0.0 3.0	0 0 0 0 0	0 0 0 0 0	0 0 0 0 0	0 0 0 0 0	1 0 0 0 1 0	0 1 0 0 0	0 0 0 0 0	0 0 0 0 0
at NO 11/27 at NE 12/4 Atl 12/11 at Sea 12/15 SF 12/24 Ari 1/1/17 Totals	L L L L L L	1/1 1/1 1/1 1/1 1/1 1/1 1/1 1/1	5 3 4 3 5 7 0	2 3 3 2 3 6 0	3 0 1 1 2 1 0	0.0 1.0 0.0 1.0 0.0 1.0 0.0	0.0 8.0 0.0 6.0 0.0 3.0 0.0	0 0 0 0 0	0 0 0 0 0	0 0 0 0 0	0 0 0 0 0	1 0 0 0 1 0	0 1 0 0 0 0	0 0 0 0 0	0 0 0 0 0
at NO 11/27 at NE 12/4 Atl 12/11 at Sea 12/15 SF 12/24 Ari 1/1/17 Totals 2014 St. L	4-12 .ouis	1/1 1/1 1/1 1/1 1/1 1/1 1/1 16/16	5 3 4 3 5 7 0 62	2 3 3 2 3 6 0	3 0 1 1 2 1 0	0.0 1.0 0.0 1.0 0.0 1.0 0.0 8.0	0.0 8.0 0.0 6.0 0.0 3.0 0.0	0 0 0 0 0 0	0 0 0 0 0	0 0 0 0 0	0 0 0 0 0 0	1 0 0 0 1 0 1 6	0 1 0 0 0 0 0	0 0 0 0 0 0	0 0 0 0 0 0
at NO 11/27 at NE 12/4 Atl 12/11 at Sea 12/15 SF 12/24 Ari 1/1/17 Totals 2014 St. L Game	L L L L L 4-12	1/1 1/1 1/1 1/1 1/1 1/1 1/1 16/16 Ram P/S	5 3 4 3 5 7 0 62	2 3 3 2 3 6 0 43	3 0 1 1 2 1 0 19	0.0 1.0 0.0 1.0 0.0 1.0 0.0 8.0	0.0 8.0 0.0 6.0 0.0 3.0 0.0 54.0	0 0 0 0 0 0	0 0 0 0 0 0	0 0 0 0 0 0	0 0 0 0 0 0	1 0 0 0 1 0 1 6	0 1 0 0 0 0 0 2	0 0 0 0 0 0 0	0 0 0 0 0 0 0 0
at NO 11/27 at NE 12/4 Atl 12/11 at Sea 12/15 SF 12/24 Ari 1/1/17 Totals 2014 St. L	4-12 Ouis W/L	1/1 1/1 1/1 1/1 1/1 1/1 1/1 16/16	5 3 4 3 5 7 0 62	2 3 3 2 3 6 0 43	3 0 1 1 2 1 0	0.0 1.0 0.0 1.0 0.0 1.0 0.0 8.0	0.0 8.0 0.0 6.0 0.0 3.0 0.0	0 0 0 0 0 0	0 0 0 0 0	0 0 0 0 0	0 0 0 0 0 0	1 0 0 0 1 0 1 6	0 1 0 0 0 0 0	0 0 0 0 0 0	0 0 0 0 0 0
at NO 11/27 at NE 12/4 Atl 12/11 at Sea 12/15 SF 12/24 Ari 1/1/17 Totals 2014 St. L Game	L L L L L 4-12	1/1 1/1 1/1 1/1 1/1 1/1 1/1 16/16 Ram P/S	5 3 4 3 5 7 0 62	2 3 3 2 3 6 0 43	3 0 1 1 2 1 0 19	0.0 1.0 0.0 1.0 0.0 1.0 0.0 8.0	0.0 8.0 0.0 6.0 0.0 3.0 0.0 54.0	0 0 0 0 0 0	0 0 0 0 0 0	0 0 0 0 0 0	0 0 0 0 0 0	1 0 0 0 1 0 1 6	0 1 0 0 0 0 0 2	0 0 0 0 0 0 0	0 0 0 0 0 0 0 0
at NO 11/27 at NE 12/4 Atl 12/11 at Sea 12/15 SF 12/24 Ari 1/1/17 Totals 2014 St. L Game Min 9/7 at TB 9/14	4-12 .ouis W/L	1/1 1/1 1/1 1/1 1/1 1/1 1/1 16/16 Ram P/S 1/0 1/0	5 3 4 3 5 7 0 62 1 S T 6 6	23 3 2 3 6 0 43 \$ 5 5	3 0 1 1 2 1 0 19	0.0 1.0 0.0 1.0 0.0 1.0 0.0 8.0 Sk 0.0 1.0	0.0 8.0 0.0 6.0 0.0 3.0 0.0 54.0 Yds 0.0 4.0	0 0 0 0 0 0 0	0 0 0 0 0 0 0 Yds 0	0 0 0 0 0 0 0 0	0 0 0 0 0 0 TD	1 0 0 0 1 0 1 6	0 1 0 0 0 0 0 2 FF 0	0 0 0 0 0 0 0 0 0 0 0	0 0 0 0 0 0 0 0 0 0 0 0
at NO 11/27 at NE 12/4 Atl 12/11 at Sea 12/15 SF 12/24 Ari 1/1/17 Totals 2014 St. L Game Min 9/7 at TB 9/14 Dal 9/21	4-12 .ouis W/L	1/1 1/1 1/1 1/1 1/1 1/1 1/1 16/16 Ram P/S 1/0 1/0 1/0	5 3 4 3 5 7 0 62 1s T 6 6 4	2332360 43 553	3 0 1 1 2 1 0 19	0.0 1.0 0.0 1.0 0.0 1.0 0.0 8.0 Sk 0.0 1.0 0.0	0.0 8.0 0.0 6.0 0.0 3.0 0.0 54.0 Yds 0.0 4.0 0.0	0 0 0 0 0 0 0	0 0 0 0 0 0 0 Yds 0	0 0 0 0 0 0 0 0	0 0 0 0 0 0 TD 0	1 0 0 0 1 0 1 6	0 1 0 0 0 0 0 2 FF 0 0	0 0 0 0 0 0 0 0 0	0 0 0 0 0 0 0 0 0 0 0
at NO 11/27 at NE 12/4 Atl 12/11 at Sea 12/15 SF 12/24 Ari 1/1/17 Totals 2014 St. L Game Min 9/7 at TB 9/14 Dal 9/21 Phi10/5	4-12 	1/1 1/1 1/1 1/1 1/1 1/1 1/1 16/16 Ram P/S 1/0 1/0 1/0	5 3 4 3 5 7 0 62 1 S T 6 6 4 4	2332360 43 \$5532	3 0 1 1 2 1 0 19 A	0.0 1.0 0.0 1.0 0.0 1.0 0.0 8.0 Sk 0.0 1.0 0.0	0.0 8.0 0.0 6.0 0.0 3.0 0.0 54.0 Yds 0.0 4.0 0.0	0 0 0 0 0 0 0	0 0 0 0 0 0 0 0 Yds 0 0	0 0 0 0 0 0 0 0 0	0 0 0 0 0 0 TD 0	1 0 0 0 1 0 1 6	0 1 0 0 0 0 0 0 2 FF 0 0 0	0 0 0 0 0 0 0 0 0 0 0	0 0 0 0 0 0 0 0 0 0 0 0 0 0 0
at NO 11/27 at NE 12/4 Atl 12/11 at Sea 12/15 SF 12/24 Ari 1/1/17 Totals 2014 St. L Game Min 9/7 at TB 9/14 Dal 9/21 Phi10/5 SF 10/13	4-12 .ouis WL L	1/1 1/1 1/1 1/1 1/1 1/1 1/1 1/1 1/1 16/16 Ram P/S 1/0 1/0 1/0 1/0 1/1	5 3 4 3 5 7 0 62 1S T 6 6 4 4 7	2332360 43 \$55325	3 0 1 1 2 1 0 19 A 1 1 1 2 2	0.0 1.0 0.0 1.0 0.0 1.0 0.0 8.0 Sk 0.0 1.0 0.0 0.0	0.0 8.0 0.0 6.0 0.0 3.0 0.0 54.0 Yds 0.0 4.0 0.0 0.0	0 0 0 0 0 0 0 0	0 0 0 0 0 0 0 Yds 0 0	0 0 0 0 0 0 0 0 0	0 0 0 0 0 0 0	1 0 0 0 1 0 1 6 PD 0 0 0	0 1 0 0 0 0 0 0 0 2 FF	0 0 0 0 0 0 0 0 0 0 0 0	0 0 0 0 0 0 0 0 0 0 0 0 0
at NO 11/27 at NE 12/4 Atl 12/11 at Sea 12/15 SF 12/24 Ari 1/1/17 Totals 2014 St. L Game Min 9/7 at TB 9/14 Dal 9/21 Phi10/5 SF 10/13 Sea 10/19	4-12 	1/1 1/1 1/1 1/1 1/1 1/1 1/1 1/1 16/16 Ram P/S 1/0 1/0 1/0 1/0 1/1 1/1	5 3 4 3 5 7 0 62 1S T 6 6 6 4 4 7 7 6	2332360 43 \$ 553256	3 0 1 1 2 1 0 19 A 1 1 2 2 0	0.0 1.0 0.0 1.0 0.0 1.0 0.0 8.0 8.0 5k 0.0 1.0 0.0 0.0 0.0	0.0 8.0 0.0 6.0 0.0 3.0 0.0 54.0 Yds 0.0 4.0 0.0 0.0 0.0 5.0	0 0 0 0 0 0 0	0 0 0 0 0 0 0 Yds 0 0	0 0 0 0 0 0 0 0 0 0 0 0 0 0 0 0 0 0 0	0 0 0 0 0 0 0	1 0 0 0 1 0 1 6 PD 0 0 0 0	0 1 0 0 0 0 0 0 2 FF 0 0 0 0 0	0 0 0 0 0 0 0 0 0 0 0 0 0 0 0 0 0 0 0	0 0 0 0 0 0 0 0 0 0 0 0 0 0 0 0 0 0 0
at NO 11/27 at NE 12/4 Atl 12/11 at Sea 12/15 SF 12/24 Ari 1/1/17 Totals 2014 St. L Game Min 9/7 at TB 9/14 Dal 9/21 Phi10/5 SF 10/13 Sea 10/19 at KC 10/26	4-12 Ouis W/L U	1/1 1/1 1/1 1/1 1/1 1/1 1/1 16/16 Ram P/S 1/0 1/0 1/0 1/0 1/1 1/1	5 3 4 3 5 7 0 62 18 T 6 6 6 4 4 7 6 3	2332360 43 \$5532563	3 0 1 1 2 1 0 19 A 1 1 1 2 2 0 0 0	0.0 1.0 0.0 1.0 0.0 1.0 0.0 8.0 8.0 5k 0.0 1.0 0.0 0.0 0.0 0.0	0.0 8.0 0.0 6.0 0.0 3.0 0.0 54.0 Yds 0.0 0.0 0.0 0.0 0.0 0.0	0 0 0 0 0 0 0 0	0 0 0 0 0 0 0 0 0 0 0 0 0 0 0 0 0 0 0	0 0 0 0 0 0 0 0 0 0 0 0 0 0 0 0 0 0 0	0 0 0 0 0 0 0 0	1 0 0 0 1 0 1 6	0 1 0 0 0 0 0 0 0 0 0 0 0 0 0 0 0 0 0 0	0 0 0 0 0 0 FR 0 0 0 0 0 0 0 0 0 0 0 0 0	0 0 0 0 0 0 0 0 0 0 0 0 0 0 0 0 0 0 0
at NO 11/27 at NE 12/4 Atl 12/11 at Sea 12/15 SF 12/24 Ari 1/1/17 Totals 2014 St. L Game Min 9/7 at TB 9/14 Dal 9/21 Phi10/5 SF 10/13 Sea 10/19 at KC 10/26 at SF 11/2	4-12 .ouis W/L W L W	1/1 1/1 1/1 1/1 1/1 1/1 1/1 1/1 16/16 Ram P/S 1/0 1/0 1/0 1/0 1/1 1/1 1/1 1/1	534435570 62 18 T 6644476631	2 3 3 2 3 6 0 43 S 5 5 3 2 5 6 3 1	3 0 1 1 2 1 0 19 A 1 1 1 2 2 0 0 0 0	0.0 1.0 0.0 1.0 0.0 1.0 0.0 8.0 8.0 1.0 0.0 0.0 0.0 0.0 1.0	0.0 8.0 0.0 6.0 0.0 3.0 0.0 54.0 Yds 0.0 0.0 0.0 0.0 0.0 0.0 0.0 0.0 0.0	0 0 0 0 0 0 0 0 0	0 0 0 0 0 0 0 0 0 0 0 0 0 0 0 0 0 0 0	0 0 0 0 0 0 0 0 0 0 0 0 0 0 0 0 0 0 0	0 0 0 0 0 0 0 0 0	1 0 0 0 0 1 0 0 0 0 0 0 0 0 0 0 0 0 0 0	0 1 0 0 0 0 0 0 0 0 0 0 0 0 0 0 0 0 0 0	0 0 0 0 0 0 0 FR 0 0 0 0 0 0 0 0 0 0 0 0	7ds 000000000000000000000000000000000000
at NO 11/27 at NE 12/4 Atl 12/11 at Sea 12/15 SF 12/24 Ari 1/1/17 Totals 2014 St. L Game Min 9/7 at TB 9/14 Dal 9/21 Phi10/5 SF 10/13 Sea 10/19 at KC 10/26	4-12 Ouis W/L U	1/1 1/1 1/1 1/1 1/1 1/1 1/1 16/16 Ram P/S 1/0 1/0 1/0 1/0 1/1 1/1	5 3 4 3 5 7 0 62 18 T 6 6 6 4 4 7 6 3	2332360 43 \$553256312	3 0 1 1 2 1 0 19 A 1 1 1 2 2 0 0 0	0.0 1.0 0.0 1.0 0.0 1.0 0.0 8.0 8.0 5k 0.0 1.0 0.0 0.0 0.0 0.0	0.0 8.0 0.0 6.0 0.0 3.0 0.0 54.0 Yds 0.0 0.0 0.0 0.0 0.0 0.0	0 0 0 0 0 0 0 0	0 0 0 0 0 0 0 0 0 0 0 0 0 0 0 0 0 0 0	0 0 0 0 0 0 0 0 0 0 0 0 0 0 0 0 0 0 0	0 0 0 0 0 0 0 0	1 0 0 0 1 0 1 6	0 1 0 0 0 0 0 0 0 0 0 0 0 0 0 0 0 0 0 0	0 0 0 0 0 0 FR 0 0 0 0 0 0 0 0 0 0 0 0 0	0 0 0 0 0 0 0 0 0 0 0 0 0 0 0 0 0 0 0
at NO 11/27 at NE 12/4 Atl 12/11 at Sea 12/15 SF 12/24 Ari 1/1/17 Totals 2014 St. L Game Min 9/7 at TB 9/14 Dal 9/21 Phi10/5 SF 10/13 Sea 10/19 at KC 10/26 at SF 11/2 at Ari 11/19	4-12 .ouis W/L W L W	1/1 1/1 1/1 1/1 1/1 1/1 1/1 1/1 16/16 Ram P/S 1/0 1/0 1/0 1/0 1/1 1/1 1/1 1/1	5 3 4 3 5 7 0 62 TS T 6 6 6 4 4 7 7 6 3 1 3	2332360 43 \$553256312	3 0 1 1 2 1 0 19 A 1 1 1 2 2 0 0 0 0 0 1	0.0 1.0 0.0 1.0 0.0 1.0 0.0 8.0 8.0 5k 0.0 1.0 0.0 0.0 0.0 0.0 0.0 0.0 0.0 0.0	0.0 8.0 0.0 6.0 0.0 3.0 0.0 54.0 7ds 0.0 4.0 0.0 0.0 0.0 0.0 0.0 0.0 0.0 0.0	0 0 0 0 0 0 0 0 0 0 0 0 0 0 0 0 0 0 0	0 0 0 0 0 0 0 0 0 0 0 0 0 0 0 0 0 0 0	0 0 0 0 0 0 0 0 0 0 0 0 0 0 0 0 0 0 0	0 0 0 0 0 0 0 0 0 0 0 0 0 0 0 0 0 0 0	1 0 0 0 0 1 0 0 0 0 0 0 0 0 0 0 0 0 0 0	01 0 0 0 0 0 0 0 0 0 0 0 0 0 0 0 0 0 0	0 0 0 0 0 0 0 0 0 0 0 0 0 0 0 0 0 0 0	7ds 000000000000000000000000000000000000
at NO 11/27 at NE 12/4 Atl 12/11 at Sea 12/15 SF 12/24 Ari 1/1/17 Totals 2014 St. L Game Min 9/7 at TB 9/14 Dal 9/21 Phi10/5 SF 10/13 Sea 10/19 at KC 10/26 at SF 11/2 at Ari 11/9 Den 11/16	4-12 	1/1 1/1 1/1 1/1 1/1 1/1 1/1 16/16 Ram P/S 1/0 1/0 1/0 1/0 1/1 1/1 1/1 1/1 1/1	5 3 4 3 5 7 0 62 18 T 6 6 6 4 4 7 7 6 3 1 3 2	2 3 3 2 3 6 0 43 S 5 5 3 2 5 6 3 1	3 0 1 1 2 1 0 19 A 1 1 1 2 2 0 0 0 0 0 1 0 0 0 0 0 0 0 0 0	0.0 1.0 0.0 1.0 0.0 1.0 0.0 0.0 0.0 0.0	0.0 8.0 0.0 6.0 3.0 0.0 54.0 Yds 0.0 0.0 0.0 0.0 0.0 0.0 0.0 0.0 0.0 0.	0 0 0 0 0 0 0 0 0 0 0 0 0 0 0 0 0 0 0	7ds	0 0 0 0 0 0 0 0 0 0 0 0 0 0 0 0 0 0 0	0 0 0 0 0 0 0 0 0 0 0 0 0 0 0 0 0 0 0	1 0 0 0 0 1 0 1 6 PD 0 0 0 0 0 0 0 0 0 0 0 0 0 0 0 0 0 0	0100000 2 FF0000001000	0 0 0 0 0 0 0 0 0 0 0 0 0 0 0 0 0 0 0	Yds 0 0 0 0 0 0 0 0 0 0 0 0 0 0 0 0 0 0 0
at NO 11/27 at NE 12/4 Atl 12/11 at Sea 12/15 SF 12/24 Ari 1/1/17 Totals 2014 St. L Game Min 9/7 at TB 9/14 Dal 9/21 Phi10/5 SF 10/13 Sea 10/19 at KC 10/26 at SF 11/2 at Ari 11/9 Den 11/16 at SD 11/23	4-12 	1/1 1/1 1/1 1/1 1/1 1/1 1/1 16/16 Ram P/S 1/0 1/0 1/0 1/0 1/1 1/1 1/1 1/1 1/1 1/1	5 3 4 3 5 7 0 62 1S T 6 6 6 4 4 7 7 6 3 1 3 2 7	2332360 43 \$555325631224	3 0 1 1 2 1 0 19 A 1 1 1 2 2 0 0 0 0 0 1 0 0 0 0 0 0 0 0 0	0.0 1.0 0.0 1.0 0.0 1.0 0.0 8.0 8.0 5k 0.0 1.0 0.0 0.0 0.0 0.0 0.0 0.0 0.0 0.0	0.0 8.0 0.0 0.0 0.0 0.0 0.0 0.0 0.0 0.0	0 0 0 0 0 0 0 0 0 0 0 0 0 0 0 0 0 0 0	7ds 0 0 0 0 0 0 0 0 0 0 0 0 0 0 0 0 0 0 0	0 0 0 0 0 0 0 0 0 0 0 0 0 0 0 0 0 0 0	0 0 0 0 0 0 0 0 0 0 0 0 0 0 0 0 0 0 0	100001 0011 6 PD 00000000000000000000000000000000000	0 1 0 0 0 0 0 0 2 FF 0 0 0 0 0 0 0 0 0 0 0 0 0 0 0 0 0 0	0 0 0 0 0 0 0 0 0 0 0 0 0 0 0 0 0 0 0	Yds 0 0 0 0 0 0 0 0 0 0 0 0 0 0 0 0 0 0 0
at NO 11/27 at NE 12/4 Atl 12/11 at Sea 12/15 SF 12/24 Ari 1/1/17 Totals 2014 St. L Game Min 9/7 at TB 9/14 Dal 9/21 Phi10/5 SF 10/13 Sea 10/19 at KC 10/26 at SF 11/2 at Ari 11/9 Den 11/16 at SD 11/23 Oak 11/30	4-12 ouis W/L W L W L W L W L W L W L W L W W	1/1 1/1 1/1 1/1 1/1 1/1 1/1 16/16 Ram P/S 1/0 1/0 1/0 1/1 1/1 1/1 1/1 1/1 1/1	5 3 4 3 5 7 0 62 1s T 6 6 6 4 4 7 6 3 1 3 2 7 5	2332360 43 \$553256312243	3 0 1 1 1 2 1 0 19 A 1 1 1 2 2 0 0 0 0 1 0 0 0 1 0 0 0 0 0 0	0.0 1.0 0.0 1.0 0.0 1.0 0.0 8.0 8.0 Sk 0.0 1.0 0.0 0.0 0.0 0.0 0.0 0.0 0.0 0.0	0.0 8.0 0.0 0.0 0.0 3.0 0.0 54.0 Yds 0.0 0.0 0.0 0.0 0.0 0.0 0.0 0.0 0.0 0.	0 0 0 0 0 0 0 0 0 0 0 0 0 0 0 0 0 0 0	0 0 0 0 0 0 0 0 0 0 0 0 0 0 0 0 0 0 0	0 0 0 0 0 0 0 0 0 0 0 0 0 0 0 0 0 0 0	0 0 0 0 0 0 0 0 0 0 0 0 0 0 0 0 0 0 0	10000100100100000000000000000000000000	01 0 0 0 0 0 0 0 0 0 0 0 0 0 0 0 0 0 0	0 0 0 0 0 0 0 0 0 0 0 0 0 0 0 0 0 0 0	Yds 000000000000000000000000000000000000
at NO 11/27 at NE 12/4 Atl 12/11 at Sea 12/15 SF 12/24 Ari 1/1/17 Totals 2014 St. L Game Min 9/7 at TB 9/4 Dal 9/21 Phi10/5 SF 10/13 Sea 10/19 at KC 10/26 at SF 11/2 at Ari 11/9 Den 11/16 at SD 11/23 Oak 11/30 at Was 12/7	4-12 ouis W/L U U U U U U U U U U U U U U U U U U U	1/1 1/1 1/1 1/1 1/1 1/1 1/1 16/16 Ram P/S 1/0 1/0 1/0 1/1 1/1 1/1 1/1 1/1 1/1 1/1	5 3 4 3 5 7 0 62 1s T 6 6 6 4 4 7 6 3 1 3 2 7 5 5	2332360 43 \$5532563122432	3 0 1 1 1 2 1 0 19 A 1 1 1 2 2 0 0 0 0 1 0 0 3 2 3 2 3 2 3 2 3 2 3 2 3 2 3 2 3 2	0.0 1.0 0.0 1.0 0.0 1.0 0.0 8.0 8.0 0.0 0.0 0.0 0.0 0.0 0.0 0	0.0 8.0 0.0 6.0 0.0 0.0 0.0 0.0 0.0 0.0 0.0 0	0 0 0 0 0 0 0 0 0 0 0 0 0 0 0 0 0 0 0	0 0 0 0 0 0 0 0 0 0 0 0 0 0 0 0 0 0 0	0 0 0 0 0 0 0 0 0 0 0 0 0 0 0 0 0 0 0	0 0 0 0 0 0 0 0 0 0 0 0 0 0 0 0 0 0 0	6 PD 0 0 0 0 0 0 0 0 0 0 0 0 0 0 0 0 0 0	0 1 0 0 0 0 0 0 0 0 0 0 0 0 0 0 0 0 0 0	0 0 0 0 0 0 0 0 0 0 0 0 0 0 0 0 0 0 0	0 0 0 0 0 0 0 0 0 0 0 0 0 0 0 0 0 0 0
at NO 11/27 at NE 12/4 Atl 12/11 at Sea 12/15 SF 12/24 Ari 1/1/17 Totals 2014 St. L Game Min 9/7 at TB 9/14 Dal 9/21 Phi10/5 SF 10/13 Sea 10/19 at KC 10/26 at SF 11/2 at Ari 11/9 Den 11/16 at SD 11/23 Oak 11/30 at Was 12/17	4-12 4-12 WL W M L W M L W M L W M M L W M M M M M M M M M M M M	1/1 1/1 1/1 1/1 1/1 1/1 1/1 16/16 Ram P/S 1/0 1/0 1/0 1/0 1/1 1/1 1/1 1/1 1/1 1/1	5 3 4 3 5 7 0 62 1s T 6 6 6 4 4 7 6 3 1 3 2 7 5 5 6	2332360 43 \$555325631224322	3 0 1 1 2 1 0 19 A 1 1 1 2 2 0 0 0 0 1 0 0 3 2 3 4 4 4 4 4 1 0 0 0 1 0 0 3 2 3 4 4 4 4 4 4 4 4 4 4 4 4 4 4 4 4 4	0.0 1.0 0.0 1.0 0.0 0.0 0.0 0.0 0.0 0.0	0.0 8.0 0.0 0.0 0.0 0.0 54.0 Vds 0.0 0.0 0.0 0.0 5.0 0.0 0.0 12.0 5.0 8.0 8.0 8.0	0 0 0 0 0 0 0 0 0 0 0 0 0 0 0 0 0 0 0	0 0 0 0 0 0 0 0 0 0 0 0 0 0 0 0 0 0 0	0 0 0 0 0 0 0 0 0 0 0 0 0 0 0 0 0 0 0	0 0 0 0 0 0 0 0 0 0 0 0 0 0 0 0 0 0 0	1000011001166 PD 0000000000000000000000000000000000	0 1 0 0 0 0 0 0 0 0 0 0 0 0 0 0 0 0 0 0	0 0 0 0 0 0 0 0 0 0 0 0 0 0 0 0 0 0 0	0 0 0 0 0 0 0 0 0 0 0 0 0 0 0 0 0 0 0
at NO 11/27 at NE 12/4 Atl 12/11 at Sea 12/15 SF 12/24 Ari 1/1/17 Totals 2014 St. L Game Min 9/7 at TB 9/14 Dal 9/21 Phi10/5 SF 10/13 Sea 10/19 at KC 10/26 at SF 11/2 at Ari 11/9 Den 11/16 at SD 11/23 Oak 11/30 at Was 12/7 Ari 12/11 NYG 12/21	4-12 ouis W/L U U U U U U U U U U U U U U U U U U U	1/1 1/1 1/1 1/1 1/1 1/1 1/1 16/16 Ram P/S 1/0 1/0 1/0 1/1 1/1 1/1 1/1 1/1 1/1 1/1	5343570 62 1S T 666447763132275560	2332360 43 \$553256312243220	3 0 1 1 2 1 0 19 A 1 1 1 2 2 0 0 0 0 1 0 0 0 0 0 1 0 0 0 0	0.0 1.0 0.0 1.0 0.0 1.0 0.0 8.0 8.0 8.0 0.0 0.0 0.0 0.0 0.0 0	0.0 8.0 0.0 0.0 3.0 0.0 54.0 Yds 0.0 0.0 0.0 0.0 0.0 0.0 0.0 0.0 0.0 0.	0 0 0 0 0 0 0 0 0 0 0 0 0 0 0 0 0 0 0	7ds 0 0 0 0 0 0 0 0 0 0 0 0 0 0 0 0 0 0 0	0 0 0 0 0 0 0 0 0 0 0 0 0 0 0 0 0 0 0	0 0 0 0 0 0 0 0 0 0 0 0 0 0 0 0 0 0 0	1000011001166 PDD 000000000000000000000000000000000	0 1 0 0 0 0 0 0 0 0 0 0 0 0 0 0 0 0 0 0	0 0 0 0 0 0 0 0 0 0 0 0 0 0 0 0 0 0 0	7ds 0 0 0 0 0 0 0 0 0 0 0 0 0 0 0 0 0 0 0
at NO 11/27 at NE 12/4 Atl 12/11 at Sea 12/15 SF 12/24 Ari 1/1/17 Totals 2014 St. L Game Min 9/7 at TB 9/14 Dal 9/21 Phi10/5 SF 10/13 Sea 10/19 at KC 10/26 at SF 11/2 at Ari 11/9 Den 11/16 at SD 11/23 oak 11/30 at Was 12/7 Ari 12/11 NYG 12/21 at Sea 12/28	4-12 4-12 4-12 WL WL WL WL WL WL WL WL WL WL	1/1 1/1 1/1 1/1 1/1 1/1 1/1 16/16 Ram P/S 1/0 1/0 1/0 1/1 1/1 1/1 1/1 1/1 1/1 1/1	53443570 62 1s T 66644476313227556607	2332360 43 \$55532563122432204	3 0 1 1 2 1 0 1 9 1 1 1 2 2 0 0 0 0 1 0 0 0 0 0 0 0 0 0 0	0.0 1.0 0.0 1.0 0.0 1.0 0.0 1.0 0.0 0.0	0.0 8.0 0.0 0.0 0.0 0.0 0.0 0.0 0.0 0.0	0 0 0 0 0 0 0 0 0 0 0 0 0 0 0 0 0 0 0	7ds 0 0 0 0 0 0 0 0 0 0 0 0 0 0 0 0 0 0 0	0 0 0 0 0 0 0 0 0 0 0 0 0 0 0 0 0 0 0	0 0 0 0 0 0 0 0 0 0 0 0 0 0 0 0 0 0 0	10000100100100000000000000000000000000	0100000 2 FF 000000000000000000000000000000000	FR 0 0 0 0 0 0 0 0 0 0 0 0 0 0 0 0 0 0 0	7ds 0 0 0 0 0 0 0 0 0 0 0 0 0 0 0 0 0 0 0
at NO 11/27 at NE 12/4 Atl 12/11 at Sea 12/15 SF 12/24 Ari 1/1/17 Totals 2014 St. L Game Min 9/7 at TB 9/14 Dal 9/21 Phi10/5 SF 10/13 Sea 10/19 at KC 10/26 at SF 11/2 at Ari 11/9 Den 11/16 at SD 11/23 Oak 11/30 at Was 12/7 Ari 12/11 NYG 12/21	4-12 4-12 4-12 WL WL WL WL WL WL WL WL WL WL	1/1 1/1 1/1 1/1 1/1 1/1 1/1 16/16 Ram P/S 1/0 1/0 1/0 1/1 1/1 1/1 1/1 1/1 1/1 1/1	53443570 62 1s T 66644476313227556607	2332360 43 \$553256312243220	3 0 1 1 2 1 0 19 A 1 1 1 2 2 0 0 0 0 1 0 0 0 0 0 1 0 0 0 0	0.0 1.0 0.0 1.0 0.0 1.0 0.0 8.0 8.0 8.0 0.0 0.0 0.0 0.0 0.0 0	0.0 8.0 0.0 0.0 3.0 0.0 54.0 Yds 0.0 0.0 0.0 0.0 0.0 0.0 0.0 0.0 0.0 0.	0 0 0 0 0 0 0 0 0 0 0 0 0 0 0 0 0 0 0	7ds 0 0 0 0 0 0 0 0 0 0 0 0 0 0 0 0 0 0 0	0 0 0 0 0 0 0 0 0 0 0 0 0 0 0 0 0 0 0	0 0 0 0 0 0 0 0 0 0 0 0 0 0 0 0 0 0 0	1000011001166 PDD 000000000000000000000000000000000	0 1 0 0 0 0 0 0 0 0 0 0 0 0 0 0 0 0 0 0	0 0 0 0 0 0 0 0 0 0 0 0 0 0 0 0 0 0 0	7ds 0 0 0 0 0 0 0 0 0 0 0 0 0 0 0 0 0 0 0

2017 Los Angeles Rams Game WiL P/S T S A Sk Yds Int Yds Lg TD PD FF FR Yds															
Game	WĽ	P/S	Т	S	Α	Sk	Yds	Int	Yds	Lg	TD	PD	FF	FR	Yds
Ind 9/10	W						E	xem	pt						
Was 9/17	L	1/1	2	1	1	0.0	0.0	0	0	0	0	0	0	0	0
at SF 9/21	W	1/1	3	2	1	1.0	8.0	0	0	0	0	0	0	0	0
at Dal 10/1	W	1/1	5	2	3	0.0	0.0	0	0	0	0	0	0	0	0
Sea 10/8	L	1/1	6	3	3	0.0	0.0	0	0	0	0	0	0	0	0
at Jax 10/15	W	1/1	3	2	1	1.0	4.0	0	0	0	0	0	1	0	0
Ari 10/22	W	1/1	3	2	1	1.0	11.0	0	0	0	0	0	0	0	0
at NYG 11/5	W	1/1	5	3	2	1.0	3.0	0	0	0	0	1	1	1	0
Hou 11/12	W	1/1	4	2	2	1.0	14.0	0	0	0	0	1	1	0	0
at Min 11/19	L	1/1	3	2	1	0.0	0.0	0	0	0	0	0	0	0	0
NO 11/26	W	1/1	5	3	2	1.0	6.0	0	0	0	0	0	0	0	0
at Ari 12/3	W	1/1	4	3	1	2.0	0.0	0	0	0	0	0	0	0	0
Phi 12/10	L	1/1	2	2	0	0.0	0.0	0	0	0	0	0	0	0	0
at Sea 12/17	W	1/1	5	4	1	3.0	37.0	0	0	0	0	0	1	0	0
at Ten 12/24	W	1/1	2	0	2	0.0	0.0	0	0	0	0	0	1	0	0
SF 12/31	L_							activ							
Totals	11-5	14/14	52	31	21	11.0	95.0	0.0	0	0	0	0	5	1	0
2017 Postsea	ason														
Atl 1/6/18*	L	1/1	5	4	1	0.5	3.5	0.0	0	0	0	0	0	0	0
Totals	0-1	1/1	5	4	1	0.5	3.5	0.0	Ō	0	0	0	0	Ō	Ō
* Denotes NF	C Wild	Card	l Pla	yoff G	Same										

2015 St. Lo	ouis	Ram	ıs												
Game	W/L	P/S	Т	S	Α	Sk	Yds	Int	Yds	Lg	TD	PD	FF	FR	Yds
Sea 9/13	W	1/1	11	6	5	2.0	10.0	0	0	Ō	0	0	0	0	0
at Was 9/20	L	1/1	5	4	1	0.5	4.0	0	0	0	0	0	0	0	0
Pit 9/27	L	1/1	6	4	2	1.0	8.0	0	0	0	0	0	0	0	0
at Ari 10/4	W	1/1	4	2	2	0.0	0.0	0	0	0	0	0	0	0	0
at GB 10/11	L	1/1	3	2	1	0.0	0.0	0	0	0	0	0	0	0	0
Cle 10/25	W	1/1	2	2	0	1.0	0.0	0	0	0	0	0	0	0	0
SF 11/1	W	1/1	4	4	0	0.0	0.0	0	0	0	0	0	0	0	0
at Min 11/8	L	1/1	4	3	1	0.0	0.0	0	0	0	0	0	0	0	0
Chi 11/15	L	1/1	5	4	1	1.5	9.5	0	0	0	0	0	0	1	0
at Bal 11/22	L	1/1	10	8	2	1.0	7.0	0	0	0	0	0	0	0	0
at Cin 11/29	L	1/1	6	3	3	0.0	0.0	0	0	0	0	0	0	0	0
Ari 12/6	L	1/1	7	6	1	1.0	4.0	0	0	0	0	0	0	0	0
Det 12/13	W	1/1	2	2	0	3.0	17.0	0	0	0	0	0	0	0	0
TB 12/17	W	1/1	6	4	2	0.0	0.0	0	0	0	0	0	0	0	0
at Sea 12/27	W	1/1	7	4	3	0.0	0.0	0	0	0	0	0	0	0	0
at SF 1/3/16	L	1/1	3	2	1_	0.0	0.0	0	0	0	0	0	0	0	0
Totals	7-9	16/16	85	60	25	11.0	59.5	0	0	0	0	0	0	1	0



TRANSACTIONS: Selected by the Rams in the fourth round (125th overall) of the 2017 NFL Draft (4/30/17).

PRO: Third-year pro, played in all 32 regular season and four postseason contests...started 16 regular season games and two playoff contests...tallied 5.0 sacks, forced four fumbles and one interception in regular season action...became the first player with a sack, interception, and multiple touchdowns in a single game since sacks became an official stat in 1982 in Week 11 win over Kansas City.

2018 SEASON: Played in 16 games with 14 starts...finished with a career-high 39 tackles (24 solo) and 3.0 sacks...had one interception returned for a touchdown and one fumble recovered for a touchdown in the same game...recovered a total of two fumbles, while forcing three...at Oakland (9/10): Started at outside linebacker...recorded four tackles (three solo)...posted three tackles for loss...vs. Arizona (9/16): Started at outside linebacker...recorded one solo tackle and 1.0 sack, his first of the season and third of his career...vs. Chargers (9/23): Started and recorded one assisted tackle...added one quarterback hit...vs. Minnesota (9/27): Started and recorded two tackles (one solo)... at Seattle (10/7): Started and recorded four total tackles (two solo) on defense...added one special teams tackle...at Denver (10/14): Started at outside linebacker...recorded two tackles (one solo)... forced one fumble, his second-career forced fumble...at San Francisco (10/21): Started at outside linebacker...recorded three solo tackles...added his second sack of the season, bringing his career total to 4.0...forced one fumble, his second of the season... vs. Green Bay (10/28): Started at outside linebacker...recorded four tackles (two solo)...at New Orleans (11/4): Started at outside linebacker...recorded two solo tackles...forced one fumble...vs. Seattle (11/11): Started at outside linebacker...finished with three tackles (two solo)...vs. Kansas City (11/19): Recorded three total tackles (two solo), recorded 1.0 sack, one fumble recovery and one pick-six...the first player since 1982 to record all of those stats in a single game ... added a touchdown on a fumble recovery ... at Detroit (12/2): Started at outside linebacker...recorded two solo tackles...recovered one fumble...at Chicago (12/9): Started at outside linebacker...recorded two solo tackles... vs. Philadelphia (12/16): Played 41 defensive and 14 special teams snaps... recorded three assisted tackles on defense...vs. Arizona (12/23): Started at outside linebacker...played 20 defensive snaps and seven special teams snaps...did not record any stats...vs. San Francisco (12/30): Started at outside linebacker...recorded three tackles (one solo)...Divisional Round vs. Dallas (1/12/19): Earned first-career playoff start in his second-career postseason appearance...recorded two solo tackles, including one tackle

for loss...posted one pass defensed...Championship Round at New Orleans (1/20/19): Played on defense and special teams... recorded three total tackles (two solo)...forced one fumble...Super Bowl LIII (2/3/19): Started at outside linebacker...recorded three solo tackles...added one special teams tackle.

2017 SEASON: Played in all 16 games and made two starts... finished the regular season with 38 tackles (18 solo), 2.0 sacks and one forced fumble...finished the regular season tied for the team lead in special teams tackles with eight...vs. Indianapolis (9/10): Played on defense and special teams...notched four tackles (three solo) on defense...added one special teams tackle...at New York Giants (11/5): Saw action on defense and special teams...collected three tackles (two solo)...vs. Houston (11/12): Saw action on defense and special teams...earned his first-career sack on Texans QB Tom Savage and caused him to fumble...also had one solo tackle and one hit on the quarterback... vs. New Orleans (11/26): Saw action at outside linebacker... recorded two tackles (one solo), including one for loss...added 1.0 sack...at Arizona (12/3): Made his first-career start at outside linebacker...notched a season-high seven tackles (three solo)... vs. Philadelphia (12/10): Saw action on defense and on special teams...tallied seven tackles (three solo)...vs. San Francisco (12/31): Started at outside linebacker...notched three tackles (two solo)...Wild Card vs. Atlanta (1/6/18): Saw action on defense and on special teams...registered one tackle.

COLLEGE: Played in 53 games, started 38..had 24.0 sacks in his career to rank sixth in school history...finished with 188 career tackles..one-of-six Eagle co-captains for the 2016 season... received Second-Team All-Big Sky honors in both 2014 and 2015, and first team accolades in 2016...was a Second Team Freshman All-America selection in 2013, in addition, to earning Big Sky All-Academic honors...his 38 career starts were the second-most among defensive players behind linebacker Miquiyah Zamora (45)...played in eight career playoff games and had 23 tackles with 4.5 sacks, an interception, a forced fumble and a fumble recovery...in his four seasons playing for Eastern, the Eagles won 41 games overall and were 28-4 in the Big Sky Conference.

PERSONAL: Name pronounced "eh-BOO-kahm"...graduated from David Douglas High School in 2013...was selected to the All-Mount Hood Conference First Team as a defensive lineman and honorable mention as a tight end...was a two-way starter for the Scots and also played fullback, as a senior in 2012...also competed in basketball and track and field...placed second as a senior in both the javelin (school-record 205-6) and the shot put (personal-best 55-2 1/2) at the State 6A Track Championships... was third at state in the javelin as a sophomore.

SAMSON EBUKAM NFL STATISTICS



REGULAR SEASON

			Interceptions							Fumbles					
Year	Team	G/S	Total	Solo	Asst.	Sacks	Yards	Int.	Yards	Long	TD	PD	FF	FR	Yards
2017	Los Angeles Rams	16/2	38	18	20	2.0	21.0	0	0	0	0	0	1	0	0
2018	Los Angeles Rams	16/14	39	24	15	3.0	11.0	1	25	25t	1	1	3	2_	11t
Totals		32/16	77	42	35	5.0	32.0	1	25	25t	1	1	4	2	11t

					F	POSTSE	EASON								
		Tack	des					Inter	ception		Fumbles				
Year	Team	G/S	Total	Solo	Asst.	Sacks	Yards	Int.	Yards	Long	TD	PD	FF	FR	Yards
2017	Los Angeles Rams	1/0	1	1	0	0.0	0.0	0	0	0	0	0	0	0	0
2018	Los Angeles Rams	3/2	8	7	1	0.0	0.0	0	0	0	0	1	1	0	0
Totals	<u> </u>	4/2	9	8	1	0.0	0.0	0	0	0	0	1	1	0	0

Additional Career Statistics: Special Teams Tackles: 2018 regular season (1) 2018 postseason (1), 2017 (8).

SAMSON EBUKAM GAME-BY-GAME



2018 Los Angeles Rams															
Game	WĽ	P/S	Т	S	Α	Sk	Yds	Int	Yds	Lg	TD	PD	FF	FR	Yds
at Oak 9/10	W	1/1	4	3	1	0.0	0.0	0	0	o	0	0	0	0	0
Ari 9/16	W	1/1	1	1	0	1.0	7.0	0	0	0	0	0	0	0	0
LAC 9/23	W	1/1	1	0	1	0.0	0.0	0	0	0	0	0	0	0	0
Min 9/27	W	1/1	2	1	1	0.0	0.0	0	0	0	0	0	0	0	0
at Sea 10/7	W	1/1	4	2	2	0.0	0.0	0	0	0	0	0	0	0	0
at Den10/14	W	1/1	2	1	1	0.0	0.0	0	0	0	0	0	1	0	0
at SF 10/21	W	1/1	3	3	0	1.0	1.0	0	0	0	0	0	1	0	0
GB 10/28	W	1/1	4	2 2 2	2	0.0	0.0	0	0	0	0	0	0	0	0
at NO 11/4	L	1/1	2	2	0	0.0	0.0	0	0	0	0	0	1	0	0
Sea 11/11	W	1/1	3		1	0.0	0.0	0	0	0	0	0	0	0	0
KC 11/19	W	1/0	3	2	1	1.0	3.0	1	25	25t	1	1	0	1	11t
at Det 12/2	W	1/1	2	2	0	0.0	0.0	0	0	0	0	0	0	1	0
at Chi 12/9	L	1/1	2		0	0.0	0.0	0	0	0	0	0	0	0	0
Phi 12/16	L	1/0	3	0	3	0.0	0.0	0	0	0	0	0	0	0	0
at Ari 12/23	W	1/1	0	0	0	0.0	0.0	0	0	0	0	0	0	0	0
SF 12/30	W	1/1	3	_1_	2	0.0	0.0	0	0	0	0	0	0	0	0
Totals	13-3	16/14	39	24	15	3.0	11.0	1	25	25t	1	1	3	2	11t
2018 Postsea	ason														
Dal 1/12/19 *	W	1/1	2	2	0	0.0	0.0	0	0	0	0	1	0	0	0
at No 1/20/19	^ W	1/0	3	2	1	0.0	0.0	0	0	0	0	0	1	0	0
NE 2/3/19!	L	1/1	3	3	0	0.0	0.0	0	0	0	0	0	0	0	0
Totals	2-1	3/2	8	7	1	0.0	0.0	0	0	0	0	1	1	0	0
* Denotes NF Bowl LIII	C Divi	sional	Play	off G	ame,	^ Dei	notes	NFC	Chan	npions	ship.!	Deno	otes	Supe	er

2017 Los Angeles Rams Game W/L P/S T S A Sk Yds Int Yds La TD PD FF FR Yds															
Game	W/L	P/S	Т	S	Α	Sk	Yds	Int	Yds	Lg	TD	PD	FF	FR	Yds
Ind 9/10	W	1/0	4	1	3	0.0	0.0	0	0	0	0	0	0	0	0
Was 9/17	L	1/0	1	1	0	0.0	0.0	0	0	0	0	0	0	0	0
at SF 9/21	W	1/0	3	0	3	0.0	0.0	0	0	0	0	0	0	0	0
at Dal 10/1	W	1/0	1	0	1	0.0	0.0	0	0	0	0	0	0	0	0
Sea 10/8	L	1/0	0	0	0	0.0	0.0	0	0	0	0	0	0	0	0
at Jax 10/15	W	1/0	2	2	0	0.0	0.0	0	0	0	0	0	0	0	0
Ari 10/22	W	1/0	1	0	1	0.0	0.0	0	0	0	0	0	0	0	0
at NYG 11/5	W	1/0	3	2	1	0.0	0.0	0	0	0	0	0	0	0	0
Hou 11/12	W	1/0	1	1	0	1.0	10.0	0	0	0	0	0	1	0	0
at Min 11/19	L	1/0	2	2	0	0.0	0.0	0	0	0	0	0	0	0	0
NO 11/26	W	1/0	2	1	1	1.0	11.0	0	0	0	0	0	0	0	0
at Ari 12/3	W	1/0	7	3	4	0.0	0.0	0	0	0	0	0	0	0	0
Phi 12/10	L	1/0	7	3	4	0.0	0.0	0	0	0	0	0	0	0	0
at Sea 12/17	W	1/0	1	0	1	0.0	0.0	0	0	0	0	0	0	0	0
at Ten 12/24	W	1/0	0	0	0	0.0	0.0	0	0	0	0	0	0	0	0
SF 12/31	L_	1/1	3	2	_1_	0.0	0.0	0_	0	0	0	0	0	0	<u>0</u>
Totals	11-5	16/2	38	18	20	2.0	21.0	0	0	0	0	0	1	0	0
0047 Dantas															
2017 Postsea	ason	410	4		^	0.0	0.0	^	0	^	^	0	0	0	0
Atl 1/6/18*		1/0	1	1	0	0.0	0.0	0	0	0	0	0	0	0	0
Totals	0-1	1/0	1	. 4	0	0.0	0.0	0	0	0	0	0	0	0	0
* Denotes NF	C AAIIC	card	rlay	oif G	ame										



TRANSACTIONS: Selected by the Rams in the second round (44th overall) of the 2017 NFL Draft (4/29/17).

PRO: Third-year pro, has played in all 32 regular season games and four postseason contests for the Rams since being drafted in 2017...tallied 564 yards receiving on 49 receptions with five touchdowns, including his first multi-touchdown game Week 11 vs. the Chiefs...posted three career rushing attempts for 29 yards.

2018 SEASON: Played in all 16 games...finished with a season of career-bests in receptions (33), receiving yards (320), touchdowns (three), rushing attempts (two) and rushing yards (16)...vs. Arizona (9/16): Saw action at tight end and on special teams...recorded his first catch of the season for 17 yards...vs. Minnesota (9/27): Saw action at tight end and on special teams... caught one pass for 13 yards...at Seattle (10/7): recorded three receptions...totaled 24 yards receiving...at Denver (10/14): Posted two receptions for 24 yards (12.0 yards per reception)... vs. Green Bay (10/28): Caught one pass for a 22-yard gain...at New Orleans (11/4): Caught three passes for 48 yards...added one additional reception on a successful two-point conversion... vs. Seattle (11/11): Caught two passes for 15 yards...hauled in a 10-yard touchdown reception, his first score of the 2018 season... vs. Kansas City (11/19): Caught three passes for 49 yards and two touchdowns...his first career multi-touchdown game...scored the game-winning touchdown, a 40-yard touchdown strike from QB Jared Goff...at Detroit (12/2): Caught one pass for seven yards...played two special teams snaps...at Chicago (12/9): Played 36 offensive snaps and one special teams play...caught four passes for 29 yards (7.3 yards/reception)...vs. Philadelphia (12/16): Played 34 offensive snaps...caught a career-high five passes for 46 yards...vs. Arizona (12/23): Matched a career-high five receptions for 28 yards (5.6 yards/reception)...added two rushing attempts for 16 yards, including a 12-yard long... Divisional Round vs. Dallas (1/12/19): Played 34 offensive snaps...did not record any statistics...Championship Round at New Orleans (1/20/19): Éarned his first-career postseason start in third-career playoff contest...caught two passes for 50 yards, including a 39-yarder...Super Bowl LIII (2/3/19): Played 44 offensive snaps...did not record any statistics.

2017 SEASON: Appeared in all 16 games and made two starts... finished the regular season with 16 receptions for 244 yards and two touchdowns...his 69-yard reception in Week 2 was the longest by a rookie tight end since 1992...vs. Indianapolis (9/10): Started at tight end in his first NFL game...notched one reception for 39 yards...vs. Washington (9/17): Played on offense...hauled in a 69-yard reception from QB Jared Goff...marked the second longest reception by a tight end in the NFL in 2017 (Atlanta's TE Austin Hooper registered an 88-yard reception in Week 1)...the reception is the longest by a rookie tight end in the NFL since Tampa Bay's Tyji Armstrong had an 81-yard reception vs. the L.A. Rams (12/6/92)...he added a 24-yard reception and finished

the day leading the team in receiving yards with three catches for 95 yards...at Jacksonville (10/16): Saw action at tight end... scored his first career touchdown on a 4-yard reception fro QB Jared Goff...at New York Giants (11/5): Saw action at tight end... reeled in a 44-yard reception...only rookie with two 40-plus yard receptions this season...Week 17 vs. San Francisco (12/31): Saw action at tight end...recorded three receptions for 16 yards... Wild Card vs. Atlanta (1/6/18): Saw action at tight end and reeled in a four-yard reception.

COLLEGE: A semifinalist for the John Mackey Award presented to the top tight end in the nation following his senior season in 2016...named first-team all-Sun Belt Conference...also earned first-team all-Sun Belt honors from Phil Steele Publications... tied for the team lead with 49 receptions, and was second on the squad with 717 yards receiving and four touchdown catches... finished the year tied for third among tight ends in the country in receiving yards per game and was tied for seventh in catches per contest...ended up sixth in the league in both categories as well... had a game-high 103 yards on five catches - including a 79-yard touchdown reception on the Jaguars' second play of the second half - to help the program to its first ever victory over a nationallyranked opponent in a 42-24 defeat of No. 19 San Diego State... followed up with a single game-best 125 yards on five receptions against SBC co-champion Arkansas State to become first player in school history to have 100-plus yards receiving in consecutive outings...tied his career-best single game receptions total with eight catches for 95 yards, including the game-winning reception to help lead the Jaguars to a 21-20 win...marked the program's first-ever victory over a Southeastern Conference opponent... as a junior in 2015, earned first-team all-Sun Belt Conference and named to the league's All-Newcomer Team after leading the Jaguars in receptions (41), receiving yards (575), touchdown catches (eight) and total touchdowns scored (12)...ended the campaign ranked sixth nationally among tight ends in receiving yards per game and tied for 11th at the position in the country in catches per contest...tied the school record for touchdown catches in a season...scored a touchdown in seven straight games, the second-longest streak in program history and the longest since moving to the NCAA Football Bowl Subdivision... attended University of Alabama-Birmingham in 2014...in his only season at UAB, caught 17 passes for 292 yards and a score while playing in all 12 games with one start...posted career high eight receptions for 93 yards against Conference USA West Division champion Louisiana Tech...from 2012-13, attended Hutchinson (Kan.) Community College.

PERSONAL: Only played football his senior season at Columbia High...earned all-conference honors...was a three-year letterwinner in basketball and was also a member of the Eagle track and field team...full name is Gerald Rashard Everett...an interdisciplinary studies major.

GERALD EVERETT NFL STATISTICS



REGULAR SEASON														
				Receivi	ng				Rushi	ng				
Year	Team	G/S	No.	Yards	Avg.	Long	TD	Att.	Yards	Avg.	Long	TD		
2017	Los Angeles Rams	16/2	16	244	15.3	69	2	1	13	13.0	13	0		
2018	Los Angeles Rams	16/0	33	320	9.7	40t	3	2	16	8.0	12	0		
Totals	<u> </u>	32/2	49	564	11.5	69	5	3	29	9.7	13	0		
	POSTSEASON													
	Receiving Rushing													
				Meceivi	ng				Rusni	ng				
Year	Team	G/S	No.	Yards		Long	TD	Att.	Yards	ng Avg.	Long	TD		
Year 2017		G/S 1/0	No. 1		Avg. 4.0	Long 4	TD 0	Att. 0			Long 0	TD 0		
	Team Los Angeles Rams Los Angeles Rams		No. 1 2		Avg.	٠, ٥	TD 0 0	Att. 0 0		Avg.	Long 0 0	TD 0 0		

GERALD EVERETT GAME-BY-GAME



2018 Los Angeles Rams													
0	10//	D/C		eiving	A		TD		Rushi			TD	
Game	W/L	P/S		Yards			TD				Long	TD	
at Oak 9/10	W	1/0	0	0	0.0	0	0	0	0	0.0	0	0	
Ari 9/16	W	1/0	1	17	17.0	17	0	0	0	0.0	0	0	
LAC 9/23	W	1/0	1	3	3.0	3	0	0	0	0.0	0	0	
Min 9/27	W	1/0	1	13	13.0	13	0	0	0	0.0	0	0	
at Sea 10/7	W	1/0	3	24	8.0	10	0	0	0	0.0	0	0	
at Den 10/14	W	1/0	2	24	12.0	12	0	0	0	0.0	0	0	
at SF 10/21	W	1/0	1	-5	-5.0	-5	0	0	0	0.0	0	0	
GB 10/28	W	1/0	1	22	22.0	22	0	0	0	0.0	0	0	
at NO 11/4	L	1/0	3	48	16.0	20	0	0	0	0.0	0	0	
Sea 11/11	W	1/0	2	15	7.5	10t	1	0	0	0.0	0	0	
KC 11/19	W	1/0	3	49	16.3	40t	2	0	0	0.0	0	0	
at Det 12/2	W	1/0	1	7	7.0	7	0	0	0	0.0	0	0	
at Chi 12/9	L	1/0	4	29	7.3	9	0	0	0	0.0	0	0	
Phi 12/16	L	1/0	5	46	9.2	20	0	0	0	0.0	0	0	
at Ari 12/23	W	1/0	5	28	5.6	9	0	2	16	8.0	12	0	
SF 12/30	W	1/0	Õ	0	0.0	Ō	Õ	0	0	0.0	0	Ö	
Totals	13-3	16/0	33	320	9.7	40t	3	2	16	8.0	12	Ö	
2018 Postsease	on												
Dal 1/12/19 *	W	1/0	0	0	0.0	0	0	0	0	0.0	0	0	
at NO 1/20/19 ^	W	1/1	2	50	25.0	39	Õ	ő	ő	0.0	Ö	Õ	
NE 2/3/19!	ĭ	1/0	0	0	0.0	0	Ô	0	Õ	0.0	Ö	ŏ	
Totals	2-1	3/1	2	50	25.0	39	ŏ	ŏ	ŏ	0.0	ŏ	ŏ	
* Denotes NFC													

^{*} Denotes NFC Divisional Playoff Game, ^ Denotes NFC Championship, ! Denotes Super

2017 Los A	2017 Los Angeles Rams Receiving Rushing													
Game	W/L	P/S	No.	Yards			TD	Att.	Yards	Avg.	Long	TD		
Ind 9/10	W	1/1	1	39	39.0	39	0	0	0	0.0	0	0		
Was 9/17	L	1/0	3	95	31.7	69	0	0	0	0.0	0	0		
at SF 9/21	W	1/0	0	0	0.0	0	0	0	0	0.0	0	0		
at Dal 10/1	W	1/0	1	8	8.0	8	0	0	0	0.0	0	0		
Sea 10/8	L	1/0	1	8	8.0	8	0	0	0	0.0	0	0		
at Jax 10/15	W	1/0	1	4	4.0	0	1	0	0	0.0	0	0		
Ari 10/22	W	1/0	0	0	0.0	0	0	0	0	0.0	0	0		
at NYG 11/5	W	1/0	1	44	44.0	44	0	1	13	13.0	13	0		
Hou 11/12	W	1/1	0	0	0.0	0	0	0	0	0.0	0	0		
at Min 11/19	L	1/0	1	8	8.0	8	0	0	0	0.0	0	0		
NO 11/26	W	1/0	1	9	9.0	9	0	0	0	0.0	0	0		
at Ari 12/3	W	1/0	2	7	3.5	6	1	0	0	0.0	0	0		
Phi 12/10	L	1/0	1	6	6.0	6	0	0	0	0.0	0	0		
at Sea 12/17	W	1/0	0	0	0.0	0	0	0	0	0.0	0	0		
at Ten 12/24	W	1/0	0	0	0.0	0	0	0	0	0.0	0	0		
SF 12/3	L	1/0	3	16	5.3	6	0	0	0	0.0	0	0		
Totals	11-5	16/2	16	244	15.3	69	2	1	13	13.0	13	0		
2017 Postseas	on													
Atl 1/6/18 *	··· I	1/0	1	4	4.0	4	0	0	0	0.0	0	0		
Totals	0-1	1/0	1	4	4.0	4	ŏ	Ŏ	ŏ	0.0	ŏ	ŏ		
* Denotes NFC			ayoff (Game		•	•	•	•		•			



TRANSACTIONS: Traded to the Rams (10/30/18)...originally drafted by the Jacksonville Jaguars in the first round (third overall) of the 2015 NFL Draft (4/30/2015).

PRO: Fifth-year pro...has appeared in 47 regular season games with seven starts in addition to six postseason games (three starts)...registered 80 career tackles (62 solo), 16.0 sacks, four forced fumbles and four fumble recoveries...set a career-high in sacks in 2017 with 8.0.

2018 SEASON: Played all 16 games including the final eight contests as a member of the Rams...started the final six games of the regular season...finished the regular season with 27 total tackles, 4.0 sacks, a pair of forced fumbles and fumble recoveries...vs. New England (9/16): Notched one solo tackle, 1.0 sack, one forced fumble and one fumble recovery...vs. Houston (10/21): Notched two solo tackles including one for loss and 1.0 sack...at New Orleans (11/4): Made his Rams debut... saw action at outside linebacker...recorded one solo tackle, one tackle for loss and one pass deflection...vs. Seattle (11/11): Saw action at outside linebacker and one snap on special teams... notched three tackles (two solo), 1.0 sack, one forced fumble and one fumble recovery...his fourth quarter strip sack of Russell Wilson helped maintain the Rams' lead...at Detroit (12/2): Started at outside linebacker and saw action on special teams... registered five solo tackles including three for loss, 1.0 sack and one quarterback hit...vs. San Francisco (12/30): Started at outside linebacker and saw action on special teams...collected four solo tackles and one quarterback hit...Divisional Round vs. Dallas (1/12/19): Started at outside linebacker and saw action on special teams...recorded three tackles (two solo) including one for loss, 1.0 sack and one quarterback hit... Championship Round at New Orleans (1/20/19): Started at outside linebacker and saw action on special teams...tallied five tackles (two solo) including one tackle for loss...added 0.5 sack and two quarterback hits, including a hit on QB Drew Brees forcing an interception by S John Johnson III...Super Bowl LIII (2/3/19): Started at outside linebacker and saw action on special teams...notched four solo tackles, including two tackles for loss..

2017 SEASON: Collected 21 tackles (18 solo) including seven for loss, a career-high 8.0 sacks, two forced fumbles and two fumble recoveries...**at Houston (9/10):** Registered three solo tackles, 1.0

sack, one forced fumble and one fumble recovery in his season debut...vs. Baltimore (9/24): Totaled two solo tackles and 1.0 sack...vs. New York Jets (10/1): Tallied three solo tackles, 1.0 sack and one forced fumble...at Indianapolis (10/22): Notched four tackles (three solo) including one for loss and 1.5 sacks...at Cleveland (11/19): Collected one solo tackle, 1.0 sack and one fumble recovery...vs. Houston (12/17): Tallied two solo tackles including one for loss and 1.0 sack...at Tennessee (12/31): Registered two tackles and 0.5 sack...vs. Buffalo (1/7): Played in his first career playoff game...notched one solo tackle...at New England (1/21): Recorded three solo tackle and 2.0 sacks.

2016 SEASON: Played in all 16 games with one start, recorded 32 tackles and 4.0 sacks...vs. Green Bay (9/11): Made his NFL debut and first career start in the Jaguars season opener... recorded three tackles (two solo) and a tackle for loss...at San Diego (9/18): Totaled a career-high six tackles (five solo) including two for loss and 2.0 sacks...at Kansas City (11/6): Tallied four tackles (one solo) and 0.5 sack...vs. Denver (12/4): Notched four solo tackles including one for loss...vs. Tennessee (12/24): Registered two solo tackles, 1.0 sack and two pass deflections...at Indianapolis (1/1): Totaled one tackle, 0.5 sacks and one pass deflection.

2015 SEASON: Suffered torn ACL in Jaguars rookie mini-camp and was placed on injured reserve on 8/29/15.

COLLEGE: Declared for the NFL Draft following his junior season...played in 37 games with 25 starts...career totals included 140 tackles (73 solo), 34 tackles for loss, 14.5 sacks, five forced fumbles, two fumble recoveries and two passes defensed... started the final 24 games of his career...served as a team captain his junior season and two games as a sophomore.

PERSONAL: Attended Lakewood Senior (St. Petersburg, Fla.) High School, where he played for Head Coach Cory Moore... five-star prospect ranked as the No. 3 weakside defensive side and No. 28 recruit overall by Rivals.com...ranked in the Rivals100 national list (No. 28), as well as the ESPN 150 national list (No. 71)...named an Honorable Mention All-American by Sports Illustrated...also competed as a shot putter, recording a top-throw of 14.32 meters...son of Lanora and Dante Fowler Sr....has two younger brothers, Donterio and Cam'Ron.

DANTE FOWLER JR. NFL STATISTICS



REGULAR SEASO	ON	
---------------	----	--

			таскі	es					inter	ception	S		Fur	nbies	
Year	Team	G/S	Total	Solo	Asst.	Sacks Ya	ards	Int.	Yards	Long	TD	PD	FF	FR	Yards
2015	Jacksonville Jaguars					Injure	d Res	erve		•					
2016	Jacksonville Jaguars	16/1	32	23	9	4.0 2	6.5	0	0	0	0	5	0	0	0
2017	Jacksonville Jaguars	16/0	21	18	3	8.0 4	9.0	0	0	0	0	0	2	2	0
2018	Jaguars/Rams	15/6	27	21	6	4.0 3	4.0	0	0	0	0	1	2	2	0
Total	· ·	47/7	80	62	18	16.0 10	9.5	0	0	0	0	6	4	4	0

POSTSEASON

	Tackles									ception	S		Fur	nbles	
Year	Team	G/S	Total	Solo	Asst.	Sacks Ya	ards	Int.	Yards	Long	TD	PD	FF	FR	Yards
2017	Jacksonville Jaguars	3/0	5	5	0	2.0 4	4.0	0	0	0	0	1	0	0	0
2018	Los Angeles Rams	3/3	12	8	4	1.5 8	8.5	0	0	0	0	0	0	0	0
Totals	•	6/3	17	13	4	3.5 1	2.5	0	0	0	0	1	0	0	0

Regular Season Single Game Highs:

Total Tackles – 6, at San Diego (9/18/16) Solo Tackles – 5, twice, recently at Detroit (12/2/18) Sacks – 2.0, at San Diego (9/18/16)

Postseason Single Game Highs:

7/0 7

6 1

3-5

Totals

Total Tackles – 5, at New Orleans (1/20/19, NFC Championship) Solo Tackles – 4, vs. New England (2/3/19, Super Bowl LIII) Sacks – 2.0, at New England (1/21/18, AFC Championship)

DANTE FOWLER JR. GAME-BY-GAME



2018 Jacksonville Jaguars															
Game	W/L	P/S	T	S	Α	Sk	Yds	Int	Yds	Lg	TD	PD	FF	FR	Yds
at NYG 9/9	W						Su	spen	ded	•					
NE 9/16	W	1/0	1	1	0	1.0	8.0	0	0	0	0	0	1	1	0
Ten 9/23	L	1/0	1	1	0	0.0	0.0	0	0	0	0	0	0	0	0
NYJ 9/30	W	1/0	0	0	0	0.0	0.0	0	0	0	0	0	0	0	0
at KC 10/7	L	1/0	1	1	0	0.0	0.0	0	0	0	0	0	0	0	0
at Dal 10/14	L	1/0	1	1	0	0.0	0.0	0	0	0	0	0	0	0	0
Hou 10/21	L	1/0	1	1	0	1.0	8.0	0	0	0	0	0	0	0	0
Phi 10/28	- 1	1/0	2	1	1	0.0	0.0	Ω	Ω	Ω	0	0	0	Ω	0

2.0 16.0 0

0 0 0 0

2018 Los Angeles Rams Game W/L P/S T Sat NO 11/4 L 1/0 1 1 Game at NO 11/4 Sea 11/11 KC 11/19 Sk Yds Int Yds TD PD FF FR Yds 1 2 0 0.0 1.0 0.0 0 1 0 0 0.0 15.0 0 0 0 1/0 1 3 0 000 0.0 0 at Det 12/2 W 5 2 2 0 1/1 1.0 3.0 0 0 0 at Chi 12/9 0 0.0 0 0 0 000 000 Phi 12/16 at Ari 12/23 1/1 1/1 0.0 0.0 0 w Ö Ó 0.0 SF 12/30

2018 Postseason **W/L P/S T**W 1/1 3
^W 1/1 5 PD FF FR Yds **Game** Dal 1/12/19 * Sk Yds Int Yds Lg TD 1.0 0.5 8.0 0.5 0 0 0 0 0 at NO 1/20/19 ^W NE 2/3/19 ! Totals 0.0 **1.5** 0.0 **8.5** <u>0</u> 0 0 0 3/3 12 8

* Denotes NFC Divisional Game, ^ Denotes NFC Championship Game, ! Denotes Super

2016 Jacksonville Jaguars

Game	W/L	P/S	Ť	S	Α	Sk	Yds	Int	Yds	Lg	TD	PD	FF	FR'	Yds
GB 9/11	L	1/1	3	2	1	0.0	0.0	0	0	0	0	0	0	0	0
at SD 9/18	L	1/0	6	5	1	2.0	12.5	0	0	0	0	0	0	0	0
Bal 9/25	L	1/0	1	1	0	0.0	0.0	0	0	0	0	1	0	0	0
Ind 10/2	W	1/0	2	2	0	0.0	0.0	0	0	0	0	1	0	0	0
at Chi 10/16	W	1/0	1	1	0	0.0	0.0	0	0	0	0	0	0	0	0
Oak 10/23	L	1/0	2	2	0	0.0	0.0	0	0	0	0	0	0	0	0
at Ten 10/27	L	1/0	2	0	2	0.0	0.0	0	0	0	0	0	0	0	0
at KC 11/6	L	1/0	4	1	3	0.5	3.0	0	0	0	0	0	0	0	0
Hou 11/13	L	1/0	1	1	0	0.0	0.0	0	0	0	0	0	0	0	0
at Det 11/20	L	1/0	1	1	0	0.0	0.0	0	0	0	0	0	0	0	0
at Buf 11/27	L	1/0	1	0	1	0.0	0.0	0	0	0	0	0	0	0	0
Den 12/4	L	1/0	4	4	0	0.0	0.0	0	0	0	0	0	0	0	0
Min 12/11	L	1/0	1	1	0	0.0	0.0	0	0	0	0	0	0	0	0
at Hou 12/18	L	1/0	0	0	0	0.0	0.0	0	0	0	0	0	0	0	0
Ten 12/24	W	1/0	2	2	0	1.0	8.0	0	0	0	0	2	0	0	0
at Ind 1/1/17	L	1/0	1	0	1	0.5	3.0	0	0	0	0	1	0	0	0
Totals	3-13	16/1	32	23	9	4.0	26.5	0	0	0	0	5	0	0	0

2017	Jacksonville	Jaquars
2011	DUCKSOIIVIIIC	oaguais

Game	W/L	P/S	T	S	Α	Sk	Yds	Int	Yds	Lg	TD	PD	FF	FR	Yds
at Hou 9/10	W	1/0	3	3	0	1.0	6.0	0	0	Õ	0	0	1	1	0
Ten 9/17	L	1/0	0	0	0	0.0	0.0	0	0	0	0	0	0	0	0
Bal 9/24	W	1/0	2	2	0	1.0	5.0	0	0	0	0	0	0	0	0
at NYJ 10/1	L	1/0	3	3	0	1.0	9.0	0	0	0	0	0	1	0	0
at Pit 10/8	W	1/0	1	1	0	1.0	4.0	0	0	0	0	0	0	0	0
LAR 10/15	L	1/0	0	0	0	0.0	0.0	0	0	0	0	0	0	0	0
at Ind 10/22	W	1/0	4	3	1	1.5	8.0	0	0	0	0	0	0	0	0
Cin 11/5	W	1/0	0	0	0	0.0	0.0	0	0	0	0	0	0	0	0
LAC 11/12	W	1/1	0	0	0	0.0	0.0	0	0	0	0	0	0	0	0
at Cle 11/19	W	1/0	1	1	0	1.0	8.0	0	0	0	0	0	0	1	0
at Ari 11/26	L	1/0	2	2	0	0.0	0.0	0	0	0	0	0	0	0	0
Ind 12/3	W	1/0	0	0	0	0.0	0.0	0	0	0	0	0	0	0	0
Sea 12/10	W	1/0	0	0	0	0.0	0.0	0	0	0	0	0	0	0	0
Hou 12/17	W	1/0	2	2	0	1.0	6.0	0	0	0	0	0	0	0	0
at SF 12/24	L	1/0	1	1	0	0.0	0.0	0	0	0	0	0	0	0	0
at Ten 12/31	L	1/0	2	0	2	0.5	3.0	0	0	0	0	0	0	0	0
Totals	10-6	16/0	21	18	3	8.0	49.0	0	0	0	0	0	2	2	0

2017 Postseason

Game W/L Buf 1/7/18 * W at Pit 1/14/18 ^ W Yds Lg 0 0 0 0 PD FF FR Yds W/L P/S **A** 0 0 Yds Int TD 0.0 1/0 1/0 0 0.0 0 0 0 0 0.0 at NE 1/21/18 # L 1/0 3 3 0 2.0 4.0 0 0 0 0 0 0 Totals 2-1 3/0 5 5 0 2.0 4.0 0 0 0 0 1 0 *Denotes AFC Wild Card Game, ^ Denotes AFC Divisional Game, # Denotes AFC

Championship Game

2015 Jacksonville Jaquars

2010 0acr	130114	1116	Jug	uuis	,						
Game	W/L	P/S	T	S	Α	Sk Yds Int Yds Lg	TD	PD	FF	FR	Yds
Car 9/13	L					Placed on IR (8/29/15)					
Mia 9/20	W					Injured Reserve					
at NE 9/27	L					Injured Reserve					
at Ind 10/4	L					Injured Reserve					
at TB 10/11	L					Injured Reserve					
Hou 10/18	L					Injured Reserve					
Buf 10/25	W					Injured Reserve					
at NYJ 11/8	L					Injured Reserve					
at Bal 11/15	W					Injured Reserve					
Ten 11/19	W					Injured Reserve					
SD 11/29	L					Injured Reserve					
at Ten 12/6	L					Injured Reserve					
Ind 12/13	W					Injured Reserve					
Atl 12/20	L					Injured Reserve					
at NO 12/27	L					Injured Reserve					
at Hou 1/3	L					Injured Reserve					
Totala	E 44	Ω / Ω	^	^	^		^	^	^	^	^



TRANSACTIONS: Signed to the club's active roster from the practice squad (12/15/16)...added to the Rams practice squad (10/13/16)...released (10/11/16)...added to the team's active roster from the practice squad (10/8/16)...signed to the practice squad (9/5/16)...released (9/3/16)...signed with the Los Angeles Rams as an undrafted free agent (5/6/16).

PRO: Third-year pro joined the team as an undrafted free agent following the 2016 NFL Draft...spent the entire 2018 season on injured reserve...played in 20 career regular season games with one start...amassed 2.5 career sacks.

2018 SEASON: Placed on injured reserve prior to the start of the 2018 season.

2017 SEASON: Played in all 16 regular season games with one start and saw action in one playoff game...finished the regular season with 24 tackles (15 solo), 2.5 sacks, two tackles for loss and one forced fumble...vs. Indianapolis (9/10): Played on defense and special teams...made two solo tackles, including one for loss...tackled Colts QB Jacoby Brissett in the end zone for a safety...vs. Washington (9/17): Saw action on defense and special teams...split his first career sack with OLB Robert Quinn on Redskins QB Kirk Cousins...recorded one assisted tackle...at San Francisco (9/21): Saw action on defense and special teams...notched one solo tackle for a loss, 1.0 sack and one quarterback hit...at Jacksonville (10/16): Saw action on defense and special teams...recorded three tackles (two solo)... added 1.0 sack, one quarterback hit and one forced fumble...vs. San Francisco (12/31): Saw action on defense and on special teams...recorded four tackles (three solo)...Wild Card vs. Atlanta (1/6/18): Saw action at defensive end...tallied four tackles (three solo) and two quarterback hits.

2016 SEASON: Played in four games as a rookie after spending 13 of the first 14 weeks of the season on the club's practice squad...compiled six tackles (four solo) in addition to one forced fumble and one fumble recovery...vs. San Francisco (12/24):

Notched three tackles (two solo)...tallied one forced fumble and one fumble recovery...vs. Arizona (1/1): Tallied two tackles (one solo).

COLLEGE: Owns the Colorado State-Pueblo record for sacks in a season (17.0) and career (36.0)...totaled 164 career tackles (82 solo), 49.5 tackles for loss, four fumble recoveries, two forced fumbles and 11 break-ups...as a senior in 2015, named a finalist for the Cliff Harris Small College Defensive Player of the Year...honored as the runner-up for the Gene Upshaw Division II Lineman of the Year Award...First Team All-American (Coaches Association)...finished first in the nation in sacks per game with 1.42, while the 128 sack yards was first nationally...finished the season with 52 tackles (32 solo), forced and recovered a fumble and added one pass break-up...member of a Pack defense that finished third nationally in interceptions (24), third in scoring defense (15.8), 11th in rushing defense (94.6), 17th in total defense (308.8), 18th in tackles for loss (8.2) and 19th in sacks per game (3.0)...as a junior in 2013, appeared in 15 games at defensive end for the Pack...recorded 57 total tackles, 27 solo... second on the team with 12.5 sacks...his 18.5 tackles for loss was also second on the squad...as a sophomore in 2013, started in all 12 games...had 45 tackles for an average of 8.5 yards a loss, and 6.0 sacks for 41 yards...as a freshman in 2012, finished the season with 10 tackles.

PERSONAL: Attended Fountain-Fort Carson High School... named a first-team All-Conference selection during his senior year...also an honorable mention All-Conference selection, a first-team All-City selection and an All-State Game selection ...during his senior year, made 112 tackles, 8.0 sacks, five fumble recoveries and two forced fumbles...named the team's defensive MVP and top defensive lineman...also competed in wrestling and lacrosse...son of Joe and Helen Fox and Cathy Antoniou...has four younger siblings, Madi, Marlee, Jack Fox and Theodore Antoniou...Uncles, Oscar and Isaac Wood, competed in wrestling...majored in exercise science.

MORGAN FOX NFL STATISTICS



					KE	JULAR	SEAS	אוע							
	Tackles								Interd	eptions	6		Fur	nbles	
Year	Team	G/S	Total	Solo	Asst.	Sacks	Yards	Int.	Yards	Long	TD	PD	FF	FR	Yards
2016	Los Angeles Rams	4/0	6	4	2	0.0	0.0	0	0	0	0	0	1	1	0
2017	Los Angeles Rams	16/1	24	15	9	2.5	13.5	0	0	0	0	0	1	1_	0
Totals	<u> </u>	20/1	30	19	11	2.5	13.5	0	0	0	0	0	2	2	0

DECILIAD SEASON

POSTSEASON

					Inter	ception	S			Fun	nbles				
Year	Team	G/S	Total	Solo	Asst.	Sacks	Yards	Int.	Yards	Long	TD	PD	FF	FR	Yards
2017	Los Angeles Rams	1/0	4	3	1	0.5	1.5	0	0	0	0	0	0	0	0
Totals	•	1/0	4	3	1	0.5	1.5	0	0	0	0	0	0	0	0

Additional Career Statistics: Recorded his first NFL score when he tackled Colts QB J. Brissett in the end zone (9/10/17).

MORGAN FOX GAME-BY-GAME



2017 Los	Ange	les I	Ran	าร											
Game	W/L	P/S	Т	S	Α	Sk	Yds	Int	Yds	Lg	TD	PD	FF	FR	Yds
Ind 9/10	W	1/0	2	2	0	0.0	0.0	0	0	Õ	0	0	0	0	0
Was 9/17	L	1/0	1	0	1	0.5	5.5	0	0	0	0	0	0	0	0
at SF 9/21	W	1/0	1	1	0	1.0	5.0	0	0	0	0	0	0	0	0
at Dal 10/1	W	1/0	2	1	1	0.0	0.0	0	0	0	0	0	0	0	0
Sea 10/8	L	1/0	2	2	0	0.0	0.0	0	0	0	0	0	0	0	0
at Jax 10/15	W	1/0	3	2	3	1.0	3.0	0	0	0	0	0	1	0	0
Ari 10/22	W	1/0	0	0	0	0.0	0.0	0	0	0	0	0	0	0	0
at NYG 11/5	W	1/0	2	0	2	0.0	0.0	0	0	0	0	0	0	0	0
Hou 11/12	W	1/0	1	1	0	0.0	0.0	0	0	0	0	0	0	0	0
at Min 11/19	L.	1/0	1	1	0	0.0	0.0	0	0	0	0	0	0	0	0
NO 11/26	W	1/0	0	0	0	0.0	0.0	0	0	0	0	0	0	0	0
at Ari 12/2	W	1/0	3	2	1	0.0	0.0	0	0	0	0	0	0	0	0
Phi 12/10	L.	1/0	0	0	0	0.0	0.0	0	0	0	0	0	0	0	0
at Sea 12/17	W	1/0	2	0	2	0.0	0.0	0	0	0	0	0	0	1	0
at Ten 12/24	W	1/0	0	0	0	0.0	0.0	0	0	0	0	0	0	0	0
SF 12/31	L_	1/1	4_	3	_1_	0.0	0.0	0	0	0	0	0	0	0	0
Totals	11-5	16/1	24	15	9	2.5	13.5	0	0	0	0	0	1	1	0
2017 Postsea	ason														
Atl 1/6/18	L	1/0	5	4	_1_	0.5	1.5	0	0	0	0	0	0	0	0
Totals	0-1	1/0	5	4	1	0.5	1.5	0	0	0	0	0	0	0	0

2016 Los A	2016 Los Angeles Rams Game W/L P/S T S A Sk Yds Int Yds Lg TD PD FF FR Yds															
	W/L	P/S	Т	S	Α	Sk `	Yds	Int	Yds	Lg	TD	PD	FF	FR	Yds	
at SF 9/12	L						actice									
Sea 9/18	W						actice									
at TB 9/25	W						actice									
at Ari 10/2	W					Pra	actice	Squ	ad							
Buf 10/9	L	1/0	0	0	0	0.0	0	0	0	0	0	0	0	0	0	
at Det 10/16	L						actice									
NYG 10/23	L	L Practice Squad														
Car 11/6	L				Practice Squad											
at NYJ 11/13	W						actice									
Mia 11/20	L						actice									
at NO 11/27	L						actice									
at NE 12/4	L						actice									
Atl 12/11	L					Pra	actice	Squ	ad							
at Sea 12/15	L	1/0	1	1	0	0.0	0	0	0	0	0	0	0	0	0	
SF 12/24	L	1/0	3	2	1	0.0	0	0	0	0	0	0	1	1	0	
<u>Ari 1/1/17</u>	L_	1/0	2	_1_	1 0.0 0 0 0 0 0 0 0 0 0 0 0 0 0 0 0 0 0											
Totals	4-12	4/0	6	4	2	0.0	0	0	0	0	0	0	1	1	0	



TRANSACTIONS: Selected by the Rams in the fourth round (135th overall) of the 2018 NFL Draft (4/28/18).

PRO: Second-year pro...named 2018 Carroll Rosenbloom Memorial Award winner, given to the Rams Rookie of the Year as voted on by teammates.

2018 SEASON: Appeared in all 16 regular season games and three postseason games during his rookie campaign...ended the regular season with 10 tackles (six solo), 2.0 sacks, one forced fumble and one fumble recovery...at Oakland (9/10): Made his NFL debut...recorded two tackles (one solo)...vs. Arizona (9/16): Notched two solo tackles...vs. Minnesota (9/27): Recorded one solo tackle, one quarterback hit, 1.0 sack and one forced fumble...his fourth-quarter strip sack was the first of his career and prevented a Vikings comeback...at Denver (10/14): Saw action on defense and special teams...tallied two tackles on defense (one solo) and one quarterback hit...vs. Kansas City (11/19): Saw action on defense...notched his first career fumble recovery...at Chicago (12/9): Saw action on defense...registered one tackle for loss and 1.0 sack...added one quarterback hit... vs. San Francisco (12/30): Saw action on defense and special teams...recorded one assisted tackle on defense...Divisional Round vs. Dallas (1/12/19): Made postseason debut...saw action on defense...Championship Round at New Orleans (1/20/19): Saw action on defense...notched two tackles (one solo)...Super Bowl LIII (2/3/19): Saw action on defense and special teams... tallied one solo tackle, one quarterback hit and a forced fumble... added his first-career postseason sack on Patriots QB Tom Brady, the only sack on Brady during the 2018 postseason.

COLLEGE: Three-time All-Southland selection, including garnering first-team honors as a junior in 2016...three-time Southland All-Academic Team honoree...completed his collegiate career fifth on Stephen F. Austin's all-time career tackles for loss

list with 37.5 over four seasons...finished ninth in program history in all-time career sacks (17.5)...compiled 130 total tackles in four seasons, including 70 solo stops...forced five fumbles and had 22 quarterback hurries throughout his career...named to the 2018 National Football Foundation Hampshire Honor Society for maintaining a cumulative 3.2 GPA or better throughout his collegiate career...as a senior in 2017, named All-Southland Second-Team and Southland All-Academic Team member... played in all 11 games at defensive end with 10 starts...led the Lumberacks defensive front in his final season collegiate season with a team-best 13.5 tackles for a combine loss of 46 yards... in 2016 as a junior, named All-Southland Conference First-Team selection...Southland All-Academic selection...played in all 11 games for the Lumberjacks with nine starts at defensive end... finished the 2016 season with 32 tackles, including 20 solo stops, with 14.5 tackles for loss, 8.0 sacks, four forced fumbles and nine quarterback hurries...led the Southland Conference in both quarterback hits and forced fumbles...as a sophomore in 2015, received All-Southland Conference Second-Team honors... Southland All-Academic selection...played in all 11 games for the Lumberjacks with four starts...recorded 32 tackles on the year, including 17 solo stops...as a true freshman in 2014, appeared in eight games...finished with 11 tackles on the year, including six solo tackles and a tackle for loss.

PERSONAL: Three year starter at defensive end at Greenville High School...two-time first-team all-district selection...two-time program Defensive MVP...coached by Chawn Cooper and Marvin Sedberry...earned additional letters in basketball and track and field...A/B honor roll student...aunt is Suzanne Reeves...born in Los Angeles, California...brother Ernesto Villasenor is a defensive lineman at Adams State...majored in kinesiology at Stephen F. Austin.

JOHN FRANKLIN-MYERS NFL STATISTICS



				Interd	eptions	3		Fur	nbles						
Year	Team	G/S	Total	Solo	Asst.	Sacks	Yards	Int.	Yards	Long	TD	PD	FF	FR	Yards
2018	Los Angeles Rams	16/0	10	6	4	2.0	14.0	0	0	0	0	0	1	1	0
Totals		16/0	10	6	4	2.0	14.0	0	0	0	0	0	1	1	0

POSTSEASON

				Inter	ception	S		Fur	nbies						
Year	Team	G/S	Total	Solo	Asst.	Sacks Y	'ards	Int.	Yards	Long	TD	PD	FF	FR	Yards
2018	Los Angeles Rams	3/0	3	2	1	1.0	9.0	0	0	0	0	0	1	0	0
Totals	•	3/0	3	2	1	1.0	9.0	0	0	0	0	0	1	0	0

JOHN FRANKLIN-MYERS GAME-BY-GAME



2018 Los			Ran	าร											
Game	W/L	P/S	Т	S	Α	Sk	Yds	Int	Yds	Lg	TD	PD	FF	FR	Yds
at Oak 9/10	W	1/0	2	1	1	0.0	0.0	0	0	0	0	0	0	0	0
Ari 9/16	W	1/0	2	2	0	0.0	0.0	0	0	0	0	0	0	0	0
LAC 9/23	W	1/0	0	0	0	0.0	0.0	0	0	0	0	0	0	0	0
Min 9/27	W	1/0	1	1	0	1.0	4.0	0	0	0	0	0	1	0	0
at Sea 10/7	W	1/0	0	0	0	0.0	0.0	0	0	0	0	0	0	0	0
at Den10/14	W	1/0	2	1	1	0.0	0.0	0	0	0	0	0	0	0	0
at SF 10/21	W	1/0	0	0	0	0.0	0.0	0	0	0	0	0	0	0	0
GB 10/28	W	1/0	0	0	0	0.0	0.0	0	0	0	0	0	0	0	0
at NO 11/4	L	1/0	0	0	0	0.0	0.0	0	0	0	0	0	0	0	0
Sea 11/11	W	1/0	1	0	1	0.0	0.0	0	0	0	0	0	0	0	0
KC 11/19	W	1/0	0	0	0	0.0	0.0	0	0	0	0	0	0	1	0
at Det 12/2	W	1/0	0	0	0	0.0	0.0	0	0	0	0	0	0	0	0
at Chi 12/9	L	1/0	1	1	0	1.0	10.0	0	0	0	0	0	0	0	0
Phi 12/16	L	1/0	0	0	0	0.0	0.0	0	0	0	0	0	0	0	0
at Ari 12/23	W	1/0	0	0	0	0.0	0.0	0	0	0	0	0	0	0	0
SF 12/30	W	1/0	1_	0	1_	0.0	0.0	0	0	0	0	0	0	0	0
Totals	13-3	16/0	10	6	4	2.0	14.0	0	0	0	0	0	1	1	0

2018 Postseason

Game	W/L	P/S	Т	S	Α	Sk	Yds	Int	Yds	Lg	TD	PD	FF	FR	Yds
Dal 1/12/19 *	W	1/0	0	0	0	0.0	0.0	0	0	Õ	0	0	0	0	0
at NO 1/20/19	^W	1/0	2	1	1	0.0	0.0	0	0	0	0	0	0	0	0
NE 2/3/19!	L	1/0	1	1	0	1.0	9.0	0	0	0	0	0	1	0	0
Totals	2-1	3/0	3	2	1	1.0	9.0	0	0	0	0	0	1	0	

^{*} Denotes NFC Divisional Playoff Game, ^ Denotes NFC Championship Game, ! Denotes Super Bowl LIII



TRANSACTIONS: Selected by Los Angeles in the first round (1st overall) of the 2016 NFL Draft (4/28/16).

PRO: Fourth-year professional, originally drafted No. 1 overall in 2016...started all 38 regular season games and four postseason contests played in first three NFL seasons...amassed 9,581 career yards passing with 65 touchdowns...named to the Pro Bowl following the 2017 and 2018 seasons.

2018 SEASON: Started all 16 regular season games and three postseason contests, including Super Bowl LIII...set career-bests across the board including passing yards (4,688), touchdowns (32), completion percentage (64.9) and passer rating (101.1)...named NFC Offensive Player of the Week for his Week 4 performance against the Vikings in which he threw for a career-high 465 yards and five touchdowns...later named NFC Offensive Player of the Month for September...selected to his second consecutive Pro Bowl...led offense that ranked in the top three in the NFL in points per game (2nd), total net yardage (2nd), net passing yards per play (t-3rd) and pass yards per attempt (4th)...his 4,688 passing yards were the second-most in a single season in franchise history...his 32 passing touchdowns were the third-most in a single season in Rams history...**at Oakland (9/10):** Completed 18-of-33 passes for 233 yards, two touchdowns and no interceptions for a 97.2 passer rating...his fifth career road start with zero interceptions and at least two passing touchdowns...vs. Arizona (9/16): Completed 24-of-32 passes for 354 yards, one touchdown and one interception...his 108.1 passer rating was the seventh-highest mark of his career...vs. Chargers (9/23): Completed 29-of-36 passes for 354 yards, three touchdowns and one interception... his 123.8 passer rating was the fourth highest of his career... became the third player in league history to throw for at least 350 yards and complete 75 percent of his passes in consecutive weeks...also added three rushes for 14 yards...vs. Minnesota (9/27): Completed 26-of-33 passing attempts for a career-high 465 yards and five touchdowns with zero interceptions...posted a season-long 70-yard completion...his 158.3 passer rating was a new personal best...became the third quarterback in league history to post a perfect passer rating with at least 30 passing attempts in a single game...logged his first career 400-plus passing yard game and eighth career 300-plus passing yard game (fourth-most in franchise history)...his 465 passing yards were the third highest single-game passing total in franchise history...his four first half touchdown passes and five total touchdown passes tied Kurt Warner (10/10/99) for the most in franchise history...tied a league record with three consecutive games of at least 350 passing yards while completing at least 75 percent of his passes... also tallied two rushing attempts for seven yards...vs. Green Bay (10/28): Completed 19-of-35 passes for 295 yards and three touchdowns for a 111.0 passer rating...recorded his 50th career passing touchdown...his second game of the season with at least three touchdowns and zero interceptions and the sixth of his career...helped lead the team back from a 10-point deficit late in the first half...added five rushes for seven yards...at New Orleans (11/4): Completed 28-of-40 passes for 391 yards, three touchdowns and one interception for a 115.7 passer rating...his fifth game of the season (10th career) with at least 300 passing yards and fourth game (eighth career) with at least three passing

touchdowns...completed at least 70 percent of his pass attempts for the sixth time this season...added three rushes for 17 yards...vs. Seattle (11/11): Completed 28-of-39 passes for 318 yards and two touchdowns for a 113.0 passer rating... his sixth game of the



rating... his sixth game of the season and 11th career game with at least 300 passing yards... added three rushes for three yards...vs. Kansas City (11/19): Completed 31-of-49 passes for 413 yards, four touchdowns and a 117.1 passer rating...compiled 400-plus passing yards for the second time in his career...marked his fourth career game with at least four touchdown passes...passed Billy Wade (56) for ninth place on the Rams all-time passing touchdown leaders list... added four rushes for six yards and one rushing touchdown...his first rushing touchdown of the season and third of his career...vs. Philadelphia (12/16): Completed a career-high 35-of-53 passes for 339 yards and a 75.9 passer rating....tallied his eighth game with 300-plus passing yards on the season (13th career)...moved into fifth place on the Rams' all-time single-season passing yards list (4,273 yards)...added two rushes for 11 yards...at Arizona (12/23): Completed 19-of-24 passes for 216 yards, one touchdown and a 118.1 passer rating...passed Pat Haden (9,296) for ninth place and Vince Ferragamo (9,376) for eighth place on the Rams all-time passing leaders list...ranks second in franchise history in passing yards in a single season (4,489)...added two rushes for six yards and one rushing touchdown (second of season, fourth of career)...vs. San Francisco (12/30): Completed 15-of-26 passes for 199 yards, four touchdowns and a 121.6 passer rating...his third game of the season with at least four touchdown passes (fifth career)...became the fourth quarterback in franchise history to throw for at least 30 touchdowns in a season, joining Vince Ferragamo (30, 1980), Jim Everett (31, 1988), Kurt Warner (36, 2001 and 41, 1999)...his 32 touchdowns lifted him past Jim Everett (31, 1988) for the third-most in franchise history...his 364 completions passed Sam Bradford (354, 2010) for the thirdmost single-season completions in franchise history...Divisional Round vs. Dallas (1/12/19): Completed 15-of-28 passes for 186 yards and a 74.4 passer rating...added six rushes for 12 yards with a long of 11 yards on a third-and-seven to seal the win... Championship Round at New Orleans (1/20/19): Completed 25-of-40 passes for 297 yards, one touchdown and an 83.0 passer rating...set new career postseason highs in completions, completion percentage, passing yards and passer rating...added three carries for 10 yards...Super Bowl LIII (2/3/19): Completed 19-of-38 passes for 229 yards and a 57.9 passer rating...passed Marc Bulger (944) and Bob Waterfield (965) for fourth place on the Rams postseason passing leaders list.

2017 SEASON: Started all 15 games played...finished the regular season 296-for-477, 3,804 passing yards, 28 touchdowns, seven interceptions and a passer rating of 100.5...earned NFC Offensive Player of the Week honors for his Week 9 performance...named a Pro Bowl first alternate... led team that ranked in the top five in the NFL in points per game (1st), passing percent had intercepted (2nd), passing net yards per play (4th) and yards per play (5th)...

his 3,804 passing yards are the ninth-most by a Rams quarterback in a single season in franchise history...on the road, Goff completed 148 passes for 1,848 yards, 18 touchdowns, and two interceptions for 109.8 passer rating...his 28 passing touchdowns passed Roman Gabriel (25) for the sixth-most passing touchdowns in a season in franchise history...vs. Indianapolis (9/10): Completed 21-of-29 passes for 306 yards and a touchdown, for a 117.9 passer rating, while picking up his first career win as a starter... at San Francisco (9/21): Completed 22-of-28 passes for 292 yards, three touchdowns and no interceptions for a 145.8 passer rating...established a personal best in completion percentage (78.6)...vs. Arizona (10/22): Completed 22-of-37 passes for 235 yards, two touchdowns (one rushing)...at New York Giants (11/5): Completed 14-of-22 passes for 311 yards and four touchdowns for a career-high passer rating of 146.8...the ninth highest passer rating in franchise history...vs. Houston (11/12): Completed 25of-37 passes for a personal best 355 yards...no interceptions and a 125.4 passer rating...recorded a career-long 94-yard touchdown pass to WR Robert Woods...vs. New Orleans (11/26): Completed 28-of-43 passes for his second highest career record of 354 yards, two touchdowns, and a 96.5 passer rating...at Arizona (12/3): Completed 21-of-31 passes for 220 yards and two touchdowns for a 96.2 passer rating...eclipsed 3,000 passing yards and 20 touchdowns this season, the last Rams quarterback to post those numbers was Sam Bradford (3,702 yards and 21 touchdowns in 2012)...his 12 passing touchdowns on the road this season is the sixth most by a Rams quarterback in a single season...at Tennessee (12/24): Completed 22-of-28 passes for 301 yards and four touchdowns for a 118.4 passer rating...passed former QB Sam Bradford (3,512) for the 10th-highest and ninth-highest (3,702) single-season passing yard output in franchise history... Wild Card vs. Atlanta (1/6/18): Completed 24-of-45 passes for 259 yards, no interceptions and one touchdown for a 77.9 passer rating

2016 SEASON: Started the last seven games of the season... completed 112-of-205 passes for 1,089 yards and six touchdowns (one rushing)...vs. Miami (11/20): Made his NFL debut...completed 17-of-31 passes for 134 yards without an interception...carried the ball four times for 11 yards...at New Orleans (11/27): Completed 20-of-32- passes for 214 yards and three touchdowns...first career NFL touchdown came on a 24-yard completion to wide receiver Tavon Austin...finished with a passer rating of 100.3...vs. Atlanta (12/11): Tallied 235 passing yards on 24-of-41 completions... scored his first rushing touchdown of his career on a two-yard scamper.

COLLEGE: Started all 37 games possible during his three seasons at Cal and is the only quarterback in school history to have ever started his first game as a true freshman...holds 26 Cal records including career marks for passing yards (12,220), passing yards per game (329.7), touchdown passes (96), completions (977), passing attempts (1,569), total offense (12,086) and total plays (1,739)...second on the school's all-time list for passing efficiency (143.95) behind only Aaron Rodgers...broke Pac-12 career records with an average of 326.6 yards of total offense per game as well as three seasons of gaining 3,000 or more total yards...ranks third alltime in Pac-12 history and 26th nationally in passing yards as well as fourth in the Pac-12 and 27th nationally in passing touchdowns... set a pair of Pac-12 single-season records in his final campaign as a 2015 junior when he passed for 4,719 yards and 43 touchdowns and he was also the first Cal quarterback to earn first-team All-Pac-12 honors since Rodgers in 2004...two-time team captain as voted by his teammates in his final two campaigns as a junior and 2014 sophomore...one of six players in Pac-12 history to throw for 3,000 or more yards in three seasons and one of two to throw for 3,000 or more yards in each of his first three campaigns... had at least 268 yards passing or two touchdown passes in each of his final 14 collegiate contests...twice earned Pac-12 Offensive Player of the Week honors with both coming over the final three games of his 2015 junior season against Oregon State (11/14/2015) and Arizona State (11/28/2015)... the team's seven-win turnaround over his last two seasons from a 1-11 record in 2013 to an 8-5 mark in 2015 is tied for the second best in school history behind only the eight-win improvement from a 2-10 mark in 1946 to a 10-1 record in 1948...Cal's Most Outstanding Player in a Lockheed Martin Armed Forces Bowl victory over Air Force as a junior in the final game of his collegiate career when he set the bowl's singlegame records by passing for 467 yards and six touchdowns to lead Cal to its first bowl victory since 2008.

PERSONAL: Attended Marin Catholic High School in Calif... passed for a combined 7,687 yards and 93 touchdowns with 18 interceptions in three varsity seasons from 2010-12, completing 477-of-767 passes (62.2 percent)...led three varsity teams to one appearance in the state title game, one North Coast Section crown, three NCS playoff appearances and three MCL championships... earned All-American honors from SuperPrep as a 2012 senior... parents are Jerry and Nancy Goff...has one sibling, Lauren...father was a catcher who played Major League Baseball with Montreal (1990, 1992), Pittsburgh (1993-94) and Detroit (1995-96) following his collegiate baseball career at Cal that included All-America, All-District 8 and All-Pac-10 honors in 1986...majored in sociology.

JARED GOFF NFL STATISTICS



	Passing														
Year	Team	G/S	Att.	Comp.	Pct.	Yards	Yds/Att.	TD	Int.	Long	Sack-Yards	Rating			
2016	Los Angeles Rams	7/7	205	112	54.6	1,089	5.3	5	7	66	26-222	63.6			
2017	Los Angeles Rams	15/15	477	296	62.1	3,804	8.0	28	7	94t	25-172	100.5			
2018	Los Angeles Rams	16/16	561	364	64.9	4,688	8.4	32	12	70t	33-223	101.1			
Totals	<u> </u>	38/38	1,243	772	62.1	9,581	7.7	65	26	94t	84-617	94.7			

			Rushing			
Year	Team	Att.	Yards	Avg.	Long	TD
2016	Los Angeles Rams	8	16	2.0	6	1
2017	Los Angeles Rams	28	51	1.8	22	1
2018	Los Angeles Rams	43	108	2.5	16	2
Totals	· ·	79	175	22	22	4

POSTSEASON

						Passing	7					
Year	Team	G/S	Att.	Comp.	Pct.	Yards	Yds/Att.	TD	Int.	Long	Sack-Yards	Rating
2017	Los Angeles Rams	1/1	45	24	53.3	259	5.8	1	0	38	3-13	77.9
2018	Los Angeles Rams	3/3	106	59	55.7	712	6.7	1	2	39	5-39	71.7
Totals	· ·	4/4	151	83	55.0	971	6.4	2	2	39	8-52	73.6

		F	Rushing			
Year	Team	Att.	Yards	Avg.	Long	TD
2017	Los Angeles Rams	0	0	0	0	0
2018	Los Angeles Rams	9	22	2.4	11	0
Totals	5	9	22	2.4	11	0

JARED GOFF GAME-BY-GAME



Sack-

2018 Los	Ange	eles l	Ram	S							
							Yards/				Sack-
Game	W/L	P/S	Att.	Comp.	Pct.	Yards	Att.	TD	Int.	Long	Yards Rtg.
at Oak 9/10	W	1/1	33	18	54.5	233	7.1	2	0	30	1-8 97.2
Ari 9/16	W	1/1	32	24	75.0	354	11.1	1	1	57	2-12 108.1
LAC 9/23	W	1/1	36	29	80.6	354	9.8	3	1	53t	1-4 123.8
Min 9/27	W	1/1	33	26	78.8	465	14.1	5	0	70t	1-9 158.3
at Sea 10/7	W	1/1	32	23	71.9	321	10.0	1	2	31	1-8 88.2
at Den10/14	W	1/1	28	14	50.0	201	7.2	0	1	44	5-27 58.8
at SF 10/21	W	1/1	24	18	75.0	202	8.4	2	0	32	1-9 127.4
GB 10/28	W	1/1	35	19	54.3	295	8.4	3	0	32	5-26 111.0
at NO 11/4	L	1/1	40	28	70.0	391	9.8	3	1	48	0-0 115.7
Sea 11/11	W	1/1	39	28	71.8	318	8.2	2	0	35	2-11 113.0
KC 11/19	W	1/1	49	31	63.3	413	8.4	4	0	40	5-34 117.1
at Det 12/2	W	1/1	33	17	51.5	207	6.3	1	1	26	2-12 68.6
at Chi 12/9	L	1/1	44	20	45.5	180	4.1	0	4	29	3-25 19.1
Phi 12/16	L	1/1	53	35	66.0	339	6.4	0	1	33	2-14 75.9
at Ari 12/23	W	1/1	24	19	79.2	216	9.0	1	0	39	2-24 118.1
SF 12/30	W	1/1	26	15	57.7	199	7.7	4	0	36	0-0 121.6
Totals	13-3	16/16	561	364	64.9	4,688	8.4	32	12	70t	33-223101.1

2018 Postseason

							Yards	:/		Sack-				
Game	W/L	P/S	Att.	Comp.	Pct.	Yards	Att.	TD	Int.	Long	Yards	Rtg.		
Dal 1/12/19 *	W	1/1	28	15	53.6	186	6.6	0	0	21	0-0	74.4		
at NO 1/20/1	9 ^ W	1/1	40	25	62.5	297	7.4	1	1	39	1-8	83.0		
NE 2/3/19!	L	1/1	38	19	50.0	229	6.0	0	1	24	4-31	57.9		
Totals	2-1	3/3	106	59	55.7	712	6.7	1	2	39	5-39	71.7		
* Denotes NF	C Div	sional	Playo	ff Game,	^ Deno	otes NFC	Char	mpion	ship (Game,	! Denote	es		
Super Bowl L	.III		•											

2016 Los Angeles Rams

2010 LUS	Ally	5103	IXaiii	3								
						,	Yards	1			Sack-	
Game	W/L	P/S	Att.	Comp.	Pct.					Long	Yards	Rtg.
at SF 9/12	L					Dec	lared l	nactiv	/e			
Sea 9/18	W					Dic	Not F	lav				
at TB 9/25	W					Dic	Not F	lav l				
at Ari 10/2	W						Not F					
Buf 10/9	ï						Not F					
at Ded 10/16	Ē						Not F					
NYG 10/23	Ī						Not F					
Car 11/6	Ī						Not F					
at NYJ 11/13	w						Not F					
Mia 11/20	Ë	1/1	31	17	54.8	134	4.3	0	0	21	1-9	65.8
at NO 11/27	Ī	1/1	32	20	62.5	214	6.7	3	Ĩ.	31		100.3
at NE 12/4	Ē	1/1	32	14	43.8	161	5.0	ĭ	2	66	4-35	43.9
Atl 12/11	Ē	1/1	41	24	58.5	235	5.7	Ó	2	28	3-27	54.4
at Sea 12/15	Ī	1/1	25	13	52.0	135	5.4	Õ	0	25	4-31	67.9
SF 12/24	Ē	1/1	24	11	45.8	90	3.7	ĭ	2	24	4-12	35.1
Ari 1/1/17	Ĺ	1/1	20	13	65.0	120	6.0	Ó	ō	0	0-0	81.3
Totals	4-12	7/7	205	112	54.6	1,089	5.3	5	7	66	26-222	

2017 Los Angeles Rams

Game	W/L	P/S	Att.	Comp.	Pct.	Yards	Att.	TD	Int.	Long	Yards Rtg.
Ind 9/10	W	1/1	29	21	72.4	306	10.60	1	0	39	1-8 117.9
Was 9/17	L	1/1	25	15	60.0	224	8.96	1	1	69	2-12 86.1
at SF 9/21	W	1/1	28	22	78.6	292	10.43	3	0	47	0-0 145.8
at Dal 10/1	W	1/1	36	21	58.3	255	7.08	2	0	53t	1-11 98.7
Sea 10/8	L	1/1	47	22	46.8	288	6.13	0	2	35	2-13 48.9
at Jax 10/15	W	1/1	21	11	52.4	124	5.90	1	0	22	3-17 86.2
Ari 10/22	W	1/1	37	22	59.5	235	6.35	1	1	35	1-7 75.8
at NYG 11/5	W	1/1	22	14	63.6	311	14.14	4	0	67t	0-0 146.8
Hou 11/12	W	1/1	37	25	67.6	355	9.59	3	0	94t	3-22 125.4
at Min 11/19	L	1/1	37	23	62.2	225	6.08	0	0	23	2-16 79.2
NO 11/26	W	1/1	43	28	65.1	354	8.23	2	1	53	4-27 96.5
at Ari 12/3	W	1/1	31	21	67.7	220	7.10	2	1	33	1-7 96.2
Phi 12/10	L	1/1	26	16	61.5	199	7.65	2	0	64	2-1 110.9
at Sea 12/17	W	1/1	21	14	66.7	120	5.71	2	1	15	2-16 93.4
at Ten 12/24	W	1/1	38	22	57.9	301	7.92	4	0	80t	1-15 118.4
SF 12/31	L				D	id Not P	lay				
Totals	11-5	15/15	477	296	62.1	3,804	8.0	28	7	94t	25-172 100.5

Yards/

Yards/

2017 Postseason

Game	W/L	P/S	Att.	Comp.	Pct.	Yards	Att.	TD	Int.	Long	Yards	Rtg.
Atl 1/6/18 *	L	1/1	45	24	53.3	259	5.8	1	0	38	3-13	77.9
Totals	0-1	1/1	45	24	53.3	259	5.8	1	0	38	3-13	77.9
* Donotoo MI	-C \\/il	d Con	d Con	20								



TRANSACTIONS: Selected by the Rams in the first round (10th overall) of the 2015 NFL Draft (4/30/15).

PRO: Fifth-year pro...earned Associated Press Offensive Player of the Year and 101 Awards NFC Offensive Player of the Year accolades in 2017...named First-Team All-Pro honors in 2017 and 2018...earned third-career Pro Bowl honors for his 2018 season performance...career totals of 1,042 carries, 4,547 rushing yards, 46 rushing touchdowns and 10 receiving touchdowns...has hauled in 187 career receptions for 1,883 yards...became fourth player in franchise history to earn Offensive Rookie of the Year honors (2015)...named PFWA's Rookie of the Year and All-Rookie team...earned first Pro Bowl honors in his rookie season in 13 games he appeared in...started all 16 games his second year in 2016...named NFC Player of the Week for Weeks 4, 15, and 16 in 2017...named NFC Player of the Month in September and

December 2017...named NFC Player of the Week for Weeks 6 and 13 in 2018... named NFC Offensive Player of the Month

in October 2018.

2018 SEASON: Started the first 14 games of the regular season and all three postseason contests including Super Bowl LIII...led the NFL in touchdowns (21) and was the highest scoring nonkicker (132) for the second consecutive season...finished third in rushing yards (1,251)...scored a career-high 17 rushing touchdowns while averaging a career-best 4.9 yards per carry...his 17 rushing touchdowns were the second-most in a single season in franchise history...posted six multi-touchdown games including a trio of three-score performances...totaled 1,831 scrimmage yards on 315 touches... named Associated Press First Team All-Pro and PFWA All-NFL Team selection for his 2018 performance...vs. Arizona ²⁰¹⁸ NFC Offensive Player (9/16): Finished with 19 carries for 42 yards and three touchdowns on the ground...

2017 NFC Offensive Player of the Month: September & December 2017 NFC Offensive Player of the Week: Week 4, 15, 16 2018 NFC Offensive Player of the Week: Week 6, 13 of the Month: October

passed Les Josephson for seventh place on the Rams all-time rushing list...marked his second career game with three rushing touchdowns...converted two two-point rushing conversions... added three receptions for 31 yards...at Seattle (10/7): Totaled 22 carries for 77 yards and three rushing touchdowns...his second game with three rushing touchdowns on the season and the third of his career...marked his eighth-consecutive game with a touchdown...added four receptions for 36 yards... at Denver (10/14): Tallied 28 carries for a career-high 208 yards and two rushing touchdowns...averaged 7.4 yards per carry...

2,000-Plus Scrimmage Yards, 10-Plus Rushing TDs & Six-Plus Receiving TDs in a Single Season

<u>Player</u>	Season	Scrim Yds	Rush TD	Rec TD
O.J. Simpson	1975-BUF	2,243	16	7
Marshall Faulk	2000-STL	2,189	18	8
Marshall Faulk	2001-STL	2,147	12	9
Todd Gurley II	2017-L.A.	2,093	13	6



his first career game of 200-plus rushing yards...became the first Rams player to rush for 200-plus yards since Marshall Faulk on 12/23/01...his 208 rushing yards were tied for the eighth most in a single game in franchise history with Marshall Faulk (10/15/00) and Eric Dickerson (11/04/84)...marked his third multi-touchdown game of the season and the 12th of his career...scored a touchdown in his last nine consecutive regular season games...has now scored 11 touchdowns (nine rushing) and a league-leading 70 total points through Week 6...passed Jim Benton and Jack Snow to move into 17th place on the Rams all-time scoring leaders list with 280 career points...added two receptions for 17 yards...at San Francisco (10/21): Recorded 15 carries for 63 yards and two rushing touchdowns...averaged 4.2 yards per carry...added four receptions for 23 yards and one receiving touchdown...marked his fourth game with at least two touchdowns and third game with three touchdowns this season...scored a touchdown in his last 10 consecutive regular season games...has now scored 14 touchdowns (11 rushing) and a league-leading 88 total points through Week 7...passed WR Danny Amendola for 14th place on the Rams all-time all-purpose yardage lis...became only the seventh running back in franchise history to start 50 games for the Rams...vs. Green Bay (10/28): Finished with 25 carries for 114 rushing yards for an average of 4.6 yards per carry...his fourth game with at least 100 rushing yards of the season and the 15th of his career...added a season-high six receptions for 81 yards and a touchdown... notched the third two-point conversion of his career on a 2-yard reception from QB Jared Goff in the third quarter...scored a touchdown in 11 consecutive regular season games, tying Elroy Hirsch for the all-time franchise record...led the NFL in scoring with 15 touchdowns and 96 total points through Week 8...totaled 31 touches for 195 yards...at New Orleans (11/4): Notched 13 carries for 68 yards and one rushing touchdown...averaged 5.2 yards per carry...scored a touchdown for the 12th-consecutive regular season game, breaking Elroy Hirsch's all-time franchise record...led the NFL in scoring with 16 touchdowns and three two-point conversions for 102 total points through Week 9...tied a season-high with six receptions for 11 yards...passed Pete Holohan (159) for 25th place on the Rams all-time reception leaders list with 165 career receptions...totaled 19 touches for 79 yards...vs. Seattle (11/11): Tallied 16 carries for 120 yards and one rushing touchdown...averaged 7.5 yards per carry...marked his fifth game of the season and 16th career game with over 100 rushing yards...passed Ron Brown (5,836) for 13th place on the Rams all-time all-purpose yardage list...scored a touchdown in his 13th-consecutive regular season game...led the NFL in scoring with 108 total points through Week 10...passed Henry Ellard (312)

and Tony Zendejas (312) for 15th place on the Rams all-time scoring leaders list...àdded three receptions for 40 yards...totaled 19 touches for 160 yards...at Detroit (12/2): Registered 23 rushes for 132 yards and two rushing touchdowns...averaged 5.7 yards per carry...longest rush was a season-high 36 yards...marked his sixth game this season (17th career) with 100-plus rushing yards and fifth game this season (12th career) with multiple rushing touchdowns...tied Dan Towler (44) for fourth place on the Rams all-time rushing touchdown leaders list...became the sixth running back in franchise history to reach 1,000 career carries... added three receptions for 33 yards...totaled 26 touches for 165 yards...Divisional Round vs. Dallas (1/12/19): Rushed 16 times for 115 yards and one touchdown, his first career postseason touchdown...marked his second-career 100-yard postseason rushing performance...he and RB C.J. Anderson became the first duo in franchise history to each post 100-plus yard rushing games in a postseason contest...his 115 rushing yards were the eighthmost in a single postseason game in franchise history....passed RB Dick Horner (120), Jim Bertelson (136), Dan Towler (166), John Cappelletti (201) for seventh place on the Rams all-time postseason rushing list...added two receptions for three yards... Championship Round at New Orleans (1/20/19): Tallied four carries for 10 yards and one touchdown...added one reception for three yards...Super Bowl LIII (2/3/19): Recorded 10 carries for 35 yards...passed Tyler Wendell (228) for sixth place on the franchise's postseason rushing list...added one reception.

2017 SEASON: Played in and started 15 games of the regular season and started in one postseason contest...led the NFL in touchdowns (19), was the highest scoring non-kicker (114), ranked first in the league in scrimmage yards (2,093) and finished second in rushing yards (1,305)...averaged 6.1 yards per touch, 39 rushes for 10-plus yard gains and 66 rushing first downs...he is one-of-three players in NFL history to record 1,000-plus scrimmage yards, 10-plus rushing touchdowns and five-plus receiving touchdowns in a single season...vs. Washington (9/17): Recorded 16 rushes for 88 yards and three receptions for 48 yards, totaling 19 touches for 136 yards...carried the ball for a 1-yard rushing touchdown and added a second touchdown on an 18-yard reception from QB Jared Goff...marked Gurley's first receiving touchdown of his career and his fourth multi-touchdown game of his career... at San Francisco (9/21): Rushed 28 times for 113 yards and two rushing touchdowns...notched five receptions for 36 yards and one touchdown...marked first time in his career that he scored three times...at Dallas (10/1): Rushed 23 times for 121 yards and caught seven passes for 94 yards and one touchdown...totaled 215 yards from scrimmage on 30 touches...posted his highest total singlegame output of his career...named NFC Offensive Player of the Week...at Jacksonville (10/15): Tallied 116 rushing yards on 23 carries for 5.0-yard average...his third 100-plus yard rushing game this season and eighth in his career...vs. Arizona (10/22): Rushed 22 times for 106 yards and one touchdown... caught four passes for 51 yards...notched his fourth 100-plus yard rushing game of the season...vs. New Orleans (11/26): Rushed 17 times for 74 yards... recorded four receptions for 54 yards...totaled 21 touches for 128 yards... his seven 25-plus yard receptions this season currently leads the NFL at his position...at Arizona (12/3): Rushed 19 times for 74 yards...recorded six receptions for 84 yards...totaled 25 touches for 158 yards...vs. Philadelphia (12/10): Rushed 13 times for a team-leading 96 yards and two touchdowns...recorded three receptions for 39 yards...totaled 16 touches for 135 yards from scrimmage...eclipsed the 1,000 yard rushing mark for a second season...at Seattle (12/17): Totaled 24 touches for 180 yards from scrimmage and four touchdowns...rushed 21 times for a season-high 152 yards, a 7.2-yard average and three touchdowns...recorded three receptions for 28 yards and one touchdown...was the first Rams player in over a decade with four touchdowns in a single game...second player in franchise history to have 1,800-plus scrimmage yards and 15-plus touchdowns in the team's first 14 games of a season...at Tennessee (12/24): Totaled 32 touches for 275 scrimmage yards, the third highest mark in franchise history in a single game...rushed 22 times for 118 yards...recorded 10 receptions for a career high 158 yards and two touchdowns including an 81-yard touchdown, the secondlongest reception by a running back this season...became the third player in NFL history to have 100-plus rushing yards and 150-plus receiving yards in a single game, joining Ollie Matson (1954) and Herschel Walker (1986)...Wild Card vs. Atlanta (1/6/18): Started at running back...rushed 14 times for 101 yards and a 7.2-yard average...had two long rushes of 26 and 33 yards...totaled four receptions for 10 yards.

2016 SEASON: Carried the ball 278 times for 885 yards and six rushing touchdowns...posted a new career-high in receiving yards (327)...at Tampa Bay (9/25): Rushed for 85 yards on 27 carries, and found the end zone twice...marked his third multi-touchdown game of his career...at Arizona (10/2): Carried the ball 17 times for 33 yards...recorded a career long 33-yard reception...finished with five receptions...vs. Buffalo (10/9): Recorded 23 carries for 72 yards...scored his first rushing touchdown in the Coliseum, his third of the season...caught three passes for 36 yards...totaled 108 yards from scrimmage...at Detroit (10/16): Carried the ball 14 times for 58 yards, a 4.1-yard average...caught four passes for 39 yards for a total of 97 yards on 18 touches...vs. Miami (11/20): Rushed for 76 yards on 20 carries...scored his fourth rushing touchdown of the season on his longest run of the year (24)...at New Orleans (11/27): Rushed the ball 13 times for 50 yards...recorded longest reception of the season after hauling in a 31-yard reception from QB Jared Goff...finished with four receptions for 49 yards...vs. Atlanta (12/11): Totaled 16 carries for 61 yards...scored his fifth rushing touchdown of the season on a three-yard rush...caught three passes for 22 yards...vs. San Francisco (12/26): Carried the ball 23 times for 67 yards... scored his sixth rushing touchdown of the season...hauled in three receptions for 20 yards.

2015 SEASON: Played in 13 games and started 12...earned first Pro Bowl honor...finished the season leading the team in rushes (229) and rushing yards (1,108) and 10 touchdowns...finished the season third in rushing yards in the NFL...the last Rams running back to have at least 1,000 yards was Steven Jackson (1,045) in 2012...the last Rams rookie running back to reach 1,000 was Jerome Bettis (1,429) in 1993...last time a Rams running back to have a rushing touchdown in at least five consecutive games was Marshall Faulk in Weeks 15-17 in '01 and Weeks 1-3 in '02... recorded five 100-yard rushing games...one of three rookies since 1970 with 700-plus rushing yards in first six career starts (Adrian Peterson, Eric Dickerson)...at Arizona (10/4): Made his first NFL start...led the team in rushes (19) and rushing yards (146)... marked his first 100-yard rushing game of his career...notched a long rush of 52 yards...at Green Bay (10/11): Started at running back...notched his second-consecutive 100-yard rushing game... rushed 30 times for 159 yards, a 5.3-yard average, including a long rush of 55 yards... vs. Cleveland (10/25): Started at running back...scored his first NFL touchdown on a 1-yard rush...added a second touchdown on a 16-yard rush...finished the day with 19 rushes for 128 yards, including a long of 48 yards...also had four receptions for 35 yards, to put his total yards at 163...marked his third consecutive 100-yard rushing game...the last Rams rookie running back to post 100-plus yards in three consecutive games was Eric Dickerson in 1983...vs. San Francisco (11/1): Made his fourth start at running back...rushed 20 times for 133 yards, a 6.7-yard average...has four rushes of 45-plus yards in his first four games as a starter (48 v CLE, 52 at AZ, 55 at GB, 71 v SF)... notched a 71-yard touchdown run, the longest rushing play of the season for the Rams and the fourth longest rush of the season in the NFL...marked his fourth consecutive game with 100-plus yards, last Rams rookie running back to do so was Jerome Bettis in 1993...in his first four career starts, he has rushed for 566 yards, the most yards by any NFL player in his first four starts who began career in Super Bowl era. Previously, the record was held by Billy Sims (539)...vs. Detroit (12/13): Started at running back...rushed 16 times for 140 yards and two touchdowns...marked his fifth 100-plus yard rushing yard game and second multi-touchdown game...notched three rushes for 20-plus yards, including a long of 49 yards....has amassed 975 rushing yards this season on 189 attempts for a 5.2-yard average...his 975 rushing yards rank fourth in the NFL, behind Adrian Peterson (1,251), Doug Martin (1,214), and Jonathan Stewart (989).

COLLEGE: Notched 18 career 100-yard rushing games at Georgia, second most in school history...also had one 200 yard rushing game...scored 44 career touchdowns (36 rushing, six receiving, two kickoffs), which ranks second in school records behind Herschel Walker (52)...second in school history with 4,322 all-purpose yards and 3,285 rushing yards, trailing Walker (5,749)... one of only four Bulldogs to have 3,000-plus yards rushing in his career...established new school record with career 6.44 average gain per rush (old mark: 6.42, Charley Trippi, 1942, 1945-46)... voted team's offensive MVP for 2014 season...named to the Paul Hornung Award Honor Roll following his performances against Vanderbilt, Tennessee and Clemson during the 2014 season... also tapped three times for Athlon Sports National Player of the

Week honors...earned SEC Offensive Player of the Weeks honors six times during his collegiate career...posted a career-high 208 rushing yards on 28 carries and two touchdowns vs. Tennessee (2014)...in 2012, became the second UGA true freshman (Walker in 1980) to rush for more than 1,000 yards...set Georgia freshman running back record with 17 rushing touchdowns, which is tied for third overall at UGA...tallied nine games with at least 100 yards rushing, which ranks tied for third in school history for a season.

PERSONAL: Name pronounced "GUR-lee"...attended Tarboro High School...earned North Carolina Associated Press Player of the Year honors for 2011...NCPreps.com 2A Player of the Year for 2011...SuperPrep All-Mid-Atlantic Team...ESPN.com

four star prospect, No. 11 ranked running back, ranked No. 10 in state of North Carolina overall...ESPNHS North Carolina Magazine First Team All State...won three consecutive 2A State Championships at Tarboro High School...rushed for 242 yards and four touchdowns in 2011 State Championship game...as a senior totaled 2,600 yards and 38 touchdowns...played running back and safety during his junior season, totaling 1,472 rushing yards and 26 touchdowns, as well as 79 tackles, an interception, and a forced fumble...ran track for Team USA in Europe during the Spring and Summer of 2011...majored in pre-business...recipient of the Jack and Joy Davis Football Scholarship all three years of his Georgia career.

TODD GURLEY II NFL STATISTICS



	REGULAR SEASON											
				Receivi	ng				Rushi	ng		
Year	Team	G/S	No.	Yards	Avg.	Long	TD	Att.	Yards	Avg.	Long	TD
2015	St. Louis Rams	13/12	21	188	9.0	31	0	229	1,106	4.8	71t	10
2016	Los Angeles Rams	16/16	43	327	7.6	33	0	278	885	3.2	24t	6
2017	Los Angeles Rams	15/15	64	788	12.4	80t	6	279	1,305	4.7	57t	13
<u>2018</u>	Los Angeles Rams	14/14	59	580	9.8	56	4	256	1,251	4.9	36	<u>17</u>
Totals	•	58/57	187	1,883	10.1	80t	10	1,042	4,547	4.4	71t	46
					POS ⁻	TSEASO	N					
				Receivi	ng				Rushi	ng		
Year	Team	G/S	No.	Yards	Avg.	Long	TD	Att.	Yards	Avg.	Long	TD
2017	Los Angeles Rams	1/1	4	10	2.5	4	0	14	101	7.Ž	33	0
<u>2018</u>	Los Angeles Rams	3/3	4	5	1.3	7	0	30	160	5.3	35t	2
Totals	· ·	4/4	8	15	1.9	7	0	44	261	5.9	35t	2

TODD GURLEY II GAME-BY-GAME



2018 Los Angeles Rams Receiving

20 to Los Atigeles Kattis														
	•			eiving			Rushing							
Game	W/L	P/S	No.	Yards	Avg.	Long	TD	Att.	Yards	Ăvg.	Long	TD		
at Oak 9/10	W	1/1	3	39	13.0	19	1	20	108	5.4	23	0		
Ari 9/16	W	1/1	3	31	10.3	15	0	19	42	2.2	11	3		
LAC 9/23	W	1/1	5	51	10.2	25	0	23	105	4.6	14	1		
Min 9/27	W	1/1	4	73	18.3	56	1	17	83	4.9	10	0		
at Sea 10/7	W	1/1	4	36	9.0	19	0	22	77	3.5	16	3		
at Den 10/14	W	1/1	2	17	8.5	13	0	28	208	7.4	29	2		
at SF 10/21	W	1/1	4	23	5.8	12	1	15	63	4.2	18	2		
GB 10/28	W	1/1	6	81	13.5	32	1	25	114	4.6	23	0		
at NO 11/4	L	1/1	6	11	1.8	8	0	13	68	5.2	24	1		
Sea 11/11	W	1/1	3	40	13.3	20	0	16	120	7.5	17	1		
KC 11/19	W	1/1	3	39	13.0	19	0	12	55	4.6	24	0		
at Det 12/2	W	1/1	3	33	11.0	19	0	23	132	5.7	36	2		
at Chi 12/9	L	1/1	3	30	10.0	11	0	11	28	2.5	12	0		
Phi 12/16	L	1/1	10	76	7.6	11	0	12	48	4.0	21	2		
at Ari 12/23	W	0/0				Inactive	Э							
SF 12/30	W	0/0				Inactive	9							
Totals	13-3	14/14	59	580	9.8	56	4	256	1.251	4.9	36	17		

2018 Postseason

			Kec	eıvıng					Rusni	ng		
Game	W/L	P/S	No.	Yards	Avg.	Long	TD	Att.	Yards	Āvg.	Long	TD
Dal 1/12/19*	W	1/1	2	3	1.5	7	0	16	115	7.Ž	35t	1
at NO 1/20/19^	W	1/1	1	3	3.0	3	0	4	10	2.5	6t	1
NE 2/3/19!	L	1/1	1	-1	-1.0	-1	0	10	35	3.5	16	0
Totals	2-1	3/3	4	5	1.3	7	0	30	160	5.3	35t	2

* Denotes NFC Divisional Playoff Game, ^ Denotes NFC Championship Game, ! Denotes Super Bowl LIII

2016 Los Angeles Rams

			Rec	eiving					ushin			
Game	W/L	P/S	No.	Yards	Avg.	Long	TD	Att.	Yards	Avg.	Long	TD
at SF 9/12	L	1/1	1	-5	-5.0	-5	0	17	47	2.8	10	0
Sea 9/18	W	1/1	1	19	19.0	19	0	19	51	2.7	11	0
at TB 9/25	W	1/1	1	-5	-5.0	-5	0	27	85	3.1	16	2
at Ari 10/2	W	1/1	5	49	9.8	33	0	17	33	1.7	5	0
Buf 10/9	L	1/1	3	36	12.0	24	0	23	72	3.1	16	1
at Det 10/16	L	1/1	4	39	9.8	13	0	14	58	4.1	15	0
NYG 10/23	L	1/1	6	35	5.8	20	0	15	57	3.8	8	0
Car 11/6	L	1/1	4	26	0.0	11	0	12	48	0.0	18	0
at NYJ 11/13	W	1/1	1	8	8.0	8	0	21	64	3.0	13	0
Mia 11/20	L	1/1	0	0	0.0	0	0	20	76	3.8	24t	1
at NO 11/27	L	1/1	4	39	9.8	31	0	13	50	3.8	13	0
at NE 12/4	L	1/1	2	9	4.5	7	0	11	38	3.5	9	0
Atl 12/11	L	1/1	3	22	7.3	12	0	16	61	3.8	9	1
at Sea 12/15	L	1/1	1	-2	-2.0	-2	0	14	38	2.7	22	0
SF 12/24	L	1/1	3	20	6.7	9	0	23	67	2.9	11	1
Ari 1/1/17	L	1/1	4	37	9.3	29	0	14	40	2.9	8	0
Totals	4-12	16/16	43	327	7.6	33	0	278	885	3.2	24t	6

2017 Los Angeles Rams Receiving

			Rec	eiving					Kusiiii	ıg		
Game	W/L	P/S		Yards	Avg.	Long	TD	Att.	Yards	Ăvg.	Long	TD
Ind 9/10	W	1/1	5	58	11.6	24	0	19	40	2.1	12	1
Was 9/17	L	1/1	3	48	16.0	28	1	16	88	5.5	18	1
at SF 9/21	W	1/1	5	36	7.2	27	1	28	113	4.0	29	2
at Dal 10/1	W	1/1	7	94	13.4	53t	1	23	121	5.3	17	0
Sea 10/8	L	1/1	2	7	3.5	6	0	14	43	3.1	11	0
at Jax 10/15	W	1/1	1	4	4.0	4	0	23	116	5.0	14	0
Ari 10/22	W	1/1	4	48	12.0	35	0	22	106	4.8	18t	1
at NYG 11/5	W	1/1	2	45	22.5	44	0	16	59	3.7	36	2
Hou 11/12	W	1/1	6	68	11.3	43	0	11	68	6.2	34	0
at Min 11/19	L	1/1	3	19	6.3	11	0	15	37	2.5	8	1
NO 11/26	W	1/1	4	54	13.5	31	0	17	74	4.4	14	0
at Ari 12/3	W	1/1	6	84	14.0	33	0	19	74	3.9	14	0
Phi 12/10	L	1/1	3	39	13.0	20	0	13	96	7.4	30	2
at Sea 12/17	W	1/1	3	28	9.3	14t	1	21	152	7.2	57t	3
at Ten 12/24	W	1/1	10	158	15.8	80t	2	22	118	5.4	34	0
SF 12/31	L					Inactive	е					
Totals	11-5	15/15	64	788	12.3	80t	6	279	1,305	4.7	57t	13

2017 Postseason

			Rec	eiving					Rushi	ng		
Game	W/L	P/S	No.	Yards	Avg.	Long	TD	Att.	Yards	Āvg.	Long	TD
Atl 1/6/18 *	L	1/1	4	10	2.5	4	0	14	101	7.2	33	0
Totals	0-1	1/1	4	10	2.5	4	0	14	101	7.2	33	
* Denotes NF	C Wild (Card G	ame									

2015 St. Louis Rams Receiving

			Rec	eiving				Rushir	1g			
Game	W/L	P/S	No.	Yards	Avg.	Long	TD	Att.	Yards	Ăvg.	Long	TD
Sea 9/13	W				١	nactive	Э			_	_	
at Was 9/20	L				- 1	nactive	Э					
Pit 9/27	L	1/0	1	5	5.0	5	0	6	9	1.5	4	0
at Ari 10/4	W	1/1	2	15	7.5	8	0	19	146	7.7	52	0
at GB 10/11	L	1/1	0	0	0.0	0	0	30	159	5.3	55	0
Cle 10/25	W	1/1	4	35	8.8	24	0	19	128	6.7	48	2
SF 11/1	W	1/1	3	13	4.3	15	0	20	133	6.7	71t	1
at Min 11/8	L	1/1	3	20	6.7	11	0	24	89	3.7	16	1
Chi 11/15	L	1/1	3	44	14.7	31	0	12	45	3.8	9	1
at Bal 11/22	L	1/1	0	0	0.0	0	0	25	66	2.6	7	1
at Cin 11/29	L	1/1	1	11	11.0	11	0	9	19	2.1	8	0
Ari 12/6	L	1/1	0	0	0.0	0	0	9	41	4.6	34	0
Det 12/13	W	1/1	1	7	7.0	7	0	16	140	8.8	49	2
TB 12/17	W	1/1	2	31	15.5	19	0	21	48	2.3	9	1
at Sea 12/27	W	1/1	1	7	7.0	7	0	19	85	4.5	20	1
at SF 1/3	L					<u>Inactive</u>	е					
Totals	7-9	13/12	21	188	9.0	31	0	229	1,108	4.8	71t	10



TRANSACTIONS: Selected by the Rams in the seventh round (224th overall) of the 2015 NFL Draft (5/2/15).

PRO: Fifth-year pro has played in every game of his NFL career... recorded 25 special teams tackles in his first 64 regular season NFL games...a standout special teams performer...earned first-career start in 2017 Week 17 contest against San Francisco.

2018 SEASON: Appeared in all 16 regular season games and three postseason contests including Super Bowl LIII...saw action at linebacker and served as a special teams contributor...compiled 10 total tackles (six solo) and one pass defensed...notched four special teams tackles for the second consecutive season...vs. Arizona (9/16): Saw action at linebacker and special teams... recorded three solo tackles on defense...at San Francisco (10/21): Saw action on defense and special teams...notched two tackles (one solo) and one pass deflection on defense...at New Orleans (11/4): Saw action at linebacker and on special teams...recorded one solo tackle on defense and made one solo special teams tackle...vs. Kansas City (11/19): Saw significant action on special teams...notched a season-high three special teams tackles...at Arizona (12/23): Saw action on defense and special teams...registered one solo tackle on defense...vs. San Francisco (12/30): Saw action on defense and special teams... tallied three assisted tackles on defense... Divisional Round vs. Dallas (1/12/19): Saw action on defense and special teams... tallied one solo tackle on defense, his first career postseason tackle...Championship Round at New Orleans (1/20/19): Saw significant action on special teams...notched three special teams tackles (one solo)...Super Bowl LIII (2/3/19): Saw significant action on special teams.

2017 SEASON: Played in all 16 games of the regular season and one postseason...saw action at linebacker and served as a contributor on special teams...notched a career-high 11 tackles (eight solo), one sack, one pass defensed, and one forced fumble...at Arizona (12/3): Saw action at linebacker for an injured Alec Ogletree and on special teams...recorded four tackles (one solo), one pass defensed, and his first career sack... at Seattle (12/17): Saw action at linebacker and special teams... recorded two solo tackles on defense...vs. San Francisco (12/31): Started at linebacker and played on special teams... notched four solo tackles...Wild Card vs. Atlanta (1/6/18): Saw action at linebacker...recorded one tackle and one forced fumble on special teams.

2016 SEASON: Served as a major contributor on special teams... finished second on the team with 10 special teams tackles...at Tampa Bay (9/25): Saw action at linebacker, and recorded one special teams tackle.at Arizona (10/2): Recorded two special

teams tackles...at Detroit (10/16): Saw action at linebacker and recorded a tackle on special teams...vs. New York Giants (10/23): Recorded two special teams tackles...vs. Carolina (11/6): Registered one special teams tackle...at New York Jets (11/13): Tallied one special teams tackle...at New England (12/4): Recorded one special teams tackle...at Seattle (12/15): Recorded his first pass defensed of his career...vs. San Francisco (12/26): Racked up his 10th special teams tackle of the season...

2015 SEASON: Played in 16 games...saw action on special teams and made seven tackles...vs. Seattle (9/13): Made his NFL debut...saw action on special teams and made one tackle... at Baltimore (11/22): Saw action on special teams...tallied two tackles.

COLLEGE: All-American linebacker and three-time All-Big 12 honoree...made 322 career tackles, 24 for loss and 26 quarterback hurries...member of winningest class in school history, in five seasons with program...part of school-record five straight bowl teams, two conference championships (2013 & 2014 Big 12 titles), two bowl wins in four seasons of play following redshirt year - 26-1 home record (40-12 overall)...started 32 of 48 career games as three-year starting linebacker and quarterback of the defense...named All-America as senior and All-Big 12 in 2012, 2013 and 2014...led Big 12 in tackles (9.5 per game) in 2012... selected second team by AP, coaches, ESPN, Athlon, Phil Steele and Waco Tribune-Herald...elected 2013 Lott IMPACT Trophy quarter-finalist...scored first career touchdown on 91-yard fumble return (second longest in BU history) in win over Buffalo...served as a redshirt freshman in 2011...was a true freshman in 2010.

PERSONAL: Name pronounced "HAY-gur"...all-state linebacker/ running back from Westlake High School in Austin, Texas... named first-team AP Class 5A linebacker as senior in 2009 after leading WHS to 13-3 record, DI state runner-up finish and No. 3 final ranking...named 2009 District 25-5A Defensive MVP...totaled 158 tackles, 15 tackles-for-loss, eight sacks, one interception, four quarterback pressures and seven pass breakups as senior... also credited with 13 rushing touchdowns in 2009...totaled 59 tackles and two interceptions as junior in 2008 in first season as starter on 9-5 Westlake squad...earned 2008 first-team All-District 25-5A honors at linebacker...also had 250 rushing yards and 116 receiving yards as junior...son of Britt and Bridgette Hager... born in Austin, Texas...father, Britt, is former Texas All-American and played linebacker with the Philadelphia Eagles, Denver Broncos and St. Louis Rams...graduated in December 2014 with Bachelor's degree in health, human performance and recreation studies.

BRYCE HAGER NFL STATISTICS



					RI	EGULAR	SEAS	ON							
			Tackle	es					Inter	ception	S		Fum	nbles	
Year	Team	G/S	Total	Solo	Asst.	Sacks '	Yards	Int.	Yards	Long	TD	PD	FF	FR	Yards
2015	St. Louis Rams	16/0	0	0	0	0.0	0.0	0	0	0	0	0	0	0	0
2016	Los Angeles Rams	16/0	0	0	0	0.0	0.0	0	0	0	0	1	0	0	0
2017	Los Angeles Rams	16/1	11	8	3	1.0	4.0	0	0	0	0	1	1	1	0
2018	Los Angeles Rams	16/0	10	6	4	0.0	0.0	0	0	0	0	1	0	0	0
Totals		64/1	21	14	7	1.0	4.0	0	0	0	0	3	1	1	0

						POSTS	EASO	N							
				Fun	nbles										
Year	Team	G/S	Total	Solo	Asst.	Sacks	Yards	Int.	Yards	Long	TD	PD	FF	FR	Yards
2017	Los Angeles Rams	1/0	0	0	0	0.0	0.0	0	0	0	0	0	0	0	0
2018	Los Angeles Rams	3/0	11	1	0	0.0	0.0	0	0	0	0	0	0	0	0
Totals	•	4/0	1	1	0	0.0	0.0	0	0	0	0	0	0	0	0

Additional Career Statistics: Special Teams Tackles: 2018 (4), 2017 (4), 2015 (7), 2016 (10), Postseason 2018 (3), 2017 (1).

BRYCE HAGER GAME-BY-GAME



0 0

2018 Los /	2018 Los Angeles Rams														
Game	W/L	P/S	Т	S	Α	Sk	Yds	Int	Yds	Lg	TD	PD	FF	FR	Yds
at Oak 9/10	W	1/0	0	0	0	0.0	0.0	0	0	0	0	0	0	0	0
Ari 9/16	W	1/0	3	3	0	0.0	0.0	0	0	0	0	0	0	0	0
LAC 9/23	W	1/0	0	0	0	0.0	0.0	0	0	0	0	0	0	0	0
Min 9/27	W	1/0	0	0	0	0.0	0.0	0	0	0	0	0	0	0	0
at Sea 10/7	W	1/0	0	0	0	0.0	0.0	0	0	0	0	0	0	0	0
at Den 10/14	W	1/0	0	0	0	0.0	0.0	0	0	0	0	0	0	0	0
at SF 10/21	W	1/0	2	1	1	0.0	0.0	0	0	0	0	1	0	0	0
GB 10/28	W	1/0	0	0	0	0.0	0.0	0	0	0	0	0	0	0	0
at NO 11/4	L	1/0	1	1	0	0.0	0.0	0	0	0	0	0	0	0	0
Sea 11/11	W	1/0	0	0	0	0.0	0.0	0	0	0	0	0	0	0	0
KC 11/19	W	1/0	0	0	0	0.0	0.0	0	0	0	0	0	0	0	0
at Det 12/2	W	1/0	0	0	0	0.0	0.0	0	0	0	0	0	0	0	0
at Chi 12/9	L	1/0	0	0	0	0.0	0.0	0	0	0	0	0	0	0	0
Phi 12/16	L	1/0	0	0	0	0.0	0.0	0	0	0	0	0	0	0	0
at Ari 12/23	W	1/0	1	1	0	0.0	0.0	0	0	0	0	0	0	0	0
SF 12/30	W	1/0	3	0	3	0.0	0.0	0	0	0	0	0	0	0	0
Totals	13-3	16/0	10	6	4	0.0	0.0	0	0	0	0	1	0	0	0

Game	VV/L	P/S	- 1	S	Α	SK	Yas	Int	Yas	Lg	טו	PD	FF	FK	Yas
Dal 1/12/19*	W	1/0	1	1	0	0.0	0.0	0	0	Õ	0	0	0	0	0
at NO 1/20/19	^ W	1/0	0	0	0	0.0	0.0	0	0	0	0	0	0	0	0
NE 2/3/19!	L	1/0	0	0	0	0.0	0.0	0	0	0	0	0	0	0	0
Totals	2-1	3/0	1	1	0	0.0	0.0	0	0	0	0	0	0	0	0
* Denotes NE	∩ Div/id	legois	Dla.	off C	ama		notae	NEC	Cham	nione	hin C	ame	ID	anota	c

Super Bowl LIII

2016	Los	Ang	eles	Rams

2010 E007			u	•											
Game	W/L	P/S	Т	S	Α	Sk	Yds	Int	Yds	Lg	TD	PD	FF	FR	Yds
at SF 9/12	L	1/0	0	0	0	0.0	0.0	0	0	0	0	0	0	0	0
Sea 9/18	W	1/0	0	0	0	0.0	0.0	0	0	0	0	0	0	0	0
at TB 9/25	W	1/0	0	0	0	0.0	0.0	0	0	0	0	0	0	0	0
at Ari 10/2	W	1/0	0	0	0	0.0	0.0	0	0	0	0	0	0	0	0
Buf 10/9	L	1/0	0	0	0	0.0	0.0	0	0	0	0	0	0	0	0
at Det 10/16	L	1/0	0	0	0	0.0	0.0	0	0	0	0	0	0	0	0
NYG 10/23	L	1/0	0	0	0	0.0	0.0	0	0	0	0	0	0	0	0
Car 11/6	L	1/0	0	0	0	0.0	0.0	0	0	0	0	0	0	0	0
at NYJ 11/13	W	1/0	0	0	0	0.0	0.0	0	0	0	0	0	0	0	0
Mia 11/20	L	1/0	0	0	0	0.0	0.0	0	0	0	0	0	0	0	0
at NO 11/27	L	1/0	0	0	0	0.0	0.0	0	0	0	0	0	0	0	0
at NE 12/4	L	1/0	0	0	0	0.0	0.0	0	0	0	0	0	0	0	0
Atl 12/11	L	1/0	0	0	0	0.0	0.0	0	0	0	0	0	0	0	0
at Sea 12/15	L	1/0	0	0	0	0.0	0.0	0	0	0	0	1	0	0	0
SF 12/24	L	1/0	0	0	0	0.0	0.0	0	0	0	0	0	0	0	0
Ari 1/1/17	L	1/0	0	0	0	0.0	0.0	0	0	0	0	0	0	0	0
Totals	4-12	16/0	0	0	0	0.0	0.0	0	0	0	0	1	0	0	0

Game	W/L	P/S	- 1	S	Α	Sk	Yds	Int	Yds	Lg	ΙD	PD
Ind 9/10	W	1/0	0	0	0	0.0	0.0	0	0	Õ	0	0
Was 9/17	L	1/0	0	0	0	0.0	0.0	0	0	0	0	0
at SF 9/21	W	1/0	0	0	0	0.0	0.0	0	0	0	0	0
at Dal 10/1	W	1/0	0	0	0	0.0	0.0	0	0	0	0	0
Sea 10/8	L	1/0	0	0	0	0.0	0.0	0	0	0	0	0
at Jax 10/15	W	1/0	0	0	0	0.0	0.0	0	0	0	0	0
Δri 10/22	۱۸/	1/0	Λ	Λ	Λ	$\cap \cap$	$\cap \cap$	Λ	Λ	Λ	Λ	Λ

0.0 0.0 0.0 0.0 0.0 0.0 0.0 0.0 1.0 4.0 0.0 0.0 0.0 0.0 00000 at NYG 11/5 1/0 1 0 0 0 1 0 2 00003000 0000000 Hou 11/12 1/0 1/0 0 1/0 0 1/0 4 1/0 0 1/0 2 1/0 0 at Min 11/19 at Ari 12/3 0.0 0.0 0.0 0.0 0.0 0.0 Phi 12/10 0 0 0 at Sea 12/17 at Ten 12/24 W SF 12/31 Totals 0.0 0.0


2017 Post Season Game W/L P/S S <u>Atl 1/6/18 *</u> L 1/0 0 Totals

Denotes NFC Wild Card Game

2017 Los Angles Rams

2015 St. Louis Rams

Game	W/L	P/S	Т	S	Α	Sk	Yds	Int	Yds	Lg	TD	PD	FF	FR	Yds
Sea 9/13	W	1/0	0	0	0	0.0	0.0	0	0	Õ	0	0	0	0	0
at Was 9/20	L	1/0	0	0	0	0.0	0.0	0	0	0	0	0	0	0	0
Pit 9/27	L	1/0	0	0	0	0.0	0.0	0	0	0	0	0	0	0	0
at Ari 10/4	W	1/0	0	0	0	0.0	0.0	0	0	0	0	0	0	0	0
at GB 10/11	L	1/0	0	0	0	0.0	0.0	0	0	0	0	0	0	0	0
Cle 10/25	W	1/0	0	0	0	0.0	0.0	0	0	0	0	0	0	0	0
SF 11/1	W	1/0	0	0	0	0.0	0.0	0	0	0	0	0	0	0	0
at Min 11/8	L	1/0	0	0	0	0.0	0.0	0	0	0	0	0	0	0	0
Chi 11/15	L	1/0	0	0	0	0.0	0.0	0	0	0	0	0	0	0	0
at Bal 11/22	L	1/0	0	0	0	0.0	0.0	0	0	0	0	0	0	0	0
at Cin 11/29	L	1/0	0	0	0	0.0	0.0	0	0	0	0	0	0	0	0
Ari 12/6	L	1/0	0	0	0	0.0	0.0	0	0	0	0	0	0	0	0
Det 12/13	W	1/0	0	0	0	0.0	0.0	0	0	0	0	0	0	0	0
TB 12/17	W	1/0	0	0	0	0.0	0.0	0	0	0	0	0	0	0	0
at Sea 12/27	W	1/0	0	0	0	0.0	0.0	0	0	0	0	0	0	0	0
at SF 1/3	L	1/0	0	0	0	0.0	0.0	0	0	0	0	0	0	0	0
Totale	7_0	16/0	Λ	Λ	0	0.0	0.0	0	0	0	Λ	0	Λ	Λ	0



36 HATFIELD

Cornerback // Utah // Los Angeles, Calif.

Ht./Wt.: 5-10/178

NFL Exp.: 3rd (3rd Rams) GP/GS, (Playoffs): 21/0, (0/0)

Birth Date: 12/13/1994 Acquired: UDFA-2017

TRANSACTIONS: Placed on injured reserve (12/11/18)...signed to Rams active roster (9/26/18)...terminated from practice squad (9/26/18)...signed to Rams practice squad (9/2/18)...signed futures contract with the Rams (1/8/18)...signed to Rams practice squad (12/12/17)...released (12/9/17)...signed with the Los Angeles Rams as an undrafted free agent (5/15/17).

PRO: Third-year pro, joined the team as an undrafted free agent following a tryout with the team following the 2017 NFL Draft... played in 21 career games, primarily in defensive sub-packages and on special teams.

2018 SEASON: Played 10 games before suffering a season-ending injury...primarily contributed on special teams...vs. Minnesota (9/27): Saw action on special teams...at Seattle (10/7): Saw action on special teams...at Denver (10/14): Saw action on special teams...at San Francisco (10/21): Saw action on defense and special teams...recorded one special teams tackle...vs. Green Bay (10/28): Saw significant action on special teams...vs. Seattle (11/11): Saw action on special teams...vs. Kansas City (11/19): Saw action on special teams...at Detroit (12/2): Saw significant action on special teams...at Chicago (12/9): Saw action on special teams prior to exiting the game in the third quarter due to injury.

2017 SEASON: vs. Indianapolis (9/10): Saw action at cornerback and picked up one solo tackle...vs. Washington (9/17): Saw action at cornerback and special teams...vs. San Francisco (9/21): Saw action at cornerback and special teams...at Dallas (10/1): Declared inactive...vs. Seattle (10/8): Saw action on special teams...at Jacksonville (10/15): Saw action on special teams and one defensive play...vs. Arizona (10/22): Saw action at cornerback and special teams...at New York Giants (11/5): Saw action at cornerback and special teams...vs. Houston (11/12): Saw action at cornerback and special teams...vs. Houston (11/12):

(11/19): Saw action at cornerback and on special teams...saw extended action at corner for an injured Kavon Webster...recorded two solo tackles on defense...vs. New Orleans (11/26): Saw action at cornerback...at Arizona (12/3): Saw action on special teams.

COLLEGE: Three-year starting cornerback...played receiver as a freshman and the first game of his sophomore season before moving to corner...tallied two interception returns for touchdowns in collegiate career...As a senior in 2016, played in the last nine regular-season games with six starts...missed the first three games with an injury...finished the season with 30 tackles, an interception and four pass breakups...in 2015, played in the last 12 games with 11 starts...finished tied for third in the Pac-12 in interceptions (four) and interceptions per game (0.33)...six passes defended...33 total tackles, including 1.5 TFL...registered a 46-yard interception return for a touchdown and five tackles against BYU in the Las Vegas Bowl...as a sophomore in 2014, moved to cornerback after the first game of the season and immediately became a starter...played in all 13 games, with 10 starts...finished the season with 38 tackles including 1.5 tackles for loss with an interception and nine pass breakups...snared an interception and returned it 20 yards for a touchdown that clinched a Utah win at Colorado...as a true freshman in 2013, played in 11 games, seeing time at receiver and on special teams...recorded four catches for 84 yards...added seven kick returns for 116 yards, all of which came against Washington State (long of 24 yards)... contributed seven tackles on special teams...lettered as a true

PERSONAL: Son of De'Wayne Coleman and Meka Stokes... sociology major at Utah...Los Angeles Times and The Wave allarea...Los Angeles City Section Defensive Player of the Year...had eight interceptions his senior season while playing wide receiver and cornerback at Crenshaw High...named a team captain.

DOMINIQUE HATFIELD NFL STATISTICS



RF	GII	IΔR	SEA	SON

			Tackle	es					Inter	ception	S		Fur	nbles	
Year	Team	G/S	Total	Solo	Asst.	Sacks	Yards	Int.	Yards	Long	TD	PD	FF	FR	Yards
2017	Los Angeles Rams	11/0	3	3	0	0.0	0.0	0	0	0	0	0	0	0	0
2018	Los Angeles Rams	10/0	0	0	0	0.0	0.0	0	0	0	0	0	0	0	0
Totals	•	21/0	3	3	0	0.0	0.0	0	0	0	0	0	0	0	0

Additional Career Statistics: Special Teams Tackles: Rams: 2018 (1)

DOMINIQUE HATFIELD GAME-BY-GAME



2018 Los /	2018 Los Angeles Rams														
Game	W/L	P/S	Т	S	Α	Sk	Yds	Int	Yds	Lg	TD	PD	FF	FR	Yds
at Oak 9/10									Squa						
Ari 9/16									: Squa						
LAC 9/23									Squa	ad					
Min 9/27	W	1/0	0	0	0	0.0	0.0	0	0	0	0	0	0	0	0
at Sea 10/7	W	1/0	0	0	0	0.0	0.0	0	0	0	0	0	0	0	0
at Den 10/14	W	1/0	0	0	0	0.0	0.0	0	0	0	0	0	0	0	0
at SF 10/21	W	1/0	0	0	0	0.0	0.0	0	0	0	0	0	0	0	0
GB 10/28	W	1/0	0	0	0	0.0	0.0	0	0	0	0	0	0	0	0
at NO 11/4	L	1/0	0	0	0	0.0	0.0	0	0	0	0	0	0	0	0
Sea 11/11	W	1/0	0	0	0	0.0	0.0	0	0	0	0	0	0	0	0
KC 11/19	W	1/0	0	0	0	0.0	0.0	0	0	0	0	0	0	0	0
at Det 12/2	W	1/0	0	0	0	0.0	0.0	0	0	0	0	0	0	0	0
at Chi 12/9	L	1/0	0	0	0	0.0	0.0.	0	0	0	0	0	0	0	0
Phi 12/16															
at Ari 12/23															
SF 12/30															
Totals	8-2	10/0	0	0	0	0.0	0.0	0	0	0	0	0	0	0	0

2017 Los /	Ange	les F	Ram	ıs											
Game	W/L	P/S	Т	S	Α	Sk	Yds	Int	Yds	Lg	TD	PD	FF	FR	Yds
Ind 9/10	W	1/0	1	1	0	0.0	0.0	0	0	Õ	0	0	0	0	0
Was 9/17	L	1/0	0	0	0	0.0	0.0	0	0	0	0	0	0	0	0
at SF 9/21	W	1/0	0	0	0	0.0	0.0	0	0	0	0	0	0	0	0
at Dal 10/1	W	1/0				- 1	nactive	Э							
Sea 10/8	L	1/0	0	0	0	0.0	0.0	0	0	0	0	0	0	0	0
at Jax 10/15	W	1/0	0	0	0	0.0	0.0	0	0	0	0	0	0	0	0
Ari 10/22	W	1/0	0	0	0	0.0	0.0	0	0	0	0	0	0	0	0
at NYG 11/5	W	1/0	0		0	0.0	0.0	0	0	0	0	0	0	0	0
Hou 11/12	W	1/0	0	0	0	0.0	0.0	0	0	0	0	0	0	0	0
at Min 11/19	L	1/0	2	2	0	0.0	0.0	0	0	0	0	0	0	0	0
NO 11/26	W	1/0	0	0	0	0.0	0.0	0	0	0	0	0	0	0	0
at Ari 12/3	W	1/0	0	0	0	0.0	0.0	0	0	0	0	0	0	0	0
Phi 12/10	L	1/0				Pr	actice	Squa	ad						
at Sea 12/17	W	1/1				Pr	actice	Squa	ad						
at Ten 12/24	W	1/1					actice								
SF 12/31	L					Pr	actice	Squa	ad						
Totals	11-5	11/0	3	3	0	0.0	0.0	Ó	0	0	0	0	0	0	0



TRANSACTIONS: Selected by the Rams in the second round (57th overall) of the 2015 NFL Draft (5/1/15).

PRO: Fifth-year pro...has started in all 59 career regular season games and four playoff contests in which he saw action at tackle.

2018 SEASON: Started all 16 regular season games and three postseason contests at right tackle, including Super Bowl LIII... was a part of an offensive line that helped the Rams compile the second-most scrimmage yards in the NFL and the second-most single season scrimmage yards in franchise history (6,961)...at Oakland (9/10): Started at right tackle...helped pave the way for RB Todd Gurley II to rush for 108 yards...vs. Chargers (9/23): Started at right tackle...part of an offensive unit that totaled 521 yards...played all 77 offensive snaps...vs. Minnesota (9/27): Started at right tackle...part of a unit that posted 556 total yards... protected QB Jared Goff on his way to a career performance with 465 passing yards, five touchdowns and a perfect 158.3 passer rating...at Denver (10/14): Started at right tackle...played all 74 offensive snaps...part of an offensive line that helped RB Todd Gurley II rush for two touchdowns and a career-high 208 yards... at San Francisco (10/21): Started at right tackle...helped pave the way for RB Todd Gurley II to notch his third three-touchdown performance in the first seven games of the season...became only the 24th offensive lineman in franchise history to reach 50 starts with the team...at New Orleans (11/4): Started at right tackle... part of an offensive unit that posted 483 yards of offense and did not allow a sack of QB Jared Goff...vs. Seattle (11/11): Started at right tackle...helped block for RB Todd Gurley II to rush for 120 yards and 7.5 yards per carry...played all 65 offensive snaps...vs. Kansas City (11/19): Started at right tackle...part of an offensive unit that totaled 455 yards...recorded one miscellaneous tackle... played all 80 offensive snaps...at Detroit (12/2): Started at right tackle...helped pave the way for RB Todd Gurley II to total 165 yards and two rushing touchdowns on 26 touches...played all 69 offensive snaps...at Arizona (12/23): Started at right tackle... part of an offensive unit that rushed for 269 yards...played all 68 offensive snaps...vs. San Francisco (12/30): Started at right tackle...helped provide QB Jared Goff the time to throw for four touchdowns...played all 73 offensive snaps...Divisional Round vs. Dallas (1/12/19): Started at right tackle...played all 79 offensive snaps...helped block for RBs Todd Gurley II and C.J. Anderson to become the first pair of rushers to record 100 rushing yards in a single postseason game in franchise history... Championship Round at New Orleans (1/20/19): Started at right tackle...played all 69 offensive snaps...Super Bowl LIII (2/3/19): Started at right tackle...played all 65 offensive snaps.

2017 SEASON: Started 15 games of the regular season and one postseason at right tackle...was a part of an offensive line that allowed QB Jared Goff to post the fourth-highest passer rating (100.5) in a single season in franchise history...**at Jacksonville (10/15):** Started at right tackle...was part of an offensive unit that allowed RB Todd Gurley II to rush for his third 100-plus yard game of the season...**vs. Houston (11/12):** Started at right tackle...was

a part of an offensive unit that gained 443 total net yards...vs. New Orleans (11/26): Started at right tackle...was apart of an offensive unit that allowed QB Jared Goff to throw for 354 yards, the second-highest single game output of his career...at Arizona (12/3): Started at right tackle...was part of an offensive unit that allowed QB Jared Goff to throw for 220 yards and eclipse the 3,000 yard mark this season...vs. Philadelphia (12/10): Started at right tackle...was part of an offensive unit that allowed RB Todd Gurley to eclipse the 1,000 yard rushing mark...at Seattle (12/17): Started at right tackle...was part of an offensive line that helped the offense rush for a season-high 244 yards and three rushing touchdowns...at Tennessee (12/24): Started at right tackle...was part of an offensive line that helped RB Todd Gurley II record a career high 158 receiving yards and two touchdowns...Wild Card vs. Atlanta (1/6/18): Started at right tackle...was a part of an offensive unit that allowed RB Todd Gurley II to post his seventh 100-plus yard game of the season.

2016 SEASON: Started 15 games at right tackle...at Tampa Bay (9/25): Started at right tackle, and contributed to two rushing touchdowns...at Detroit (10/16): Started at right tackle...helped block for the offense to put up three touchdowns...at New Orleans (11/27): Started at right tackle...allowed time for QB Jared Goff to throw three first half touchdowns.

2015 SEASON: Started 13 games, missed three due to injury.... earned PFWA All-Rookie honors...vs. Seattle (9/13): Started at right tackle in his NFL debut...helped block for the offense to produce 297 receiving yards...at Arizona (10/4): Helped block for QB Nick Foles to throw three touchdowns...vs. Cleveland (10/25): Helped block for RB Todd Gurley II to rush for 120-plus yards for the third consecutive week...vs. San Francisco (11/1): Part of an offensive line that did not allow a sack on QB Nick Foles...vs. Detroit (12/13): Opened up running lanes for RB Todd Gurley II to rush for 140 yards and two touchdowns...vs. Tampa Bay (12/17): Helped block for 319 net yards and three touchdowns.

COLLEGE: Played four years at Wisconsin...earned first-team All-America (AFCA), second-team All-America (FWAA, Sporting News, USA Today), first team All-Big Ten (consensus), and Big Ten Sportsmanship Award following 2014 senior season... matched school record with 54 career games played...started 42 games in his career, including 41 straight at right tackle over his final three seasons...anchored an offensive line that led the way for two of the three best single season rushing performances in school history at 283.8 yards per game in 2013 and a school-record 320.1 yards per game in 2014...Badgers also set a school record for total offense at 480.8 yards per game in 2013...blocked for three 1,000-yard rushers in Montee Ball, Melvin Gordon and James White, three of the top five rushers in school history... Badgers went 39-16 in his career, matching the second-highest win total by a UW senior class...earned Second-team All-Big Ten (coaches), All-Big Ten honorable mention (media) in 2013... redshirted in 2010.

PERSONAL: Name pronounced "HAY-vin-stine"...ranked by ESPN/Scouts Inc. as the No. 33 offensive tackle in the country, by Scout as No. 42 and by Rivals as No. 43...top offensive tackle in Maryland (ESPN/Scouts Inc.) and ranked as 17th-best player in Maryland by Rivals...as a senior, named first-team all-state and all-area...served as team captain as a senior...as a junior, named first-team all-state, all-metro and all-area...as a sophomore, named second-team all area...won letters in football and basketball...named to honor roll all four years and was member of National Honor Society as a senior.

Havenstein's Career Games/Starts:

Year	Teams	GP/GS
2018	Los Angeles Rams	16/16
	Postseason	3/3
2017	Los Angeles Rams	15/15
	Postseason	1/1
2016	Los Angeles Rams	15/15
<u>2015</u>	St. Louis Rams	13/13
Totals		59/59
	Postseason	4/4



TRANSACTIONS: Signed a two-year contract extension with the Rams (9/11/17)...re-signed with the Rams (12/5/14)...signed with the Rams as an undrafted rookie free agent (4/30/12).



Hekker earned All-Pro

PRO: Eighth-year pro earned All-Pro honors in six-consecutive seasons (2013-18)... earned four Pro Bowl honors in 2014, 2016, 2017 and 2018...tallied the most punts in Rams franchise history with 542 career punts...set an NFL record in 2016 with the most punts downed inside the 20-yard line (50)...in 2014, finished second in the league with 33 punts downed inside the 20...earned his first Pro Bowl appearance for his 2013 performance...became the first Rams punter since 1985 (Dale Hatcher) to be named to the Pro Bowl...recorded the honors in 2013 (1st team), be named to the Pro Bowl...recorded the 2014 (2nd team), 2015 highest single-season net average (44.2) (1st team), 2016 (1st in NFL history...converted one career field team), 2017 (1st team) goal and PAT attempt (9/16/18).

and 2018 (2nd team) 2018 SEASON: Punted 43 times for 1,992 yards with a 46.3-yard average...tallied two touchbacks and placed 21 punts inside the 20-yard line...finished fourth in the NFL in punts pinned inside 20 percentage (48.84) despite a careerlow 43 punt attempts...named an Associated Press Second Team All-Pro selection...at Oakland (9/10): Punted two times for 117 yards...a 58.5 average and 53.5 net average...placed both punts inside the 20-yard line...his longest punt was 62 yards...vs. Arizona (9/16): Punted two times for 102 yards...a 51.0 average and 41.0 net average...placed one punt inside the 20-yard line... longest punt was 60 yards...converted a 20-yard field goal and one PAT attempt in place of injured K Greg Zuerlein...both career firsts...vs. Minnesota (9/27): Played in his 100th career game... punted two times for 71 yards...a 35.5 net average...at Denver (10/14): Punted three times for 120 yards...a 40.0 net average... placed all three punts inside the 20-yard line...longest punt was 52 yards...vs. Green Bay (10/28): Punted a season-high seven times for 316 yards...a 45.1 average and a 43.3 net average... pinned three punts inside the 20-yard line including a game-high 52-yarder at the Green Bay 1-yard line to set up a Rams safety on the following play...connected with CB Sam Shields on a 12-yard completion in punt formation to convert on fourth-andthree in the second quarter...has at least one pass completion in six of his first seven professional seasons including the last five consecutive seasons...vs. Seattle (11/11): Punted two times for 89 yards...a 44.5 average and 40.0 net average....his longest punt was 55 yards...pinned one punt inside the 20-yard line...vs. Kansas City (11/19): Punted four times for 222 yards...a 55.0 average and 50.0 net average...recorded his longest punt of the season with a 68-yarder late in the fourth quarter...pinned three punts inside the 20-yard line...at Chicago (12/9): Punted three times for 146 yards...a 48.7 average and 41.3 net average... pinned one punt inside the 20-yard line...his longest punt was 62 yards...became the first punter in franchise history to record at least 25,000 yards punting...completed a seven-yard pass to TE Gerald Everett in punt formation to successfully convert on fourth-and-seven in the second quarter...added one special teams tackle...Divisional Round vs. Dallas (1/12/19): Punted one time for 29 yards...a 29.0 gross and net average...Championship



Round at New Orleans (1/20/19): Punted four times for 183 yards...a 45.8 gross and net average...pinned one punt inside the 20-yard line...his longest punt was 50 yards...passed Bob Waterfield (five) for third-most punts pinned inside the 20-yard line in the franchise's postseason history...connected with CB Sam Shields on a 12-yard pass in punt formation to convert a fourth-and-five for his first career postseason pass attempt and completion...Super Bowl LIII (2/3/19): Punted nine times for 417 yards...a 46.3 average and a 46.1 net average...pinned five punts inside the 20-yard line...tied Bob Waterfield (nine) for the secondmost punts in a postseason game in franchise history...passed John Baker (six) for the second-most punts pinned inside the 20-yard line in Rams postseason history...his longest punt was 65 yards which set a new Super Bowl record.

2017 SEASON: Punted 65 times for 3,113 yards a 47.9-yard average...tallied four touchbacks and placed 30 punts inside the 20-yard line...**vs. Washington (9/17):** Punted four times for 182 yards for a 45.5-yard average and 42.3-yard net average...placed one punt inside the 20-yard line... completed a pass to rookie WR Josh Reynolds for 28 yards on fourth down...at Jacksonville (10/15): Punted seven times for 322 yards...a 46.0-yard average and 43.1-yard net average...placed four punts inside the 20-yard line and had a long of 67 yards...**vs. Arizona (10/22):** Punted two times for 119 yards...a 59.5 average and 55.0 net average... had a long of 65 yards...placed two punts inside the 20-yard line... vs. Houston (11/12): Punted four times for 205 yards...a 51.3yard average and 42-yard net average...completed a pass to WR Pharoh Cooper for six yards on fourth down...vs. Philadelphia (12/10): Punted five times for 282 yards...a 56.4 average and 50.2 net average...placed three punts inside the 20 yard line...had a long of 64 yards...vs. San Francisco (12/31): Punted seven times for 341 yards...a 48.7 average and 44.1 net average...placed two punts inside the 20-yard line...Wild Card vs. Atlanta (1/6/18): Punted five times for 218 yards for a 43.6-yard average and 42.8yard net average...had a long of 66 yards, a new postseason franchise record.

2016 SEASON: Set new career-highs in punt yardage (4,680), punts inside the 20-yard line (51), net yardage (4,508), and net punt average (46.0), all leading the NFL...booted a career-long 78-yard punt, which tied for the longest punt of the season... allowed only one touchback the entire year...voted team captain by peers...at San Francisco (9/13): Tallied 431 yards on 10 punts, while averaging 43.1 yards a punt...netted a punt total of

42.0 per kick, downing four of them inside 20-yard line... Seattle (9/18): vs. Totaled 237 yards on

Most Punts Downed Inside 20-Yard Line in NFL History (Single-Season) 1. Johnny Hekker/Rams: 50 (2016) 2. Dave Zastudil/Cardinals: 46 (2012) 3. Dustin Colquitt/Chiefs:

six punts, all downed inside the opponent's 20-yard line, for a 39.5-yard average and net average...at Tampa Bay (9/25): Punted five times for 256 yards, averaging 51.2 yards per punt... his longest was a 64-yard boot...at Arizona (10/2): Recorded six punts without any touchbacks, continuing his streak of zero touchbacks this season...Hekker leads the NFL in most punts inside the 20-yard line, with 15...vs. Buffalo (10/9): Punted two times for 109 yards, averaging 54.5 yards a punt, and had a net average of 55.5 yards...still has not allowed a touchback this season...vs. New York Giants (10/23): Booted seven punts (six inside the 20-yard line) for 320 yards, averaging 45.7 per kick... has 40 consecutive punts without a touchback, the longest current streak in the NFL...vs. Carolina (11/6): Recorded a then careerlong punt of 75 yards which was the third-longest punt in the NFL this season...punted five times for 243 yards for an average of 48.6-yards per kick...tallied his first touchback of the season and placed two punts inside the 20-yard line...at New York Jets (11/13): Punted seven times for 362 yards, averaged 51.7 yards a kick...recorded the fourth longest punt in franchise history with a career-long 78-yard punt...the third longest punt in franchise history is 80 yards, which is shared by P Donnie Jones and Parker Hall...vs. Miami (11/20): Booted eight punts (five inside the 20-yard line) for 364 yards...averaged 45.5 yards a kick... only allowed one return for one yard...placed five punts inside the 20-yard line...at New England (12/4): Booted eight punts (five inside the 20-yard line), averaging 53.8 yards a kick...recorded a net average of 52.9 yards...his longest came on a 76 yard kick... vs. Atlanta (12/11): Booted seven punts for 340 yards, averaging 48.6 yards a kick...placed six punts inside the 20-yard line giving him 46 for the year, tying Dave Zastudil (2012) for the NFL record...at Seattle (12/15): Punted four times for 216 yards, with a 54-yard average and a 50-yard net average...registered a long 66-yard punt...vs. San Francisco (12/26): Punted eight times for 368 yards, averaging 46 yards a kick...set the NFL single-season record for most punts downed inside the 20-yard line (50)...vs. Arizona (1/1): Booted seven punts for 337 yards, giving him a new career-high in single season punts (98)....averaged 48.1 vards a kick and a net average of 44.4 yards...kicked his third punt of the season over 70 yards (73).

2015 SEASON: Punted 96 times for 4,601 yards a 47.9-yard average...tallied six touchbacks and placed a career-high 41 punts inside the 20-yard line...led the NFL rankings in net punting average (43.7) and punts downs inside the opponents' 20-yard line...at Washington (9/20): Punted eight times for 381 yards, a 47.6-yard average and 46.1-yard net...tallied a long of 53 yards and placed four punts inside the 20-yard line...at Arizona (10/4): Punted seven times for 348 yards, a 49.7-yard average and 45.1-yard net....had a long punt of 57 yards...at Green Bay (10/11): Completed a 20-yard pass to S Cody Davis on a fake punt conversion...marked his second-longest pass completion of his career...punted four times for 181 yards...placed one punt inside the 20-yard line and had a long of 51 yards...vs. Cleveland (10/25): Punted five times for 244 yards for a 48.0-yard average and 48.0-yard net...placed three punts inside the 20-yard line and had a long of 56 yards...vs. San Francisco (11/1): Tallied a long punt of 60 yards, his longest of the season...finished with eight punts for 436 yards, a 54.5-yard average and 49.8-yard net, and placed three punts inside the 20-yard line...vs. Chicago (11/15): Punted six times for 296 yards, a 49.3-yard average, 47.8-yard net and placed three punts inside the 20-yard line...tallied a long punt of 60 yards...vs. Arizona (12/6): Punted eight times for 436 yards, a 54.5-yard average and 48.3-yard net average...placed five punts inside the 20-yard line and had a long of 68 yards...also handled kickoff duties in addition to punting and tallied two kickoffs...vs. **Detroit (12/13):** Punted six times for 284 yards for a 47.3-yard average and 45.5-yard net average...placed four punts inside the 20-yard line and had a long of 61 yards...vs. Tampa Bay (12/17): Punted five times for 220 yards, a 44-yard average and 44-yard net average...placed three punts inside the 20-yard line.

2014 SEASON: Finished the season with a 46.5-yard gross average for eighth in the league and registered the fourth best single-season total in Rams history...vs. Seattle (10/19): Connected with RB Benny Cunningham on an 18-yard pass in punt formation to convert a fourth-and-3 on the St. Louis 18-yard line with 2:55 left to play...marked his fifth career pass, first of the season...punted three times for 153 yards, a 44.7-yard average... at Kansas City (10/26): Punted six times for 324 yards, a 54.0-yard average...tallied a long of 60 yards...at Arizona (11/9): Punted seven times for 305 yards, a 43.6-yard average...at

San Diego (11/23): Connected with WR Stedman Bailey on an 19-yard pass in punt formation to convert a fourth-and-4...marked his sixth career pass, second of the season...punted four times for 178 yards, a 44.5-yard average...tallied a long of 57 yards... vs. Oakland (11/30): Punted six times for 275 yards, a 45.8-yard average...tallied a long of 60 yards...at Washington (12/7): Connected with TE Cory Harkey for a two-point conversion... punted four times for 174 yards, a 43.5-yard average...tallied a long of 61 yards.

2013 SEASON: Earned Pro Bowl and First-Team All-Pro honors after recording the highest single-season net average (44.2) in NFL history...finished with a 46.3-yard gross average for 10th in the league and was the fourth best single-season total in Rams history...opponents averaged just 2.6 yards per return, the best total in the NFL in 2013...also added two special teams tackles... vs. Arizona (9/8): Punted three times for 147 yards...placed one inside the 20-yard line and had one touchback...only one punt was returned and it went for a 1-yard gain...vs. San Francisco (9/26): Notched a career-high 11 punts for 490 yards...averaged 44.5 yards per punt and registered a long of 60 yards...placed six punts inside the 20-yard line and one touchback...vs. Jacksonville (10/6): Punted seven times for 286 yards, a 40.9-yard average and 40.1-yard net...placed two punts inside the 20-yard line and tallied a long of 56 yards...at Houston (10/13): Punted three times for 135 yards...placed one punt inside the 20-yard line...at Carolina (10/20): Punted four times for 159 yards...vs. Tennessee (11/3): Punted five times for 242 yards for a 48.4-yard average and 46.8yard net average...he placed one punt inside the 20-yard line and had a long of 57 yards...at Indianapolis (11/10): Punted five times for 242 yards, including a long of 61 yards...averaged 48.4 yards per punt, a 43.4 net average...vs. Chicago (11/24): Punted two times for 97 yards...his 43.7 net average leads the NFL...at San Francisco (12/1): Punted five times for 244 yards, including a long of 54 yards...registered an average of 48.8 yards, a 47.8 yard net...continues to lead the NFL in net average (44.0)... at Arizona (12/8): Punted five times for 257 yards, a 51.4 yard average and 42.8-yard net average...tallied two touchbacks and a long of 64 yards...vs. New Orleans (12/15): Punted four times for 167 yards, a 41.8-yard average and 41.8-yard net average... registered a long of 52 yards and placed two punts inside the 20-yard line...continues to lead the NFL in net punting average (43.8)...added one special teams tackle...at **Seattle** (12/29): Punted seven times for 337 yards, a 48.1 average and 48.4 yard net average...vs. Tampa Bay (12/22): Punted two times for 88 yards for a 44-yard average and 44-yard net average.

2012 SEASON: Finished his first NFL campaign with a 45.8-yard gross average and a net average of 39.9 yards per attempt... both of those numbers are the fourth best for a season in Rams history...at Detroit (9/9): Punted five times for 241 yards, a 48.2yard average and 37.6-yard net...placed one punt inside the 20-yard line and recorded a long of 57 yards...vs. Washington (9/16): Punted three times for 163 yards, a 54.3-yard average and 48.7-yard net, placed one inside the 20-yard line and had a long of 66 yards...at Chicago (9/23): Punted six times for 279 yards, a 46.5-yard average and a long of 56 yards...ranked third in the NFC in punting average with a 48.8 average in three games...vs. Seattle (9/30): Threw a two-yard touchdown pass to WR Danny Amendola on a fake field goal play...no Rams punter has thrown a touchdown pass since the merger...punted four times for 156 yards, a 39-yard average and 38.8-yard net...placed one inside the 20...**vs. Arizona (10/4):** Punted a season-high seven times for 398 yards, including a season-long of 68 yards...averaged 56.9 yards per punt, setting a franchise single-game record... placed three punts inside the 20-yard line...also made one special teams tackle...at Miami (10/14): Punted three times for 135 yards with a long of 56 yards...averaged 45 yards per punt with a 38.3 net...placed two inside the 20-yard line...at San Francisco (11/11): Threw a 21-yard completion to S Rodney McLeod on fourth-and-four from the St. Louis 10-yard line with :49 left in the half on a fake punt...marked his second pass completion this season and McCleod's first career reception...on a second fake punt, completed a 19-yard pass to TE Lance Kendricks...the play pushed his passing totals to two-for-two for 40 yards on the day, and also marks his third completion this season... punted four times for 147 yards for a 36.8-yard average, 31-yard net and placed one inside the 20-yard line...vs. New York Jets (11/18): Punted five times for 251 yards, a 50.2-yard average, 44.4-yard net...placed one inside the 20-yard line and had a long of 57 yards...at Arizona (11/25): Punted six times for 260 yards, a 43.3yard average and 33.5-yard net...tallied a long of 48 yards and placed one inside the 20-yard line...vs. San Francisco (12/2): Punted a season-high nine times for 388 yards for a 43.1-yard average and 42.4-yard net...tallied a long of 63 yards and placed three punts inside the 20-yard line...at Buffalo (12/9): Punted eight times for 302 yards, a 37.8-yard average and 32.3-yard net...placed two punts inside the 20-yard line and tallied a long of 50 yards...at Tampa Bay (12/23): Punted seven times for 335 yards, a 47.9-yard average and 46.9-yard net. Hekker placed two punts inside the 20-yard line and tallied a long of 57 yards...at Seattle (12/30): Punted five times for 243 yards and finished with a net average of 40.2 yards and a gross average of 48.6 yards.

COLLEGE: Four-year starter, finished his career as one of Oregon State's most prolific punters in history...the third-best

career punt yardage average at OSU at 41.3 yards per punt... set the single-game school record with a 52.5-yard average (6-315) at Utah in 2011...earned College Football Performance Award Punter of the Week...semi-finalist for the Ray Guy Award in 2009...52 career punts of 50+ yards, including 17 as a senior

in 2011 when he had six different games with at least one punt of 60+ yards...earned Pac-12 Conference honorable mention...87 career punts downed inside the 20-yard line ...named the Sun Bowl Special Teams MVP in 2008 after averaging 45 yards on 10 punts...also the holder on placekicks for three years...two-time Pac-10 All-Academic selection.

PERSONAL: Has a degree in general science...serves as the Rams' Ambassador for "Fuel Up To Play 60," the joint NFL-National Dairy Council Health and Wellness program for students...served as the state ambassador for Special Olympics in Illinois and Missouri...also on the board for Team Activities for Special Kids (TASK), a year-round instructional sports program that provides athletic and social opportunities to kids with special needs...serves as a Waterboys Ambassador, which supports providing clean, accessible drinking water to rural communities in East Africa...married to Makayla, they have one son, Jett.

JOHNNY HEKKER NFL STATISTICS



	REGULAR SEASON											
			Punting			Орр	Ret.	Net				
Year	Team	Games	No.	Yards	Avg.	Ret.	Yards	Yards	TB	120	Long B	lock
2012	St. Louis Rams	16	82	3,756	45.8	41	402	3,274	4	22	68	0
2013	St. Louis Rams	16	78	3,609	46.3	30	79	3,450	4	19	64	0
2014	St. Louis Rams	16	80	3,721	46.5	28	192	3,429	5	33	61	1
2015	St. Louis Rams	16	96	4,601	47.9	40	289	4,192	6	41	68	0
2016	Los Angeles Rams	16	98	4,680	47.8	35	152	4,508	1	51	78	0
2017	Los Angeles Rams	16	65	3,113	47.9	25	152	2,881	4	30	70	0
2018	Los Angeles Rams	16	43	1,992	46.3	12	104	1,848	2	21	68	0
Totals	·	112	542	25,472	47.0	211	1,370	23,582	26	217	78	1
				_								

					Passing						
Year	Team	Att.	Comp.	Pct.	Yards	Yards/Att.	TD	Int.	Long	Sack-Yards	Rating
2012	St. Louis Rams	3	3	100.0	42	14.0	1	0	21	0-0	158.3
2013	St. Louis Rams	1	0	0.0	0	0.0	0	0	0	0-0	39.6
2014	St. Louis Rams	2	2	100.0	37	18.5	0	0	19	0-0	118.8
2015	St. Louis Rams	4	1	25.0	20	5.0	0	0	20	0-0	47.9
2016	Los Angeles Rams	2	1	50.0	4	2.0	0	0	4	0-0	56.3
2017	Los Angeles Rams	3	2	66.7	34	11.3	0	0	28	0-0	104.9
2018	Los Angeles Rams	4	2	50.0	19	4.8	0	0	12	0-0	63.5
Totals	3	19	11	57.9	156	8.2	1	0	28	0-0	102.1

				POS	TSEASO	V						
		_	Punting			Opp	Ret.	Net				
Year	Team	Games	No.	Yards	Avg.	Ret.	Yards	Yards	TB	120	Long B	lock
2017	Los Angeles Rams	1	5	218	43.6	1	4	214	0	5	66	0
2018	Los Angeles Rams	3	14	629	44.9	2	2	627	0	6	65	0
Totals	•	4	19	847	44.6	3	6	841	0	11	66	

					Passing						
Year	Team	Att.	Comp.	Pct.	Yards	Yards/Att.	TD	Int.	Long	Sack-Yards	Rating
2018	Los Angeles Rams	1	1 .	100.0	12	12.0	0	0	12	0-0	<u> 116.7</u>
Totals	o .	1	1	100.0	12	12.0	0	0	12	0-0	116.7

Additional Career Statistics: Threw one touchdown pass to WR Danny Amendola vs. Seattle (9/30/12), Connected with TE Cory Harkey for a two-point conversion...connected with RB Benny Cunningham on an 18-yard pass in punt formation to convert a fourth-and-3 on the St. Louis 18-yard line (10/19/14)...connected with WR Stedman Bailey on an 19-yard pass in punt formation to convert a fourth-and-4 (11/23/14)... connected with S Cody Davis for 20-yard reception to convert a fourth-and-2 at Green Bay (10/11/15)...connected with RB Chase Reynolds for a four-yard reception to convert a fourth-and-one vs. Arizona (1/1/17)...converted a 20-yard feel (1/1/14) and one PAT attempt vs. Arizona (9/16/18)... connected with CB Sam Shields on a 12-yard pass in punt formation to covert a fourth-and-3 (10/28/18)...recorded one rushing attempt for three yards on a fake field goal attempt at New Orleans (11/4/18)...connected with TE Gerald Everett on a 7-yard pass in punt formation to convert a fourth-and-7 at Chicago (12/9/18)...connected with CB Sam Shields on a 12-yard pass in punt formation to convert a fourth-and-5 for his first career postseason pass attempt and completion (1/20/19).

Special Teams Tackles: 2012 (1), 2013 (1), 2015 (1), 2017 (1), 2018 (1).

Regular Season Single Game Highs:

Punts – 11, vs. San Francisco (9/26/13)

Long – 78, at New York Jets (11/13/16)

Yards – 490, vs. San Francisco (9/26/13)

Postseason Single Game Highs:

Punts – 9, vs. New England (2/3/19, Super Bowl LIII) Long – 66, vs. Atlanta (1/6/18, NFC Wild Card) Yards – 417, vs. New England (2/3/19, Super Bowl LIII)

JOHNNY HEKKER GAME-BY-GAME



2018 Los	Ange	les	Rams		•	•	N1.4	N1.4				
Game	W/L	No	Yds	Avg	Opp Ret	Opp Yds	Net Yds	Net Avg	тв	120	Lg	Blk
at Oak 9/10	W	2	117	58.5	1	10	107	53.3	0	2	6Ž	0
Ari 9/16	W	2	102	51.0	0	0	82	41.0	1	1	60	0
LAC 9/23	W	1	49	49.0	1	11	38	38.0	0	0	49	0
Min 9/27	W	2	71	35.5	0	0	71	35.5	0	0	39	0
at Sea 10/7	W	1	38	38.0	1	-3	41	41.0	0	1	38	0
at Den10/14	W	3	120	40.0	0	0	120	40.0	0	3	52	0
at SF 10/21	W	4	122	30.5	1	6	116	29.0	0	1	50	0
GB 10/28	W	7	316	45.1	1	13	303	43.3	0	3	52	0
at NO 11/4	L	1	47	47.0	0	0	47	47.0	0	0	47	0
Sea 11/11	W	2	89	44.5	1	9	80	40.0	0	1	55	0
KC 11/19	W	4	222	55.5	3	22	200	50.0	0	3	68	0
at Det 12/2	W	3	151	50.3	0	0	131	43.7	1	1	55	0
at Chi 12/9	L	3	146	48.7	1	22	124	41.3	0	1	62	0
Phi 12/16	L	3	169	56.3	1	13	156	52.0	0	0	65	0
at Ari 12/23	W	2	103	51.5	1	1	102	51.0	0	2	59	0
SF 12/30	W	3	130	43.3	0	0	130	43.3	0	2	48	Ō
Totals	13-3	43	1,992	46.3	12	104	1,848	43.0	2	21	68	0

2018 Postseason

Game W/L	No	Yds	Avg	Ret	Yds	Yds	Avg	ТВ	120	Lg	Blk
Dal 1/12/19 * W	1	29	29.0	0	0	29	29.0	0	0	29	0
at NO 1/20/19 ^W	4	183	45.8	0	0	183	45.8	0	1	50	0
NE 2/3/19 * L	9	417	46.3	2	2	415	46.1	0	5	65	0
Totals 2-1	14	629	44.9	2	2	627	44.8	0	6	65	0

^{*} Denotes NFC Divisional Playoff Game, ^ Denotes NFC Championship Game, ! Denotes Super Bowl LIII

2016 Los Angeles Rams

					Opp	Opp	net	net				
Game	W/L	No	Yds	Avg	Ret	Yds	Yds	Avg	TB	120	Lg	Blk
at SF 9/12	L	10	431	43.1	2	11	420	42.0	0	4	54	0
Sea 9/18	W	6	237	39.5	0	0	237	39.5	0	6	52	0
at TB 9/25	W	5	256	51.2	2	26	230	46.0	0	2	64	0
at Ari 10/2	W	6	277	46.2	3	23	254	42.3	0	3	55	0
Buf 10/9	L	2	109	54.5	2	-2	111	55.5	0	1	57	0
at Det 10/16	L	2	94	47.0	1	4	90	45.0	0	0	54	0
NYG 10/23	L	7	320	45.7	4	11	309	44.1	0	6	58	0
Car 11/6	L	5	243	48.6	0	0	223	44.6	1	2	75	0
at NYJ 11/13	W	7	362	51.7	4	10	352	50.3	0	4	78	0
Mia 11/20	L	8	364	45.5	1	1	363	45.4	0	5	61	0
at NO 11/27	L	6	294	49.0	2	8	286	47.7	0	2	68	0
at NE 12/4	L	8	430	53.8	6	7	423	52.9	0	5	76	0
Atl 12/11	L	7	340	48.6	0	0	340	48.6	0	6	57	0
at Sea 12/15	L	4	216	54.0	2	16	200	50.0	0	0	66	0
SF 12/24	L	8	368	46.0	2	9	359	44.9	0	4	53	0
Ari 1/1/17	L	7	336	48.1	4	26	311	44.4	0	1	73	0
Totals	4-12	98	4,680	47.8	35	152	4,508	46.0	1	51	78	0

2014 St. Louis Rams

					Opp	Opp	net	net				
Game	W/L	No	Yds	Avg	Ret	Yds	Yds	Avg	TB	120	Lg	Blk
Min 9/7	L	6	279	46.5	1	6	273	45.5	0	2	57	0
at TB 9/14	W	2	98	49.0	1	0	98	49.0	0	1	53	0
Dal 9/21	L	1	24	24.0	0	0	24	24.0	0	1	24	0
Phi 10/5	L	4	166	41.5	1	23	143	28.6	0	2	56	1
SF 10/13	L	8	351	43.9	5	29	322	40.3	0	2	56	0
Sea 10/19	W	3	153	51.0	2	19	134	51.0	0	1	56	0
at KC 10/26	L	6	324	54.0	4	27	277	46.2	1	1	60	0
at SF 11/2	W	6	281	46.8	1	12	249	41.5	1	2	60	0
at Ari 11/9	L	7	305	43.6	1	8	277	39.6	1	2	57	0
Den 11/16	W	6	260	43.3	1	0	260	43.3	0	4	54	0
at SD 11/23	L	4	178	44.5	1	0	178	44.5	0	2	57	0
Oak 11/30	W	6	275	45.8	2	4	251	41.8	1	3	60	0
at Was 12/7	W	4	174	43.5	2	3	171	42.8	0	3	61	0
Ari 12/11	L	8	404	50.5	4	54	350	43.8	0	3	59	0
NYG 12/21	L	4	202	50.5	0	0	182	45.5	0	3	56	0
at Sea 12/28		5	247	49.4	2	7	240	48.0	1	_1_	55	0
Totals	6-10	80	3.721	46.5	28	192	3,429	42.3	5	33	61	1

2012 St. Louis Rams

					Opp	Opp	1401	1461				
Game	W/L	No	Yds	Avg	Ret	Yds	Yds	Avg	TB	120	Lg	Blk
at Det 9/9	L	5	241	48.2	5	53	188	37.6	0	1	57	0
Was 9/16	W	3	163	54.3	1	-3	146	48.7	1	1	66	0
at Chi 9/23	L	6	279	46.5	3	39	220	36.7	1	1	56	0
Sea 9/30	W	4	156	39.0	2	1	155	38.8	0	1	48	0
Ari 10/4	W	7	398	56.9	5	76	322	46.0	0	3	68	0
at Mia 10/14	L	3	135	45.0	0	0	115	38.3	1	2	56	0
GB 10/21	L	2	99	49.5	1	15	84	42.0	0	1	55	0
NE 10/28	L	4	195	48.8	3	16	179	44.8	0	1	50	0
at SF 11/11	Т	4	147	36.8	2	23	124	31.0	0	1	45	0
NYJ 11/18	- 1	5	251	50.2	3	29	222	44.4	0	1	57	0
at Ari 11/25	W	6	260	43.3	4	59	201	33.5	0	1	48	0
SF 12/2	W	9	388	43.1	2	6	382	42.4	0	3	63	0
at Buf 12/9	W	8	302	37.8	4	44	258	32.3	0	2	50	0
Min 12/16	L	4	164	41.0	1	15	149	37.3	0	1	55	0
at TB 12/23	W	7	335	47.9	3	7	328	46.9	0	2	57	0
at SEA 12/30	L	5	243	48.6	2	22	201	40.2	1	0	57	0
Totals	7-8-1	82	3756	45.8	41	402	3,274	39.9	4	22	68	0

2017 L	os Ang	eles	Rams
--------	--------	------	------

2017 2007	-iiige	.00	· (uiiio		Onn	Onn	Net	Net				
Game	W/L	No	Yds	Avg	Opp Ret	Opp Yds	Yds	Avg	ТВ	120	Lg	Blk
Ind 9/10	W	5	218	43.6	3	0	218	43.6	0	5	47	0
Was 9/17	L	4	182	45.5	2	13	169	42.3	0	1	55	0
at SF 9/21	W	2	113	56.5	2	9	104	52.0	0	0	64	0
at Dal 10/1	W	2	108	54.0	1	0	108	54.0	0	2	62	0
Sea 10/8	L	3	136	45.3	1	10	126	42.0	0	0	62	0
at Jax 10/15	W	7	322	46.0	1	0	302	43.1	1	4	67	0
Ari 10/22	W	2	119	59.5	1	9	110	55.0	0	2	65	0
at NYG 11/5	W	2	75	37.5	0	0	75	37.5	0	1	38	0
Hou 11/12	W	4	205	51.3	1	17	168	42.0	1	0	55	0
at Min 11/19	L	6	254	42.3	1	9	245	40.8	0	4	56	0
NO 11/26	W	3	138	46.0	0	0	138	46.0	0	3	50	0
at Ari 12/3	W	4	207	51.8	2	12	195	48.8	0	0	70	0
Phi 12/10	L	5	282	56.4	3	11	251	50.2	1	3	64	0
at Sea 12/17	W	5	213	42.6	2	18	195	39.0	0	2	49	0
at Ten 12/24	W	4	200	50.0	2	12	168	42.0	1	1	57	0
SF 12/31	L_	7	341	48.7	3	32	309	309	0	2	58	0
Totals	11-5	65	3.113	47.9	25	152	2.881	44.3	4	30	70	0

2017 Postseason

Game	W/L	No	Yds	Avg	Ret	Yds	Yds	Avg	ТВ	120	Lg	Blk
Atl 1/6/18 *	L	5	218	43.6	1	4	214	42.8	0	5	66	0
Totals	0-1	5	218	43.6	1	4	214	42.8	0	5	66	0

^{*} Denotes NFC Wild Card Game

2015 St. Louis Rams

					Opp	Opp	Net	Net				
Game	W/L	No	Yds	Avg	Ret	Yds	Yds	Avg	TB	120	Lg	Blk
Sea 9/13	W	3	142	47.3	2	63	79	26.3	0	0	55	0
at Was 9/20	L	8	381	47.6	5	12	381	46.1	0	4	52	0
Pit 9/27	L	4	170	42.5	0	0	150	37.5	1	2	50	0
at Ari 10/4	W	7	348	49.7	5	32	316	45.1	0	2	57	0
at GB 10/11	L	4	181	45.3	2	9	152	38.0	1	1	51	0
Cle 10/25	W	5	244	48.8	2	4	240	48.0	0	3	56	0
SF 11/1	W	8	436	54.4	5	38	398	49.8	0	4	60	0
at Min 11/8	L	8	372	46.5	4	40	332	41.5	0	2	63	0
Chi 11/15	L	6	296	49.3	3	9	287	47.8	0	3	60	0
at Bal 11/22	L	8	367	45.9	3	5	342	42.8	1	4	63	0
at Cin 11/29	L	5	225	45.0	2	16	189	37.8	1	1	56	0
Ari 12/6	L	8	436	54.5	3	30	386	48.3	1	5	68	0
Det 12/13	W	6	284	47.3	2	11	273	45.5	0	4	61	0
TB 12/17	W	5	220	44.0	0	0	220	44.0	0	3	49	0
at Sea 12/27	W	6	240	40.0	2	20	220	36.7	0	2	50	0
at SF 1/3	L	5	259	51.8	0	0	239	47.8	1	1	68	0
Totals	7-9	96	4.601	47.9	40	289	4.192	43.7	6	41	68	0

2013 St. Louis Rams

Game	W/L	No	Yds	Avg	Ret	Yds	Yds	Avg	TB	120	Lg	Blk
Ari 9/8	W	3	147	49.0	1	1	126	42.0	1	1	55	0
at Atl 9/15	L	6	298	49.7	2	4	294	49.0	0	0	63	0
at Dal 9/22	L	5	238	47.6	4	16	222	44.4	0	0	57	0
SF 9/26	L	11	490	44.5	1	0	470	42.7	1	6	60	0
Jax 10/6	W	7	286	40.9	4	5	281	40.1	0	2	56	0
at Hou 10/13	W	3	135	45.0	2	6	129	43.0	0	1	47	0
at Car 10/20	L	4	159	39.8	1	-1	160	40.0	0	0	52	0
Sea 10/28	L	4	182	45.5	3	9	173	43.3	0	2	55	0
Ten 11/3	L	5	242	48.4	2	8	234	46.8	0	1	57	0
at Ind 11/10	W	5	242	48.4	3	25	217	43.4	0	1	61	0
Chi 11/24	W	2	97	48.5	1	0	97	48.5	0	0	51	0
at SF12/1	L	5	244	48.8	2	5	239	47.8	0	1	54	0
at Ari 12/8	L	5	257	51.4	2	3	214	42.8	2	0	64	0
NO 12/15	W	4	167	41.8	0	0	167	41.8	0	2	52	0
TB 12/22	W	2	88	44.0	0	0	88	44.0	0	1	46	0
at Sea 12/29	L	7	337	48.1	2	-2	339	48.4	0	1_	58	0
Totals	7-9	78	3,609	46.3	30	79	3,450	44.2	4	19	64	0



TRANSACTIONS: Selected in the fourth round of the 2016 draft (110th overall) on 4/30/16.

PRO: Fourth-year pro has played in all 48 regular season and four postseason games since being drafted by the Rams in 2016... caught 58 career passes for 658 yards and four touchdowns.

2018 SEASON: Started all 16 regular season games and three postseason contests including Super Bowl LIII...hauled in 24 passes for 292 yards and a career-best two touchdowns during regular season action...vs. Arizona (9/16): Recorded one catch for three yards and a touchdown, his first of the season...vs. Chargers (9/23): Notched two receptions for 25 yards, including a long of 20 yards...at Seattle (10/7): Started at tight end...tallied two receptions for 26 yards...at Denver (10/14): Started at tight end and saw action on special teams...helped block for RB Todd Gurley II to amass 208 rushing yards and two touchdowns...at New Orleans (11/4): Started at tight end...caught two passes for a season-high 40 yards and average of 20.0 yards per catch... with a 33 yard long...vs. Seattle (11/11): Started at tight end... totaled a season-high three receptions for 25 yards and one touchdown...his second touchdown of the season, setting a new single-season career high...averaged 8.3 yards per reception... vs. Kansas City (11/19): Started at tight end and saw action on special teams...recorded a career-high six receptions for a season-high 68 yards...averaged 10.5 yards per catch...vs. San Francisco (12/30): Started at tight end...recorded one reception for a season-long of 36 yards...Divisional Round vs. Dallas (1/12/19): Started at tight end...posted two receptions for 30 yards with a long of 19 yards...Championship Round at New Orleans (1/20/19): Started at tight end...caught four passes for 25 yards. recorded first-career postseason touchdown...Super Bowl LIII (2/3/19): Started at tight end.

2017 SEASON: Started all 16 games and one postseason contest...tallied a new career-high 25 receptions for 295 yards and one touchdown...at Dallas (10/1): Recorded three receptions for 47 yards...vs. Seattle (10/8): Led the team in receiving yards with a new personal high of 98 yards on four catches...at New York Giants (11/5): Notched one catch for 8 yards and his first touchdown of the season...vs. Houston (11/12): Tallied two catches for 22 yards...vs. New Orleans (11/26): Recorded three catches for 48 yards...Wild Card vs. Atlanta (1/6/18): Totaled one reception for 11 yards.

2016 SEASON: Started six-of-16 games during rookie campaign... hauled in 11 receptions for 85 yards and scored his first career

touchdown...at San Francisco (9/13): In his first career NFL game, recorded one reception...at Tampa Bay (9/25): Made first career NFL start at tight end...saw significant action on special teams...at Arizona (10/2): Saw action at tight end and recorded one reception...vs. New York Giants (10/23): Recorded one catch for a four-yard gain...vs. Carolina (11/6): Made second career start at tight end...recorded a career-long 31-yard reception... at New England (12/4): Recorded two catches for 16 yards... vs. Atlanta (12/11): Caught one pass for eight yards...at Seattle (12/15): Hauled in a 15-yard reception...vs. San Francisco (12/26): Recorded two receptions for five yards...scored his first career touchown on a two-yard pass from QB Jared Goff.

COLLEGE: Played in 38 games with 15 starts...earned a midseason addition to the Biletnikoff Watch List in 2015...racked up a pair of 100-yard receiving games and four touchdowns through the first four games of the year and caught at least one touchdown in six of his nine games, including two, two-touchdowns game...named the John Mackey Award Tight End of the Week following the season opener at Vanderbilt when he caught four passes for 102 yards...as a junior in 2014, he tallied 230 yards on 15 receptions, including four touchdowns...notched a breakout performance at No. 19 Marshall when came up with three-touchdowns on six passes for 99 yards, to earn CFPA honorable mention National Tight End of the Week honors...he was also one of only three tight ends last season to catch at least three touchdowns in a game, joined by FIU's Jonnu Smith and Minnesota's Maxx Williams...became one of just four players in WKU history to catch at least three touchdowns in a single game and the first since 1978...in 2013, saw time in seven games and three starts after converting over from wide receiver...finished the year with 13 catches for 169 yards and a touchdown...redshirted in 2012...as a true freshman in 2011, he played in 11 games... finished the regular season with a pair of catches for 92 yards... tallied his first career catch on a 63-yard touchdown grab.

PERSONAL: Named team MVP and team captain for his senior season at East Lake High School...reeled in 42 receptions as a tight end, leading the county in receptions, to total over 540 receiving yards and eight touchdowns in his final season...finished prep career with over 1,100 yards receiving and 18 touchdowns... earned first-team All-County honors as well as being a Pinellas County All-Star his senior year...rated as a two-star recruit by Rivals.com after lettering all four years in football...also earned a pair of letters on the baseball diamond at the varsity level.

TYLER HIGBEE NFL STATISTICS



D		C	П	1	٨	D	S	E	۸	9	∩	N	
п	. ⊏	u	u	_	~	\mathbf{r}	o	_	~		u	IV	

				Receivi	ng				Rusn	ıng		
Year	Team	G/S	No.	Yards	Avg.	Long	TD	Att.	Yards	Avg.	Long	TD
2016	Los Angeles Rams	16/7	11	85	7.7	31	1	0	0	0.0	0	0
2017	Los Angeles Rams	16/16	25	295	11.8	38	1	0	0	0.0	0	0
2018	Los Angeles Rams	16/16	24	292	12.2	36	2	0	0	0.0	0	0
Totals	G	48/39	60	672	11.2	38	4	0	0	0.0	0	0

POSTSEASON

				Receivi	ng				Rusn	ıng		
Year	Team	G/S	No.	Yards	Avg.	Long	TD	Att.	Yards	Avg.	Long	TD
2017	Los Angeles Rams	1/1	1	11	11.0	11	0	0	0	0.0	0	0
2018	Los Angeles Rams	3/3	6	55	9.2	19	1	0	0	0.0	0	0
Totals	3	4/4	7	66	9.4	19	1	0	0	0.0	0	0

TYLER HIGBEE GAME-BY-GAME



2018 Los Angeles Rams

				eiving					Rushi			
Game	W/L	P/S	No.	Yards	Avg.	Long	TD	Att.	Yards	Āvg.	Long	TD
at Oak 9/10	W	1/1	0	0	0.0	0 _	0	0	0	0.0	0	0
Ari 9/16	W	1/1	1	3t	3.0	3	1	0	0	0.0	0	0
LAC 9/23	W	1/1	2	35	17.5	20	0	0	0	0.0	0	0
Min 9/27	W	1/1	0	0	0.0	0	0	0	0	0.0	0	0
at Sea 10/7	W	1/1	2	26	13.0	17	0	0	0	0.0	0	0
at Den 10/14	W	1/1	0	0	0.0	0	0	0	0	0.0	0	0
at SF 10/21	W	1/1	0	0	0.0	0	0	0	0	0.0	0	0
GB 10/28	W	1/1	1	6	6.0	6	0	0	0	0.0	0	0
at NO 11/4	L	1/1	2	40	20.0	33	0	0	0	0.0	0	0
Sea 11/11	W	1/1	3	25	8.3	10	1	0	0	0.0	0	0
KC 11/19	W	1/1	6	68	10.5	16	0	0	0	0.0	0	0
at Det 12/2	W	1/1	2	19	9.5	16	0	0	0	0.0	0	0
at Chi12/9	L	1/1	1	9	9.0	0	0	0	0	0.0	0	0
Phi 12/16	L	1/1	2	14	7.0	11	0	0	0	0.0	0	0
at Ari 12/23	W	1/1	1	16	16.0	16	0	0	0	0.0	0	0
SF 12/30	W	1/1	1_	36	36.0	36	0	0	0	0.0	0	0
Totala	422	ACIAC	24	202	422	20	2	•	^	0.0	^	^

2018 Postseason

			Rec	eiving					Rushii	ng		
Game	W/L	P/S	No.	Yards	Avg.	Long	TD	Att.	Yards	Ăvg.	Long	TD
Dal 1/12/19 *	W	1/1	2	30	15.0	19	0	0	0	0.0	0	0
at NO 1/20/19 ^	W	1/1	4	25	6.3	12	1	0	0	0.0	0	0
NE 2/3/19!	L	1/1	2	30	15.0	19	0	0	0	0.0	0	0
Totals	2-1	3/3	6	55	9.2	19	1	0	0	0.0	0	0

* Denotes NFC Divisional Playoff Game, * Denotes NFC Championship Game, ! Denotes Super Bowl LIII

2016 Los Angeles Rams

				eiving					Rushin			
Game	W/L	P/S	No.	Yards	Avg.	Long	TD	Att.	Yards	Avg.	Long	TD
at SF 9/12	L	1/0	1	2	2.0	2	0	0	0	0.0	0	0
Sea 9/18	W	1/0	0	0	0.0	0	0	0	0	0.0	0	0
at TB 9/25	W	1/1	0	0	0.0	0	0	0	0	0.0	0	0
at Ari 10/2	W	1/0	0	0	0.0	0	0	0	0	0.0	0	0
Buf 10/9	L	1/0	0	0	0.0	0	0	0	0	0.0	0	0
at Det 10/16	L	1/0	1	4	4.0	4	0	0	0	0.0	0	0
NYG 10/23	L	1/0	0	0	0.0	0	0	0	0	0.0	0	0
Car 11/6	L	1/1	1	31	31.0	31	0	0	0	0.0	0	0
at NYJ 11/13	W	1/1	0	0	0.0	0	0	0	0	0.0	0	0
Mia 11/20	L	1/1	2	4	2.0	3	0	0	0	0.0	0	0
at NO 11/27	L	1/1	0	0	0.0	0	0	0	0	0.0	0	0
at NE 12/4	L	1/0	2	16	8.0	10	0	0	0	0.0	0	0
Atl 12/11	L	1/0	1	8	8.0	8	0	0	0	0.0	0	0
at Sea 12/15	L	1/0	1	15	15.0	0	0	0	0	0.0	0	0
SF 12/24	L	1/1	2	5	2.5	3	1	0	0	0.0	0	0
Ari 1/1/17	L	1/0	0	0	0.0	0	0	0	0	0.0	0	0
Totals	4-12	16/6	11	85	7.7	31	1	0	0	0.0	0	0

2017 Los Angeles Rams

2017 LUS AI	igeie	5 Kai	115									
	•			eiving					Rushii	ng		
Game	W/L	P/S	No.	Yards	Avg.	Long	TD	Att.	Yards	Āvg.	Long	TD
Ind 9/10	W	1/1	2	17	8.5	9	0	0	0	0.0	0	0
Was 9/17	L	1/1	0	0	0.0	0	0	0	0	0.0	0	0
at SF 9/21	W	1/1	1	4	4.0	4	0	0	0	0.0	0	0
at Dal 10/1	W	1/1	3	47	15.7	29	0	0	0	0.0	0	0
Sea 10/8	L	1/1	4	98	24.5	35	0	0	0	0.0	0	0
at Jax 10/15	W	1/1	1	0	0.0	0	0	0	0	0.0	0	0
Ari 10/22	W	1/1	3	13	4.3	5	0	0	0	0.0	0	0
at NYG 11/5	W	1/1	1	8	8.0	8t	1	0	0	0.0	0	0
Hou 11/12	W	1/1	2	22	11.0	15	0	0	0	0.0	0	0
at Min 11/19	L	1/1	1	5	5.0	5	0	0	0	0.0	0	0
NO 11/26	W	1/1	3	48	16.0	38	0	0	0	0.0	0	0
at Ari 12/3	W	1/1	1	1	6.0	6	0	0	0	0.0	0	0
Phi 12/10	L	1/1	0	0	0.0	0	0	0	0	0.0	0	0
at Sea 12/17	W	1/1	1	12	12.0	12	0	0	0	0.0	0	0
at Ten 12/24	W	1/1	2	15	7.5	10	0	0	0	0.0	0	0
SF 12/31	L	1/1	0	0	0.0	0	0	0	0	0.0	0	0
Totals	11-5	16/16	25	295	11.8	38	1	0	0	0.0	0	0

2017 Postseason

2017 1 031360	13011		Rec	eivina					Rushi	na		
Game	W/L	P/S	No.	Yards	Avg.	Long	TD	Att.	Yards	Ăvg.	Long	TD
Atl 1/6/18 *	L	1/1	1	11	11.0	11	0	0	0	0.0	0	0
Totals	0-1	1/1	1	11	11.0	11	0	0	0	0.0	0	0
* Donotoo NE	CVAIR	and C	omo									

Denotes NFC Wild Card Game



TRANSACTIONS: Signed a two-year contract extension (5/30/19)...activated from Rams practice squad (12/13/16)... added to practice squad (11/24/16), after being released from active roster (11/22/16)...acquired by the Rams via waivers from New England (12/31/15)...released from England (12/30/15), after being acquired via waivers from Cincinnati (12/25/15)...released by the Bengals (12/24/15), after spending time on their practice squad...originally signed with Cincinnati as an undrafted free agent (5/8/15).

PRO: Fifth-year pro...played in 43 regular season games, starting 14 at the cornerback position...collected 92 career tackles (73 solo), two interceptions (both in 2018) and recorded 13 pass breakups...a contributor on special teams.

2018 SEASON: Played in all 16 games of the regular season, earning seven starts in place of injured CB Aqib Talib...appeared in all three postseason contests including Super Bowl LIII...finished the regular season with 34 tackles (29 solo), five passes defensed and a career-best two interceptions...vs. Chargers (9/23): Saw action at cornerback and on special teams...recorded one tackle on defense...at Seattle (10/7): Started at cornerback and saw action on special teams...notched five tackles (three solo) and one pass deflection...at Denver (10/14): Started at cornerback... split the team lead in tackles with seven solo...at San Francisco (10/21): Started at cornerback and saw action on special teams... recorded four tackles (four solo) on defense, one pass deflection and his first career interception...vs. Green Bay (10/28): Started at cornerback and saw two snaps on special teams...notched one solo tackle and one pass defensed...at New Orleans (11/4): Made his fifth-consecutive start at cornerback and tallied four solo tackles...vs. Seattle (11/11): Started at cornerback...tallied three solo tackles and one tackle for loss...vs. Kansas City (11/19): Started at cornerback and saw action on special teams...totaled four tackles on defense (two solo)...at Detroit (12/2): Saw action at cornerback and on special teams...notched one interception (second of career) and two pass deflections...at Arizona (12/23): Saw action on defense and special teams...totaled three solo tackles on defense...vs. San Francisco (12/30): Saw action on defense and special teams...registered two solo tackles on defense...Divisional Round vs. Dallas (1/12/19): Saw action on defense and special teams...recorded one special teams tackle... Championship Round at New Orleans (1/20/19): Saw action on special teams...Super Bowl LIII (2/3/19): Saw action on defense and special teams.

2017 SEASON: Played in 12 games of the regular season with three starts and one postseason start...finished the regular season with 18 tackles and five passes defensed...at San Francisco (9/21): Saw action at corner and on special teams...made one solo tackle and had two passes defensed...at Dallas (10/1): Saw action at corner and on special teams...recorded one special teams tackle...recovered one fumble on a punt return...at Seattle

(12/17): Started at cornerback and saw action on special teams... recorded one solo tackle and two passes defensed...at Tennessee (12/24): Started at cornerback and saw action on special teams... recorded nine assisted tackles and one pass defensed...vs. San Francisco (12/31): Started at cornerback and saw action on special teams...registered three defensive tackles (two solo)... Wild Card vs. Atlanta (1/6/18): Started at cornerback...recorded six tackles (five solo) and three passes defensed.

2016 SEASON: Saw action in 12 contests and started four at cornerback...spent three weeks on practice squad...finished with 38 tackles (35 solo) and three passes defensed...played a significant role on special teams...vs. Seattle (9/18): Recorded three tackles (three solo)...also defended one pass...at Tampa Bay (9/25): Made his first career NFL start at cornerback... recorded a team-high, and career-high 11 tackles (10 solo), and defended a pass...at Arizona (10/2): Started at right cornerback... tallied four tackles (three solo)...at Detroit (10/16): Started his third game of the season at cornerback...tallied seven tackles (six solo)...vs. New York Giants (10/23): Started at cornerback... recorded eight solo tackles...vs. Carolina (11/6): Saw significant action at cornerback and on special teams...at New York Jets (11/13): Recorded four solo tackles and one pass defensed...at Seattle (12/15): Promoted from practice squad to active roster... recorded one solo tackle...vs. San Francisco (12/26): Saw significant action on special teams...recorded one special teams tackle.

2015 SEASON: Played in three games with Cincinnati: at Cleveland (12/6), vs. Pittsburgh (12/13), at San Francisco (12/20).

COLLEGE: As a senior in 2014, finished seventh on the team in tackles (71) but third in unassisted efforts (59)...second-team Pac-12 all-conference choice and 14-game starter ranked second in the league (1.46 avg.) in passes defended and 11th nationally... in 2013, was the Ducks' fifth-leading tackler among their defensive backs assumed the role as the program's top reserve cornerback and nickel-back...finished the year with 29 tackles (21 solo) and four deflected passes...in 2012, appeared in 10 games, with 22 of his 26 tackles being unassisted...in 2011, started six of his 14 appearances...in 2010, worked with the scout team during redshirt season.

PERSONAL: Played defensive back and wide receiver for St. Bonaventure...2009 All-Channel League First-Team Defense...2008 second-team All-State Junior by CallHiSports. com...posted 46 tackles and five interceptions for the Seraphs his junior season in 2008...also returned one kickoff for a touchdown and took one of his five picks back for a score...earned a threestar rating from Scout.com...also a three-star recruit according to Rivals.com and the No. 32 corner in the country...parents: Jim Gilmer and Sandra Jennings...has two brothers and two sisters... majored in general social science.

TROY HILL NFL STATISTICS



	REGULAR SEASON														
			Tackle	es					Inter	ception	S		Fur	nbles	
Year	Team	G/S	Total	Solo	Asst.	Sacks	Yards	Int.	Yards	Long	TD	PD	FF	FR	Yards
2015	Cincinnati Bengals	3/0	2	1	1	0.0	0.0	0	0	0	0	0	0	0	0
2016	Los Angeles Rams	12/4	38	35	3	0.0	0.0	0	0	0	0	3	0	0	0
2017	Los Angeles Rams	12/3	18	8	10	0.0	0.0	0	0	0	0	5	0	0	0
2018	Los Angeles Rams	16/7	34	29	5	0.0	0.0	2	7	7	0	5	0	0	0
Totals	i	43/14	92	73	19	0.0	0.0	2	7	7	0	13	0	0	0

POSTSEASON

			Tackie	es					inter	ception	S		Fur	nbies	
Year	Team	G/S	Total	Solo	Asst.	Sacks '	Yards	Int.	Yards	Long	TD	PD	FF	FR	Yards
2017	Los Angeles Rams	1/1	5	4	1	0.0	0.0	0	0	0	0	3	0	0	0
2018	Los Angeles Rams	3/0	0	0	0	0.0	0.0	0	0	0	0	0	0	0	0
Totals	9	4/1	5	4	1	0.0	0.0	0	0	0	0	3	0	0	0

Additional Career Statistics: Special Teams Tackles: Rams: 2017 (1), 2016 (2); Postseason: 2018 (1)

TROY HILL GAME-BY-GAME



2018 Los Angeles Rams															
Game	WL	P/S	Т	S	Α	Sk	Yds	Int	Yds	Lg	TD	PD	FF	FR	Yds
at Oak 9/10	W	1/0	0	0	0	0.0	0.0	0	0	Õ	0	0	0	0	0
Ari 9/16	W	1/0	0	0	0	0.0	0.0	0	0	0	0	0	0	0	0
LAC 9/23	W	1/0	1	0	1	0.0	0.0	0	0	0	0	0	0	0	0
Min 9/27	W	1/0	0	0	0	0.0	0.0	0	0	0	0	0	0	0	0
at Sea 10/7	W	1/1	5	3	2	0.0	0.0	0	0	0	0	1	0	0	0
at Den 10/14	W	1/1	7	7	0	0.0	0.0	0	0	0	0	0	0	0	0
at SF 10/21	W	1/1	4	4	0	0.0	0.0	1	7	7	0	1	0	0	0
GB 10/28	W	1/1	1	1	0	0.0	0.0	0	0	0	0	1	0	0	0
at NO 11/4	L	1/1	4	4	0	0.0	0.0	0	0	0	0	0	0	0	0
Sea 11/11	W	1/1	3	3	0	0.0	0.0	0	0	0	0	0	0	0	0
KC 11/19	W	1/1	4	2	2	0.0	0.0	0	0	0	0	0	0	0	0
at Det 12/2	W	1/0	0	0	0	0.0	0.0	1	0	0	0	2	0	0	0
at Chi12/9	L	1/0	0	0	0	0.0	0.0	0	0	0	0	0	0	0	0
Phi 12/16	L	1/0	0	0	0	0.0	0.0	0	0	0	0	0	0	0	0
at Ari 12/23	W	1/0	3	3	0	0.0	0.0	0	0	0	0	0	0	0	0
SF 12/30	W	1/0	2	2	0	0.0	0.0	0	0	0	0	0	0	0	0
Totals	13-3	16/7	34	29	5	0.0	0.0	2	7	7	0	5	0	0	0
2018 Postse	ason														
			_	_											

Dal 1/12/19*	W	1/0	0	0	0	0	0	0	0	Õ	0	0	0	0	0
at NO 1/20/19)^ W	1/0	0	0	0	0	0	0	0	0	0	0	0	0	0
NE 2/3/19!	L	1/0	0	0	0	0	0	0	0	0	0	0	0	0	0
Totals	2-1	3/0	0	0	0	0	0	0	0	0	0	0	0	0	0
* Denotes NF	C Divi	sional	Play	off G	ame,	^ Dei	notes	NFC	Chan	npions	ship G	ame,	! De	enote	s
0 0 111															

Super Bowl LII		ioriai i	laye	00	,,,	Don	0.00		Jilaili	DIOI IO	i iip Ot	ai 110,		10100	,
2016 Los A						•									
Game	W/L	P/S	Ţ	S	Α		Yds		Yds		TD	PD			Yds
at SF 9/12	L	1/0	0	0	0	0.0	0.0	0	0	0	0	0	0	0	0
Sea 9/18	W	1/0	3	3	0	0.0	0.0	0	0	0	0	1	0	0	0
at TB 9/25	W	1/1	11	10	1	0.0	0.0	0	0	0	0	1	0	0	0
at Ari 10/2	W		4	3	1	0.0	0.0							0	0
Buf 10/9	9 L 1/0 0 0 0 0.0 0.0 0 0 0 0 0 0 0 0 0 0 0 0														
at Det 10/16	ouf 10/9 L 1/0 0 0 0 0.0 0.0 0 0 0 0 0 0 0 0 0 0 0 0														
NYG 10/23	Det 10/16 L 1/0 7 6 1 0.0 0.0 0 0 0 0 0 0 0 0 0 0 0 0 0 0 0														
Car 11/6	L	1/0	0	0	0	0.0	0.0	0	0	0	0	0	0	0	0
at NYJ 11/13	W	1/0	4	4	0	0.0	0.0	0	0	0	0	1	0	0	0
Mia 11/20	L					De	eclared	l Inad	ctive						
at NO 11/27	L					Pr	actice	Squa	ad						
at NE 12/4	L					Pr	actice	Squa	ad						
Atl 12/11	L					Pr	actice	Squa	ad						
at Sea 12/15	L	1/0	1	1	0	0.0	0.0	Ó	0	0	0	0	0	0	0
SF 12/24	L	1/0	0	0	0	0.0	0.0	0	0	0	0	0	0	0	0
Ari 1/1/17	L	0/0	0	0	0	0.0	0.0	0	0	0	0	0	0	0	0
Totals	4-12	12/3	38	35	3	0.0	0.0	0	0	0	0	3	0	0	0

2017 Los Angeles Rams Game W/L P/S T S A Sk Yds Int Yds Lg TD PD FF FR Yds															
Game	W/L	P/S	Т	S	Α	Sk	Yds	Int	Yds	Lg	TD	PD	FF	FR	Yds
Ind 9/10	W				Re	eserve	Susp	ende	ed	_					
Was 9/17	L				Re	eserve	e/Susp	ende	ed						
at SF 9/21	W	1/0	1	1	0	0.0	0.0	0	0	0	0	2	0	0	0
at Dal 10/1	W	1/0	0	0	0	0.0	0.0	0	0	0	0	0	0	1	0
Sea 10/8	L	1/0	0	0	0	0.0	0.0	0	0	0	0	0	0	0	0
at Jax 10/15	W					- 1	nactiv	е							
Ari 10/22	W	1/0	0	0	0	0.0	0.0	0	0	0	0	0	0	0	0
at NYG 11/5	W	1/0	2	2	0	0.0	0.0	0	0	0	0	0	0	0	0
Hou 11/12	W	1/0	0	0	0	0.0	0.0	0	0	0	0	0	0	0	0
at Min 11/19	L					- 1	nactiv	е							
NO 11/26	W	1/0	0	0	0	0.0	0.0	0	0	0	0	0	0	0	0
at Ari 12/3	W	1/0	0	0	0	0.0	0.0	0	0	0	0	0	0	0	0
Phi 12/10	L	1/0	2	2	0	0.0	0.0	0	0	0	0	0	0	0	0
at Sea 12/17	W	1/1	1	1	0	0.0	0.0	0	0	0	0	2	0	0	0
at Ten 12/24	W	1/1	9	0	9	0.0	0.0	0	0	0	0	1	0	0	0
SF 12/31	L	1/1	3	2	1	0.0	0.0	0	0	0	0	0	0	0	0
Totala	44 E	12/2	10	0	40	0.0	0.0	_	_	_	_	-	_	4	_

2017 Postse	ason														
Game	W/L	P/S	Т	S	Α	Sk	Yds	Int	Yds	Lg	TD	PD	FF	FR	Yds
Atl 1/6/18 *	L	1/1	6	5	1	0	0	0	0	Õ	0	3	0	0	0
Totals	0-1	1/1	6	5	1	0	0	0	0	0	0	3	0	0	0



TRANSACTIONS: Promoted to the Rams active roster from the practice squad (9/19/18)...signed to the Rams practice squad (9/2/18)...released (9/2/18)...signed by the Rams as an undrafted rookie free agent (7/24/18).

PRO: Second-year pro, played in 14 regular season games and three postseason games for the Rams after joining the team during training camp as an undrafted free agent...primarily contributed on special teams as a rookie...caught two passes for 17 yards in regular season action.

2018 SEASON: As a rookie, appeared in the final 14 games of the regular season and three postseason contests, including Super Bowl LIII...tallied two receptions for 17 yards and added four tackles on special teams on the season...vs. Chargers (9/23): Made his NFL debut...saw action on special teams...recorded one special teams tackle...at Seattle (10/7): Saw action at wide receiver and special teams...notched his first career reception for 14 yards...vs. Green Bay (10/28): Saw action at wide receiver and special teams...recorded one special teams tackle...vs. Kansas City (11/19): Saw action at wide receiver and on special teams...

notched one reception for three yards...added one special teams tackle...vs. Philadelphia (12/16): Saw action on special teams and two snaps on offense...recorded one special teams tackle... Divisional Round vs. Dallas (1/12/19): Made postseason debut...saw action at wide receiver and on special teams... Championship Round at New Orleans (1/20/19): Saw action on special teams...recorded one special teams tackle...Super Bowl Lill (2/3/19): Saw action at wide receiver and on special teams.

COLLEGE: Began his collegiate career playing quarterback at Alcorn State as a freshman in 2013...committed to Prairie View A&M in 2015 after being recruited from Hinds Community College (Raymond, Miss.)...played 24 games for the Panthers...as a senior in 2017, earned First-Team All-SWAC honors...recorded career-highs in receptions (48), yards (844), touchdowns (12) and 100-yard games (three)...as a junior, in 2016, recorded 28 receptions, 454 yards and six touchdowns...as a sophomore, in 2015, recorded 28 receptions, 499 yards and three touchdowns.

PERSONAL: Name pronounced "ka-DARE-uhl"...originally from D'Lo, Mississippi.

KHADAREL HODGE NFL STATISTICS



				Dooolul		AR SEAS	ON		Duchi			
		0/0		Receivi	U .		TD		Rushi	J		
Year	Team	G/S	No.	Yards	Avg.	Long	TD	Att.	Yards	Avg.	Long	TD
2018	Los Angeles Rams	14/0	2	17	8.5	0	0	0	0	0.0	0	0
Totals	Ü	14/0	2	17	8.5	0	0	0	0	0.0	0	0
						TSEASO	N		5			

 Year
 Team
 G/S
 No.
 Yards
 Avg.
 Long
 TD
 Att.
 Yards
 Avg.
 Long
 TD

 2018
 Los Angeles Rams
 3/0
 0
 0
 0.0
 0
 0
 0
 0
 0
 0
 0
 0
 0
 0
 0
 0
 0
 0
 0
 0
 0
 0
 0
 0
 0
 0
 0
 0
 0
 0
 0
 0
 0
 0
 0
 0
 0
 0
 0
 0
 0
 0
 0
 0
 0
 0
 0
 0
 0
 0
 0
 0
 0
 0
 0
 0
 0
 0
 0
 0
 0
 0
 0
 0
 0
 0
 0
 0
 0
 0
 0
 0
 0
 0
 0
 0
 0
 0
 0
 0
 0
 0
 0
 0
 0
 0
 0
 0

Additional Career Statistics: Special Teams Tackles: Rams: 2018 (4); Postseason: 2018 (1)

KHADAREL HODGE GAME-BY-GAME



2018 Los Angeles Rams														
	_		Rec	eiving					Rushi	ng				
Game	W/L	P/S	No.		Avg.		TD	Att.	Yards	Āvg.	Long	TD		
at Oak 9/10					actice S									
Ari 9/16				Pra	actice S	Squad								
LAC 9/23	W	1/0	0	0	0.0	0	0	0	0	0.0	0	0		
Min 9/27	W	1/0	0	0	0.0	0	0	0	0	0.0	0	0		
at Sea 10/7				14					0			0		
at Den 10/14				0								0		
at SF 10/21	Sea 10/7 W 1/0 1 14 14.0 14 0 0 0 0.0 0 Den 10/14 W 1/0 0 0 0.0 0 0 0 0 0 0 SF 10/21 W 1/0 0 0 0 0 0 0 0 0 0													
GB 10/28	W	1/0	0	0	0.0	0	0	0	0	0.0	0	0		
at NO 11/4	L	1/0	0	0	0.0	0	0	0	0	0.0	0	0		
Sea 11/11	W	1/0	0	0	0.0	0	0	0	0	0.0	0	0		
KC 11/19	W	1/0	1	3	3.0	3	0	0	0	0.0	0	0		
at Det 12/2	W	1/0	0	0	0.0	0	0	0	0	0.0	0	0		
at Chi12/9	L	1/0	0	0	0.0	0	0	0	0	0.0	0	0		
Phi 12/16	L	1/0	0	0	0.0	0	0	0	0	0.0	0	0		
at Ari 12/23	W	1/0	0	0	0.0	0	0	0	0	0.0	0	0		
SF 12/30	W	1/0	0	0	0.0	0	0	0	0	0.0	0	0		
Totals	11-3	14/0	2	17	8.5	14	0	0	0	0.0	0	0		

2018 Postseaso	on											
			Rec	eiving					Rushii	ng		
Game	W/L	P/S	No.	Yards	Avg.	Long	TD	Att.	Yards	Ävg.	Long	TD
Dal 1/12/19 *	W	1/0	0	0	0.0	0	0	0	0	0.0	0	0
at NO 1/20/19 ^	W	1/0	0	0	0.0	0	0	0	0	0.0	0	0
NE 2/3/19!	L	1/0	0	0	0.0	0	0	0	0	0.0	0	0
Totals	2-1	3/0	0	0	0.0	0	0	0	0	0.0	0	0

 $^{^\}star$ Denotes NFC Divisional Playoff Game, $^{\rm \Lambda}$ Denotes NFC Championship Game, ! Denotes Super Bowl LIII



48 HOWARD

Linebacker // TCU // Longview, Texas

Ht./Wt.: 6-1/219 NFL Exp.: 1st year (2nd Rams) GP/GS, (Playoffs): 0/0, (0/0)

Birth Date: 5/10/1996

Acquired: D7A-2018 (No. 231)

TRANSACTIONS: Signed to the Los Angeles Rams practice squad (10/17/18)...waived from Rams injured reserve (9/7/18)... placed on injured reserve (9/2/18)...selected by the Rams in the seventh round (231st overall) of the 2018 NFL Draft (4/28/18).

PRO: Drafted by the Rams in the seventh round of the 2018 NFL Draft.

2018 SEASON: Spent Weeks 7-17 and the postseason on the Rams practice squad.

COLLEGE: Became the first player in TCU history to lead the team in tackles for three consecutive seasons, topping the 100 mark in all three campaigns...as a senior in 2017, posted 108 stops on the season, which also enabled him to become the career leader in tackles (343) in the 17-year tenure of Head Coach Gary Patterson...named first-team All-Big 12 for the second-straight season...voted honorable-mention Big 12 Defensive Player of the Year...selected as the Valero Alamo Bowl Defensive Most Valuable Player for the second time in three seasons...started all 12 games in which he appeared... finished third in the Big 12 with 108 total tackles, including seven TFL...posted five games with double-digit stops, including four

straight to end the year...in 2016 as a junior, started all 13 games, including first 12 games at linebacker then at strong safety for the AutoZone Liberty Bowl...named First-Team All-Big 12 and First-Team Associated Press All-Big 12...led the Big 12 and was ninth in FBS with 130 total tackles...posted 72 solo stops and 58 assisted tackles...posted double-digit tackles in eight games, including career-high 19 against Texas Tech...recorded 3.0 TFL, 1.5 sacks, one fumble forced, two fumble recoveries and two pass breakups...as a sophomore, in 2015, played in all 13 games with 11 starts...honorable mention All-Big 12...led the Horned Frogs in total tackles during the 2015 season with 105 stops, including 63 solo tackles...had 8.0 TFL...snared one interception, two pass breakups...forced three fumbles...in 2014 as a freshman, appeared in all 13 games...saw playing time on defense and special teams.

PERSONAL: Prepped at Longview High School...named District 12-5A Defensive Most Valuable Player as a senior...*Associated Press* honorable-mention 5A All-State selection...totaled eight interceptions and eight pass breakups as a senior...added four defensive touchdowns and two on punt returns as well as one blocked punt.



TRANSACTIONS: Selected by the Rams in the third round (91st overall) of the 2017 NFL Draft (4/29/17).

PRO: Third-year pro, has played in all 32 regular season games (27 starts) and four postseason contests (four starts) for the Rams since being drafted in 2017...started 11 contests as a rookie... snared first-career interception in first-career start against Seattle (10/8/17) and returned it 69 yards.

2018 SEASON: Started all 16 regular season games and three postseason contests, including Super Bowl LIII...posted a careerhigh 119 tackles (82 solo), 11 passes defensed, four interceptions and one forced fumble...his 119 tackles were the second-most by a non-linebacker in the NFL this season...at Oakland (9/10): Started at safety...recorded nine tackles (six solo)...notched two passes defensed and one interception in the endzone to halt a scoring drive...vs. Chargers (9/23): Recorded four tackles (two solo) and forced his first career fumble...played all 52 defensive snaps...vs. Minnesota (9/27): Notched a team-high 11 tackles (six solo) and two pass deflections...played all 74 defensive snaps...at Seattle (10/7): Started at strong safety...tallied six tackles (three solo) and one quarterback hit...played all 60 defensive snaps... at Denver (10/14): Started at safety and saw action on special teams...recorded four tackles (two solo), one pass defensed, one quarterback hit and one interception...marked his second interception of 2018 and set a new season high...played all 66 defensive snaps...at San Francisco (10/21): Started at safety and saw action on special teams...notched two tackles (two solo) on defense, one pass defensed and one interception ... vs. Seattle (11/11): Started at strong safety... compiled six tackles (four solo) on defense and one special teams tackle...vs. Kansas City (11/19): Started at strong safety and saw action on special teams...paced the team with 11 total tackles on defense (nine solo), including one for loss...played all 72 defensive snaps...at Detroit (12/2): Started at strong safety and saw action on special teams...posted a team-best 12 tackles (10 solo)...played all 72 defensive snaps...at Chicago (12/9): Started at strong safety... totaled six tackles (five solo) including one for loss, one pass defensed and one interception (fourth of season, fifth of career)... played 70-of-71 defensive snaps...vs. Philadelphia (12/16): Started at strong safety...played all 64 defensive snaps...led the team in total tackles (14) and solo tackles (11), both new singlegame career-highs...added one pass defensed...eclipsed the 100-tackle mark for the first time in his career...vs. San Francisco (12/30): Started at strong safety...led the team with eight tackles (five solo)...added one pass defensed...Divisional Round vs. Dallas (1/12/19): Started at safety...shared the team lead with seven tackles (four solo)...played all 58 defensive snaps... Championship Round at New Orleans (1/20/19): Started at safety...notched four tackles (three solo), one pass defensed and first-career postseason interception...played all 67 defensive snaps...Super Bowl LIII (2/3/19): Started at safety...compiled seven tackles (five solo).

2017 SEASON: Played in all 16 games of the regular season with 11 starts and one postseason start...finished the regular season with 91 tackles, 11 passes defensed, one interception and one tackle for loss...at San Francisco (9/21): Saw action at defensive back and on special teams...recorded two special teams tackles... vs. Seattle (10/8): Started at safety first-career start and saw action on special teams...notched his first career interception and returned it 69 yards for the 10th longest interception return in Rams history...added six tackles on defense including two solo stops and 2 pass breakups...at Jacksonville (10/15): Started at safety and saw action on special teams...notched five tackles (three solo) and two passes defensed...at Minnesota (11/19): Started at safety and saw action on special teams...recorded 12 tackles (seven solo)...vs. New Orleans (11/26): Started at safety and saw action on special teams...recorded six solo tackles and two passes defensed...at Arizona (12/3): Started at safety and saw action on special teams...tallied eight tackles (six solo) and two passes defensed...vs. Philadelphia (12/10): Started at safety and saw action on special teams...recorded a team-leading 13 tackles (six solo) and two passes defensed...at Seattle (12/17): Started at safety and saw action on special teams...totaled a team-leading six tackles (two solo) and one pass defensed...Wild Card vs. Atlanta (1/6/18): Started at safety...totaled six tackles (four solo).

COLLEGE: Started all 13 games at free safety as a senior in 2016...served as a team captain...finished the season second on the Eagles with 77 tackles...led the team with three interceptions, racking up 47 return yards...notched 2.5 tackles for a loss, 1.0 sack, nine pass breakups, two fumbles recovered and one forced...tied for third in the ACC with three interception returns ... part of a defense that ranked on eight top 10 lists, including ninth in total defense (314.2 yards/game), second in sacks (3.62 sacks/ game) and 10th in turnovers gained (27)...notched a single-game high 12 tackles (12/26/16)...started all 12 games in 2015...played the first nine games at strong safety before starting the last three games at left corner back ...totaled 63 tackles, three interceptions, two forced fumbles, three pass breakups and one blocked kick... member of the BC defense that ranked No. 1 nationally in total yards (254.3), and part of the Eagles' defensive backfield that was ranked fifth nationally in passing efficiency allowed (104.66)... played in eight games as a sophomore with two starts...recorded 25 tackles on the season, including 28 solo stops...saw action in 12 games at cornerback and on special teams as a freshman.

PERSONAL: Earned First Team all-County and Second Team All-State accolades...All-Gazette First-Team honoree...recorded 50 tackles, six tackles for loss, five interceptions and 13 pass break ups as a senior...named team captain as a senior...played for head coach Bryan Pierre...also played basketball and served as captain as a sophomore...enrolled as a communication major in the Morrissey College of Arts and Sciences...recipient of the Jay McGillis '93 Memorial Scholarship Fund in 2016...John and his older brother Travis are the children of Tanya and John Johnson.

JOHN JOHNSON III NFL STATISTICS



				KE'	GULAR	SEAS	אוכ								
		Tackle	es					Inter	ception	S		Fur	nbles		
Team	G/S	Total	Solo	Asst.	Sacks	Yards	Int.	Yards	Long	TD	PD	FF	FR	Yards	
Los Angeles Rams	16/11	91	55	36	0.0	0.0	1	69	69	0	11	0	0	0	
Los Angeles Rams	16/16	119	82	37	0.0	0.0	4	46	35	0	11	1	0	0	
S	32/27	210	137	73	0.0	0.0	5	115	69	0	22	1	0	0	

POSTSEASON

			Tackle	es					Inter	ception	S		Fun	nbles	
Year	Team	G/S	Total	Solo	Asst.	Sacks Ya	rds	Int.	Yards	Long	TD	PD	FF	FR	Yards
2017	Los Angeles Rams	1/1	6	4	2	0.0	0.0	0	0	0	0	0	0	0	0
2018	Los Angeles Rams	3/3	18	12	6	0.0	0.0	1	0	0	0	1	0	0	0
Totals	•	4/4	24	16	8	0.0	0.0	1	0	0	0	1	0	0	0

Additional Career Statistics: Special Teams Tackles: 2018 (1); 2017 (5).

Regular Season Single Game Highs:

Total Tackles – 14, vs. Philadelphia (12/16/18) Solo Tackles – 11, vs. Philadelphia (12/16/18)

Postseason Single Game Highs:

Year

2017

2018

Totals

Total Tackles – 7, twice, last vs. New England (2/3/19, Super Bowl LIII) Solo Tackles – 5, vs. New England (2/3/19, Super Bowl LIII)

JOHN JOHNSON III GAME-BY-GAME



2018 Los Angeles Rams															
Game	WL	P/S	Т	S	Α	Sk	Yds	Int	Yds	Lg	TD	PD	FF	FR	Yds
at Oak 9/10	W	1/1	9	6	3	0.0	0.0	1	0	Õ	0	2	0	0	0
Ari 9/16	W	1/1	7	6	1	0.0	0.0	0	0	0	0	1	0	0	0
LAC 9/23	W	1/1	4	2	2	0.0	0.0	0	0	0	0	0	1	0	0
Min 9/27	W	1/1	11	6	5	0.0	0.0	0	0	0	0	2	0	0	0
at Sea 10/7	W	1/1	6	3	3	0.0	0.0	0	0	0	0	0	0	0	0
at Den 10/14	W	1/1	4	2	2	0.0	0.0	1	0	0	0	1	0	0	0
at SF 10/21	W	1/1	2	2	0	0.0	0.0	1	11	11	0	1	0	0	0
GB 10/28	W	1/1	5		2	0.0	0.0	0	0	0	0	1	0	0	0
at NO 11/4	L	1/1	9	5	4	0.0	0.0	0	0	0	0	0	0	0	0
Sea 11/11	W	1/1	6	4	2	0.0	0.0	0	0	0	0	0	0	0	0
KC 11/19	W	1/1	11	9	2	0.0	0.0	0	0	0	0	0	0	0	0
at Det 12/2	W	1/1	12	10	2	0.0	0.0	0	0	0	0	0	0	0	0
at Chi 12/9	L	1/1	6	5	1	0.0	0.0	1	35	35	0	1	0	0	0
Phi 12/16	L	1/1	14	11	3	0.0	0.0	0	0	0	0	1	0	0	0
at Ari 12/23	W	1/1	5	3	2	0.0	0.0	0	0	0	0	0	0	0	0
SF 12/30	W	1/1	8	5	3	0.0	0.0	0	0	0	0	1	0	0	0
Totals	13-3	16/16	119	82	37	0.0	0.0	4	46	35	0	11	1	0	0
2018 Postsea	2018 Postseason														
Game	W/L	P/S	Т	S	Α	Sk	Yds	Int	Yds	Lg	TD	PD	FF	FR	Yds
Dal 1/12/19 *	W	1/1	7	4	3	0.0	0.0	0	0	Õ	0	0	0	0	0
at NO 1/20/19) ^ W	1/1	4	3	1	0.0	0.0	1	0	0	0	1	0	0	0
NE 2/3/19!	L	1/1	7	5	2	0.0	0.0	0	0	0	0	0	0	0	0
Totals	2-1	3/3	18	12	6	0.0	0.0	1	0	0	0	1	0	0	0
* Denotes NF		sional	Play	off G	ame,	^ De	notes	NFC	Chan	npions	ship G	ame,	! De	enote	S
Super Bowl L	III														

2017 Los Angeles Rams															
Game	W/L	P/S	Ť	S	Α	Sk	Yds	Int	Yds	Lg	TD	PD	FF	FR	Yds
Ind 9/10	W	1/0	2	1	1	0.0	0.0	0	0	Õ	0	0	0	0	0
Was 9/17	L	1/0	0	0	0	0.0	0.0	0	0	0	0	0	0	0	0
at SF 9/21	W	1/0	0	0	0	0.0	0.0	0	0	0	0	0	0	0	0
at Dal 10/1	W	1/0	3	3	0	0.0	0.0	0	0	0	0	0	0	0	0
Sea 10/8	L	1/1	6	2	4	0.0	0.0	1	69	69	0	2	0	0	0
at Jax 10/15	W	1/1	5	3	2	0.0	0.0	0	0	0	0	2	0	0	0
Ari 10/22	W	1/1	6	4	2	0.0	0.0	0	0	0	0	0	0	0	0
at NYG 11/5	W	1/1	8	3	5	0.0	0.0	0	0	0	0	0	0	0	0
Hou 11/12	W	1/1	5	3	2	0.0	0.0	0	0	0	0	1	0	0	0
at Min 11/19	L	1/1	12	7	5	0.0	0.0	0	0	0	0	0	0	0	0
NO 11/26	W	1/1	6	6	0	0.0	0.0	0	0	0	0	0	0	0	0
at Ari 12/3	W	1/1	8	6	2	0.0	0.0	0	0	0	0	2	0	0	0
Phi 12/10	L	1/0	13	6	7	0.0	0.0	0	0	0	0	2	0	0	0
at Sea 12/17	W	1/1	6	2	4	0.0	0.0	0	0	0	0	1	0	0	0
at Ten 12/24	W	1/1	7	5	2	0.0	0.0	0	0	0	0	1	0	0	0
SF 12/31	L_	1/1	_4_	4	0	0.0	0.0	0_	0	0	0	0	0	0	0
Totals	11-5	16/11	91	55	36	0.0	0.0	1	69	69	0	11	0	0	0
2017 Postse	ason														

2017 Postse	ason														
Game	W/L	P/S	Т	S	Α	Sk	Yds	Int	Yds	Lg	TD	PD	FF	FR	Yds
Atl 1/6/18 *	L	1/1	6	4	2	0.0	0.0	0	0	Õ	0	0	0	0	0
Totals	0-1	1/1	6	4	2	0.0	0.0	0	0	0	0	0	0	0	0
* Denotes NFC Wild Card Game															



TRANSACTIONS: Selected by the Rams in the sixth round (195th overall) of the 2018 NFL Draft (4/28/18).

2018 SEASON: Spent the entire season on the Rams 53-man roster...declared inactive for all 16 regular season games and three postseason contests.

COLLEGE: Fifth-year senior played in 50 career games overall, including 49 consecutive to end career...as a senior, in 2017, started all 12 games at nose tackle...named honorable mention All-Big Ten in the coaches' vote...split the Homer Hazel Award for the team's MVP...named to the Academic All-Big Ten list for the third-straight year...honored as the team's recipient of the Big Ten Sportsmanship Award...totaled 41 tackles with 4.5 for a loss, 1.5 sacks, one pass batted down, one forced fumble one blocked field goal...in 2016, as a junior, played in all 12 games

with 11 starts at nose tackle...named to the Academic All-Big Ten list...made 30 tackles on the season with 3.5 for loss, 1.0 sack, one forced fumble and one blocked field goal...as a sophomore in 2015, started all 12 games at nose tackle...one-of-22 in the program to be named Academic All-Big Ten...finished third on the team with 5.5 TFL...totaled 22 tackles on the season... as a redshirt freshman in 2014, played in all 13 games on the defensive line...registered three total tackles on the season...as a true freshman in 2013, appeared in one game before receiving a medical redshirt.

PERSONAL: Received undergraduate degree in journalism and media studies...was a graduate student in the labor studies program his final year at Rutgers.

SEBASTIAN JOSEPH-DAY NFL STATISTICS



	REGULAR SEASON														
				Inte	ercept	Fumbles									
Year	Team	G/S	Total	Solo	Asst.	Sacks	Yards	Int.	Yards	Long	TD	PD	FF	FR	Yards
<u>2018</u>	Los Angeles Rams	0/0	0	0	0	0.0	0.0	0	0	0	0	0	0	0	0
Totals	·	0/0	0	0	0	0.0	0.0	0	0	0	0	0	0	0	0
	DOCTOFACON														

					F	POSTSEAS	SON									
		Tackles							Inter	ception	S	Fumbles				
Year	Team	G/S	Total	Solo	Asst.	Sacks Ya	ırds	Int.	Yards	Long	TD	PD	FF	FR	Yards	
2018	Los Angeles Rams	0/0	0	0	0	0.0	.0	0	0	0	0	0	0	0	0	
Totals	•	0/0	0	0	0	0.0 0	.0	0	0	0	0	0	0	0	0	

SEBASTIAN JOSEPH-DAY GAME-BY-GAME



2018 Los Game at Oak 9/10 Ari 9/16 LAC 9/23 Min 9/27 at Sea 10/7 at Den 10/14 at SF 10/21 GB 10/28 at NO 11/4 Sea 11/11 KC 11/19 at Det 12/2 at Chi 12/9 Phi 12/16 at Ari 12/23 SF 12/30	Ange W/L W W W W W W L W W L W		Ram T	is S	A	Sk	Dee	clare clare clare clare clare clare clare clare clare clare clare clare clare clare clare	Yds d inac	tive tive tive tive tive tive tive tive	TD	PD	FF	FR	Yds
Totals	13-3	0/0	0	0	0	0.0	0	0	0	0	0	0	0	0	0
2018 Postse Game Dal 1/12/19 * at NO 1/20/1 NE 2/3/19! Totals * Denotes NF Super Bowl L	W/L W 9 ^W L 2-1 FC Divi:	P/S 0/0 0/0 0/0 0/0 0/0 0/0 sional	T 0 Play	S Oroff G	A 0 ame,	0.0	De De	clare clare clare 0	d inac d inac <u>d inac</u> 0	tive tive tive 0	TD 0 ship (0	0	0	Yds 0



TRANSACTIONS: Selected by the Rams in the sixth round (176th overall) of the 2018 NFL Draft (4/28/18).

2018 SEASON: Played in final four regular season games and three postseason contests including Super Bowl LIII...carried the ball 27 times for 74 yards...added two receptions for 27 yards... at Chicago (12/9): Made his NFL debut...saw action on special teams...vs. Philadelphia (12/16): Saw action on offense and special teams...recorded two carries for four yards...at Arizona (12/23): Saw action on offense and special teams...rushed 10 times for 40 yards...added one reception for nine yards, the first of his career...vs. San Francisco (12/30): Saw action at running back and on special teams...carried the ball 15 times for 30 yards...added one reception for 18 yards...Divisional Round vs. Dallas (1/12/19): Made postseason debut...saw action on special teams...recorded one special teams tackle, the first of his career... Championship Round at New Orleans (1/20/19): Saw action on special teams...Super Bowl LIII (2/3/19): Saw action on special teams...

COLLEGE: Played in 33 games with 12 starts in three seasons at Tennessee...amassed 1,573 yards rushing on 327 carries

(4.8 yards per attempt) at 15 touchdowns in his career...added 350 yards receiving on 43 receptions (8.1 yards per reception) in his three seasons with the Vols...played in 11 games as a junior in 2017...finished with a career-high 778 yards and nine touchdowns on 189 rushes...tallied over 100 rushing yards in two games as a junior and averaged 70.7 rushing yards per game... added 299 yards receiving on 37 receptions, averaging 8.1 yards per catch...one-of-four players in the country to lead team in rushing yards and receptions...appeared in 12 games with one start as a sophomore in 2016...led all UT running backs with 630 yards rushing on 98 carriers, averaging 6.4 yards per rush... added five touchdowns on the ground...caught six passes for 51 yards...played 10 games as a true freshman in 2015...carried the ball 40 times for 166 yards and one touchdown...contributed on special teams.

PERSONAL: Prepped at Oak Park High School in Oak Park, Mich., for coach Greg Carter...son of Lateasha Orsborne and John Kelly Sr...majored in Journalism and Electronic Media at Tennessee...recipient of Michael & Christy Coffey Athletic Scholarship Endowment.

JOHN KELLY NFL STATISTICS



				Receivi		AR SEAS	SON		Rush	ina		
Year	Team	G/S	No.	Yards	Avg.	Long	TD	Att.	Yards	Avg.	Long	TD
2018 Totals	Los Angeles Rams	4/0 4/0	2	27 27	13.5 13.5	18 18	0	27 27	74 74	2.7	7	<u>0</u>
					POS	TSEASO	N					
				Receivi	na				Rush	ina		
Year	Team	G/S	No.	Yards	Avg.	Long	TD	Att.	Yards	Avg.	Long	TD
2018	Los Angeles Rams	3/0	0	0	0.0	0	0	0	0	0.0	0	0
Totals	<u> </u>	3/0	Ö	0	0.0	Ō	Ō	Ö	Ö	0.0	0	Ö

Additional Career Statistics: Special Teams Tackles: Postseason: 2018 (1).

JOHN KELLY GAME-BY-GAME




2018 Los Angeles Rams

	_		Rec	eiving		Rushing g. Long TD Att. Yards Avg. Long									
Game	W/L	P/S	No.	Yards	Avg.	Long	TD	Att.	Yards	Ävg.	Long	TD			
at Oak 9/10	W	0/0			_	Dec	clared	inactiv	/e	•	•				
Ari 9/16	W	0/0				Dec	clared	inactiv	/e						
LAC 9/23	W	0/0				Dec	clared	inactiv	/e						
Min 9/27	W	0/0				Dec	clared	inactiv	/e						
at Sea 10/7	W	0/0				Dec	clared	inactiv	/e						
at Den 10/14	W	0/0				Dec	clared	inactiv	/e						
at SF 10/21	W	0/0				Dec	clared	inactiv	/e						
GB 10/28	W	0/0				Dec	clared	inactiv	/e						
at NO 11/4	L	0/0				Dec	clared	inactiv	/e						
Sea 11/11	W	0/0				Dec	clared	inactiv	/e						
KC 11/19	W	0/0				Dec	clared	inactiv	/e						
at Det 12/2	W	0/0				Dec	clared	inactiv	/e						
at Chi 12/9	L	1/0	0	0	0.0	0	0	0	0	0.0	0	0			
Phi 12/16	L	1/0	0	0	0.0	0	0	2	4	2.0	5	0			
at Ari 12/23	W	1/0	1	9	9.0	9	0	10	40	4.0	7	0			
SF 12/30	W	1/0	1	18	18.0	18	0	15	30	2.0	7	0			
Totals	13-3	4/0	2	27	13.5	18	0	27	74	2.7	7	0			

2018 Postseason

Game	W/L	P/S	No.	Yards	Avg.	Long	TD	Att.	Yards	Avg.	Long	TD
Dal 1/12/19 *	W	1/0	0	0	0.0	0	0	0	0	0.0	0	0
at NO 1/20/19 ^	W	1/0	0	0	0.0	0	0	0	0	0.0	0	0
NE 2/3/19!	L	1/0	0	0	0.0	0	0	0	0	0.0	0	0
Totals	2-1	3/0	0	0	0.0	0	0	0	0	0.0	0	0



59 KISER

Linebacker // Virginia // Baltimore, Md.

Ht./Wt.: 6-0/244

NFL Exp.: 2nd (2nd Rams) GP/GS, (Playoffs): 16/0, (3/0)

Birth Date: 1/25/1995

Acquired: D5A-2018 (No. 147)

TRANSACTIONS: Selected by the Rams in the fifth round (147th overall) of the 2018 NFL Draft (4/28/18).

2018 SEASON: Appeared in all 16 regular season games and three postseason contests, including Super Bowl LIII...added four tackles on special teams during the regular season...at Oakland (9/10): Made his NFL debut and saw action on special teams...vs. Arizona (9/16): Saw significant action on special teams...recorded one special teams tackle...at San Francisco (10/21): Saw action on special teams tackle...at New Orleans (11/4): Saw action on special teams tackle...vs. San Francisco (12/30): Saw action on special teams tackle...vs. San Francisco (12/30): Saw action on special teams...recorded one assisted tackle...Divisional Round vs. Dallas (1/12/19): Made postseason debut...saw significant action on special teams tackle... Championship Round at New Orleans (1/20/19): Saw action on special teams...notched two special teams tackles (one solo)... Super Bowl LIII (2/3/19): Saw significant action on special teams...

COLLEGE: Finished career ranked fifth all-time at Virginia with 411 career tackles...became just the second player in ACC history to lead the league in tackles in three straight seasons, joining Boston College's Luke Kuechly (2009-11)...[along with Quin Blanding (137) and Jordan Mack (114)] became one-of-two FBS programs (New Mexico State) and the only "Power 5" school to have a trio of players with at least 100 tackles in the same season...As a senior in 2017, named Sporting News All-American first-team, Walter Camp All-American Second-Team, Football Writers Association of America All-American second-team, USA Today All-American second-team, Associated Press All-American Third-Team, All-ACC First-Team, Campbell Trophy Winner (Academic Heisman), Butkus Award Semifinalist, Jason Witten Collegiate Man of the Year Semifinalist, Lott IMPACT Trophy Finalist, Bobby Bowden Award Finalist...started all 13 of UVA's 2017 games...led the ACC in tackles for the third year in a row...his 145 tackles rank No. 2 all-time at UVA on the single-

season list...as a junior in 2016, named FWAA All-America Second-Team, All-ACC First-Team, Coaches All-ACC First-Team, CoSIDA Academic All-American Second-Team, ESPN.com All-ACC team, Associated Press All-ACC First-Team, semifinalist for the Butkus Award, semifinalist for the Lott IMPACT Trophy... started all 12 of UVA's games in 2016...led the ACC and finished third in the nation with 11.2 tackles per game...his 134 tackles tied with Wali Rainer for fourth-most single-season tackles in Virginia's program history...as a sophomore in 2015, named College Sports Madness All-American Third-Team, All-ACC First-Team, All-ACC Coaches Second-Team...started all 12 of UVA's games in 2015 as a sophomore...finished the regular season first in the ACC and 17th in the nation with 117 tackles...registered double-digit tackles in seven of UVA's 12 games...led UVA with 82 tackles on rushing plays...as a redshirt freshman in 2014, appeared in all 12 of Virginia's games...saw most of his time on special teams...finished season with 15 defensive tackles and a team-leading nine special teams tackles...made collegiate debut against No. 7 UCLA in the season opener.

PERSONAL: A linebacker and tight end at the Gilman School for Head Coach Biff Poggi...a three-year letterwinner and a three-time All-Maryland Interscholastic Athletic Association Conference honoree...two-time Maryland Consensus All-State first-team defense...two-time All-Metro first-team...was the 2012 All-Metro Defensive Player of the Year...Baltimore Sun's Defensive Co-Player of the Year...helped Gilman to a MIAA A Conference title defense...served as team captain as a senior and helped lead Gilman to a No. 19 ranking in the *USA Today* Super 25 high school team rankings...a 2011 MaxPreps Air Force Junior All-American second-team linebacker...also played lacrosse at Gilman in 2011... volunteered with Ronald McDonald House Charities and the Agape House...son of Michael and Donna Kiser...has a younger brother, Jordan.

Intono autiono

MICAH KISER NFL STATISTICS



C......blaa

	NEOGEAN GEAGGN														
			Inter	ception	S		Fur	nbles							
Year	Team	G/S	Total	Solo	Asst.	Sacks	Yards	Int.	Yards	Long	TD	PD	FF	FR	Yards
<u>2018</u>	Los Angeles Rams	16/0	0	0	0	0.0	0.0	0	0	0	0	0	0	0	0
Total	·	16/0	0	0	0	0.0	0.0	0	0	0	0	0	0	0	0

REGIII AR SEASON

POSTSEASON

			Idckie	35					IIILEI	ception	5		гuі	lible2	
Year	Team	G/S	Total	Solo	Asst.	Sacks Yar	ds	Int.	Yards	Long	TD	PD	FF	FR	Yards
2018	Los Angeles Rams	3/0	0	0	0	0.0 0.0)	0	0	0	0	0	0	0	0
Totals	<u> </u>	3/0	0	0	0	0.0 0.0)	0	0	0	0	0	0	0	0

Additional Career Statistics: Special teams tackles: Rams 2018 (4); Postseason: 2018 (3).

Tables

MICAH KISER GAME-BY-GAME



2018 LOS	Ange	les i	чar	ns											
Game	W/L	P/S	Т	S	Α	Sk	Yds	Int	Yds	Lg	TD	PD	FF	FR	Yds
at Oak 9/10	W	1/0	0	0	0	0.0	0.0	0	0	0	0	0	0	0	0
Ari 9/16	W	1/0	0	0	0	0.0	0.0	0	0	0	0	0	0	0	0
LAC 9/23	W	1/0	0	0	0	0.0	0.0	0	0	0	0	0	0	0	0
Min 9/27	W	1/0	0	0	0	0.0	0.0	0	0	0	0	0	0	0	0
at Sea 10/7	W	1/0	0	0	0	0.0	0.0	0	0	0	0	0	0	0	0
at Den 10/14	W	1/0	0	0	0	0.0	0.0	0	0	0	0	0	0	0	0
at SF 10/21	W	1/0	0	0	0	0.0	0.0	0	0	0	0	0	0	0	0
GB 10/28	W	1/0	0	0	0	0.0	0.0	0	0	0	0	0	0	0	0
at NO 11/4	L	1/0	0	0	0	0.0	0.0	0	0	0	0	0	0	0	0
Sea 11/11	W	1/0	0	0	0	0.0	0.0	0	0	0	0	0	0	0	0
KC 11/19	W	1/0	0	0	0	0.0	0.0	0	0	0	0	0	0	0	0
at Det 12/2	W	1/0	0	0	0	0.0	0.0	0	0	0	0	0	0	0	0
at Chi 12/9	Ļ	1/0	0	0	0	0.0	0.0	0	0	0	0	0	0	0	0
Phi 12/16	L	1/0	0	0	0	0.0	0.0	0	0	0	0	0	0	0	0
at Ari 12/23	W	1/0	0	0	0	0.0	0.0	0	0	0	0	0	0	0	0
SF 12/30	W	1/0	0	0	0	0.0	0.0	0	0	0_	0	0	0	0	0
Totals	13-3	16/0	0	0	0	0.0	0.0	0	0	0	0	0	0	0	0
2018 Postse		D/0	_	_		01	V. I.		V.1.						V.1.
Game	W/L	P/S	Ţ	S	A	Sk	Yds	Int	Yds	Lg	ΤD	PD	FF		Yds
Dal 1/12/19 *	W	1/0	0	0	0	0.0	0.0	0	0	0	0	0	0	0	0
at NO 1/20/19) ^ VV	1/0	0	0	0	0.0	0.0	0	0	0	0	0	0	0	0



TRANSACTIONS: Signed with the Rams as a free agent (4/29/19)...released from Rams practice squad (9/11/18)...signed to the Rams practice squad (9/2/18)...waived by the Rams (8/31/19)...signed by the Rams as an undrafted rookie free agent (5/1/18).

PRO: Originally signed with the Rams as an undrafted free agent following the 2018 NFL Draft.

2018 SEASON: Spent Week1 on the Rams practice squad.

COLLEGE: Completed five seasons with the Spartans...two-time honorable mention All-Mountain West...four-year starter at left guard...also started at center...played and started in 42 games, 36 consecutive starts during his college career...as a senior in 2017, named a co-captain at the start of the season season...started the first six games of the season at left guard and the seventh game of the year at center...missed the final six games of the season due to injury...in 2016, as a junior, received honorable mention

All-Mountain West for the second season in a row...one-of-two players on the team and the only player on offense to start all 12 games...started 10 games at left guard and two at center... as a sophomore in 2015, named honorable mention All-Mountain West...started all 13 games...one-of-four sophomores to start in every game in the offensive line...part of an offensive line that paved the way for at least 2,000 rushing and 2,000 passing yards in the regular season...played in 10 games as a redshirt freshman in 2014...redshirted his first season on campus in 2013.

PERSONAL: A native of Pago Pago, American Samoa...justice studies major at SJSU...would like to become a Marine or enlist in the Army...came to the United States in 1998 when the family relocated to Hawaii prior to settling in the San Diego area...played all of the offensive line positions and was a defensive tackle during his high school career...a three-time All-Avocado East League selection and a two-time first-team All-North County choice.



TRANSACTIONS: Selected by the Rams in the third round (69th overall) of the 2017 NFL Draft (4/29/17).

PRO: Started 14-of-23 games career played...led the Rams in receiving yards (869) and ranked second in receptions (62) in his first professional season...named to the PFWA All-Rookie team in 2017.

2018 SEASON: Placed on injured reserve (11/19/18)...at Oakland (9/10): Started at wide receiver...hauled in five receptions for 52 yards and one touchdown...vs. Arizona (9/16): Notched six receptions for 63 yards...served as the holder on one successful field goal and PAT attempt...vs. Chargers (9/23): Tallied four catches for 71 yards and a touchdown...registered a long of 53 yards...crossed the 1,000-yard receiving mark for his career... added one rushing attempt...vs. Vikings (9/27): Posted personal bests across the board including nine receptions for 162 yards and two touchdowns...averaged 18.0 yards per reception...recorded a new career-long 70-yard reception for a touchdown...also the longest scoring play for the team this season...added one punt return for four yards...at Seattle (10/7): Notched six catches for 90 yards and one touchdown...his third-consecutive game with a touchdown catch...averaged 15.0 yards per reception...left the game with an injury and did not play the second half...at Denver (10/14): Started at wide receiver...played 28 offensive snaps prior to leaving the game due to injury...recorded one rushing attempt for 12 yards...at San Francisco (10/21): Declared inactive...vs. Green Bay (10/28): Declared inactive...at New Orleans (11/4): Started at wide receiver...caught five passes for 89 yards, one touchdown and an average of 17.8 yards per catch...his longest reception was a 41-yard touchdown in the fourth quarter...set a new single-season career-high with six receiving touchdowns... named an honorary team captain...vs. Seattle (11/11): Started at wide receiver...hauled in five passes for 39 yards prior to leaving the game with an injury in the fourth quarter...recorded his 100th career reception to become the 60th player to reach the century mark for receptions in Rams history...his longest reception was 25 yards.

2017 SEASON: Started in six-of-15 games and played in one postseason game...tallied 62 receptions for 869 yards and five touchdowns in regular season action...led the team in receiving yards...set the Rams rookie record for receptions...named to PFWA All-Rookie team...Wild Card vs. Atlanta (1/6/18): Saw action at wide receiver...tallied eight receptions for 69 yards and one touchdown...became the first Rams rookie in franchise history to catch eight passes in a postseason game...at Tennessee (12/24): Started at wide receiver...registered four receptions for 65 yards and one touchdown...vs. Philadelphia (12/10): Started at wide receiver...hauled in five receptions for a career-high 118 yards, including a career-long 64-yard reception and one touchdown...posted his second-career 100-plus yard game... at Arizona (12/3): Started at wide receiver...registered five receptions for 68 yards...vs. New Orleans (11/26): Saw action at wide receiver...recorded a career high in receptions (eight)

for 116 receiving yards...first 100-plus yard game of his career... at Minnesota (11/19): Started at wide receiver...hauled in six receptions for 64 yards...at New York Giants (11/5): Made first career start at wide receiver...recorded three receptions for 54 yards...vs. Arizona (10/22): Saw action at wide receiver...hauled in four receptions for 51 yards and a touchdown...at Dallas (10/1): Saw action at wide receiver...had five receptions for 60 yards and a touchdown...vs. Indianapolis (9/10): Saw action at wide receiver and had four receptions for a game-high 76 yards and a touchdown.

COLLEGE: Kupp was a consensus FCS All-American for the four-straight seasons...earned First-Team All-America honors on all eight 2016 teams announced, bringing his total of All-America honors won in four seasons to 30 (all first-team, including nine in 2013, six in 2014, seven in 2015 and eight in 2016)...in addition, he earned 14 different national player of the year accolades in his career and was a three-time Academic All-America selection... in 2016, Kupp became the first wide receiver and just the fourth player overall in the 54-year history of the Big Sky Conference to earn First Team All-Big Sky honors four seasons...in 2015, Kupp became only the second wide receiver in 42 years to capture the Big Sky Conference Offensive MVP Award, then became one of only 10 repeat winners in league history in 2016...also a two-time team co-captain, honored four times on the Big Sky Conference All-Academic team and was twice selected as an Academic All-Star by the FCS Athletic Director's Association...he was honored as Big Sky Conference Player of the Week six times in his career - four times on offense and twice on special teams... Kupp established 15 FCS, 11 Big Sky and 26 EWU records in his illustrious 52-game Eastern career (all as a starter), and added a collegiate all-division mark...his 6,464 yards, 428 receptions, 73 touchdown catches, 124.3 average yards per game and 1.40 average touchdowns per game were all FCS records.

PERSONAL: Attended Davis High School where he was a twoway All-State selection...earned First-Team 4A All-State honors as a defensive back and honorable mention accolades as a wide receiver from the Associated Press...finished his senior season with 60 receptions for 1,059 yards (17.7 per catch) and 18 touchdowns, and scored 22 total touchdowns to set a school record...married to the former Anna Croskrey...parents are Craig and Karin Kupp, who were both inducted into the Pacific Lutheran University Hall of Fame in 2003...his father was a fifth-round draft pick by the New York Giants in 1990 and played in 1991 for the Phoenix Cardinals and the Dallas Cowboys...his grandfather, Jake Kupp, was an offensive lineman for the University of Washington and was drafted by the Dallas Cowboys in the 1964 NFL draft and played from 1964-75 with stints with the Washington Redskins, New Orleans Saints and Atlanta Falcons...he was named to the NFL All-Rookie team and was inducted into the New Orleans Saints Hall of Fame in 1991...earned his bachelor's degree in economics. He and his wife, Anna, have one son.

COOPER KUPP NFL STATISTICS



REGULAR S	EASON
Receiving	

			Receivi			Rushi	ng				
Team	G/S	No.	Yards	Avg.	Long	TD	Att.	Yards	Avg.	Long	TD
Los Angeles Rams	15/6	62	869	14.0	64	5	0	0	0.0	0	0
Los Angeles Rams	8/8	40	566	14.2	70t	6	4	25	6.3	12	0
· ·	23/14	102	1,435	14.1	70t	11	4	25	6.3	12	0
	Los Angeles Rams	Los Angeles Rams 15/6 Los Angeles Rams 8/8	Los Angeles Rams 15/6 62 Los Angeles Rams 8/8 40	Team G/S No. Yards Los Angeles Rams 15/6 62 869 Los Angeles Rams 8/8 40 566	Team G/S No. Yards Avg. Los Angeles Rams 15/6 62 869 14.0 Los Angeles Rams 8/8 40 566 14.2	Receiving Team G/S No. Yards Avg. Long Los Angeles Rams 15/6 62 869 14.0 64 Los Angeles Rams 8/8 40 566 14.2 70t	Receiving Team G/S No. Yards Avg. Long TD Los Angeles Rams 15/6 62 869 14.0 64 5 Los Angeles Rams 8/8 40 566 14.2 70t 6	Receiving Team G/S No. Yards Avg. Long TD Att. Los Angeles Rams 15/6 62 869 14.0 64 5 0 Los Angeles Rams 8/8 40 566 14.2 70t 6 4	Team G/S No. Yards Avg. Long TD Att. Yards Los Angeles Rams 15/6 62 869 14.0 64 5 0 0 Los Angeles Rams 8/8 40 566 14.2 70t 6 4 25	Receiving Rushing Team G/S No. Yards Avg. Long TD Att. Yards Avg. Los Angeles Rams 15/6 62 869 14.0 64 5 0 0 0.0 Los Angeles Rams 8/8 40 566 14.2 70t 6 4 25 6.3	Receiving Rushing Team G/S No. Yards Avg. Long TD Att. Yards Avg. Long Los Angeles Rams 15/6 62 869 14.0 64 5 0 0 0.0 0 Los Angeles Rams 8/8 40 566 14.2 70t 6 4 25 6.3 12

					POS	TSEASO	N								
	Receiving Rushing														
Year	Team	G/S	No.	Yards	Avg.	Long	TD	Att.	Yards	Avg.	Long	TD			
2017	Los Angeles Rams	1/0	8	69	8.6	15	1	0	0	0.0	0	0			
Totals	· ·	1/0	8	69	8.6	15	1	0	0	0.0	0	0			

Additional Career Statistics: Returned one punt for four yards vs. Minnesota (9/27/18).

COOPER KUPP GAME-BY-GAME



2018 Los Angeles Rams

			Rec	eiving					Rushi	ng		
Game	W/L	P/S	No.	Yards	Avg.	Long	TD	Att.	Yards	Ävg.	Long	TD
at Oak 9/10	W	1/1	5	52	10.4	12	1	2	10	8.0	12	0
Ari 9/16	W	1/1	6	63	10.5	29	0	0	0	0.0	0	0
LAC 9/23	W	1/1	4	71	17.8	53t	1	1	-3	-3.0	-3	0
Min 9/27	W	1/1	9	162	18.0	70t	2	0	0	0.0	0	0
at Sea 10/7	W	1/1	6	90	15.0	27	1	0	0	0.0	0	0
at Den 10/14	W	1/1	0	0	0.0	0	0	1	12	12.0	12	0
at SF 10/21	W	0/0			De	clared i	nactiv	е				
GB 10/28	W	0/0			De	clared i	nactiv	е				
at NO 11/4	L	1/1	5	89	17.8	41t	1	0	0	0.0	0	0
Sea 11/11	W	1/1	5	39	7.8	25	0	0	0	0.0	0	0
KC 11/19	W	0/0			Inju	ired res	serve ((IR)				
at Det 12/2					,			,				
at Chi Phi 12/9												
Phi 12/16												
at Ari 12/23												
SF 12/30												
Totals	10-1	8/8	40	566	14.2	70t	6	4	25	6.3	12	0

2017 Los Angeles Rams Receiving

2017 LUS	Angele	s Ra	1115									
	_		Rec	eiving					Rushi			
Game	W/L	P/S	No.	Yards	Avg.	Long	TD	Att.	Yards	Ävg.	Long	TD
Ind 9/10	W	1/0	4	76	19.0	28	1	0	0	0.0	0 _	0
Was 9/17	L	1/0	3	33	11.0	17	0	0	0	0.0	0	0
at SF 9/21	W	1/0	2	17	17.0	13	0	0	0	0.0	0	0
at Dal 10/1	W	1/0	5	60	12.0	24	1	0	0	0.0	0	0
Sea 10/8	L	1/0	3	44	14.7	19	0	0	0	0.0	0	0
at Jax 10/15	W	1/0	2	35	17.5	22	0	0	0	0.0	0	0
Ari 10/22	W	1/0	4	51	12.8	18	1	0	0	0.0	0	0
at NYG 11/5	W	1/1	3	54	18.0	35	0	0	0	0.0	0	0
Hou 11/12	W	1/0	6	47	7.8	19	0	0	0.	0.0	0	0
at Min 11/19	L	1/1	6	64	10.7	23	0	0	0	0.0	0	0
NO 11/26	W	1/0	8	116	14.5	53	0	0	0	0.0	0	0
at Ari 12/3	W	1/1	5	68	13.6	25	0	0	0	0.0	0	0
Phi 12/10	L	1/1	5	118	23.6	64	1	0	0	0.0	0	0
at Sea 12/17	W	1/1	2	21	10.5	15	0	0	0	0.0	0	0
at Ten 12/24	W	1/1	4	65	16.3	34	1	0	0	0.0	0	0
SF 12/31	L				Dic	d Not P	lay					
Totals	11-5	15/6	62	869	14.0	64	5	0	0	0.0	0	0

Au 1/0/10	L	1/0	0	69	0.0	10		U	U	0.0	U	(
Totals	0-1	1/0	8	69	8.6	15	1	0	0	0.0	0	



53 LAWLER

Defensive Line // SMU // Pottsboro, Texas

Ht./Wt.: 6-4/265

NFL Exp.: 2nd (2nd Rams) GP/GS, (Playoffs): 16/0, (3/0)

Birth Date: 12/23/1994

Acquired: D7B-2018 (No. 244)

TRANSACTIONS: Selected by the Rams in the seventh round (244th overall) of the 2018 NFL Draft (4/28/18).

2018 SEASON: Appeared in all 16 regular season games and three postseason contests, including Super Bowl LIII...tallied four tackles (three solo) during the regular season...added two special teams tackles...at Oakland (9/10): Made his NFL debut..saw action on defense and special teams...recorded one tackle for loss...at Denver (10/14): Saw action at linebacker and on special teams...notched one tackle on defense...vs. Green Bay (10/28): Saw action on special teams...recorded one special teams tackle...vs. Philadelphia (12/16): Saw action on special teams... registered one tackle on special teams...vs. San Francisco (12/30): Saw action on defense and special teams...notched two total tackles (one solo) on defense...Divisional Round vs. Dallas (1/12/19): Made postseason debut...saw action on special teams... Championship Round at New Orleans (1/20/19): Saw action on special teams...Super Bowl LIII (2/3/19): Saw action on defense and special teams.

COLLEGE: As a senior in 2017, started all 13 games for the Mustangs...tied for the national lead with three blocked kicks... was second on the team with 74 tackles (42 solo stops)...had 15.5 tackles for loss, 9.5 sacks and 10 quarterback hurries (all team highs)...registered 4.0 sacks against UConn, tied for most in a game at SMU...ranked sixth nationally in sacks per game

(0.73)...finished 13th among active FBS players in sacks (20.5) moved up to a tie for second on SMU's all-time list with 20.5 career sacks...his 9.5 sacks in 2017 placed him tied for fifth in a season at SMU...finished his career in the top 15 among active leaders for assisted sacks (ninth), sack yards (11th), tackles for loss yards (11th), total tackles for loss (12th), total sacks (13th) and solo sacks (14th)...in 2016, as a junior, started all 12 games at defensive end...named First-Team All-American Athletic Conference, becoming the first Mustang defensive lineman since 2012 to be named first-team all-conference... anchored the Mustang defense finishing fifth in the AAC in tackles for loss (15) and tied for sixth in sacks (6.0)...ranked second on the team with 65 tackles...started all 12 games at defensive end in 2015 as a sophomore...posted a team-high 64 tackles and nine tackles for loss...recorded 5.0 sacks, two QB hurries and a forced fumble...blocked a field goal that was returned for a touchdown... as a redshirt freshman in 2014, played in all 12 games...made 23 tackles (12 solo)...added two QBHs...appeared in some goalline offensive sets, catching a two-point conversion at Tulsa and hauling in a three-yard touchdown reception against USF... redshirted as a true freshman in 2013.

PERSONAL: A two-time District MVP...named First-Team 2A All-State selection and the All-State Defensive MVP (*Associated Press*)...earned additional letters in basketball, baseball, powerlifting and track.

JUSTIN LAWLER NFL STATISTICS



REGULAR SEASON Tackles Interceptions Fumbles															
Year Team G/S Total Solo Asst. Sacks Yards Int. Yards Long TD PI													FF	FR	Yards
<u>2018</u>	Los Angeles Rams	16/0	4	3	1	0.0	0.0	0	0	0	0	0	0	0	0
Totals					1	0.0	0.0	0	0	0	0	0	0	0	0
					P	OSTSE	ASON								
			Tackle	es					Inter	ception	S		Fur	nbles	
Year	Team	Int.	Yards	Long	TD	PD	FF	FR	Yards						
Year Team G/S Total Solo Asst. Sacks Yards Int. Yards Long TD 2018 Los Angeles Rams 3/0 0 0 0 0.0 0.0 0 0 0 0													0	0	0
Totals		3/0	0	0	0	0.0	0.0	0	0	0	0	0	0	0	0

Additional Career Statistics: Special teams tackles: Rams 2018 (2).

JUSTIN LAWLER GAME-BY-GAME



2018 Los /			Ran			٠.									
Game	W/L	P/S		S	Α	Sk	Yds	Int	Yds	Lg	TD	PD			Yds
at Oak 9/10	W	1/0	1	1	0	0.0	0.0	0	0	0	0	0	0	0	0
Ari 9/16	W	1/0	0	0	0	0.0	0.0	0	0	0	0	0	0	0	0
LAC 9/23	W	1/0	0	0	0	0.0	0.0	0	0	0	0	0	0	0	0
Min 9/27	W	1/0	0	0	0	0.0	0.0	0	0	0	0	0	0	0	0
at Sea 10/7	W	1/0	0	0	0	0.0	0.0	0	0	0	0	0	0	0	0
at Den 10/14	W	1/0	1	1	0	0.0	0.0	0	0	0	0	0	0	0	0
at SF 10/21	W	1/0	0	0	0	0.0	0.0	0	0	0	0	0	0	0	0
GB 10/28	W	1/0	0	0	0	0.0	0.0	0	0	0	0	0	0	0	0
at NO 11/4	L	1/0	0	0	0	0.0	0.0	0	0	0	0	0	0	0	0
Sea 11/11	W	1/0	0	0	0	0.0	0.0	0	0	0	0	0	0	0	0
KC 11/19	W	1/0	0	0	0	0.0	0.0	0	0	0	0	0	0	0	0
at Det 12/2	W	1/0	0	0	0	0.0	0.0	0	0	0	0	0	0	0	0
at Chi 12/9	L	1/0	0	0	0	0.0	0.0	0	0	0	0	0	0	0	0
Phi 12/16	L	1/0	0	0	0	0.0	0.0	0	0	0	0	0	0	0	0
at Ari 12/23	W	1/0	Õ	Õ	Õ	0.0	0.0	Õ	Õ	Õ	Õ	Õ	Õ	Õ	Ŏ
SF 12/30	W	1/0	2	1	1	0.0	0.0	0	0	0	0	0	0	0	0
Totals	13-3	16/0	4	3	1	0.0	0.0	0	0	0	0	0	0	0	0
2018 Postsea															
Game	W/L	P/S	Т	S	Α	Sk	Yds	Int	Yds	Lg	TD	PD			Yds
Dal 1/12/19 *	W	1/0	0	0	0	0.0	0.0	0	0	0	0	0	0	0	0
at NO 1/20/19) ^ W	1/0	0	0	0	0.0	0.0	0	0	0	0	0	0	0	0



TRANSACTIONS: Signed with the Los Angeles Rams as an undrafted free agent (5/6/16).

PRO: Fourth-year pro, has played in all 48 regular season games (21 starts) and four postseason games (three starts) since joining the team as an undrafted free agent in 2016...selected to the 2018 Pro Bowl as a special teamer...earned Associated Press Second-Team All-Pro honors for his performance on special teams in 2018...tallied 169 career tackles (117 solo), 5.0 sacks, four interceptions and 16 passes defensed...registered first-career sack and first-career interception in Week 16 win over the Titans to clinch the NFC West for the first time since 2003.

2018 SEASON: Started all 16 regular season games and three postseason contests, including Super Bowl LIII...Ied the team with 125 tackles (90 solo), 4.0 sacks, 13 passes defensed, 4.0 sacks and three interceptions including one returned for a touchdown... his 125 tackles were the 10th-most in the NFL in 2018...added two blocked punts and one punt deflection...at Oakland (9/10): Started at linebacker and saw action on special teams...recorded a team-high 13 tackles (11 solo), one interception and one pass defensed...vs. Chargers (9/23): Recorded a team-leading 10 tackles (five solo), one pass defensed and a blocked punt, the third of his career...all three blocked punts have come since the beginning of the 2017 season...played all 52 defensive snaps... vs. Minnesota (9/27): Notched nine total tackles (five solo), two passes defensed and one tackle for loss...played all 74 defensive snaps...at Seattle (10/7): Tallied eight tackles (three solo) and two passes defensed...recorded a pass deflection in four of the first five games of the season...his second consecutive game with multiple passes defensed...played all 60 defensive snaps...deflected a punt in the first quarter...at Denver (10/14): Started at linebacker and saw action on special teams...recorded five tackles (four solo) and two passes defensed...his third consecutive game with multiple passes defensed...played all 66 defensive snaps...at San Francisco (10/21): Started at linebacker and saw action on special teams...notched a teamhigh 10 tackles (eight solo), 2.0 sacks, three tackles for loss and two quarterback hits...blocked a punt out of the end zone for a safety...his second blocked punt of the season and the fourth of his career...marks his second-consecutive season with multiple blocked punts...vs. Green Bay (10/28): Started at linebacker and saw action on special teams...tallied a team-high eight tackles (seven solo), one tackle for loss and one quarterback hit...recorded 1.0 sack for a 14-yard loss...recorded a sack in consecutive weeks for the first time in his career...vs. Seattle (11/11): Started at linebacker and saw action on special teams... shared the team lead in tackles with nine (six solo) and one for loss and one pass deflection... played 67-of-68 defensive snaps... at Detroit (12/2): Started at linebacker and saw action on special teams...totaled four tackles (two solo) including two for loss, 1.0 sack, one quarterback hit and one pass defensed...at Chicago (12/9): Started at linebacker and saw action on special teams... notched six tackles (five solo) including one for loss...reached 100 total tackles in a single season for the first time in his career...at Arizona (12/23): Started at linebacker and saw action on special teams...posted a team-leading nine tackles (seven solo) on defense...added one pass defensed...vs. San Francisco (12/30): Started at linebacker and saw action on special teams...totaled

four tackles (three solo) and two passes defensed...notched two interceptions and returned one for his first touchdown of his career...marked his second and third interceptions of the season... Divisional Round vs. Dallas (1/12/19): Started at linebacker and saw action on special teams...tied for the team lead in tackles with seven (five solo) including one tackle for loss...added one pass defensed and one quarterback hit...Championship Round at New Orleans (1/20/19): Started at linebacker and saw action on special teams...led the team with 12 tackles (11 solo), a new postseason career high...played all 67 defensive snaps...Super Bowl LIII (2/3/19): Started at linebacker and saw action on special teams...played all 72 defensive snaps...led the team with 10 tackles (six solo)...added two passes defensed and his first-career postseason interception.

2017 SEASON: Played in all 16 games with four starts and played in one postseason game...recorded 31 tackles (19 solo), one sack, three passes defensed, one forced fumble and one interception... vs. Indianapolis (9/10): Saw action at linebacker and forced a fumble and added solo one tackle...also tallied one special teams tackle...at San Francisco (9/21): Saw action at linebacker and on special teams and registèred one solo tackle...at Jacksonville (10/16): Saw action at outside linebacker and on special teams... collected two tackles...blocked a punt that was returned for a touchdown...vs. Arizona (10/22): Saw action at outside linebacker and on special teams...registered his first career pass defensed... tallied three special teams tackles...at New York Giants (11/5): Saw action on defense and on special teams...collected two solo tackles and one pass defensed ... blocked a Brad Wing punt in the third quarter...his second blocked punt of the season...vs. Philadelphia (12/10): Started at outside linebacker...recorded four tackles (three solo) and one quarterback hit...added one tackle on special teams...at Seattle (12/17): Saw action on defense and on special teams...collected four tackles (two solo), including one for loss...added two tackles on special teams...at Tennessee (12/24): Started at linebacker for an injured LB Mark Barron and saw action on special teams...recorded a career-high seven tackles (three solo), including one for loss...also notched one pass defensed, his first career interception and a sack...vs. San Francisco (12/31): Started at linebacker and saw action on special teams...totaled a career-high eight tackles (five solo)... Wild Card vs. Atlanta (1/6/18): Saw action at linebacker and on special teams...notched one special teams tackle.

2016 SEASON: Played in all 16 games on defense and special teams...finished his rookie season with 13 tackles and nine special teams tackles...recipient of the Carroll Rosenbloom Memorial Award as the club's top rookie...vs. New York Giants (10/23): Recorded a personal-best two special teams tackles...vs. Miami (11/20): Played on defense and special teams...recorded his first career tackle...at New Orleans (11/27): Registered two tackles (one solo)...added one special teams tackle...at New England (12/4): Notched a career-high six tackles (five solo)...added one special teams tackle...vs. Arizona (1/1): Led the team with two special teams tackles.

COLLEGE: Played in 49 games...registered 178 career tackles (100 solo), 12.0 sacks, six passes defensed, three forced fumble, and two fumble recoveries...in 2015, started all 13 games... garnered 65 tackles (39 solo), 6.0 sacks, and two passes

defensed...named honorable mention All-Pac-12...finished 10th in the Pac-12 in sacks (6.0)...in 2014, played in all 14 games with four starts...collected 37 tackles (22 solo), 1.0 sack, one forced fumble, and one fumble recovery...in 2013, started all 13 games at defensive end...made 62 tackles, 5.0 sacks, two passes defensed, one forced fumble and one fumble recovery...in 2012, played in nine games, had 14 tackles (six solo) and one forced fumble.

PERSONAL: Attended Mount Miguel High School...named first-team All-CIF San Diego Section and First-Team All-East County as both a junior and senior at defensive end...as a senior, helped Mount Miguel to an 8-2 record and a berth in the quarterfinals of the CIF San Diego Section Division IV playoffs...also played basketball.

CORY LITTLETON NFL STATISTICS



	REGULAR SEASON Tackles Interceptions Fumbles														
		ception	S		Fur	nbles									
Year	Team	Sacks	Yards	Int.	Yards	Long	TD	PD	FF	FR	Yards				
2016	Los Angeles Rams	16/1	13	8	5	0.0	0.0	0	0	0	0	0	0	0	0
2017	Los Angeles Rams	16/4	31	19	12	1.0	6.0	1	2	0	0	4	1	0	0
2018	Los Angeles Rams	16/16	125	90	35	4.0	43.0	3	48	22	1	13	0	0	0
Totals	-	5.0	49.0	4	50	22	1	17	1	0	0				

POSTSEASON

			Tackie	25				inter	ception	S		rur	nbies		
Year	Team	G/S	Total	Solo	Asst.	Sacks \	Yards	Int.	Yards	Long	TD	PD	FF	FR	Yards
2017	Los Angeles Rams	1/0	0	0	0	0.0	0.0	0	0	0	0	0	0	0	0
<u>2018</u>	Los Angeles Rams	3/3	29	22	7	0.0	0.0	1	0	0	0	3	0	0	0
Totals	<u> </u>	4/3	29	22	7	0.0	0.0	1	0	0	0	3	0	0	0

Additional Career Statistics: Blocked Punt: 2018 (2), 2017 (2); Deflected Punt: 2018 (1); Special Teams Tackles: 2017: (7), 2016: (9); Postseason: 2018 (1).

CORY LITTLETON GAME-BY-GAME



2018 Los /	2018 Los Angeles Rams Game W/L P/S T S A Sk Yds Int Yds La TD PD FF FR Yds														
						OI-	V-I-	14	V-I-		TD	-			V-I-
Game	W/L	P/S	T	S	A 2	Sk	Yds	Int	Yds	Lg	ΤĎ	PD	FΕ		
at Oak 9/10	W	1/1	13	11		0.0	0.0	1	7	0	0	1	0	0	0
Ari 9/16	W	1/1	3	3	0	0.0	0.0	0	0	0	0	0	0	0	0
LAC 9/23	W	1/1	10	5	5	0.0	0.0	0	0	0	0	1	0	0	0
Min 9/27	W	1/1	9	5	4	0.0	0.0	0	0	0	0	2	0	0	0
at Sea 10/7	W	1/1	8	3	5	0.0	0.0	0	0	0	0	2	0	0	0
at Den 10/14	W	1/1	5	4	1	0.0	0.0	0	0	0	0	2	0	0	0
at SF 10/21	W	1/1	10	8	2	2.0	19.0	0	0	0	0	0	0	0	0
GB 10/28	W	1/1	8	7	1	1.0	14.0	0	0	0	0	0	0	0	0
at NO 11/4	L	1/1	9	7	2	0.0	0.0	0	0	0	0	0	0	0	0
Sea 11/11	W	1/1	8	6	2	0.0	0.0	0	0	0	0	1	0	0	0
KC 11/19	W	1/1	8	7	1	0.0	0.0	0	0	0	0	0	0	0	0
at Det 12/2	W	1/1	4	2	2	1.0	10.0	0	0	0	0	1	0	0	0
at Chi 12/9	Ĺ	1/1	7	5	2	0.0	0.0	Õ	Õ	Õ	Õ	Ó	Õ	Õ	Õ
Phi 12/16	L	1/1	10	7	3	0.0	0.0	0	0	0	0	0	0	0	0
at Ari 12/23	W	1/1	9	7	2	0.0	0.0	Õ	Õ	Õ	Õ	1	Õ	Õ	Õ
SF 12/30	W	1/1	4	3	1	0.0	0.0	ž	41	22	ĭ	2	ŏ	ŏ	ŏ
Totals		16/16	125	90	35	4.0	43.0	3	48	22	1	13	0	0	Ö
2018 Postsea	aeon														
Game	W/L	P/S	Т	S	Α	Sk	Yds	Int	Yds	Lg	TD	PD	FF	FR	Yds
Dal 1/12/19 *	W	1/1	7	5	2	0.0	0.0	0	0	0	0	1	0	0	0
at NO 1/20/19		1/1	12	11	1	0.0	0.0	ő	0	Ô	0	Ó	ő	Õ	0
NE 2/3/19!	ĭ	1/1	10	6	4	0.0	0.0	1	0	Ő	Ô	2	ñ	Õ	Ő
Totals	2-1	3/3	29	22	7	0.0	0.0	1	0	0	ŏ	3	ŏ	ŏ	
* Denotes NF															
Super Bowl L		SIOI IAI	ııay	on G	ante,	טכ	10163	I VII C	Cilali	ihioi k	oi iib G	aille	: D	טוטופ	
Suber DOMI L	Ш														

2016 Los A	2016 Los Angeles Rams Game W/L P/S T S A Sk Yds Int Yds Lg TD PD FF FR Yds														
Game	W/L	P/S	Т	S	Α	Sk	Yds	Int	Yds	Lg	TD	PD	FF	FR \	/ds
at SF 9/12	L	1/0	0	0	0	0.0	0.0	0	0	Õ	0	0	0	0	0
Sea 9/18	W	1/0	0	0	0	0.0	0.0	0	0	0	0	0	0	0	0
at TB 9/25	W	1/0	0	0	0	0.0	0.0	0	0	0	0	0	0	0	0
at Ari 10/2	W	1/0	0	0	0	0.0	0.0	0	0	0	0	0	0	0	0
Buf 10/9	L	1/0	0	0	0	0.0	0.0	0	0	0	0	0	0	0	0
at Det 10/16	L	1/0	0	0	0	0.0	0.0	0	0	0	0	0	0	0	0
NYG 10/23	L	1/0	0	0	0	0.0	0.0	0	0	0	0	0	0	0	0
Car 11/6	L	1/0	0	0	0	0.0	0.0	0	0	0	0	0	0	0	0
at NYJ 11/13	W	1/0	0	0	0	0.0	0.0	0	0	0	0	0	0	0	0
Mia 11/20	L	1/0	1	0	1	0.0	0.0	0	0	0	0	0	0	0	0
at NO 11/27	L	1/0	2	1	1	0.0	0.0	0	0	0	0	0	0	0	0
at NE 12/4	L	1/0	6	5	1	0.0	0.0	0	0	0	0	0	0	0	0
Atl 12/11	L	1/1	2	1	0	0.0	0.0	0	0	0	0	0	0	0	0
at Sea 12/15	L	1/0	2	1	1	0.0	0.0	0	0	0	0	0	0	0	0
SF 12/24	L	1/0	0	0	0	0.0	0.0	0	0	0	0	0	0	0	0
Ari 1/1/17	L	1/0	0	0	0	0.0	0.0	0	0	0	0	0	0	0	0
Totals	4-12	16/1	13	8	5	0.0	0.0	0	0	0	0	0	0	0	0

2017 Los /	Ange	les F	Ran	ns											
Game	W/L	P/S	Т	S	Α	Sk	Yds	Int	Yds	Lg	TD	PD	FF	FR	Yds
Ind 9/10	W	1/0	1	1	0	0.0	0.0	0	0	0	0	0	1	0	0
Was 9/17	L	1/0	0	0	0	0.0	0.0	0	0	0	0	0	0	0	0
at SF 9/21	W	1/0	1	1	0	0.0	0.0	0	0	0	0	0	0	0	0
at Dal 10/1	W	1/0	0	0	0	0.0	0.0	0	0	0	0	0	0	0	0
Sea 10/8	L	1/1	2	2	0	0.0	0.0	0	0	0	0	0	0	0	0
at Jax 10/15	W	1/0	2	0	2	0.0	0.0	0	0	0	0	0	0	0	0
Ari 10/22	W	1/0	0	0	0	0.0	0.0	0	0	0	0	1	0	0	0
at NYG 11/5	W	1/0	2	2	0	0.0	0.0	0	0	0	0	1	0	0	0
Hou 11/12	W	1/0	0	0	0	0.0	0.0	0	0	0	0	1	0	0	0
at Min 11/19	L	1/0	0	0	0	0.0	0.0	0	0	0	0	0	0	0	0
NO 11/26	W	1/0	0	0	0	0.0	0.0	0	0	0	0	0	0	0	0
at Ari 12/3	W	1/0	0	0	0	0.0	0.0	0	0	0	0	0	0	0	0
Phi 12/10	L	1/1	4	3	1	0.0	0.0	0	0	0	0	0	0	0	0
at Sea 12/17	W	1/0	4	2	2	0.0	0.0	0	0	0	0	0	0	0	0
at Ten 12/24	W	1/1	7	3	4	1.0	6.0	1	2	0	0	1	0	0	0
SF 12/31	L	1/1	8	5	3	0.0	0.0	0	0	0	0	0	0	0	0
Totals	11-5	16/4	31	19	12	1.0	6.0	1	2	0	0	4	1	0	0

2017 Postse	ason														
Game	W/L	P/S	Т	S	Α	Sk	Yds	Int	Yds	Lg	TD	PD	FF	FR	Yds
Atl 1/6/18 *	L	1/0	0	0	0	0.0	0.0	0	0	Õ	0	0	0	0	0
Totals	0-1	1/0	0	0	0	0.0	0.0	0	0	0	0	0	0	0	0
* Denotes NF	C Wild	Card	Gai	me											



TRANSACTIONS: Signed by the Rams as an unrestricted free agent (3/21/19)...declared free agent (3/13/19)...resigned with the Packers (4/17/15)...signed by Green Bay as a first-round draft choice (26th overall) in the 2009 NFL Draft (7/30/09).

PRO: Eleventh year pro, ranks No. 1 on the Packers' all-time list (since 1982) with 83.5 career sacks and is tied for No. 1 in franchise history (since 1982) with four 10-sack seasons (DEs Reggie White and Kabeer Gbaja-Biamila)...earned six Pro Bowl selections in his first nine seasons, two more than any Packers linebacker and tied with White for the second-most selections by a defensive player in team history, trailing only S Willie Wood (eight)...has 11 sacks in 15 career playoff games, the most in Packers franchise postseason history (since 1982) and tied for No. 5 in NFL playoff history...joined former DE Julius Peppers (84 and seven) as the only players in the NFL with 80-plus sacks (80) and five-plus interceptions (six) from 2009-17...named First-Team All-Pro by *The Associated Press* in 2010, the first Green Bay linebacker to earn that honor since Tim Harris in 1989. Finished second to Pittsburgh S Troy Polamalu in the AP's Defensive Player of the Year voting in 2010.

2018 SEASON: Started all 16 games at OLB and recorded 41 tackles (31 solo), 3.5 sacks, nine tackles for a loss (No. 4 on the team), a team-high nine QB hits, a team-high 19 QB pressures and a forced fumble...vs. Minnesota (9/16): Posted three tackles (two solo)...added two QB pressures and a QB hit...at Washington (9/23): Recorded two tackles (both solo)...added a QB hit...vs. Buffalo (9/30): Posted six tackles (three solo)...tallied three QB pressures (tied for team lead)...early in the second quarter, came free from the left side to bring down QB Josh Allen for a shared 9-yard sack with LB Nick Perry...vs. San Francisco (10/15): Posted three tackles (two solo) and a sack...on a critical third down late in the game with the Packers trailing, 30-23, fought off a block to get to QB C.J. Beathard for a 12-yard sack as the Packers forced a three-and-out...at Los Angeles (10/28): Finished with a season-high eight tackles (seven solo)...added a sack, a QB pressure and a QB hit...at New England (11/4): Posted two tackles (one solo)...vs. Miami (11/11): Recorded an assisted tackle and a team-high three QB hits...at Seattle (11/15): Recorded three tackles (all solo)...posted two tackles for loss... added a forced fumble, two QB pressures and a QB hit...on the first play from scrimmage, punched the ball out from RB Chris Carson on a run up the middle, the 15th forced fumble of his career and one that was recovered by Green Bay...at Minnesota (11/25): Posted four tackles (all solo), including two tackles for loss...vs. Atlanta (12/9): Posted three tackles (all solo)...tallied two tackles for loss, 1.0 sack and a QB hit...at Chicago (12/16): Recorded one solo tackle...vs. Detroit (12/30): Tallied two tackles (one solo)...added a team-high three QB pressures.

2017 SEASON: Started all 14 games he played in (nine at LOLB, five at ROLB)...posted 52 tackles (33 solo), 11 tackles for loss (tied for second on the team), a team-high 7.5 sacks, a fumble recovery, three passes defensed, 15 QB hits and 20 QB pressures...led the team in sacks for the seventh time in his career, a franchise record...was named an alternate for the Pro Bowl...at Atlanta (9/17): Finished with five tackles (all solo), 1.5 sacks, three tackles for loss, three QB pressures and a QB hit... vs. Chicago (9/28): Posted three tackles (all solo), 1.0 sack, a



forced fumble, a QB pressure and two QB hits...became the all-time franchise leader in sacks (since 1982) on the Packers' first defensive play...at Minnesota (10/15): Finished with two tackles (both solo), including a tackle for a loss, a fumble recovery and two QB hits...early in the second quarter, scooped up a RB Jerick McKinnon fumble at the Green Bay 19-yard line and returned it down the sideline 63 yards to the Minnesota 18-yard line...vs. Baltimore (10/19): Was limited to just 13 snaps before departing the game early in the second quarter due to injury...on Baltimore's first possession, sacked QB Joe Flacco for an 8-yard loss on third down...finished with 1.0 sack, a QB hit and a QB pressure...at Pittsburgh (10/26): Declared inactive...vs. Tampa Bay (12/3): Finished with five tackles (two solo)...added a season-high 3.0 sacks and a QB pressure...marked his 14th-career game with two-plus sacks...at Cleveland (12/10): Posted four tackles (two solo)... added 1.0 sack, a team-high three QB pressures and a team-best three QB hits.

2016 SEASON: Played in 12 games with nine starts (six at OLB, three at ILB)...ranked third on the team with 5.0 sacks... registered 24 tackles (19 solo), six tackles for loss, 13 QB hits and 14 pressures...part of a run defense that ranked eighth in the league in rushing yards allowed per game (94.7) and seventh in runs of 10-plus yards allowed (37)...was sidelined for four contests (Weeks 3, 8-10) due to injuries and was limited after suffering an injury in Week 12...started all three postseason are reported four teekles (three gold), 1.0 and to a further games and recorded four tackles (three solo), 1.0 sack, a fumble recovery, a forced fumble, three QB hits and two QB pressures... at Jacksonville (9/11): Finished with four tackles (three solo)... added 1.0 sack, a QB pressure and a QB hit...at Minnesota (9/18): Posted three tackles (all solo)...added 1.0 sack, three QB pressures and two QB hits...vs. Detroit (9/25): Declared inactive...vs. New York Giants (10/9): Returned to action, started at ROLB...posted three tackles (all solo), 1.0 sack, a pressure and three QB hits...vs. Chicago (10/20): Recorded four tackles (three solo)...added a team-high three QB hits and one QB pressure... at Philadelphia (11/28): With injuries to starters Jake Ryan and Blake Martinez, started at ILB and played 44 snaps...finished with five tackles (four solo), 1.0 sack, a QB hit and a QB pressure... vs. Minnesota (12/24): Registered a sack, a forced fumble, two

passes defensed, three QB pressures and a QB hit...Wild Card Round vs. New York Giants (1/8/17): Finished with a sack, a forced fumble and a fumble recovery...the forced fumble was the fifth of his career in the playoffs, the most in the NFL since 2009... Divisional Round at Dallas (1/15/17): Started at ROLB and appeared on 49 plays...posted one solo tackle.

2015 SEASON: Started all 16 games in back-to-back seasons for the first time in his career, opening every game at MLB... ranked second on the team with a career-high 84 tackles (56 solo) and 6.5 sacks...led the team in QB pressures (27) and QB hits (14)...added an interception, a fumble recovery and three passes defensed...was selected to his sixth Pro Bowl in seven seasons...started both postseason games and posted 11 tackles (nine solo), 1.5 sacks, three QB hits, two pressures and a forced fumble...at Chicago (9/13): Made one of the critical plays in the game with just under four minutes remaining when he picked off QB Jay Cutler and returned it 42 yards...vs. Kansas City (9/28): Registered 2.0 sacks, five tackles (four solo)...added a teamhigh six QB pressures and a QB hit...at San Francisco (10/4): Finished with three tackles (two solo)...added three pressures and a QB hit...vs. St. Louis (10/11): Tallied 1.0 sack, five tackles (two solo)...posted three QB hits and two pressures...vs. San Diego (10/18): Finished with seven tackles (four solo...added a team-high four QB hits, a team-best four pressures and a fumble recovery...marked his first fumble recovery since his rookie season in 2009...at Denver (11/1): Registered eight tackles (seven solo) and a QB hit...at Minnesota (11/22): Tied for the team lead with 10 tackles (eight solo)...vs. Dallas (12/13): Led the team with eight tackles (five solo), 1.0 sack, two pressures...added a QB hit...vs. Minnesota (1/3/16): Registered two tackles (both solo), 1.0 sack and a QB pressure...Wild Card Round at Washington (1/10/16): Recorded four tackles (three solo)...added 1.5 sacks, a forced fumble, a QB hit and a pressure... Divisional Round at Dallas (1/16/16): Played all 66 snaps...tied for the team lead with seven tackles (six solo)...added a QB pressure and two QB hits.

2014 SEASON: Started all 16 games for the first time in his career, started four at LOLB, six at ROLB and six at MLB...recorded 69 tackles (53 solo), a team-best 11.0 sacks, an interception, two forced fumbles, six passes defensed, 17 QB hits and 21 pressures...was named to the Pro Bowl for the fifth time in his career...ranked fifth on the team in tackles, second in pressures and tied for second in QB hits...was tied for 12th in the league in sacks...posted 6.5 sacks in the month of December, which ranked fourth in the league...was one of only three players in the NFL with at least 10 sacks, an interception and a forced fumble (Watt and Ware)...his move to ILB coincided with a run defense that allowed 86.4 yards per game over the final eight contests, fifth in the NFL over that span and 3.6 yards per carry, sixth in the league over that span...started both postseason games and registered nine tackles (seven solo) and a sack...vs. New York Jets (9/14): Started at ROLB as the Packers opened in a 4-3 alignment...registered five tackles (four solo)...added 1.0 sack, a pass defensed, a QB hit and two pressures...at Chicago (9/28): Registered his first interception since 2011...at Miami (10/12): Forced fumble and a QB hit...posted one pass defensed...vs. Carolina (10/19): Posted four tackles (three solo), two QB hits and a team-high three pressures...tallied 0.5 sack for a 3.5 yard loss...at New Orleans (10/26): Started at ROLB and recorded five tackles (three solo)...recorded 1.0 sack... vs. Chicago (11/9): Started on the inside for the first time in his career, opening at MLB...recorded 10 tackles (nine solo)...added 1.0 sack, a QB hit and two pressures...vs. Philadelphia (11/16): Registered five tackles (four solo)...tallied 1.0 sack, a QB hit and a pass defensed...vs. Atlanta (12/8): Started at MLB for the fifth straight game...posted five tackles (four solo), 1.0 sack, a QB hit and a pressure...at Buffalo (12/14): Returned to the ROLB spot in the starting lineup...finished with four tackles (all solo), 2.0 sacks, two QB hits and a pressure...at Tampa Bay (12/21): Started at ROLB and led the team with a season-high 2.5 sacks...added four tackles (three solo), a QB hit and two pressures...vs. Detroit (12/28): Started at MLB and posted four tackles (all solo)...added 1.0 sack and two pressures...posted a sack for the fourth-straight game, tying the longest single-season streak of his career...**NFC** Championship at Seattle (1/18/15): Started at MLB and posted five solo tackles...added 1.0 sack.

2013 SEASON: Endured a frustrating season that was derailed twice by a broken right thumb, an injury that ultimately ended his season in Week 16...first sustained the fracture in Week 5 vs. Detroit (Oct. 5), missing the next four games (Weeks 6-9) before returning with a restrictive club cast in Week 10...played Weeks

10-16 with casts of decreasing size before aggravating the injury vs. Pittsburgh in Week 16 and ultimately being shut down for the season...both times, the injuries were suffered on sack plays...for the season, started all 11 games in which he appeared, posted 50 tackles (30 solo), a team-leading 7.5 sacks, three passes defensed and a team-high and career-high-tying three forced fumbles...his final sack of the season marked the 50th of his career, making him just the fifth player in Packers history (since 1982) to reach the half-century mark...at San Francisco (9/8): posting a careerhigh 10 tackles (eight solo), including three for a loss...added 1.0 sack...at Cincinnati (9/22): Finished with two tackles (both solo, both for a loss)...added 1.0 sack and a career-high two forced fumbles (both recovered by the Packers)...his pair of turnovers resulted in 10 points amidst a 30-point unanswered stretch by Green Bay...vs. Detroit (10/6): Tallied 1.0 sack...finished with six tackles (three solo), his third sack of the season...added one pass defensed...vs. Philadelphia (11/10): Returned to action after missing four games due to injury...started the game at ROLB and appeared on 36 defensive plays...finished with three tackles (one solo)...at Dallas (12/15): Posted three tackles (one solo)...added 0.5 sack, five QB hits and a pressure...vs. Pittsburgh (12/22): Started and appeared on 21 defensive plays before re-injuring his thumb on a second-quarter sack of QB Ben Roethlisberger.

2012 SEASON: Finished the regular season having played in 12 games (12 starts)...posted 60 tackles (45 solo), 13.0 sacks, four passes defensed and a forced fumble...selected to the Pro Bowl, becoming the first player in Packers history to be named to the all-star game in each of his first four seasons in the league... also named second-team All-Pro by AP...his sack total was the second-highest of his career and ranked fifth in the NFL and second in the NFC, despite missing a month of action...marked his third double-digit sack season...started both playoff games and added 3.0 sacks...at San Francisco (9/9): Finished the season opener with four tackles (three solo)...tallied his seventh multi-sack outing, finishing with 2.5 sacks...vs. Chicago (9/13): Posted seven tackles (six solo), a career-high 3.5 sacks and a pass defensed...combined with his efforts in Week 1, the six sacks matched his personal best for the most sacks in a two-game span in his career...at Houston (10/14): Key part of a front that limited Pro Bowl RB Arian Foster to a career-low (to that point) 1.7- yard average (min. 15 att.) on 17 carries for 29 yards...at Chicago (12/16): Returned to action after missing four games and finished with seven solo tackles...added 2.0 sacks and a pass defensed... NFC Wild Card vs. Minnesota (1/5): Finished with five tackles (four solo), two sacks, six QB hits...forced a fumble that he also recovered.

2011 SEASON: Voted a Pro Bowl starter for the NFC for the second-consecutive season and became the first Packer since RB John Brockington (1971-73) to be named to the all-star game in each of his first three seasons in the NFL...was again one-of-two OLBs to earn All-NFC honors from Pro Football Weekly/PFWA...started each of the first 15 games before being rested in the regular-season finale with the No. 1 seed in the playoffs secured...for the season, tallied 69 tackles (49 solo), 6.0 sacks and three forced fumbles...marked his third-straight season leading the team in sacks and despite the lower total, his combined 38.5 QB knockdowns and hurries still ranked fourth in the NFL according to STATS LLC...also showed continued development in pass coverage, registering new career highs with nine passes defensed and three interceptions, one of which he returned for a TD...the TD return came at the N.Y. Giants in Week 13 when he intercepted Manning and raced 38 yards down the sideline, becoming the first player in Packers history to score a defensive TD in each of his first three seasons in the league...joined Miami's Kevin Burnett as the only two NFL LBs to return an interception for a TD in both 2010 and 2011...vs. New Orleans (9/8): Recorded five tackles (three solo, one for a loss)... vs. St. Louis (10/16): Credited with two tackles (one solo)... tallied a career-high three passes defensed and his second sack of the season...vs. Minnesota (11/14): Posted six tackles (five solo)...recorded a season-high two sacks. Sacked QB Christian Ponder on the Vikings' opening drive of the game...at New York Giants (12/4): Finished with three tackles (two solo)...forced two turnovers with a strip-sack and an interception...became the first Packers LB since Nick Barnett in 2003 to record an INT in backto-back games...at Kansas City (12/18): Posted nine tackles (six solo) and a QB hit...vs. Chicago (12/25): Finished with eight tackles (six solo, one for a loss), a QB hit...forced a fumble and added to his career high with his third interception of the season...

vs. Detroit (1/1/12): listed as a gameday inactive as the coaching staff chose to rest him in advance of the postseason with the team having already clinched the NFC's No. 1 seed.

2010 SEASON: Appeared in 15 games, starting all of those at LOLB, along with four starts there in the postseason...selected as a Pro Bowl starter for the first time...named First-Team All-Pro by AP, the first Green Bay linebacker to earn that honor since Harris in 1989...finished second to Polamalu in the AP's Defensive Player of the Year voting...named NFL Defensive MVP by Pro Football Weekly...also earned NFC Defensive Player of the Year recognition from Sporting News and the Committee of 101...earned All-NFC recognition from Pro Football Weekly...led the team with 13.5 sacks, which ranked second in the NFC and fourth in the NFL...posted a career-high 83 tackles (55 solo), good for fourth on the team...led the team with 40 QB hits...added his first career INT, which he returned for a TD, four passes defensed and two forced fumbles...led the defense with 3.5 sacks in the playoffs, a franchise record for a single postseason...added 20 tackles (18 solo), a fumble recovery, a forced fumble and a pass defensed...at Philadelphia (9/12): Led the team with 3.0 sacks and a season-best nine tackles (eight solo)...added four QB hits, a forced fumble and a pass defensed...vs. Buffalo (9/19): Posted his second straight three-sack game, becoming the first player in team history (since 1982) to do so...earned NFC Defensive Player of the Week honors for the performance, which included seven tackles (four solo)...at Washington (10/10): Recorded six tackles (five solo), 1.5 sacks, six QB hits and a pass defensed...vs. Minnesota (10/24): Returned to action, playing every snap and registering six tackles (one solo), two QB hits and a pressure...at New York Jets (10/31): Posted five tackles (four solo)...added 1.0 sack, three QB hits and two pressures...vs. Dallas (11/7): Earned NFC Defensive Player of the Week honors for the second time on the season...tallied five tackles (three solo), 1.0 sack, three QB hits and a 62-yard TD return on his first career interception...vs. New York Giants (12/26): Posted six tackles (five solo), including one for a loss...added two QB hits, three QB pressures and a forced fumble...vs. Chicago (1/2/2011): Recorded four tackles (three solo)...tallied 1.0 sack and two QB hurries...NFC Wild Card at Philadelphia (1/9/2011): Posted three tackles (all solo), 1.0 sack and four QB hits...NFC Divisional Round at Atlanta (1/15/2011): Registered a playoff career-high 2.0 sacks, along with five tackles (four solo), two QB hits and a fumble recovery... became the first Packer since Kampman (at Philadelphia, Jan. 11, 2004) to post two sacks in a playoff game...NFC Championship at Chicago (1/23/2011): Recorded a postseason career-high eight tackles (six solo), two QB hits and 0.5 sack...Super Bowl XLV vs. Pittsburgh (2/6/2011): Finished the contest with four tackles (all solo), including one for a loss, two QB hits and a pass defensed.

2009 SEASON: Played in all 16 games with 13 starts at ROLB, and started the team's playoff contest... Was named to the Pro Bowl, becoming the first Packers rookie since Lofton in 1978 to earn the recognition...was initially a first alternate, but earned the trip as an injury replacement for Chicago LB Lance Briggs...was also selected to the Pro Football Weekly/PFWA All-Rookie team... finished third in AP Defensive Rookie of the Year voting...led the team with 10.0 sacks, the most by a Packers rookie in franchise history (since 1982)...became only the second Green Bay rookie to lead the team in sacks (Harris, 1986)...ranked second in the NFL in sacks among rookies behind only Washington's Brian Orakpo (11.0)...led the team with three fumble recoveries, including one he returned for a touchdown...registered 58 tackles (42 solo), a forced fumble, six passes defensed...added a teamhigh 35 QB hits...vs. Cincinnati (9/20): Posted the first sack of his career when he brought down QB Carson Palmer for a nine-yard loss...at Minnesota (10/5): Started the first game of his career, opening at ROLB as the team came out in its nickel package. Late in the second quarter, stripped RB Adrian Peterson of the ball on a rushing play and went untouched down the right sideline for a 42-yard TD; at the time, the score was the longest fumble return for a TD by a Packers rookie in franchise history...vs. Detroit (10/18): Started for the first time in Green Bay's base defense at ROLB, and posted a season-high two sacks, the first Green Bay rookie to do so since 1998...added five tackles (four solo), and was in on two stops for a loss...earned Pepsi NFL Rookie of the

Week honors...vs. Dallas (11/15): Recovered two fumbles to become the first Packers rookie to do so in a game since 1953... earned his second Pepsi Rookie of the Week accolades for his performance...at Baltimore (12/7): Matched his season high with two sacks...added six tackles (all solo) and three QB hits...earned NFC Defensive Player of the Week recognition...at Pittsburgh (12/20): Recorded a season-high eight tackles (six solo), 2.0 sacks, three QB hits, two pressures and a tackle for loss..became the first rookie in team history to post three two-sack games in a season...posted sack in four straight games, a Packers rookie record...NFC Wild Card at Arizona (1/10/2010): Posted seven tackles (five solo), three QB hits and two pressures...tallied 1.0 sack...became the first NFL rookie in playoff history to record a sack, a forced fumble and a defensive fumble recovery in the same game.

COLLEGE: Former walk-on went on to play in four-straight Rose Bowls and the 2009 Senior Bowl...finished his career at USC with 96 tackles, including 5.5 sacks and 13.5 tackles for loss, in 50 games played with 10 starts...graduated with a degree in international relations...as a senior in 2008, earned second-team All-Pacific-10 honors and honorable mention All-America honors from Pro Football Weekly in his only season as a starter...named First-Team Academic All-Pac-10 choice...opened the final 10 games of the season as a stand-up RDE, and was available to play any of the LB positions...played in all 13 games and registered 56 tackles, including nine for loss...added 4.5 sacks, two fumble recoveries, two forced fumbles, two passes defensed and a blocked FG...as a junior in 2007, played in all 13 games with two starts, serving as a key backup and special teams contributor... won USC's co-Special Teams Player of the Year award for the second-consecutive season...posted 17 tackles, three for loss, two forced fumbles, one pass defensed and two blocked FGs...in 2006 as a sophomore, earned a scholarship in the fall and served as a key contributor on special teams, winning USC's co-Special Teams Player of the Year award...as a redshirt freshman in 2005, played in 12 of 13 games...tallied 12 tackles on defense and also saw time on special teams.

PERSONAL: Born in Northridge, Calif...married to Casey...the couple has three children...father, Clay Jr., played LB in the NFL for 19 seasons with the Cleveland Browns (1978-93) and the Atlanta Falcons (1994-96), and was a four-year letterman (1974-77) at Southern California...grandfather, Clay Sr., played DE for four seasons (1950, 53-55) with the San Francisco 49ers...his older brother, Kyle, lettered on USC's 2003 national championship team, and younger brother, Casey, was a Scout.com second-team All-American at Oregon and a fourth-round draft choice of the Philadelphia Eagles in 2011...uncle, Bruce, played offensive line for 19 seasons (1983-2001) with the Houston Oilers/Tennessee Titans and was inducted into the Pro Football Hall of Fame in 2007...cousin, Kevin, played C at Texas A&M and spent time with the Tennessee Titans and Washington Redskins between 2010-13...younger cousin, Jake, also started all four years at A&M and was chosen with the No. 6 overall pick in the 2014 NFL Draft by the Atlanta Falcons...jake's younger brother, Mike, played center at A&M from 2012-15, signed with the Cleveland Browns as an undrafted free agent and currently plays for the Miami Dolphins...a four-year letterman at Agoura High in Agoura Hills, Calif... earned All-CIF First-Team honors at LB as a senior in 2003... played for father in high school as Clay Jr. was team's defensive coordinator, but did not start until his senior year...also played TE...lettered two years in basketball...named the Packers Walter Payton Man of the Year nominee in 2017, the only league award that recognizes a player's off-the-field community service as well as his playing excellence...participates in the NFL's "My Cause, My Cleats" campaign, wearing specialty game shoes to raise awareness for CureDuchenne, an organization focused on fighting muscular dystrophy in children...has been raising awareness for Cure Duchenne since his second year in the NFL...served as a captain for the Green & Gold Charity Softball Game in 2018... visited with students at St. Mark's Lutheran School in Green Bay as their reward for being among the top donors in the in-school food drive...also hosted a youth skills football camp in Green Bay during the summer of 2012...resides in Calabasas, Calif.

CLAY MATTHEWS NFL STATISTICS



REGULAR SEASON															
			Tackle	es				Inte	rceptio	ns			Fur	nbles	
Year	Team	G/S	Total	Solo	Asst.	Sacks	Yards	Int.	Yards	Long	TD	PD	FF	FR	Yards
2009	Green Bay Packers	16/13	58	42	16	10.0	63.0	0	0	0	0	6	1	3	46
2010	Green Bay Packers	15/15	83	55	28	13.5	93.5	1	62	62t	1	4	2	0	0
2011	Green Bay Packers	15/15	69	49	20	6.0	29.0	3	47	38t	1	9	3	0	0
2012	Green Bay Packers	12/12	60	45	15	13.0	83.5	0	0	0	0	4	1	0	0
2013	Green Bay Packers	11/11	50	30	20	7.5	50.5	0	0	0	0	3	3	0	0
2014	Green Bay Packers	16/16	69	53	16	11.0	58.0	1	40	40	0	6	2	0	0
2015	Green Bay Packers	16/16	84	56	28	6.5	40.5	1	42	42	0	3	0	1	0
2016	Green Bay Packers	12/9	24	19	5	5.0	35.0	0	0	0	0	3	1	0	0
2017	Green Bay Packers	14/14	52	33	19	7.5	53.0	0	0	0	0	2	1	1	63
2018	Green Bay Packers	16/16	41	31	10	3.5	25.5	0	0	0	0	0	1	0	0
Totals		143/137	590	413	177	83.5	531.5	6	191	62t	2	40	15	5	109

POSTSEASON															
			Tackle	es				Inte	erceptio	ns			Fur	mbles	
Year	Team	G/S	Total	Solo	Asst.	Sacks	Yards	Int.	Yards	Long	TD	PD	FF	FR	Yards
2009	Green Bay Packers	1/1	7	5	2	1.0	4.0	0	0	0	0	0	1	1	29
2010	Green Bay Packers	4/4	20	18	2	3.5	27.5	0	0	0	0	1	1	1	0
2011	Green Bay Packers	1/1	5	3	2	0.0	0.0	0	0	0	0	0	0	0	0
2012	Green Bay Packers	2/2	12	7	5	3.0	23.0	0	0	0	0	1	1	1	0
2014	Green Bay Packers	2/2	9	7	2	1.0	15.0	0	0	0	0	0	0	0	0
2015	Green Bay Packers	2/2	11	9	2	1.5	16.5	0	0	0	0	0	1	0	0
2016	Green Bay Packers	3/3	4	3	1	1	0	0	0	0	0	0	1	1_	0
Totals	•	15/15	68	52	16	11.0	86.0	0	0	0	0	2	5	4	29

Regular Season Single Game Highs:

Total Tackles – 10, three times, last at Minnesota (11/22/15) Solo Tackles – 9, vs. Chicago (11/9/14)

Sacks – 3.5, vs. Chiacgo (9/13/12)

Interceptions – 1, six times, last at Chicago (9/12/15)

Additional Career Statistics: Touchdowns (3): at Minnesota, 10/5/09, 42-yard fumble return; vs. Dallas, 11/7/10, 62-yard interception return; at N.Y. Giants, 12/4/11, 38-yard interception return.

Career sacks: Jay Cutler (8.5), Christian Ponder (6), Alex Smith (4.5), Sam Bradford (4), Matt Ryan (3.5), Trent Edwards (3), Joe Flacco (3), Eli Manning (3), Ben Roethlisberger (3), Matthew Stafford (3), Jameis Winston (3), Josh McCown (2.5), Drew Brees (2), Daunte Culpepper (2), Colin Kaepernick (2), Kevin Kolb (2), Kyle Orton (2), Mark Sanchez (2), Michael Vick (2), Nick Foles (1.5), Donovan McNabb (1.5), Cam Newton (1.5), Tony Romo (1.5), C.J. Beathard, Blake Bortles, Teddy Bridgewater, Matt Cassel, Andy Dalton, Brett Favre, Mike Glennon, Jared Goff, Shaun Hill, Jon Kitna, DeShone Kizer, Andrew Luck, Jake Locker, Carson Palmer, Drew Stanton, Carson Wentz, Josh Allen (.5).

Career interceptions: Jay Cutler (2), Jon Kitna, Eli Manning, Josh McCown, Matthew Stafford.

CLAY MATTHEWS GAME-BY-GAME



2018 Green Bay Packers															
Game	W/L	P/S	Т	S	Α	Sk	Yds	Int	Yds	Lg	TD	PD	FF	FR	Yds
Chi 9/9	W	1/1	1	1	0	0.0	0.0	0	0	0	0	0	0	0	0
Min 9/16	Т	1/1	3	2	1	0.0	0.0	0	0	0	0	0	0	0	0
at Was 9/23	L	1/1	2	2	0	0.0	0.0	0	0	0	0	0	0	0	0
Buf 9/30	W	1/1	6	3	3	0.5	4.5	0	0	0	0	0	0	0	0
at Det 10/7	L	1/1	1	0	1	0.0	0.0	0	0	0	0	0	0	0	0
SF 10/15	W	1/1	3	2	1	1.0	12.0	0	0	0	0	0	0	0	0
at LA 10/28	L	1/1	8	7	1	1.0	0.0	0	0	0	0	0	0	0	0
at NE 11/4	L	1/1	2	1	1	0.0	0.0	0	0	0	0	0	0	0	0
Mia 11/11	W	1/1	1	0	1	0.0	0.0	0	0	0	0	0	0	0	0
at Sea 11/15	L	1/1	3	3	0	0.0	0.0	0	0	0	0	0	1	0	0
at Min 11/25	L	1/1	4	4	0	0.0	0.0	0	0	0	0	0	0	0	0
Ari 12/2	L	1/1	1	1	0	0.0	0.0	0	0	0	0	0	0	0	0
Atl 12/9	W	1/1	3	3	0	1.0	9.0	0	0	0	0	0	0	0	0
at Chi 12/16	L	1/1	1	1	0	0.0	0.0	0	0	0	0	0	0	0	0
at NYJ 12/23	W	1/1	0	0	0	0.0	0.0	0	0	0	0	0	0	0	0
Det 12/30	L	1/1	2	1	1	0.0	0.0	0	0	0	0	0	0	0	0
Totals	6-9-1	16/16	41	31	10	3.5	25.5	0	0	0	0	0	1	0	0

2017 Greei	n Ba	v Pa	cke	ers											
Game	W/L	P/S	Т	S	Α	Sk	Yds	Int	Yds	Lg	TD	PD	FF	FR	Yds
Sea 9/10	W	1/1	2	2	0	0.0	0.0	0	0	o o	0	0	0	0	0
at Atl 9/17	L	1/1	5	5	0	1.5	15.5	0	0	0	0	0	0	0	0
Cin 9/24	W	1/1	3	3	0	0.0	0.0	0	0	0	0	0	0	0	0
Chi 9/28	W	1/1	3	3	0	1.0	13.0	0	Ó	0	0	0	1	0	0
at Dal 10/8	W	1/1	6	5	1	0.0	0.0	0	0	0	0	1	0	0	0
at Min 10/15	L	1/1	2	2	0	0.0	0.0	0	Ó	0	0	0	0	1	63
NO 10/22	L	1/1	6	3	3	0.0	0.0	0	Ó	0	0	0	0	0	0
Det 11/6	L	1/1	4	1	3	0.0	0.0	0	0	0	0	0	0	0	0
at Chi 11/12	W	1/1	4	1	3	0.0	0.0	0	0	0	0	1	0	0	0
Bal 11/19	L	1/1	1	1	0	1.0	8.0	0	Ó	0	0	0	0	0	0
at Pit 11/26	L	0/0				- In	nactiv	е							
TB 12/3	W	1/1	5	2	3	3.0	11.5	0	0	0	0	0	0	0	0
at Cle 12/10	W	1/1	4	2	2	1.0	5.0	0	Ó	0	0	0	0	0	0
at Car 12/17	L	1/1	6	2	4	0.0	0.0	0	0	0	0	0	0	0	0
Min 12/23	L	0/0				- II	nactiv	е							
at Det 12/31	L	1/1	1	1	0	0.0	0.0	0	0	0	0	0	0	0	0
Totals	7-9	14/14	52	33	19	7.5	53.0	0	0	0	0	2	1	1	63

CLAY MATTHEWS GAME-BY-GAME CONT.



2016 Gree	n Ba	y Pa	cke	ers											
Game	W/L	P/S	Т	S	Α	Sk	Yds	Int	Yds	Lg	TD	PD	FF	FR	Yds
at Jax 9/11	W	1/1	4	3	1	1.0	10.0	0	0	0	0	0	0	0	0
at Min 9/18	L	1/1	3	3	0	1.0	7.0	0	0	0	0	0	0	0	0
Det 9/25	W	0/0					Inactiv	е							
NYG 10/9	W	1/1	3	3	0	1.0	3.0	0	0	0	0	0	0	0	0
Dal 10/16	L	1/1	2	1	1	0.0	0.0	0	0	0	0	0	0	0	0
Chi 10/20	W	1/1	4	3	1	0.0	0.0	0	0	0	0	0	0	0	0
at Atl 10/30	L	0/0					nactive								
Ind 11/6	L	0/0					nactive								
at Ten 11/13	L	0/0					nactive								
at Was 11/20	L	1/1	0	0	0	0.0	0.0	0	0	0	0	0	0	0	0
at Phi 11/28	W	1/1	5	4	1	1.0	10.0	0	0	0	0	0	0	0	0
Hou 12/4	W	1/1	0	0	0	0.0	0.0	0	0	0	0	0	0	0	0
Sea 12/11	W	1/0	2	1	1	0.0	0.0	0	0	0	0	0	0	0	0
at Chi 12/18	W	1/0	0	0	0	0.0	0.0	0	0	0	0	0	0	0	0
Min 12/24	W	1/0	1	1	0	1.0	5.0	0	0	0	0	2	1	0	0
at Det 1/1/17	W	1/1	0_	0	0	0.0	0.0	0	0	0	0	_1_	0	0	0
Totals	10-6	12/9	24	19	5	5.0	35.0	0	0	0	0	3	1	0	0
2016 Posts	2020	on													
Game	w/L		т	s	Α	er.	Vda	Int	Yds	۱ ،	TD	DП		ED	Yds
NYG 1/8/17 *	W	1/1	1	1	0	3K	0	0	0	0	0	0	1	1 1	1 us
at Dal 1/15/17		1/1	1	1	0	ó	0	Ô	0	0	0	0	Ó	Ó	0
at Atl 1/22/17		1/1	2	1	1	0	0	0	0	0	0	0	0	0	0
Totals	2-1	3/3	4	3	1	1	0	Õ	0	0	0	0	1	1	<u> </u>
* Denotes N						en∩te							tes N		U
Championship		iiuuai	u i V	ounu	, u	Ci IUIC	S I VI C	الاات	JiUI IAI	. toui	iu, 70	uci iU	ico I	4 1 O	
Orianipionism	,														

2014 Gree	n Ba	y Pa	cke	ers											
Game	W/L	P/S	Т	S	Α	Sk	Yds	Int	Yds	Lg	TD	PD	FF	FR	Yds
at Sea 9/4	L	1/1	5	3	2	0	0	0	0	0	0	0	1	0	0
NYJ 9/14	W	1/1	5	4	1	1	3	0	0	0	0	1	0	0	0
at Det 9/21	L	1/1	4	3	1	0	0	0	0	0	0	1	0	0	0
at Chi 9/28	W	1/1	2	1	1	0	0	1	40	40	0	1	0	0	0
Min 10/2	W	1/1	2	1	1	0	0	0	0	0	0	0	0	0	0
at Mia 10/12	W	1/1	0	0	0	0	0	0	0	0	0	1	1	0	0
Car 10/19	W	1/1	4	3	1	0.5	3.5	0	0	0	0	0	0	0	0
at NO 10/26	L	1/1	5	3	2	1	5	0	0	0	0	0	0	0	0
Chi 11/9	W	1/1	10	9	1	1	5	0	0	0	0	0	0	0	0
Phi 11/16	W	1/1	5	4	1	1	10	0	0	0	0	1	0	0	0
at Min 11/23	W	1/1	4	2	2	0	0	0	0	0	0	1	0	0	0
NE 11/30	W	1/1	6	5	1	0	0	0	0	0	0	0	0	0	0
Atl 12/8	W	1/1	5	4	1	1	1	0	0	0	0	0	0	0	0
at Buf 12/14	L	1/1	4	4	0	2	10	0	0	0	0	0	0	0	0
at TB 12/21	W	1/1	4	3	1	2.5	14.5	0	0	0	0	0	0	0	0
Det 12/28	W	1/1	4	4	0	1	6	0	0	0	0	0	0	0	0

2014 Pos	tseas	on													
Game	W/L	P/S	Т	S	Α	Sk	Yds	Int	Yds	Lg	TD	PD	FF	FR	Yds
Dal 1/11/15	* W	1/1	4	2	2	0.0	0.0	0	0	o o	0	0	0	0	0
at Sea 1/18/1	5 ^ L	1/1	5	5	0	1.0	15.0	0	0	0	0	0	0	0	0
Totals	1-1	2/2	9	7	2	1.0	15.0	0	0	0	0	0	0	0	0
* Denotes N	NFC Di	vision	al Ro	ound.	^ de	notes	NFC	Char	npions	gida					

2012 Groop Bay Backers

2012 Gree	n Ba	іу Ра	icke	ers											
Game	W/L	P/S	Т	S	Α	Sk	Yds	Int	Yds	Lg	TD	PD	FF	FR	Yds
SF 9/9	L	1/1	4	3	1	2.5	14.5	0	0	0	0	0	0	0	0
Chi 9/13	W	1/1	7	6	1	3.5	29.0	0	0	0	0	1	0	0	0
at Sea 9/24	L	1/1	6	4	2	0.0	0.0	0	0	0	0	0	0	0	0
NO 9/30	W	1/1	7	5	2	1.0	10.0	0	0	0	0	0	0	0	0
at Ind 10/7	L	1/1	3	2	1	1.0	0.0	0	0	0	0	0	1	0	0
at Hou 10/14	W	1/1	5	4	1	0.0	0.0	0	0	0	0	0	0	0	0
at StL 10/21	W	1/1	4	2	2	1.0	9.0	0	0	0	0	1	0	0	0
Jax 10/28	W	1/1	4	4	0	0.0	0.0	0	0	0	0	1	0	0	0
Ari 11/4	W	1/1	0	0	0	0.0	0.0	0	0	0	0	0	0	0	0
at Det 11/18	W	0/0			- 1	nactiv	е								
at NYG 11/25	L	0/0			- 1	nactiv	е								
Min 12/2	W	0/0			- 1	nactiv	е								
Det 12/9	W	0/0			- 1	nactiv	е								
at Chi 12/16	W	1/1	7	7	0	2.0	14.0	0	0	0	0	1	0	0	0
Ten 12/23	W	1/1	4	3	1	1.0	0.0	0	0	0	0	0	0	0	0
at Min 12/30	L	1/1	9	5	4	1.0	7.0	0	0	0	0	0	0	0	0
Totals	11-5	12/12	60	45	15	13.0	83.5	0	0	0	0	4	1	0	0
2040 Daat															
2012 Post			_	_		-	V.1.		V.1.						V.L.
Game		P/S	Ţ	S	Ą		Yds				ΤD		FF	FK	Yds
Min 1/5/13 *	W	1/1	5	4	1	2.0	16.0	0	0	0	0	0	1	1	0
at SF 1/12/13		1/1	7	3_	4_	1.0	7.0	0	0	0_	0_	1	0	0	0
Totals	1-1	2/2	12	7	5		23.0	0	. 0	0	0	1	1	1	0
* Denotes N	FC W	'ildcai	rd R	ound	, ^ d	enote	s NFC	Divi	sional	Rour	ıd				

2015 Gree	пва	y Pa	ICKE	ers											
Game	W/L	P/S	Т	S	Α	Sk	Yds	Int	Yds	Lg	TD	PD	FF	FR	Yds
at Chi 9/13	W	1/1	10	8	2	0.0	0.0	1	42	42	0	1	0	0	0
Sea 9/20	W	1/1	2	1	1	0.0	0.0	0	0	0	0	0	0	0	0
KC 9/28	W	1/1	5	4	1	2.0	8.0	0	0	0	0	0	0	0	0
at SF 10/4	W	1/1	3	2	1	1.0	8.0	1	0	0	0	0	0	0	0
StL 10/11	W	1/1	5	2	3	1.5	11.5	0	0	0	0	0	0	0	0
SD 10/18	W	1/1	7	4	3	0.0	0.0	0	0	0	0	0	0	1	0
at Den 11/1	L	1/1	8	7	1	0.0	0.0	0	0	0	0	0	0	0	0
at Car 11/8	L	1/1	7	4	3	0.0	0.0	0	0	0	0	0	0	0	0
Det 11/15	L	1/1	7	4	3	0.0	0.0	0	0	0	0	2	0	0	0
at Min 11/22	W	1/1	10	8	2	0.0	0.0	0	0	0	0	0	0	0	0
Chi 11/26	L	1/1	5	3	2	0.0	0.0	0	0	0	0	0	0	0	0
at Det 12/3	W	1/1	4	2	2	0.0	0.0	0	0	0	0	0	0	0	0
Dal 12/13	W	1/1	8	5	3	1.0	8.0	0	0	0	0	0	0	0	0
at Oak 12/20) W	1/1	0	0	0	0.0	0.0	0	0	0	0	0	0	0	0
at Ari 12/27	L	1/1	1	0	1	0.0	0.0	0	0	0	0	0	0	0	0
Min 1/3/16	L	1/1	2	2	0	1.0	5.0	0	0	0	0	0	0	0	0
Totals	10-6	16/16	84	56	28	6.5	40.5	1	42	42	0	3	0	1	0
2015 Posts	2026	on													

Game	W/L	P/S	Т	S	Α	Sk	Yds	Int	Yds	Lg	TD	PD	FF	FR	Yds
at Was 1/10/1	6 *W	1/1	4	3	1	1.5	16.5	0	0	0	0	0	1	0	0
at Ari 1/16/16	`^ L	1/1	7	6	1	0	0	0	0	0	0	0	0	0	0
Totals	1/1	2/2	11	9	2	1.5	16.5	0	0	0	0	0	1	0	0
* Donotoo N	IEC W	ild Co	rdΛ	dono	too N		i doion	al Da	haus						

Denotes NFC Wild Card ^ denotes NFC Divisional Round

2013 Gree	n Ba	y Pa	cke	ers											
Game		P/S		S	Α	Sk	Yds	Int	Yds	Lg	TD	PD	FF	FR	Yds
at SF 9/8	L	1/1	10	8	2	1.0	6.0	0	0	0	0	0	0	0	0
Was 9/15	W	1/1	4	1	3	0.0	0.0	0	0	0	0	0	0	0	0
at Cin 9/22	L	1/1	2	2	0	1.0	5.0	0	0	0	0	0	2	0	0
Det 10/6	W	1/1	6	3	3	1.0	12.0	0	0	0	0	1	0	0	0
at Bal 10/13	W	0/0				lı lı	าactiv	е							
Cle 10/20	W	0/0					าactiv								
at Min 10/27	W	0/0					nactiv	_							
Chi 11/4	L	0/0				lı lı	าactiv	е							
Phi 11/10	L	1/1	3	1	2	0.0	0.0	0	0	0	0	0	0	0	0
at NYG 11/1	. –	1/1	4	2	2	1.0	7.0	0	0	0	0	2	0	0	0
Min 11/24	Т	1/1	6	4	2	2.0	9.0	0	0	0	0	0	0	0	0
at Det 11/28	L	1/1	5	3	2	0.0	0.0	0	0	0	0	0	1	0	0
Atl 12/8	W	1/1	4	2	2	0.0	0.0	0	0	0	0	0	0	0	0
at Dal 12/15	W	1/1	3	1	2	0.5	6.5	0	0	0	0	0	0	0	0
Pit 12/22	L.	1/1	3	3	0	1.0	5.0	0	0	0	0	0	0	0	0
at Chi 12/29	W	0/0					<u>nactiv</u>								
Totals	8-7-1	11/11	50	30	20	7.5	50.5	n	0	0	0	3	3	0	0

2013 Pos	tseas	on													
Game	W/L	P/S	Т	S	Α	Sk	Yds	Int	Yds	Lg	TD	PD	FF	FR	Yds
SF 1/5/14 *	L	0/0					In	activ	/e	_					
Totals	0-1	0/0	0	0	0	0.0	0.0	0	0	0	0	0	0	0	0
	100 14														

^{*} Denotes NFC Wildcard Round

2011 Gree	n Ba	у Ра	cke	ers											
Game	W/L		Т	S	Α	Sk	Yds	Int	Yds	Lg	TD	PD	FF	FR	Yds
NO 9/8	W	1/1	5	3	2	0.0	0.0	0	0	0	0	0	0	0	0
at Car 9/18	W	1/1	7	4	3	1.0	0.0	0	0	0	0	1	0	0	0
at Chi 9/25	W	1/1	5	4	1	0.0	0.0	0	0	0	0	0	0	0	0
Den 10/2	W	1/1	3	1	2	0.0	0.0	0	0	0	0	0	0	0	0
at Atl 10/9	W	1/1	4	3	1	0.0	0.0	0	0	0	0	0	0	0	0
StL 10/16	W	1/1	2	1	1	1.0	7.0	0	0	0	0	3	0	0	0
at Min 10/23	W	1/1	6	6	0	1.0	2.0	0	0	0	0	1	0	0	0
at SD 11/6	W	1/1	1	1	0	0.0	0.0	0	0	0	0	0	0	0	0
Min 11/14	W	1/1	6	5	1	2.0	20.0	0	0	0	0	0	1	0	0
TB 11/20	W	1/1	2	2	0	0.0	0.0	0	0	0	0	0	0	0	0
at Det 11/24	W	1/1	5	4	1	0.0	0.0	1	7	7	0	2	0	0	0
at NYG 12/4	W	1/1	3	2	1	1.0	0.0	1	38	38t	1	1	1	0	0
Oak 12/11	W	1/1	3	1	2	0.0	0.0	0	0	0	0	0	0	0	0
at KC 12/18	L	1/1	9	6	3	0.0	0.0	0	0	0	0	0	0	0	0
Chi 12/25	W	1/1	8	6	2	0.0	0.0	1	2	2	0	1	1	0	0
Det 1/1/12	W	0/0				<u> </u>	nactiv	e							
Totals	15-1	15/15	69	49	20	6.0	29.0	3	47	38t	1	9	3	0	0

Iotals	15-1	15/15	69	49	20	6.0	29.0	3	47	38t	1	9	3	0	0
2011 Post															
Game	W/L	P/S	Т	S	Α	Sk	Yds	Int	Yds	Lg	TD	PD	FF	FR	Yds
NYG 1/15/1	2 *L	1/1	5	3	2	0	0	0	0	0	0	0	0	0	0
Totals	0-1	1/1	5	3	2	0	0	0	0	0	0	0	0	0	0
* Denotes NF	C Wild	d Card	ΙRοι	und											

CLAY MATTHEWS GAME-BY-GAME CONT.



2010 0166	11 Da	цу га	CNC	713											
Game	W/L	P/S	Т	S	Α	Sk	Yds	Int	Yds	Lg	TD	PD	FF	FR	Yds
at Phi 09/12	W	1/1	9	8	1	3.0	11.0	0	0	0	0	1	1	0	0
Buf 09/19	W	1/1	7	4	3	3.0	33.0	0	0	0	0	0	0	0	0
at Chi 09/27	L	1/1	5	3	2	0.0	0.0	0	0	0	0	0	0	0	0
Det 10/03	W	1/1	4	3	1	1.0	4.0	0	0	0	0	0	0	0	0
at Was 10/10	L	1/1	6	5	1	1.5	5.5	0	0	0	0	0	0	0	0
Mia 10/17	L	0/0				I	nactive	е							
Min 10/24	W	1/1	6	1	5	0.0	0.0	0	0	0	0	0	0	0	0
at NYJ 10/31	W	1/1	5	4	1	1.0	6.0	0	0	0	0	0	0	0	0
Dal 11/07	W	1/1	5	3	2	1.0	8.0	1	62	62t	1	2	0	0	0
at Min 11/21	W	1/1	5	4	1	1.0	1.0	0	0	0	0	0	0	0	0
at Atl 11/28	L	1/1	5	2	3	0.0	0.0	0	0	0	0	0	0	0	0
SF 12/05	W	1/1	7	5	2	0.0	0.0	0	0	0	0	0	0	0	0
at Det 12/12	L	1/1	5	3	2	1.0	19.0	0	0	0	0	0	0	0	0
at NE 12/19	L	1/1	4	2	2	0.0	0.0	0	0	0	0	1	0	0	0
NYG 12/26	W	1/1	6	5	1	0.0	0.0	0	0	0	0	0	1	0	0
Chi 1/2/11	W	1/1	4	3	1	1.0	6.0	0	0	0	0	0	0	0	0
Totals	10-5	15/15	83	55	28	13.5	93.5	1	62	62t	1	4	2	0	0
2010 Post	seas	on	_												

2010 Green Bay Packers

2009 Gree	пра	y Pa	CKE	ers											
Game	W/L	P/S	Т	S	Α	Sk	Yds	Int	Yds	Lg	TD	PD	FF	FR	Yds
Chi 09/13	W	1/0	1	1	0	0.0	0.0	0	0	Õ	0	0	0	0	0
Cin 09/20	L	1/0	1	1	0	1.0	9.0	0	0	0	0	1	0	0	0
at StL 09/27	W	1/0	1	1	0	0.0	0.0	0	0	0	0	1	0	0	0
at Min 10/05	L	1/1	5	1	4	0.0	0.0	0	0	0	0	0	1	1	42
Det 10/18	W	1/1	5	4	1	2.0	13.0	0	0	0	0	1	0	0	0
at Cle 10/25	W	1/1	3	3	0	0.0	0.0	0	0	0	0	0	0	0	0
Min 11/01	L	1/1	5	4	1	0.0	0.0	0	0	0	0	1	0	0	0
at TB 11/08	L	1/1	4	3	1	0.0	0.0	0	0	0	0	0	0	0	0
Dal 11/15	W	1/1	3	1	2	1.0	3.0	0	0	0	0	0	0	2	4
SF 11/22	W	1/1	3	1	2	0.0	0.0	0	0	0	0	1	0	0	0
at Det 11/26	W	1/1	3	2	1	1.0	8.0	0	0	0	0	0	0	0	0
Bal 12/07	W	1/1	6	6	0	2.0	14.0	0	0	0	0	1	0	0	0
at Chi 12/13	W	1/1	5	4	1	1.0	2.0	0	0	0	0	0	0	0	0
at Pit 12/20	L	1/1	8	6	2	2.0	14.0	0	0	0	0	0	0	0	0
Sea 12/27	W	1/1	5	4	1	0.0	0.0	0	0	0	0	0	0	0	0
at Ari 1/3/10	W	1/1	0	0	0	0.0	0.0	0	0	0	0	0	0	0	0
Totals	11-5	16/13	58	42	16	10.0	63.0	0	0	0	0	6	1	3	46

2009 Post	seas	on													
Game															Yds
Ari 1/10/10 *	L	1/1	7	5	2	1.0	4.0	0	0	0	0	0	1	1_	29
Totals	0-1	1/1	7	5	2	1.0	4.0	0	0	0	0	0	1	1	29

^{*} Denotes NFC Wild Card Round

 ²⁰¹⁰ Postseason

 Game
 W/L
 P/S
 T
 S
 A
 Sk
 Yds
 Int
 Yds
 Lg
 TD
 PD
 FF
 FR
 Yds

 at Phi 1/9/11*
 W
 1/1
 5
 4
 1
 2.0
 13.0
 0
 0
 0
 0
 0
 0
 0
 0
 0
 0
 0
 0
 0
 0
 0
 0
 0
 0
 0
 0
 0
 0
 0
 0
 0
 0
 0
 0
 0
 0
 0
 0
 0
 0
 0
 0
 0
 0
 0
 0
 0
 0
 0
 0
 0
 0
 0
 0
 0
 0
 0
 0
 0
 0
 0
 0
 0
 0
 0
 0
 0
 0
 0
 0
 0
 0
 0
 0
 0
 0
 0
 0
 0
 0
 0
 0
 <td



TRANSACTIONS: Signed with the Rams (7/27/11)...signed a four-year contract extension in July 2013 to extend his contract into 2017...signed a contact extension in the 2018 offseason.

PRO: Ninth-year pro has played in all 128 regular season games of his career...tallied 1,159 clean snaps through first eight seasons...has made 10 tackles on special teams...received Pro Bowl honors in 2016 and 2017.

2018 SEASON: Played in all 16 regular season games and three postseason contests, including Super Bowl LIII...added one special teams tackle on the season...at Oakland (9/10): Saw action at long snapper and recorded 10 clean snaps...added one special teams tackle...at San Francisco (10/21): Saw action at long snapper...tallied 11 clean snaps...vs. Green Bay (10/28): Saw action at long snapper...logged 10 clean snaps...vs. Kansas City (11/19): Saw action at long snapper...compiled a season-high 13 clean snaps...vs. San Francisco (12/30): Saw action at long snapper...posted 11 clean snaps...Divisional Round vs. Dallas (1/12/19): Saw action at long snapper...registered eight clean snaps...Championship Round at New Orleans (1/20/19): Saw action at long snapper...compiled 10 clean snaps...Super Bowl LIII (2/3/19): Saw action at long snapper...totaled a postseason career-high 11 clean snaps.

2017 SEASON: Recorded 151 consecutive clean snaps...had one special teams tackle...named to his second-consecutive Pro Bowl...vs. Indianapolis (9/10): Saw action at long snapper and recorded 13 clean snaps...vs. Washington (9/17): Saw action at long snapper...tallied eight clean snaps...notched one special teams tackle...at Dallas (10/1): Saw action at long snapper... recorded 13 clean snaps...Wild Card vs. Atlanta (1/6/18): Saw action at long snapper...recorded eight clean snaps.

2016 SEASON: Became the first long-snapper in franchise history to make the Pro Bowl...played in all 16 games...tallied 146 clean snaps...at Arizona (10/2): Compiled 10 clean snaps in addition to his first special teams tackle of the season...vs. Miami (11/20): Notched 11 clean snaps...vs. San Francisco (12/24): Tallied 11 clean snaps.

2015 SEASON: Played in all 16 games...posted 157 snaps on the season, tallying a season-high 13 snaps and one special teams tackle...vs. Seattle (9/13): Recorded nine snaps...at Washington (9/20): Notched 12 clean snaps...vs. Pittsburgh (9/27): Registered six clean snaps...at Arizona (10/4): Recorded 11 clean snaps...at Green Bay (10/11): Posted 9 clean snaps...vs. Cleveland (10/25): Tallied 11 snaps...vs. San Francisco (11/01): Recorded 12 snaps...at Minnesota (11/08): Tallied 13 snaps...at Baltimore (11/22): Posted 11 snaps...at Cincinnati (11/29): Recorded six snaps and one special teams tackle...vs. Tampa Bay (12/17): Recorded nine clean snaps for the third consecutive week...at Seattle (12/27): Posted 10 clean snaps... at San Francisco (1/3/16): Recorded 11 snaps.

2014 SEASON: Registered 145 clean snaps...vs. Denver (11/16): Recorded 12 clean snaps...vs. Oakland (11/30): Notched a career-high 14 clean snaps...vs. Arizona (12/11): Tallied 10 clean snaps.



2013 SEASON: Played in 16 games...notched 141 clean snaps...**at Indianapolis (11/10):** Recorded 11 clean snaps...**vs. Jacksonville (10/6):** Registered 13 clean snaps for the second consecutive week...**vs. San Francisco (9/26):** Recorded a then career-high 13 clean snaps.

2012 SEASON: Recorded 139 consecutive clean snaps...had four special teams tackles...**at Arizona (11/25):** Tallied 12 clean snaps...**vs. San Francisco (12/2):** Registered 12 clean snaps... **at Buffalo (12/9):** Tallied eight clean snaps...recorded one tackle on special teams.

2011 SEASON: Recorded 150 consecutive clean snaps...notched two special teams tackles...vs. Seattle (11/20): Made 11 clean snaps...vs. New Orleans (10/30): Tallied 12 clean snaps...vs. Arizona (11/27): Recorded 12 clean snaps...at San Francisco (12/4): Recorded eight clean snaps...made one special teams tackle...vs. Cincinnati (12/18): Tallied 11 clean snaps...added one special teams tackle.

COLLEGE: Originally a walk on at Ohio State...handled long-snapping duties for three years...Special Teams Player of the Week vs. Purdue...received his bachelor's degree in December... academic all-Big Ten...John Galbreath award for academic excellence...NFF Hampshire Honor Society...EE All Star Game as a senior...won Top Ten Tenacious three times as a junior... earned a scholarship beginning in the autumn quarter of his junior year...rotated with Dimitrios Makridis and Jackson Haas on long and short snaps for the Big Ten champions during his freshman year...redshirted as a freshman.

PERSONAL: Name pronounced "Mc-KWAYD"...tight end who had 10 catches for 125 yards as a senior at Elder High in Cincinnati... had no unplayable snaps as a junior or senior...earned the Mr. ZIP award for basketball at Elder...National Honor Society... Student Council communications officer...son of Bev and Kevin McQuaide...has two sisters, Maureen and Katie...married Abby on March 17, 2012, and they have a daughter, Quinn, and a son, JJ...2008-09 Big Ten all-academic...an aeronautical and astronautical engineering major...participated in many community events, including Make-A-Wish Celebrity Server dinner, Taste of the NFL, Love Your Melon Distribution event at Mercy, 6th Annual Playground Build at Marygrove and the All-Community Team Ticket program - 4th Down Fan Club.

McQuaide's Career Snap Statistics:

Year	Teams	Snaps
2018	Los Angeles Rams	130
	Postseason	29
2017	Los Angeles Rams	151
	Postseason	8
2016	Los Angeles Rams	146
2015	St. Louis Rams	157
2014	St. Louis Rams	145
2013	St. Louis Rams	141
2012	St. Louis Rams	139
2011	St. Louis Rams	150
Totals	Regular Season	1,159
	Postseason	37



TRANSACTIONS: Signed a futures contract with the Rams (1/8/18)...signed to Rams practice squad (11/24/18)...released (11/21/17)...signed to active roster from practice squad (11/11/17)... signed to the Rams Practice Squad (9/5/17)...released by the Rams (9/3/17)...signed by the Rams as an undrafted free agent (5/2/17).

PRO: Second-year pro has played in 12 regular season games and three postseason contests.

2018 SEASON: Appeared in 10 regular season games and three postseason contests, including Super Bowl LIII...hauled in his first-career reception in Week 17...also contributed on special teams...vs. San Francisco (12/30): Saw action at tight end and on special teams...recorded his first career reception (first career) on a five-yard pass from QB Sean Mannion...Divisional Round vs. Dallas (1/12/19): Made postseason debut...saw action at tight end and on special teams...Championship Round at New Orleans (1/20/19): Saw action on special teams...Super Bowl LIII (2/3/19): Saw action on special teams...notched one tackle.

2017 SEASON: Spent Weeks 1-9 on the Rams practice squad before being signed to the active roster for a Week 10 home win over Houston (11/12/17) and a Week 11 road loss to Minnesota (11/19/17)...did not record any stats.

COLLEGE: Earned Pac-12 All-Conference Honorable Mention and Dudley Randolph Clarke Memorial Award for the team's most improved player in 2016...started the last six games of the

season but saw action in eight games...ended the season with 23 receptions for 334 yards and four touchdowns...was on the John Mackey Award Watch List (Nation's Top Tight End) in 2015... earned a starting nod against Washington State while coming off the bench in each of the remaining 12 outlings to contribute to a formidable tandem at the position...completed the year catching five passes for 39 yards and one touchdown in addition to improving his prowess as an effective blocker at the line of scrimmage... in 2914, started strong yet injuries derailed his momentum until the latter part of the year ...stepped onto the field for 13 of 15 games... in 2013, started five of his appearances...finished the year with 16 catches for 281 yards and three scores...earned John Mackey Tight End of the Week national honors for his effort in his starting debut...recipient of program's Len Casanova Award as the team's first-year player who exemplified the ideals and inspiration of the program's former head football coach and athletics director.

PERSONAL: The two-time First-Team MaxPrep Division IV all-state tight end helped the Central Catholic Raiders to the IV state championship his senior year and a 14-2 mark under Head Coach Roger Canepa... the Scout.com four-star choice and Western Athletic League MVP was listed 10th among the nation's tight end prospects by ESPN.com...caught 33 passes for 625 yards and eight touchdowns in 2012...also recorded 80 tackles and 15.5 quarterback sacks as a linebacker his final year to be named to the Cal-Hi Sports all-state first team on defense.

JOHNNY MUNDT NFL STATISTICS



						AR SEAS	ON					
Receiving Rushing												
Year	Team	G/S	No.	Yards	Avg.	Long	TD	Att.	Yards	Avg.	Long	TD
2017	Los Angeles Rams	2/0	0	0	0.0	0	0	0	0	0.0	0	0
2018	Los Angeles Rams	10/0	1	5	5.0	5	0	0	0	0.0	0	0
Totals		12/0	1	5	5.0	5	0	0	0	0.0	0	0
					POS'	TSEASO	N					
	Receiving Rushing											
Year	Team	G/S	No.	Yards	Avg.	Long	TD	Att.	Yards	Avg.	Long	TD

 Year
 Team
 G/S
 No.
 Yards
 Avg.
 Long
 TD
 Att.
 Yards
 Avg.
 Long
 TD

 2018
 Los Angeles Rams
 3/0
 0
 0
 0.0
 0
 0
 0
 0
 0
 0
 0
 0
 0
 0
 0
 0
 0
 0
 0
 0
 0
 0
 0
 0
 0
 0
 0
 0
 0
 0
 0
 0
 0
 0
 0
 0
 0
 0
 0
 0
 0
 0
 0
 0
 0
 0
 0
 0
 0
 0
 0
 0
 0
 0
 0
 0
 0
 0
 0
 0
 0
 0
 0
 0
 0
 0
 0
 0
 0
 0
 0
 0
 0
 0
 0
 0
 0
 0
 0
 0
 0
 0
 0
 0
 0
 0
 0
 0

Additional Career Statistics: Special teams tackles: Rams 2018 postseason (1).

JOHNNY MUNDT GAME-BY-GAME



2018 Los Angeles Rams

			Rec	eiving					Rushii	ng		
Game	W/L	P/S	No.	Yards	Avg.	Long	TD	Att.	Yards	Ăvg.	Long	TD
at Oak 9/10	W	1/0	0	0	0.0	0	0	0	0	0.0	0	0
Ari 9/16	W	1/0	0	0	0.0	0	0	0	0	0.0	0	0
LAC 9/23	W	1/0	0	0	0.0	0	0	0	0	0.0	0	0
Min 9/27	W	1/0	0	0	0.0	0	0	0	0	0.0	0	0
at Sea 10/7	W	1/0	0	0	0.0	0	0	0	0	0.0	0	0
at Den 10/14	W	1/0	0	0	0.0	0	0	0	0	0.0	0	0
at SF 10/21	W	1/0	0	0	0.0	0	0	0	0	0.0	0	0
GB 10/28	W	0/0			De	clared i	inactiv	e				
at NO 11/4	L	0/0			De	clared i	inactiv	e				
Sea 11/11	W	0/0			De	clared i	inactiv	e				
KC 11/19	W	0/0			De	clared i	inactiv	e				
at Det 12/2	W	0/0			De	clared i	inactiv	e				
at Chi 12/9	L	0/0			De	clared i	inactiv	e				
Phi 12/16	L	1/0	0	0	0.0	0	0	0	0	0.0	0	0
at Ari 12/23	W	1/0	0	0	0.0	0	0	0	0	0.0	0	0
SF 12/30	W	1/0	1_	5	5.0	5	0	0	0	0.0	0	0
Totals	13-3	10/0	1	5	5.0	5	0	0	0	0.0	0	0

2018 Postseason

			Rec	eiving					Rushi	ng		
Game	W/L	P/S	No.	Yards	Avg.	Long	TD	Att.	Yards	Āvg.	Long	TD
Dal 1/12/19 *	W	1/0	0	0	0.0	0	0	0	0	0.0	0	0
at NO 1/20/19 ^	W	1/0	0	0	0.0	0	0	0	0	0.0	0	0
NE 2/3/19!	L	1/0	0	0	0.0	0	0	0	0	0.0	0	0
Totals	2-1	3/0	0	0	0.0	0	0	0	0	0.0	0	0



TRANSACTIONS: Signed with the Los Angeles Rams as a free agent (9/13/18)...waived by the Rams (8/31/18)...signed by the Rams as a free agent (7/24/18)...signed with the Jets (11/11/17)... signed with the Colts as an undrafted free agent (5/4/17).

PRO: Third-year pro, played first game as a Ram on Sept. 16 against the Cardinals...played 20 career games, including seven regular season games for the New York Jets as a rookie in 2017.

2018 SEASON: Finished the regular season with 13 games played...tallied 26 punt returns for 280 yards, which ranked sixth in the league...returned six kickoffs for 108 yards...vs. Arizona (9/16): Made Rams debut...returned six punts for 133 yards... tallied a 60-yard punt return, a new personal best...averaged 22.2 yards per return...returned one kickoff for 22 yards...vs. Chargers (9/23): Returned two punts for eight yards and one kickoff for a season-long 24 yards...left the game in third quarter with a hand injury and did not return...at Denver (10/14): Returned two punts for 29 yards...at San Francisco (10/21): Returned two punts for 36 yards (18.0 yards/return) and one kickoff for 23 yards...vs. Seattle (11/11): Returned two punts for 22 yards and one kickoff for 12 yards...at Detroit (12/2): Returned three punts for 18 yards...at Chicago (12/9): Returned one kickoff for 18 yards...at Arizona (12/23): Returned two punts for 26 yards...vs. San Francisco (12/30): Returned two punts for 11 yards...Divisional Round vs. Dallas (1/12/19): Made postseason debut...returned two punts for 12 yards...Championship Round at New Orleans (1/20/19): Returned one kickoff for 17 yards...Super Bowl LIII (2/3/19): Returned one kickoff for 27 yards and two punts for 12 yards.

2017 SEASON: vs. Carolina (11/26): Returned 16 punts for 38 yards with a long of 17 yards...had a long kick return for 32 yards... at New Orleans (12/17): Caught two passes for 18 yards...rushed the ball once for 15 yards...brought back five kick returns for 106 yards...at Chargers (12/24): Returned seven punts for 30 yards... tallied 16 kickoff returns for a total of 325 yards, averaging 20.3 yards per return.

COLLEGE: As a redshirt senior in 2016, was named team captain...earned First-Team All-Mid-American Conference at punt return...Second-Team All-MAC honors...earned both team offensive MVP and Special Teams Player of the Year...started in 11-of-12 games...ranked second in the nation for punt return touchdowns with two...ranked second in the nation for punt returns average (16.3 yards)...led team in scoring with 72 points on 12 touchdowns...transferred from Utah State where he was tied for first all-time in Mountain West history with four punt return touchdowns...ranked third all-time at Utah with averaging 11.5 yards per punt return...tallied 127 career receptions putting him at 11th all-time in school history...totaled 1,031 reception yards placing him as the 32nd player in school history to exceed 1,000 career receiving yards...as a junior, started 10-of-13 games at wide receiver...totaled 51 receptions for 504 yards, which ranked second on the team...earned honorable mention All-Mountain West as a punt returner as a sophomore in 2013...totaled 59 receptions for 395 yards...played in 12 games his freshman year.

PERSONAL: Formal name is Bruce Natson, Jr....nickname is JoJo... son of Lakeltha and Bruce Natson, Sr....has a brother Branden and a sister Britney...majored in organizational supervision...earned his bachelor's degree in 2016.

JOJO NATSON NFL STATISTICS



REGULAR SEASON												
				Receivi					Rush	ing		
Year	Team	G/S	No.	Yards	Āvg.	Long	TD	Att.	Yards	Avg.	Long	TD
2017	New York Jets	7/0	2	18	9.0	19	0	1	15	15.0	15	0
2018	Los Angeles Rams	13/0	ō	0	0.0	0	Õ	Ò	0	0.0	0	Õ
Totals		20/0	2	18	9.0	19	Ö	1	15	15.0	15	0
Punt Returns Kickoff Returns												
Year	Team	G/S	No.	Yards	Avg.	Long	TD	Att.	Yards	Avg.	Long	TD
2017	New York Jets	7/0	16	38	2.4	17	0	16	325	20.3	32	0
2018	Los Angeles Rams	13/0	26	280	10.8	60	Ö	6	108	18.0	24	ŏ
Totals	Los Angeles Rains		42	318	7.6	<u>60</u>	0	22	433	19.7	32	<u>0</u>
iotais		20/0	42	310	7.6	60	U	22	433	19.7	32	U
					POSTS	EASON						
				Receivi					Rush	ina		
Year	Team	G/S	No.	Yards	Avg.	Long	TD	Att.	Yards	Avg.	Long	TD
2018	Los Angeles Rams	3/0	0	0	0.0	0	0	0	0	0.0	0	0
Totals	Loo / trigoroo i tame	3/0	Ŏ	Ö	0.0	Ŏ	Ŏ	Ŏ	Ŏ	0.0	Ŏ	Ŏ
Punt Returns Kickoff Returns												
Year	Team	G/S	No.	Yards		Long	TD	Att.	Yards	Avg.	Long	TD
2018		3/0	1 10. 5	24	Avg.	13	0	Att. 2	44	22.0	27	סו
	Los Angeles Rams				4.8							
Totals		3/0	5	24	4.8	13	0	2	44	22.0	27	0

Regular Season Single Game Career Highs: Kickoff Return Yards – 106, at New Orleans (12/17/17) Kickoff Return Long – 32, vs. Carolina (11/26/17) Punt Return Yards – 133, vs. Arizona Cardinals (9/16/18) Punt Return Long – 60, vs. Arizona Cardinals (9/16/18)

JOJO NATSON GAME-BY-GAME



2018 Los A	Angeles	Rams																				
_			F	Receivin				_	F	Rushing				Retu								
Game	W/L	G/S	No.	Yards	Avg.	Long	TD	Att.	Yards	Avg.	Long	TD	PR	FC	Yards	Long	TD	KR	Yards	Avg.	Long	TD
at Oak 9/10	W	0/0							No	t with Te	eam											
Ari 9/16	W	1/0	0	0	0.0	0	0	0	0	0.0	0	0	6	0	133	60	0	1	22	22.0	22	0
LAC 9/23	W	1/0	0	0	0.0	0	0	0	0	0.0	0	0	2	0	8	7	0	1	24	24.0	24	0
Min 9/27	W	0/0								Inactive												
at Sea 10/7	W	0/0	_			_	_	_	_	Inactive	,	_	_	_				_	_		_	_
at Den 10/14	W	1/0	0	0	0.0	0	0	0	0	0.0	0	0	2	0	29	26	0	0	0	0.0	0	0
at SF 10/21	W	1/0	0	0	0.0	0	0	0	0	0.0	0	0	2	0	36	36	0	1	23	23.0	23	0
GB 10/28	W	1/0	0	0	0.0	0	0	0	0	0.0	0	0	2	0	2	2	0	1	9	9.0	9	0
at NO 11/04	L	1/0	0	0	0.0	0	0	0	0	0.0	0	0	0	0	0	0	0	0	0	0.0	0	0
Sea 11/11	W	1/0	0	0	0.0	0	0	0	0	0.0	0	0	2	0	22	11	0	1	12	12.0	12	0
KC 11/19	W	1/0	0	0	0.0	0	0	0	0	0.0	0	0	1	Ō	-3	-3	0	0	0	0.0	0	0
at Det 12/2	W	1/0	0	0	0.0	0	0	0	0	0.0	0	0	3	1	18	8	0	0	0	0.0	0	0
at Chi 12/9	Ŀ	1/0	0	0	0.0	0	0	0	0	0.0	0	0	0	2	0	0	0	1	18	18.0	18	0
Phi 12/16	,L	1/0	0	0	0.0	0	0	0	0	0.0	0	0	2	1	-2	3	0	0	0	0.0	0	0
at Ari 12/23	W	1/0	0	0	0.0	0	0	0	0	0.0	0	0	2	1	26	26	0	0	0	0.0	0	0
SF 12/30	W	1/0	0	0	0.0	0	0	0	0	0.0	0	0		<u> 0</u>	11	16	0	0	- 0	0.0	0	0
Totals	13-3	13/0	0	0	0.0	0	0	0	0	0.0	0	0	26	5	280	60	0	6	108	18.0	24	0
2018 Posts	20000																					
2010 PUSIS	season			Receivin	a					Rushing	,			Retu	me							
Game	W/L	G/S	No.	Yards	Avg.	Long	TD	Att.	Yards	Avg.	Long	TD	PR	FC	Yards	Long	TD	KR	Yards	Avg.	Long	TD
Dal 1/12/19 *	W	1/0	0	0	0.0	0	0	0	0	0.0	0	0	2	0	12	12	0	0	0	0.0	0	0

	Receiving								- F	Kusning	g			Retu	rns							
Game	W/L	G/S	No.	Yards	Avg.	Long	TD	Att.	Yards	Avg.	Long	TD	PR	FC	Yards	Long	TD	KR	Yards	Avg.	Long	TD
Dal 1/12/19 *	W	1/0	0	0	0.0	0 -	0	0	0	0.0	0 -	0	2	0	12	12	0	0	0	0.0	0 _	0
at NO 1/20/19 ^	W	1/0	0	0	0.0	0	0	0	0	0.0	0	0	1	2	0	0	0	1	17	17.0	17	0
NE 2/3/2019!	L	1/0	0	0	0.0	0	0	0	0	0.0	0	0	2	0	12	13	0	1	27	27.0	27	0
Totals	2-1	3/0	0	0	0.0	0	0	0	0	0.0	0	0	5	2	24	13	0	2	44	22.0	27	0
* D + NICO	D: :-:	DI# 0	\ ^	D	NICO	N :	- I-: DI-		ID-	4 0	D											

Denotes NFC Divisional Playoff Game, ^ Denotes NFC Championship Playoff Game, ! Denotes Super Bowl LIII

2017	New	York	Jets

	Receiving								F	Rushing	q			Retu	rns							
Game	W/L	G/S	No.	Yards	Avg.	Long	TD	Att.	Yards	Avg.	Long	TD	PR	FC	Yards	Long	TD	KR	Yards	Avg.	Long	TD
at TB 11/12	L	1/0	0	0	0.0	0	0	0	0	0.0	0	0	1	1	-2	-2	0	3	54	18.0	24	0
Car 11/26	L	1/0	1	-1	-1.0	-1	0	0	0	0.0	0	0	4	0	7	17	0	2	52	26.0	32	0
KC12/3	W	1/0	0	0	0.0	0	0	0	0	0.0	0	0	0	2	0	0	0	2	42	21.0	23	0
at Den 12/10	L	1/0	0	0	0.0	0	0	0	0	0.0	0	0	1	1	-1	0	0	1	27	27.0	27	0
at NO 12/17	L	1/0	1	19	19.0	19	0	1	15	15.0	15	0	1	2	0	0	0	5	106	21.2	24	0
LAC 12/24	L	1/0	0	0	0.0	0	0	0	0	0.0	0	0	7	0	30	11	0	0	0	0.0	0	0
at NE 12/31	L	1/0	0	0	0.0	0	0	0	0	0.0	0	0	2	2	4	5	0	3	44	14.7	23	0
Totals	1-6	7/0	2	18	9.0	19	0	1	15	15.0	15	0	16	8	38	17	0	16	325	20.3	32	0



TRANSACTIONS: Signed with the Rams (2/8/19)...joined the Rams practice squad (10/8/18)...removed from the Rams practice squad (10/6/18)...signed to the Rams practice squad (9/11/18)... waived by the Cleveland Browns (9/7/18)...acquired by the Cleveland Browns off waivers (9/2/18)...waived by the Rams (9/1/18)...signed with the Rams (9/3/17)...released by the Eagles on (9/2/17).

PRO: First-year pro, started lone game played for the Rams in 2017...spent a majority of the 2018 season on the Rams practice squad after a brief stint with the Cleveland Browns.

2018 SEASON: Spent a majority of the season on the Rams practice squad...did not see any game action.

2017 SEASON: Played in one game with one start for the Rams, a Week 17 loss to the 49ers.

COLLEGE: Attended Eastern Washington University where he earned Second-Team All-America honors from *Beyond Sports*

Network and was a First-Team All-Big Sky Conference selection in 2014...helped the Eastern Washington offense set Big Sky and school records in points, touchdowns and yards of offense as a redshirt sophomore in 2013.

PERSONAL: Graduated from Hanford HS in 2011...parents are Ron and LeeAnn Neary.

Neary's Career Games/Starts:

Year	Teams	GP/GS
2018	Los Angeles Rams	0/0
	Postseason	0/0
2017	Los Angeles Rams	1/1
	Postseason	0/0
Totals		1/1
	Postseason	0/0



TRANSACTIONS: Selected by the Rams in the third round (89th overall) of the 2018 NFL Draft (4/27/18).

PRO: Second-year pro, appeared in all 16 regular season and three postseason games as a rookie in 2018.

2018 SEASON: Contributed heavily on special teams and also filled in for the offensive line as a rookie behind veterans Rodger Saffold III and Andrew Whitworth...at Oakland (9/10): Made NFL debut...appeared in nine special teams plays...vs. Chargers (9/23): Appeared in three offensive plays and six special teams plays...vs. Minnesota (9/27): Played in seven special teams plays...at Seattle (10/7): Played in six special teams plays...at Denver (10/14): Appeared in five offensive plays and six special teams plays...at San Francisco (10/21): Played in 10 offensive snaps and seven special teams plays...at New Orleans (11/4): Appeared in seven special teams plays...vs. Kansas City (11/19): Appeared in nine special teams plays...at Detroit (12/2): Appeared in six special teams plays...at Chicago (12/9): Appeared in five offensive plays and three special teams plays... at Arizona (12/23): Appeared in eight offensive plays and six special team's plays...vs. San Francisco (12/30): Appeared in a career-high 47 offensive plays and eight special teams plays... filled in at left tackle for an injured Andrew Whitworth...was a part of five offensive scoring drives...Divisional Round vs. Dallas (1/12/19): Made postseason debut...appeared in seven special teams plays...Championship Round at New Orleans (1/20/19): Appeared in seven special teams plays...Super Bowl LIII (2/3/19): Appeared in two special teams plays.

COLLEGE: Received Honorable Mention All-Big 12 as a senior in 2017...started all 14 games at left tackle in his final year at TCU... closed his career with 40 consecutive starts, representing every game over his final three seasons...became a four-time Academic All-Big 12 honoree with his first-team recognition...selected to play in the Reese's Senior Bowl and invited to the NFL Combine... started all 13 games at left tackle as a junior in 2016...named Second-Team Academic All-Big 12...as a sophomore in 2015, started all 13 games for TCU on the offensive line...received Second-Team All-Academic Big 12 honors...part of offensive line that allowed TCU to produce a 1,000-yard rusher and 1,000-yard receiver in the same season for just the second time in program history...played all 13 games as a redshirt freshman in 2014... named First-Team Academic All-Big 12...redshirted in his first season on campus in 2013.

PERSONAL: Attended Plano High School where he was a First-Team District 10-5A selection as a senior...named to the *Associated Press* Class 5A honorable mention all-state as a senior.

Noteboom's Career Games/Starts:

Year	Teams	GP/GS
2018	Los Angeles Rams	16/0
	Postseason	3/0
Totals		16/0
	Postseason	3/0



TRANSACTIONS: Activated from Physically Unable to Perform list (11/5/18)...placed on Physically Unable to Perform list (7/24/18)... selected by the Rams in the fifth round (160th overall) of the 2018 NFL Draft (4/28/18).

2018 SEASON: Declared inactive for the final seven regular season games and three postseason contests after being on the PUP list for the first nine games of rookie season.

COLLEGE: Recorded 21.0 career sacks to rank second in Oklahoma University history by a linebacker and tied for seventh overall...as a senior in 2017, named First-Team All-American (Walter Camp)...Second-Team All-American (AP, FWAA, Sporting News)...semifinalist for the Bednarik Award, Butkus Award and Lott IMPACT Trophy...named the co-Big 12 Defensive Player of the Year and First-Team All-Big 12 by the league's coaches... started all 14 games...ranked second in Big 12 with 17.5 tackles

for loss and third with 8.0 sacks...finished third on team with 76 tackles...in 2016, as a junior, named Second-Team All-Big 12 by league's coaches and AP...registered 9.0 sacks which was tied for the most in OU single-season history by a linebacker and were third most in Big 12 overall on year...led squad and tied for fifth in Big 12 with 12.0 tackles for loss, resulting in a total loss of 62 yards...as a sophomore in 2015, played in nine games...registered nine total tackles...added 2.0 sacks resulting in 12 yards lost...appeared in 11 games as a redshirt freshman in 2014...tallied eight tackles (four solo stops)...posted 2.0 sacks resulting in 19 yards lost...redshirted in 2013.

PERSONAL: Pronounced "o-BO-ny-uh o-kor-RON-kwo"... graduated in December 2017 with a degree in African and African-American studies.

OGBONNIA OKORONKWO NFL STATISTICS



					REC	GULAR	SEASC	ON							
			Tackle	es					Inter	ception	S		Fur	nbles	
Year	Team	G/S	Total	Solo	Asst.	Sacks	Yards	Int.	Yards	Long	TD	PD	FF	FR	Yards
<u>2018</u>	Los Angeles Rams	0/0	0	0	0	0.0	0	0	0	0	0	0	0	0	
Total	•	0/0	0	0	0	0.0	0.0	0	0	0	0	0	0	0	0
					P	OSTSE	ASON								
			Tackle	es					Inter	ception	S		Fur	nbles	
Year	Team	G/S	Total	Solo	Asst.	Sacks	Yards	Int.	Yards	Long	TD	PD	FF	FR	Yards
2018	Los Angeles Rams	0/0	0	0	0	0.0	0.0	0	0	0	0	0	0	0	0
Total	•	0/0	0	0	0	0.0	0.0	0	0	0	0	0	0	0	0

OGBONNIA OKORONKWO GAME-BY-GAME



2018 Los	Ange	les F	Ram	าร											
Game	W/L	P/S	Т	S	Α	Sk	Yds	Int	Yds	Lg	TD	PD	FF	FR	Yds
at Oak 9/10	W	0/0				Re	serve	PUF	² List	•					
Ari 9/16	W	0/0					serve								
LAC 9/23	W	0/0				Re	serve	PUF	² List						
Min 9/27	W	0/0				Re	serve	PUF	List						
at Sea 10/7	W	0/0				Re	serve	PUF	² List						
at Den 10/14	W	0/0				Re	serve	PUF	² List						
at SF 10/21	W	0/0				Re	serve	PUF	List						
GB 10/28	W	0/0				Re	serve	PUF	² List						
at NO 11/4	L	0/0				Re	serve	PUF	² List						
Sea 11/11	W	0/0				l	nactive	9							
KC 11/19	W	0/0				- 1	nactive	9							
at Det 12/2	W	0/0				- 1	nactive	9							
at Chi 12/9	L	0/0				- 1	nactive	9							
Phi 12/16	L	0/0				- 1	nactive	9							
at Ari 12/23	W	0/0				- 1	nactive	9							
SF 12/30	W	0/0					nactive								
Totals	13-3	0/0	0	0	0	0.0	0.0	0	0	0	0	0	0	0	0
2018 Post		on													
Game	W/L		т	s	Α	CI,	Vda	Int	Vda	۱	TD	DD	CC	ED	Vda
Dal 1/12/19 *		0/0		3	А		nactive		Yds	Lg	טו	Pυ	ГГ	ГK	ius
at NO 1/20/19		0/0					nactive								
NE 2/3/2019		0/0					nactive	-							
Totals	2-1	0/0	0	0	0	0.0	0.0	0	0	0	0	0	0	0	0
* Denotes NF															U
! Denotes Su			пау	Oii G	arric,	Del	IUICS I	VI C	Oriani	ibiolis	oi iib L	iayuii	Jai	ne,	
: Delibles ou	pei Du	vvi LIII													



TRANSACTIONS: Signed a futures contract (2/8/19)...added to Rams practice squad (9/2/18)...waived by the Rams (9/1/18)... signed by the Rams as an undrafted rookie free agent (5/14/18). **2018 SEASON:** Spent the entire regular season and Super Bowl run on the Rams practice squad.

COLLEGE: In 2017 as a senior, named to All-Big 12 Second Team by league's coaches...started every game (14) for third-consecutive year...tied for fourth on team with 63 tackles and ranked third with six PDs...recorded six tackles (including a seven-yard sack) and returned a fumble 46 yards for a fourth-quarter touchdown in College Football Playoff Semifinal at Rose Bowl against Georgia...an honorable mention All-Big 12 selection as a junior in 2016 by league's coaches...started all 13 games

(12 at strong safety and one game at nickelback) in 2016...tied for second on team with two interceptions and tied for third with four pass breakups...registered 63 total tackles...added three TFL and recovered a fumble...as a sophomore in 2015, named to All-Big 12 Second Team by AP and ESPN.com...an honorable All-Big 12 selection by league's coaches...started all 13 games (eight at strong safety, three at free safety and two at nickelback)...totaled 60 tackles (41 solo)...added 1.5 sacks...as a freshman in 2014, appeared in 13 games with four starts...totaled 31 tackles (20 solo)...registered 1.0 sack.

PERSONAL: Grandfather (Charles Parker) enrolled at OU in 1955 and was one of the first four African-Americans to ever join the football program...majored in communications at Oklahoma.



TRANSACTIONS: Traded to the Rams (3/14/18)...signed by Kansas City as a first-round draft choice No. 18 overall (5/15/15).

PRO: Fifth-year cornerback has started all 61 games played... selected No. 18 overall by the Kansas City Chiefs in the 2015 NFL Draft...posted 22 interceptions in his first 61 games, the most in the NFL since entering in 2015...recorded 587 interception return yards, the most in the NFL since the start of the 2015 season... tallied 62 passes defensed, forced six fumbles and recovered five fumbles...named to the Pro Bowl following the 2015 and 2016 campaigns...a First-Team All-Pro selection in 2016...a Second-Team All-Pro selection as a rookie in 2015...named NFL Defensive Rookie of the Year in 2015.

2018 SEASON: Started all 16 regular season games and three postseason contests in his first season with the Rams and fourth as a pro...made a pick-six in Rams debut and finished with three interceptions for 107 yards on the season...combined for 43 total tackles (33 solo)...added eight passes defensed and one quarterback hit...at Oakland (9/10): Recorded one interception and returned it 50 yards for a touchdown...tallied three total tackles (one solo)...vs. Minnesota (9/27): Appeared in all 74 defensive snaps...totaled six solo tackles...at Seattle (10/7): Had a combined five tackles (one solo)...added one pass defensed... at Denver (10/14): Recorded two tackles (one solo)...vs. Green Bay (10/28): Played in all 52 defensive snaps...recorded six tackles (five solo)...at New Orleans (11/4): Appeared in all 71 defensive plays...recorded four solo tackles...had two passes defensed...vs. Seattle (11/11): Recorded two solo tackles...vs. Kansas City (11/19): Recorded an interception in the fourth quarter...tallied one tackle and one pass defensed...at Detroit (12/2): Tallied two solo tackles and one quarterback hit...at Chicago (12/9): Had one interception and returned it for 48 yards...tallied three solo tackles and one pass defensed...vs. Philadelphia (12/16): Recorded five tackles (four solo)...had one pass defensed...at Arizona (12/23): Recorded one solo tackle... vs. San Francisco (12/30): Tallied two solo tackles...had one pass defensed...Divisional Round vs. Dallas (1/12/19): Played in and started his fifth postseason contest...recorded one tackle for loss and one pass defensed... Championship Round at New Orleans (1/20/19): Recorded three tackles (two solo)...Super Bowl LIII (2/3/19): Totaled a postseason career-high seven tackles (five solo)...added one pass defensed.

2017 SEASON: Peters started all 14 games played in his third season in the NFL...named AFC Defensive Player of the Week for the second time in his career following a two interception performance against the Chargers in Week 15...at New England (9/7): Recorded two tackles (one solo)...vs. Philadelphia (9/17): Tallied four solo tackles...at Los Angeles Chargers (9/24): Recorded his first interception of the season and returned it 38 yards...added three solo tackles, including one tackle for loss...vs. Washington (10/2): Posted four solo tackles...at Houston (10/8): Posted two solo tackles...vs. Pittsburgh (10/15): Intercepted one pass and returned it 16 yards...posted two passes defensed... finished with three solo tackles...at Oakland (10/19): Tallied two solo tackles...vs. Denver (10/30): Recorded his third interception of the season and returned it nine yards...forced one fumble... recovered one fumble and returned it 45 yards...added one pass defensed...tallied two solo tackles...at Dallas (11/5): Registered

three solo tackles...at New York Giants (11/19): Tallied five total tackles (two solo)... vs. Buffalo (11/26): Posted six solo tackles...at New York Jets (12/3): Recorded five total tackles...added one tackle for loss...vs. Oakland (12/10): Suspended by team...vs. Los



Angeles Chargers (12/16): Earned AFC Defensive Player of the Week Honors...intercepted Chargers QB Philip Rivers twice, returning the interceptions 74 total yards, including a 62-yard long...posted three solo tackles...tallied three passes defensed...forced one fumble...vs. Miami (12/24): Recorded two solo tackles...added one pass defensed...forced one fumble... recovered one fumble...at Denver (12/31): Inactive.

2016 SEASON: Earned First-Team All-Pro Honors...named to second-consecutive Pro Bowl...vs. San Diego (9/11): Posted three solo tackles...added one pass defensed...at Houston (9/18): Snared two interceptions and returned them a combined 47 yards, including a 28-yard long return...posted four passes defensed... added seven tackles (two solo)...vs. New York Jets (9/25): Posted two interceptions for a second-straight week...added two passes defensed...tallied one solo tackle...at Pittsburgh (10/2): Finished with four tackles (three solo)...at Oakland (10/16): Recorded fifth interception of the season...added two tackles (one solo)...tallied one pass defensed...vs. New Orleans (10/23): Recovered one fumble and returned it 21 yards...totaled three tackles, all solo... at Indianapolis (10/30): Recorded one solo tackle...tallied two passes defensed...vs. Jacksonville (11/6): Posted seven solo tackles...recovered one fumble...at Carolina (11/13): Registered six tackles (five solo)...tallied four passes defensed...forced and recovered one fumble...returned the fumble 10 yards...vs. Tampa Bay (11/20): Inactive...at Denver (11/27): Posted two tackles (one solo)...at Atlanta (12/4): Posted one solo tackle... registered one pass defensed...vs. Oakland (12/8): Recorded two solo stops...vs. Tennessee (12/18): Posted two tackles...vs. **Denver (12/25):** Made one tackle...recorded one pass defensed... at San Diego (1/1/17): Grabbed sixth interception of the season, returned it 16 yards...recorded three tackles (two solo)...recorded two passes defensed.

2015 SEASON: Named AP Defensive Rookie of the Year following the 2015 season...earned his first trip to the Pro Bowl...named to the Pro Football Writer's Association All-Rookie Team...vs. Houston (9/13): On his first career play from scrimmage, intercepted Texans QB Brian Hoyer...tallied three passes defensed...added seven tackles (five solo)...vs. Denver (9/17): Intercepted Broncos QB Peyton Manning at Arrowhead Stadium for a 55-yard return for a touchdown on Thursday Night Football in the second game of his career...finished with five solo tackles...tallied four passes defensed...at Green Bay (9/28): Posted three solo tackles...at Cincinnati (10/4): Tallied three tackles (two solo)...vs. Chicago (10/11): Recorded seven tackles...posted on tackle for a loss resulting in a one-yard loss...at Minnesota (10/18): Posted six solo tackles...snared one interception...added two passes defensed....vs. Pittsburgh (10/25): Record four solo stops...vs. Detroit (11/1): Posted three solo tackles...added one pass defensed...

at Denver (11/15): Intercepted one pass and returned it 28 yards...added two tackles...posted two passes defensed...at San Diego (11/22): Recored two tackles (one solo)...tallied one pass defensed...vs. Buffalo (11/29): Recorded two passes defensed... posted two solo tackles...at Oakland (12/6): Recored six solo tackles...intercepted one pass and returned it 58 yards...added two passes defensed...forced one fumble...vs. San Diego (12/13): Totaled five tackles (three solo)...recorded one pass defensed... at Baltimore (12/20): Intercepted two passes and returned them a combined 93 yards, including a 90-yard long return...finished with four passes defensed...added three tackles (two solo)...vs. Cleveland (12/27): Intercepted his eighth career pass, returned it 46 yards...added two passes defensed...made one solo tackle... vs. Oakland (1/3/16): Added one tackle for loss...tallied one pass defensed.

COLLEGE: Played in 34 games (27 starts) at Washington... recorded 129 tackles (95 solo), 9.5 tackles for loss, 1.0 sack, 11 interceptions returned for 72 yards, including one touchdown, 35 passes defensed, three fumble recoveries, one forced fumble and one quarterback pressure...named to NFL.com's Midseason All-American team in 2014...redshirted his freshman season in 2011.

PERSONAL: Attended McClymonds High School in Oakland, Calif...named the MVP of the Oakland Athletic League as a senior in 2010...led McClymonds to a 12-0 season as a senior, the first ever perfect season in school history...tallied seven interceptions as a senior and also scored six touchdowns on kick or punt returns...named First-Team All-State by rivals. com (SectionSports.com) and ESPN.com (CalHiSports.com)... awarded No. 30 cornerback in the nation and No. 43 prospect (all positions) in California by rivals.com.

MARCUS PETERS NFL STATISTICS



					REG	GULAR	SEAS	ON							
			Tackles					Inter	ception	S			F	umbles	3
Year															
2015	Kansas City Chiefs	16/16	60	53	7	0.0	0.0	8	280	90t	2	26	1	0	0
2016	Kansas City Chiefs	15/15	45	35	10	0.0	0.0	6	63	28	0	20	1	3	31
2017	Kansas City Chiefs	14/14	46	42	4	0.0	0.0	5	137	62	0	9	4	2	45
2018	Los Angeles Rams	16/16	43	33	10	0.0	0.0	3	107	50t	1	8	0	0	0
Totals	· ·	61/61	194	163	31	0.0	0.0	22	587	90t	3	63	6	5	76

POSTSEASON

			Tackles	;				Inter	ception	S			F	umbles	•
Year	Team	G/S	Total	Solo	Asst.	Sacks	Yards	Int.	Yards	Long	TD	PD	FF	FR	Yards
2015	Kansas City Chiefs	2/2	9	6	3	0.0	0.0	1	2	2	0	3	0	0	0
2016	Kansas City Chiefs	1/1	6	4	2	0.0	0.0	0	0	0	0	1	0	0	0
2017	Kansas City Chiefs	1/1	4	4	0	0.0	0.0	1	28	28	0	1	0	0	0
2018	Los Angeles Rams	3/3	11	8	3	0.0	0.0	0	0	0	0	2	0	0	0
Totals	<u> </u>	7/7	30	22	8	0.0	0.0	2	30	28	0	7	0	0	0

Regular Season Single Game Career Highs:

Total Tackles – 7, four times, last vs. Jacksonville (11/6/16) Interceptions – 2, four times, last at New York Jets (12/3/17) Interception Return Yards – 93, at Baltimore (12/20/15) Passes Defensed – 4, three times, last vs. Miami (12/24/17)

Postseason Single Game Career Highs:

Total Tackles – 7, vs. New England (2/3/19, Super Bowl LIII) Interceptions – 1, twice, last vs. Tennessee (1/6/18, AFC Wild Card) Interception Return Yards – 22, vs. Tennessee (1/6/18, AFC Wild Card) Passes Defensed – 2, at New England (1/16/16, AFC Divisional Round)

MARCUS PETERS GAME-BY-GAME



2018 Los	Ange	eles l	Ran	าร											
Game	W/L	P/S	Т	S	Α	Sk	Yds	Int	Yds	Lg	TD	PD	FF	FR	Yds
at Oak 9/10	W	1/1	3	1	2	0.0	0.0	1	50t	50t	1	1	0	0	0
Ari 9/16	W	1/1	1	0	1	0.0	0.0	0	0	0	0	0	0	0	0
LAC 9/23	W	1/1	0	0	0	0.0	0.0	0	0	0	0	0	0	0	0
Min 9/27	W	1/1	6	6	0	0.0	0.0	0	0	0	0	0	0	0	0
at Sea 10/7	W	1/1	5	1	4	0.0	0.0	0	0	0	0	1	0	0	0
at Den10/14	W	1/1	2	1	1	0.0	0.0	0	0	0	0	0	0	0	0
at SF 10/21	W	1/1	0	0	0	0.0	0.0	0	0	0	0	0	0	0	0
GB 10/28	W	1/1	6	5	1	0.0	0.0	0	0	0	0	0	0	0	0
at NO 11/4	L	1/1	4	4	0	0.0	0.0	0	0	0	0	2	0	0	0
Sea 11/11	W	1/1	2	2	0	0.0	0.0	0	0	0	0	0	0	0	0
KC 11/19	W	1/1	1	1	0	0.0	0.0	1	9	9	0	1	0	0	0
at Det 12/2	W	1/1	2	2	0	0.0	0.0	0	0	0	0	0	0	0	0
at Chi 12/9	L	1/1	3	3	0	0.0	0.0	1	48	48	0	1	0	0	0
Phi 12/16	L	1/1	5	4	1	0.0	0.0	0	0	0	0	1	0	0	0
at Ari 12/23	W	1/1	1	1	0	0.0	0.0	0	0	0	0	0	0	0	0
SF 12/30	W	1/1	2	2	0	0.0	0.0	0	0	0	0	1	0	0	0
Totals	13-3	16/16	43	33	10	0.0	0.0	3	107	50t	1	8	0	0	0
2018 Post	SEAS	on													
Game	W/L	P/S	т	s	Α	Sk	Yds	Int	Yds	lα	TD	PD	FF	FR	Yds
Dal 1/12/19 *	W	1/1	i	1	0	0.0	0.0	0	0	0	0	1	0	0	0
at NO 1/20/19		1/1	3	2	1	0.0	0.0	Õ	0	0	Õ	ò	0	Õ	Õ
NE 2/3/2019		1/1	7	5	2	0.0	0.0	Õ	0	Õ	Õ	1	Õ	Õ	ő
Totals	2-1	3/3	11	8	3	0.0	0.0	ŏ	ŏ	ŏ	ŏ	2	ŏ	ŏ	ŏ
* Denotes NF	C Divi		Play	off G	ame,	^ De		NFC	Chan	npions	ship P	layoff	Gar	ne,	-

2016 Kansas C	ity C	hie	fs											
Game W/L		Т	S	Α	Sk	Yds	Int	Yds	Lg	TD	PD	FF	FR	Yds
vs. SD 9/11 W	1/1	3	3	0	0.0	0.0	0	0	0	0	1	0	0	0
at Hou 9/18 L	1/1	7	2	5	0.0	0.0	2	47	28	0	4	0	0	0
vs. NYJ 9/25 W	1/1	1	1	0	0.0	0.0	2	0	0	0	2	0	0	0
at Pit 10/2 L	1/1	4	3	1	0.0	0.0	0	0	0	0	1	0	0	0
at Oak 10/16 W	1/1	2	1	1	0.0	0.0	1	0	0	0	1	0	0	0
vs. NO 10/23 W	1/1	3	3	0	0.0	0.0	0	0	0	0	0	0	1	21
at Ind 10/30 W	1/1	1	1	0	0.0	0.0	0	0	0	0	2	0	0	0
vs. Jax 11/6 W	1/1	7	7	0	0.0	0.0	0	0	0	0	0	0	1	0
at Car 11/13 W	1/1	6	5	1	0.0	0.0	0	0	0	0	4	1	1	10
vs. Ten 11/20 L	0/0				li	nactiv	е							
at Den 11/27 W	1/1	2	1	1	0.0	0.0	0	0	0	0	0	0	0	0
at Atl 12/4 W	1/1	1	1	0	0.0	0.0	0	0	0	0	1	0	0	0
vs. Oak 12/8 W	1/1	2	2	0	0.0	0.0	0	0	0	0	1	0	0	0
vs. Ten 12/18 L	1/1	2	2		0.0	0.0	0	0	0	0	0	0	0	0
vs. Den 12/25 W	1/1	1	1	0	0.0	0.0	0	0	0	0	1	0	0	0
at SD 1/1/17 W	1/1	3	2	1_	0.0	0.0	1_	16	16	0	2	0	0	0
TOTALS 12-4	15/15	45	35	10	0.0	0.0	6	63	28	0	20	1	3	31

2016 Post	seas	on													
Game	W/L	P/S	Т	S	Α	Sk	Yds	Int	Yds	Lg	TD	PD	FF	FR	Yds
vs. Pit 1/15/1	7 † L	1/1	6	4	2	0.0	0.0	0	0	0	0	1	0	0	0
Totals	0-1	1/1	6	4	2	0.0	0.0	0	0	0	0	1	0	0	0

† Denotes AFC Divisional Playoff

! Denotes Super Bowl LIII

PETERS' INTERCEPTIONS BY QUARTERBACK

Quarterback	INTs	Quarterback	INT
Philip Rivers	4	Patrick Mahomes	
Derek Carr	3	Brian Hoyer	
Jimmy Clausen	2	Johnny Manziel	
Ryan Fitzpatrick	2	Ben Roethlisberger	
Peyton Manning	2	Trevor Siemian	
Brock Osweiler		Teddy Bridgewater	
Mitchell Trubisky	1		

2017 Kans	as C	ity C	hie	efs											
Game	W/L	P/S	Т	S	Α	Sk	Yds	Int	Yds	Lg	TD	PD	FF	FR	Yds
at NE 9/7	W	1/1	2	1	1	0.0	0.0	0	0	0	0	0	0	0	0
vs. Phi 9/17	W	1/1	4	4	0	0.0	0.0	0	0	0	0	0	0	0	0
at SD 9/24	W	1/1	3	3	0	0.0	0.0	1	38	38	0	2	0	0	0
vs. Was 10/2	W	1/1	4	4	0	0.0	0.0	0	0	0	0	0	1	0	0
at Hou 10/8	W	1/1	2	2	0	0.0	0.0	0	0	0	0	0	0	0	0
vs. Pit 10/15	L	1/1	3	3	0	0.0	0.0	1	16	16	0	2	0	0	0
at Oak 10/19	L	1/1	2	2	0	0.0	0.0	0	0	0	0	0	0	0	0
vs. Den 10/30	W	1/1	2	2	0	0.0	0.0	1	9	9	0	1	1	1	45
at Dal 11/5	L	1/1	3	3	0	0.0	0.0	0	0	0	0	0	0	0	0
at NYG 11/19	L	1/1	5	2	3	0.0	0.0	0	0	0	0	0	0	0	0
vs. Buf 11/26	L	1/1	6	6	0	0.0	0.0	0	0	0	0	0	0	0	0
at NYJ 12/3	L	1/1	5	5	0	0.0	0.0	0	0	0	0	0	0	0	0
vs. Oak 12/10		0/0					SUSPE								
vs. SD 12/16	W	1/1	3	3	0	0.0	0.0	2	74	62	0	3	1	0	0
vs. Mia 12/24	W	1/1	2	2	0	0.0	0.0	0	0	0	0	1	1	1	0
at Den 12/31	W	0/0					<u>Inactiv</u>								
Totals	10-6	14/14	46	42	4	0.0	0.0	5	137	62	0	9	4	2	45
2017 Posts	2898	on													
Game	W/L		т	s	Α	Sk	Yds	Int	Yds	Lg	TD	PD	FF	FR	Yds
vs. Ten 1/16/18 1		1/1	4	4	0	0.0	0.0	1	28	28	0	1	0	0	
Totals	0-1	1/1	4	4	Ö	0.0	0.0	1	28	28	Ö	1	Ö	Ö	<u>0</u>
† Denotes AF	C Wi	ild Ca	rd F	Playo	ff										

•

2015 Kansa	as Ci	ity Cl	nief	s											
Game	W/L	P/S	Т	S	Α	Sk	Yds	Int	Yds	Lg	TD	PD	FF	FR	Yds
at Hou 9/13	W	1/1	7	5	2	0.0	0.0	1	0	Õ	0	3	0	0	0
vs. Den 9/17	L	1/1	5	5	0	0.0	0.0	1	55	55	1	4	0	0	0
at GB 9/28	L	1/1	3	3	0	0.0	0.0	0	0	0	0	0	0	0	0
at Cin 10/4	L	1/1	3	2	1	0.0	0.0	0	0	0	0	0	0	0	0
vs. Chi 10/11	L	1/1	7	7	0	0.0	0.0	0	0	0	0	1	0	0	0
at Min 10/18	L	1/1	6	6	0	0.0	0.0	1	0	0	0	2	0	0	0
vs. Pit 10/25	W	1/1	4	4	0	0.0	0.0	0	0	0	0	0	0	0	0
vs. Det 11/1	W	1/1	3	3	0	0.0	0.0	0	0	0	0	1	0	0	0
at Den 11/15	W	1/1	2	2	0	0.0	0.0	1	28	28	0	2	0	0	0
at SD 11/22	W	1/1	2	1	1	0.0	0.0	0	0	0	0	1	0	0	0
vs. Buf 11/29	W	1/1	2	2	0	0.0	0.0	0	0	0	0	2	0	0	0
at Oak 12/6	W	1/1	6	6	0	0.0	0.0	1	58	58	0	2	1	0	0
vs. SD 12/13	W	1/1	5	3	2	0.0	0.0	0	0	0	0	1	0	0	0
at Bal 12/20	W	1/1	3	2	1	0.0	0.0	2	93	90	1	4	0	0	0
vs. Cle 12/27	W	1/1	1	1	0	0.0	0.0	1	46	46	0	2	0	0	0
vs. Oak 1/3/16	3 W	1/1	1	1	0	0.0	0.0	0	0	0	0	1	0	0	0
Totals	11-5	16/16	60	53	7	0.0	0.0	8	280	90t	2	26	1	0	0



TRANSACTIONS: Signed to the Rams active roster (11/24/17), after being signed back to the practice squad (9/11/17)...activated from the practice squad (9/16/17), after being signed (9/5/17), following a release from the team (9/4/17)...signed by the Los Angeles Rams (1/3/17)...added to the Rams practice squad (12/27/16)...released by the Bears (9/3/16)...signed by Chicago (9/1/16)...released by the Bears (8/30/16)...originally entered the NFL as an undrafted free agent signed by the Chicago Bears (5/9/16).

PRO: Played in six career games with one career start...suffered a knee injury sending him to injured reserve for the 2018 season... spent the final week of the 2016 season on the Los Angeles Rams practice squad.

practice squad.

2018 SEASON: Spent the entire preseason, regular season and postseason on the team's injured reserve.

postseason on the team's injured reserve.

2017 SEASON: vs. Philadelphia (12/10): Notched two tackles (one solo)...at Seattle (12/17): Registered two solo tackles and

a pass defensed...vs. San Francisco 49ers (12/31): Made his first career start at cornerback...intercepted 49ers QB Jimmy Garoppolo twice, including one returned 38 yards to the San Francisco 22-yard line...also had seven tackles (three solo) and five passes defensed...recorded one special teams tackle...Wild Card vs. Atlanta (1/6/18): Saw action at cornerback.

Card vs. Atlanta (1/6/18): Saw action at cornerback.

COLLEGE: Selected to the All-Big 12 First-Team as a junior and senior at Oklahoma State after finishing with 42 tackles (36 solo), 4.5 sacks and one interception...led the Cowboys with 13 passes defensed as a junior while finishing the campaign with two interceptions.

PERSONAL: Named the Oklahoma Player of the Year and Defensive Player of the Year by the Tulsa World as a senior in high school...played on both sides of the ball in high school rushing for 25 touchdowns as a senior...also lettered in track and basketball...won the state championship in the 100 and 200 meters...majored in education at Oklahoma State.

KEVIN PETERSON NFL STATISTICS



REGULAR SEASON

		Tack	les				Inte	ercept	ions				Fur	nbles	
Year	Team	G/S	Total	Solo	Asst.	Sacks	Yards	Int.	Yards	Long	TD	PD	FF	FR	Yards
2017						0.0	0.0	2	42	38	0	6	0	0	0
Totals	•	6/1	11	6	5	0.0	0.0	2	42	38	0	6	0	0	0

Additional Career Statistics: Special Teams Tackle: 2017: (2)

KEVIN PETERSON GAME-BY-GAME



2017 Los A	Anale	s R	ams	:											
Game	W/L			S	Α	Sk	Yds	Int	Yds	Lg	TD	PD	FF	FR	Yds
Ind 9/10	W						actice	Squa							
Was 9/17	L	1/0	0	0	0	0.0	0.0	0	, 0	0	0	0	0	0	0
at SF 9/21							actice								
at Dal 10/1 Sea 10/8							actice actice								
at Jax 10/15							actice								
Ari 10/22							actice								
at NYG 11/5							actice								
Hou 11/12							actice								
at Min 11/19			_	_	_		actice			_	_	_	_	_	
NO 11/26	W	1/0	0	0	0	0.0	0.0 nactive	0	0	0	0	0	0	0	0
at Ari 12/2 Phi 12/10	W	1/0	2	1	1	0.0	0.0	0	0	0	0	0	0	0	0
at Sea 12/17	W	1/0	2	2	ó	0.0	0.0	0	0	0	0	1	0	0	0
at Teb 12/24	Ŵ	1/0	ō	ō	ŏ	0.0	0.0	ŏ	ŏ	ŏ	ŏ	Ó	ŏ	ŏ	ŏ
SF 12/31	L	1/1	7	3	4	0.0	0.0	2	42	38	0	5	0	0	0
Totals	11-5	6/1	11	6	5	0.0	0.0	2	42	38	0	6	0	0	0
2017 Posts		_													
Atl1/6/18	ca50	1/0	0	0	0	0.0	0.0	0	0	0	0	0	0	0	Λ
Totals	0-1	1/0	ŏ	ŏ	ŏ	0.0	0.0	ŏ	ŏ	ŏ	ŏ	ŏ	ŏ	ŏ	ŏ
			-	-	-			-	-	-	-	-	-	-	-



TRANSACTIONS: Added to the Los Angeles Rams practice squad (10/23/18)...released from the Tennessee Titans (9/4/18)... added to the Titans practice squad (9/3/18)...waived by the Buffalo Bills (9/2/18)...drafted in the seventh round, 255th overall by Buffalo in the 2018 draft.

PRO: Spent the 2018 offseason and training camp with Buffalo before spending a majority of the regular and postseason on the Rams practice squad.

COLLEGE: Played in 43 games...totaled 21 receptions for 337 yards and a touchdown in 2017...as a junior in 2016, appeared in 13 games with seven starts...totaled 43 receptions for 597 yards and three touchdowns...earned the ACC Top-Six for Service award, which goes to six individuals or teams at each conference

school who excel in community outreach...played in 12 games and finished with 12 catches for 225 yards and a touchdown as a sophomore...in 2014, as a true freshman, appeared in 12 games... had at least one reception in all 12 games...totaled 106 yards on 15 receptions.

PERSONAL: Attended Providence High School...hauled in 89 catches for 1,190 yards and eight touchdowns as a senior...earned South Mecklenburg All-Conference honors...averaged more than 13 yards per reception...as a junior, earned All-Conference honors from 504 receiving yards, 189 yards rushing and totaling 15 touchdowns...son of former Rams WR Ricky Proehl...studied communications at UNC.



TRANSACTIONS: Selected by the Rams in the fourth round (117th overall) of the 2017 NFL Draft (4/30/17).

PRO: Third-year pro, has played in all 32 regular season games (nine starts) and four postseason contests (two starts) since being drafted by the Rams in 2017...tallied 40 career receptions for 506 yards and six touchdowns.

2018 SEASON: Finished the regular season with a career-high in receptions (29), receiving yards (402) and touchdowns (five)... played in all 16 regular season games and three postseason contests...at Seattle (10/7): Caught two passes for 39 yards with a long of 22...recorded one rushing attempt for a 10-yard gain... added one special teams tackle...at San Francisco (10/21): Started at wide receiver...caught one pass for 19 yards...vs. Green Bay (10/28): Caught three passes for 42 yards and a career-high two touchdowns...vs. Seattle (11/11): Appeared in 10 offensive plays and seven special teams plays...recovered an onside kick.. vs. Kansas City (11/19): Caught a career-high six passes for 80 yards and one touchdown...at Detroit (12/2): Caught two passes for 19 yards with a long of 14 yards...at Chicago (12/9): Caught three passes for 36 yards...vs. Philadelphia (12/16): Caught five passes for 70 yards...had a career-long 33-yard reception...at Arizona (12/23): Caught two passes for 44 yards with a long of 26 yards...vs. San Francisco (12/30): Caught four passes for 55 yards and two touchdowns...marked his second multi-touchdown game of the season...Divisional Round vs. Dallas (1/12/19): Made first-career playoff start...caught one pass for 19 yards... rushed the ball once for nine yards... Championship Round at New Orleans (1/20/19): Caught four passes for 74 yards...rushed the ball once for 16 yards...Super Bowl LIII (2/3/19): Caught three passes for 28 yards.

2017 SEASON: Finished the regular season with 11 receptions for 104 yards and one touchdown...**vs. Washington (9/17):** Recorded first-career reception for 28 yards on a fake punt from

P Johnny Hekker...vs. New Orleans (11/26): Made his first career start at wide receiver...tallied four catches for 37 yards...scored his first-career touchdown on a seven-yard strike from QB Jared Goff...Wild Card vs. Atlanta (1/6/18): Saw action at wide receiver and on special teams...made one special teams tackle.

COLLEGE: Led the SEC with 30 career receiving touchdowns, which ranks second in school history...also led the SEC in receiving yards (2,788)...caught a touchdown in the final eight games of his career...is the only player in Texas A&M and SEC history with multiple 90-yard plus receptions in his career...made at least two catches in every game...finished 2016 season with 61 receptions for 885 yards and 12 touchdowns...as a junior in 2015, averaged a team-best 17.8 yards on 51 catches for 907 yards while seeing action in 12 of 13 games...reeled in five touchdowns...had three 100-yard games...posted a career high 11 receptions for 177 yards against Louisville in the bowl game... in 2014, had a spectacular first season at Texas A&M with a team-best 842 receiving yards and 13 receiving touchdowns on 52 catches...broke the school record for receiving touchdowns previously held by Jeff Fuller (2010) and Mike Evans (2013)... his 13 receiving scores ranked No. 2 in the SEC and tied for No. 5 nationally...was the only receiver to catch at least one pass in all 13 games...reeled in at least one touch catch in nine games... in 2013, attended Tyler Junior College in Tyler, Texas...earned second-team all-conference honors at TJC after making 44 catches for 782 yards and 12 touchdowns.

PERSONAL: Attended John Jay High School in San Antonio, Texas...named to the San Antonio Express-News' Class 5A "Super Team" as a senior... also earned all-District 27-5A honors after making 44 catches for 667 yards and eight touchdowns and 48 tackles and three pickoffs on defense...son of Michele Reynolds...recreation, park and tourism sciences major.

JOSH REYNOLDS NFL STATISTICS



REGULAR SEASON												
					Rushing							
Year	Team	G/S	No.	Yards	Avg.	Long	TD	Att.	Yards	Avg.	Long	TD
2017	Los Angeles Rams	16/1	11	104	9.5	28	1	0	0	0.0	0	0
2018	Los Angeles Rams	16/8	29	402	13.9	33	5	2	8	4.0	10	0_
Totals	- -	32/9	40	506	12.7	33	6	2	8	4.0	10	0

POSTSEASON

				Receivi	ng		Rusning							
Year	Team	G/S	No.	Yards	Avg.	Long	TD	Att.	Yards	Avg.	Long	TD		
2017	Los Angeles Rams	1/0	0	0	0.0	0	0	0	0	0.0	0	0		
2018	Los Angeles Rams	3/2	8	121	15.1	33	0	2	25	12.5	16	0		
Totals	•	4/2	8	121	15.1	33	0	2	25	12.5	16	0		

Additional Career Statistics: Special Teams Tackles: 2018: (1), 2017: (2), 2017 Postseason: (1).

JOSH REYNOLDS GAME-BY-GAME



2018 Los Angeles Rams

	Receiving							Rushing						
Game	W/L	P/S	No.	Yards	Avg.	Long	TD	Att.	Yards	Āvg.	Long	TD		
at Oak 9/10	W	1/0	0	0	0.0	0	0	0	0	0.0	0 -	0		
Ari 9/16	W	1/0	0	0	0.0	0	0	0	0	0.0	0	0		
LAC 9/23	W	1/0	0	0	0.0	0	0	0	0	0.0	0	0		
Min 9/27	W	1/0	0	0	0.0	0	0	0	0	0.0	0	0		
at Sea 10/7	W	1/0	2	39	19.5	22	0	1	10	10.0	10	0		
at Den 10/14	W	1/0	1	-2	-2.0	-2	0	0	0	0.0	0	0		
at SF 10/21	W	1/1	1	19	19.0	19	0	0	0	0.0	0	0		
GB 10/28	W	1/1	3	42	14.0	22	2	1	-2	-2.0	-2	0		
at NO 11/4	L	1/0	0	0	0.0	0	0	0	0	0.0	0	0		
Sea 11/11	W	1/0	0	0	0.0	0	0	0	0	0.0	0	0		
KC 11/19	W	1/1	6	80	13.3	27	1	0	0	0.0	0	0		
at Det 12/2	W	1/1	2	19	9.5	14	0	0	0	0.0	0	0		
at Chi 12/9	L	1/1	3	36	12.0	16	0	0	0	0.0	0	0		
Phi 12/16	L	1/1	5	70	12.0	33	0	0	0	0.0	0	0		
at Ari 12/23	W	1/1	2	44	22.0	26	0	0	0	0.0	0	0		
SF 12/30	W	1/1	4	55	13.8	29t	2	0	0	0.0	0	0		
Totals	13-3	16/8	29	402	139	33	552	8	40	10	0	0		

2018 Postseason

			Rec	eiving								
Game	W/L	P/S	No.	Yards	Avg.	Long	TD	Att.	Yards	Ävg.	Long	TD
Dal 1/12/19 *	W	1/1	1	19	19.0	19	0	1	9	9.0	9	0
at NO 1/20/19 ^	W	1/0	4	74	18.5	33	0	1	16	16.0	16	0
NE 2/3/2019!	L	1/1	3	28	9.3	11	0	0	0	0.0	0	0
Totals	2-1	3/2	8	121	15.1	33	0	2	25	12.5	16	0
* Donotoo NEC	Distriction	mal Dia	waff C	20000 /	\ Dana	too NIC	C Ch		aabia F	No. coff (^	

* Denotes NFC Divisional Playoff Game, ^ Denotes NFC Championship Playoff Game,

! Denotes Super Bowl LIII

2017 Los Angeles Rams

			Rec	eiving					Rushii	ng		
Game	W/L	P/S		Yards	Avg.	Long	TD	Att.	Yards	Ävg.	Long	TD
Ind 9/10	W	1/0	0	0	0.0	0	0	0	0	0.0	0	0
Was 9/17	L	1/0	1	28	28.0	28	0	0	0	0.0	0	0
at SF 9/21	W	1/0	0	0	0.0	0	0	0	0	0.0	0	0
at DAL 10/1	W	1/0	0	0	0.0	0	0	0	0	0.0	0	0
Sea 10/8	L	1/0	0	0	0.0	0	0	0	0	0.0	0	0
at Jax 10/15	W	1/0	0	0	0.0	0	0	0	0	0.0	0	0
Ari 10/22	W	1/0	0	0	0.0	0	0	0	0	0.0	0	0
at NYG 11/5	W	1/0	0	0	0.0	0	0	0	0	0.0	0	0
Hou 11/12	W	1/0	0	0	0.0	0	0	0	0	0.0	0	0
at Min 11/19	L	1/0	0	0	0.0	0	0	0	0	0.0	0	0
NO 11/26	W	1/1	4	37	9.3	14	1	0	0	0.0	0	0
at Ari 12/3	W	1/0	2	6	3.0	3	0	0	0	0.0	0	0
Phi 12/10	L	1/0	2	17	8.5	15	0	0	0	0.0	0	0
at Sea 12/17	W	1/0	0	0	0.0	0	0	0	0	0.0	0	0
at Ten 12/24	W	1/0	0	0	0.0	0	0	0	0	0.0	0	0
SF 12/31	L	1/0	2	16	8.0	11	0	0	0	0.0	0	0
Totals	11-5	16/1	11	104	9.5	28	1	0	0	0.0	0	0

2017 Postseason

	Rusning											
Game	W/L	P/S	No.	Yards	Avg.	Long	TD	Att.	Yards	Ävg.	Long	TD
Atl 1/6/18 *	L	1/0	0	0	0.0	0	0	0	0	0.0	0	0
Totals	0-1	1/0	0	0	0.0	0	0	0	0	0.0	0	

^{*} Denotes NFC Wild Card Playoff Game



TRANSACTIONS: Signed with the Los Angeles Rams (2/8/19)... signed to the Rams practice squad (9/2/18)...waived by the Rams (9/1/18)...signed by the Rams as an undrafted rookie free agent (5/4/18).

PRO: First-year pro, spent the 2018 regular season and Super Bowl run on the Rams practice squad...originally joined the team as an undrafted free agent following the 2018 NFL Draft.

2018 SEASON: Spent the entire regular and postseason on the Rams practice squad.

COLLEGE: A converted high school quarterback who became one of the leaders of the Cowboy defense...his 35 career starts were the second-most among OSU's defensive players his senior year...played primarily cornerback during his first three collegiate seasons...converted to safety in 2017...posted 10 career interceptions, which led the team and ranked among the NCAA's career leaders...as a senior in 2017, started 12 games and played in all 13...named OSU's defensive player of the game against Texas after he intercepted a pass in the endzone on the last play of the game to seal OSU's overtime win in Austin...tallied two interceptions during the season, with one for a 24-yard return

in OSU's win at West Virginia to go with his game-clinching pick at Texas...totaled 62 tackles...recorded at least one tackle in every game, at least three tackles in 11 games and at least five tackles in eight games...started 13 games as a junior in 2016... tied for the team lead and ranked seventh in the Big 12 with three interceptions on the year...finished with a career-best 64 tackles (48 solo)...as a sophomore in 2015, played in 12 games and started the season opener at Central Michigan, when Rams teammate Kevin Peterson was out due to injury...logged 15 tackles on the year (14 solo)...snared two interceptions...added two pass breakups and a forced fumble...in 2014 as a freshman, played in 13 games...tallied 42 total tackles (38 solo)...grabbed three interceptions.

PERSONAL: Pronounced ruh-MOAN...born in Los Angeles... son of Ruth Murray and Ramon Richards...majored in health education and promotion major, with an option in exercise and health at Oklahoma State...coached by Willie Hall at Brackenridge HS...played several positions as a senior, going 99-of-186 passing attempts for 1,630 yards with 13 touchdowns and carrying 115 times for 642 yards and 13 touchdowns.



TRANSACTIONS: Signed by the Rams as a free agent (4/7/17)... released by the Bills...signed by Buffalo (8/9/15)...originally entered the NFL as an undrafted free agent signed by the Buffalo Bills (4/29/13).

PRO: Seventh-year cornerback enters his third season with the Rams after originally joining the team as a free agent prior to the 2017 season...played in 95 career regular season games with 20 starts in his career...tallied five career interceptions and returned two for touchdowns.

2018 SEASON: Played in all 16 games for the fifth time in his career...finished with 35 tackles (24 solo), one interception and four passes defensed...vs. Arizona (9/16): Recorded four total tackles (three solo)...vs. Chargers (9/23): Totaled three tackles (two solo)...vs. Minnesota (9/27): Totaled three solo tackles...had one tackle for loss...at Seattle (10/7): Had four total tackles (one solo), including one tackle for loss...at Denver (10/14): Posted one pass defensed...at San Francisco (10/21): Recorded two tackles (one solo)...added one pass defensed...vs. Green Bay (10/28): Recorded three solo tackles, including one tackle for loss... at New Orleans (11/4): Recorded one solo tackle...vs. Seattle (11/11): Recorded one solo tackle...vs. Kansas City (11/19): Had one solo tackle on defense and one special teams tackle... at Detroit (12/2): Totaled three tackles (two solo)...at Chicago (12/9): Recorded one interception...had three tackles (two solo)... tallied two passes defensed...vs. Philadelphia (12/16): Earned first start of 2018...tallied three tackles (two solo)...at Arizona (12/23): Recorded one solo tackle...vs. San Francisco (12/30): Recorded one defensive tackle and one special teams tackle... Divisional Round vs. Dallas (1/12/19): Recorded two solo tackles...Championship Round at New Orleans (1/20/19): Earned first career playoff start...had one solo tackle...tallied two passes defensed...Super Bowl LIII (2/3/19): Tallied two tackles (one solo)...added one pass defensed.

2017 SEASON: Finished the regular season with 50 total tackles (36 solo), including two for loss...recorded nine passes defensed, two interceptions, one forced fumble and one fumble recovery... vs. Washington (9/17): Tallied five tackles (three solo) and one forced fumble...at San Francisco (9/21): Intercepted one pass with a return of 25 yards...also collected four tackles (three solo), one fumble recovery and recorded two passes defensed... at Jacksonville (10/15): Finished with two tackles (one solo)... intercepted one pass for a 31-yard return...recorded one pass defensed...vs. Philadelphia (12/10): Tied a career-high with seven solo tackles and three passes defensed...Wild Card vs. Atlanta (1/6/18): Saw action at cornerback...registered three tackles and one pass defensed.

2016 SEASON: Played in 16 games for the fourth-straight season...finished the season with 35 tackles (32 solo), one forced fumble and one fumble recovery as well as two interceptions with one returned for a touchdown...**at Los Angeles (10/9):** Recorded two interceptions, returning one for a 41-yard touchdown.

2015 SEASON: Played in all 16 games...recorded 44 tackles (38 solo)...vs. New England (9/20): Notched six tackles (six solo)...vs. Houston (12/6): Tallied five tackles (five solo) and three passes defensed. vs. Indianapolis (1/3/16): Recorded six tackles (four solo)...added one sack and one pass defensed.

2014 SEASON: Started 6-of-16 games played...recorded a career-high 45 total tackles...**at New York Jets (10/26):** Led the Bills defense with a career-high seven tackles (five solo)...**vs. New York Jets (11/23):** Tallied three tackles (three solo), one sack and one pass defensed.

2013 SEASON: Played in all 16 games as a rookie, started two...made 39 tackles (30 solo) and three sacks...at Miami (10/20): Picked off Dolphins QB Ryan Tannehill, for his first career interception, returning it 19 yards for a touchdown...at Jacksonville (12/15): Made his first career start at cornerback... notched a career-high six tackles...took down Jaguars QB Chad Henne for his first career sack...added a forced fumble and fumble recovery.

COLLEGE: A three-year starter for the Trojans at USC... finished his career with 163 tackles, seven interceptions and two touchdowns...as a junior, started all 13 games, tallied 52 tackles (36 solo) and one interception in addition to blocking a kick...started 12 games for the 10-win Trojans as a sophomore... recorded 5.5 tackles for loss, 2.0 sacks and two interceptions, including one returned for a touchdown...also returned 12 punts for 132 yards...named to the All-Pac 12 first team...recipient of USC's 2011 John McKay Award, given to the underclassman with the most competitive spirit...started all 13 games at cornerback as a freshman, notching 48 tackles, a team-high four interceptions and one returned for a touchdown as well as a forced fumble... also participated in track at USC...received his degree in policy, planning and development, with an emphasis in real estate development in the spring of 2019.

PERSONAL: Played defensive back and running back at Frostproof (Fla.) High School...scored 15 touchdowns on offense and defense as a senior...rushed for 1,600 yards as a junior... as a sophomore, rushed for 1,500 yards and tallied seven interceptions...also lettered in baseball and track.

NICKELL ROBEY-COLEMAN NFL STATISTICS



REGULAR SEASON Tackles Interceptions **Fumbles Sacks Yards** PD FF Yards G/S **Total** Solo Yards TD FR Year Team Asst. Int. Long 23.0 2.0 10 7 2013 **Buffalo Bills** 16/2 39 30 9 3.0 1 19t 19t 1 0 2014 **Buffalo Bills** 45 36 9 0 0 0 2 2 16/7 1.0 0 0 6 0.0 0 2015 **Buffalo Bills** 16/3 44 38 0 0 0 0 0 2 2 Buffalo Bills 29 26 3 1 7 2016 16/3 0.0 0.0 44 41t 0 36t 1 50 36 0 2017 Los Angeles Rams 15/4 14 0.0 0.0 56 31 9 0 <u>2018</u> Los Angeles Rams 16/1 35 0.0 0 24 11 0.0 0 0 0 38 95/20 190 52 119 25.0 Totals

POSTSEASON

		Tack	les				Inte	ercept	ions				Fur	nbles	
Year	Team	G/S	Total	Solo	Asst.	Sacks \	/ards	Int.	Yards	Long	TD	PD	FF	FR	Yards
2017	Los Angeles Rams	1/0	3	0	3	0.0	0.0	0	0	0	0	0	0	0	0
2018	Los Angeles Rams	3/1	5	2	3	0.0	0.0	0	0	0	0	3	0	0	0
Totals	-	4/1	8	2	6	0.0	0.0	0	0	0	0	3	0	0	0

Additional Career Statistics: Special teams tackles: Rams: 2018 (2), 2017 (4), Bills: 2016 (4), 2015 (2), 2014 (3), TOTAL: (10)... Scored a touchdown on a 36-yard fumble recovery against the New York Jets in Week Two of the 2016 season...Also forced a fumble

Regular Season Single Game Highs:

Total Tackles – 7, two times, last vs. Philadelphia (12/10/17) Interceptions – 2, at Los Angeles (10/9/16)

Pass Defensed – 3, three times, last vs. Philadelphia (12/10/17)

Postseason Single Game Highs:

Total Tackles – 3, vs. Atlanta (1/6/18, NFC Wild Card)
Pass Defensed - 2, at New Orleans (1/20/19, NFC Championship)

NICKELL ROBEY-COLEMAN GAME-BY-GAME




2018 Los A Game at Oak 9/10 Ari 9/16 LAC 9/23 Min 9/27	Ange W/L W W W	P/S 1/0 1/0 1/0 1/0 1/0	Ram T 2 4 3 3	S 0 3 2 3	A 2 1 1 0	Sk 0.0 0.0 0.0 0.0	Yds 0.0 0.0 0.0 0.0	Int 0 0 0	Yds 0 0 0 0	Lg 0 0 0	TD 0 0 0 0 0	PD 0 0 0	FF 0 0 0 0 0	FR 0 0 0 0 0	Yds 0 0 0
at Sea 10/7 at Den10/14 at SF 10/21 GB 10/28 at NO 11/4 Sea 11/11	W W W L W	1/0 1/0 1/0 1/0 1/0 1/0	4 0 2 3 1 1	1 0 1 3 1	3 0 1 0 0	0.0 0.0 0.0 0.0 0.0	0.0 0.0 0.0 0.0 0.0	0 0 0 0 0	0 0 0 0 0	0 0 0 0 0	0 0 0 0 0	0 1 1 0 0 0	0 0 0 0 0	0 0 0 0 0	0 0 0 0 0
KC 11/19 at Det 12/2 at Chi 12/9 Phi 12/16 at Ari 12/23 SF 12/30	W W L L W	1/0 1/0 1/0 1/1 1/1 1/0	1 3 3 1 1	1 2 2 2 1 1	0 1 1 1 0 0	0.0 0.0 0.0 0.0 0.0 0.0	0.0 0.0 0.0 0.0 0.0 0.0	0 0 1 0 0	0 0 0 0 0	0 0 0 0 0	0 0 0 0 0	0 0 2 0 0 0	0 0 0 0 0	0 0 0 0 0	0 0 0 0 0
Totals	13-3	16/1	35	24	11	0.0	0.0	1	0	0	0	4	0	0	0
2018 Postsea Game Dal 1/12/19 * at NO 1/20/19 NE 2/3/2019 ! Totals * Denotes NF	W/L W 0 ^W L 2-1	P/S 1/0 1/1 1/0 3/1	T 2 1 2 5	\$ 2 1 1 4	A 0 0 1 1	Sk 0.0 0.0 0.0 0.0	Yds 0.0 0.0 0.0 0.0	Int 0 0 0 0	Yds 0 0 0 0	Lg 0 0 0 0 0	TD 0 0 0 0	0 2 1	FF 0 0 0 0	FR 0 0 0 0 0 0 0 0 0 0 0 0 0 0 0 0 0 0 0	Yds 0 0 0 0
! Denotes Sup			гаус	JII Ga	ai i ic,	Dei	IOICS	VI C	Criairi	ipioi is	ı iip i	ayon	Gail	iic,	
2016 Buffa Game at Bal 9/11 NYJ 9/15 Ari 9/25 at NE 10/2 at LA 10/9 SF 10/16 at Mia 10/23 NE 10/30	W/L L W W W L L	P/S 1/0 1/0 1/0 1/0 1/0 1/0 1/1 1/0 1/1	T 0 5 1 2 1 1 1 2	S 0 5 1 2 0 1 1 1 1	A 0 0 0 0 1 0 1	Sk 0.0 0.0 0.0 0.0 0.0 0.0 0.0	Yds 0.0 0.0 0.0 0.0 0.0 0.0 0.0	Int 0 0 0 0 0 2 0 0	0 0 0 0 44 0 0	Lg 0 0 0 0 41t 0 0	TD 0 0 0 0 1 0 0 0 0	PD 0 0 0 0 2 0 0	0 0 0 0 0 0	0 1 0 0 0 0	Yds 0 36t 0 0 0 0
at Sea 11/7 at Cin 11/20 Jax 11/27 at Oak 12/4 Pit 12/11 Cle 12/18 Mia 12/24 at NYJ 1/1/17 Totals	L W L L V L L	1/0 1/0 1/0 1/0 1/1 1/0 1/0 1/0	1 3 1 2 3 2 1 3 2	1 2 1 2 3 2 1 3 2	0 1 0 0 0 0 0 0	0.0 0.0 0.0 0.0 0.0 0.0 0.0 0.0	0.0 0.0 0.0 0.0 0.0 0.0 0.0 0.0	0 0 0 0 0 0 0 0	0 0 0 0 0 0 0 0	0 0 0 0 0 0 0 0 41t	0 0 0 0 0 0 0 0	0 1 1 0 0 0 0 0	0 0 0 0 0 0	0 0 0 0 0 0 0 0	0 0 0 0 0 0 0 0 36t
2014 Buffa	alo B	ills													
Game at Chi 9/7 Mia 9/14 SD 9/21 at Hou 9/28 at Det 10/5 NE 10/12 Min 10/19 at NYJ 10/26 KC 11/9 at Mia 11/13 NYJ 11/23 Cle 11/30 at Den 12/7 GB 12/14	WIL W W L W W L W W L W	P/S 1/1 1/1 1/0 1/1 1/0 1/0 1/0 1/0 1/0 1/0	T 0 5 1 2 5 2 3 7 0 3 3 2 2 4	S 04114225033213	A 0 1 0 1 1 0 1 2 0 0 1 1 1	Sk 0.0 0.0 0.0 0.0 0.0 0.0 0.0 0.0 0.0 0.0	0.0 0.0 0.0 0.0 0.0 0.0 0.0 0.0 0.0	Int 0 0 0 0 0 0 0 0 0 0 0 0 0 0 0 0 0 0 0	Yds 0 0 0 0 0 0 0 0 0 0 0 0 0 0 0 0 0 0 0	L 9000000000000000000000000000000000000	TD	PE 1 0 0 0 0 1 1 0 0 0 1	FF 0 0 0 0 0 0 0 0 0 0 0 0 0 0 0 0 0 0	FR 0 0 0 0 1 0 0 0 0 0 0 0 0 0 0 0 0 0 0	Yds 0 0 0 0 0 2 0 0 0 0 0 0 0 0 0 0 0 0 0

2017 Los /	Angl	es R	ams	3											
Game	W/L	P/S	Т	S	Α	Sk	Yds	Int	Yds	Lg	TD	PD	FF	FR	Yds
Ind 9/10	W	1/0	2	2	0	0.0	0.0	0	0	Ō	0	1	0	0	0
Was 9/17	L	1/1	5	3	2	0.0	0.0	0	0	0	0	0	1	0	0
at SF 9/21	W	1/1	4	3	1	0.0	0.0	1	25	25	0	2	0	1	0
at DAL 10/1	W	1/0	5	3	2	0.0	0.0	0	0	0	0	0	0	0	0
Sea 10/8	L	1/1	6	5	1	0.0	0.0	0	0	0	0	0	0	0	0
at Jax 10/15	W	1/1	2	1	1	0.0	0.0	1	31	31	0	1	0	0	0
Ari 10/22	W	1/0	2	1	1	0.0	0.0	0	0	0	0	0	0	0	0
at NYG 11/5	W	1/0	2	1	1	0.0	0.0	0	0	0	0	1	0	0	0
Hou 11/12	W	1/0	4	3	1	0.0	0.0	0	0	0	0	0	0	0	0
at Min 11/19	L	1/0	1	1	0	0.0	0.0	0	0	0	0	0	0	0	0
NO 11/26	W					- 1	nactiv	е							
at Ari 12/3	W	1/0	1	1	0	0.0	0.0	0	0	0	0	1	0	0	0
Phi 12/10	L	1/1	7	7	0	0.0	0.0	0	0	0	0	3	0	0	0
at Sea 12/17	W	1/0	4	2	2	0.0	0.0	0	0	0	0	0	0	0	0
at Ten 12/24	W	1/0	2	0	2	0.0	0.0	0	0	0	0	0	0	0	0
SF 12/31	L	1/0	3	3	0	0.0	0.0	0	0	0	0	0	0	0	0
Totals	11-5	15/4	50	36	14	0.0	0.0	2	56	31	0	9	1	1	0

2017 Postsea	ason														
Game	W/L	P/S	Т	S	Α	Sk	Yds	Int	Yds	Lg	TD	PD	FF	FR	Yds
Atl 1/6/18 *	L	1/0	3	0	3	0.0	0.0	0	0	Õ	0	1	0	0	0
Totals	0-1	1/0	3	0	3	0.0	0.0	0	0	0	0	1	0	0	0
* Denotes NF	C Wild	I Card	Pla	yoff G	ame										

2015 Buffa	ılo B	ills													
Game	W/L	P/S	Т	S	Α	Sk	Yds	Int	Yds	Lg	TD	PD	FF	FR	Yds
Ind 9/13	W	1/0	6	4	2	1.0	0.0	0	0	Ō	0	1	0	0	0
NE 9/20	L	1/0	6	6	0	0.0	0.0	0	0	0	0	0	0	0	0
at Mia 9/27	W	1/1	5	3	2	0.0	0.0	0	0	0	0	0	0	0	0
NYG 10/4	L	1/0	3	2	1	0.0	0.0	0	0	0	0	0	0	0	0
at Ten 10/11	W	1/0	4	4	0	0.0	0.0	0	0	0	0	0	0	0	0
Cin 10/18	L	1/0	0	0	0	0.0	0.0	0	0	0	0	0	0	0	0
at JAX 10/25	L	1/0	0	0	0	0.0	0.0	0	0	0	0	0	0	0	0
Mia 11/8	W	1/1	3	3	0	0.0	0.0	0	0	0	0	0	0	0	0
at NYJ 11/12	W	1/0	0	0	0	0.0	0.0	0	0	0	0	0	0	0	0
at NE 11/23	L	1/0	0	0	0	0.0	0.0	0	0	0	0	0	0	0	0
at KC 11/29	L	1/0	2	2	0	0.0	0.0	0	0	0	0	0	0	0	0
Hou 12/6	W	1/0	5	5	0	0.0	0.0	0	0	0	0	3	0	0	0
at Phi 12/13	L	1/0	2	0	2	0.0	0.0	0	0	0	0	0	0	0	0
at Was 12/20	L	1/0	2	0	2	0.0	0.0	0	0	0	0	0	0	0	0
Dal 12/28	W	1/0	3	3	0	0.0	0.0	0	0	0	0	0	0	0	0
NYJ 1/3/16	W	1/0	3	2	_1_	0.0	0.0	0	0	0	0	0	0	0	0
Totals	8-8	16/2	44	38	6	1.0	0.0	0	0	0	0	4	0	0	0



92 TANZEL SMART

Defensive Tackle // Tulane // Baton Rouge, La.

Ht./Wt.: 6-1/295

NFL Exp.: 2nd (3rd Rams) GP/GS: 18/4, (Playoffs): (1/0)

Birth Date: 11/6/1994

Acquired: D6A-2017 (No. 206)

TRANSACTIONS: Selected by the Rams in the sixth round (206th overall) of the 2017 NFL Draft (4/30/17).

PRO: Second-year pro, has played in 18 regular season games and one postseason contest with four starts since being drafted in 2017.

2018 SEASON: Played in two games at defensive tackle...vs. Kansas City (11/19): Appeared in one defensive play...vs. Green Bay (10/28): Made first appearance of 2018...played in five defensive plays and one special teams snap.

2017 SEASON: Finished the regular season with 18 tackles (12 solo), one pass defensed and one quarterback hit...vs. Indianapolis (9/10): Recorded two tackles and contributed one pass defensed in first NFL action...at San Francisco (9/21): Recorded three tackles (one solo)...at Dallas (10/1): Made his first career start at defensive tackle...finished with three tackles (two solo) and one quarterback hit....at Seattle (12/17): Recorded his first career forced fumble...Wild Card vs. Atlanta (1/6/18): Saw action on offense and special teams.

COLLEGE: Earned First-Team All-American Athletic Conference and First-Team All-Louisiana College Football Team honors (2015, 2016)...a four-year letterman played in 48 career games with 36 consecutive starts at defensive tackle...finished career

with 40.5 tackles for loss...started all 12 games as a senior in 2016...ranked fourth in the conference in tackles for loss with 18.5 (1.54 per game) and eighth in sacks at 5.5 (0.46 per game)...also had two quarterback hurries, one forced fumble and one fumble recovery during season...Started all 12 games as a junior...totaled 62 tackles (42 solo), 15.0 tackles for loss, 2.0 sacks, one forced fumble and one fumble recovery...in 2014, started all 12 games as a sophomore...totaled 47 tackles (21 solo) with 6.5 tackles for loss, 2.0 sacks, one forced fumble and one pass break-up... played in 12 games as a true freshman...posted 14 tackles (7 solo) with a half tackle for loss and a pass break-up.

PERSONAL: Three-year letterman at Scotlandville High...rated a three-star recruit by Rivals.com and 247Sports.com while garnering two-star status by Scout.com...helped lead the Hornets to a combined 13 wins, including a trip to the state playoffs as a sophomore...as a senior, named first-team all-state, all-metro and all-district while claiming Baton Rouge Metro and District 4-5A Defensive MVP honors...posted 54 tackles, 19 tackles for loss, 5.0 sacks and three blocked field goals...also selected to play in the 11th Annual U.S. Army Red Stick Bowl...named to all-district team as a junior....born Tanzel E. Smart, Jr. in Baton Rouge, La... son of Lewanna Ventress.

TANZEL SMART NFL STATISTICS



					KE	JULAK	SEASU	אכ							
			Tackle	es				Inte	erceptio	ns			Fur	mbles	
Year	Team	G/S	Total	Solo	Asst.	Sacks	Yards	Int.	Yards	Long	TD	PD	FF	FR	Yards
2017	Los Angeles Rams	16/4	18	12	6	0.0	0.0	0	0	0	0	1	1	0	0
2018	Los Angeles Rams	2/0	0	0	0	0.0	0.0	0	0	0	0	0	0	0	0
Totals	-	18/4	18	12	6	0.0	0.0	0	0	0	0	1	1	0	0

POSTSEASON Tackles Interceptions **Fumbles** G/S Total Solo Asst. Sacks Yards Yards Long TD PD FF **FR Yards** Year Team 2017 Los Angeles Rams 1/0 0 0 0 0.0 0.0 0 0 0 0 0 0 0 0 2018 Los Angeles Rams 0/0 0 0.0 0.0 0 0 Totals 0.0

TANZEL SMART GAME-BY-GAME



2018 Los Game at Oak 9/10 Ari 9/16 LAC 9/23 Min 9/27 at Sea 10/7 at Den 10/14	W /L W W W W W	P/S 0/0 0/0 0/0 0/0 0/0 0/0	Ram T	ns S	Α	 	nactive nactive nactive nactive nactive		Yds	Lg	TD	PD	FF	FR	Yds
at SF 10/21 GB 10/28 at NO 11/4 Sea 11/11	W L W	0/0 1/0 0/0 0/0	0	0	0	0.0	nactive 0.0 nactive nactive	0 e	0	0	0	0	0	0	0
KC 11/19 at Det 12/2 at Chi 12/9 Phi 12/16 at Ari 12/23 SF 12/30	W W L L W	0/0 1/0 0/0 0/0 0/0 0/0 0/0	0	0	0	0.0 I I	0.0 nactive nactive nactive nactive	0 e e e e e e	0	0	0	0	0	0	0
Totals	13-3	2/0	0	0	0	0.0	0.0	0	0	0	0	0	0	0	0
2018 Postse Game Dal 1/12/19 * at NO 1/20/19 NE 2/3/2019	W/L W 9 ^W	P/S 0/0 0/0 0/0	т	s	Α		Yds Inactiv Inactic	e e	Yds	Lg	TD	PD	FF	FR	Yds
Totals * Denotes NF ! Denotes Su			0 Play	0 off G	0 ame,	0.0 ^ De	0.0 notes	0 NFC	0 Cham	0 npions	0 ship P	0 layoff	0 Gar	o ne,	0

201/ Los /			ĸan	าร											
Game	W/L	P/S	Т	S	Α	Sk	Yds	Int	Yds	Lg	TD	PD	FF	FR	Yds
Ind 9/10	W	1/0	2	2	0	0.0	0.0	0	0	Õ	0	1	0	0	0
Was 9/17	L	1/0	2	1	1	0.0	0.0	0	0	0	0	0	0	0	0
at SF 9/21	W	1/0	3	1	2	0.0	0.0	0	0	0	0	0	0	0	0
at Dal 10/1	W	1/1	3	2	1	0.0	0.0	0	0	0	0	0	0	0	0
Sea 10/8	L	1/0	1	1	0	0.0	0.0	0	0	0	0	0	0	0	0
at Jax 10/15	W	1/1	2	1	1	0.0	0.0	0	0	0	0	0	0	0	0
Ari 10/22	W	1/1	1	1	0	0.0	0.0	0	0	0	0	0	0	0	0
at NYG 11/5	W	1/1	2	1	1	0.0	0.0	0	0	0	0	0	0	0	0
Hou 11/12	W	1/0	0	0	0	0.0	0.0	0	0	0	0	0	0	0	0
at Min 11/19	L	1/0	0	0	0	0.0	0.0	0	0	0	0	0	0	0	0
NO 11/26	W	1/0	0	0	0	0.0	0.0	0	0	0	0	0	0	0	0
at Ari 12/3	W	1/0	0	0	0	0.0	0.0	0	0	0	0	0	0	0	0
Phi 12/10	L	1/0	0	0	0	0.0	0.0	0	0	0	0	0	0	0	0
at Sea 12/17	W	1/0	0	0	0	0.0	0.0	0	0	0	0	0	1	0	0
at Ten 12/24	W	1/0	0	0	0	0.0	0.0	0	0	0	0	0	0	0	0
SF 12/31	L	1/0	2	2	0	0.0	0.0	0	0	0	0	0	0	0	0
Totals	11-5	16/4	18	12	6	0.0	0.0	0	0	0	0	1	1	0	0

 2017 Postseason

 Game
 W/L
 P/S
 T
 S
 A
 Sk
 Yds
 Int
 Yds
 Lg
 TD
 PD
 FF
 FR
 Yds

 Att1/6/18 *
 L
 1/0
 0
 0
 0.0
 0
 0
 0
 0
 0
 0
 0
 0
 0
 0
 0
 0
 0
 0
 0
 0
 0
 0
 0
 0
 0
 0
 0
 0
 0
 0
 0
 0
 0
 0
 0
 0
 0
 0
 0
 0
 0
 0
 0
 0
 0
 0
 0
 0
 0
 0
 0
 0
 0
 0
 0
 0
 0
 0
 0
 0
 0
 0
 0
 0
 0
 0
 0
 0
 0
 0
 0
 0
 0
 0
 0
 0
 0
 0
 0
 0
 0
 0
 0</t



TRANSACTIONS: Activated from injured/reserve (11/30/18)... placed on injured/reserve (9/26/18)...traded to the Rams (3/14/18)...signed by Denver as an unrestricted free agent (3/12/14)...traded to New England (11/1/12)...signed by Tampa Bay as a first-round draft choice (20th overall) in the 2008 NFL Draft (7/25/08).

PRO: A 12th-year cornerback who has appeared in 143 career regular season games (129 starts) and started 11 postseason contests during his first 11 seasons with Tampa Bay (2008-12), New England (2012-13), Denver (2014-16) and L.A. (2018)... totaled 477 tackles (403 solo), 1.0 sack, 35 interceptions, 123 passes defensed, five forced fumbles and four fumble recoveries during his first 11 seasons in the NFL...posted the most interceptions (35) in the NFL among cornerbacks since he entered the league (2008) and is one-of-two players at his position to be selected to the Pro Bowl from 2014-18...ranks first in the NFL with 10 interceptions returned for touchdowns since becoming a regular starter in 2009 (ranks fourth all-time in NFL history)... named an Associated Press First-Team All-Pro selection in 2016 for the first time in his career after recording 43 tackles (32 solo), three interceptions (86 yards, one TD) and 12 passes defensed for the Broncos...selected to his second-consecutive Pro Bowl in his first year with the Broncos in 2014 after ranking third in the NFL opponent quarterback rating (72.2) when targeted defensively, according to Pro Football Focus.

2018 SEASON: Played in three games before suffering an injury that placed him on the reserve/injured list...returned to the active roster in Week 13 and finished the season playing the final five regular season games and all three post season contests... recorded 23 total tackles (18 solo), one forced and recovered fumble, one interception and five passes defensed... at Oakland (9/10): Made Rams debut...had seven total tackles (four solo)...vs. Arizona (9/16): Tallied two passes defensed...helped the defense shutout the Cardinals...vs. Chargers (9/23): Had one forced fumble which turned into a scoring drive for the Rams...totaled two solo tackles...left the game in the fourth quarter with an ankle injury...at Detroit (12/2): Appeared in 26 defensive plays in first game since being placed on the injured reserve list in Week 3... at Chicago (12/9): Recorded five solo tackles...vs. Philadelphia (12/16): Had one interception and returned it for 30 yards...added two solo tackles and one pass defensed...at Arizona (12/23): Totaled two solo tackles...had two passes defensed...at Arizona (12/23): Totaled two solo tackles...had two passes defensed... at Arizona (12/23): Totaled two solo tackles...had two passes defensed...Divisional Round vs. Dallas (1/12/19): Shared the team lead with seven tackles (five solo)...forced one fumble... Championship Round at New Orleans (1/20/19): Recorded two solo tackles...Super Bowl LIII (2/3/19): Made second Super Bowl appearance...totaled four solo tackles...had one quarterback hit. 2017 SEASON: Talib earned his fifth-consecutive Pro Bowl nod, finishing the season with 31 tackles (23 solo), one interception (returned 103 yards for a touchdown), seven passes defensed and one forced fumble...joined CB Champ Bailey (2004-07) and S John Lynch (2004-07) as the only three players to make the

Pro Bowl in each of their first four seasons with the Broncos...

one-of-two NFL cornerbacks to make the Pro Bowl in each of

the last five seasons overall (Patrick Peterson, ARI)...vs. Los





Angeles Chargers (9/11): Posted one solo tackle...vs. Dallas (9/17): Recorded a 103-yard interception return, the third-longest such play in NFL history...added three passes defensed...moved into sole possession of fourth place in league history with 10 career interceptions returned for a touchdown... at Buffalo (9/24): Tallied two solo tackles...posted one pass defensed...vs. Oakland (10/1): Notched four tackles (three solo)...vs. New York Giants (10/15): Saw action on defense...at Los Angeles Chargers (10/22): Posted two solo tackles...added one pass defensed... at Kansas City (10/30): Recorded three tackles (one solo)... at Philadelphia (11/5): Registered two solo stops...vs. New England (11/12): Started at CB...vs. Cincinnati (11/19): Tallied four solo tackles, one pass defensed and one forced fumble... at Oakland (11/26): Started...at Miami (12/3): Suspended...vs. New York Jets (12/10): Assisted on one tackle...at Indianapolis (12/14): Recorded five tackles (three solo)... at Washington (12/24): Posted five tackles (three solo) and one pass defensed... vs. Kansas City (12/31): Had one tackle.

2016 SEASON: Talib earned his first career Associated Press All-Pro first-team honor and was named to his fourth consecutive Pro Bowl...finished the season with 43 tackles (32 solo), three interceptions (86 yards, one touchdown) and 12 passes defensed... joined Patrick Peterson and Richard Sherman as the only NFL cornerbacks to make the Pro Bowl in each of the last four years... vs. Indianapolis (9/18): Recorded his ninth career interception returned for a touchdown (46 yards) - his Broncos franchise record fifth interception return touchdown...at Tampa Bay (10/2): Intercepted a pair of passes (40 yards) in his first game playing in the city where he was drafted.

2015 SEASON: Talib became one of four cornerbacks to be selected to the last three Pro Bowls with his third career nod after posting 45 tackles (39 solo), three interceptions (123 yards, two touchdowns) and 14 passes defensed...recorded 14 tackles (13 solo) and six passes defensed in Denver's three postseason contests...vs. Baltimore (9/13): Intercepted Ravens QB Joe Flacco and returned it 51 yards for his seventh-career pick-six... at Detroit (9/27): Blocked an extra point...at Cleveland (10/18): Intercepted Browns QB Josh McCown and returned it 63 yards for a touchdown...vs. Pittsburgh (1/17): Posted four solo tackles and

two passes defensed in Denver's AFC Divisional Playoff Game... vs. New England (1/24): Tallied five tackles (four solo) and two passes defensed in Denver's AFC Championship Game... vs. Carolina (2/7): Recorded five solo tackles and two passes defensed in Denver's Super Bowl 50 victory.

2014 SEASON: Talib started 15 regular season games and earned his second-consecutive Pro Bowl selection after totaling 63 tackles (54 solo), four interceptions (62 yards), 17 passes defensed, 1.0 sack (8 yards) and one forced fumble...returned two of his interceptions for touchdowns to become the eighth Bronco with multiple interception returns for touchdowns in franchise history (single season)...at New York Jets (10/12): Secured the Broncos' win with a 22-yard interception return for a touchdown with 15 seconds remaining in the contest...at San Diego (12/14): Named AFC Defensive Player of the Week for his season-high eight tackles, one interception and three passes defensed in the team's win, becoming the first NFL cornerback and fourth player in 2014 to reach those marks in a single game...at Cincinnati (12/22): Picked off QB Andy Dalton and returned the interception 33 yards for a touchdown on Monday Night Football...vs. Oakland (12/28): Recorded his first career sack (8 yards).

2013 SEASON: Talib started 13 games for the Patriots and earned his first career Pro Bowl selection in addition to being named second-team All-Pro by The Associated Press...totaled 44 tackles (35 solo), four interceptions (12 yards), 14 passes defensed, one forced fumble and one fumble recovery in the regular season... added five tackles (three solo) in two postseason starts... combined to make four interceptions in Weeks 2-4 to represent the second three-game interception streak of his career...vs. New York Jets (9/12): Matched his career-high with three takeaways (two interceptions, one forced fumble)...at Atlanta (9/29): Tied a career high with four passes defensed.

2012 SEASON: Talib started 9-of-10 games played with Tampa Bay and New England, splitting time between the two clubs after a mid-season trade...tallied 40 tackles (33 solo), two interceptions (59 yards), 10 passes defensed and one fumble recovery on defense...appeared in the season's first four games for the Buccaneers and recorded 21 tackles (20 solo), one interception and seven passes defensed...vs. Carolina (9/9): Blocked his first career punt in the season opener...traded to New England on Nov. 1 along with a 2013 seventh-round draft pick in exchange for a 2013 fourth-round selection...opened five-of-six regular-season games for the Patriots and registered 19 tackles (13 solo), one interception (59 yards), two passes defensed and one

fumble recovery...started both of New England's playoff games and contributed 10 tackles (9 solo) and one pass defensed...vs. Indianapolis (11/18): Intercepted Colts QB Andrew Luck and returned it 59 yards for a touchdown in his first game with the Patriots...vs. Houston (1/13): Posted a career-best 10 tackles (nine solo) in New England's AFC Divisional Playoff Game.

2011 SEASON: Talib opened all 13 games played for Tampa Bay and totaled 42 tackles (41 solo), two interceptions (55 yards, two touchdowns), 11 passes defensed and one forced fumble... **at Tennessee (11/27):** Scored on a 27-yard interception return and forced a fumble...placed on injured reserve (hamstring) on Dec. 19.

2010 SEASON: Talib started all 11 games he appeared in for the Buccaneers and made a career-high six interceptions (91 yards) to go along with 50 tackles (47 solo) and 11 passes defensed... named NFL Alumni Defensive Back of the Year, joining teammate Ronde Barber (2001) as the only players in franchise history to receive the honor...recorded interceptions in his first three games of the season...at Arizona (10/31): selected as NFC Defensive Player of the Week after posting two interceptions, including one returned 45 yards for a score...placed on injured reserve (hip) on Dec. 6.

2009 SEASON: Talib started 15 games for Tampa Bay and tallied a personal-best 69 tackles (62 solo), 15 passes defensed and one fumble recovery in addition to intercepting five passes.

2008 SEASON: Selected by Tampa Bay in the first round (20th overall) of the 2008 NFL Draft, Talib appeared in 15 games (two starts) as a rookie and contributed 27 tackles (19 solo), four interceptions (32 yards) and nine passes defensed...vs. Atlanta (9/14): Recorded his first career interception.

COLLEGE: Talib opened 32-of-34 career games played at the University of Kansas and totaled 162 tackles, 13 interceptions, 43 passes defensed, two forced fumbles and two fumble recoveries for the Jayhawks...declared for the NFL Draft following his junior season after being named a consensus First-Team All-American and unanimous First-Team All-Big 12 Conference selection... named MVP of the 2008 Orange Bowl vs. Virginia Tech (1/3/08) after giving Kansas its first lead with a 60-yard interception returned for a touchdown.

PERSONAL: Pronounced UH-keeb TUH-leeb...Talib attended Berkner High School in Richardson, Texas, where he was a first-team all-district and all-city defensive back... Aqib Talib was born on Feb. 13, 1986, in Cleveland, Ohio.

AQIB TALIB NFL STATISTICS



					REG	GULAR	SEASC	N							
			Tackle	es				Inte	erceptio	ns			Fur	nbles	
Year	Team	G/S	Total	Solo	Asst.	Sacks	Yards	Int.	Yards	Long	TD	PD	FF	FR	Yards
2008	Tampa Bay Bucs	15/2	27	19	8	0.0	0.0	4	32	19	0	9	0	0	0
2009	Tampa Bay Bucs	15/15	69	62	7	0.0	0.0	5	99	32	0	15	0	1	-5
2010	Tampa Bay Bucs	11/11	50	47	3	0.0	0.0	6	91	45t	1	11	0	0	0
2011	Tampa Bay Bucs	13/13	42	41	1	0.0	0.0	2	55	28t	2	11	1	0	0
2012	Bucs/Patriots	10/9	40	33	7	0.0	0.0	2	59	59t	1	10	0	1	5
2013	New England Patriots	13/13	44	35	9	0.0	0.0	4	12	14	0	14	1	1	0
2014	Denver Broncos	15/15	63	54	9	1.0	8.0	4	62	33t	2	16	1	0	0
2015	Denver Broncos	15/15	45	39	6	0.0	0.0	3	123	63t	2	13	0	0	0
2016	Denver Broncos	13/13	43	32	11	0.0	0.0	3	86	46t	1	12	0	0	0
2017	Denver Broncos	15/15	31	23	8	0.0	0.0	1	103	103t	1	7	1	0	0
2018	Los Angeles Rams	8/8	23	18	5	0.0	0.0	1	30	30	0	5	1	1	47
Totals	3	143/129	477	403	74	1.0	8.0	35	752	103t	10	123	5	4	47

POSTSEASON	TSEASON
------------	---------

			Tackle	es				Inte	erceptio	ns			Fur	nbles	
Year	Team	G/S	Total	Solo	Asst.	Sacks	Yards	Int.	Yards	Long	TD	PD	FF	FR	Yards
2012	New England Patriots	2/2	10	9	1	0.0	0.0	0	0	0	0	1	0	0	0
2013	New England Patriots	2/2	5	3	2	0.0	0.0	0	0	0	0	0	0	0	0
2014	Denver Broncos	1/1	4	4	0	0.0	0.0	0	0	0	0	1	0	0	0
2015	Denver Broncos	3/3	14	13	1	0.0	0.0	0	0	0	0	6	0	0	0
2018	Los Angeles Rams	3/3	13	11	2	0.0	0.0	0	0	0	0	0	1	0	0
Totals	3	11/11	46	40	6	0.0	0.0	0	0	0	0	8	1	0	0

Regular Season Single Game Highs: Total Tackles – 9, vs. Carolina (11/14/10) Sacks – 1.0, vs. Oakland (12/28/14) Interceptions – 3, at Washington (10/4/09) Passes Defensed – 4, twice, last at Atlanta (9/29/13)

Postseason Single Game Highs:

Total Tackles – 10, vs. Houston (1/13/13, AFC Divisional Round)
Passes Defensed – 2, three times, last vs. Carolina (2/7/16, Super Bowl 50)

Additional Career Statistics: Blocked punt vs. Carolina (9/9/12)

AQIB TALIB GAME-BY-GAME



2018 Los	Ange	les	Ran	าร											
Game	WL	P/S	Т	S	Α	Sk	Yds	Int	Yds	Lg	TD	PD	FF	FR	Yds
at Oak 9/10	W	1/1	7	4	3	0.0	0.0	0	0	ο̈	0	0	0	0	0
Ari 9/16	W	1/1	0	0	0	0.0	0.0	0	0	0	0	2	0	0	0
LAC 9/23	W	1/1	2	2	0	0.0	0.0	0	0	0	0	0	1	0	0
Min 9/27	W					Inj	ured F	Reser	ve						
at Sea 10/7	W					Inii	ured F	eser	ve						
at Den10/14	W					Inii	ured F	eser	ve						
at SF 10/21	W					Inji	ured F	eser	ve						
GB 10/28	W					Inji	ured F	eser	ve						
at NO 11/4	L					Inii	ured F	eser	ve						
Sea 11/11	W					Inji	ured F	eser	ve						
KC 11/19	W					Inji	ured F	eser	ve						
at Det 12/2	W	1/1	0	0	0	0.0	0.0	0	0	0	0	0	0	0	0
at Chi 12/9	L	1/1	5	5	0	0.0	0.0	0	0	0	0	0	0	0	0
Phi 12/16	L	1/1	2	2	0	0.0	0.0	1	30	30	0	1	0	0	0
at Ari 12/23	W	1/1	2	2	0	0.0	0.0	0	0	0	0	2	0	0	0
SF 12/30	W	1/1	5	3	2	0.0	0.0	0	0	0	0	0	0	1	47
Totals	13-3	8/8	23	18	5	0.0	0.0	1	30	30	0	5	1	1	47

2018 Postse	as	on													
				S	Α	Sk	Yds	Int	Yds	Lg	TD	PD	FF	FR	Yds
Dal 1/12/19 * \	W	1/1	7	5	2	0.0	0.0	0	0	0	0	0	1	0	0
at NO 1/20/19 ^1	W	1/1	2	2	0	0.0	0.0	0	0	0	0	0	0	0	0
NE 2/3/2019!	L	1/1	4	4	0	0.0	0.0	0	0	0	0	0	0	0	0
Totals 2	2-1	3/3	13	11	2	0.0	0.0	0	0	0	0	0	1	0	0
* Denotes NFC I	Divis	sional	Play	off G	ame,	^ De	notes	NFC	Charr	pions	ship P	layof	f Gar	ne,	

! Denotes Super Bowl LIII

2017 Denv	er B	ronc	os												
Game	W/L	P/S	Т	S	Α	Sk	Yds	Int	Yds	Lg	TD	PD	FF	FR	Yds
LAC 9/11	W	1/1	1	1	0	0.0	0.0	0	0	o	0	0	0	0	0
Dal 9/17	W	1/1	1	1	0	0.0	0.0	1	103	103t	1	3	0	0	0
at Buf 9/24	L	1/1	2	2	0	0.0	0.0	0	0	0	0	1	0	0	0
Oak 10/1	W	1/1	4	3	1	0.0	0.0	0	0	0	0	0	0	0	0
NYG 10/15	L	1/1	0	0	0	0.0	0.0	0	0	0	0	0	0	0	0
at LAC 10/22	2 L	1/1	2	2	0	0.0	0.0	0	0	0	0	1	0	0	0
at KC 10/30	L	1/1	3	1	2	0.0	0.0	0	0	0	0	0	0	0	0
at Phi 11/5	L	1/1	2	2	0	0.0	0.0	0	0	0	0	0	0	0	0
NE 11/12	L	1/1	0	0	0	0.0	0.0	0	0	0	0	0	0	0	0
Cin 11/19	L	1/1	4	4	0	0.0	0.0	0	0	0	0	1	1	0	0
at Oak 11/26	i L	1/1	0	0	0	0.0	0.0	0	0	0	0	0	0	0	0
at Mia 12/3	L					Re	serve	e/Su	spend	led					
NYJ 12/10	W	1/1	1	0	1	0.0	0.0	0	0	0	0	0	0	0	0
at Ind 12/14	W	1/1	5	3	2	0.0	0.0	0	0	0	0	0	0	0	0
at Was 12/14	4 L	1/1	5	3	2	0.0	0.0	0	0	0	0	1	0	0	0
KC 12/31	L	1/1	1	1	0	0.0	0.0	0	0	0	0	0	0	0	0
Totals	5-11	15/15	31	23	8	0.0	0.0	1	103	103t	1	7	1	0	0

AQIB TALIB GAME-BY-GAME CONT.



2016 Denve	er Bi	ronco	S												
Game	W/L	P/S	Т	S	Α	Sk	Yds	Int	Yds	Lg	TD	PD	FF	FR	Yds
CAR 9/8	W	1/1	1	0	1	0.0	0.0	0	0	Õ	0	1	0	0	0
IND 9/18	W	1/1	2	2	0	0.0	0.0	1	46	46t	1	2	0	0	0
at CIN 9/25	W	1/1	5	5	0	0.0	0.0	0	0	0	0	1	0	0	0
at TB 10/2	W	1/1	3	3	0	0.0	0.0	2	40	25	0	2	0	0	0
vs. ATL 10/9	L	1/1	2	1	1	0.0	0.0	0	0	0	0	2	0	0	0
at SD 10/13	L	1/1	3	3	0	0.0	0.0	0	0	0	0	0	0	0	0
vs. HOU 10/24	W	1/1	4	3	1	0.0	0.0	0	0	0	0	3	0	0	0
vs. SD 10/30	W					Ir	nactiv	е							
at OAK 11/6	L					Ir	nactiv	е							
at NO 11/13	W					Ir	nactiv	е							
vs. KC 11/27	L	1/1	5	3	2	0.0	0.0	0	0	0	0	0	0	0	0
at JAX 12/4	W	1/1	3	3	0	0.0	0.0	0	0	0	0	1	0	0	0
at TEN 12/11	L	1/1	2	1	1	0.0	0.0	0	0	0	0	0	0	0	0
vs. NE 12/18	L	1/1	5	3	2	0.0	0.0	0	0	0	0	0	0	0	0
at KC 12/25	L	1/1	4	2	2	0.0	0.0	0	0	0	0	0	0	0	0
vs. Oak 1/1/17	W	1/1	4	3	1	0.0	0.0	0	0	0	0	0	0	0	0
Totals	9.7	13/13	43	32	11	0.0	0.0	3	86	46t	1	12	0	0	0

2014 Denv	er B	ronc	os												
Game	W/L	P/S	Т	S	Α	Sk	Yds	Int	Yds	Lg	TD	PD	FF	FR	Yds
vs. Ind 9/7	W	1/1	4	4	0	0.0	0.0	0	0	0	0	3	0	0	0
vs. KC 9/14	W	1/1	2	2	0	0.0	0.0	0	0	0	0	1	0	0	0
at Sea 9/21	L	1/1	6	5	1	0.0	0.0	0	0	0	0	1	0	0	0
vs. Ari 10/5	W	1/1	3	3	0	0.0	0.0	0	0	0	0	0	0	0	0
at NYJ 10/12	W	1/1	4	4	0	0.0	0.0	1	22	22t	1	2	0	0	0
vs. SF 10/19	W	1/1	2	2	0	0.0	0.0	1	3	3	0	1	0	0	0
vs. SD 10/23	W	1/1	7	6	1	0.0	0.0	0	0	0	0	2	0	0	0
at NE 11/2	L	1/1	7	7	0	0.0	0.0	0	0	0	0	0	0	0	0
at Oak 11/9	W	1/1	2	1	1	0.0	0.0	0	0	0	0	1	0	0	0
at StL 11/16	L	1/1	4	2	2	0.0	0.0	0	0	0	0	0	0	0	0
vs. Mia 11/23	3 W	1/1	2	2	0	0.0	0.0	0	0	0	0	0	1	0	0
at KC 11/30	W					- 1	nactiv	/e							
vs. Buf 12/7	W	1/1	4	3	1	0.0	0.0	0	0	0	0	0	0	0	0
at SD 12/14	W	1/1	8	7	1	0.0	0.0	1	4	4	0	3	0	0	0
at Cin 12/22	L	1/1	4	3	1	0.0	0.0	1	33	33t	1	3	0	0	0
vs. Oak 12/2	8 W	1/1	4	3	1	1.0	8.0	0	0	0	0	0	0	0	0
Totals	12-4	15/15	63	54	9	1.0	8.0	4	62	33t	2	17	1	0	0
2014 Posts	eas	on													
Game	W/L		Т	S	Α	Sk	Yds	Int	Yds	Lg	TD	PD	FF	FR	Yds
vs. Ind 1/11/15		1/1	4	4	0	0.0	0.0	0	0	0	0	1	0	0	0
Totals	0-1	1/1	4	4	0	0.0	0.0	0	0	0	0	1	0	0	0
\$ Denotes Al	C D	ivisio	nal F	Playo	ff G	ame									

2012 Tampa B	ay Bu	ıcca	nee	rs/l	New	Eng	lanc	l Pat	riot	8				
Game W/L	. P/S	Т	S	Α	Sk	Yds	Int	Yds	Lg	TD	PD	FF	FR	Yds
vs. Car 9/9 W	1/1	3	2	1	0.0	0.0	0	0	0	0	1	0	0	0
at NYG 9/16 L	1/1	8	8	0	0.0	0.0	0	0	0	0	4	0	0	0
at Dal 9/23 L	1/1	7	7	0	0.0	0.0	1	0	0	0	1	0	0	0
vs. Was 9/30 L	1/1	3	3	0	0.0	0.0	0	0	0	0	1	0	0	0
vs. Den 10/7 W	0/0				lr.	nactiv	e							
at Sea 10/14 L	0/0				lr.	nactiv	e							
vs. NYJ 10/21 W	0/0				lr.	nactiv	e							
vs. Buf 11/11 W	0/0				Die	d Not	Play	/						
vs. Ind 11/18 W	1/1	7	5	2	0.0	0.0	1	59	59t	1	1	0	0	0
at NYJ 11/22 W	1/1	2	1	1	0.0	0.0	0	0	0	0	0	0	0	0
at Mia 12/2 W	1/1	3	2	1	0.0	0.0	0	0	0	0	0	0	0	0
vs Hou 12/10 W	1/1	2	2	0	0.0	0.0	0	0	0	0	1	0	0	0
vs. SF 12/16 L	1/1	4	2	2	0.0	0.0	0	0	0	0	0	0	1	5
at Jax 12/23 W	1/0	1	1	0	0.0	0.0	0	0	0	0	0	0	0	0
vs. Mia 12/30 W	0/0				Die	d Not	Play	/						
Totals	10/9	40	33	7	0.0	0.0	2	59	59t	1	9	0	1	5

V3. OI 12/10	_	1/1	-	~	~	0.0	0.0	U	U	U	U	U	U		J
at Jax 12/23	W	1/0	1	1	0	0.0	0.0	0	0	0	0	0	0	0	0
vs. Mia 12/30	W	0/0				Di	d Not	Play	/						
Totals		10/9	40	33	7	0.0	0.0	2	59	59t	1	9	0	1	5
2012 Postse	easc	on													
0	A//I	P/S	т.	S	Λ	Sr.	Vde	Int	Yds	lα	TD	חם	EE	FD	Yds
Game	VV/L	F/3					ıus				יייי	гυ		1 11	ıus
vs. Hou 1/13/13 †		1/1	T 10		1		0.0	0	0	0	0	0	0	0	0
										0		0 1	0	0	0
vs. Hou 1/13/13 † vs. Bal 1/20/13 #		1/1	10	9	1	0.0	0.0	0	0	Õ		0 1 1	0	0 0	0 0
vs. Hou 1/13/13 † vs. Bal 1/20/13 #	W L 1-1	1/1 1/1 2/2	10 0 10	9	1 0 1	0.0 0.0	0.0 0.0	0	0	0 0 0	0 0 0	0 1	0	0	0

2015 Denver	Brond	cos												
Game W/I	. P/S	Т	S	Α	Sk	Yds	Int	Yds	Lg	TD	PD	FF	FR	Yds
vs. Bal 9/13 W		3	2	1	0.0	0.0	1	51	51t	1	2	0	0	0
at KC 9/17 W	1/1	2	2	0	0.0	0.0	1	9	9	0	2	0	0	0
at Det 9/27 W	1/1	5	5	0	0.0	0.0	0	0	0	0	1	0	0	0
vs. Min 10/4 W	1/1	3	3	0	0.0	0.0	0	0	0	0	0	0	0	0
at Oak 10/11 W	1/1	2	1	1	0.0	0.0	0	0	0	0	0	0	0	0
at Cle 10/18 W	1/1	4	3	1	0.0	0.0	1	63	63t	1	2	0	0	0
vs. GB 11/1 W	1/1	1	1	0	0.0	0.0	0	0	0	0	0	0	0	0
at Ind 11/8 L	1/1	0	0	0	0.0	0.0	0	0	0	0	1	0	0	0
vs. KC 11/15 L				Re	eserv	e/Sus	pen	ded						
at Chi 11/22 W	1/1	3	3	0	0.0	0.0	0	0	0	0	1	0	0	0
vs. NE 11/29 W	1/1	4	2	2	0.0	0.0	0	0	0	0	2	0	0	0
at SD 12/6 W	1/1	2	2	0	0.0	0.0	0	0	0	0	0	0	0	0
vs. Oak 12/13 L	1/1	1	1	0	0.0	0.0	0	0	0	0	1	0	0	0
at Pit 12/20 L	1/1	8	8	0	0.0	0.0	0	0	0	0	2	0	0	0
vs. Cin 12/28 W	1/1	2	2	0	0.0	0.0	0	0	0	0	0	0	0	0
vs. SD 1/3/16 W	1/1	5	4	1	0.0	0.0	0	0	0	0	0	0	0	0
Totals 12-	415/15	5 45	39	6	0.0	0.0	3	123	63t	2	14	0	0	0

Yds
0
0
0
0
tes

2013 New			Pat		S										
Game	W/L		Т	S	Α	Sk	Yds	Int	Yds	Lg	TD	PD	FF	FR	Yds
at Buf 9/8	W	1/1	3	3	0	0.0	0.0	0	0	0	0	0	0	0	0
vs. NYJ 9/12	W	1/1	2	1	1	0.0	0.0	2	14	14	0	2	1	0	0
vs. TB 11/22	W	1/1	5	3	2	0.0	0.0	1	0	0	0	1	0	0	0
at Atl 9/29	W	1/1	2	1	1	0.0	0.0	1	-2	-2	0	4	0	0	0
at Cin 10/6	L	1/1	5	4	1	0.0	0.0	0	0	0	0	1	0	0	0
vs. NO 10/13	3 W	1/1	0	0	0	0.0	0.0	0	0	0	0	1	0	0	0
at NYJ 10/20	L					lr	nactiv	е							
vs. Mia 10/27	7 W					lr I	nactiv	е							
vs. Pit 11/3	W					lr Ir	nactiv	е							
at Car 11/18	L	1/1	5	5	0	0.0	0.0	0	0	0	0	2	0	0	0
vs. Den 11/2	4 W	1/1	4	3	1	0.0	0.0	0	0	0	0	1	0	0	0
at Hou 12/1	W	1/1	3	3	0	0.0	0.0	0	0	0	0	1	0	0	0
vs. Cle 12/8	W	1/1	3	3	0	0.0	0.0	0	0	0	0	0	0	0	0
at Mia 12/15	L	1/1	2	1	1	0.0	0.0	0	0	0	0	0	0	0	0
at Bal 12/22	W	1/1	6	4	2	0.0	0.0	0	0	0	0	0	0	0	0
vs. Buf 12/29	W	1/1	4	4	0	0.0	0.0	0	0	0	0	0	0	0	0
Totals	12-4	13/13	44	35	9	0.0	0.0	4	12	14	0	13	1	0	0

	2013 Post	seas	on													
	Game	W/L	P/S	Т	S	Α	Sk	Yds	Int	Yds	Lg	TD	PD	FF	FR	Yds
,	vs. Ind 1/11/14	+W	1/1	4	2	2	0.0	0.0	0	0	Õ	0	0	0	0	0
-	at Den 1/19/14	# L	1/1	1	1	0	0.0	0.0	0	0	0	0	0	0	0	0
	Totals	1-1	2/2	5	3	2	0.0	0.0	0	0	0	0	0	0	0	0
	† Denotes Al	FC Di	visior	nal F	Plavof	f Ga	ame.	# Der	otes	AFC	Cha	oigm	nshir) Ga	ame	

2011 Tampa I	Bay Bi	ucca	ane	ers										
Game W	L P/S	Т	S	Α	Sk	Yds	Int	Yds	Lg	TD	PD	FF	FR	Yds
vs. DET 9/11 L	_ 1/1	4	4	0	0.0	0.0	1	28	28t	1	3	0	0	0
at MIN 9/18 V		3	3	0	0.0	0.0	0	0	0	0	0	0	0	0
vs. ATL 9/25 V		7	7	0	0.0	0.0	0	0	0	0	0	0	0	0
vs. IND 10/3 V		2	2	0	0.0	0.0	0	0	0	0	2	0	0	0
at SF 10/9 L	_ 1/1	1	1	0	0.0	0.0	0	0	0	0	1	0	0	0
vs. NO 10/16 V	V 1/1	2	2	0	0.0	0.0	0	0	0	0	0	0	0	0
vs. CHI 10/23 L		6	6	0	0.0	0.0	0	0	0	0	1	0	0	0
at NO 11/6 L	_ 1/1	7	7	0	0.0	0.0	0	0	0	0	1	0	0	0
vs. HOU 11/13 l		3	3	0	0.0	0.0	0	0	0	0	1	0	0	0
at GB 11/20 L	_ 1/1	3	3	0	0.0	0.0	0	0	0	0	3	0	0	0
at TEN 11/24 l	_ 1/1	3	2	1	0.0	0.0	1	27	27t	1	1	1	0	0
vs. CAR 12/4 l	_ 1/1	0	0	0	0.0	0.0	0	0	0	0	0	0	0	0
at JAX 12/11 L	_ 0/0				Ir	nactiv	е							
vs. DAL 12/17 l		1	1	0		0.0	0	0	0	0	0	0	0	0
at CAR 12/24 L	_ 0/0				jured									
at ATL 1/1/12 L	_ 0/0			In	jured	Rese	rve							
Totals 4-	12 13/13	3 42	41	1	0.0	0.0	2	55	28t	2	11	1	0	0

AQIB TALIB GAME-BY-GAME CONT.



2010 Tamp	а Ва	y Bu	cca	nee	rs										
Game	W/L	P/S	Т	S	Α	Sk Y	/ds	Int	Yds	Lg	TD	PD	FF	FR	Yds
vs. CLE 9/12	L	0/0			Re	eserve	/Sus	pen	ded	_					
at CAR 9/19	W	1/1	3	3	0	0.0	0.0	1	21	21	0	1	0	0	0
vs. PIT 9/26	W	1/1	2	2	0	0.0	0.0	1	0	0	0	1	0	0	0
at CIN 10/10	W	1/1	7	7	0	0.0	0.0	1	0	0	0	1	0	0	0
vs. NO 10/17	L	1/1	4	4	0	0.0	0.0	0	0	0	0	0	0	0	0
vs. StL 10/24	W	1/1	4	4	0	0.0	0.0	0	0	0	0	0	0	0	0
at ARI 10/31	L	1/1	7	6	1	0.0	0.0	2	45	45t	1	2	0	0	0
at ATL 11/7	L	1/1	6	5	1	0.0	0.0	0	0	0	0	1	0	0	0
vs. CAR 11/1	4 L	1/1	9	8	1	0.0	0.0	0	0	0	0	1	0	0	0
at SF 11/21	L	1/1	1	1	0	0.0	0.0	0	0	0	0	1	0	0	0
at BAL 11/28	L	1/1	5	5	0	0.0	0.0	1	25	25	0	2	0	0	0
vs. ATL 12/5	L	1/1	2	2	0	0.0	0.0	0	0	0	0	1	0	0	0
				Pla	aced	on Inj	ured	Re	serve						
Totale	1-12	11/11	50	47	3	000	n n	6	91	15t	1	11	_		

TALIB'S INTERCEPTIONS BY QUARTERBACK

Quarterback	INTs
Jason Campbell	3
Matt Ryan	
Geno Śmith	
Joe Flacco	2
Andrew Luck	2
Jameis Winston	2
Derek Anderson	1
Charlie Batch	1
Tom Brady	1
Jimmy Clausen	1
Andy Dalton	
Jaké Delhomme	
Nick Foles	1
Josh Freeman	1

Quarterback INT Max Hall 1 Matt Hasselbeck 1 Colin Kaepernick 1 Carson Palmer 1 Dak Prescott 1 Philip Rivers 1 Aaron Rodgers 1 Tony Romo 1

2009 Tamp	а Ва	y Bu	cca	nee	rs										
Game	W/L	P/S	Т	S	Α	Sk	Yds	Int	Yds	Lg	TD	PD	FF	FR	Yds
vs. Dal 9/13	L	1/1	4	4	0	0.0	0.0	0	0	0	0	2	0	0	0
at Buf 9/20	L	1/1	6	4	2	0.0	0.0	0	0	0	0	0	0	0	0
vs. NYG 9/27	L	1/1	4	4	0	0.0	0.0	0	0	0	0	1	0	0	0
at Was 10/4	L	1/1	5	4	1	0.0	0.0	3	61	32	0	3	0	0	0
at Phi 10/11	L	1/1	3	3	0	0.0	0.0	0	0	0	0	1	0	0	0
vs. Car 10/18	L	1/1	3	3	0	0.0	0.0	0	0	0	0	0	0	0	0
vs. NE 10/25	L	1/1	5	5	0	0.0	0.0	1	23	23	0	1	0	0	0
vs. GB 11/8	W	1/1	3	3	0	0.0	0.0	1	15	15	0	1	0	0	0
at Mia 11/15	L	1/1	5	5	0	0.0	0.0	0	0	0	0	1	0	0	0
vs. NO 11/22	L	1/1	4	3	1	0.0	0.0	0	0	0	0	0	0	0	0
at Atl 11/29	L	1/1	3	3	0	0.0	0.0	0	0	0	0	1	0	0	0
at Car 12/6	L	0/0				Ir	nactiv	е							
vs. NYJ 12/13	3 L	1/1	4	4	0	0.0	0.0	0	0	0	0	1	0	1	-5
at Sea 12/20	W	1/1	6	5	1	0.0	0.0	0	0	0	0	0	0	0	0
at NO 12/27	W	1/1	7	6	1	0.0	0.0	0	0	0	0	1	0	0	0
vs. Atl 1/3/10		1/1	7	6	1_	0.0	0.0	0	0	0	0	2	0	0	0
Totals	3-13	15/15	69	62	7	0.0	0.0	5	99	32	0	15	0	1	-5

2008 rampa			cca	ınee	rs										
Game	W/L	P/S	Т	S	Α	Sk	Yds	Int	Yds	Lg	TD	PD	FF	FR	Yds
at NO 9/7	L	1/0	1	1	0	0.0	0.0	0	0	0	0	0	0	0	0
vs. Atl 9/14	W	1/0	0	0	0	0.0	0.0	1	2	2	0	1	0	0	0
at Chi 9/21	W	0/0				l l	nactiv	е							
vs. GB 9/28	W	1/0	4	3	1	0.0	0.0	0	0	0	0	0	0	0	0
at Den 10/5	L	1/0	1	1	0	0.0	0.0	0	0	0	0	0	0	0	0
vs. Car 10/12	W	1/0	3	2	1	0.0	0.0	1	11	11	0	2	0	0	0
vs. Sea 10/19	W	1/0	0	0	0	0.0	0.0	1	19	19	0	1	0	0	0
at Dal 10/26	L	1/0	2	2	0	0.0	0.0	0	0	0	0	1	0	0	0
at KC 11/2	W	1/1	1	0	1	0.0	0.0	0	0	0	0	1	0	0	0
vs. Min 11/16	W	1/0	2	2	0	0.0	0.0	0	0	0	0	1	0	0	0
at Det 11/23	W	1/0	2	1	1	0.0	0.0	0	0	0	0	0	0	0	0
vs. NO 11/30	W	1/1	5	3	2	0.0	0.0	0	0	0	0	1	0	0	0
at Car 12/8	L	1/0	2	1	1	0.0	0.0	0	0	0	0	0	0	0	0
at Atl 12/14	L	1/0	1	1	0	0.0	0.0	1	0	0	0	1	0	0	0
vs. SD 12/21	L	1/0	1	1	0	0.0	0.0	0	0	0	0	1	0	0	0
<u>vs. Oak 12/28</u>		1/0	2	1_	1_	0.0	0.0	0	0	0	0	0	0	0	0
Totals	9-7	15/2	27	19	8	0.0	0.0	4	32	19	0	9	0	0	0



88 THOMAS

Wide Receiver // Southern Miss. // Chicago, Ill.

Ht./Wt.: 6-1/189 NFL Exp.: 3rd (4th Rams) GP/GS: 24/1, (Playoffs): (0/0) Birth Date: 8/16/1994 Acquired: D6C-2016 (No. 206)

TRANSACTIONS: Placed on injured/reserve (9/18/18)...selected by Los Angeles in the sixth round (206th overall) of the 2016 NFL Draft (4/30/16).

PRO: Third-year pro has appeared in 24 games with one start... played in 2018 season opener before being placed on season-ending injured reserve...totaled 130 yards receiving on eight receptions in his career.

2018 SEASON: at Oakland (9/10): Appeared in 12 special teams plays...**vs. Arizona (9/16):** Declared inactive...placed on injured/reserve (9/18/18).

2017 SEASON: Finished the regular season with five receptions for 93 yards in his sophomore campaign...at Jacksonville (10/15): Saw first action of the 2017 season, primarily on special teams...at Minnesota (11/19): Hauled in one catch for 12 yards... at Arizona (12/3): Recorded one kick return for 15 yards...vs. Philadelphia (12/10): Blocked an Eagles P Donnie Jones punt and CB Blake Countess scooped it up and ran it 16 yards for a touchdown...vs. San Francisco (12/31): Made his first career start at wide receiver...led the team in receiving yards with three catches for 75 yards, including a 50-yard reception...Wild Card vs. Atlanta (1/6/18): Declared Inactive.

2016 SEASON: Played in 15 games as a rookie...became a significant contributor on special teams while racking up six special teams tackles...vs. Buffalo (10/9): Returned three kickoffs for 62 yards...recorded a special teams tackle...at New England (12/4): Saw action at wide receiver and on special teams... recorded three special teams tackles, giving him five on the season...vs. Atlanta (12/11): Caught his first NFL pass from QB Jared Goff for a 16 yard gain...returned six kickoffs for 118 yards, including a long of 41 yards...at Seattle (12/15): Caught one pass for six yards...Week 17 vs. Arizona (1/1): Hauled in a 15 yard reception...recorded his sixth special teams tackle of the season.

COLLEGE: As a senior in 2015, named honorable mention All-

Conference USA...set a single-season school marks his senior campaign with 1,391 receiving yards and added 14 touchdown receptions...played in 13-of-14 games...tallied 71 receptions for 19.6 yards/reception...had at least one touchdown catch in each of his final 10 games...notched 100-yard receiving games eight times, including a season-high 190 yards and two scoring grabs against Washington in the Zaxby's Heart of Dallas Bowl (12/26)... also had a 162-yard receiving game that included an acrobatic one-handed touchdown catch that was featured on ESPN's Top 10 plays at Louisiana Tech (11/28)...had a 155 receiving yard and three touchdown performance against North Texas (10/3)... ranks second at the school in career 100-yard games with the program with 10...first on the team in 20-plus yard plays with 34 (28 receptions, six kick returns) to go along with five touchdown grabs of 50 or more yards...in 2014, named All-Conference USA (Honorable Mention)...played in all 12 games on the season, made nine starts...tallied 592 receiving yards and 625 kicked, the voor with return yards for 1,217 all-purpose yards...finished the year with 592 yards receiving on 41 catches and five touchdowns...finished with a season-high two touchdowns...notched a pair of 100-yard receiving games...notched six games with 100 or more all-purpose yards, including a pair of 200+ games – Louisiana Tech (222) and Middle Tennessee (207)...in 2013, attended Dodge City Community College...led DCCC with 42 receptions for 709 yards (70.9 yards per game/16.9 average) with three touchdowns in 10 games ...named Honorable Mention All-American...in 2012, attended College of Dupage as a freshman.

PERSONAL: Lettered at DuSable High School in Chicago, Ill....helped the Panthers to the State Playoffs as a senior... named first-team All-District as a junior and senior...scored 29 touchdowns combined as a junior and senior...as a senior, notched six touchdowns in a game against Carver HS...son of Lisa Wilson and Michael Thomas...has an older brother, Nate Brown...majored in interdisciplinary studies.

MICHAEL THOMAS NFL STATISTICS



					NFL S	TATISTIC	cs					
			Red	ceiving				Kickot	f Returns			
Year	Team	G/S	No.	Yards	Avg.	Long	TD	Att.	Yards	Avg.	Long	TD
2016	Los Angeles Rams	15/0	3	37	12.3	16	0	9	180	20.0	41	0
2017	Los Angeles Rams	8/1	5	93	18.6	50	0	1	15	15.0	15	0
2018	Los Angeles Rams	1/0	0	0	0.0	0	0	0	0	0	0	0
Totals		24/1	8	130	16.3	50	0	10	195	19.5	41	0

Additional Career Statistics: Special Teams Tackles: RAMS: 2016 (6), 2017 (1), Total: (7).

MICHAEL THOMAS GAME-BY-GAME



2018 Los A	ngeles	Rams		Pacaisin	a					Rushing				Retu	rne							
Game at Oak 9/10 Ari 9/16 LAC 9/23 Min 9/27 at Sea 10/7 at Den 10/14 at SF 10/21 GB 10/28 at NO 11/04 Sea 11/11 KC 11/19 at Det 12/2 at Chi 12/9 Phi 12/16 at Ari 12/23 SF 12/30	W/L W W	G/S 1/0 0/0	No. 0	Receivin Yards 0	Avg. 0.0	Long 0	TD 0	Att. 0	Yards 0	O.O. Inactive	Long 0	TD 0	PR 0	FC 0	Yards 0	Long 0	TD 0	KR 0	Yards 0	Avg. 0.0	Long 0	0
Totals	2-0	1/0	0	0	0.0	0	0	0	0	0.0	0	0	0	0	0	0	0	0	0	0.0	0	0
2017 Los A	ngeles	Rams		Dani: :	_					D. a. l. l				Б.,								
Game Ind 9/10 Was 9/17 at SF 9/21 at Dal 10/1	W/L W L W	G/S 0/0 0/0 0/0 0/0	No.	Receivin Yards		Long	TD	Att.		Rushing Avg. Suspende Suspende Suspende Suspende	Long ed ed ed ed	TD	PR	Retui FC		Long	TD	KR	Yards	Avg.	Long	TD
Sea 10/8 at Jax 10/15 Ari 10/22 at NYG 11/5 Hou 11/12	L W W W	0/0 1/0 0/0 0/0 0/0	0	0	0.0	0	0	Re 0	eserve/C 0	Commisio 0.0 Inactive Inactive Inactive	0	npt 0	0	0	0	0	0	0	0	0.0	0	0
at Min 11/19 NO 11/26 at Ari 12/3 Phi 12/10 at Sea 12/17 at Ten 12/24 SF 12/31	W W L W	1/0 1/0 1/0 1/0 1/0 1/0 1/0	1 0 0 1 0 0 3	12 0 0 6 0 0 75	12.0 0.0 0.0 6.0 0.0 0.0 25.0	12 0 0 6 0 0 50	0 0 0 0 0	0 0 0 0 0	0 0 0 0 0	0.0 0.0 0.0 0.0 0.0 0.0 0.0	0 0 0 0 0	0 0 0 0 0	0 0 0 0 0	0 0 0 0 0	0 0 0 0 0	0 0 0 0 0	0 0 0 0 0	0 0 1 0 0	0 0 15 0 0	0.0 0.0 15.0 0.0 0.0 0.0	0 0 15 0 0	0 0 0 0 0
Totals	11-5	8/1	5	93	18.6	50	Ŏ	Ŏ	Ŏ	0.0	Ŏ	Ŏ	Ŏ	Ŏ	Ŏ	Ŏ	Ŏ	1	15	15.0	15	ŏ
2017 Postsea Atl 1/6/18 Totals	son L 0-1	0/0 0/0	0	0	0.0	0	0	0	0	Inactive 0.0	0	0	0	0	0	0	0	0	0	0.0	0	0
2016 Los A	Angeles	Rams																				
Game at SF 9/12 Sea 9/18 at TB 9/25 at Ari 10/2 Buf 10/9 at Det 10/16 NYG 10/23 Car 11/6 at NYJ 11/13 Mia 11/20 at NO 11/27 at NE 12/4 Atl 12/11 at Sea 12/15 SF 12/24 Ari 11/17	W/L L W W L L L L L L L L L L L L L L L	G/S 1/0 1/0 1/0 1/0 1/0 1/0 1/0 1/0 1/0 1/0	No. 0 0 0 0 0 0 0 0 0 1 1	Receivir Yards 0 0 0 0 0 0 0 0 0 0 0 0 16 6		Long 0 0 0 0 0 0 0 0 0 0 0 16 6 6 15	TD 0 0 0 0 0 0 0 0 0 0 0 0 0 0 0 0 0 0 0	Att. 0 0 0 0 0 0 0 0 0 0 0 0 0 0 0 0 0 0	Yards 0 0 0 0 0 0 0 0 0 0 0 0 0 0 0 0 0 0 0	Rushing Avg. 0.0 0.0 0.0 0.0 0.0 0.0 0.0 0.0 0.0 0	E Long 0 0 0 0 0 0 0 0 0 0 0 0 0 0 0 0 0 0 0	TD 000000000000000000000000000000000000	PR 000000000000000000000000000000000000	Reture FC	Yards 9 0 0 0 0 0 0 0 0 0 0 0 0 0 0 0 0 0 0	S Long 0 0 0 0 0 0 0 0 0 0 0 0 0 0 0 0 0 0 0	TD 0 0 0 0 0 0 0 0 0 0 0 0 0 0 0 0 0 0 0	KR 0 0 0 0 0 0 0 0 0 0 0 0 0 0 0 0 0 0 0	Yards 0 0.0 0.0 0.0 62 0.0 0 0 0 0 0 118 0	Avg. 0.0 0 0 0 0 0 0 0 0 0 0 0 0 0 0 0 0 0	Long 0 0 0 0 0 22 0 0 0 0 0 0 0 0 41	0 0 0 0 0 0 0 0 0 0 0 0 0 0 0 0 0 0 0
Totals	4-12	15/0	3	37	12.3	16	0	0	0	0.0	0	0	0	0	0	0	0	9	180	20.0	41	0



TRANSACTIONS: Signed by the Rams (3/8/19)...released by Baltimore (3/7/19)...signed with Baltimore as an unrestricted free agent (3/15/16)...declared free agent (3/9/16)...signed by San Diego as a second-round draft choice (37th overall) in the 2007 NFL Draft (7/23/07).

PRO: 13th year pro, has played in 185 games with 170 starts... tallied 1,033 tackles (799 solo), 29 interceptions (four returned for touchdowns), 95 passes defensed, 9.5 sacks, eight forced fumbles and five fumble recoveries...his 29 career interceptions rank third among active safeties...posted 10 interceptions since 2016, tying (Tre Boston & Micah Hyde) for fourth most in the NFL among safeties...the only active NFL safety with at least 1,000 tackles, 25 interceptions and at least 5.0 sacks in a career...in 2016, Weddle was one of three NFL safeties (Landon Collins & Kurt Coleman) with at least four interceptions and 1.0 sack...shared the NFL lead (Kyle Arrington and Charles Woodson) with a career-high seven interceptions in 2011...posted a team and career-high 125 tackles in 2008...scored on a fumble recovery, returning it a Chargers' franchise-record 86 yards, vs. Atl. (11/30/08).

2018 SEASON: Started all 16 regular season games and one playoff contest...earned his sixth Pro Bowl after registering 68 tackles (54 solo), three passes defensed and 1.0 sack for the league's No. 1 overall (292.9 ypg) and No. 2 scoring (17.9 points/game) defense...his six career Pro Bowls tie Earl Thomas for most among active safeties...vs. Buffalo (9/9): Led the secondary and posted one QB hit for a defense that registered 6.0 sacks, two interceptions and limited the Bills to just 153 yards of offense in the 47-3 season-opening win...at Pittsburgh (9/30): Registered four solo tackles for a defense that allowed the Steelers just 47 second-half yards in the 26-14...at Cleveland (10/7): Recorded his first sack of the season, resulting in a nine-yard loss...added eight tackles (seven solo) for a defense that registered 10 tackles for loss and 5.0 sacks in the contest...vs. New Orleans (10/21): Posted seven tackles (five solo)...helped limit the Saints to just 205 passing yards...registered the 1,000th tackle of his career... at Atlanta (12/2): Recorded two solo tackles and one pass defensed...at Kansas City (12/9): Registered six tackles (five solo), a QB hit and one pass defensed...at Chargers (12/22): Posted two solo tackles for a defense that limited the Chargers to a season-low 198 total yards...Wild Card Round vs. Chargers (1/6/19): Recorded seven solo tackles, including a tackles for loss, for a defense that limited the Chargers to 243 total yards.

2017 SEASON: Earned his fifth Pro Bowl nod after registering 63 tackles, eight passes defensed, two forced fumbles, one fumble recovery and a team-leading six interceptions, which tied for the third-most in the NFL...started all 16 games for a unit that led the league in both takeaways (34) and interceptions (22) and finished ranked 12th overall (325.1 ypg)...vs. Cleveland (9/17): Posted four tackles and one interception for a unit that forced five turnovers (four interceptions and one fumble recovery)... vs. Pittsburgh (10/1): Tallied a team-high eight tackles and produced the 25th interception of his career on the first drive of the second half...vs. Chicago (10/15): Posted five tackles and forced one fumble (recovered by the Ravens)...at Tennessee (11/5): Returned a QB Marcus Mariota interception 22 yards and posted four solo tackles...at Green Bay (11/19): Produced his team-leading fourth interception of the season and added four



tackles for a defense that forced five turnovers, registered 6.0 sacks and posted its third shutout of the 2017 season in a 23-0 win...vs. Detroit (12/3): Posted three tackles and contributed to two Ravens' takeaways, earning one forced fumble on a sack and returning an interception 45 yards for a touchdown...at Cleveland (12/17): Registered his sixth interception of the season and 10th since 2016 for a defense that produced four takeaways and held the Browns to 146 passing yards.

2016 SEASON: Earned his fourth Pro Bowl nod, posting 89 tackles (48 solo), 1.0 sack, one forced fumble, a teamleading four interceptions and a single-season career-high 13 passes defensed...as a team, finished first in the league with 18 interceptions (tied, SD and KC)...Baltimore also allowed the NFL's fifth-fewest rushing yards (89.4 ypg) and ranked seventh overall (322.1 ypg)...his four interceptions were tied for fifth among safeties in 2016...at Cleveland (9/18): Secured a second-quarter interception and posted six stops (five solo) for a defense that posted a shutout in the final three quarters in a 25-20, come-frombehind win...at Jacksonville (9/25): Recorded four solo tackles and a tied for team-high two passes defensed for a unit that limited the Jaguars to 216 yards of total offense...at New York Giants (10/16): Stripped WR Odell Beckham Jr. on the Giants' first play... finished with seven tackles (four solo) and one forced fumble... at New York Jets (10/23): Finished second on the team with 10 tackles...vs. Cleveland (11/10): Posted four solo stops and one interception...he returned the interception 25 yards...part of a defense that limited the Browns to 144 yards of total offense... vs. Miami (12/4): Recorded a career-long 53-yard interception return after picking off QB Ryan Tannehill...part of a defense that produced three interceptions and allowed just 277 total yards... at New England (12/12): Intercepted QB Tom Brady in the end zone to prevent à Patriots' touchdown...tallied a team-high 11 tackles, including 1.0 sack...marked the first time in his career that he posted a sack and INT in the same game...vs. Philadelphia (12/18): Finished second on the team with nine tackles.

2015 SEASON: Started all 13 games he played for the Chargers in his final season with the franchise...led the Chargers secondary with 75 tackles (52 solo), adding 0.5 sacks, six passes defensed and one fumble recovery, before being placed on injured reserve

(groin) on 12/28...vs. Cleveland (10/4): Posted 10 tackles, 0.5 sack...added one special teams stop...vs. Chicago (11/9): Registered a season-high 13 tackles (nine solo) and one fumble recovery after missing two games due to injury (groin)...vs. Denver (12/6): Led the team with a career-high three passes defensed...added six tackles (four solo)...at Oakland (12/24): Tallied three tackles (one solo) before leaving the contest due to a second-quarter injury (groin).

2014 SEASON: Earned his third Pro Bowl...named Chargers Defensive Player of the Year...earned First-Team All-Pro accolades...posted a team-high 104 tackles (82 solo), one interception, eight passes defensed and forced two fumbles while starting all 16 games...vs. Jacksonville (9/28): Notched four tackles (three solo)...helped secure a 33-14 victory with a fourth-quarter interception which he returned 17 yards...vs. Kansas City (10/19): Posted 10 tackles (eight solo) and two special teams stops in his 100th-career start...at Denver (10/23): Recorded a team and season-high 11 tackles (nine solo)...forced one fumble... at San Francisco (12/20): Tallied nine tackles (seven solo) and forced one fumble...set up a game-winning field goal by forcing a fumble on the second play of overtime.

2013 SEASON: Earned Pro Bowl and Chargers Defensive Player of the Year honors after totaling a team-high 103 tackles (78 solo), 1.0 sack, two interceptions, nine passes defensed, forced one fumble and added two fumble recoveries...started all 16 regular season games and both postseason contests... posted 10 tackles (six solo), one pass defensed and one special teams stop in postseason action...vs. Dallas (9/29): Posted six stops and one pass defensed...added a touchdown-saving tackle on the Chargers' one-yard line...the tackle resulted in a fumble and Chargers' touchback...at Washington (11/3): Registered a season and game-high 14 tackles (eight solo) in his 100th-career game...at. Kansas City (11/24): Sealed a 41-38 victory with a tackle, forced fumble and fumble recovery on the game's final play...finished with five solo tackles...vs. Cincinnati (12/1): Posted six tackles (five solo), one interception, which he returned 21 yards...one tackle for loss, one special teams stop and one fumble recovery, which he returned 27 yards to set up a fourthquarter field goal...vs. Oakland (12/22): Set up a San Diego scoring drive (scored three plays later) with a second-quarter interception...finished with four tackles (two solo) and one QB hit... vs. Kansas City (12/29): Recorded a game-high 12 tackles (nine solo), two tackles for loss and two special teams stops...extended the Chargers' game-winning drive by converting a first down on a two-yard rush on fourth-and-two in overtime.

2012 SEASON: Named the Chargers' MVP with a team-high 97 tackles (83 solo), 1.0 sack, three interceptions (one returned for a touchdown), eight passes defensed and forced two fumbles... started all 16 games...vs. Tennessee (9/16): Recorded an interception...added three solo tackles....at Kansas City (9/30): Recorded an interception and added five solo stops...at New Orleans (10/7): Strip-sacked QB Drew Brees on the Saints' opening drive...finished the game with seven tackles (six solo)... at Denver (11/18): Returned a QB Peyton Manning interception 23 yards for a touchdown, ending Manning's streak of 231-straight passes at home without a pick...added six tackles (five solo)...vs. Carolina (12/16): Posted a game-high-tying 10 tackles (seven solo) and executed a fake punt with a four-yard run for first down from team's own 28-yard line late in third quarter...vs. Oakland (12/30): Posted eight tackles (seven solo)...added a six-yard firstdown carry on a fourth-and-one fake punt in the second quarter.

2011 SEASON: Garnered Pro Bowl, Chargers Defensive Player of Year and First-Team All-Pro honors...tallied 84 tackles (66 solo), a career-high seven interceptions (tied for NFL's most) and 11 passes defensed...started all 16 games...vs. Kansas City (9/25): Intercepted a fourth-quarter QB Matt Cassel pass with 55 seconds remaining to clinch a 20-17 victory...added three tackles (two solo)...vs. Miami (10/2): Sealed a 26-16 victory with a fourth-quarter interception...added eight tackles (six solo) and one QB hit in the contest...at New York Jets (10/23): Secured a touchdown-saving interception (returned 25 yards) on the San Diego goal-line...finished with six tackles (five solo)...at Kansas City (10/31): Established a career-high two interceptions...added seven solo tackles on Monday Night Football...at Jacksonville (12/5): Set up a San Diego scoring drive with a second-quarter interception...tallied four tackles...vs. Buffalo (12/1): Intercepted QB Ryan Fitzpatrick, his career-best seventh interception of the season...tallied three stops (two solo).

2010 SEASON: Started all 16 games...earned Associated Press Second-Team All-Pro recognition after totaling 95 tackles (79 solo), 0.5 sack, two interceptions (one returned for a touchdown) and 10 passes defensed...at Houston (11/7): Deflected QB Matt Schaub's pass intended for WR Jacoby Jones in the end zone, finishing the game with eight stops (seven solo), one tackles for loss and two passes defensed...at Indianapolis (11/28): Returned a QB Peyton Manning interception 41 yards for a touchdown... added four solo stops...posted two passes defensed...at Cincinnati (12/26): Totaled a career-high 16 tackles (11 solo)... added one pass defensed...at Denver (1/2/11): Recorded six tackles (five solo)...added one interception.

2009 SEASON: Played in 13 regular season games and one postseason contest...led the Chargers' defensive backs with 82 tackles (68 solo)...added 1.5 sacks, two interceptions (one returned for a touchdown), seven passes defensed and a career-high seven tackles for loss...at Baltimore (9/20): Tallied a team-high and season-best 10 tackles (nine solo), including one tackles for loss...vs. Miami (9/27): Returned a QB Chad Henne interception 31 yards, marking his first pick-six...added seven tackles (six solo)...at Tennessee (12/25): Secured a third-quarter interception, to help clinch a No. 2 playoff seed and 42-17 victory... added four tackles (three solo)...finished with one interception, one tackle for loss and two passes defensed...Divisional Round vs. New York Jets (1/17/10): Recorded a team-high eight solo tackles...added 1.0 sack and one tackle for loss.

2008 SEASON: Established a career high and a team-leading 125 tackles (103 solo)...added 1.0 sack, one interception, five passes defensed and one fumble recovery (returned for a franchise-record 86 yards and a touchdown)...started all 16 games and two postseason contests...vs. New York Jets (9/22): Finished with seven tackles (five solo)...snared one interception...vs. Atlanta (11/30): Returned a fumble 86 yards (franchise record) for his first-career touchdown...added 10 tackles (seven solo)...vs. Denver (12/28): Tallied a season-high-tying 11 tackles (10 solo) and one pass defensed in the AFC West clinching 52-21 victory... Wild Card Round vs. Indianapolis (1/3/09): Posted seven tackles (six solo), including one tackle for loss...added a gamehigh three passes defensed...Divisional Round at Pittsburgh (1/11/09): Registered a game-high 11 stops (nine solo), including 1.0 sack and one tackle for loss.

2007 SEASON: Played in 15 regular season games and three postseason contests as a rookie...had 48 tackles (37 solo), 1.0 sack (-5 yards), one interception and six passes defensed... vs. Chicago (9/9): Recorded four solo tackles, 1.0 sack and two QB hits in his NFL debut...vs. Houston (10/28): Secured his first-career interception...added four tackles (three solo)... added one QB hit and one pass defensed...Divisional Round at Indianapolis (1/13/08): Intercepted a QB Peyton Manning pass in the endzone.

COLLEGE: Two-time Mountain West Conference Defensive Player of Year and First-Team All-MWC honoree (2005-06). tabbed a First-Team (senior) and Second-Team (junior) All-America recipient...named to Utah's Football Leadership Committee (2004) and earned freshman All-America recognition (2003)...became the only MWC player to score a passing, rushing, interception return and fumble recovery touchdown in a season (2006) and career...competed in 48 games (45 starts) at Utah, totaling 277 tackles (165 solo), a conference-record 18 interceptions (three returned for touchdowns), a school-record nine forced fumbles, 22.5 tackles for loss and 10 sacks...posted 64 stops (40 solo), a MWC-record-tying seven interceptions (second in school history), one forced fumble, three fumble recoveries, 2.5 tackles for loss and 1.0 sack as a senior in 2006... named Walter Camp National Player of Week after registering three interceptions (two returned for touchdowns) and one rushing score vs. San Diego State...majored in special education at Utah.

PERSONAL: Weddle married his high school sweetheart, Chanel, in July 2005 and the couple has four children: Brooklyn, Silver, Gaige and Kamri...Chanel surprised Eric with the news that she was pregnant with Brooklyn on the day he was drafted...Chanel played soccer at Utah State...frequently plays basketball and golf and enjoys movie nights and bowling with his family...hit his first-ever hole-in-one in Jan. 2014 and has a single-digit handicap... distributed coats and warm weather gear to homeless men at the annual Helping Up Mission Coat Distribution in downtown Baltimore in 2017...joined teammates in serving as celebrity shoppers at

the Ravens' annual Holiday Helpers events at Target to shop for holiday gifts with Baltimore youth in need...helped promote PLAY 60, the NFL movement for an active generation, by participating in an assembly at Summit Park Elementary School...joined Ravens alumni and teammates during former Raven Lardarius Webb's annual turkey distribution event to serve a warm meal to families in need...prepped at Alta Loma (CA) HS, where he was a two-time Mt. Baldy League Offensive and Defensive MVP, three-time all-

league honoree, two-time All-California Interscholastic Federation recipient and Mt. Baldy Rookie of the Year...recorded 129 tackles, five interceptions, four forced fumbles, five fumble recoveries, 587 rushing yards, 965 passing yards and 27 overall touchdowns as a senior in 2002...also lettered in basketball and baseball...Weddle, whose grandmother is a two-time breast cancer survivor, supports awareness for the disease.

ERIC WEDDLE NFL STATISTICS



					REC	GULAR	SEASC	N							
			Tackle	es				Inte	erceptio	ns			Fur	nbles	
Year	Team	G/S	Total	Solo	Asst.	Sacks	Yards	Int.	Yards	Long	TD	PD	FF	FR	Yards
2007	San Diego Chargers	15/0	48	37	11	1.0	5.0	1	0	0	0	6	0	0	0
2008	San Diego Chargers	16/16	125	103	22	1.0	3.0	1	3	3	0	5	0	1	86
2009	San Diego Chargers	13/13	82	68	14	1.5	9.5	2	44	31t	1	7	0	0	0
2010	San Diego Chargers	16/16	95	79	16	0.5	4.0	2	64	41t	1	10	0	0	0
2011	San Diego Chargers	16/16	84	66	18	0.0	0.0	7	89	26	0	11	0	0	0
2012	San Diego Chargers	16/16	97	83	14	1.0	0.0	3	52	23t	1	8	2	2	0
2013	San Diego Chargers	16/16	103	78	25	1.0	6.0	2	21	21	0	9	1	2	27
2014	San Diego Chargers	16/16	104	82	22	0.0	0.0	1	17	17	0	8	2	0	0
2015	San Diego Chargers	13/13	75	52	23	0.5	4.0	0	0	0	0	6	0	1	0
2016	Baltimore Ravens	16/16	89	48	41	1.0	5.0	4	92	53	0	13	1	0	0
2017	Baltimore Ravens	16/16	63	49	14	1.0	7.0	6	85	45t	1	8	2	1	0
<u>2018</u>	Baltimore Ravens	16/16	68	54	14	1.0	9.0	0	0	0	0	3	0	0	0
Totals	;	185/170	1,033	799	234	9.5	52.5	29	467	53	4	94	8	7	113

					F	OSISE	ASON								
			Tackle	es				Inte	erceptio	ns			Fur	nbles	
Year	Team	G/S	Total	Solo	Asst.	Sacks	Yards	Int.	Yards	Long	TD	PD	FF	FR	Yards
2007	San Diego Chargers	3/0	12	7	5	0.0	0.0	1	0	0	0	1	0	0	0
2008	San Diego Chargers	2/2	18	15	3	1.0	4.0	0	0	0	0	3	0	0	0
2009	San Diego Chargers	1/1	8	8	0	1.0	7.0	0	0	0	0	0	0	0	0
2013	San Diego Chargers	2/2	10	6	4	0.0	0.0	0	0	0	0	1	0	0	0
2018	Baltimore Ravens	1/1	7	7	0	0.0	0.0	0	0	0	0	0	0	0	0
Totals		9/6	55	43	12	2.0	11.0	1	0	0	0	5	0	0	0

Regular Season Single Game Highs:

Total Tackles – 16, at Cincinnati (12/26/10)

Sacks – 1.0, eight times, last at Cleveland (10/7/18)

Interceptions – 2, at Kansas City (10/31/11)

Passes Defensed – 3, vs. Denver (12/6/15)

Special Teams Tackles: (38): 2007 (6); 2008 (2); 2010 (1); 2011 (4); 2013 (12); 2014 (10); 2015 (3)

Additional Career Statistics: Returned a punt for 18 yards vs. Pit. (11/4/18); Has 2 fumble recoveries in 2012 (10/15/12 vs. Den. and 10/28/12 at Cle.)

ERIC WEDDLE GAME-BY-GAME



2018 Balti	more	Rav	en:	s											
Game	W/L	P/S	Т	S	Α	Sk	Yds	Int	Yds	Lg	TD	PD	FF	FR	Yds
Buf 9/9	W	1/1	0	0	0	0.0	0.0	0	0	0	0	0	0	0	0
at Cin 9/13	L	1/1	7	6	1	0.0	0.0	0	0	0	0	1	0	0	0
Den 9/23	W	1/1	5	4	1	0.0	0.0	0	0	0	0	0	0	0	0
at Pit 9/30	W	1/1	4	4	0	0.0	0.0	0	0	0	0	0	0	0	0
at Cle 10/7	L	1/1	8	7	1	1.0	9.0	0	0	0	0	0	0	0	0
at Ten 10/14	W	1/1	4	2	2	0.0	0.0	0	0	0	0	0	0	0	0
NO 10/21	L	1/1	7	5	2	0.0	0.0	0	0	0	0	0	0	0	0
at Car 10/28	L	1/1	6	5	1	0.0	0.0	0	0	0	0	0	0	0	0
Pit 11/4	L	1/1	7	6	1	0.0	0.0	0	0	0	0	0	0	0	0
Cin 11/18	W	1/1	1	1	0	0.0	0.0	0	0	0	0	0	0	0	0
Oak 11/25	W	1/1	3	3	0	0.0	0.0	0	0	0	0	0	0	0	0
at Atl 12/2	W	1/1	2	2	0	0.0	0.0	0	0	0	0	1	0	0	0
at KC 12/9	L	1/1	6	5	1	0.0	0.0	0	0	0	0	1	0	0	0
TB 12/16	W	1/1	5	2	3	0.0	0.0	0	0	0	0	0	0	0	0
at LAC 12/22	W	1/1	2	2	0	0.0	0.0	0	0	0	0	0	0	0	0
Cle 12/30	W	1/1	1_	0	1_	0.0	0.0	0	0	0	0	0	0	0	0
Totals	10-6	16/16	68	54	14	1.0	9.0	0	0	0	0	3	0	0	0

2018 Post	seas	on													
Game	W/L	P/S	Т	S	Α	Sk	Yds	Int	Yds	Lg	TD	PD	FF	FR	Yds
LAC 1/6/19	* L	1/1	7	7	0	0.0	0.0	0	0	Õ	0	0	0	0	0
Totals	0-1	1/1	7	7	0	0.0	0.0	0	0	0	0	0	0	0	0
* Denotes AF	C Wild	d Card	Rou	ınd											

2017 Baltir	nore	Rav	/en	s											
Game	W/L	P/S	Т	S	Α	Sk	Yds	Int	Yds	Lg	TD	PD	FF	FR	Yds
at Cin 9/10	W	1/1	2	1	1	0.0	0.0	0	0	0	0	0	0	0	0
Cle 9/17	W	1/1	4	4	0	0.0	0.0	1	2	2	0	1	0	0	0
at Jax 9/24	L	1/1	4	4	0	0.0	0.0	0	0	0	0	0	0	0	0
Pit 10/1	L	1/1	8	4	4	0.0	0.0	1	0	0	0	2	0	0	0
at Oak 10/8	W	1/1	7	4	3	0.0	0.0	0	0	0	0	1	0	0	0
Chi 10/15	L	1/1	5	5	0	0.0	0.0	0	0	0	0	0	1	0	0
at Min 10/22	L	1/1	3	2	1	0.0	0.0	0	0	0	0	0	0	0	0
Mia 10/26	W	1/1	3	3	0	0.0	0.0	0	0	0	0	0	0	0	0
at Ten 11/5	L	1/1	4	4	0	0.0	0.0	1	22	0	0	1	0	0	0
at GB 11/19	W	1/1	4	4	0	0.0	0.0	1	3	0	0	1	0	0	0
Hou 11/27	W	1/1	5	5	0	0.0	0.0	0	0	0	0	0	0	0	0
Det 12/3	W	1/1	3	2	1	1.0	7.0	1	45	45t	1	1	1	0	0
at Pit 12/10	L	1/1	6	3	3	0.0	0.0	0	0	0	0	0	0	0	0
at Cle 12/17	W	1/1	2	1	1	0.0	0.0	1	13	13	0	1	0	0	0
Ind 12/23	W	1/1	2	2	0	0.0	0.0	0	0	0	0	0	0	0	0
Cin 12/31	L	1/1	1	1	0	0.0	0.0	0	0	0	0	0	0	1	0
Totals	9-7	16/16	63	49	14	1.0	7.0	6	85	45t	1	8	2	1	0

ERIC WEDDLE GAME-BY-GAME CONT.



Cone Ravens Game W/L P/S T S A Sk Yds Int Yds Lg TD PD FF FR Yds Buf 9/11 W 1/1 4 3 1 0.0 0.0 0 0 0 1 0 0 0 at Cle 9/18 W 1/1 4 4 0 0.0 0.0 0 0 0 1 0 0 0 0 1 0 </th <th>2015 San Diego Chargers Game W/L P/S T S A Sk Yds Int Yds Lg TD PD FF FR Yds Det 9/13 W 1/1 7 7 0 0.0 0.0 0 0 2 0 0 0 at Cin 9/20 L 1/1 8 6 2 0.0 0.0 0</th>	2015 San Diego Chargers Game W/L P/S T S A Sk Yds Int Yds Lg TD PD FF FR Yds Det 9/13 W 1/1 7 7 0 0.0 0.0 0 0 2 0 0 0 at Cin 9/20 L 1/1 8 6 2 0.0 0.0 0
2014 San Diego Chargers Game W/L P/S T S A Sk Yds Int Yds Lg TD PD FF FR Yds at Ani 9/8 L 1/1 4 3 1 0.0 0.0 0	2013 San Diego Chargers Game W/L P/S T S A Sk Yds Int Yds Lg TD PD FF FR Yds Hou 9/9 L 1/1 9 7 2 0.0 0.0 0 0 0 1 0 0 0 at Phi 9/15 W 1/1 3 3 0 0.0 0 0 0 1 0 0 0 at Ten 9/22 L 1/1 9 6 3 0.0 0.0 0 0 0 1 0
2012 San Diego Chargers Game W/L P/S T S A Sk Yds Int Yds Lg TD PD FF FR Yds at Oak 9/10 W 1/1 7 7 7 0 0.0 0.0 0.0 0 0 0 0 0 0 0 0 0 0	2013 Postseason Game
2010 San Diego Chargers Game	at Jax 12/5

ERIC WEDDLE GAME-BY-GAME CONT.



2008 San I Game Car 9/7 at Den 9/14 NYJ 9/22 at Oak 9/28 at Mia 10/5 NE 10/12 at Buf 10/19 at NO 10/26 KC 11/9 at Pit 11/16 Ind 11/23 Atl 11/30 Oak 12/4	WL	P/S 1/1 1/1 1/1 1/1 1/1 1/1 1/1 1/1 1/1 1	T 11 4 7 7 10 10 9 4 4 11 10 10 3	S 7 3 5 7 8 10 7 4 4 7 8 7 3	A 4 1 2 0 2 0 2 0 0 4 2 3 0 0	Sk 0.0 0.0 0.0 0.0 0.0 0.0 0.0 0.0 0.0 0.	Yds 0.0 0.0 0.0 0.0 0.0 0.0 0.0 0.0 0.0 0.	Int 0 0 1 0 0 0 0 0 0 0 0 0 0 0 0 0 0 0 0	Yds 0 0 0 0 0 0 0 0 0 0 0 0 0 0 0 0 0 0 0	Lg 0030000000000000000000000000000000000	TD 0 0 0 0 0 0 0 0 0 0 0 0 0 0 0 0 0 0 0	PD 1 0 1 0 0 0 0 0 0 0 0 0 0 0 0 0 0 0 0	0 0 0 0 0 1 0 0 0 0 0	0 0 0 0 0 0 0 0 0 0	Yds 0 0 0 0 0 0 0 0 0 0 0 0 0 0 0 0 0 0 0
at KC 12/14 at TB 12/21 at Den 12/28	W W W	1/1 1/1 1/1	5 9 11	5 8 10	0 1 1	0.0 0.0 0.0	0.0 0.0 0.0	0 0 0	0 0 0	0 0 0	0 0 0	0 1 1	0	0 0 0	0
Totals	8-8	16/16		103	22	1.0	3.0	1	3	3	Ŏ	5	Ö	1	86
2008 Posts Game Ind 1/3/09 * at Pit 1/11/19 Totals	W/L W		T 7 11	S 6 9	A 1 2 3	Sk 0.0 1.0	Yds 0.0 4.0	Int 0 0	Yds 0 0	Lg 0 0	TD 0 0 0	PD 3 0	FF 0 0	FR 0 0	Yds 0 0 0
* Denotes Af	C W	ildcar	d Ro	ound,	^ de	enote	s AFC	Divis	sional I	Roun	d				

2007 San I	Dieg	o Ch	arg	ers											
Game	W/L	P/S	T	S	Α	Sk	Yds	Int	Yds	Lg	TD	PD	FF	FR	Yds
Chi 9/9	W	1/1	4	4	0	1.0	5.0	0	0	0	0	0	0	0	0
at NE 9/16	L	1/1	5	3	2	0.0	0.0	0	0	0	0	0	0	0	0
at GB 9/23	L	1/1	2	1	1	0.0	0.0	0	0	0	0	0	0	0	0
KC 9/30	L	1/1	2	2	0	0.0	0.0	0	0	0	0	0	0	0	0
at Den 10/7	W	1/1	3	1	2	0.0	0.0	0	0	0	0	1	0	0	0
Oak 10/14	W	1/1	5	5	0	0.0	0.0	0	0	0	0	0	0	0	0
Hou 10/28	W	1/1	4	3	1	0.0	0.0	1	0	0	0	1	0	0	0
at Min 11/4	L	1/1	1	1	0	0.0	0.0	0	0	0	0	0	0	0	0
Ind 11/11	W	1/1	4	3	1	0.0	0.0	0	0	0	0	1	0	0	0
at Jax 11/18	L					li	nactiv	е							
Bal 11/25	W	1/1	2	2	0	0.0	0.0	0	0	0	0	1	0	0	0
at KC 12/2	W	1/1	4	3	1	0.0	0.0	0	0	0	0	0	0	0	0
at Ten 12/9	W	1/1	4	3	1	0.0	0.0	0	0	0	0	0	0	0	0
Det 12/16	W	1/1	1	1	0	0.0	0.0	0	0	0	0	1	0	0	0
Den 12/24	W	1/1	1	0	1	0.0	0.0	0	0	0	0	1	0	0	0
at Oak 12/30		1/1	6	5	1	0.0	0.0	0	0	0	0	0	0	0	0
Totals	11-5	15/15	48	37	11	1.0	5.0	1	0	0	0	6	0	0	0

2007 Postseason Game W/L P/S T S A Sk Yds Int Yds Lg TD PD FF FR Yds Ten 1/6/08 * W 1/0 0



TRANSACTIONS: Signed with Rams as a free agent (3/9/17)... signed contract extension with Bengals (9/23/15)...signed contract extension with Bengals (8/31/11)...signed contract extension with Bengals (7/27/08)...signed with Bengals (7/29/06)...selected by Cincinnati in the second round of 2006 NFL Draft (55th overall)... and named to the PFWA All-NFL Team in 2017.

PRO: 14th-year pro has competed in 199 regular season games with 195 starts and started all 10 postseason contests...four-time NFL Pro Bowler (2013, 2016, 2017, 2018)...named to the Associated Press All-Pro team in 2015...recorded three seasons with allowing only 1.0 sack or less (2007, 2014, 2016)...registered nine seasons (2006-2007, 2009, 2011-2015, 2018) in which his pass blocking has produced a 1,000 yard receiver...registered six seasons in which he blocked for three different 1,000-yard rushers (R.Johnson: 2006, C.Benson: 2009-2011, B.Green-Ellis: 2012, T. Gurley: 2017-18)...has recorded wins against all NFL teams with the exception of the Cincinnati Bengals, where he spent the first 11 years of his pro career...named the Rams 2018 Walter Payton Man of the Year for his commitment to contributing off the field.

2018 SEASON: Played in all 16 games...was part of an offensive line that was named the Built Ford Tough Offensive Line of the Year...helped protect QB Jared Goff to throw for 4,688 yards and 32 touchdowns...at Oakland (9/10): Played all 63 offensive snaps...helped open up rushing lanes for RB Todd Gurley II to rush for 108 yards...vs. Arizona (9/16): Played in all 72 offensive snaps...protected QB Jard Goff to complete 24 passes for 354 yards...vs. Chargers (9/23): Appeared in 74 offensive snaps... helped the offense gain over 500 total yards...vs. Minnesota (9/27): Started at left tackle for all 55 offensive snaps...contributed to an offensive line that helped gain 556 total offensive yards... at Seattle (10/7): Played in all 66 offensive snaps...helped protect QB Jared Goff to throw for 321 yards...at Denver (10/14): Helped the offense gain 444 total yards...at San Francisco (10/21): Helped RB Todd Gurley II total three touchdowns and reach his 10th-consecutive game with a touchdown...vs. Green Bay (10/28): Appeared in all 78 offensive plays...guided the offense to gain 416 total yards...at New Orleans (11/4): Provided enough time for QB Jared Goff to throw for 391 yards... vs. Seattle (11/11): Appeared in all 65 offensive plays...helped guide the offense to gain 456 total yards and four touchdowns... vs. Kansas City (11/19): Appeared in all 80 offensive plays... helped protect QB Jared Goff to throw for over 400 yards...at Detroit (12/2): Appeared in all 69 offensive plays...protected RB Todd Gurley II to rush for two touchdowns...at Arizona (12/23): Appeared in 60 offensive plays...helped protect QB Jared Goff to rush for one touchdown...vs. San Francisco (12/30): Appeared in 26 offensive plays before exiting the game due to an injury in the second quarter...Divisional Round vs. Dallas (1/12/19): Appeared in all 79 offensive plays...helped pave the way for the Rams to rush for 273 yards, a postseason franchise record... Championship Round at New Orleans (1/20/19): Appeared in all 69 offensive plays...protected QB Jared Goff to complete 25 passes...Super Bowl LIII (2/3/19): Appeared in all 65 offensive plays.

2017 SEASON: Key part of the offensive line that helped the offense post 51 touchdowns...all five offensive linemen started 16 games, including the postseason...named Pro Bowl alternate...at



San Francisco (9/21): Played all 67 offensive snaps, and paved the way for RB Todd Gurley who scored three total touchdowns... at Dallas (10/1): Played all 69 offensive snaps...helped give QB Jared Goff time in the pocket to throw for 255 yards and two touchdowns...at New York Giants (11/5): Goff had zero hits or sacks and threw for 311 yards and four touchdowns...at Seattle (12/17): Was a part of an offensive line unit that allowed RB Todd Gurley II to amass 180 yards from scrimmage and four touchdowns...at Tennessee (12/24): Helped pave the way for RB Todd Gurley who tallied 118 yards rushing and 158 receiving yards...Wild Card vs. Atlanta (1/6/18): Started at left tackle... helped pave the way for RB Todd Gurley II who notched 101 yards rushing on 14 carries.

2016 SEASON: Started all 16 regular season games at left tackle... earned a Pro Bowl nod for the second-consecutive season, third time in his career...at New York Jets (9/11): Contributed to an offensive line unit that helped QB Andy Dalton throw for 366 yards...at Pittsburgh (9/18): Blocked the blindside of QB Andy Dalton to produce 366 yards through the air...vs. Denver (9/25): Blocked for a rushing attack that totaled 143 net yards...vs. Miami (9/29): Helped the offense control possession for 38:02.

2015 SEASON: Started at left tackle in all 16 regular season games, including one playoff start in an AFC Wild Card match-up versus Pittsburgh...received Pro Bowl honors for the second time in his career...named to the All-Pro team by the Associated Press...vs. San Diego (9/20): Recorded second-straight game without allowing a sack...paved the way for an offensive unit to produced a 175-yard rushing output...vs. Kansas City (10/4): Contributed to an offensive line that allowed no sacks...helped guide Bengals to their first game in franchise history with more than 300 net passing yards (321) and four rushing touchdowns... vs. Seattle (10/11): Helped lead the rally from a 24-7 fourth-quarter deficit as Bengals became first team since Week 15 of the 2010 season to win after trailing by 17 or more in the final period.

2014 SEASON: Started 16 games at left tackle, including an AFC Wild Card playoff contest at Indianapolis...named first-team All-Pro by Peter King's *Monday Morning QB* and second-team All-Pro by *The Associated Press*...part of the protection that allowed no sacks in the first three games of the season, for first time in franchise history...helped lead a pass protection unit that helped the Bengals rank third in NFL in fewest sacks allowed (23) and least sack yardage allowed (130)...supported a rushing attack that ranked sixth in the league with 134.2 yards per game... **vs. Baltimore (10/26):** Helped power the way for three 1-yard touchdown runs in goal line situations, including the game-winning touchdown by QB Andy Dalton on fourth-and-1 play late in fourth quarter...**at Cleveland (12/14):** Contributed to an offense that

powered 244 rushing yards, the highest rushing yardage total for the Bengals since Nov. 28, 2004 vs. Cleveland (253 yards)...vs. **Denver (12/22):** Paved the way for the offense to produce 207 rushing yards in a playoff-clinching win.

2013 SEASON: Started all 14 regular season games he appeared in, starting at left tackle and left guard positions, including the Wild Card playoff match-up against San Diego...vs. New York Jets (10/27): Contributed to pass protection that allowed only one sack, as QB Andy Dalton threw a career-best five touchdown passes...vs. San Diego (1/5/14): Aided a 439-yard offensive output in the AFC Wild Card playoffs.

2012 SEASON: Selected to the Pro Bowl for the first time in his career...helped RB BenJarvus Green-Ellis post an NFL-leading 14 conversions on third-and-1 rushing plays, with only one failure to convert...part of the run-blocking effort for Green-Ellis to gain at least 100 yards four times in a five-game stretch, only second instance of a Bengals back getting four 100-yarders in five games.

2011 SEASON: Started at left tackle in every regular season game, and the AFC Wild Card playoff contest at Houston.

2010 SEASON: Started all 16 games at the left tackle position... helped Cincinnati's offense rank second in the AFC and sixth in the NFL in fewest sacks allowed per passing attempt (one every 22.07 passing attempts).

2009 SEASON: Voted by teammates as a team captain...guided team to a single-season record of eight games with a 100-yard rusher, including an individual club mark of six by RB Cedric Benson...at Baltimore (10/11): Assisted RB Cedric Benson (27-for-120) to become first player in 40 games to rush for 100 yards against Baltimore...vs. Chicago (10/25): Paved the way for RB Cedric Benson's career-high 189 rushing yard output, while also aiding a sack-free performance up front...vs. New York Jets (1/9/10): Guided RB Cedric Benson to a Bengals postseason-

Whitworth's Career Games/Starts:

Year	Teams	GP/GS
2018	Los Angeles Rams	16/16
	Postseason	3/3
2017	Los Angeles Rams	15/15
	Postseason	1/1
2016	Cincinnati Bengals	16/16
2015	Cincinnati Bengals	16/16
	Postseason	1/1
2014	Cincinnati Bengals	16/16
	Postseason	1/1
2013	Cincinnati Bengals	14/14
	Postseason	1/1

record 169 rushing yards in an AFC Wild Card playoff game.

2008 SEASON: Started the first 10 games at left guard, but suffered a season-ending ankle injury in Week 11 vs. Philadelphia. **2007 SEASON:** Started all 16 games of the regular season at

2007 SEASON: Started all 16 games of the regular season at both left tackle and left guard...played on 1,041-of-1,047 offensive team snaps (99.4 percent) as Bengals set club record for fewest sacks allowed (17).

2006 SEASON: Veterans' injuries opened the door for the rookie to make 12 starts among his 16 games played...made 10-of-12 starts at left tackle...**vs. Cleveland (9/17):** Earned first professional start in his second career game, opening at left guard.

COLLEGE: A pillar of the LSU offensive line from 2002-05, Whitworth never missed a game or a practice due to injury... closed career with the second-most starts (52) in NCAA Division I...played primarily left tackle and was credited with no sacks allowed as a senior, and only one as a junior...earned All-SEC First-Team honors as both a junior and senior, including a consensus nod as a senior...started every game as a sophomore in 2003 as LSU won the BCS national championship with a 13-1 mark...spent five years at LSU, including 2001 redshirt.

PERSONAL: Hometown is West Monroe, La...led West Monroe High School to three Class 5A state football titles, as a freshman, sophomore and senior...graduated from LSU in December 2005 with degree in general studies...former junior tennis champion in Louisiana, and is also an excellent golfer...a Bengals leader in community service, working through his BigWhit 77 Foundation... hosts a fund-raising golf tournament in Louisiana, and enjoys serving as a motivational speaker to youth groups, and is known for having personally reached out to families in need... married to his wife Melissa, with four children (twins Sarah and Drew, Michael, and Katherine).

2012	Cincinnati Bengals	16/16
	Postseason	1/1
2011	Cincinnati Bengals	16/16
	Postseason	1/1
2010	Cincinnati Bengals	16/16
2009	Cincinnati Bengals	16/16
	Postseason	1/1
2008	Cincinnati Bengals	10/10
2007	Cincinnati Bengals	16/16
2006	Cincinnati Bengals	16/12
Totals		199/195
	Postseason	10/10



TRANSACTIONS: Acquired via waivers by the Los Angeles Rams (10/8/18)...released by the Baltimore Ravens (10/6/18)...signed with the Ravens as a rookie free agent (5/4/18).

PRO: Made Rams debut (12/30/18)...was with the Baltimore Ravens through Weeks 1-5...appeared in three games between Weeks 2-4 for Baltimore.

2018 SEASON: Played in three games (Weeks 2-4) with the Ravens...did not record any statistics...made Rams debut in the final game of the regular season...vs. San Francisco (12/30): Made first appearance as a Ram...played in four defensive plays and 16 special teams plays.

COLLEGE: Played two seasons at UAB...saw action in 25 games with 18 starts...totaled 75 tackles with 26 passes defensed and six interceptions...as a senior, named First-Team All-America by Pro

Football Focus...earned First-Team All-Conference USA in 2017... in 2017, recorded 50 tackles (38 solo) and five interceptions returned for 80 yards...led the C-USA in passes defensed with 20 and was ranked fifth in the NCAA among the Football Bowl Subdivision...had a 41-yard pick-six at Southern Mississippi... recorded first fumble recovery at North Texas...had career-highs against Coastal Carolina in tackles (eight) and tackles for loss (three)...in 2016, the football program at UAB was reinstated, but no games were played...the football program was disbanded prior to the 2015 season...started in five games in 2014 during his first year with the Blazers...started career as a walk-on...studied communications and nutrition.

PERSONAL: Attended Creekside High School in Jacksonville, Fla...played basketball and track.

DARIOUS WILLIAMS NFL STATISTICS



	REGULAR SEASON														
	Tackles Interceptions Fumbles														
Year	Team	G/S	Total	Solo	Asst.	Sacks	Yards	Int.	Yards	Long	TD	PD	FF	FR	Yards
2018	Baltimore Ravens	3/0	0	0	0	0.0	0.0	0	0	0	0	0	0	0	0
2018	Los Angeles Rams	1/0	0	0	0	0.0	0.0	0	0	0	0	0	0	0	0
Totals	•	4/0	0	0	0	0.0	0.0	0	0	0	0	0	0	0	0
	POSTSEASON														
			Tackle	es				Inte	erceptio	ns			Fur	nbles	
Year	Team	G/S	Total	Solo	Asst.	Sacks	Yards	Int.	Yards	Long	TD	PD	FF	FR	Yards
<u>2018</u>	Los Angeles Rams	0/0	0	0	0	0.0	0.0	0	0	0	0	0	0	0	0
Totals	-	0/0	0	0	0	0.0	0.0	0	0	0	0	0	0	0	0

DARIOUS WILLIAMS GAME-BY-GAME



2018 Los Game at Den10/14 at SF 10/21 GB 10/28 at NO 11/4 Sea 11/11 KC 11/19 at Det 12/2 at Chi 12/9 Phi 12/16 at Ari 12/23	W / L	les i P/S		S S	A	 	nactive nactive nactive nactive nactive nactive nactive nactive nactive		Yds	Lg	TD	PD	FF	FR	Yds
SF 12/30	<u>W</u>	1/0	0_	0_	0_	0.0	0.0	0	0	0	0_	0	0	0	0
Totals	8-3	1/0	0	0	0	0.0	0.0	0	0	0	0	0	0	0	0
2018 Post	seas	on													
Game		P/S	Т	S	Α	Sk	Yds	Int	Yds	Lg	TD	PD	FF	FR	Yds
Dal 1/12/19 *	W	0/0				li li	nactiv	е		•					
at NO 1/20/19		0/0					nactiv	-							
NE 2/3/2019		0/0					<u>nactiv</u>								
Totals	2-1	0/0	0	0	0		0.0	0	0	0	0	0 🤈	Û	0	0
* Denotes NF				off G	ame,	^ De	notes	NFC	Cham	pions	ship P	layoff	Gar	ne,	
! Denotes Su	per Bo	WI LIII													



TRANSACTIONS: Signed by Los Angeles (4/11/19)...released from Jets practice squad (9/4/18)...signed to Jets practice squad (9/3/18)...waived by the Jets (9/2/18) originally signed by the New York Jets as an undrafted free agent (8/26/18).

PRO: Signed with the New York Jets as a rookie during training camp in 2018...competed for the Alliance American Football (AAF) Arizona Hotshots in spring of 2019...with the Hotshots, completed 130-of-206 passing attempts for 1,617 yards, 14 touchdowns, seven interceptions and a 95.9 quarterback rating.

2018 SEASON: Spent time on the New York Jets roster during training camp and the 2018 preseason.

COLLEGE: Started at quarterback for four seasons at Wake Forest...completed 761-of-1,275 passes (59.7 percent) for 8,794 yards and 59 touchdowns...added 19 touchdowns on the ground... as a senior, completed 239-of-374 passes for a career-high 3,192 yards...led the ACC with 29 touchdowns and an 8.5 yards/attempt average...posted 683 rushing yards and 10 touchdowns on the ground...ranked in the top-25 among FBS quarterbacks in passing touchdowns, passing yards, yards per passing attempt and rushing

touchdowns...led his team to an 8-5 record and was named the MVP with four touchdowns in Belk Bowl win over Texas A&M... named Second-Team All-ACC...in his junior season, completed 166-of-299 passes for 1,774 yards and nine touchdowns and added 521 rushing yards and six more touchdowns on the ground...led his team to a Military Bowl victory over Temple after a 7-5 season...as a sophomore, passed for 1,791 yards, completing 142-of-233 at- tempts for nine touchdowns...added 73 yards and three touchdowns on the ground...as a true freshman, started all 12 games...completed 214-of-367 passes for 2,037 yards and 12 touchdowns.

PERSONAL: A 2014 graduate of Bishop Kenny High School in Jacksonville, Fla...honorable mention selection to the Parade All-America team...named the Florida Times-Union's Offensive Player of the Year in 2013...received Spirit of Wayne Calloway Award from the Wake Forest University School of Business, which honors an individual who exemplifies the best that the school has to offer the business world and society...worked in finance on Wall Street before joining the Jets for the 2018 offseason...son of Robert Wolford...last name is pronounced "WOHL-ferd".



TRANSACTIONS: Signed by the Rams as a free agent (3/9/17)... selected by the Buffalo Bills in the second round (41st overall) of the 2013 NFL Draft (4/26/13).

PRO: Seventh-year wide receiver enters his third season with the Rams, after signing as a free agent prior to the 2017 season... hauled in the third-longest reception in franchise history, a 94-yard touchdown reception from QB Jared Goff vs. Houston (11/12/17)...has played in 85 regular season games with 75 starts in addition to four postseason starts...posted his first 1,000-plus yard season in the NFL in 2018.

2018 SEASON: Started all 16 regular season games at wide receiver...finished with a career-high in receiving yards (1,219), receptions (86) and touchdowns (six)...averaged 14.2 yards per reception...proved versatility by totaling 157 rushing yards on 19 carries and one rushing touchdown...at Oakland (9/10): Started at wide receiver...hauled in three receptions for 39 yards with a long 19-yard reception...vs. Arizona (9/16): Started at wide receiver... notched six receptions for 81 yards with a long 21-yard reception... vs. Chargers (9/23): Played in 74 offensive plays...led the team in receptions (10), receiving yards (104) and touchdowns (two)... marked his first 100-plus yard game of the season, sixth career... also his third career multi-touchdown game...tied two careerbests with 10 receptions and two touchdowns...added 13 rushing yards...vs. Minnesota (9/27): Caught all five targets for 101 yards and one touchdown...had his longest reception of the season (36 yards)...at Seattle (10/7): Recorded five receptions for a teamleading 92 yards...tallied a career-long 56-yard rush...rushed twice for 53 yards...at Denver (10/14): Led the team in receptions (seven) and receiving yards (109)...rushed the ball once for 12 yards...at San Francisco (10/21): Recorded his 300th career reception...led the team in receptions (five) and receiving yards (78) with a long of 32 yards...recorded one rushing attempt for six yards...vs. Green Bay (10/28): Caught five passes for 70 yards... vs. New Orleans (11/4): Had five receptions for 71 yards with a long of 19 yards...rushed the ball twice for four yards...vs. Seattle (11/11): Tallied four receptions for 89 yards...set a single-season career high in reception yards (832)...rushed the ball three times for 17 yards...vs. Kansas City (11/19): Caught four passes for 72 yards and one touchdown...at Detroit (12/2): Led the team in receptions (five) and reception yards (67)...had an eight-yard touchdown reception...rushed the ball twice for 11 yards...played one snap on special teams...at Chicago (12/9): Léd the team in receptions (seven) and receiving yards (61)...eclipsed 1,000 total receiving yards, a new career best...vs. Philadelphia (12/16): Tallied seven receptions for 74 yards...rushed the ball once for 19 yards...recorded one offensive tackle...at Arizona (12/23): Led the team in receptions (six) and reception yards (89) with a long of 39 yards, which was a touchdown...rushed the ball twice for 15 yards and one touchdown...marked his first rushing touchdown of his career...vs. San Francisco (12/30): Had two receptions for 24 yards...rushed the ball once for one yard...Divisional Round vs. Dallas (1/12/19): Led the team in receptions (six) and reception yards (69)...rushed the ball once for nine yards...Championship Round at New Orleans (1/20/19): Tallied six receptions for 33 yards...Super Bowl LIII (2/3/19): Totaled five receptions for 70 yards...rushed the ball once for five yards.

2017 SEASON: Finished the regular season with a career-high in receiving yards (781) on 56 catches...tallied five touchdowns... at San Francisco (9/21): Started at wide receiver...hauled in six receptions for 108 yards with a long 31-yard reception...marked his fourth 100-plus yard receiving game of his career...at New York Giants (11/5): Started at wide receiver...hauled in two touchdowns on 70 yards receiving...notched his first multi-touchdown game of his career...converted a third-and-33 with a 52-yard reception for a TD, only the third, third-and-30+ conversion since 1991...vs. Houston (11/12): Started at wide receiver...had a career day with eight receptions for 171 yards and two touchdowns... hauled in the third-longest reception in franchise history, a 94-yard touchdown reception from QB Jared Goff...at Seattle (12/17): Started at wide receiver...hauled in a 1-yard touchdown pass...Wild Card vs. Atlanta (1/6/18): Started at wide receiver... registered his third 100-plus receiving yard game this season and sixth game of his career... led the team in receptions (nine) and receiving yards (142)...his 142 receiving yards are the fourth-highest output in a single postseason game in Rams history.

2016 SEASON: Played in 13 games, started 10...led the Bills with 613 receiving yards...finished second on the team with 51 receptions...**at New England (10/2):** Hauled in seven receptions for 89 yards...**vs. San Francisco (10/16):** Caught five passes for 44 yards and a touchdown...**at Seattle (11/7):** Notched a careerhigh 10 receptions for 162 yards.

2015 SEASON: Played in 14 games, started nine...ended the year with 47 receptions for 552 yards and three touchdowns...**vs. New England (10/4):** Hauled in three passes for 60 yards and one touchdown...**at Jacksonville (10/25):** Tied a then career-high with nine receptions...added one touchdown on 84 yards receiving.

2014 SEASON: Started 15-of-16 games...finished the season with 65 receptions for 699 yards and five touchdowns...vs. New England (10/12): Led the Bills with seven receptions for 78 yards and one touchdown...vs. New York Jets (10/26): Set previous career highs with nine catches for 118 yards...also added one touchdown reception.

2013 SEASON: Started 13-of-14 games played...became the first Buffalo rookie receiver with 40 receptions since 2004...led the team in receiving yards three times...vs. New England (9/8): Caught his first career touchdown on an 18-yard reception from QB E.J. Manuel...vs. Baltimore (9/29): Led the Bills with 80 receiving yards...at Jacksonville (12/15): Set career highs with five receptions for 82 yards...all five of his receptions resulted in first downs...notched his third touchdown reception of the season.

COLLEGE: Started 38-of-38 games in his three-year career at USC...finished his career as the Trojans' all-time leader in receptions (252)...currently ranks eighth in program history with 2,930 receiving yards and second in receiving touchdowns (32)...also set the Trojans all-time record for most receptions in a game with 17 (9/3/11) vs. Minnesota...ended his time at USC with 200 total points scored...as a sophomore, led the Pac-10's with 9.3 receptions per game...in 2010, was named the Pac-10's Offensive Freshman of the Year...became the first true freshman wide receiver to start the season opener at wide receiver in the post-World War II era.

PERSONAL: A member of the 2009 USA Today All-USA First Team as a senior at Serra High School in Gardena, Calif., after tallying 15 touchdowns and more than 1,100 receiving yards in addition to eight interceptions on defense while helping the school to a 15-0 record and the California Division III championship...as a junior added 19 receiving touchdowns and seven interceptions on defense...also ran track at Serra, where he won the CIF Division IV 200 and 400-meter races and was a member of the winning 1,600-meter relay team...graduated with a bachelor's degree in policy, planning and development.

ROBERT WOODS NFL STATISTICS



REGULAR SEASON														
Receiving Rushing														
Year	Team	G/S	No.	Yards	Avg.	Long	TD	Att.	Yards	Avg.	Long	TD		
2013	Buffalo Bills	14/14	40	587	14.7	57	3	2	16	8.0	13	0		
2014	Buffalo Bills	16/15	65	699	10.8	37	5	0	0	0.0	0	0		
2015	Buffalo Bills	14/9	47	552	11.7	37	3	1	0	0.0	0	0		
2016	Buffalo Bills	13/10	51	613	12.0	34	1	1	6	6.0	0	0		
2017	Los Angeles Rams	12/11	56	781	13.9	94t	5	2	12	6.0	8	0		
2018	Los Angeles Rams	16/16	86	1,219	14.2	39t	6	19	157	8.3	56	1		
Totals	<u> </u>	85/75	345	4.451	12.9	94t	23	25	191	7.6	56	1		

					POS	TSEASOI	V					
						Rushi	ing					
Year	Team	G/S	No.	Yards	Avg.	Long	TD	Att.	Yards	Avg.	Long	TD
2017	Los Angeles Rams	1/1	9	142	15.8	38	0	0	0	0.0	0	0
2018	Los Angeles Rams	3/3	17	172	10.1	18	0	4	11	2.8	9	0
Totals	•	4/4	26	314	12 1	38	0	4	11	2.8	9	0

Regular Season Single Game Highs:

Receptions – 10 (twice), last vs. Los Angeles Chargers (9/23/18)

Reception Yards – 162, at Seattle (11/7/16)
Touchdowns – 2 (four times), last at Arizona Cardinals (12/23/18)

Longest Reception – 94t, vs. Houston (11/12/17)

Postseason Single Game Highs:

Receptions – 9, vs. Atlanta (1/6/18, NFC Wild Card)

Reception Yards – 142, vs. Atlanta (1/6/18, NFC Wild Card) Longest Reception – 38, vs. Atlanta (1/6/18, NFC Wild Card)

ROBERT WOODS GAME-BY-GAME

2017 Postseason



2018 Los Angeles Rams													
	•			eiving					Rushi	ng			
Game	W/L	P/S		Yards		Long	TD	Att.	Yards	Āvg.	Long	TD	
at Oak 9/10	W	1/1	3	37	12.3	20	0	1	6	6.0	6	0	
Ari 9/16	W	1/1	6	81	13.5	21	0	0	0	0.0	0	0	
LAC 9/23	W	1/1	10	104	10.4	22	2	3	13	4.3	8	0	
Min 9/27	W	1/1	5	101	20.2	36	1	0	0	0.0	0	0	
at Sea 10/7	W	1/1	5	92	18.4	31	0	2	53	26.5	56	0	
at Den 10/14	W	1/1	7	109	15.6	28	0	1	12	12.0	12	0	
at SF 10/21	W	1/1	5	78	15.6	32	0	1	6	6.0	6	0	
GB 10/28	W	1/1	5	70	14.0	19	0	0	0	0.0	0	0	
at NO 11/4	L	1/1	5	71	14.2	19	0	2	4	2.0	2	0	
Sea 11/11	W	1/1	4	89	22.3	35	0	3	17	5.7	14	0	
KC 11/19	W	1/1	4	72	18.0	36	1	0	0	0.0	0	0	
at Det 12/2	W	1/1	5	67	13.4	23	1	2	11	5.5	9	0	
at Chi 12/9	L	1/1	7	61	8.7	29	0	0	0	0.0	0	0	
Phi 12/16	L	1/1	7	74	10.6	20	0	1	19	19.0	19	0	
at Ari 12/23	W	1/1	6	89	14.8	39t	1	2	15	7.5	11	1	
SF 12/30	W	1/1	2	24	12.0	18	0	1_	1	1.0	1	0	
Totals	13-3	16/16	86	1,219	14.2	39t	6	19	157	8.3	56	1	

2018 Postseason													
					R	Rushin	g						
Game	W/L	P/S	No.	Yds	Avg.	Lg	TD	Att.	Yds	Avg.	Lg	TD	
Dal 1/12/19 *	W	1/1	6	69	11.5	18	0	1	9	9.0	9	0	
at NO 1/20/19	^ W	1/1	6	33	5.5	16	0	2	-3	-1.5	1	0	
NE 2/3/2019!	L	1/1	5	70	14.0	18	0	1	5	5.0	5	0	
Totals	2-1	3/3	17	172	10.1	18	0	4	11	2.8	9	0	

* Denotes NFC Divisional Playoff Game, ^ Denotes NFC Championship Playoff Game, ! Denotes Super Bowl LIII

2017 Los Angeles Rams													
	_			eiving	g				F	Rushin	g		
Game	W/L	P/S	No.	Yds	Avg.	Lg	TD	Att.	Yds	Avg.	Lg	TD	
Ind 9/10	W	1/1	3	53	17.7	27	0	0	0	0.0	o o	0	
Was 9/17	L	1/1	1	8	8.0	8	0	0	0	0.0	0	0	
at SF 9/21	W	1/1	6	108	18.0	31	0	0	0	0.0	0	0	
at Dal 10/1	W	1/1	2	17	8.5	19	0	0	0	0.0	0	0	
Sea 10/8	L	1/1	5	66	13.2	20	0	1	8	8.0	8	0	
at Jax 10/15	W	1/1	5	70	14.0	22	0	0	0	0.0	0	0	
Ari 10/22	W	1/1	5	59	11.8	17	0	1	4	4.0	4	0	
at NYG 11/5	W	1/1	4	7T0	17.5	52t	2	0	0	0.0	0	0	
Hou 11/12	W	1/1	8	171	21.4	94t	2	0	0	0.0	0	0	
at Min 11/19	L	1/1	8	81	10.1	23	0	0	0	0.0	0	0	
NO 11/26	W				li li	nactiv	е						
at Ari 12/3	W				li li	nactiv	е						
Phi 12/10	L				li li	nactiv	е						
at Sea 12/17	W	1/1	6	45	7.5	14	1	0	0	0.0	0	0	
at Ten 12/24	W	1/1	3	33	11.0	13	0	Ō	0	0.0	0	0	
SF 12/31	L	0/0	0	0	0.0	0	0	0	0	0.0	0	0	
Totals	11/5	12/11	56	781	13.9	94t	5	2	12	6.0	8	0	

						lushin							
Game	W/L	P/S	No.	Yds	Avg.	Lg	TD	Att.	Yds	Avg.	Lg	TD	
Atl 1/6/18 *	L	1/0	9	142	15.8	38	0	0	0	0.0	o	0	
Totals	0-1	1/1	9	142	15.8	38	0	0	0	0.0	0	0	
* Denotes NF0	* Denotes NFC Wild Card Playoff Game												

ROBERT WOODS GAME-BY-GAME CONT.




2016 Buffalo Bills Receiving Rushing													
		R	eceivi	ing				F	Rushing	9			
Game	W/L	P/S	No.	Yds	Avg	Lg	TD	Att	Yds	Avg	Lg	TD	
at Bal 9/11	L	1/1	4	20	5.0	9	0	0	0	0.0	Õ	0	
NYJ 9/15	L	1/1	1	10	10.0	10	0	0	0	0.0	0	0	
Ari 9/25	W	1/1	6	51	8.5	24	0	0	0	0.0	0	0	
at NE 10/2	W	1/1	7	89	12.7	23	0	0	0	0.0	0	0	
at LA 10/9	W	1/1	2	26	13.0	17	0	0	0	0.0	0	0	
SF 10/16	W	1/1	5	44	8.8	18	1	1	6	6.0	6	0	
at Mia 10/23	L	0/0			lı lı	nactive	•						
NE 10/30	L	1/0	4	50	12.5	20	0	0	0	0.0	0	0	
at Sea 11/7	L	1/1	10	162	16.2	29	0	0	0	0.0	0	0	
at Cin 11/20	W	1/1	3	41	13.7	24	0	0	0	0.0	0	0	
Jax 11/27	W	0/0			lı lı	nactive	•						
at Oak 12/4	L	0/0			lı lı	nactive)						
Pit 12/11	L	1/0	1	29	29.0	29	0	0	0	0.0	0	0	
Cle 12/18	W	1/0	1	5	5.0	5	0	0	0	0.0	0	0	
1.010.4		414	_	40	440	~ 4		_	_		_		

2014 Buffa	lo B		a a a la ci	ina.					Rushin	-		
0	18//		ceivi		A	1	TD					TD
Game	W/L	P/S		Yds	Avg	Lg	TD	Att	Yds	Avg	Lg	TD
at Chi 9/7	W	1/1	4	78	19.5	32	0	0	0	0.0	0	0
Mia 9/14	W	1/1	1	5	5.0	5	0	0	0	0.0	0	0
SD 9/21	L	1/1	3	19	6.3	15	0	0	0	0.0	0	0
at Hou 9/28	L	1/1	3	17	5.6	13	0	0	0	0.0	0	0
at Det 10/5	W	1/1	3	37	12.3	18	0	0	0	0.0	0	0
NE 10/12	L	1/1	7	78	11.3	35	1	0	0	0.0	0	0
Min 10/19	W	1/1	4	10	2.5	7	0	0	0	0.0	0	0
at NYJ 10/26	W	1/1	3	50	16.7	25	1	0	0	0.0	0	0
KC 11/9	L	1/1	6	52	8.7	20	0	0	0	0.0	0	0
at Mia 11/13	L	1/1	2	15	7.5	9	0	0	0	0.0	0	0
NYJ 11/23	W	1/1	9	118	13.1	37	1	0	0	0.0	0	0
Cle 11/30	W	1/1	3	71	17.8	34	0	0	0	0.0	0	0
at Den 12/7	L	1/1	3	36	12.0	17	0	0	0	0.0	0	0
GB 12/14	W	1/1	2	22	11.0	18	0	0	0	0.0	0	0
at Oak 12/21	L	1/1	7	52	7.4	30	1	0	0	0.0	0	0
at NE12/28	W	1/0	4	39	9.8	20	1	0	Ô	0.0	Ó	0
Totals	9-7	16/15	65	699	10.8	37	5	0	0	0.0	0	0

2015 Buffal	o Bill	s										
			Rec	eivin	q				F	Rushin	g	
Game	W/L	P/S	No.	Yds	Avg.	Lg	TD	Att.	Yds	Avg.	Lg	TD
Ind 9/13	W	1/0	2	27	13.5	15	0	0	0	0.0	Õ	0
NE 9/20	L	1/0	3	60	20.0	32t	1	0	0	0.0	0	0
at Mia 9/27	W	1/0	4	38	9.5	16	0	0	0	0.0	0	0
NYG 10/4	L	1/0	3	33	11.0	17	0	0	0	0.0	0	0
at Ten 10/11	W	1/1	1	6	6.0	6	0	0	0	0.0	0	0
Cin 10/18	L	1/1	4	47	11.8	22	0	0	0	0.0	0	0
at Jax 10/25	L	1/1	9	84	9.3	16t	1	0	0	0.0	0	0
Mia 11/8	W	1/1	0	0	0.0	0	0	1	0	0.0	0	0
at NYJ 11/12	W	1/1	3	19	6.3	10	0	0	0	0.0	0	0
at NE 11/23	L	1/1	4	44	11.0	18	0	0	0	0.0	0	0
at KC 11/29	L	1/1	3	25	8.3	12	0	0	0	0.0	0	0
Hou 12/6	W	1/1	2	19	9.5	17	1	0	0	0.0	0	0
at Phi 12/13	L	1/0	5	106	21.2	37	0	0	0	0.0	0	0
at Was 12/20	L	1/1	4	44	11.0	17	0	0	0	0.0	0	0
Dal 12/27	W	0/0					Inactiv	e				
NYJ 1/3/16	W	0/0					Inactiv	re				
Totals	8-8	14/9	47	552	11.7	37	3	1	0	0.0	0	0

2013 Buffal	o Bill	s	_						_			
			Rec	eivin						Rushin	g	
Game	W/L	P/S	No.	Yds	Avg.	Lg	TD	Att.	Yds	Avg.	Lg	TD
NE 9/8	L	1/1	1	18	18.Ŏ	18	1	0	0	0.0	Õ	0
Car 9/15	W	1/1	4	68	17.0	28	0	1	3	3.0	3	0
at NYJ 9/22	L	1/1	2	35	17.5	29	0	0	0	0.0	0	0
Bal 9/29	W	1/1	4	80	20.0	42t	1	1	13	13.0	13	0
at Cle 10/3	L	1/1	5	64	12.8	24	0	0	0	0.0	0	0
Cin 10/13	L	1/1	2	9	4.5	6	1	0	0	0.0	0	0
at Mia 10/20	W	1/1	3	24	8.0	11	0	0	0	0.0	Ó	0
at NO 10/27	L	1/1	1	7	7.0	7	0	0	0	0.0	0	0
KC 11/3	L	1/0	4	44	11.0	18	0	0	0	0.0	0	0
at Pit 11/10	L	0/0					Inactive	е				
NYJ 11/17	W	0/0					Inactive	е				
Atl 12/1	L	1/1	2	39	19.5	33	0	0	0	0.0	0	0
at TB 12/8	L	1/1	3	20	6.7	9	0	0	0	0.0	0	0
at Jax 12/15	W	1/1	5	82	16.4	20	1	0	0	0.0	0	0
Mia 12/22	W	1/1	3	70	23.3	57	0	0	0	0.0	0	0
at NE 12/29	L	1/1	1	27	27.0	27	0	0	0	0.0	0	0
Totals	6-10	14/13	40	587	14.7	57	3	2	16	8.0	13	0



49 YOUNG

Outside Linebacker // Louisville // Des Moines, Iowa

Ht./Wt.: 6-4/259

NFL Exp.: 1st (2nd Rams) GP/GS: 2/0, (Playoffs): (0/0)

Birth Date: 4/1/1995

Acquired: D6D-2018 (No. 205)

TRANSACTIONS: Added to the active roster from practice squad (12/11/19)...signed to the Los Angeles Rams practice squad (11/7/18)...waived by the Rams (11/5/18)...selected by the Rams in the sixth round (205th overall) of the 2018 NFL Draft (4/28/18).

2018 SEASON: Played in two games as a rookie...recovered one fumble in Week 7...**at San Francisco (10/21):** Had a fumble recovery which led to a Rams scoring drive...**vs. Minnesota (9/27):** Played in first game as a pro.

COLLEGE: Appeared in 13 games, making 12 starts...had eight games with five or more tackles...finished the season with a career-high 62 tackles...ranked third on the team with 4.5 sacks and 12 tackles for loss...named the recipient of the ACC's Brian Piccolo Award, bestowed to the 'most courageous' football player in the conference...received medical redshirt for the 2016

campaign...in 2015 as a junior, finished 33rd nationally in sacks with 8.5...earned all-ACC honorable mention accolades...appeared in 12 games making eight starts..totaled 32 total tackles and 10 tackles for loss...second on the team in sacks with 8.5...hauled in his first career interception in the fourth quarter and returned it 27 yards against Syracuse...as a sophomore in 2014, appeared in 11 games at outside linebacker...totaled seven tackles, two tackles for loss and 1.0 sack...attended and played one season at lowa Western Community College in 2013...tallied 44 tackles and 13.5 sacks, including 22 tackles for loss...was named to MFC First-Team defensive line and was tabbed a Second Team All-American.

PERSONAL: Son of Regina and Miles Young...communications major at Louisville...attended Lincoln High School in Des Moines, Iowa...a four-year varsity starter on the hardwood in high school.

TREVON YOUNG NFL STATISTICS



		Tackle	es	REC	GULAR	SEASC	ON	Inter	ception	s		Fur	nbles	
Year Team	G/S	Total	Solo	Asst.	Sacks	Yards	Int.	Yards	Long	TD	PD	FF	FR	Yards
2018 Los Angeles Rams	2/0	0	0	0	0.0	0.0	0	0	0	0	0	0	1_	0
Totals	2/0	0	0	0	0.0	0.0	0	0	0	0	0	0	1	0
				P	OSTSE	ASON								
		Tackle	es					Inter	ception	S		Fur	nbles	
Year Team	G/S	Total	Solo	Asst.	Sacks	Yards	Int.	Yards	Long	TD	PD	FF	FR	Yards
2018 Los Angeles Rams	0/0	0	0	0	0.0	0.0	0	0	0	0	0	0	0	0
Totals	0/0	0	0	0	0.0	0.0	0	0	0	0	0	0	0	0

TREVON YOUNG GAME-BY-GAME



2018 Los	Ange	les F	Ran	าร											
Game	W/L		Т	S	Α	Sk	Yds	Int	Yds	Lg	TD	PD	FF	FR	Yds
at Oak 9/10	W	0/0					nactive								
Ari 9/16	W	0/0					nactive	9							
LAC 9/23	W	0/0				- 1	nactive	9							
Min 9/27	W	1/0	0	0	0	0.0	0.0	0	0	0	0	0	0	0	0
at Sea 10/7	W	0/0				- 1	nactive	9							
at Den10/14	W	0/0					nactive	9							
at SF 10/21	W	1/0	0	0	0	0.0	0.0	0	0	0	0	0	0	1	0
GB 10/28	W	0/0					nactive	9							
at NO 11/4	L	0/0				- 1	nactive	9							
Sea 11/11	W	0/0				Pr	actice :	Squa	ad						
KC 11/19	W	0/0				Pr	actice	Squa	ad						
at Det 12/2	W	0/0				Pr	actice	Squa	ad						
at Chi 12/9	L	0/0				Pr	actice	Squa	ad						
Phi 12/16	L	0/0					nactive	• •							
at Ari 12/23	W	0/0				- 1	nactive	9							
SF 12/30	W	0/0					nactive	9							
Totals	13-3	2/0	0	0	0	0.0	0.0	0	0	0	0	0	0	1	0
2018 Post	seas	on													
Game	W/L	P/S	Т	S	Α	Sk	Yds	Int	Yds	Lg	TD	PD	FF	FR	Yds
Dal 1/12/19 *	W	0/0					nactive			•					
at NO 1/20/19) ^ W	0/0				- 1	nactive	9							
NE 2/3/2019	! L	0/0				- 1	nactive	9							
Totals	2-1	0/0	0	0	0	0.0	0.0	0	0	0	0	0	0	0	0
* Denotes NF	C Divis	sional	Play	off G	ame,	^ De	notes l	NFC	Chan	npions	ship P	layoff	Gar	ne,	
! Denotes Su	per Bo	wl LIII	-												



TRANSACTIONS: Returned from injured/reserve (2/5/18)... placed on injured/reserve (12/20/17)...re-signed with the Rams (3/15/17)...selected by the Rams in the sixth round (150th overall) of the 2012 NFL Draft (4/28/12).

PRO: Eighth-year pro has played in 103 regular season games... earned his first Pro Bowl, All-Pro and PFWA honors in 2017... converted 177-of-212 career field goals...led the NFL in scoring with 158 points, despite only playing in 14 games in 2017...his 158 points are the third-most scored by a Rams in a single season... has scored 741 career points, which ranks third in franchise history...set the franchise record for most points (83) on the road in a single season, previously held by RB Marshall Faulk (78), which he set in 2000...Zuerlein (20) tied Jeff Wilkins for most field goals made on the road in a single season...converted 7-of-7 field goals, setting a franchise record for most field goals in a game at Dallas (10/1/17), earning him NFC special teams POW...set franchise record with 61-yard field goal at Minnesota (11/8/15)...broke the franchise record for 50-plus yard field goals in a season in 2012... made his first 15 field goal attempts of his career, a new franchise record for most consecutive field goals by a rookie...with seven field goals of 50 yards or more, he owns the team record in the category and ranked second all-time among NFL rookies following the 2012 season...kicked the longest field goal by a rookie in league history (60 yards)...broke the franchise record for longest field goal (60 yards) and owns three of the four longest field goals in Rams history...became the first kicker in league history to kick a 50-plus and 60-plus yard field goal in the same game (vs. Seattle, 9/30/12)

2018 SÉASON: Converted 27 field goals and 35 extra points... finished with 116 total points...became the franchise leader in made 50-yard field goals with 28...made the longest game-winning field goal in NFL postseason history from 57 yards out... appeared in 100th career game in Week 14...at Oakland (9/10): Converted four-of-five field goals from 20, 28, 55, and 20 yards... reached 25 field goals in the 50-plus yard range in his career... at San Francisco (10/21): Returned from a groin injury...made three-of-three field goals with a long of 37 yards...tallied 13 points...vs. Green Bay (10/28): Converted two-of-two field goals with a long of 43 yards...became kicker with second-most made field goals (159) in franchise history...vs. New Orleans (11/4): Converted two-of-three field goal attempts...made a 56-yard field goal in the second quarter...tied the franchise record (26) for most career 50-plus yard field goals...vs. Seattle (11/11): Converted three-of-three field goal attempts with a long of 37 yards...made three PATs for 202 career PATs...became fifth kicker in franchise history (119th kicker overall) to successfully convert 200-plus PATs...vs. Kansas City (11/19): Converted two-of-two field goals...at Detroit (12/2): Converted three-of-three field goals with a long of 48 yards...at Chicago (12/9): Appeared in 100th career game...converted two-of-three field goals with a long of 50 yards...became franchise leader (27) in made 50-plus yard field goals...vs. Philadelphia (12/16): Converted three-of-three field goals with a long of 41 yards...at Arizona (12/23): Converted one-of-two field goals...vs. San Francisco (12/30): Converted two-of two field goals with a long of 51 yards...extended his record of most made field goals from 50-plus yards in franchise history to 28...Divisional Round vs. Dallas (1/12/19): Made postseason debut...converted three-of-four field goals with a long of 44 yards...Championship Round at New Orleans (1/20/19): Converted four-of-four field goals with a long of 57 yards, which was also the game-winning field goal in overtime to secure the win and a trip to Super Bowl LIII...the 57-yarder marked the longest game-winning field goal in NFL postseason history...Super Bowl LIII (2/3/19): Converted one-of-two field goals,



connecting from 53 yards (missed from 48), the second-longest field goal in Super Bowl history...made one special teams tackle.

2017 SEASON: Led the NFL in scoring with 158 points, despite only playing in 14 games...his 158 points are the third-most scored by a Rams in a single season...set the franchise record for most points (83) on the road in a single season, previously held by RB Marshall Faulk (78), which he set in 2000...Zuerlein (20) tied Jeff Wilkins for most field goals made on the road in a single season... vs. Indianapolis (9/10): Converted three-for-three on field goal attempts...made a 50-yard field goal in the first quarter, his 19th career field goal of 50-plus yards...connected on all five PATs... at Dallas (10/1): Converted 7-of-7 field goals, setting a franchise record for most field goals in a game earning him NFC special teams POW...passed RB Marshall Faulk for fifth on the Rams' all-time scoring list...vs. Seattle (10/8): Converted a 35-yard field goal and had one failed attempt...connected on 19-consecutive field goal attempts dating back to 12/4/16, the longest streak of his career and tied for second-longest in franchise history...former K Jeff Wilkins made 19-consecutive FGs in 2003 after connecting on 30-consecutive FG attempts from 199-2001...at Jacksonville (10/15): Converted two-for-two on field goals including a seasonlong 56-yard field goal...vs Arizona (10/22): Converted four-offour on field goals including a long of 53-yards...vs. Houston Texans (11/12): Converted four-of-four field goals from 27, 33, 50, and 33 yards...at Arizona Cardinals (12/3): Converted fourof-four field goal attempts.

2016 SEASON: Finished with an 86.3 field goal percentage (19-of-22)...went perfect on the year in extra points (23-of-23)... currently ranks eighth in franchise history in total points scored (479)...vs. Seattle (9/18): Converted three-of-three field goals... at Tampa Bay (9/25): Converted on a 53-yard field goal, while tallying seven kickoffs, all of which were touchbacks...vs. Buffalo (10/9): Made four-of-four field goals, including a season-long 54-yard kick...at New York Jets (11/13): Scored all nine of the team's points...made three-of-three field goals...now has 454 career points to move past former WR Torry Holt for eighth most career points in franchise history...vs. Miami (11/20): Converted a 46-yard field goal...at New England (12/4): Converted a 44-yard field goal...vs. Arizona (1/1): Went two-for-two on field goal attempts, converting from 37 and 36 yards.

2015 SEASON: Converted 20 field goals...vs. Seattle (9/13): Made four extra points and two-of-two field goals including a 37-yard game-winner in overtime...at Washington (9/20): Made a 52-yard field goal and one extra point...vs. Pittsburgh (9/27): Made field goals of 49 and 27 yards...at Arizona (10/4): Made a 30-yard field goal and three extra points...at Green Bay (10/11): Made a 42-yard field goal and three extra points...vs. Cleveland (10/25): Made a 39-yard field goal and an extra point...vs. San

Francisco (11/1): Made a 38-yard field goal and converted both extra point attempts...vs. Chicago (11/15): Made field goals of 26 and 38 yards...vs. Detroit (12/13): Converted all three extra point attempts.

2014 SEASON: Finished the season converting 24-of-30 field goals and 34 extra points for 106 total points...converted five field goals of 50-plus yards for a career-high 71.4 percent...at **Tampa Bay (9/14):** Converted four field goals of 36, 36, 46 and 38 yards out...the 38-yard field goal came with :38 second remaining in play, to help seal the win...vs. **Denver (11/16):** Earned NFC Special Teams Player of the Week honors...converted field goal attempts of 37, 29, 22, 55 and 53 yards...vs. **New York Giants**

(12/21): Converted field goal of 51 and 20 yards. 2013 SEASON: vs. Arizona (9/8): Made four-of-four field goals including a 48-yard game winning kick in the fourth quarter...at Atlanta (9/15): Made one field goal from 29 yards...made three-of-three extra points...at Dallas (9/22): Did not attempt any field goals...converted one-of-one extra points...vs San Francisco (9/26): Made one field goal from 40 yards...vs. Jacksonville (10/6): Converted two-of-two field goals...at Houston (10/6): Made one field goal from 42 yards...converted five-of-five extra points...recorded one special teams tackle...at Carolina (10/20): Converted two-of-two field goals...vs. Seattle (10/28): Converted three-of-four field goals...vs. Tennessee (11/3): Did not convert a 44-yard field goal attempt...at Indianapolis (11/10): Converted one field goal of 32 yards...made five-of-five extra points... vs. Chicago (11/24): Converted field goals from 29 and 40 yards...made four-of-four extra points...at San Francisco (12/1): Converted both field goal attempts from 43 and 34 yards...**át** Arizona (12/8): Converted one field goal from 44 yards...vs. New Orleans (12/15): Converted two-of-two field goals from 31 and 35 yards...tacked on three extra points...successfully converted an onside kick in the first quarter...vs. Tampa Bay (12/22): Converted three-of-three field goal attempts from 54, 25 and 48 yards...marks a new season long...at Seattle (12/29): Converted one field goal from 36 yards...moved into first place in franchise history in career field goal percentage (49/59, 83.1 percent).

2012 SEASON: Made seven field goals from 50 yards or more... broke the franchise record for 50+ yard field goals in a season... made his first 15 field goal attempts of his career and finished the year 23-for-31 overall...with seven field goals of 50 yards or more, he owns team record in the category and ranks second all time among NFL rookies...kicked the longest field goal by a rookie in league history (60 yards) and owns three of the four longest field goal (60 yards) and owns three of the four longest field goals in Rams history...in Week 4 became the first kicker in league history to kick a 50-plus and 60-plus yard field goal in the

same game...set a new franchise record for most consecutive field goals by a rookie (15)...at Chicago (9/23): Converted his first 50-plus yard field goal of his career, after clearing a 56-yard field goal...kick is good for second longest in franchise history, longest kick in Soldier Field history...scored all of the Rams' points (six) after hitting two-of-two field goals (56, 46)...vs. Seattle (9/30): Converted a 60-yard field goal, which set a new franchise record and marked the second longest kick of the season in the NFL, behind San Francisco's David Aker's who kicked a 63-yard field goal...kicked a career-high four field goals (58, 48, 60, 24)...tied for third place in franchise history for most 50-plus yard field goals made in a season with three...remains perfect on the year in field goals, going 12-for-12, marking the most consecutive field goals made by a Rams rookie in team history...vs. Arizona (10/4): Hit his fourth field goal over 50 yards (53)...at Miami (10/14): Converted 48- and 32-yard field goals in the first quarter to give him 15 consecutive field goals made to start his career...currently 10-for-12 on 40-plus yard field goals...vs. San Francisco (12/2): Sent the team to overtime with a 53-yard field goal...converted a game-winning 54-yard field goal...only three other players have kicked field goals of at least 50 yards to send a game to overtime and then win it (Green Bay's Chris Jacke, 1996; Indianapolis' Mike Vanderjagt, 2002; Denver's Matt Prater, 2011)...he is the first NFL kicker to tie a game with a field goal of 50-plus yards as time expired in the fourth quarter and kick an overtime field goal of 50-plus yards in the same game...set a new NFL record for most field goals of 53 yards or longer (six) after hitting his game-winning 53-yarder, the previous best was set by Jason Hanson with five in 2008...he now has seven field goals of 50-plus yards, he's now one shy of tying Morten Anderson's NFL record of seven set in 1995 and later fied by Jason Hanson in 2008.

COLLEGE: Was named All-American by six different organizations following his senior season...three-time selection to First-Team All-Mid America Intercollegiate Athletic Association and also earned MIAA Special Teams Player of the year as a senior...finished his career at Missouri Western after transferring from Nebraska-Omaha when UNO dropped its football program.

PERSONAL: Played at Pius X High School in Lincoln...All-class, all-state selection as a placekicker as a junior and senior...set state mark for most field goals in a season with 12...converted 43-of-45 PATS and went 12-for-16 on field goals with a long of 52 yards... also lettered in soccer...a 2005 Sports Illustrated preseason high school All-American...majored in business...name is pronounced ZURR-line...participated in many community events, including the Taste of the NFL, Coach Fisher & Friends Celebrity Softball game and the All-Community Team Ticket program - 4th Down Fan Club.

GREG ZUERLEIN NFL STATISTICS



	REGULAR SEASON Scoring Voor Toom CR EC ECA But Joya Block VPM VPA But Block Bto														
Year	Team GP	FG	FGA	Pct.	Long	Block	XPM	XPA	Pct.	Block	Pts.				
2012	St. Louis Rams 16	23	31	74.2	60 °	0	26	26	100.0	0	95				
2013	St. Louis Rams 16	26	28	92.9	54	0	34	34	100.0	0	112				
2014	St. Louis Rams 16	24	30	80.0	56	1	34	35	97.1	0	106				
2015	St. Louis Rams 14	20	30	66.7	61	2	26	28	92.9	1	86				
2016	Los Angeles Rams 16	19	22	86.4	54	0	23	23	100.0	0	80				
2017	Los Angeles Rams 14	38	40	95.0	56	0	44	46	95.7	0	158				
<u>2018</u>	Los Angeles Rams 11	27	31	87.1	56	0	35	36	97.2	0	<u>116</u>				
Totals	103	177	212	83.5	61	3	222	228	97.4	1	753				
				Fie	ld Goals										
Year	Team	1-19	Pct.	20-29	Pct.	30-39	Pct.	40-49	Pct.	50+	Pct.				
2012	St. Louis Rams	1/1	100.0	4/4	100.0	4/6	66.7	7/7	100.0	7/13	53.8				
2013	St. Louis Rams	0/0	0.0	7/7	100.0	10/10	100.0	8/9	88.9	1/2	50.0				
2014	St. Louis Rams	1/1	100.0	6/7	85.7	10/12	83.3	2/3	66.7	5/7	71.4				
2015	St. Louis Rams	1/1	100.0	2/2	100.0	9/10	90.0	5/8	62.5	3/9	33.3				
2016	Los Angeles Rams	0/0	0.0	5/5	100.0	9/9	100.0	3/4	75.0	2/4	100.0				
2017	Los Angeles Rams	1/1	100.0	8/8	100.0	11/12	91.7	12/12	100.0	6/7	85.7				
<u>2018</u>	Los Angeles Rams	0/0	0.0	9/9	100.0	10/10	100.0	4/6	66.7	4/6	60.0				
Totals		4/4	100.0	41/42	97.6	63/69	91.3	41/49	83.6	28/48	58.3				

GREG ZUERLEIN NFL STATISTICS CONT.



					TSEASO Scoring	N					
Year	Team G	P FG	FGA	Pct.	Long	Block	XPM	XPA	Pct.	Block	Pts.
2018	Los Angeles Rams 3	3 8	10	80.0	57	0	5	5	100.0	0	29
Totals	3	3 8	10	80.0	57	0	5	5	100.0	0	29
				Fie	eld Goals						
Year	Team	1-19	Pct.	20-29	Pct.	30-39	Pct.	40-49	Pct.	50+	Pct.
2018	Los Angeles Rams	0/0	0.0	3/3	100.0	1/1	100.0	2/3	66.7	2/3	66.7
Totals	<u>-</u>	0/0	0.0	3/3	100.0	1/1	100.0	2/3	66.7	2/3	66.7

Additional Career Statistics: Special Teams Tackles: Rams: 2018 (1), 2015 (2) 2014 (1), 2013 (1). Total: (4).

Regular Season Single Game Highs: Field Goals Made – 7, at Dallas (10/1/17) Field Goals Attempted – 7, at Dallas (10/1/17) Longest – 61, at Minnesota (11/8/15)

Postseason Single Game Highs:

2018 Los Angeles Rams

Field Goals Made – 4, at New Orleans (1/20/19) Field Goals Attempted – 4, at New Orleans (1/20/19) Longest – 57, at New Orleans (1/20/19)

GREG ZUERLEIN GAME-BY-GAME



Game	W/L	Pts	XP/XPA	FG/FGA	1-19	20-29	30-39	40-49	50+	Kick-By-Kick
at Oak 9/10	W	15	3/3	4/5	0/0	3/3	0/0	0/1	1/1	46WR, 20, 28, 55, 20
Ari 9/16	W				Did N	lot Play				
LAC 9/23	W				Ina	ctive				
Min 9/27	W					ctive				
at Sea 10/7	W					ctive				
at Den10/14	W					ctive				
at SF 10/21	W	13	4/4	3/3	0/0	0/0	3/3	0/0	0/0	35, 37, 33
GB 10/28	W	7	1/1	2/2	0/0	0/0	1/1	1/1	0/0	43, 35
at NO 11/4	L	9	3/3	2/3	0/0	0/0	1/1	0/0	1/2	51WR, 56. 34
Sea 11/11	W	12	3/3	3/3	0/0	1/1	2/2	0/0	0/0	35, 37, 20
KC 11/19	W	12	6/7	2/2	0/0	1/1	1/1	0/0	0/0	23, 33
at Det 12/2	W	12	3/3	3/3	0/0	1/1	0/0	2/2	0/0	24, 47, 48
at Chi 12/9	Ŀ	6	0/0	2/3	0/0	1/1	0/0	0/1	1/1	27, 50 40UR
Phi 12/16	L	11	2/2	3/3	0/0	0/0	2/2	1/1	0/0	41, 36, 37
at Ari 12/23	W	7	4/4	1/2	0/0	1/1	0/0	0/0	0/1	57LU, 21
SF 12/30	W 13-3	12 116	6/6	2/2	0/0 0/0	1/1 9/9	0/0	0/0 4/6	1/1 4/6	28, 51
Totals	13-3	116	35/36	27/31	0/0	9/9	10/10	4/6	4/6	
2018 Postseason										
Game	W/L	Pts	XP/XPA	FG/FGA	1-19	20-29	30-39	40-49	50+	Kick-By-Kick
Dal 1/12/19 *	W	12	3/3	3/4	0/0	2/2	0/0	1/1	0/1	25, 23, 63WR, 44
at NO 1/20/19 ^	W	14	2/2	4/4	0/0	1/1	1/1	1/1	1/1	36, 24, 48, 57
NE 2/3/2019 !	L	3	0/0	1/2	0/0	0/0	0/0	0/1	1/1	53, 48WL
Totals	2-1	29	5/5	8/10	0/0	3/3_	1/1	2/3	2/3	
* Denotes NFC Divisional Playoff G	Same, ^ De	enotes NFC	Championshi	p Playoff Gam	ne, ! Denote	s Super Bow	LIII			
2017 Los Angeles Rams										
Game	W/L	Pts	XP/XPA	FG/FGA	1-19	20-29	30-39	40-49	50+	Kick-By-Kick
Ind 9/10	W	14	5/5	3/3	0/0	0/0	1/1	1/1	1/1	50, 35, 44
Was 9/17	L	8	2/2	2/2	0/0	0/0	1/1	1/1	0/0	32, 40
at SF 9/21	W	11	5/5	2/2	1/1	0/0	0/0	1/1	0/0	48, 19
at Dal 10/1	W	23	2/2	7/7	0/0	1/1	2/2	4/4	0/0	49, 44, 44, 30, 28, 43, 33
Sea 10/8	L	4	1/1	1/2	0/0	0/0	1/2	0/0	0/0	35, 36WR
at Jax 10/15	W	9	3/3	2/2	0/0	1/1	0/0	0/0	1/1	56, 29
Ari 10/22	W	15	3/3	4/4	0/0	1/1	2/2	0/0	1/1	23, 33, 53, 34
at NYG 11/5	W	15	6/6	3/3	0/0	1/1	0/0	2/2	0/0	27, 46, 47
Hou 11/12	W	15	3/3	4/4	0/0	1/1	2/2	0/0	1/1	27, 33, 50, 33
at Min 11/19	W	1	1/1	0/0 4/5	0/0	0/0	0/0	0/0	0/0	E0 COCI 4C 40 0C
NO 11/26 at Ari 12/3	W	14 14	2/2 2/3	4/5 4/4	0/0 0/0	1/1	0/0 0/0	2/2 1/1	1/2 1/1	50, 63SH, 46, 49, 26
at Ari 12/3 Phi 12/10	VV	5	2/3 0/0	0/0	0/0	2/2 0/0	0/0	0/0	0/0	56, 20, 24, 41
at Sea 12/17	W	5 10	0/0 4/5	0/0 2/2	0/0	0/0	2/2	0/0	0/0	36, 31
at Ten 12/24	VV	10	4/0		ured/Reserv		212	0/0	0/0	30, 31
SF 12/31					ured/Reserv					
Totals	10-4	158	44/46	38/40	1/1	8/8	11/12	12/12	6/7	_

GREG ZUERLEIN GAME-BY-GAME CONT.



2016 Los Angeles Rams		_								
Game	W/L	Pts	XP/XPA	FG/FGA	1-19	20-29	30-39	40-49	50+	Kick-By-Kick
at SF 9/12	L	0	0/0	0/0	0/0	0/0	0/0	0/0	0/0	
Sea 9/18	W	9	0/0	3/3	0/0	1/1	1/1	1/1	0/0	39, 28, 47
at TB 9/25	W	7	4/4	1/1	0/0	0/0	0/0	0/0	1/1	53
at Ari 10/2	W	5	2/2	1/1	0/0	1/1	0/0	0/0	0/0	29
Buf 10/9	L	13	1/1	4/4	0/0	1/1	2/2	0/0	1/1	37, 32, 54, 22
at Det 10/16	Ē	4	4/4	0/0	0/0	0/0	0/0	0/0	0/0	,,,
NYG 10/23	Ē	4	1/1	1/1	0/0	0/0	1/1	0/0	0/0	36
Car 11/6	Ē	4	1/1	1/3	0/0	1/1	0/0	0/0	0/2	55WR, 55WR, 25
at NYJ 11/13	w	9	0/0	3/3	0/0	1/1	2/2	0/0	0/0	20, 38, 34
Mia 11/20	Ľ	4	1/1	1/2	0/0	0/0	0/0	1/2	0/0	46, 48LU
at NO 11/27	Ĺ	3	3/3	0/0	0/0	0/0	0/0	0/0	0/0	40, 4020
at NE 12/4	Ĺ	4	3/3 1/1	1/1	0/0	0/0	0/0	1/1	0/0	44
Atl 12/11	ī	2	2/2	0/0	0/0	0/0	0/0	0/0	0/0	44
	_	2								20
at Sea 12/15	Ļ	3 3	0/0	1/1	0/0	0/0	1/1	0/0	0/0	36
SF 12/24	Ŀ		3/3	0/0	0/0	0/0	0/0	0/0	0/0	07.00
<u>Ari 1/1/17</u>		6	0/0	2/2	0/0	0/0	2/2	0/0	0/0	37, 36
Totals	4-12	80	23/23	19/22	0/0	5/5	9/9	3/4	2/4	
224524										
2015 St. Louis Rams	W/L	Pts	VD/VD4	FG/FGA	1-19	20-29	30-39	40-49	E0.	Kiek D.: Kiel
Game			XP/XPA						50+	Kick-By-Kick
Sea 9/13	W	10	4/4	2/2	0/0	0/0	2/2	0/0	0/0	33, 37
at Was 9/20	Ŀ	4	1/1	1/1	0/0	0/0	0/0	0/0	1/1	52
Pit 9/27	L	6	0/0	2/2	0/0	1/1	0/0	1/1	0/0	49, 27
at Ari 10/4	W	6	3/3	1/1	0/0	0/0	1/1	0/0	0/0	30
at GB 10/11	L	4	1/1	1/4	0/0	0/0	0/0	1/1	0/3	42, 50B, 53WL, 63WL
Cle 10/25	W	6	3/3	1/3	0/0	0/0	1/2	0/0	0/1	39, 63WR, 35WR
SF 11/1	W	5	2/2	1/2	0/0	0/0	1/1	0/1	0/0	38, 40B
at Min 11/8	L	12	0/0	4/5	0/0	0/0	1/1	1/2	2/2	61,35,45,48WR, 53
Chi 11/15	L	7	1/1	2/2	0/0	1/1	1/1	0/0	0/0	26, 38
at Bal 11/22	L	1	1/2	0/0	0/0	0/0	0/0	0/0	0/1	52WR
at Cin 11/29	L				Inactive					
Ari 12/6	W				Inactive					
Det 12/13	W	3	3/3	0/0	0/0	0/0	0/0	0/0	0/0	
TB 12/17	W	7	4/4	1/1	1/1	0/0	0/0	0/0	0/0	19
at Sea 12/27	W	5	2/3	1/1	0/0	0/0	0/0	1/1	0/0	42
at SF 1/3/16	Ë	10	1/1	3/5	0/0	0/0	2/2	1/2	0/1	33,32,44,52WR,48B
Totals	7-9	71	23/24	20/30	1/1	2/2	9/10	5/8	3/9	
2014 St. Louis Rams	14//	ъ.	VDVDA	FO/FO 4	4.40	00.00	00.00	40.40	=0.	Kin B. Kin
Game	W/L	Pts	XP/XPA	FG/FGA	1-19	20-29	30-39	40-49	50+	Kick-By-Kick
Min 9/8	L	6	0/0	2/3	0/0	0/0	0/0	1/1	1/2	50WL, 56, 46
at TB 9/14	W	13	1/1	4/4	0/0	0/0	3/3	1/1	0/0	36,35,46,38
Dal 9/21	L	7	4/4	1/1	0/0	1/1	0/0	0/0	0/0	28
at PHI 10/5	Ļ	4	4/4	0/0	0/0	0/0	0/0	0/0	0/0	
SF 10/13	L	5	2/2	1/1	0/0	0/0	1/1	0/0	0/0	38
Sea 10/19	W	4	4/4	0/1	0/0	0/0	0/0	0/0	0/1	52
at KC 10/26	L	1	1/1	0/1	0/0	0/0	0/1	0/0	0/0	38WR
at SF 11/2	W	7	1/1	2/2	0/0	0/0	2/2	0/0	0/0	37, 39
at Ari 11/9	L	2	2/2	0/0	0/0	0/0	0/0	0/0	0/0	
Den 11/16	W	16	1/1	5/5	0/0	2/2	1/1	0/0	2/2	37,29,22,55,53
at SD 11/23	Ĺ	6	3/3	1/2	0/0	1/1	0/0	0/1	0/0	22,46B
Oak 11/30	W	10	7/7	1/1	0/0	0/0	1/1	0/0	0/0	38
at Was 12/7	W	4	1/2	1/3	0/0	0/1	1/2	0/0	0/0	28WR, 38WR, 34
Ari 12/11	ï	6	0/0	2/2	1/1	1/1	0/0	0/0	0/0	24,19
NYG 12/21	Ĺ	9	3/3	2/2	0/0	1/1	0/0	0/0	1/1	51,20
at Sea 12/28	Ē	6	0/0	2/2	0/0	0/0	1/1	0/0	1/1	33,52
Totals	6-10	106	34/35	24/30	1/1	6/7	10/12	2/3	5/7	<u> </u>

GREG ZUERLEIN GAME-BY-GAME CONT.



2013 St. Louis Rams Game Ari 9/9 at Atl 9/15 at Dal 9/22 SF 9/26 Jax 10/6 at Hou 10/13 at Car 10/20 Sea 10/28 Ten 11/3 at Ind 11/10 Chi 11/24 at SF 12/1 at Ari 12/8 NO 12/15 TB 12/22 at Sea 12/29 Totals	W/L W L L W W L L W W L W W	Pts 13 6 1 3 10 8 7 9 3 8 10 7 4 9 11 3 112	XP/XPA 1/1 3/3 1/1 0/0 4/4 5/5 1/1 0/0 3/3 5/5 4/4 1/1 1/1 3/3 2/2 0/0 34/34	FG/FGA 4//4 1//1 0/0 0/0 1//1 2//2 1//1 2//2 3//4 0//1 1//1 2//2 2//2 1//1 2//2 3//3 1//1 26/28	1-19 0/0 0/0 0/0 0/0 0/0 0/0 0/0 0/0 0/0 0/	20-29 1/1 1/1 0/0 0/0 0/0 0/0 0/0 1/1 2/2 0/0 0/0 1/1 0/0 0/0 1/1 0/0 0/0 1/1 0/0 7/7	30-39 2/2 0/0 0/0 0/0 0/0 0/0 2/2 0/0 0/0 1/1 0/0 1/1 0/0 1/1 0/0 2/2 0/0 1/1 10/10	40-49 1/1 0/0 0/0 1/1 0/0 1/1 1/1 0/0 0/1 1/1 1	50+ 0/0 0/0 0/0 0/0 0/0 0/0 0/0 0/0 0/0 0	Kick-By-Kick 36, 25, 38, 48 29 40 32, 37 42 28, 42 33, 28, 27, 50WR 44WR 32 29, 40 43, 34 43, 34 31, 35 54, 25, 48 36
0040 04 Lauta Dama										
2012 St. Louis Rams Game	W/L	Pts	XP/XPA	FG/FGA	1-19	20-29	30-39	40-49	50÷	Kick-By-Kick
Game at Det 9/9	L	11	2/2	3/3	0/0	1/1	0/0	2/2	0/0	Kick-By-Kick 48, 29, 46
Game at Det 9/9 Was 9/16	W/L L W	11 11	2/2 2/2	3/3 3/3	0/0 0/0	1/1 0/0	0/0 2/2	2/2 1/1	0/0 0/0	48, 29, 46 9, 33, 42
Game at Det 9/9 Was 9/16 at Chi 9/23	L W L	11 11 6	2/2 2/2 0/0	3/3 3/3 2/2	0/0 0/0 0/0	1/1 0/0 0/0	0/0 2/2 0/0	2/2 1/1 1/1	0/0 0/0 1/1	48, 29, 46 9, 33, 42 56, 46
Game at Det 9/9 Was 9/16 at Chi 9/23 Sea 9/30	L W L W	11 11 6 13	2/2 2/2 0/0 1/1	3/3 3/3 2/2 4/4	0/0 0/0 0/0 0/0	1/1 0/0 0/0 1/1	0/0 2/2 0/0 0/0	2/2 1/1 1/1 1/1	0/0 0/0 1/1 2/2	48, 29, 46 9, 33, 42 56, 46 58, 48, 60, 24
Game at Det 9/9 Was 9/16 at Chi 9/23	L W L	11 11 6 13 5	2/2 2/2 0/0	3/3 3/3 2/2 4/4 1/1	0/0 0/0 0/0	1/1 0/0 0/0	0/0 2/2 0/0 0/0 0/0	2/2 1/1 1/1	0/0 0/0 1/1	48, 29, 46 9, 33, 42 56, 46 58, 48, 60, 24 53
Game at Det 9/9 Was 9/16 at Chi 9/23 Sea 9/30 Ari 10/4 at Mia 10/14 GB 10/21	L W L W	11 11 6 13	2/2 2/2 0/0 1/1 2/2	3/3 3/3 2/2 4/4 1/1 2/5 2/2	0/0 0/0 0/0 0/0 0/0 0/0	1/1 0/0 0/0 1/1 0/0	0/0 2/2 0/0 0/0	2/2 1/1 1/1 1/1 0/0	0/0 0/0 1/1 2/2 1/1	48, 29, 46 9, 33, 42 56, 46 58, 48, 60, 24
Game at Det 9/9 Was 9/16 at Chi 9/23 Sea 9/30 Ari 10/4 at Mia 10/14 GB 10/21 NE 10/28	L W L W	11 11 6 13 5 6	2/2 2/2 0/0 1/1 2/2 0/0 2/2 1/1	3/3 3/3 2/2 4/4 1/1 2/5	0/0 0/0 0/0 0/0 0/0 0/0 0/0	1/1 0/0 0/0 1/1 0/0 0/0	0/0 2/2 0/0 0/0 0/0 0/0 1/2	2/2 1/1 1/1 1/1 0/0 1/1 1/1 0/0	0/0 0/0 1/1 2/2 1/1 0/2	48, 29, 46 9, 33, 42 56, 46 58, 48, 60, 24 53 48, 32, 52WL, 37WL, 66WL
Game at Det 9/9 Was 9/16 at Chi 9/23 Sea 9/30 Ari 10/4 at Mia 10/14 GB 10/21 NE 10/28 at SF 11/11	L W L W	11 11 6 13 5 6 8	2/2 2/2 0/0 1/1 2/2 0/0 2/2 1/1 3/3	3/3 3/3 2/2 4/4 1/1 2/5 2/2 0/0 1/2	0/0 0/0 0/0 0/0 0/0 0/0 0/0 0/0 0/0	1/1 0/0 0/0 1/1 0/0 0/0 0/0 0/0 1/1	0/0 2/2 0/0 0/0 0/0 0/0 1/2 0/0 0/0 0/0	2/2 1/1 1/1 1/1 0/0 1/1 1/1 0/0 0/0	0/0 0/0 1/1 2/2 1/1 0/2 1/1 0/0 0/1	48, 29, 46 9, 33, 42 56, 46 58, 48, 60, 24 53 48, 32, 52WL, 37WL, 66WL
Game at Det 9/9 Was 9/16 at Chi 9/23 Sea 9/30 Ari 10/4 at Mia 10/14 GB 10/21 NE 10/28 at SF 11/11 NYJ 11/18	L W L L L T L	11 11 6 13 5 6 8 1 6	2/2 2/2 0/0 1/1 2/2 0/0 2/2 1/1 3/3 1/1	3/3 3/3 2/2 4/4 1/1 2/5 2/2 0/0 1/2 0/0	0/0 0/0 0/0 0/0 0/0 0/0 0/0 0/0 0/0 0/0	1/1 0/0 0/0 1/1 0/0 0/0 0/0 0/0 0/0 1/1 0/0	0/0 2/2 0/0 0/0 0/0 1/2 0/0 0/0 0/0 0/0	2/2 1/1 1/1 1/1 0/0 1/1 1/1 0/0 0/0 0/0	0/0 0/0 1/1 2/2 1/1 0/2 1/1 0/0 0/1	48, 29, 46 9, 33, 42 56, 46 58, 48, 60, 24 53 48, 32, 52WL, 37WL, 66WL 50, 43 27, 58WR
Game at Det 9/9 Was 9/16 at Chi 9/23 Sea 9/30 Ari 10/4 at Mia 10/14 GB 10/21 NE 10/28 at SF 11/11 NYJ 11/18 at Ari 11/25	L W L L L L T L W	11 11 6 13 5 6 8 1 6 1 7	2/2 2/2 0/0 1/1 2/2 0/0 2/2 1/1 3/3 1/1 4/4	3/3 3/3 2/2 4/4 1/1 2/5 2/2 0/0 1/2 0/0 1/2	0/0 0/0 0/0 0/0 0/0 0/0 0/0 0/0 0/0 0/0	1/1 0/0 0/0 1/1 0/0 0/0 0/0 0/0 1/1 0/0 0/0	0/0 2/2 0/0 0/0 0/0 1/2 0/0 0/0 0/0 0/0 0/1	2/2 1/1 1/1 1/1 0/0 1/1 1/1 0/0 0/0 0/0 0/0	0/0 0/0 1/1 2/2 1/1 0/2 1/1 0/0 0/1 0/0 0/0	48, 29, 46 9, 33, 42 56, 46 58, 48, 60, 24 53 48, 32, 52WL, 37WL, 66WL 50, 43 27, 58WR 35WL, 19
Game at Det 9/9 Was 9/16 at Chi 9/23 Sea 9/30 Ari 10/4 at Mia 10/14 GB 10/21 NE 10/28 at SF 11/11 NYJ 11/18 at Ari 11/25 SF 12/2	L W L L L T L W	11 11 6 13 5 6 8 1 6 1 7 6	2/2 2/2 0/0 1/1 2/2 0/0 2/2 1/1 3/3 1/1 4/4 0/0	3/3 3/3 2/2 4/4 1/1 2/5 2/2 0/0 1/2 0/0 1/2 2/3	0/0 0/0 0/0 0/0 0/0 0/0 0/0 0/0 0/0 0/0	1/1 0/0 0/0 0/0 1/1 0/0 0/0 0/0 0/0 0/0	0/0 2/2 0/0 0/0 0/0 0/0 1/2 0/0 0/0 0/0 0/0 0/1 0/0	2/2 1/1 1/1 1/1 1/1 0/0 1/1 1/1 0/0 0/0 0/0	0/0 0/0 1/1 2/2 1/1 0/2 1/1 0/0 0/1 0/0 0/0 0/0 2/3	48, 29, 46 9, 33, 42 56, 46 58, 48, 60, 24 53 48, 32, 52WL, 37WL, 66WL 50, 43 27, 58WR
Game at Det 9/9 Was 9/16 at Chi 9/23 Sea 9/30 Ari 10/4 at Mia 10/14 GB 10/21 NE 10/28 at SF 11/11 NYJ 11/18 at Ari 11/25 SF 12/2 at Buf 12/9	L W L L L L T L W	11 11 6 13 5 6 8 1 6 1 7 6	2/2 2/2 0/0 1/1 2/2 0/0 2/2 1/1 3/3 1/1 4/4 0/0 1/1	3/3 3/3 2/2 4/4 1/1 2/5 2/2 0/0 1/2 0/0 1/2 2/3 0/0	0/0 0/0 0/0 0/0 0/0 0/0 0/0 0/0 0/0 0/0	1/1 0/0 0/0 0/0 1/1 0/0 0/0 0/0 0/0 0/0	0/0 2/2 0/0 0/0 0/0 1/2 0/0 0/0 0/0 0/0 0/1 0/0	2/2 1/1 1/1 1/1 0/0 1/1 1/1 0/0 0/0 0/0 0/0	0/0 0/0 1/1 2/2 1/1 0/2 1/1 0/0 0/1 0/0 0/0 2/3 0/0	48, 29, 46 9, 33, 42 56, 46 58, 48, 60, 24 53 48, 32, 52WL, 37WL, 66WL 50, 43 27, 58WR 35WL, 19 58WR, 53, 54
Game at Det 9/9 Was 9/16 at Chi 9/23 Sea 9/30 Ari 10/4 GB 10/21 NE 10/28 at SF 11/11 NYJ 11/18 at Ari 11/25 SF 12/2 at Buf 12/9 Min 12/16	L W L W W L L L T L W W W L	11 11 6 13 5 6 8 1 6 1 7 6 1 2	2/2 2/2 0/0 1/1 2/2 0/0 2/2 1/1 3/3 1/1 4/4 0/0 1/1 2/2	3/3 3/3 2/2 4/4 1/1 2/5 2/2 0/0 1/2 0/0 1/2 2/3 0/0 0/0	0/0 0/0 0/0 0/0 0/0 0/0 0/0 0/0 0/0 0/0	1/1 0/0 0/0 1/1 0/0 0/0 0/0 0/0 0/0 0/0	0/0 2/2 0/0 0/0 0/0 0/0 0/0 0/0 0/0 0/0	2/2 1/1 1/1 1/1 0/0 1/1 1/1 0/0 0/0 0/0 0/0	0/0 0/0 1/1 2/2 1/1 0/2 1/1 0/0 0/1 0/0 0/0 0/0 2/3 0/0	48, 29, 46 9, 33, 42 56, 46 58, 48, 60, 24 53 48, 32, 52WL, 37WL, 66WL 50, 43 27, 58WR 35WL, 19
Game at Det 9/9 Was 9/16 at Chi 9/23 Sea 9/30 Ari 10/4 at Mia 10/14 GB 10/21 NE 10/28 at SF 11/11 NYJ 11/18 at Ari 11/25 SF 12/2 at Buf 12/9 Min 12/16 at TB 12/23	L W L L L T L W	11 11 6 13 5 6 8 1 6 1 7 6 1 2 4	2/2 2/2 0/0 1/1 2/2 0/0 2/2 1/1 3/3 1/1 4/4 0/0 1/1 2/2 4/4	3/3 3/3 2/2 4/4 1/1 2/5 2/2 0/0 1/2 0/0 1/2 2/3 0/0 0/0	0/0 0/0 0/0 0/0 0/0 0/0 0/0 0/0 0/0 0/0	1/1 0/0 0/0 1/1 0/0 0/0 0/0 0/0 0/0 0/0	0/0 2/2 0/0 0/0 0/0 0/0 1/2 0/0 0/0 0/0 0/0 0/1 0/0 0/0 0/0	2/2 1/1 1/1 1/1 0/0 1/1 1/1 0/0 0/0 0/0 0/0	0/0 0/0 1/1 2/2 1/1 0/2 1/1 0/0 0/1 0/0 0/0 0/0 0/0 0/0 0/0 0/0	48, 29, 46 9, 33, 42 56, 46 58, 48, 60, 24 53 48, 32, 52WL, 37WL, 66WL 50, 43 27, 58WR 35WL, 19 58WR, 53, 54 57WR
Game at Det 9/9 Was 9/16 at Chi 9/23 Sea 9/30 Ari 10/4 GB 10/21 NE 10/28 at SF 11/11 NYJ 11/18 at Ari 11/25 SF 12/2 at Buf 12/9 Min 12/16	L W L W W L L L T L W W W L	11 11 6 13 5 6 8 1 6 1 7 6 1 2	2/2 2/2 0/0 1/1 2/2 0/0 2/2 1/1 3/3 1/1 4/4 0/0 1/1 2/2	3/3 3/3 2/2 4/4 1/1 2/5 2/2 0/0 1/2 0/0 1/2 2/3 0/0 0/0	0/0 0/0 0/0 0/0 0/0 0/0 0/0 0/0 0/0 0/0	1/1 0/0 0/0 1/1 0/0 0/0 0/0 0/0 0/0 0/0	0/0 2/2 0/0 0/0 0/0 0/0 0/0 0/0 0/0 0/0	2/2 1/1 1/1 1/1 0/0 1/1 1/1 0/0 0/0 0/0 0/0	0/0 0/0 1/1 2/2 1/1 0/2 1/1 0/0 0/1 0/0 0/0 0/0 2/3 0/0	48, 29, 46 9, 33, 42 56, 46 58, 48, 60, 24 53 48, 32, 52WL, 37WL, 66WL 50, 43 27, 58WR 35WL, 19 58WR, 53, 54



TRANSACTIONS: Selected by the Rams in the second round (61st overall) of the 2019 NFL Draft (4/26/19).

COLLEGE: Played in and started the first 13 games of the 2018 season, before missing the Rose Bowl due to injury...named a 2018 first-team All-American by various media outlets, received 2018 All-Pac-12 First-Team honors...finished fourth on the Husky defense with 59 tackles (33 solo)...led the team with 5.0 sacks in his final season at Washington...made three tackles, including 2.0 sacks and recovered a fumble in the Husky win over North Dakota...posted a career-high nine tackles, including one for a loss at Oregon...in 2017, as a sophomore, played in all 13 games, started 12...named to the Academic All-Pac-12 First-Team...also earned first-team All-Pac-12 accolades...finished third on the team with 59 tackles (38 solo)...added 2.0 sacks and one interception on the season...named the UW coaches' special teams player of the game after the victory over Montana, when he finished with three solo tackles...posted six tackles and notched his fifth career

interception in win over Utah...tallied four tackles against Penn State in the Fiesta Bowl...played in all 14 games, starting 10 as a freshman in 2014...finished fifth on the team with 53 tackles (29 solo)...one-of-four freshmen to play in the season opener against Rutgers...snared two interceptions and added five tackles against USC...made seven tackles against Alabama in the Chickfil-A Peach Bowl...earned the Travis Spring Most Outstanding Freshman at the team's postseason awards banquet.

PERSONAL: Attended Sehome High School where as a senior, earned *USA Today* All-State First-Team, *Associated Press* 2A All-State First-Team, All-Whatcom County First-Team, and All-NWC First-Team honors...earned a spot on the All-USA Western Washington First Team as a defensive back...played on the USA National Teams at the youth level...credited with 117 tackles, seven tackles for loss, four forced fumbles and three interceptions as a senior in 2015...played for Coach Bob Norvell at Sehome.

TAYLOR RAPP COLLEGIATE STATISTICS

DECILIAD SEASON



					1/ -/	JULAIN	SLAS	714						
			Tackle	es				Inte	erceptio	ns			Fur	nbles
Year	Team	Games	Total	Solo	Asst.	Sacks	Yards	Int.	Yards	Long	TD	PD	FF	FR
2016	Washington Huskies	14	53	29	24	0.0	0.0	4	58	35t	1	6	1	0
2017	Washington Huskies	13	59	42	17	2.0	13.0	1	1	1	0	1	1	0
2018	Washington Huskies	13	59	33	26	5.0	33.0	2	0	0	0	7	0	3
Totals	3	40	171	104	67	7.0	46.0	7	58	35t	1	14	2	3



27 DARRELL HENDERSON JR.

Running Back // Memphis // Batesville, Miss.

Ht./Wt.: 5-9/208
NFL Exp.: Rookie

GP/GS, (Playoffs): 0/0, (0/0)

Birth Date: 8/19/1997

Acquired: D3A-2019 (No. 70)

TRANSACTIONS: Selected by the Rams in the third round (70th overall) of the 2019 NFL Draft (4/26/19).

COLLEGE: In 35 career games played, Henderson is currently the second-leading rusher in Memphis history with 3,082 career rushing yards...his 31 rushing touchdowns are third in school history...his 40 total touchdowns are tied for second-most in program history...became just the third Tiger all-time to rush for over 1,000 yards in multiple seasons...has 4,302 career allpurpose yards, which ranks second in program history...tallied 14 career 100-yard rushing games, which is second-most in program history...as a junior in 2018, started all 10 games and led the nation with 9.15 rushing yards per carry...compiled 1,446 rushing yards (second-most in FBS) on 158 carries (39th-most in FBS)... tied for FBS lead with 20 total touchdowns and tied for second with 17 rushing touchdowns...rushed for over 100 yards in seven games...compiled back-to-back 200-yard rushing games against Navy and Georgia State, only the second player in program history to log back-to-back 200-yard rushing efforts... his 1,840 all-purpose yards led the FBS in 2018...as a sophomore in 2017, played in 12 games and made 10 starts...was the team's leading rusher with 1,154 yards on 130 carries...posted nine rushing touchdowns...tallied the program's first 1,000-yard rushing season since 2012...the 1,154 yards are the sixth-most for a season in school history...had seven 100-yard rushing games, the fourth-most for a season in program history...logged two rushing plays of 80 or more yards (80 vs. UCLA; 82 vs. Tulane)...the two

rushing plays of 80 or more yards were a first since 1990...logged a career-high 278 all-purpose yards in a home win over SMU (147 rushing/15 receiving/116 return)...the 278 all-purpose yards were the fourth-most for a game in program history...saw action in all 13 games and made six starts as a freshman in 2016...also played on the Memphis special teams unit...squad's third-leading rusher with 482 yards on 87 carries (5.5 yard/rush)...second on team with five rushing touchdowns...hauled in 20 receptions for 237 yards and three touchdowns...added two kick returns for 113 yards and one touchdown...fourth on squad with 832 all-purpose yards (482 rushing/237receiving/113 kick return)...had a 99-yard kick return for a touchdown in a road win at SMU, the 99-yard return is the second-longest in school history.

PERSONAL: Named the 2014 state of Mississippi Gatorade Football Player of the Year...honored as the 2014 Best of MS Preps Player of the Year...a 2014 *Parade Magazine* All-America honorable mention pick...played for Head Coach Lance Pogue... posted 5,801 career rushing yards, which is the eighth-most rushing yards in the state of Mississippi high school football history...had 847 career carries...posted career rushing averages of 109.5 yards per game and 6.8 yards per carry...scored 68 career rushing touchdowns...also caught 39 passes for 559 yards and seven scores in his career...had 75 career touchdowns (68 rushing/seven receiving)...son of Darrell Henderson, Sr., and Barbara Henderson...majored in sport and leisure management.

DARRELL HENDERSON COLLEGIATE STATISTICS



					KLGOL	AN SEA								
			Receiving					Rushing						
Year	Team	Games	No.	Yards	Avg.	Long	TD	Att.	Yards	Avg.	Long	TD		
2016	Memphis Tigers	13	20	237	11.9	46	3	87	482	5.5	45	5		
2017	Memphis Tigers	12	24	226	9.4	45	2	130	1,154	8.9	82t	9		
2018	Memphis Tigers	13	19	295	15.5	71t	3	214	1,909	8.9	82t	22		
Totals		38	63	758	12.0	71t	8	431	3,545	8.2	82t	36		

DECILIAD SEASON



TRANSACTIONS: Selected by the Rams in the third round (79th overall) of the 2019 NFL Draft (4/26/19).

COLLEGE: Two-year letterman at Michigan...played in 30 contests during his career with 26 starts at cornerback...started every game at cornerback during the 2017 and 2018 seasons...recorded 17 pass breakups, three interceptions, an assisted sack, two tackles for loss and 38 total stops during his career...2018 All-Big Ten First-Team honoree...2017 All-Big Ten honorable mention...as a junior in 2018, earned second varsity letter...started all 13 games at cornerback...All-Big Ten First-Team (coaches)...All-Big Ten Third-Team (media)...named the team's defensive skill player of the year...registered 17 tackles, one interception and nine passed defensed...earned his first varsity letter as a sophomore in 2017... earned All-Big Ten honorable mention (media)...started all 13

games at cornerback...contributed 21 tackles, two tackles for loss, an assisted sack, two interceptions and eight pass breakups... earned his first career start at cornerback against Florida in the Advocare Classic...played in four games as a freshman in 2016... made college debut as backup cornerback vs. Hawaii...played on special teams against Colorado...saw action at cornerback vs. Penn State...played cornerback and special teams against Rutgers.

PERSONAL: Attended Loyola High School (2016) coached by Marvin Sanders...recorded 19 tackles, five pass breakups and one interception as a senior...caught 25 passes for 525 yards and seven touchdowns as a senior...participated in 2016 U.S. Army All-American Bowl...was enrolled in the College of Literature, Science and the Arts, majored in sociology at Michigan.

DAVID LONG COLLEGIATE STATISTICS



	REGULAR SEASON													
		Tackles						Fumbles						
Year	Team	Games	Total	Solo	Asst.	Sacks	Yards	Int.	Yards	Long	TD	PD	FF	FR
2016	Michigan Wolverines	4	0	0	0	0.0	0.0	0	0	0	0	0	0	0
2017	Michigan Wolverines	13	21	12	9	0.5	7.0	2	105	80	0	8	0	0
2018	Michigan Wolverines	13	17	10	7	0.0	0.0	1	15	15	0	9	0	0
Totals		30	38	22	16	0.0	7.0	3	120	80	0	17	0	0



TRANSACTIONS: Selected by the Rams in the third round (97th overall) of the 2019 NFL Draft (4/26/19).

COLLEGE: In his fourth year on campus in 2018, started all 14 games at left tackle after moving over from right tackle in the offseason...named a second-team All-Big 12 selection by league's coaches and media...part of an offensive line unit that won the Joe Moore Award...honorable mention All-Big 12 selection by league's coaches...in 2017, started all 14 games at right tackle... an Academic All-Big 12 Second Team honoree...as a redshirt freshman in 2016, named an honorable mention All-Big 12 pick by

league's coaches...an academic All-Big 12 First-Team honoree... did not play in opener against ULM and then started final 12 games at right tackle...played 594 snaps and allowed two sacks... redshirted as a true freshman in 2016.

PERSONAL: His father, Bobby Joe Evans was the 1994-95 Texas Gatorade High School Player of the Year in basketball and played at OU...brother, Tay played linebacker at OU during 2015 and 2016 seasons...majored in human relations.



TRANSACTIONS: Selected by the Rams in the fourth round (134th overall) of the 2019 NFL Draft (4/27/18).

COLLEGE: Played in 54 games at Washington...totaled 148 tackles (74 solo) in his four seasons of action as a Husky...added 9.5 career sacks, 20.5 tackles for loss, four passes defensed, one fumble recovery and one interception as a collegiate athlete... winner of the 2018 Morris Trophy as the top defensive lineman (as voted by opposing team players) in the Pac-12...played in and started all 14 games as a senior in 2018...finished with a careerhigh 55 tackles and 25 solo stops...matched a single-season best 3.5 sacks for a career-best 31 yards lost...recorded first career interception vs. Stanford...tied his career high with 10 tackles, including two tackles for loss and 1.0 sack at California...for the third straight season, won the L. Wait Rising Defensive Lineman of the Year award at the UW postseason awards banquet...named to the academic All-Pac-12 Second-Team as a junior in 2017...played in and started all 13 games as a junior...earned Second-Team All-Pac-12 honors...posted 30 tackles (16 solo)...posted 2.5 sacks for 11 yards lost...posted a career-high three passes defensed and recovered the lone fumble of his career...finished the win over Rutgers with four tackles and a career-high two pass break-ups...

for the second year in a row, won the L. Wait Rising Lineman of the Year Award at the UW postseason awards banquet...started all 14 games at defensive tackle as a sophomore in 2016...posted a then career-best 35 tackles (21 solo) and established a single-season best 3.5 sacks for 19 yards lost...led UW with seven total tackles, including two for loss, in the win over Portland State... added four tackles, including half of a tackle for loss in the Pac-12 Championship Game win over Colorado...won the first-of-three L. Wait Rising Lineman of the Year Award at the team's postseason banquet...played in all 13 games, with six starts as a redshirt freshman in 2015...earned honorable mention All-Pac-12...made Husky debut in the opener at Boise State...posted 28 tackles (12 solo)...earned first collegiate start at Stanford and recorded two tackles...redshirted as a true freshman in 2014.

PERSONAL: Earned MVP of the Freeway League and first-team All-CIF Southern Section Southwest Division on the defensive line in as a prep in 2013...also earned First-Team All-County from the *Orange County Register* and All-Area honors from the *Whittier Daily News*...earned Third-Team All-State from CalHiSports.com... played running back in short-yardage situations at La Habra High School.

GREG GAINES COLLEGIATE STATISTICS



REGULAR SEASON															
	Ta	ickles		Interceptions								Fumbles			
Year Team	Games	Total	Solo	Asst.	Sacks	Yards	Int.	Yards	Long	TD	PD	FF	FR		
2015 Washington Huskies	s 13	28	12	16	0.0	0.0	0	0	0	0	0	0	0		
2016 Washington Huskies	s 14	35	21	14	3.5	19.0	0	0	0	0	0	0	0		
2017 Washington Huskies		30	16	14	2.5	11.0	0	0	0	0	3	0	1		
2018 Washington Huskies		55	25	30	3.5	31.0	1	0	0	0	1	0	0		
Totals	54	148	74	74	9.5	61.0	1	0	0	0	4	0	1		



TRANSACTIONS: Selected by the Rams in the fifth round (169th overall) of the 2019 NFL Draft (4/27/18).

COLLEGE: Played in 37 games, with 31 starts at right tackle at Wisconsin...former high school quarterback began career at UW as a tight end before moving to offensive line prior to start of training camp in 2016...elected to forgo senior season and declare for 2019 NFL Draft...earned third letter after starting 10 games at right tackle as a junior in 2018...missed final three games of season due to injury...key cog in Badger rushing attack that led the Big Ten and ranked No. 6 nationally, averaging 273.4 yards per game...helped Badgers average 6.2 yards per rushing attempt, the fourth-best mark nationally...as a sophomore in 2017, started all 14 games at right tackle...earned second letter...helped pave the way for RB Jonathan Taylor as he set FBS freshman rushing

record with 1,977 yards...as an offensive line unit, allowed just 1.5 sacks per game, which led the Big Ten...Badgers finished the 2017 season ranked second in Big Ten in rushing offense (222.9 yards per game) and third in total offense (415.0 ypg)...earned first letter after playing in 13 games with seven starts at right tackle as a redshirt freshman in 2016...part of an offensive line that helped Badgers rush for 203.1 yards per game...redshirted as a true freshman in 2015.

PERSONAL: Served as a volunteer coach and food pantry helper...majored in finance, investment and banking...parents are David and Pamela Edwards...father played football at Indiana... cousin, Garrett Edwards, played football at Illinois...great uncle, Ron Leoni, also played football at Illinois.



TRANSACTIONS: Selected by the Rams in the seventh round (243rd overall) of the 2019 NFL Draft (4/27/19).

COLLEGE: Played in 52 games for Penn State...recorded 114 defensive tackles (60 solo), 2.5 tackles for loss and 1.0 sack with the Nittany Lions...snared three interceptions and added five passes defensed in 52 collegiate games...returned 20 kickoffs for 448 yards (22.4 yards/return)...recorded 30 rushing attempts as a redshirt freshman in 2015, amassing 133 yards (4.4 yards per rush)...caught four passes for 43 yards (10.8 yards/reception) in his collegiate career...made 12 starts as a senior in 2018... one-of-10 Penn Staters to enter 2018 having already earned a degree...won the team's Captain Award and shared the Bob Mitinger Memorial Award, as an ultimate teammate who exhibits courage, character and social responsibility his final season on campus...finished senior season with a single-season best 65 tackles (35 solo), 1.0 sack, three interceptions, four passes defensed and a fumble recovery...as a junior in 2017, earned the Captain's Award at the annual team banquet...appeared in all 13 games with one start in 2017...selected team captain prior to the season...made his second career start – and first on defense – at Maryland (11/25), with his only other start coming at running back vs. Indiana in 2015...in 2016, as a sophomore, appeared in 13 games...wore No. 25 in the regular season finale to honor injured senior Von Walker...finished third on the team in special teams tackles (eight)...appeared in 13 games with one start as a redshirt freshman in 2015...one-of-17 redshirt freshmen to see action and one-of-seven freshmen to earn a start...made his first career start vs. Indiana at running back...selected as the John Bruno Memorial Award winner for the team's outstanding member of special teams...recorded 30 rushing attempts, amassed 133 yards (4.4 yards per rush)...caught four passes for 43 yards (10.8 yards/reception).

PERSONAL: Full name is Nicholas Michael Scott...son of Irvin and Lakisha Scott...has two older brothers, Irvin and Leon... brother, Irvin, played cornerback at Holy Cross from 2010-13...volunteered with KEEN Greater D.C. (Kids Enjoy Exercise Now), helping elementary-age disabled students enjoy sports and exercise...graduated in May 2018 with a degree in psychology... pursued a second degree in labor and employment relations his final season at Penn State...interested in a possible career as a sports psychologist...a four-year letterman during his high school career...played his freshman and sophomore seasons at Brookline (Mass.) High School for Head Coach Kevin Mahoney and played his final two seasons at Fairfax High School for Head Coach Kevin Simonds...played running back, quarterback, wide receiver, linebacker, safety and returned kicks during his prep career.

NICK SCOTT COLLEGIATE STATISTICS



REGULAR SEASON Tackles Interceptions **Fumbles** PD Year Team Games Total Solo Asst. Sacks Yards Int. Yards Long TD FF FR 2015 Penn State Nittany Lions 3 5 0 0 8 5 3 0.0 0.0 0 0 0 0 0 2016 Penn State Nittany Lions 8 0 1 0.0 0 0 0 0 0 0.0 2017 Penn State Nittany Lions 13 33 17 16 0.0 0.0 0 0 0 0 0 2018 Penn State Nittany Lions 65 35 10 10 0 16 n n Totals 52 114 60 1.0 10.0 3 16 0



TRANSACTIONS: Selected by the Rams in the seventh round (251st overall) of the 2019 NFL Draft (4/27/19).

COLLEGE: Played in 48 collegiate games at Texas Tech and East Mississippi Community College (36 at Texas Tech, 12 at EMCC)...tallied 379 tackles (200 solo) from his time at Tech and EMCC combined...added 16 passes defenesed, 4.5 sacks, five interceptions, recovered four fumbles and forced an additional two fumbles as a collegiate athlete...as a senior in 2018, named a team captain for second-straight year prior to the season... appeared in 11 games on the season, all starts...ranked among the top linebackers in the country despite battling multiple injuries late in the season...closed the year with 73 tackles (33 solo), which ranked second on the team, the total included 6.5 tackles for a loss, resulting in 14 yards...posted 0.5 sack and added five quarterback hurries in the backfield...led Texas Tech with two fumble recoveries...reached the 10-tackle mark twice and totaled eight or more in four games...as a junior returning to Texas Tech in 2017, elected a team captain prior to the season and then proceeded to start all 13 games at WILL linebacker...sparked a defensive turnaround for the Red Raiders with a team-leading 102 tackles to go along with 2.0 sacks, a pair of interceptions, a forced fumble and a fumble recovery...added four pass breakups and three quarterback hurries...six of his tackles went for a loss, resulting in 28 yards...part of a Tech defense that ranked sixth nationally with 29 forced turnovers on the year...recorded 10 or more tackles in three games, which was tied for the team high... had or shared the team high for tackles in six games, the most on the team...spent 2016 sophomore season as a standout linebacker for East Mississippi Community College...helped lead the Lions to an 11-1 record, including a perfect 6-0 mark in MACJC play...Lions ended the season ranked second in the NJCAA after winning the MACJC title...EMCC was the feature school on the Netflix documentary series "Last Chance U"...earned All-Region 23 and MACJC All-State/North first team honors...ranked eighth in the NJCAA with a team-leading 117 tackles (64 solo)...finished the year tied for 21st nationally with 9.8 tackles per game... registered 2.0 sacks and three tackles for a loss on the year...as a redshirt freshman in 2015, became a regular for the Red Raiders at linebacker and on special teams...ranked second on the team with 87 tackles (45 solo)...ranked ninth in the Big 12 in tackles per game (7.2)...totaled at least 10 tackles in five games on season... redshirted as a true freshman in 2014.

PERSONAL: Born in Dallas, Texas...son of Stacey Hawkins and Keith Allen...has an older brother, Anthony...father played collegiate football as a running back at the University of Texas...a management major at Texas Tech.

DAKOTA ALLEN COLLEGIATE STATISTICS



		REGULAR SEASON												
		Tackles		Interceptions								Fumbles		
Year Team	Games	Total	Solo	Asst.	Sacks	Yards	Int.	Yards	Long	TD	PD	FF	FR	
2015 Texas Tech Red	Raiders 12	87	45	42	0.0	0.0	2	4	4	0	3	0	0	
2016 EMCC Lion	ns 12	117	64	53	2.0	11.0	1	19	19	0	5	1	1	
2017 Texas Tech Red	Raiders 13	102	58	44	2.0	11.0	2	36	26	0	6	1	1	
2018 Texas Tech Red	Raiders 11	73	33	40	0.5	4.0	0	0	0	0	2	0	2	
Totals	48	379	200	179	4.5	26.0	5	59	26	0	16	2	4	



COLLEGE: Appeared in 32 games at Wake Forest in his four-year career...caught 82 passes for 1,162 yards and 10 touchdowns... averaged 14.2 yards per reception...as a senior in 2018, played in 11 games and posted career-bests across the board, finishing with 37 receptions for 541 yards and six touchdowns...in 2017, as a junior, appeared in nine games...totaled 21 receptions for 365 yards and three touchdowns...averaged a career-high 17.4 yards

per reception...as a sophomore in 2016, caught 23 passes for 248 yards and one touchdown...in 2015, as a freshman, appeared in one game, caught one pass for eight yards.

PERSONAL: Attended Oaks Christian High School and was named a team captain for the Lions as a senior...was a member of the 4x100 and 4x400 relay teams as well as a decathlete as a prep...son of David and Leslie Bachman.



COLLEGE: Played in 43 games at Missouri...totaled 476 yards on 44 career receptions...scored six total touchdowns in his collegiate playing career...as a senior in 2018, caught 22 passes for 177 yards and two touchdowns...closed his Mizzou career with a season-high four catches for 35 yards and a score in the AutoZone Liberty Bowl vs. Oklahoma State...as a junior in 2017, was part of a trio of tight ends who played a key role in Mizzou's SEC-leading offense...played in all 13 games with two starts...a big contributor in MU's improved run game, which averaged just under 200 yards per contest...caught six passes on the season for 138 yards and one touchdown...as a sophomore in 2016, caught

16 passes for 161 yards in his first season as a primary tight end... caught three touchdowns...hauled in a season-high four passes for 31 yards and one touchdown, the first of his career, in Mizzou's home opener against Eastern Michigan...as a redshirt freshman in 2015, played in eight games on the season...primarily contributed on special teams...did not register any statistics...redshirted as a true freshman in 2014.

PERSONAL: Earned Second-Team All-Big Six Conference honors in his final high school season...the son of Jerry Blanton and Deanna Thompson...majored in Parks, Recreation and Tourism at Mizzou...father, Jerry, was a standout linebacker at Kentucky and played seven seasons in the NFL with the Kansas City Chiefs.



COLLEGE: Played in 52 games in his four years at Middle Tennessee State...as a senior in 2018, earned First-Team All-C-USA honors...allowed just 2.0 sacks during the 2018 season in over 450 pass attempts by the Blue Raider offense...as a junior in 2017, received honorable mention All-C-USA...named a team captain...started 12 games at right guard...in 2016, as a sophomore, received honorable mention All-C-USA...named Third-Team All-C-USA by Phil Steele...started all 13 games and was a member of an offensive line that had the most pass attempts in C-USA and the fewest sacks allowed...an integral part of an offense that produced a 1,000-yard rusher, a 1,000-yard receiver

and set single-season records in points, touchdowns and total yards...as a freshman in 2015, named to the All-C-USA Freshman Team...played in 13 games with 11 starts (seven at guard, four at tackle)...contributed to the Blue Raider offense setting single-season records in total offense, scoring and passing yards while helping produce the first 4,000-yard passer and two 1,000-yard receivers in the same season for first time in school history.

PERSONAL: Helped lead Florence High School to an 11-3 record and a spot in the semifinals of the state championship his senior year while earning Second-Team All-State honors by the ASWA... the son of Darrell and Sue Anne Brewer...majored in agriculture business at Middle Tennessee state.



COLLEGE: Played in 41 games at Houston...caught 42 passes for 464 yards and eight touchdowns for the Cougars...as a senior in 2018, enjoyed a career-year with 33 receptions for 409 yards and seven touchdowns...his seven touchdowns led all tight ends in the American Athletic Conference...ranked second among tight ends in the league with six receptions of at least 20 yards...as a junior in 2017, appeared in 10 games with two starts...totaled seven

catches for 45 yards...as a sophomore in 2016, saw action in 12-of-13 games...recorded his first career touchdown in a win over UCF...as a redshirt freshman in 2015, appeared in six games for Houston, mainly on special teams...redshirted as a true freshman in 2014.

PERSONAL: Played basketball and ran track at Alief Taylor... member of Alief Taylor's Unity Council...majored in retail consumer science at Houston.



COLLEGE: A graduate transfer from Oklahoma State in 2018, named First-Team All-American tight end by *Pro Football Focus...* named All-Sun Belt Conference First-Team by a panel of Sun Belt coaches and media after leading the conference and ranking third nationally among tight ends with 51 receptions for 577 yards and five touchdowns...his 51 catches during the regular season

ranked sixth among league reception leaders and his 577 receiving yards was ninth...tied for sixth among Sun Belt leaders with five touchdown receptions...added eight rushing attempts for 75 yards and two touchdowns...in 2017, at Oklahoma State, played in eight games and made two starts as a wide receiver...caught four passes for 56 yards in 2017...named a Second-Team Academic All-Big 12 selection.

PERSONAL: Son of Kendra Rodgers and Kenneth Brown.



COLLEGE: Played 47 games for Wake Forest...totaled 2,550 rushing yards on 542 carries (4.7 yards/rush) with 15 touchdowns on the ground...added 306 receiving yards on 34 receptions (9.0 yards/reception)...amassed 2,856 scrimmage yards on 576 touches...averaged 5.0 yards per touch from scrimmage...as a senior in 2018, tallied 775 rushing yards on 159 carries (4.9 yards/rush) with five rushing touchdowns...added 10 receptions for 96 yards...as a junior in 2017, led the team in rushing with 904 yards on 166 rushes (5.4 yards/rush)...tied for the team lead with two

rushes of over 50 yards...one-of-five players in the ACC with a 200-yard rushing game in 2017...ranked sixth in the ACC with four 100-yard rushing games...in 2016, as a sophomore, led the Deacons with 626 yards rushing on 151 carries (4.1 yards/rush)... posted a career-best 143 yards receiving on 13 receptions...as a freshman in 2015, tallied 245 rushing yards on 66 carries (3.7 yards/rush)...returned three kickoffs for 45 yards.

PERSONAL: Named South Carolina's Mr. Football for 2014... named offensive MVP in the Shrine Bowl of the Carolinas...son of Matthew Sr. and Tironza Colburn.



COLLEGE: A two-time All-American Athletic Conference honoree... in his four-year career, played in 47 games...totaled 187 tackles, 21 tackles for loss...added 8.5 sacks, four passes defensed and two forced fumbles...as a senior in 2018, received Second-Team All-American Athletic Conference honors...UC's defense led the American Athletic Conference in total defense, scoring defense and rushing defense...finished with 53 tackles, 7.5 tackles for loss, 3.5 sacks, four QB hurries and a pair of pass break ups...in 2017, as a junior, earned honorable mention All-American Athletic

Conference accolades...started 12 games at defensive tackle... posted career highs with 63 tackles, eight tackles for loss...posted a team-high 3.5 sacks...established a career-best 10 tackles and a QB hurry against UConn in the season finale...as a sophomore in 2016, played in all 12 games...finished with 59 tackles, 4.5 tackles for loss, two forced fumbles, 1.0 sack and one pass defensed... in 2015, as a freshman, saw the field in nine-of-12 games on the season...totaled 12 tackles.

PERSONAL: Prepped at Bedford High School where he was coached by Sean Jackson.



COLLEGE: Played in 35 games in his four years at Texas A&M... registered 112 tackles (55 solo)...added 23.5 tackles for loss and 17.0 sacks resulting in 90 yards lost...as a senior in 2018, started all 13 games and led the Aggies and was tied for sixth in the SEC with 6.5 sacks resulting in 34 yards lost...ranked third in the SEC tackles for loss with 10.5 for 38 yards...led the Aggies with five QB hurries...in 2017, as a junior, led the team with 10.5 sacks and was second in tackles for loss at 12.0...ranked fourth on the team with 56 tackles...named SEC Defensive Lineman of

the Week after recording five tackles, 2.0 sacks and a QB hurry against Arkansas...as a sophomore in 2016, transitioned from linebacker to defensive end...played in four games...contributed three tackles, including one for a loss of nine yards...added a QB hurry...as a freshman in 2015, contributed three tackles while seeing action in five games.

PERSONAL: Coached by Joey McCullough at Plano East High School...earned All-District honors for three seasons...named All-Collin County Utility Player of the Year by *The Plano Courier* after making 42 tackles, 2.0 sacks and 32 QB pressures, while seeing action at defensive end, linebacker and running back.



COLLEGE: Played 44 games in his Hawkeye career...posted 153 tackles (85 solo), 20 passes defensed, seven interceptions returned for 79 yards, four tackles for loss and one forced fumble...in 2018, as a senior, led the team in tackles with 89 (49 solo)...tied for second in the Big Ten and ranked 16th nationally with four interceptions...tied for the team lead with seven passes defensed and four interceptions...an Academic All-Big Ten honoree...honorable mention All-Big Ten by league coaches and media...named team captain for the defense...as a junior in 2017,

collected 58 tackles (31 solo)...added three interceptions and six pass break-ups...an Academic All-Big Ten honoree and Big Ten Distinguished Scholar Award recipient...in 2016, as a sophomore, saw action in all 13 games, primarily on special teams...recorded four solo tackles...an Academic All-Big Ten honoree...given the team hustle award for his special teams efforts...as a redshirt freshman in 2015, played in five games and recorded two tackles (one solo)...redshirted as a true freshman in 2014 after joining the program as a walk-on.

PERSONAL: The son of Sheila and Steve Gervase...high school coach was Wade King...majored in finance at Iowa.



COLLEGE: Attended Utah State in 2018 as a graduate student after spending four seasons, including a redshirt year in 2014, at Southern California...in 2018, started all 13 games as a graduate transfer...finished the season with 44 receptions for 689 yards (15.7 yards/reception) and six touchdowns...ranked second on the team in every receiving category...his average of 15.7 yards per catch ranked seventh in the Mountain West...his six receiving touchdowns were 10th in the conference...recorded a team-best three 100-yard receiving games during the season, including a career-high 151 yards on six receptions against North Texas... at USC in 2017, played 10 games for the Trojans...caught eight passes for 98 yards...added one rush for four yards...in 2016, as a sophomore, saw action as a backup wide receiver and played on

special teams...appeared in all 13 games...had eight receptions for 116 yards (14.5 yards/reception)...rushed for 12 yards on four carries (3.0 yards/rush)...threw one incomplete pass...worked as a quarterback, his original position when he enrolled at USC, during 2016 spring drills and prior to the Rose Bowl...as a redshirt freshman in 2015, appeared in all 14 games as a wideout with three starts...posted 10 catches for 105 yards (10.5 yards/reception)...added three carries for seven yards (2.3 yards/rush)... completed three-of-four passing attempts for 127 yards with a touchdown off of receiver throwbacks.

PERSONAL: Son of Richard Greene III and Stacey Greene...has one brother.....majored in communications at USC...pursued a master's degree in technology and engineering education in his one season at Utah State.



COLLEGE: Played in 28 games at Villanova...as a senior in 2018, started all seven games played before suffering a season-ending injury...in 2017, as a junior, was the recipient of the CAA Commissioner's Academic Award...started all 11 games at tackle...as a sophomore in 2016, saw action in seven games...

named to the CAA Football All-Academic Team...as a redshirt freshman in 2015, saw limited playing time...redshirted his first year on campus in 2014.

PERSONAL: A communications major at Villanova...earned two varsity letters in football and basketball as a prep...youngest of two sons of Ronald and Melissa Hitner.



COLLEGE: Started all 38 games played in his three years at Youngstown State...spent his freshman year at Independence Community College...as a senior in 2018, Hrynkiewicz received Second-Team All-MVCF honors for the second-straight year... started all 11 games at center...played every snap in 10 games... helped block for Tevin McCaster who rushed for 1,235 yards on the year...YSU averaged 382 yards of total offense per game... as a junior in 2017, named Second-Team All-MVFC and Second-

Team Academic All-MVFC...started all 11 games at center... YSU averaged 222.5 yards rushing per game...in 2016, as a sophomore, started all 16 games at center...named to the MVFC's All-Newcomer Team...worked with four quarterbacks during the year, including three different starters...played every snap in 14 games at center...helped block for two 1,000-yard rushers and an offense that averaged 242.7 yards rushing and 422.9 yards of total offense per game.

PERSONAL: Named First-Team Mid-State All-Watchung Division selection as a senior at Immaculata High School.



COLLEGE: Played four seasons for the Delta Devils, beginning in 2015...registered 164 career tackles...posted 21 tackles for loss and 3.0 sacks...as a senior in 2018, was named a team captain... recorded 56 tackles on the season, including eight tackles in two different games...in 2017, as a junior, played 10 games...recorded

48 tackles (18 solo)...added 4.5 tackles for loss...forced two fumbles...as a sophomore in 2016, recorded 30 tackles (11 solo) in 10 games played...recorded 3.5 tackles for loss, including 1.0 sack...recovered one fumble...as a true freshman in 2015, posted 22 tackles (10 solo)...added 4.5 tackles for loss, including 1.0 sack...recovered one fumble.

PERSONAL: A native of Riverside, Calif.



COLLEGE: Played 37 games over the course of his four-year playing career at Dartmouth...a three-year starter for the Big Green...a two-time First-Team All-Ivy League honors...as a senior in 2018, the Dartmouth offense flourished with the three-time captain starting every game at left tackle...the Big Green ranked 11th among FCS teams in rushing with 254.7 yards per game... ranked sixth in fewest sacks allowed (7.0)...Dartmouth also ranked in the top 20 nationally in scoring offense at 34 points per game for the 2018 campaign...in 2017, as a junior, started all 10 games at left tackle...named All-Ivy League First Team on the offensive line...recipient of the team's Jake Crouthamel Award, given to the underclassman who has contributed the most to the success of the team...anchored an offensive line that allowed Dartmouth to rank in

the top half of the Ivy League in scoring, rushing, passing and total yards...as a sophomore in 2016, received All-Ivy League honorable mention on the offensive line...started each of the final eight games at left tackle...part of the line that yielded the fewest sacks (13.0) in the Ivy League while protecting a passing game that produced the most yards (2,787)...as a freshman in 2015, saw action in eight games with one start...part of the regular rotation on the offensive line, predominantly playing the left tackle position.

PERSONAL: Full name is Matthew Wallace Kaskey...born on St. Patrick's Day in 1997...son of Bruce and Christy Kaskey, has a pair of brothers and a sister...uncle F.J. Fee played for Coach Teevens' 1991 Ivy League champion...his family's business produces popular Kaskey Kids sports figures including the "Football Guys".



COLLEGE: Played 48 career games at Eastern Washington... finished with 267 tackles with 3.0 sacks and two interceptions...as a senior in 2018, one-of-four Eagle seniors named a co-captain... led the Eagles with 115 tackles...as a junior in 2017, named to the Big Sky Conference All-Academic team...started and played in Eastern's last eight games at inside linebacker....finished with 66 stops...in 2016, as a sophomore, named to the Big Sky Conference All-Academic team...posted 67 tackles and 1.5 sacks in 14 games played...made his starting debut as an injury replacement against top-ranked and five-time defending FCS champion North Dakota State...as a true-freshman in 2015, played in all 11 games... named to the Big Sky Conference All-Academic team...finished with 19 tackles and an interception...had an interception and six tackles in a 45-28 victory over Idaho State, the same in which his brother, Cooper, had 14 catches for 161 yards and a pair of touchdowns.

PERSONAL: The son of Craig and Karin Kupp, who were both inducted into the Pacific Lutheran University Hall of Fame in 2003...Karin (formerly Karin Gilmer) was a soccer player and Craig played football....Craig, was a fifth-round draft pick by the New York Giants in 1990 and played in 1991 for the Phoenix Cardinals and the Dallas Cowboys....Ketner's great-uncle, Jeff Kupp, lettered as an offensive lineman at Eastern from 1982-84 during EWU's transition from NAIA to the FCS (then known as I-AA)....Ketner's grandfather, Jake Kupp, was an offensive lineman for UW and was drafted in the ninth round of the 1964 NFL Draft by the Dallas Cowboys and played from 1964-75 as a guard with Dallas, the Washington Redskins, Atlanta Falcons and the New Orleans Saints...Jake was named to the NFL All-Rookie team and was a five-time captain for the Saints...Ketner is the younger brother of Rams WR Cooper Kupp.



COLLEGE: Lettered four seasons for the Duke Blue Devils... appeared in 49 career games with 37 starts...caught 124 passes for 1,272 yards (10.26 yards/reception)...posted nine touchdowns... tallied four rushing attempts for 10 yards...as a senior in 2018, started all 13 games for the second-consecutive season...named a captain...totaled 51 receptions for 604 yards...hauled in five touchdowns...rushed twice for four yards...finished the season ranked 11th in the ACC in receptions per game, 12th in receptions, 15th in receiving yards and tied for 17th in receiving touchdowns... in 2017, as a junior, started all 13 games...caught 39 passes for 367 yards and one touchdown...rushed once for three yards... an

Academic All-ACC selection...in 2016, as a sophomore, played all 12 games with 11 starts...caught 34 passes for 301 yards and three touchdowns...rushed once for three yards...tied for the team lead in touchdown receptions and ranked second on the club in receptions...as a freshman in 2015, played 11 games as a cornerback...returned one kickoff for 16 yards...credited with three tackles, while on the field for 95 snaps...a member of the 2015 and 2016 Duke Baseball team.

PERSONAL: Graduated from Duke in May of 2017 with a degree in African/African American studies along with a certificate in marketing and management...pursued a master's degree in liberal studies his final year on campus...son of Heith and the late Angela I lovd



COLLEGE: Played in 44 total games in his four years at Georgia... registered 160 tackles (79 solo) with 2.0 sacks...in 2018, as a senior, saw action in all 14 games, with eight starts...tallied 44 tackles on the season...finished fourth on the team with 4.5 tackles for loss...as a junior in 2017, played in nine games, starting seven of them...recorded 35 total stops, including 2.5 tackles for loss...added three QB pressures...in 2016, as a sophomore,

started nine-of-10 games played...ranked second on the team with 59 tackles, despite missing the last three regular-season games due to injury...posted a career-best 10 tackles vs. Tennessee, including 1.0 sack and 2.5 tackles for loss...as a freshman in 2015, played in 11 games with two starts...finished with 22 tackles...first-career start came at Georgia Tech...enrolled at UGA in January of 2014.

PERSONAL: A communication studies major at Georgia...recipient of the Virginia and Kenneth McCall Football Scholarship.



COLLEGE: In his three seasons at Delaware, totaled 283 tackles... currently ranks 22nd all-time at Delaware in total tackles...earned First-Team All-CAA honors all three years as a Blue Hen...in 2018, earned All-American accolades after recording 131 tackles on the year, the fifth-most in a single-season ever by a Delaware player... named a finalist for the Buck Buchanan Award, given to FCS' top defensive player...as a junior in 2017, started all 11 games at outside linebacker for the Blue Hens named First-Team All-CAA... finished the season ranked first on the team in tackles with 89 (34 solo)...added 1.5 sacks, seven tackles for loss, one forced fumble, one fumble recovery, one interception, three pass breakups... blocked one kick on special teams...fielded one punt return for 20 yards...in 2016, started all 11 games at outside linebacker after transferring from Penn State...earned honorable mention Hero

Sports Sophomore All-American honors....named Second-Team All-CAA honors...finished second on the team with 63 tackles (36 solo)...added 1.0 sack, 4.5 tackles for loss, two interceptions, one pass breakup and two forced fumbles, one fumble recovery, and a blocked kick...in 2015, at Penn State, started at outside linebacker in 11 games as a redshirt freshman...earned First-Team Freshman All-Big 10 and Second-Team Freshman All-American honors... ranked fourth on the team with 67 tackles...added 5.5 tackles for loss and an interception...redshirted as a true freshman at Penn State in 2014.

PERSONAL: Reeder was an honor student as a finance major at Delaware...career objective is to work in real estate investment and development...his father, Dan, played fullback and linebacker at Delaware and played two seasons in the NFL with the Los Angeles Raiders (fifth-round draft pick) and Pittsburgh Steelers as a fullback.



COLLEGE: A three-year starter on the San Jose State defensive line...started 36-of-47 games played...owned a 20-consecutive start-streak from 2016 to 2017...played defensive line and spent some time on the offensive side of the ball as a blocking running back...as a senior in 2018, started all 12 games...named honorable mention All-Mountain West...credited with 49 tackles, the fourthmost by a Mountain West defensive lineman...finished second on the team with 8.5 tackles for loss...created two forced fumbles and recovered one fumble...in 2017, as a junior, started all 12 games played...tied for second on the team with 2.0 sacks...saw playing time as a blocking running back in short-yardage situations against Cal Poly...in 2016, as a sophomore, was the only Spartan defender

to start all 12 games during the season...one of only two players on the team to start every game...led all San Jose State defensive linemen with 56 tackles...one-of-two Spartan defensive linemen to register at least one tackle in every game...as a redshirt freshman in 2015, served as a reserve defensive tackle and special teams player...saw action in 11 games...most of his playing time was on the special teams' punt team...credited with six tackles and one tackle for loss on the season...redshirted as a true freshman in 2014.

PERSONAL: Graduated in May 2018 as a communication studies major...was the first member of his immediate family to earn a bachelor's degree...began graduate work in interdisciplinary studies with the goal of becoming a sports broadcaster...a native of Los Angeles...prepped at Narbonne High.



COLLEGE: Played in 44 games at Eastern Washington...totaled 156 receptions for 2,233 yards and 18 touchdowns...returned 48 kicks for the Eagles, totaling 1,114 yards and averaged 23.2 yards per kickoff return...added three kick returns of 40-plus yards in his college career...as a senior in 2018, played in 15 games for the Eagles...posted 1,379 yards on 84 receptions...scored 11 receiving touchdowns...averaged 16.4 yards per reception and 91.9 yards receiving per game in his final season at Eastern...earned First-Team All-Big Sky accolades...as a junior in 2017, named Third Team All-Big Sky honors...started EWU's first 10 games as a wide receiver and played in a total of 11 games in 2017...finished the season with 693 yards on 59 receptions with five touchdowns...as

a sophomore in 2016, played in eight games as a wide receiver and kick returner...missed six games with an injury suffered on a 65-yard kickoff return against UC Davis...caught six passes for 64 yards...returned 15 kickoffs for 379 yards...in 2015, as a redshirt freshman, finished with with 772 all-purpose yards...played in 10 games with one start...finished the year with seven catches for 97 yards...added 680 yards on 31 kickoff returns...ranked eighth in the Big Sky with a 21.9 average per return, with a long of 47...the 680 return yards ranked as the 10th-most in school history.

PERSONAL: Prepped at Deer Valley High...communication studies major at Eastern...parents are Marcus and Batala Webster...has a twin brother, Nzuzi, who played cornerback for the Eagles...mother, Batala, is a native of the Democratic Republic of the Congo.