

# **RADERS WEEKLY INFORMATION PACKET**Oakland Raiders at New Orleans Saints



# Friday, Aug. 16, 2013 | 5 p.m. | Mercedes-Benz Superdome



Albins

### **GAME PREVIEW**

ADDIRS

The Oakland Raiders begin the road portion of their preseason schedule when they travel to New Orleans to take on the Saints on Friday, August 16. Kickoff for the contest is set for 5:00 p.m. PT. These two teams faced each other during the 2012 regular season in Oakland, with the Saints winning, 38-17.

Oakland is coming off a victory in their preseason opener last week over the Dallas Cowboys, 19-17. Oakland's defense limited the Cowboys' offense to 291 yards in the game and just 70 yards rushing. The Raiders received strong games from rookies **LB Sio Moore** (two tackles and one sack), **WR Brice Butler** (two receptions for 70 yards and one TD) and **QB Matt McGloin** (4-of-7 for 78 yards and one TD).

The Saints are also coming off a victory in their preseason opener, a 17-13 win over the Kansas City Chiefs. New Orleans produced a strong showing on offense, totaling 427 yards of offense, including 308 through the air. **QB Luke McCown** led the New Orleans attack, finishing 18-of-28 for 216 yars and two TDs. The Saints finished the 2012 season at 7-9.

Following this week's game, the Raiders will return to Oakland to play Chicago, while the Saints will travel to Houston to take on the Texans.

# 2013 SCHEDULE/RESULTS

Oakland Raiders (1-0)

PRESEASON		
Fri., Aug. 9	DALLAS COWBOYS	W, 19-17
Fri., Aug. 16	at New Orleans Saints	5:00 p.m. PT
Fri., Aug. 23	CHICAGO BEARS	7:00 p.m. PT
Thu., Aug. 29	at Seattle Seahawks	7:00 p.m. PT
REGULAR SEASO	IN	
Sun., Sept. 8	at Indianapolis Colts	
Sun., Sept. 15	JACKSONVILLE JAGUARS	1:25 p.m. PT
Mon., Sept. 23	at Denver Broncos	
Sun., Sept. 29	WASHINGTON REDSKINS	
Sun., Oct. 6	SAN DIEGO CHARGERS	
Sun., Oct. 13	at Kansas City Chiefs	10:00 a.m. PT
Sun., Oct. 20	Open Date	
Sun., Oct. 27	PITTSBURGH STEELERS	
Sun., Nov. 3	PHILADELPHIA EAGLES	
Sun., Nov. 10	at New York Giants	
Sun., Nov. 17	at Houston Texans	
Sun., Nov. 24	TENNESSEE TITANS	
Thu., Nov. 28	at Dallas Cowboys	
Thu., Dec. 8	at New York Jets	
Sun., Dec. 15	KANSAS CITY CHIEFS	
Sun., Dec. 22	at San Diego Chargers	
Sun., Dec. 29	DENVER BRONCOS	1:25 p.m. PT

### 

Date: Friday, Aug. 16 Kickoff: 5:00 p.m. PT Site: Mercedes-Benz Superdome (1975) Capacity/surface: 73,208/UBU-Speed Series-S5-M Synthetic Turf

Regular Season: New Orleans leads, 6-5-1 Postseason: N/A Preseason: New Orleans leads, 3-2



# 🐨 QUOTING

"Obviously, you are always going to look at the game and think there are

certain things you can improve on. When it's your first game of the year, we have a lot of improving to do. ... We have a lot of things that are positives, but we also have a lot of things we need to work on." -- Raiders Head Coach Dennis Allen

# 🐨 BROADCAST INFORMATION 🐨

#### **TELEVISION**

KTVU/KICU Play-by-play: Greg Papa Color analyst: Tom Flores, Jim Plunkett Sideline: J.T. the Brick Executive Producers: Vittorio DeBartolo, Brad Phinney Producer: Mark Shah Director: Mike Levy

#### **ENGLISH RADIO**

Raiders Radio Network (35 stations) Flagship: 95.7 The Game/102.1 KFOX (Friday's game will be on KFOX 102.1) Play-by-play: Greg Papa Color analyst: Tom Flores, Jim Plunkett

S.







# RAIDERS VS. SAINTS



				<u> </u>
2	2012 STA	TIST	ICS	
Team Categories	<u>Oaklar</u>	nd Rank	New Orleans	Rank
Turnover Margin	-7	23	2	14t
Points Scored (PPG)	18.1	26	28.8	3
Points Allowed (PPG)	27.7	28	28.4	31
Total Offense (YPG)	344.0	18	410.9	2
Rushing (YPG)	88.8	28	98.6	25
Passing (YPG)	255.2	8	312.3	1
Total Defense (YPG)	354.5	15	440.1	32
vs. Rush (YPG)	118.6	18t	147.6	32
vs. Pass (YPG)	235.9	20	292.6	31
Third-Down Offense	35.0	26	44.0	4
Third-Down Defense	39.2	20	38.5	16
Red-Zone Offense	42.9	30	68.4	2
Red-Zone Defense	55.6	20	55.7	21
Individual	<u>Oakland</u>	<u>Rank</u>	New Orleans	<u>Rank</u>
Rushing N	lcFadden (707)	27t	Ingram (602)	31
Passer Rating	Palmer (85.3)	16	Brees (96.3)	8
Receptions	Myers (79)	18t	Graham (83)	13t
Rec. Yds		38	Colston (1,154)	13
Sacks	Houston (4.5)	-	Jordan (8.0)	29t
Interceptions	Four tied (2)	-	Two tied (3)	29t

# **NOTABLE CONNECTIONS**

#### Pro Connections

- Raiders Head Coach Dennis Allen was a member of the Saints' coaching staff for five seasons (2006-10). Allen was the assistant defensive line coach from 2006-07 and the defensive backs coach from 2008-10, helping New Orleans win Super Bowl XLIV.
- Raiders special teams coordinator Bobby April served in the same capacity with the Saints from 1996-99.
- Raiders CB Tracy Porter was originally selected by the Saints in the second round of the 2008 NFL Draft and spent four seasons with the team. Porter made one of the most memorable plays in franchise history, interecepting Colts QB Peyton Manning in the latter stages of Super Bowl XLIV and returning it for a touchdown to seal the victory.
- Raiders S Usama Young was a third-round draft pick in the 2007 NFL Draft by the Saints. In four seasons in New Orleans, Young appeared in 52 games, totaling 64 tackles and three interceptions.
- Raiders **T Alex Barron** was a member of the Saints during the 2011 season, spending most of it on Injured Reserve.
- Saints defensive coordinator Rob Ryan served in the same capacity with the Raiders from 2004-08.
- Saints **CB Chris Carr** originally signed with the Raiders as an undrafted free agent in 2005 and played three seasons in Oakland (2005-07).

#### **College Connections**

- Raiders **QB Matt Flynn** went to LSU from 2003-07, leading the Tigers to the 2007 BCS National Championship as a starter.
- Saints **OLB Chase Thomas** attended Stanford from 2008-12, appearing in 52 games for the Cardinal.

#### Saints From California

 There are 11 Saints players from California: QB Ryan Griffin (Westlake Village), QB Seneca Wallace (Rancho Cordova), CB Dion Turner (Hanford), FB Jed Collins (Mission Viejo), OLB Eric Martin (Moreno Valley), Brian de la Puente (San Clemente), T Charles Brown (Chino Hills), DE Akiem Hicks (Fair Oaks), WR Kenny Stills (Carlsbad), OLB Victor Butler (Rialto), DE Kenyon Coleman (Alta Loma).

#### **Raiders From Louisiana**

• There are four Raiders from Louisiana: **special teams coordinator Bobby April** (New Orleans), **CB Tracy Porter** (Port Allen), **RB Jeremy Stewart** (Baton Rouge) and **LB Eric Harper** (Marrero).

<b>KEY NOTES &amp; NUMBERS</b>	a la
786	

The Raiders and Saints combined to produce **786** yards of total offense in their regular season meeting last year, including 312 passing yards by Oakland. The Raiders' 404 total yards was their fifth-highest output of the 2012 season.

#### <u>13</u>

While he was the defensive backs coach for the Saints, Raiders Head Coach Dennis Allen led a unit that gave up an NFL-low 13 touchdown passes in 2010.

#### <u>3</u>

Currently there are **three** members of the Raiders organization who were with the Saints when they won Super Bowl XLIV in 2009. The three are **Head Coach Dennis Allen** (then defensive backs coach), **CB Tracy Porter** and **S Usama Young**.

#### Woodson's Picks

The Raiders brought back one of their own this offseason, re-signing former Oakland first-round pick **DB Charles Woodson**. Woodson, who was named the NFL's Defensive Player of the Year in 2009, ranks second among active players with 55 interceptions.

<u>Rank</u>	<u>Player</u>	<u>INTs</u>	INT Return Yds.
1.	S Ed Reed	61	1,541
2.	DB Charles Woodson	55	896
3.	CB Champ Bailey	52	464
4.	CB Asante Samuel	50	725
5.	CB DeAngelo Hall	39	389

<b>?</b> 20	<b>D1</b> 2	2	AFC	WE	ST S	STA	ND	IN	GS	
<u>Teams</u>	W	L	Home	Road	Div.	Con.	PF	PA	Streak	Last 5
Denver	13	3	7-1	6-2	6-0	10-2	481	289	W11	5-0
San Diego	7	9	3-5	4-4	4-2	7-5	350	350	W2	3-2
Oakland	4	12	3-5	1-7	2-4	4-8	290	443	L2	1-4
Kansas City	2	14	1-7	1-7	0-6	0-12	211	425	L4	1-4
RADDERS		VA				Εn		-		

	SCHEDULE 😻
Tuesday, Aug. 13	
2:50 - 5:15 p.m	Practice, open to media;
	Videography/photography limited
5:15 p.m. (approx.)	Head Coach Dennis Allen available
	Most players available upon request
Wednesday, Aug. 14	
9:20 - 11:40 a.m.	
11.10 (	Videography/photography limited
11:40 a.m (approx.)	Head Coach Dennis Allen available
	Most players available upon request
Thursday, Aug. 15	Availablity by request only
linaready, ragi re	(24 hours in advance)
Friday, Aug. 16	(
	Oakland Raiders vs. New Orleans Saints
Saturday, Aug. 17	No availability
Sunday Ave 40	
Sunday, Aug. 18 2:50 - 5:15 p.m. (approx.)	Practice, open to modia:
2.50 - 5.15 p.m. (approx.)	Videography/photography limited
5.15 p m (approx)	
	Most players available upon request
Monday, Aug. 19	To be announced
All times are Pacific and subject to	change.



# **RAIDERS VS. SAINTS**

	_	$\sim$		_
R	A	D	Æ	
Ĉ	X		Ś	
1	Îe	2	1	1
1	N.	41	Ζ.	/
	-	, al	57	
	~			

# **THE HEAD COACHES**



#### **Raiders Head Coach Dennis Allen**

When Dennis Allen became the 18th head coach in Raiders history on Jan. 30, 2012, he promised to field a tough, smart, disciplined and committed football team, noting that organizations win games in the National Football League by more than talent alone.

Allen, 40, is the NFL's youngest head coach, more than six months younger than the league's previously youngest coach, Pittsburgh's Mike Tomlin.

In 2012, his first year as a head coach at any level, Allen guided an Oakland team in transition, posting a 4-12 mark. The 2012 Raiders were defined by offensive, defensive and special teams units that improved throughout the season, laying a foundation for future success.

With 17 years of combined coaching experience at the college and professional levels, Allen enters his 12th NFL season. On six occasions during his 10 years as an NFL assistant, his team earned a playoff berth: 2002, 2004, 2006, 2009, 2010 and 2011. And four of those trips came after division championships: The NFC South with Atlanta in 2004 and New Orleans in both 2006 and 2009, and the AFC West with Denver in 2011.

His résumé also includes football's ultimate prize, a Super Bowl XLIV ring he earned by helping the Saints beat season MVP Peyton Manning, who threw for more than 4,500 yards with 33 touchdowns, and the Indianapolis Colts to conclude the 2009 campaign.

The NFL's second-youngest defensive coordinator when the Broncos hired him in 2011, he coordinated a defense that helped Denver parlay an AFC West crown into a Wild Card win and a date in the Divisional round. During his only year in Denver, despite starting three rookies most of the season, the Broncos improved 12 spots over 2010 in overall defensive ranking (from 32nd to 20th) and bettered their points allowed by eight spots (from 32nd to 24th).

Prior to joining the Broncos, Allen was an assistant coach for five seasons with New Orleans, first as assistant defensive line coach (2006-07), then as defensive backs coach (2008-10). Under Allen's direction in 2010, the Saints' secondary allowed an NFL-low 13 touchdown passes while ranking fourth in the NFL in net passing yards per game (193.9).

In 2009, Allen tutored a secondary that played a key role in helping the Saints to their first Super Bowl victory. His unit accounted for an NFL-high six interception returns for touchdowns and totaled 22 picks en route to their championship.

In 2008, his first year as secondary coach, Allen helped the Saints overcome season-ending injuries to both starting cornerbacks and contributed to a defense that held five opponents under 200 yards passing.

Allen assisted in tutoring the Saints' defensive line from 2006-07, helping defensive end Will Smith become a Pro Bowler in 2006 after posting 10½ sacks and forcing three fumbles.

He originally entered the NFL coaching ranks with Atlanta in 2002, spending four seasons with the Falcons as a defensive assistant. During his stint in Atlanta, the Falcons qualified for the playoffs twice—as a wild card in 2002 and as NFC South champs in 2004—and played in the NFC Championship in 2004.

Allen kicked off his football coaching career in 1996 as a graduate assistant at his alma mater, Texas A&M, where he was a four-year letterman as a safety. He worked with Aggies defensive backs for four seasons before coaching the secondary at the University of Tulsa from 2000-01.

	Coaching Background						
Years	College/Pro Team	Position					
1996-99	Texas A&M University	Graduate Assistant					
2000-01	University of Tulsa	Secondary					
2002-05	Atlanta Falcons	Defensive Assistant/					
		Quality Control					
2006-07	New Orleans Saints	Assistant Defensive Line					
2008-10	New Orleans Saints	Secondary					
2011	Denver Broncos	Defensive Coordinator					
2012-13	Oakland Raiders	Head Coach					



Sean Payton was named the 14th head coach in New Orleans Saints history on January 18, 2006. Since coming to New Orleans, Payton has led the Saints to four playoff berths, three NFC South division titles and the franchise's first World Championship with a 31-17 win over the Indianapolis Colts in Super Bowl XLIV.



Payton has a 67-37 overall record (.644), including a 5-3 postseason mark (.625) after the franchise had won only one playoff game prior to his arrival. Throughout his tenure, Payton holds the franchise's top winning percentage (.644) for a head coach and ranks sixth among current NFL head coaches (min. 50 games). The 2009-11 seasons under Payton marked the most successful stretch in team history as New Orleans posted a 41-14 mark (.759) including the postseason, the most victories in the NFL.

Payton's presided over the NFL's most prolific offense, leading the league in net yards per game in 2006, 2008, 2009 and 2011 and finishing first in scoring in 2008 and 2009. These are the only four times the Saints have led the NFL in offense. In franchise history, the Saints have scored at least 45 points on 15 sepa- rate occasions with 11 of these outputs occurring under Payton's watch. He has also sent a total of 26 selections to the Pro Bowl and earned the honor of coach- ing the NFC squad following the 2006 season.

During his career, Payton has had particular success tutoring quarterbacks. Drew Brees has thrived since arriving in New Orleans, as he holds or has tied a total of 25 club career, single-season and single-game records, eight of them NFL marks. Since signing with the Saints, Brees has completed 2,910 of 4,340 attempts (67.1%) for 33,571 yards with 244 touchdowns and a 98.2 passer rating. In 2011, he enjoyed one of the most prolific seasons in NFL history by a signal-caller as he completed 468-of-657 passes (71.2%) for 5,476 yards with 46 touchdowns and a 110.6 rating. Brees helped engineer the club's Super Bowl XLIV Championship campaign with his outstanding play, when he finished first in the league with a then-NFL record 70.6% completion percentage and also led the league with a then-career-high 109.6 rating and 34 touchdowns. In the postseason, the Super Bowl MVP threw for eight scores with no interceptions, playing mistake-free football on the way to the World Championship.

In 2009, en route to the Super Bowl XLIV title, Payton guided the Saints to the team's second NFC South title in four seasons with a 13-3 record. Along the way the Saints set a franchise-record for most regular season wins in a season (13). Their 16 overall victories were the most for a club in the history of the franchise. Payton once again was named as the top head coach in the NFL by numerous media outlets and recognized football chapters. The Saints finished as the NFL's top-ranked offense (sixth in rushing and fourth in passing) for the second straight year. New Orleans also ranked second in the league in opponent red zone touchdown percentage (39.3%). The Saints set what were then team records in scoring (510) and touchdowns (64) under Payton's watch and battled through the postseason with victories over Arizona (NFC Divisional Playoff) and Minnesota (NFC Championship) en route to Super Bowl XLIV. A club-record seven players were named to the Pro Bowl – Brees, Evans, center Jonathan Goodwin, Harper, safety Darren Sharper, tackle Jon Stinchcomb and Jonathan Vilma.

#### **Coaching Background** College/Pro Team Position Years 1988-89 ..... San Diego State Offensive Assistant 1990-91 ..... Indiana State QBs/WRs Coach 1992-93 ..... San Diego State Running Backs Coach 1994-95 ..... Miami (Ohio) Offensive Coordinator 1996..... Illinois Quarterbacks Coach 1997-98 ..... Philadelphia Eagles Quarterbacks Coach 1999-02 ..... New York Giants Offensive Coordinator 2003-05 ..... Dallas Cowboys Asst. Head Coach/QB's 2006-2013 ..... New Orleans Saints Head Coach



# **RAIDERS VS. SAINTS**

**ک**ر



# **SAINTS SNAPSHO**

**Overview:** The New Orleans Saints are coming off a 2012 campaign where they finished 7-9, tied for second in the NFC South. Head coach Sean Payton was suspended for the entirety of the 2012 season by the NFL and assistant head coach/linebackers coach Joe Vitt acted as interim head coach. Tom Benson has been the owner of the Saints since 1985.

**Offense:** Led by former MVP and Super Bowl champion QB Drew Brees, the New Orleans offense was among the top ranked in the NFL in 2012. The Saints scored 461 points, which was third most in the league. Brees had another stellar year in which he threw for 5,177 yards and 43 TDs, leading the league in both categories..

**Defense:** The defensive unit will look for rebound after their 2012 season. Overall they were ranked 31st in the NFL and allowed an NFL record 7,042 yards during the season. DT Cameron Jordan led the defense with eight sacks. New defensive coordinator Rob Ryan will lead the unit this year.

	ALL-TIME	<b>SERIES</b>	
<b>Oakland Raiders vs.</b> Regular Season: New Postseason: N/A Raiders At Home: 3-3 Raiders On Road: 2-3	Res Contraction		
	Last Five M	eetings	
<u>Date</u>	Location	Winner	<u>Score</u>
11/18/12	Oakland	Saints	38-17
10/12/08	New Orleans	Saints	34-3
10/24/04	Oakland	Saints	31-26
11/19/00	New Orleans	Raiders	31-22
11/09/97	Oakland	Saints	13-10

# **STANDOUTS VS. SAINTS**

#### **DE Andre Carter**

- In seven career games vs. the Saints, Carter has posted 31 tackles (25 solo), five sacks, one forced fumble, one fumble recovery and one pass defensed.
- As a member of the 49ers in 2001, Carter had six solo tackles, to go along with two sacks and a forced fumble.

#### CB Mike Jenkins

 In three career games vs. New Orleans as a Dallas Cowboy, Jenkins has six tackles, one interception and three passes defensed.

#### FB Marcel Reese

 In last season's matchup vs. New Orleans, Reece ran for a career-high 103 yards and also posted 90 receiving yards. His 193 total yards were also a single-game career high.

#### DB Charles Woodson

 In six career games vs. the Saints, Woodson has posted 36 tackles (31 solo), one interception, one forced fumble and one pass defensed.



# Raiders

Passing QB Carson Palmer (284 yards)

Rushing FB Marcel Reese (103 yards)

Receiving FB Marcel Reese (90 yards)

#### Saints

Passing QB Drew Brees (219 yards)

Rushing RB Mark Ingram (67 yards)

Receiving WR Marques Colston (69 yards)

•

# WHAT TO LOOK FOR

# S Tyvon Branch

• Needs two sacks to tie No. 3 Albert Lewis (8.0, 1994-98) on the franchise's career list among defensive backs. He enters 2013 with six.

#### WR Josh Cribbs

- Needs 228 return yards to Dante Hall for fifth on the all-time total return yards list.
- Needs one return TD to move into a tie for third place on the all-time return TD list with Dante Hall and Eric Metcalf.
- Needs 235 yards to move into second place on the all-time kickoff return yards list.

#### K Sebastian Janikowski

- · Has now converted on 128 consecutive PAT attempts.
- Needs 11 points to reach 1,400 for his career.
- Needs just five touchbacks to reach 250 in his career.

#### RB Darren McFadden

- Needs 17 rushing yards to surpass No. 10 Charlie Smith (3,351, 1968-74) on the franchise's career list. McFadden enters with 3,334.
- Needs 35 rushing yards to surpass No. 9 Justin Fargas (3,369, 2003-09) on the franchises' career list.
- Needs three rushing TDs to tie No. 10 Michael Bush (21, 2008-11) on the franchise's career list, five to tie No. 9 Marv Hubbard (22, 1969-75) and seven to tie No. 8 Charlie Smith (24, 1968-74). McFadden enters with 18.
- Needs 51 receiving yards to eclipse 1,500 yards for his career.

#### **DB Charles Woodson**

- Needs 12 tackles to reach 1,000 in his career.
- Needs six interceptions to tie Ed Reed for first on the interceptions list among all active players with 61.
- Needs one interception touchdown to tie Rod Woodson for first on the all-time list of interception touchdowns with 12.
- Needs one defenisve touchdown to tie Rod Woodson and Darren Sharper for the most defensive touchdowns in NFL history with 13.



# **COMMITMENT TO EXCELLENCE**

The Raiders — who began play in the American Football League in 1960 — enter their 53rd year of professional football competition, including the last 43 as a member of the National Football League.


In five memorable decades — the 1960s, '70s, '80s, '90s and the 2000s — the Raiders have been dominant in professional football since AI Davis first pledged in 1963 to build the finest organization in pro sports.

During these Decades of Dominance, the Raiders have won an AFL Championship, four American Football Conference Championships, three World Championships of Professional Football, participated in five Super Bowls, played in 14 Championship Games, won or tied for 17 Division Championships, had 21 playoff seasons, finished 34 seasons at .500 or better and played in 40 postseason games.

Pro Football's Dynamic Organization placed first in the AFC West in 2000, 2001 and 2002 despite playing among the toughest schedules in the NFL in each of those seasons. With their appearance in Super Bowl XXXVII, the Raiders became the first NFL team to have had a season end in the Super Bowl in four different decades.

The Raiders are the only team to have been in Super Bowls in the '60s, the '70s, the '80s and the 2000s and have won the most games of any original AFL franchise.

The Silver and Black are the only AFC team — and one of just two NFL teams (Minnesota) — to have a season that advanced to



the conference championship game in the '60s, the '70s, the '80s, the '90s and the 2000s.

The Raiders are one of only two original AFL teams to have captured three World Championships of Professional Football with Super Bowl victories. The Raiders are one of only five AFC teams to have won more than one Super Bowl since 1980.

In their five Super Bowl appearances, the Raiders have been led by four different

head coaches and started four different quarterbacks.

The Raiders are the last AFC Western Division team to go to the Super Bowl.

Since 1963, when Al Davis first took over the failing Oakland franchise that had struggled to win only nine of 42 league games in the initial three seasons of the new AFL and pledged to build the finest organization in sports, the Raiders have totally dominated professional football in terms of consistent victory. During those memorable 50 years in Oakland and Los Angeles, the Raiders have won 421 league games, tied 11 and lost only 330.

"Commitment to Excellence" has never been an idle phrase to those who have proudly represented the Raider organization during the '60s, '70s, '80s, '90s and now the new millennium as shown by their domination of pro football.

Nineteen of the great players who proudly wore the Silver and Black, as well as Owner-Leader Al Davis and legendary Head Coach John



Madden, have been enshrined in the Professional Football Hall of Fame. The Raiders have also produced five Pro Coaches of the Year.

In addition, 62 Pro Bowl players have made 180 Pro Bowl appearances representing the Silver and Black. In 1970, as the Raiders began their second decade of play, the merger between the AFL and NFL became a reality on the field. In the 1970 through 2012 period of interconference play, the Raiders have compiled a remarkable 92-69-1 record against present National Football Conference rivals.

Another innovation came to professional football in 1970 — "Monday Night Football." The Raiders total domination of this prime-time television series has seen the Silver and Black build an incredible 37-26-1 record in Monday night play. In the 43 years of this series, the Raiders are 15-8-0 in "Monday Night Football" games at home.

Through the decades — the '60s, '70s, '80s, '90s and now the 2000s — the Raiders have had the greatest players, the greatest coaches, the greatest plays and participated in the greatest games in the annals of professional sports.





# **TEAM NOTES**

HAIDIR'S



# LOOKING AHEAD

The Raiders were 8-8 in 2010 and 8-8 in 2011, then finished a disappointing season in 2012. However, since the NFL expanded to a 16-game season in 1978, on 23 occasions, franchises have rebounded with a successful Year 4 (by reaching the playoffs and/or finishing with 10 or more wins). One of those teams, the 1998-2001 New England Patriots, took their lumps after changing head coaches like the Raiders in Year 3, then won the Super Bowl in Year 4.

NFL teams that finished 8-8 or better in consecutive years, then rebounded to reach playoffs or finish with 10-plus wins after setback season in Year 3, since 1978:

<u>Team</u>	<u>Seasons</u>	<u>Year 1</u>	<u>Year 2</u>	Year 3	Year 4
Indianapolis Colts	2009-12	14-2	10-6	2-14	10-5
Denver Broncos	2008-11	8-8	8-8	4-12	8-8
Houston Texans	2008-11	8-8	9-7	6-10	10-6
Green Bay Packers	2006-09	8-8	13-3	6-10	11-5
New Orleans Saints	2003-06	8-8	8-8	3-13	10-6
Philadelphia Eagles	2003-06	12-4	13-3	6-10	10-6
New York Jets	2001-04	10-6	9-7	6-10	10-6
Pittsburgh Steelers	2001-04	13-3	10-5-1	6-10	15-1
Indianapolis Colts	1999-2002	13-3	10-6	6-10	10-6
New England Patriots	1998-2001	9-7	8-8	5-11	11-5
Denver Broncos	1997-2000	12-4	14-2	6-10	11-5
Washington Redskins	1996-99	9-7	8-7-1	6-10	10-6
Buffalo Bills	1995-98	10-6	10-6	6-10	10-6
Dallas Cowboys	1995-98	12-4	10-6	6-10	10-6
Detroit Lions	1994-97	9-7	10-6	5-11	9-7
New York Giants	1990-93	13-3	8-8	6-10	11-5
Denver Broncos	1988-91	8-8	11-5	5-11	12-4
Chicago Bears	1987-90	11-4	12-4	6-10	11-5
New York Giants	1985-88	10-6	14-2	6-9	10-6
Los Angeles Rams	1985-88	11-5	10-6	6-9	10-6
Denver Broncos	1980-83	8-8	10-6	2-7	9-7
New England Patriots	1979-82	9-7	10-6	2-14	5-4
New York Jets	1978-81	8-8	8-8	4-12	10-5-1



### A DELES

The Raiders were hit hard by injuries in 2012, losing 96 games and 49 starts due to various ailments on the roster.

HIH

<u>Player</u>	Injuries	<u>Games</u>	Starts	
CB Phillip Adams	Groin	1	1	
RT Khalif Barnes	Groin	7	7	
CB Ron Bartell	Scapula	7	7	
SS Tyvon Branch	Neck, ankle	2	2	
RG Mike Brisiel	Ankle	1	1	
LB Keenan Clayton	Shoulder	1	0	
DE Jack Crawford	Тое	4	0	
WR Juron Criner	Ankle	2	0	
LB Aaron Curry	Knees	8	0	
WR Jacoby Ford	Foot	16	0	
LB Travis Goethel	Knee	8	0	
RB Mike Goodson	Ankle	4	0	
TE Richard Gordon	Hamstring	3	0	
WR Darrius Heyward-Bey	Concussion, hamstrin	ng 1	2	
RB Taiwan Jones	Knee	2	0	
RB Darren McFadden	Ankle	4	4	
WR Denarius Moore	Hamstring	1	1	
QB Carson Palmer	Ribs, lung	1	1	
DT Richard Seymour	Hamstring	8	8	
CB Shawntae Spencer	Foot	14	14	
C Stefen Wisniewski	Calf	1	1	
Totals		96	49	
W	NNING WAY	<b>/</b> \$		Ŵ/

#### WINNING WAYS

The Raiders are among the elite teams in the NFL, ranking among the top four from 1963-2012 in winning percentage. The Raiders rank fourth with a .560 percentage since Al Davis was named head coach and general manager in 1963, trailing only the Dallas Cowboys, Pittsburgh Steelers and the Miami Dolphins.

<u>Rank</u>	<u>Team</u>	W	L	I	Pct.
1.	Dallas Cowboys	447	312	3	.589
2.	Pittsburgh Steelers	430	324	8	.570
3.	Miami Dolphins	407	309	4	.568
4.	Oakland Raiders	421	330	11	.560
5.	Minnesota Vikings	421	333	8	.558



- Offense



John DeFilippo Quarterbacks



**Justin Griffith** Quality Control -Offense



Al Saunders Senior Offensive Assistant



Johnnie Lynn **Defensive Backs** 



**Eric Sanders** Quality Control -Defense



**Travis Smith Defensive Assistant** 



# TEAM NOTES

•

1



# **ROAD WARRIORS**

The Raiders are among the top-performing road teams in NFL history. The Silver and Black rank fifth since the 1970 AFL-NFL merger with a .482 winning percentage in games away from home.

, in A	an games away non nome.						
	Top road records 1970-2012						
	<u>Rank</u>	<u>Team</u>	W	L	Ι	Pct.	
	1.	San Francisco 49ers	169	162	1	.511	
	2.	Miami Dolphins	169	163	1	.509	
	3.	Dallas Cowboys	168	164	0	.506	
	4.	Pittsburgh Steelers	165	166	1	.498	
	5.	Oakland Raiders	158	170	4	.482	
E.		TIMEIV	<b>CUUE</b>			RAIL	

In the NFL, games can be won or lost by scoring or giving up points at the end of halves. In 2012, Oakland was one of the best teams in the league when it came to scoring late in a half. The Raiders posted 82 points in the final two minutes, good for second in the league; only Detroit had more.

<u>Rank</u>	<u>Team</u>	Points	<u>TDs</u>	<u>FGs</u>
1.	Det.	87	10	5
2.	Oak.	82	9	6
3.	Pit.	81	8	8
4.	Phi.	73	9	4
5.	NO	72	9	3

### The second secon

Three Oakland defenders recorded 100-or-more tackles in 2012, marking the first time since 2006 that three Raiders have reached the century mark. In 2006, LB Kirk Morrison (127), LB Thomas Howard (110) and S Stuart Schweigert (107) all topped the century mark in tackles. S Tyvon Branch and LB Miles Burris return to the Silver and Black's defense, looking to reach that mark again.

<u>Player</u>	<u>Tackles (solo)</u>
Philip Wheeler	150 (98)
Tyvon Branch	146 (90)
Miles Burris	138 (84)

### GLOBAL PRESENCE

The Raiders have a number of individuals with an international background. 2013 second-round draft pick T Menelik Watson and third-round pick LB Sio Moore are the latest additions to an already global lineup.

<u>Player</u>	<u>Country</u>	High School
DT Christo Bilukidi	Angola	St. Patrick's (Ontario, Canada)
K Eddy Carmona	Mexico	Charleston (Ark.)
DE Jack Crawford	England	St. Augustine (Richland, NJ)
K Sebastian Janikowsk	i Poland	Seabreeze (Daytona Beach, Fla.)
LB Sio Moore	Liberia	Apex (N.C.)
DT Kurt Taufasso	American Samoa	Samoana (Pago Pago)
T Menelik Watson	England	Burnage (Manchester, England)

# **BUILDING A FOUNDATION**

Of the team's 352 combined starts in 2012, 175 (49.7%) were made by players with four or fewer years of NFL experience. Going younger, 97 (27.9%) of those 352 starts were made by players with three or fewer years of NFL experience. Additionally, only 26 of the 90 players currently on the roster have more than four years experience in the league.

RAIDERS	
0000	
1327	
1999	

# **ROSTER TURNOVER**

Since General Manager Reggie McKenzie took over the job on January 10. 2012, Oakland's roster has undergone a major makeover. Of the 90 players currently on the squad, only 17 players were on the team during the 2011 season. Additionally, only K Sebastian Janikowski, the longest tenured Raider, has been with the Silver and Black for more than six seasons.

lack for more than six seasons.	
<u>Player</u>	Year Joined Raiders
TE David Ausberry	2011
T Khalif Barnes	2009
S Tyvon Branch	2008
CB Chimdi Chekwa	2011
LS Jon Condo	2007
WR Jacoby Ford	2010
TE Richard Gordon	2011
DE Lamarr Houston	2010
K Sebastian Janikowski	2000
CB Taiwan Jones	2011
RB Darren McFadden	2008
WR Denarius Moore	2011
C/G Alex Parsons	2010
QB Terrelle Pryor	2011
FB Marcel Reese	2009
T Jared Veldheer	2010
C/G Stefen Wisniewski	2011



Jared Veldheer is one of longesttenured Raiders on the offensive line.

# 🐨 CATCH AND RUN 🐨

In 2012, The Raiders ranked second in the NFL with 2,141 yards after the catch (YAC).

· ··•	<i>.</i>						
	<u>Rank</u>	Team	<u>Gross yds.</u>	YAC	<u>Air yds.</u>	YAC/tot yds.	
	1.	NE	4,560	2,181	2,379	47.8	
	2.	Oak.	4,142	2,141	2,001	51.7	
	3.	Det.	4,867	2,124	2,743	43.6	
	4.	NO	4,791	2,107	2,684	44.0	
	5.	Atl.	4,481	2,004	2,477	44.7	

# 🐨 SUCCESSFUL CHALLENGES 🕅

Head Coach Dennis Allen successfully challenged a completion ruling vs. New Orleans on Nov. 18, the fourth successful challenge by the Raiders in 2012. Including the preseason, the Raiders successfully challenged seven rulings last season, recording the best challenge-success rate in the league. The last Oakland opponent to challenge a play was Denver on Sept. 30. Allen's 2012 challenges:

Sept. 23 vs. Pit.		
Sept. 30 at Den.		
Oct. 14 at Atl.		
Nov. 18 vs. NO		

Second-quarter completion (forced punt) Second-quarter completion (third down) Fourth-quarter completion (forced punt) First-quarter completion (second down)





### **WOODSON RETURNS HOMI**



One of the most beloved players to ever put on the Silver and Black signed with the Raiders on May 22, 2013, returning him home to the team that drafted him with their first-round selection in the 1998 NFL Draft. After seven years with the Green Bay Packers, Woodson brings his Hall of Fame credentials back to the Raiders, solidifying a revamped secondary.

Woodson grew to fame at the University of Michigan, where he helped the Wolverines capture the 1997 Associated Press National Championship. His individual performance during the 1997 season earned him the Heisman Trophy, becoming the first predominantly defensive player ever to win the illustrious award. He was also honored with the Walter Camp Player of the Year, Jim Thorpe Award, Bronko Nagurski Award and Sporting News Player of the Year.

The fourth-overall selection by AI Davis in the 1998 NFL Draft made an immediate impact in the league, earning the Defensive Rookie of the Year and being selected to the Pro Bowl in each of his first four seasons (1998-2001). During his first stinit with the Raiders, Woodson also earned first-team All-Pro accolades on three occasions (Associated Press in 1999, Sports Illustrated in 2000 and Sporting News and College & Pro Football Newsweekly in 2001).

After signing with the Packers prior to the 2006 season, Woodson continued to collect the hardware and add to his legacy. From 2006-12 with Green Bay, he was selected to four Pro Bowls (2008-11), two more first-team All-Pro selections (2009 and 2011) and



the 2009 NFL Defensive Player of the Year. In addition to earning the highest honor a defensive player can achieve in a single season, Woodson followed up the 2009 campaign by helping the Packers win the Super Bowl in 2010.

All in all, the resume Woodson brings back to Oakland is impressive: The 1997 Heisman Trophy Award and National Championship in college, eight Pro Bowl selections, three first-team All-Pro selections, the NFL's 2009 Defensive Player of the Year award, four conference championship game appearances, two Super Bowl appearances and one Super Bowl championship. Charles Woodson has returned to the Silver and Black to write the next chapter.

1

1

# A LEADER IN PICKS

**DB Charles Woodson**, who posted nine interceptions when he won the NFL's Defensive Player of the Year award in 2009, is among the NFL's active leaders with 55 interceptions. Woodson trails only Texans S Ed Reed on the list of active leaders.

<u>Rank</u>	Name	<u>INTs</u>
1.	S Ed Reed (Hou.)	61
2.	DB Charles Woodson (Oak.)	55
3.	CB Champ Bailey (Den.)	52
4.	CB Asante Samuel (Atl.)	50

V

### SELECT COMPANY

Since 1995, only three players have won both the NFL's Defensive Rookie of the Year and Defensive Player of the Year awards in their career - Raiders **DB Charles Woodson** (1998 & 2009), Ravens OLB Terrell Suggs(2003 & 2011) and former Bears LB Brian Urlacher (2000 & 2005).

# 🗊 🛛 LONG-TERM T

Remarkably, **DB Charles Woodson** has intercepted at least one pass in each of his first 15 NFL seaons. With a pick in 2013, Woodson will join an elite list of players to intercept a pass in at least 16-consecutive seasons.

<u>Player</u>	Consec. Seasons w/INT	<u>Years</u>
Darrell Green	19	1983-2000
Eugene Robinson	16	1985-2000
Willie Brown	16	1963-78
Charles Woodson	* 15	1998-2012

\* - Still Active

🖲 TAKING IT TO THE HOUSE 🛛 😨

The only thing better than forcing a turnover is turning it into a touchdown, and **DB Charles Woodson** has done that just as well as anybody in the history of the NFL. Woodson is one interception touchdown and defensive touchdown from tying for the all-time lead in both categories.

<u>Rank</u> 1. <b>2t.</b> 2t.	<u>Player</u> Rod Woodson <b>Charles Woodson</b> Darren Sharper	<u>INT-TDs</u> 12 <b>11</b> 11
<u>Rank</u>	<u>Player</u>	Defensive TDs
<u>Rank</u> 1t.	<u>Player</u> Rod Woodson	Defensive TDs 13
1t.	Rod Woodson	13

### WOODSON: QUICK HITS

- Woodson posted an interception touchdown in six-straight seasons (2006-11), becoming the first player in NFL history to do so. No other NFL player has accomplished the feat in more than four-consecutive seasons.
- In 2009, Woodson became the fourth player in NFL history (since sacks became an official statistic) to record at least nine interceptions and two sacks in a single season.
- Is the only player in NFL history to post at least seven interceptions and two sacks in back-to-back seasons.
- Became the first NFL player (since sacks became an official statistic) to record two interceptions, an interception touchdown, a sack and a fumble recovery in the same game when he posted all of those statistics on 11/26/09 at Det.





.

**`6** 

6





# BRANCH ON THE STOP

**S Tyvon Branch** has been one the most consistent Raiders over the last four seasons. Branch enjoyed a breakout year in 2009, posting 124 tackles in his first season as a starter, leading all DBs in that category. Branch followed it up by leading Oakland in tackles for 2010 and 2011. Additionally, Branch set a career high in 2012 with 146 tackles, good for second on the

team.

Year	<b>Tackles</b>	<u>Notes</u>
2009	124	Led all NFL defensive backs
2010	104	Led team
2011	109	Led team
2012	146	Career high



Drafted in the fourth round of the 2012 NFL Draft, **LB Miles Burris** made an immediate impact on the field. Not only did he finish third on the team in tackles, Burris became the first Raider rookie to crack the century mark in tackles since Thomas Howard in 2006 (110), and his tackle total ranks first among Raider rookies since at least 1994.

<u>Rank</u>	<u>Player</u>	<u>Tackles</u>	<u>Solo</u>
1.	Miles Burris, 2012	138	84
2.	Kirk Morrison, 2005	116	91
3.	Thomas Howard, 2006	110	88

TACKLING MACHIN



#### )

# SACKS

Current Raiders **S Tyvon Branch** and **DB Charles Woodson** rank among the franchise's all-time leaders in sacks by defensive backs. Branch and Woodson each have six career sacks, tied for fourth on the Silver and Black's all-time list.

ПH

<u>Rank</u>	<u>Player</u>	Sacks
1.	Mike Davis, 1978-85	11.0
2.	Stacey Toran, 1984-88	9.0
3.	Albert Lewis, 1994-98	8.0
4t.	Tyvon Branch, 2008-12	6.0
	Charles Woodson, 1998-2	2005

# 🐨 HOUSTON EARNS HO



**DE Lamarr Houston** earned the AFC Defensive Player of the Week award for his performance against Jacksonville on Oct. 21, 2012. Houston totaled seven tackles (six solo), one sack and a critical forced fumble in the Raiders' 26-23 overtime win. In overtime, Houston forced a fumble that was recovered by tearmate **CB Joselio Hanson**, setting up K Sebastian Jan-

11111<del>1</del>45

ikowski's game-winning field goal.



# **CLUTCH PORTER**

With Peyton Manning and the Indianapolis Colts trailing by a touchdown and driving late in Super Bowl XLIV, **CB Tracy Porter**, then a member of the New Orleans Saints, made one of the clutch plays in NFL history. Porter stepped in front of Manning pass intended for Reggie Wayne, then raced 74 yards for the championship-sealing score. Porter, who has three interception touchdowns with less than 3:30 remaining in the game and his

team leading by one score or less in his career, is in his first season with Oakland.



# 

# <u>SACK MASTER</u>

Raiders **DE Andre Carter** ranks eighth among active NFL players with 78.5 career sacks. In 2012, Carter's first season in Silver and Black, he posted 28 tackles (18 solo), 2.5 sacks and one forced fumble in 12 games.

<u>Rank</u>	<u>Player, Years</u>	<u>Sacks</u>	<u>Team(s)</u>
1.	John Abraham, 2000-12	122.0	NYJ, Atl.
2.	Jared Allen, 2004-12	117.0	KC, Min.
3.	Julius Peppers, 2002-12	111.5	Car., Chi.
4.	DeMarcus Ware, 2005-12	111.0	Dal.
5.	Dwight Freeney, 2002-12	107.5	Ind.
6.	Robert Mathis, 2003-12	91.5	Ind.
7.	Terrell Suggs, 2003-12	84.5	Bal.
8.	Andre Carter, 2001-12	78.5	SF, Was., NE, Oak.





# **BROTHER 'BACKERS**

Kevin and Kaelin Burnett would become the first brothers to play in a regular season game in the history of the Raiders franchise should they do so in 2013. The Burnett brothers are also the only active siblings in the NFL on the same team. Kevin, who is eight years older than Kaelin, joined Oakland on March 18, 2013, following two seasons with the Miami Dolphins. Kevin was originally drafted by the Dallas Cowboys in 2005 and has appeared in 120 games over his first eight seasons. Kaelin originally signed with the Raiders as an undrafted free agent prior to the 2012 season. Kaelin spent the first 10 games of the 2012 season on the practice squad before being elevated to the 53-man roster for the final six games.



LB Kevin Burnett



.



# CENTURY-MARK McFADDEN

**RB Darren McFadden** has rushed for 100 or more yards 12 times in his career and the Raiders have posted a 10-2 record in those games. The Raiders have won six straight games in which McFadden has eclipsed the 100-yard mark, and have not dropped such a decision since Dec. 12, 2010, at Jacksonville.

Date, Opponent	<u>Rushing Yds.</u>	<u>Result</u>
Sept. 14, 2008, at KC	164	W, 23-8
Sept. 19, 2010, vs. StL.	145	W, 16-14
Sept. 26, 2010, at Ari.	105	L, 24-23
Oct. 24, 2010, at Den.	165	W, 59-14
Oct. 31, 2010, vs. Sea.	111	W, 33-3
Dec. 12, 2010, at Jac.	123	L, 38-31
Dec. 19, 2010, vs. Den.	119	W, 39-23
Sept. 12, 2011, at Den.	150	W, 23-20
Sept. 25, 2011, vs. NYJ	170	W, 34-24
Sept. 23, 2012, vs. Pitt.	113	W, 34-31
Oct. 28, 2012, at KC	114	W, 26-16
Dec. 16, 2012, vs. KC	110	W, 15-0

### 

# DUAL THREAT

With 42 receptions in 2012, **RB Darren McFadden** has increased his career total to 158 catches, moving him into seventh place on the team's all-time list for receptions by a running back.

<u>Rank</u>	<u>Player</u>	<u>Rec.</u>	<u>Yds.</u>	<u>Avg.</u>	<u>TDs</u>
1.	Marcus Allen	446	4,258	9.5	18
2.	Charlie Garner	211	1,905	9.0	7
3.	Clem Daniels	201	3,291	16.4	24
4.	Hewritt Dixon	190	1,750	9.2	10
5.	Harvey Williams	165	1,229	7.4	5
6.	Mark van Eeghen	162	1,467	9.1	3
7.	Darren McFadden	158	1,449	9.2	5
8.	Charlie Smith	141	1,596	11.3	10
9.	Jon Ritchie	129	1,026	8.0	4
10.	Napoleon Kaufman	127	1,107	8.7	5

### Ŵ)

# **BIG PLAY D-MAC**

Including his 64-yard touchdown run against Pittsburgh on Sept. 23, 2012, **RB Darren McFadden** has produced nine career plays of 45 yards or more.

<u>Yds.</u>	<u>Type</u>	Date/Opp.
70	Rush	Sept. 25, 2011, vs. NYJ (TD)
67	Rec.	Dec. 12, 2010, at Jac. (TD)
64	Rush	Sept. 23, 2012, vs. Pit. (TD)
57	Rush	Oct. 24, 2010, at Den. (TD)
51	Rush	Dec. 12, 2010, at Jac. (TD)
50	Rush	Sept. 14, 2008, at KC
49	Rush	Oct. 31, 2010, vs. Sea.
48	Rec.	Dec. 13, 2009, vs. Was.
47	Rush	Sept. 12, 2011, at Den.

### TADIT

# **DOUBLE TROUBLE**

Since 2009, the RB/FB combination of **RB Darren McFadden** and **FB Marcel Reece** has been lethal out of the backfield when it comes to picking up big yards through the air. Reece, who leads the NFL during this time in average yards per reception amongs RBs and FBs, averages 10.8 yards per catch and McFadden, who is tied for eighth, averages 9.0.

<u>Rank</u>	<u>Player</u>	<u>Avg.</u>	Rec.	<u>Yds.</u>
1.	Marcel Reece (Oak.)	10.8	106	1,150
2.	Danny Woodhead (SD)	10.7	100	1,069
3.	Michael Bush (Chi.)	9.9	81	800
4.	Kevin Smith (FA)	9.5	84	796
5.	Arian Foster (Hou.)	9.2	167	1,531
6t.	Jahvid Best (FA)	9.1	85	774
6t.	Matt Forte (Chi.)	9.1	204	1,848
8t.	Darren Sproles (NO)	9.0	265	2,394
8t.	Darren McFadden (Oak.)	9.0	129	1,164



RAIDERS OF

TAIDIRS S


### <u>The lead back</u>



In 2012, **FB Marcel Reece** tied for fourth among all NFL backs with 52 receptions and second among backs with 496 receiving yards. Reece now has 106 receptions for 1,150 yards and six TDs.

<u>Rank</u>	<u>Player</u>	Rec.	<u>Yds.</u>	<u>Avg.</u>	Lg	<u>TDs</u>
1.	D.Sproles (NO)	75	667	8.9	44	7
2.	R.Rice (Bal.)	61	478	7.8	43	1
3.	L.McCoy (Phi.)	54	373	6.9	36	3
4t.	M.Reece (Oak.)	52	496	9.5	56	1
4t.	J.Bell (Det.)	52	485	9.3	50	0









.

°6/





# FLYNN'S BIG DAY

On January 1, 2012, **QB Matt Flynn** did something that neither legendary Packers QBs Bart Starr nor Brett Favre ever did. Flynn became the only quarterback in Green Bay history to throw for 480 yards in a game, as well as the only quarterback to throw for six TDs in a contest. Below are Flynn's numbers, one of the most statistically outstanding performances in Pack-

ers history.

#### QB Matt Flynn vs. Det. (1/1/12)

<u>Att.</u>	<u>Cmp.</u>	<u>Yds.</u>	Pct.	<u>TDs</u>	<u>Int.</u>	<u>Lg.</u>	Rtg.
	31						

D-MO 1,000 🛛 🕲



**WR Denarius Moore** reached 1,000 career receiving yards with his second catch at Kansas City on Oct. 28, 2012. With 56 receptions for 1,015 yards, Moore averaged 18.1 yards per catch through his first 1,000 yards. His average ranks fourth among active players.

<u>Rank</u>	<u>Avg.</u>	Rec.	<u>Player, Team</u>	<u>Date</u>	<u>Yds.</u>
1.	20.7	21	Mike Wallace, Pit.	10/17/10	1,057
2.	19.6	27	Devery Henderson, NO	12/17/06	1,017
3.	19.5	47	Miles Austin, Dal.	11/22/09	1,033
4.	18.1	56	Denarius Moore, Oak.	10/28/12	1,015

### 1

# HOME-RUN THREAT

As a rookie in 2010, **WR Jacoby Ford** broke both the franchise's single-season and career records with kickoff-return TDs. Ford has since added a fourth kickoff-return TD to match the NFL record shared by Andre Coleman, Devin Hester, Darrick Vaughn and Travis Williams for kickoff-return TDs over a player's first two NFL seasons.

#### Raiders All-Time Kickoff-Return TDs

<u>Rank</u>	<u>Player</u>	Years	KOR-TDs
1.	Jacoby Ford	2010-13	4
2t.	Terry Kirby	2001-02	2
2t.	Justin Miller	2008-09	2
4t.	Ten tied with one		

#### **W**

# **STREAKING STREATER**



Rookie **WR Rod Streater**, who totaled just 19 catches as a senior at Temple, was among the most productive non-drafted rookie players in recent NFL history in 2012. Streater's 39 catches last season were tied for third most among non-drafted rookies since 2000.

<u>Player, Team</u>	Year	Rec.
WR Davone Bess (Mia.)	2008	54
WR Doug Baldwin (Sea.)	2011	51
RB Keiland Williams (Was.)	2010	39
WR Rod Streater (Oak.)	2012	39
WR Blair White (Ind.)	2010	36
	WR Davone Bess (Mia.) WR Doug Baldwin (Sea.) RB Keiland Williams (Was.) <b>WR Rod Streater (Oak.)</b>	WR Davone Bess (Mia.)2008WR Doug Baldwin (Sea.)2011RB Keiland Williams (Was.)2010WR Rod Streater (Oak.)2012

# 

# AMONG THE BEST EVER



Newly-acquired **WR Josh Cribbs** is one of the most dangerous return men in NFL history. Cribbs, who was a quarterback in college at Kent State and did not return a kickoff or punt in college, is a two-time Pro Bowler and was selected as the kickoff returner on the NFL's all-decade team (2000s). Cribbs brings a dynamic to the Raiders that few individuals in the NFL can

match. Below is where he stands on all-time and active lists.

#### **ALL-TIME LISTS**

#### **Total Return Yards**

<u>Rank</u>	<u>Player</u>	Ret. Yds.
1.	Brian Mitchell	19,013
2.	Allen Rossum	15,003
3.	Mel Gray	13,003
4.	Glyn Milburn	12,772
5.	Dante Hall	12,397
6.	Josh Cribbs	12,169

#### Kick Return TDs

<u>Rank</u>	<u>Player</u>	<u>Ret. TDs</u>
1.	Devin Hester	17
2.	Brian Mitchell	13
3t.	Dante Hall	12
4t.	Eric Metcalf	12
5.	Josh Cribbs	11

#### Kickoff Return TDs

- Rank Player Ret. TDs
- 1t.Josh Cribbs\*8
- 1t. Leon Washington\* 8 Five players tied with six

\* -- Active

#### **ACTIVE LISTS**

#### **Total Return Yards**

<u>Rank</u> 1.	<u>Player</u> Josh Cribbs	<u>Ret. Yds.</u> 19,013
2.	Darren Sproles	15,003
3.	Leon Washington	13,003

#### Kick Return TDs

<u>Rank</u>	<u>Player</u>	<u>Ret. Yds.</u>
1.	Devin Hester	17
2.	Josh Cribbs	11
3.	Leon Washington	8







### **GOLDEN BOO**

#### 

1

# 200 AND COUNTING

K Sebastian Janikowski has converted 80.6 percent of his career field-goal attempts, a figure that ranks 12th among NFL kickers that have played 200 or more games.

<u>Rank</u>	Player, Years	<u>Games</u>	<u>Made</u>	<u>Att.</u>	Pct.
1.	P. Dawson, 1999-2012	215	305	363	84.0
2.	M. Stover, 1991-2009	297	471	563	83.7
3.	R. Longwell, 1997-2011	240	361	434	83.2
4.	A. Vinatieri, 1996-2012	259	413	500	82.6
5.	J. Carney, 1988-2010	302	478	580	82.4
6.	J. Hanson, 1992-2012	327	495	601	82.4
7.	J. Kasay, 1991-2011	301	461	563	81.9
8.	J. Wilkins, 1994-2007	200	307	375	81.9
9.	O. Mare, 1997-2012	235	356	439	81.1
10.	D. Akers, 1998-2012	221	367	453	81.0
11.	J. Elam, 1993-2009	263	436	540	80.7
12.	S.Janikowski, 2000-12	204	324	402	80.6

Moving up the all-time games played list for a franchise as historic as the Raiders takes longevity, and **K Sebastian Janikowski** has it. Here is where Janikowski ranks on the Raiders' all-time games played list:

FRM

(H\_1)

Rank	Player	Years	Games
1.	Tim Brown	1988-2003	240
2.	Ray Guy	1973-1986	207
3.	Shane Lechler	2000-2012	206
4.	Dave Dalby	1972-1985	205
5.	Sebastian Janikowski	2000-present	204
6.	Steve Wisniewski	1990-2001	191

# 🐨 🛛 HITTING FROM A DISTANCE 🛛 🐨

Known for his booming leg, **K Sebastian Janikowski** is in historic company when it comes to long-distance field goals. With one more field goal over 50 yards, Janikowski will pass John Kasay for sole possesion of second place on the all-time list and move closer to Jason Hanson's mark of 52.

Rank	<u>Player</u> Jason Hanson	NFL Seasons	<u>50+ FGs</u>
2t.	Sebastian Janikowski	13	42
2t.	John Kasay	20	42
4.	Morten Andersen	25	40
5.	Jason Elam	17	39

# SEABASS' STREAKS

**K Sebastian Janikowski** booted a 51-yard field goal vs. Cleveland on Dec. 2, 2012, extending a number of recent streaks.

- On attempts of 40 yards or less, Janikowski has hit 54 in a row, having last missed such an attempt on Sept. 26, 2010, at Arizona (32 yards).
- Over a longer stretch from 40 yards or less, Janikowski has hit 60-of-61 fieldgoal attempts since missing a 35-yarder on Dec. 2, 2007, against Denver, a 34-20 win.
- Janikowski extended his streak of successful field-goal attempts to 19 with three against Jacksonville on Oct. 21, 2012 before missing a 64-yarder at the end of regulation. He had previously missed a field-goal attempt, a 59-yarder, on Dec. 24, 2011, at Kansas City.
- Janikowski has converted 128 consecutive PAT attempts, last missing on Dec. 14, 2008, vs. New England.

Carlor Carlor

K Sebastian Janikowski was good on 31-of-34 field-goal attempts in 2012, hitting 91.2 percent of his tries. Only 10 kickers in league history have hit at least 90.9 percent of their attempts during a season while perfect from 49 yards or less. In that

group, Janikowski hit the most from long distance:

Kicker, team	Year	<u>FG</u>	Pct.	<u>Under 50</u>	<u>50-plus</u>
T.Zendejas, LAR	1991	17-17	100.0	15-15	2-2
G.Anderson, Min.	1998	35-35	100.0	33-33	2-2
J.Wilkins, StLR	2000	17-17	100.0	16-16	1-1
M.Vanderjagt, Ind.	2003	37-37	100.0	36-36	1-1
G.Anderson, Min.	2000	22-23	95.7	22-22	0-1
E.Murray, Det.	1988	20-21	95.2	19-19	0-1
K.Forbath, Was.	2012	17-18	94.4	17-17	1-1
D.Bailey, Dal.	2012	29-31	93.5	25-25	3-5
S.Janikowski, Oak.	2012	31-34	91.2	25-25	6-9
D.Brien, NO	1998	20-22	90.9	18-18	4-6

# 🐨 JANIKOWSKI'S GAME-WINNERS 🞯

**K** Sebastian Janikowski kicked two game-winning field goals in 2012. His 43yard field goal as time expired against the Steelers on Sept. 23 marked his 12th career game-winning field goal, and his overtime game-winner against Jacksonville came from 40 yards out and marked the 13th of his career. Below are Janikowski's career game-winning field goals.

Date	Opp.	Dist.	Time Left	Made Score	Final
10/15/00	at KC	43	0:25	20-17	20-17
10/29/00	at SD	24	0:13	15-13	15-13
09/09/01	at KC	31	0:15	27-24	27-24
09/14/03	Cin.	39	0:09	23-20	23-20
09/28/03	SD	46	*5:01	34-31	*34-31
11/07/04	at Car.	19	0:06	27-24	27-24
11/20/05	at Was.	19	1:08	16-13	16-13
10/19/08	NYJ	57	*2:30	16-13	*16-13
11/22/09	Cin.	33	0:15	20-17	20-17
11/07/10	KC	33	*12:07	20-20	*23-20
12/24/11	at KC	36	*12:47	16-13	*16-13
09/23/12	Pit.	43	0:00	34-31	34-31
10/21/12	Jac.	40	*12:54	26-23	26-23
		*Dono	too overtime		

\*Denotes overtime





# **RAIDERS INFORMATION**



# THE LAST TIME..



#### LAST TIME BY RAIDERS

100 Yards Rushing RB Darren McFadden - 110 yards (Dec. 16, 2012 vs. KC) Two 100-yard Rushers RB Napolean Kaufman - 122/RB Tyrone Wheatley - 111 (Dec. 19, 1999 vs. TB) 100 Yards Receiving WR Rod Streater - 100 yards (Dec. 6, 2012 vs. Den.) Two 100-yard Receivers WR Darrius Heyward-Bey - 130/WR Denarius Moore - 101 (Jan. 1, 2012 vs. SD) 300 Yards Passing QB Carson Palmer - 351 yards (Dec. 2, 2012 vs. Cle.) At Least Four Touchdowns Scored RB Darren McFadden - 4 TDs (Oct. 24, 2010 at Den.) At Least Five Field Goals K Sebastian Janikowski - 5 FGs (Dec. 16, 2012 vs. KC) **Three Passes Intercepted** S Rod Woodson - 3 (Sept. 29, 2002 vs. Ten.) Kickoff Return for Touchdown WR Jacoby Ford - 101 yards (Oct. 16, 2011 vs. Cle.) Punt Return for Touchdown WR Johnnie Lee Higgins - 80 yards (Dec. 21, 2008 vs. HouT) Interception Return for Touchdown CB Stanford Routt - 22 yards (Jan. 2, 2011 at KC) Fumble Return for Touchdown LB Aaron Curry - 6 yards (Dec. 18, 2011 vs. Det.) Safety LB Rolando McClain - (Dec. 11, 2011 at GB) Blocked Punt RB Rock Cartwright/TE Brandon Myers - (Oct. 10, 2010 vs. SD) **Blocked Field Goal** DE Desmond Bryant - (Dec. 2, 2012 vs. Cle.)

LAST TIME AGAINST RAIDERS 100 Yards Rushing RB Knowshon Moreno - 119 yards (Dec. 6, 2012 vs. Den.) Two 100-yard Rushers RB Willis McGahee - 163/QB Tim Tebow - 118 (Nov. 6, 2011 vs. Den.) 100 Yards Receiving WR Josh Gordon - 116 yards (Dec. 2, 2012 vs. Cle.) Two 100-yard Receivers WR Malcolm Floyd - 127/TE Antonio Gates - 106 (Jan. 1, 2012 vs. SD) 300 Yards Passing QB Peyton Manning - 310 yards (Dec. 6, 2012 vs. Den.) At Least Four Touchdowns Scored RB Doug Martin - 4 TDs (Nov. 4, 2012 vs. TB) At Least Five Field Goals K Nate Kaeding - 5 (Sept. 10, 2012 vs. SD) Three Passes Intercepted CB Dwayne Harper - 3 (Nov. 27, 1995 at SD) Kickoff Return for Touchdown WR Jacoby Jones - 105 yards (Nov. 11, 2012 at Bal.) Punt Return for Touchdown WR Eddie Royal - 85 yards (Nov. 6, 2011 vs. Den.) Interception Return for Touchdown CB Malcolm Jenkins - 55 yards (Nov. 18, 2012 vs. NO) Fumble Return for Touchdown CB Maurice Leggett - 67 yards (Nov. 30, 2008 vs. KC) Safety LB Brian Cushing - (Oct. 4, 2009 at HouT) Blocked Punt WR Dante Rosario - (Sept. 10, 2012 vs. SD) Blocked Field Goal DT Ndamukong Suh - (Dec. 18, 2011 vs. Det.)

### 

### RAIDERS W-L BREAKDOWN

	2012 Seas	son/Dennis Allen			2011 Seas	on		
	Overall	vs. AFCW	Home	Road	Overall	vs. AFCW	Home	Road
Overall	4-12	2-4	3-5	1-7	8-8	3-3	3-5	5-3
On grass	4-9	2-4	3-5	1-4	6-6	6-6	3-5	3-1
On artificial surfaces	0-3	0-0	0-0	0-3	2-2	0-0	0-0	2-2
When scoring first	3-3	2-1	2-2	1-1	4-5	1-2	3-4	1-1
When opponent scores first	1-9	0-3	1-3	0-6	4-3	2-1	0-1	4-2
In overtime	1-0	0-0	1-0	0-0	1-0	1-0	0-0	1-0
When leading after first quarter	2-2	2-0	1-1	1-1	3-0	1-0	2-0	1-0
When leading at halftime	2-3	2-0	1-1	1-2	5-3	2-1	2-2	3-1
When leading after third quarter	2-0	2-0	1-0	1-0	7-2	3-0	3-1	4-1
When trailing after first quarter	2-7	0-3	2-2	0-5	3-5	1-2	0-3	3-2
When trailing at halftime	2-9	0-4	2-4	0-5	1-5	0-2	0-3	1-2
When trailing after third quarter	2-11	0-4	2-5	0-6	1-5	0-2	0-3	1-2
When tied at halftime	0-0	0-0	0-0	0-0	2-0	1-0	1-0	1-0
On Sunday	4-10	2-2	3-3	1-7	5-8	0-3	3-5	2-3
On Monday	0-1	0-1	0-1	0-0	1-0	1-0	0-0	1-0
On Thursday	0-1	0-1	0-1	0-0	1-0	1-0	0-0	1-0
On Saturday	0-0	0-0	0-0	0-0	1-0	1-0	0-0	1-0
Day games (before 5 p.m.)	4-10	2-2	3-3	1-7	6-8	1-3	3-5	3-3
Night games (after 5 p.m.)	0-2	0-2	0-2	0-0	2-0	2-0	0-0	2-0
When OAK had 100-yard rusher	3-1	2-0	2-1	1-0	4-0	2-0	1-0	3-0
When OAK had 100-yard receiver	0-3	0-1	0-2	0-1	1-5	1-2	0-4	1-1
When OAK had 300-yard passer	0-6	0-0	0-3	0-3	1-4	0-1	1-3	0-1
When OPP had 100-yard rusher	0-5	0-2	0-2	0-3	0-3	0-1	0-1	0-2
When OPP had 100-yard receiver	1-3	0-1	1-1	0-2	3-3	0-1	2-3	1-0
When OPP had 300-yard passer	1-4	0-2	1-2	0-2	3-3	2-1	1-2	3-0



# **DEPTH CHART & PRONUNCIATION**



RANDERS .

<u>offens</u> Wr	<b>E</b> 17	Denarius Moore	<u>19</u>	Brice Butler	12	Jacoby Ford	87	Travionte Session		iah Williams n McGuffie
LT	68	Jared Veldheer	77	Alex Barron	79	Willie Smith			00 001	<u>in Moodine</u>
LG C	76 61	Lucas Nix Stefen Wisniewski	70 67	Tony Bergstrom Alex Parsons	72	Andre Gurode	66	Andrew Robiskie		
RG	65	Mike Brisiel	62	Jason Foster	<u>63</u>	Lamar Mady	<u></u>			
RT	69	Khalif Barnes	71	Menelik Watson	73	John Wetzel	40	Lauran Marataural	00 NE-	l. Kaaa
TE	82	Richard Gordon	86	David Ausberry	<u>81</u>	Mychal Rivera	48	Jeron Mastrud		<u>k Kasa</u> an Leonhardt
WR	80	Rod Streater	84	Juron Criner	18	Andre Holmes	9	Conner Vernon	16 Jos	h Cribbs g Jenkins
QB	15	Matt Flynn	6	Terrelle Pryor	<u>14</u>	Matt McGloin	8	Tyler Wilson		
RB	20	Darren McFadden	27	Rashad Jennings	32	Jeremy Stewart	<u>34</u>	Latavius Murray	<u>30 Dec</u>	onte Williams
FB	45	Marcel Reece	49	Jamize Olawale	40	Jon Hoese				
DEFENS	E									
RE	99	Lamarr Houston	97	Andre Carter	<u>51</u>	David Bass				
DT NT	98 90	Vance Walker Pat Sims	96 92	Christo Bilukidi Stacy McGee	75 60	Brandon Bair Ryan Baker	<u>74</u>	Kurt Taufa'asau	78 Myl	es Wade
LE	90 93	Jason Hunter	<u>92</u> 91	Jack Crawford	58	Ryan Robinson				
WLB	94	Kevin Burnett	50	Kaluka Maiava	57	Keenan Clayton				
MLB	53	Nick Roach	56	Miles Burris	52	Omar Gaither	<u>5</u> 4	Billy Boyko		
SLB RCB	<u>55</u> 31	Sio Moore Tracy Porter	95 35	Kaelin Burnett Chimdi Chekwa	<u>47</u> 28	Eric Harper Phillip Adams	39	Mitchell White		
LCB	21	Mike Jenkins	25	DJ Hayden	23	Joselio Hanson	<u>39</u> 22	Taiwan Jones	37 Cha	ance Casey
FS	24	Charles Woodson	26	Usama Young	36	Reggie Smith	38	Cory Nelms		,
SS	33	Tyvon Branch	29	Brandian Ross	<u>42</u>	Shelton Johnson				
CDEOIA	TEA	MC								
<u>Specia</u> P	<u>1 EA</u> 5	Mo Chris Kluwe	7	Marquette King						
K	11	Sebastian Janikows		Eddy Carmona						
H	5	Chris Kluwe	7	Marquette King						
LS KR	59 16	Jon Condo Josh Cribbs	12	Jacoby Ford	21	Mike Jenkins	33	Tyvon Branch	22 Taiv	van Jones
PR	16	Josh Cribbs	28	Phillip Adams	12	Jacoby Ford	31	Tracy Porter		Hayden
	_			·		,		,		e Jenkins

Underline: Rookie

[Brackets]: Injured

86

69

96

33

65

95

3

35

84

31

72

23

Joselio Hanson

ho-SELL-ee-oh

#### PRONUNCIATION GUIDE David Ausberry OZZ-bare-ee 40 Jon Hoese HAZE-ee 81 Mychal Rivera MIKE-uhl row-BISS-kee Khalif Barnes kuh-LEEF 11 Sebastian Janikowski Jan-ah-COW-skee 66 Andrew Robiskie 88 Nick Kasa CAH-suh 29 Brandian Ross Christo Bilukidi bill-oo-KEE-dee **BRAN-don** Tyvon Branch ty-VAHN 5 Chris Kluwe kloo-EE 87 Travionte Session TRAY-vee-on-tay Mike Brisiel bry-ZELL 89 Brian Leonhardt LEE-in-hart 80 Rod Streater STREET-er Kaelin Burnett KAY-linn 63 Lamar Mady MAY-dee 74 Kurt Taufa'asau TOW-fow-sow (as in Eddy Carmona car-MOAN-ah 50 Kaluka Maiava kuh-LOO-kuh my-AH-vah "NOW-now-now") Chimdi Chekwa CHIM-dee CHECK-wah 48 Jeron Mastrud JAIR-un MASS-trood 68 Jared Veldheer vell-DEER Juron Criner JURR-ahn CRY-ner 17 Denarius Moore den-AIR-ee-us 71 Menelik Watson MEN-ah-lick **Coye Francies** KOY fran-SEES 55 Sio Moore SEE-oh 30 Deonte Williams DEE-on-tay lah-TAY-vee-us 61 Stefen Wisniewski STEFF-en wiz-NEW-skee Andre Gurode juh-ROD 34 Latavius Murray

juh-MAZE oh-lah-WALL-ee 26

Usama Young

oo-SOM-uh

49 Jamize Olawale



# **2013 PRESEASON STATISTICS**



WON 1, LOST 0			
08/09 W 19-17	Dallas		43,013
08/16	at New O	rleans	
08/23	Chicago		
08/29	at Seatt	1e	
00,20	Oak		Opp.
TOTAL FIRST DOWN		17	16
Rushing		7	4
Passing		9	12
Penalty		1	0
3rd Down: Made	/At.t.	8/16	6/12
3rd Down Pct.		50.0	50.0
4th Down: Made	/Att	0/0	0/1
4th Down Pct.		0.0	0.0
POSSESSION AVG.	3	2:33	27:27
TOTAL NET YARDS		325	291
Avg. Per Game		325.0	291.0
Total Plays		62	53
Avg. Per Play		5.2	5.5
NET YARDS RUSHIN	G	116	70
Avg. Per Game		116.0	70.0
Total Rushes		32	20
NET YARDS PASSIN	G	209	221
Avg. Per Game		209.0	221.0
Sacked/Yards Lo	ost	2/22	1/5
Gross Yards		231	226
Att./Completion	ns 2	8/17	32/20
Completion Pct		60.7	62.5
Had Intercepted	d	1	1
PUNTS/AVERAGE		2/43.0	3/42.0
NET PUNTING AVG.		2/43.0	3/37.0
PENALTIES/YARDS		4/35	5/40
FUMBLES/BALL LOS	г	1/1	1/1
TOUCHDOWNS		1	2
Rushing		0	1
Passing		1	1
Returns		0	0
* SCORE BY PERIO		Q2 Q3	-
TEAM	3	3 10	
OPPONENTS	3	7 0	
	D-Ru-Pa-R		
		0 1/1	,
		0	0 6
		0 0/0	
		0 1/1	,
		0 2/2	1/20 17
	0, OPP 0-		
	1, TM 1,	OPP 2	
FUM/LOST: Flynn	1/1		

* RUSHING	No.	Yds	7.200	Long	TD	
Jennings	NO. 9	39	4.3	16	0	
Pryor	3	31	10.3	17	0	
Murray	8	29	3.6	7	0	
D. Williams	2	6	3.0	3	0	
McFadden	3	5	1.7	3	0	
Stewart	2	5	2.5	3	0	
	1	4	4.0	4	0	
Flynn Olawale	1	2	2.0	2	0	
Wilson	3	-5	-1.7	-1	0	
TEAM	32	116	3.6	17	0	
OPPONENTS	20	70	3.5	12	1	
* RECEIVING	No.	Yds		Long	тD	
Session	3	27	9.0	15	0	
Butler	2	27	9.0 35.0	40	1	
	2	27	35.0 13.5	40 18	0	
Holmes	2					
Criner		23	23.0	23	0	
Olawale	1	18	18.0	18	0	
D. Moore	1	17	17.0	17	0	
Ausberry	1	13	13.0	13	0	
McFadden	1	8	8.0	8	0	
Reece	1	8	8.0	8	0	
Mastrud	1	7	7.0	7	0	
Vernon	1	7	7.0	7	0	
Streater	1	4	4.0	4	0	
Stewart	1	2	2.0	2	0	
TEAM	17	231	13.6	40	1	
OPPONENTS	20	226	11.3	26	1	
* INTERCEPTIONS		/ds		Long	TD	
Young	1		21.0	21	0	
TEAM	1		21.0	21	0	
OPPONENTS	1	0	0.0	0	0	
* PUNTING No. Yd				In Lo		
	50 50.			1 50		
	36 36.			0 36		
	36 43.			1 50		
OPPONENTS 3 12			.0 0	2 50	) ()	
* PUNT RETURNS Re		Yds	Avg 1	Long		
Adams	1 1	4		4	0	
G. Jenkins	1 0	11	11.0	11	0	
TEAM	2 1	15	7.5	11	0	
OPPONENTS	1 0	0		0	0	
* KICKOFF RETURNS		(ds	Avg L		TD	
Cribbs	1	23	23.0	23	0	
G. Jenkins	1		51.0	51	0	
T. Jones	1	29	29.0	29	0	
TEAM	3 1	L03	34.3	51	0	
OPPONENTS	5 1	L22	24.4	28	0	
* FIELD GOALS 1-19	20-2	29 30	-39 40	-49 5	50+	
Carmona 0/0	) 1/	1 0	/ 0 1	/ 2 0	)/0	
Janikowski 0/0	0/	0 0	/ 0 1	/ 1 1	/1	
TEAM 0/0		1 0	/ 0 2	/ 3 1	/1	
OPPONENTS 0/ 0	0/	1 1	/ 1 0	/ 0 0	0/0	
Carmona: (42G,23G,46N)						
Janikowski: (51G,40G)						
TM: (51G,40G,42G,23G,46N)						
OPP: (38G,26B)						
,				_		

* PASSING	Att	Cmp	Yds	Cmp%	Yds/Att	TD	TD%	Int	Int%	Long	Sack/1	Lost	Rating
Pryor	10	6	88	60.0	8.80	0	0.0	1	10.0	23	0/	0	49.2
McGloin	7	4	78	57.1	11.14	1	14.3	0	0.0	40	0/	0	135.7
Wilson	6	3	28	50.0	4.67	0	0.0	0	0.0	15	1/	7	63.2
Flynn	5	4	37	80.0	7.40	0	0.0	0	0.0	17	1/	15	97.5
TEAM	28	17	231	60.7	8.25	1	3.6	1	3.6	40	2/	22	84.1
OPPONENTS	32	20	226	62.5	7.06	1	3.1	1	3.1	26	1/	5	81.0



# 2012 STATISTICS



<b>•</b>	
WON 4, LOST 12	
09/10 L 14-22 San Diego	61,896
09/16 L 13-35 at Miami	54,245
09/23 W 34-31 Pittsburgh	62,373
09/30 L 6-37 at Denver	76,787
10/14 L 20-23 at Atlanta	69,383
10/21 W 26-23 OT Jacksonville	51,634
10/28 W 26-16 at Kansas City 11/04 L 32-42 Tampa Bay	74,730 52,055
11/11 L 20-55 at Baltimore	71,339
11/18 L 17-38 New Orleans	56,880
11/25 L 10-34 at Cincinnati	56,503
12/02 L 17-20 Cleveland	43,641
12/06 L 13-26 Denver	53,807
12/16 W 15- 0 Kansas City	51,446
12/23 L 6-17 at Carolina	73,026
12/30 L 21-24 at San Diego Oak.	66,486
TOTAL FIRST DOWNS 300	Opp. 304
Rushing 72	95
Passing 200	180
Penalty 28	29
3rd Down: Made/Att 77/220	83/212
3rd Down Pct. 35.0	39.2
4th Down: Made/Att 4/16	8/14
4th Down Pct. 25.0	57.1
POSSESSION AVG. 29:27 TOTAL NET YARDS 5504	30:33 5672
Avg. Per Game 344.0	354.5
Total Plays 1032	995
Avg. Per Play 5.3	5.7
NET YARDS RUSHING 1420	1897
Avg. Per Game 88.8	118.6
Total Rushes 376	444
NET YARDS PASSING 4084	3775
Avg. Per Game 255.3 Sacked/Yards Lost 27/208	235.9 25/185
Gross Yards 4292	3960
Att./Completions 629/376	526/347
Completion Pct. 59.8	66.0
1. J. T. J. S. S. S. J. J. J. C.	
Had Intercepted 16	11
PUNTS/AVERAGE 82/46.7	69/46.0
PUNTS/AVERAGE82/46.7NET PUNTING AVG.82/39.0	69/46.0 69/42.9
PUNTS/AVERAGE82/46.7NET PUNTING AVG.82/39.0PENALTIES/YARDS108/939	69/46.0 69/42.9 101/925
PUNTS/AVERAGE82/46.7NET PUNTING AVG.82/39.0	69/46.0 69/42.9
PUNTS/AVERAGE82/46.7NET PUNTING AVG.82/39.0PENALTIES/YARDS108/939FUMBLES/BALL LOST22/10	69/46.0 69/42.9 101/925 14/8
PUNTS/AVERAGE82/46.7NET PUNTING AVG.82/39.0PENALTIES/YARDS108/939FUMBLES/BALL LOST22/10TOUCHDOWNS28	69/46.0 69/42.9 101/925 14/8 50
PUNTS/AVERAGE82/46.7NET PUNTING AVG.82/39.0PENALTIES/YARDS108/339FUMBLES/BALL LOST22/10TOUCHDOWNS28Rushing4Passing24Returns0	69/46.0 69/42.9 101/925 14/8 50 18 28 4
PUNTS/AVERAGE82/46.7NET PUNTING AVG.82/39.0PENALTIES/YARDS108/339FUMBLES/BALL LOST22/10TOUCHDOWNS28Rushing4Passing24Returns0* SCORE BY PERIODSQ1Q2	69/46.0 69/42.9 101/925 14/8 50 18 28 4 3 Q4 OT PTS
PUNTS/AVERAGE82/46.7NET PUNTING AVG.82/39.0PENALTIES/YARDS108/939FUMBLES/BALL LOST22/10TOUCHDOWNS28Rushing4Passing24Returns0* SCORE BY PERIODSQ1Q2TEAM3589	69/46.0 69/42.9 101/925 14/8 50 18 28 4 3 Q4 OT PTS 4 109 3 290
PUNTS/AVERAGE82/46.7NET PUNTING AVG.82/39.0PENALTIES/YARDS108/939FUMBLES/BALL LOST22/10TOUCHDOWNS28Rushing4Passing24Returns0* SCORE BY PERIODSQ1Q2QTEAM35OPPONENTS106	69/46.0 69/42.9 101/925 14/8 50 18 28 4 3 Q4 0T PTS 4 109 3 290 6 90 0 443
PUNTS/AVERAGE82/46.7NET PUNTING AVG.82/39.0PENALTIES/YARDS108/939FUMBLES/BALL LOST22/10TOUCHDOWNS28Rushing4Passing24Returns0* SCORE BY PERIODS01Q1Q2TEAM3507PONENTS106106101* SCORINGTD-Ru-Pa-Rt	69/46.0 69/42.9 101/925 14/8 50 18 28 4 3 Q4 OT PTS 4 109 3 290 6 90 0 443 T FG S PTS
PUNTS/AVERAGE82/46.7NET PUNTING AVG.82/39.0PENALTIES/YARDS108/939FUMBLES/BALL LOST22/10TOUCHDOWNS28Rushing4Passing24Returns0* SCORE BY PERIODS01Q1Q2TEAM3507PONENTS106106101* SCORINGTD-Ru-Pa-Rt	69/46.0 69/42.9 101/925 14/8 50 18 28 4 3 Q4 0T PTS 4 109 3 290 6 90 0 443
PUNTS/AVERAGE         82/46.7           NET PUNTING AVG.         82/39.0           PENALTIES/YARDS         108/939           FUMBLES/BALL LOST         22/10           TOUCHDOWNS         28           Rushing         4           Passing         24           Returns         0           * SCORE BY PERIODS         Q1         Q2           TEAM         35         89         5           OPPONENTS         106         101         14           * SCORING         TD-Ru-Pa-Rt         K-PA           Janikowski         0         0         0         25/2	69/46.0 69/42.9 101/925 14/8 50 18 28 4 3 Q4 OT PTS 4 109 3 290 6 90 0 443 T FG S PTS 5 31/34 0 118
PUNTS/AVERAGE         82/46.7           NET PUNTING AVG.         82/39.0           PENALTIES/YARDS         108/939           FUMBLES/BALL LOST         22/10           TOUCHDOWNS         28           Rushing         4           Passing         24           Returns         0           * SCORE BY PERIODS         Q1         Q2           TEAM         35         89           OPPONENTS         106         101         14           * SCORING         TD-Ru-Pa-Rt         K-PA           Janikowski         0         0         0         25/2           Moore         7         0         7         0           Heyward-Bey         5         0         5         0	69/46.0 69/42.9 101/925 14/8 50 18 28 4 3 Q4 OT PTS 4 109 3 290 6 90 0 443 T FG S PTS 5 31/34 0 118 0 42 0 30 0 24
PUNTS/AVERAGE         82/46.7           NET PUNTING AVG.         82/39.0           PENALTIES/YARDS         108/939           FUMBLES/BALL LOST         22/10           TOUCHDOWNS         28           Rushing         4           Passing         24           Returns         0           * SCORE BY PERIODS         Q1         Q2           TEAM         35         89         5           OPPONENTS         106         101         14           * SCORING         TD-Ru-Pa-Rt         K-PA           Janikowski         0         0         0         25/2           Moore         7         0         7         0           Heyward-Bey         5         0         5         0           Myers         4         0         3         0	69/46.0 69/42.9 101/925 14/8 50 18 28 4 3 Q4 OT PTS 4 109 3 290 6 90 0 443 T FG S PTS 5 31/34 0 118 0 42 0 30 0 24 0 20
PUNTS/AVERAGE         82/46.7           NET PUNTING AVG.         82/39.0           PENALTIES/YARDS         108/939           FUMBLES/BALL LOST         22/10           TOUCHDOWNS         28           Rushing         4           Passing         24           Returns         0           * SCORE BY PERIODS         106 101 14           * SCORING         TD-Ru-Pa-Rt K-PA           Janikowski         0         0         25/2           Moore         7         0         7           Heyward-Bey         5         0         5           Myers         4         0         3         0	69/46.0 69/42.9 101/925 14/8 50 18 28 4 3 Q4 OT PTS 4 109 3 290 6 90 0 443 T FG S PTS 5 31/34 0 118 0 42 0 30 0 24 0 30 0 24 0 20 0 18
PUNTS/AVERAGE         82/46.7           NET PUNTING AVG.         82/39.0           PENALTIES/YARDS         108/939           FUMBLES/BALL LOST         22/10           TOUCHDOWNS         28           Rushing         4           Passing         24           Returns         0           * SCORE BY PERIODS         Q1         Q2           TEAM         35         89         5           OPPONENTS         106         101         14           * SCORING         TD-Ru-Pa-K+         K-PA           Janikowski         0         0         0         25/2           Moore         7         0         7         0           Heyward-Bey         5         0         5         0           Myers         4         0         4         0           Streater         3         3         0         0           McFadden         3         2         1         0	69/46.0 69/42.9 101/925 14/8 50 18 28 4 109 3 290 6 90 0 443 <b>FG S PTS</b> 5 31/34 0 118 0 42 0 30 0 24 0 38
PUNTS/AVERAGE         82/46.7           NET PUNTING AVG.         82/39.0           PENALTIES/YARDS         108/939           FUMBLES/BALL LOST         22/10           TOUCHDOWNS         28           Rushing         4           Passing         24           Returns         0           * SCORE BY PERIODS         Q1         Q2           TEAM         35         89         5           OPPONENTS         106         101         14           * SCORING         TD-Ru-Pa-Rt         K-PA           Janikowski         0         0         25/2           Moore         7         0         7           Myers         4         0         3           McFadden         3         2         1           Goodson         1         0         1	$\begin{array}{c} 69/46.0\\ 69/42.9\\ 101/925\\ 14/8\\ 50\\ 18\\ 28\\ 28\\ 4\\ 109\\ 3\\ 29\\ 6\\ 90\\ 0\\ 413\\ \hline FG & S \\ FTS\\ 5\\ 31/34 \\ 0\\ 118\\ 0\\ 42\\ 0\\ 30\\ 0\\ 24\\ 0\\ 0\\ 18\\ 0\\ 0\\ 18\\ 0\\ 0\\ 6\\ \end{array}$
PUNTS/AVERAGE         82/46.7           NET PUNTING AVG.         82/39.0           PENALTIES/YARDS         108/939           FUMBLES/BALL LOST         22/10           TOUCHDOWNS         28           Rushing         4           Passing         24           Returns         0           * SCORE BY PERIODS         Q1         Q2           TEAM         35         89         5           OPPONENTS         106         101         14           * SCORING         TD-Ru-Pa-Rt         K-PA           Janikowski         0         0         0         25/2           Moore         7         0         7         0           Heyward-Bey         5         0         5         0           Myers         4         0         4         0           Streater         3         0         3         0           McFadden         3         2         1         0           Goodson         1         0         1         0	69/46.0 69/42.9 101/925 14/8 50 18 28 4 3 Q4 OT PTS 4 109 3 290 6 90 0 443 T FG S PTS 5 31/34 0 118 0 42 0 30 0 24 0 30 0 24 0 20 0 18 0 8 0 6 0 6
PUNTS/AVERAGE         82/46.7           NET PUNTING AVG.         82/39.0           PENALTIES/YARDS         108/939           FUMBLES/BALL LOST         22/10           TOUCHDOWNS         28           Rushing         4           Passing         24           Returns         0           * SCORE BY PERIODS         Q1         Q2           TEAM         35         89           OPPONENTS         106         101         14           * SCORING         TD-Ru-Pa-Rt         K-PA           Janikowski         0         0         0         25/2           Moore         7         0         7         0           Heyward-Bey         5         0         5         0           Myers         4         0         4         0           Streater         3         0         3         0           McFadden         3         2         1         0           Goodson         1         0         1         0	69/46.0 69/42.9 101/925 14/8 50 18 28 4 3 Q4 OT PTS 4 109 3 290 6 90 0 443 T FG S PTS 5 31/34 0 118 0 42 0 30 0 24 0 30 0 24 0 20 0 18 0 8 0 6 0 6
PUNTS/AVERAGE     82/46.7       NET PUNTING AVG.     82/39.0       PENALTIES/YARDS     108/939       FUMBLES/BALL LOST     22/10       TOUCHDOWNS     28       Rushing     4       Passing     24       Returns     0       * SCORE BY PERIODS     106 101 14       * SCORING     106 101 14       * SCORING     10 0       Janikowski     0     0       Moore     7     0       Heyward-Bey     5     0       Streater     3     3       McFadden     3     2       Godson     1     0       Palmer     1     0	69/46.0 69/42.9 101/925 14/8 50 18 28 4 3 04 OT PTS 4 109 3 290 6 90 0 443 T FG S PTS 5 31/34 0 118 0 42 0 30 0 24 0 20 0 18 0 20 0 18 0 8 0 6 0 6 0 6 0 6
PUNTS/AVERAGE       82/46.7         NET PUNTING AVG.       82/39.0         PENALTIES/YARDS       108/939         FUMBLES/BALL LOST       22/10         TOUCHDOWNS       28         Rushing       4         Passing       24         Returns       0         * SCORE BY PERIODS       01         08/99       5         0PONENTS       106         Janikowski       0         0       0         Moore       7         Myers       4         Goddon       1         Goddon       1         Goddon       1         Nerfadden       3         1       0         Peryor       1         1       0         Gordon       1         Palmer       1         Totore       1         Result       0         Result       0         Nore       7         Moore       7         Porte       1         Porte       1         Toto       1         Recter       1         Recter       1     <	69/46.0 69/42.9 101/925 14/8 50 18 28 4 109 3 290 6 90 0 443 T FG S PTS 5 31/34 0 118 0 42 0 30 0 24 0 30 0 5 31/34 0 290
PUNTS/AVERAGE         82/46.7           NET PUNTING AVG.         82/39.0           PENALTIES/YARDS         108/939           FUMBLES/BALL LOST         22/10           TOUCHDOWNS         28           Rushing         4           Passing         24           Rushing         4           PASSING         106/939           FUMBLES/BALL LOST         22/10           TOUCHDOWNS         28           Rushing         4           Passing         24           Returns         0           * SCORE BY PERIODS         01 02 02           TEAM         35 89 5           OPPONENTS         106 101 14           * SCORING         0         0           Janikowski         0         0         0           Janikowski         0         0         0           More         7         0         7           Myers         4         0         4           Streater         3         3         0           Goddson         1         0         1           Palmer         1         0         0           Pryor         1         0	69/46.0 69/42.9 101/925 14/8 50 18 28 4 109 3 290 6 90 0 443 T FG S PTS 5 31/34 0 118 0 42 0 30 0 24 0 20 0 18 0 20 0 18 0 20 0 18 0 20 0 18 0 6 0 6 0 6 0 6 0 6 0 6 0 6 0 6
PUNTS/AVERAGE       82/46.7         NET PUNTING AVG.       82/39.0         PENALTIES/YARDS       108/939         FUMBLES/BALL LOST       22/10         TOUCHDOWNS       28         Rushing       4         Passing       24         Returns       0         * SCORE BY PERIODS       01 02 02         TEAM       35 89 5         OPPONENTS       106 101 14         * SCORING       TD-Ru-Pa-Rt K-PA         Janikowski       0       0       0 25/2         Moore       7       0         Heyward-Bey       5       0         McFadden       3       1       0         Goodson       1       0       1       0         Goodson       1       0       1       0         Pryor       1       1       0       0         Programmer       1       0       1       0         Programmer       1       0       0       25/2         OPDONENTS       10       1       0       0         Goodson       1       0       0       0         Reace       1       0       1       <	69/46.0 69/42.9 101/925 14/8 50 18 28 4 109 3 290 6 90 0 443 T FG S PTS 5 31/34 0 118 0 42 0 30 0 24 0 20 0 18 0 20 0 18 0 20 0 18 0 20 0 18 0 6 0 6 0 6 0 6 0 6 0 6 0 6 0 6
PUNTS/AVERAGE         82/46.7           NET PUNTING AVG.         82/39.0           PENALTIES/YARDS         108/939           FUMBLES/BALL LOST         22/10           TOUCHDOWNS         28           Rushing         4           Passing         24           Returns         0           * SCORE BY PERIODS         Q1         Q2           TEAM         35         89           Janikowski         0         0         0           Moore         7         0         7           Myers         4         0         3           McFadden         3         2         1           Gordon         1         0         0         25/2           Moore         7         0         7         0           Mocraden         3         2         1         0           Gordon         1         0         1         0           Gordon         1         0         1         0           Pryor         1         0         0         2           Mocrade         3         2         1         0           Rece         1         1	69/46.0 69/42.9 101/925 14/8 50 18 28 4 109 3 290 6 90 0 443 T FG S PTS 5 31/34 0 118 0 42 0 30 0 24 0 30 0 24 0 30 0 24 0 30 0 24 0 30 0 24 0 30 0 24 0 30 0 5 31/34 0 290 0 31/37 0 443 2-3,
PUNTS/AVERAGE         82/46.7           NET PUNTING AVG.         82/39.0           PENALTIES/YARDS         108/939           FUMBLES/BALL LOST         22/10           TOUCHDOWNS         28           Rushing         4           Passing         24           Returns         0           * SCORE BY PERIODS         01         02           TEAM         35         89         5           OPPONENTS         106         101         14           * SCORING         TD-Ru-Pa-Rt         K-PA           Janikowski         0         0         0           Moore         7         0         7           Moreaden         3         2         1           Moreaden         3         1         0           Myers         4         0         2           Myers         4         0         1           Goddson         1         0         1           Gordon         1         0         1           Pryor         1         0         0           Recce         1         0         1           Reece         1         1	69/46.0 69/42.9 101/925 14/8 50 18 28 4 3 Q4 OT PTS 4 109 3 290 6 90 0 443 T FG S PTS 5 31/34 0 118 0 42 0 30 0 24 0 30 0 24 0 30 0 24 0 30 0 24 0 30 0 24 0 30 0 5 31/34 0 290 0 31/37 0 443 2-3, 3.5,
PUNTS/AVERAGE         82/46.7           NET PUNTING AVG.         82/39.0           PENALTIES/YARDS         108/939           FUMBLES/BALL LOST         22/10           TOUCHDOWNS         28           Rushing         4           Passing         24           Returns         0           * SCORE BY PERIODS         01         02           TEAM         35         89         5           OPPONENTS         106         101         14           * SCOREING         TD-Ru-Pa-Rt         K-PA           Janikowski         0         0         25/2           Moore         7         0         7         0           Heyward-Bey         5         0         5         0           Myers         4         0         4         0           Streater         3         0         3         0           McFadden         3         1         0         0           Gordon         1         0         1         0           Reece         1         0         1         0           Reece         1         0         1         0	69/46.0 69/42.9 101/925 14/8 50 18 28 4 3 Q4 OT PTS 4 109 3 290 6 90 0 443 T FG S PTS 5 31/34 0 118 0 42 0 30 0 24 0 30 0 5 31/34 0 290 0 443 2 3, 3.5, 3. Carter 2.5,
PUNTS/AVERAGE         82/46.7           NET PUNTING AVG.         82/39.0           PENALTIES/YARDS         108/939           FUMBLES/BALL LOST         22/10           TOUCHDOWNS         28           Rushing         4           Passing         24           Returns         0           * SCORE BY PERIODS         01         02           TEAM         35         89         5           OPPONENTS         106         101         14           * SCORING         TD-Ru-Pa-Rt         K-PA           Janikowski         0         0         0           Moore         7         0         7           Moreaden         3         2         1           Moreaden         3         1         0           Myers         4         0         2           Myers         4         0         1           Goddson         1         0         1           Gordon         1         0         1           Pryor         1         0         0           Recce         1         0         1           Reece         1         1	69/46.0 69/42.9 101/925 14/8 50 18 28 4 3 Q4 OT PTS 4 109 3 290 6 90 0 443 T FG S PTS 5 31/34 0 118 0 42 0 30 0 24 0 30 0 5 31/34 0 290 0 31/37 0 443 2-3, 3.5, 3, Carter 2.5,
PUNTS/AVERAGE         82/46.7           NET PUNTING AVG.         82/39.0           PENALTIES/YARDS         108/939           FUMBLES/BALL LOST         22/10           TOUCHDOWNS         28           Rushing         4           Passing         24           Returns         0           * SCORE BY PERIODS         01         02           TEAM         35         89         5           OPPONENTS         106         101         14           * SCORING         TD-Ru-Pa-Rt         K-PA           Janikowski         0         0         0           Moore         7         0         7           Moreater         3         3         0           McFadden         3         2         1           Gordon         1         0         1         0           Reece         1         0         1         0           Pryor         1         1         0         0           Reece         1         1         1         0           Reece         1         1         1         0           PPONENTS         18         28	69/46.0 69/42.9 101/925 14/8 50 18 28 4 3 Q4 OT PTS 4 109 3 290 6 90 0 443 T FG S PTS 5 31/34 0 118 0 42 0 30 0 24 0 30 0 42 0 30 0 42 0 30 0 42 0 30 0 42 0 30 0 24 0 30 0 6 0 6 0 6 0 6 0 6 0 6 0 6 0
PUNTS/AVERAGE         82/46.7           NET PUNTING AVG.         82/39.0           PENALTIES/YARDS         108/939.0           PENBLTS/BALL LOST         22/10           TOUCHDOWNS         28           Rushing         4           Passing         24           Rushing         4           Passing         24           Returns         0           * SCORE BY PERIODS         01 02 02           TEAM         35 89 5           OPPONENTS         106 101 14           * SCORING         0         0           Janikowski         0         0         0           Janikowski         0         0         0           Moore         7         0         7           Moreater         3         0         30           McFadden         3         1         0           Gordon         1         1         0           Pryor         1         1         0           Pryor         1         1         0           Pryor         1         0         0           Pryor         1         0         0           Pryor	69/46.0 69/42.9 101/925 14/8 50 18 28 4 3 Q4 OT PTS 4 109 3 290 6 90 0 443 T FG S PTS 5 31/34 0 118 0 42 0 30 0 24 0 20 0 18 0 42 0 30 0 24 0 20 0 18 0 6 0 6 0 6 0 6 0 6 0 6 0 6 0 6
PUNTS/AVERAGE         82/46.7           NET PUNTING AVG.         82/39.0           PENALTIES/YARDS         108/939           FUMBLES/BALL LOST         22/10           TOUCHDOWNS         28           Rushing         4           Passing         24           Returns         0           * SCORE BY PERIODS         01 02 02           TEAM         35 89 5           OPPONENTS         106 101 14           * SCORING         0 0 0 0 25/2           Moore         7 0 7 0           Heyward-Bey         5 0 5 0           Myers         4 0 4 0           Streater         3 0 3 0           McFadden         3 2 1 0           Criner         1 0 1 0           Gordson         1 0 1 0           Palmer         1 1 0 0           Pryor         1 1 0 0           Rece         1 0 1 0           Rece         1 0 1 0           Penon         28 4 24 0 25/2           OPPONENTS         50 18 28 4 50/5           2-Pt Conv: Criner, Streater, TM           OPP 0-0         SACKS: Houston 4.5, Shaughnessy           SACKS: Houston 4.5, Shaughnessy           Buryat 3.5, Seymour 3, Wheele	69/46.0 69/42.9 101/925 14/8 50 18 28 4 3 Q4 OT PTS 4 109 3 290 6 90 0 443 T FG S PTS 5 31/34 0 118 0 42 0 30 0 24 0 20 0 18 0 42 0 30 0 24 0 20 0 18 0 6 0 6 0 6 0 6 0 6 0 6 0 6 0 6
PUNTS/AVERAGE         82/46.7           NET PUNTING AVG.         82/39.0           PENALTIES/YARDS         108/939           FUMBLES/BALL LOST         22/10           TOUCHDOWNS         28           Rushing         4           Passing         24           Returns         0           * SCORE BY PERIODS         Q1 Q2 Q           TEAM         35 89 5           OPPONENTS         106 101 14           * SCORING         TD-Ru-Pa-Rt K-PPA           Janikowski         0 0 0 0 25/2           Moore         7 0 7 0           Heyward-Bey         5 0 5 0           Myers         4 0 4 0           Streater         3 0 3 0           McFadden         3 2 1 0           Criner         1 0 1 0           Gordon         1 0 1 0           Palmer         1 0 0           Reece         1 0 1 0           Pryor         1 1 0 0           Reece         1 0 1 0           TEAM         28 4 24 0 25/2           OPPONENTS         50 18 28 4 50/5           2-Pt Conv: Criner, Streater, TM           OPP 0-0           SACKS: Houston 4.5, Shaughnessy <td< td=""><td>69/46.0 69/42.9 101/925 14/8 50 18 28 4 3 Q4 OT PTS 4 109 3 290 6 90 0 443 T FG S PTS 5 31/34 0 118 0 42 0 30 0 24 0 30 0 24 0 20 0 18 0 8 0 6 0 6 0 6 0 6 0 6 0 6 0 6 0 6</td></td<>	69/46.0 69/42.9 101/925 14/8 50 18 28 4 3 Q4 OT PTS 4 109 3 290 6 90 0 443 T FG S PTS 5 31/34 0 118 0 42 0 30 0 24 0 30 0 24 0 20 0 18 0 8 0 6 0 6 0 6 0 6 0 6 0 6 0 6 0 6
PUNTS/AVERAGE         82/46.7           NET PUNTING AVG.         82/39.0           PENALTIES/YARDS         108/939           FUMBLES/BALL LOST         22/10           TOUCHDOWNS         28           Rushing         4           Passing         24           Returns         0           * SCORE BY PERIODS         Q1         Q2           TEAM         35         89         5           OPPONENTS         106         101         14           * SCORING         TD-Ru-Pa-Rt         K-PA           Janikowski         0         0         0         25/2           Moore         7         0         7         0           Heyward-Bey         5         0         5         0           Myers         4         0         4         0           Streater         3         0         0         0         25/2           Moore         7         0         1         0         0           Goddon         1         0         1         0         0           Goddon         1         0         1         0         0           Palmer	69/46.0 69/42.9 101/925 14/8 50 18 28 4 3 Q4 OT PTS 4 109 3 290 6 90 0 443 T FG S PTS 5 31/34 0 118 0 42 0 30 0 24 0 20 0 18 0 8 0 6 0 6 0 6 0 6 0 6 0 6 0 6 0 6
PUNTS/AVERAGE         82/46.7           NET PUNTING AVG.         82/39.0           PENALTIES/YARDS         108/939           FUMBLES/BALL LOST         22/10           TOUCHDOWNS         28           Rushing         4           Passing         24           Returns         0           * SCORE BY PERIODS         Q1 Q2 Q           TEAM         35 89 5           OPPONENTS         106 101 14           * SCORING         TD-Ru-Pa-Rt K-PPA           Janikowski         0 0 0 0 25/2           Moore         7 0 7 0           Heyward-Bey         5 0 5 0           Myers         4 0 4 0           Streater         3 0 3 0           McFadden         3 2 1 0           Criner         1 0 1 0           Gordon         1 0 1 0           Palmer         1 0 0           Reece         1 0 1 0           Pryor         1 1 0 0           Reece         1 0 1 0           TEAM         28 4 24 0 25/2           OPPONENTS         50 18 28 4 50/5           2-Pt Conv: Criner, Streater, TM           OPP 0-0           SACKS: Houston 4.5, Shaughnessy <td< td=""><td>69/46.0 69/42.9 101/925 14/8 50 18 28 4 3 Q4 OT PTS 4 109 3 290 6 90 0 443 T FG S PTS 5 31/34 0 118 0 42 0 30 0 24 0 30 0 24 0 20 0 18 0 8 0 6 0 6 0 6 0 6 0 6 0 6 0 6 0 6</td></td<>	69/46.0 69/42.9 101/925 14/8 50 18 28 4 3 Q4 OT PTS 4 109 3 290 6 90 0 443 T FG S PTS 5 31/34 0 118 0 42 0 30 0 24 0 30 0 24 0 20 0 18 0 8 0 6 0 6 0 6 0 6 0 6 0 6 0 6 0 6

* RUSHING	No.			Long TD	
McFadden	216	707	3.3	64t 2	
Reece	59 35	271	4.6	17 0	
Goodson	25	221 101	6.3 4.0	43 0 14 0	
Stewart	10	51	4.0 5.1	14 U 9 1	
Pryor Palmer	18	36	2.0	9 1	
Jones	10	21	3.5	7 0	
Heyward-Bey	2	16	8.0	20 0	
Schmitt	2	10	0.5	2 0	
Lechler	2	0	0.0	0 0	
Moore	1	-5	-5.0	-5 0	
TEAM		1420	3.8	64t 4	
OPPONENTS	444	1897	4.3	70t 18	
* RECEIVING	No.			Long TD	
Myers	79	806	10.2	29 4	
Reece	52	496	9.5	56 1	
Moore	51	741	14.5	58 7	
McFadden	42	258	6.1	20 1	
Heyward-Bey	41	606	14.8	59 5	
Streater	39	584	15.0	64t 3	
Hagan	20	259	13.0	38 0	
Goodson	16	195	12.2	64t 1	
Criner	16	151	9.4	17 1	
Stewart	8	62	7.8	26 0	
Ausberry	7	92	13.1	31 0	
Jones	2	11	5.5	7 0	
Gordon	2	9	4.5	8 1	
Pryor	1	22	22.0	22 0	
TEAM	376	4292	11.4	64t 24	
OPPONENTS	347	3960	11.4	64 28	
* INTERCEPTIONS	No.	Yds	Avg	Long TD	
Giordano	2	45	22.5	24 0	
Hanson	2	24	12.0	21 0	
Adams	2	0	0.0	0 0	
Huff	2	0	0.0	0 0	
Branch	1	11	11.0	11 0	
Burris	1	7	7.0	7 0	
Lee	1	4	4.0	4 0	
TEAM	11	91	8.3	24 0	
OPPONENTS	16	296	18.5	79t 2	
* PUNTING No. Lechler 81		-	Net TB 0.0 9	In Lg B 21 68 1	
			).0 9 ).0 9	21 68 1	
		5.0 42		26 71 1	
* PUNT RETURNS	Ret FO			Long TD	
Adams	25 9			-	
Moore	9 4				
Giordano	0 1				
Mitchell	0 0				
TEAM	34 14			47 0	
OPPONENTS	45 16	6 450			
* KICKOFF RETURNS	No.	Yds	Avg I	ong TD	
Francies	20	475	23.8	32 0	
Goodson	16	359	22.4	51 0	
Stewart	3	43	14.3	16 0	
Jones	2	22	11.0	16 0	
Reece	1	36	36.0	36 0	
TEAM	42	935	22.3	51 0	
OPPONENTS	30	868	28.9	105t 2	
	-19 20-				
Janikowski 1,				/ 5 6/9	
TEAM 1,				/ 5 6/9	
			7/ 8 11		
Janikowski: (51G,19G) (2					)
(52G, 22G) (21G, 33G, 31G,					
(29G) (32G, 47G) (40G) (550		OTN) (	() (20G,	306,51N	'
57G, 30G, 41G) (21G, 31G) (		(220)	(210 /2	C 5201	
OPP: (23G,28G,19G,41G,					
(43N, 41G, 20G, 55G) (50G, 454N) (48G, 34G) (47G) (48N)					'
			, 336,	20D)	
(43G,34G,20G,33G)()(481	N, JIG)	(203)			

Criner 1/0, Jones 1/0	J, Streate	er 1/1	L, Wi:	sniews	ski 1/0								
* PASSING	Att	Cmp	Yds	Cmp%	Yds/Att	$\mathbf{TD}$	TD%	Int	Int%	Long	Sack,	/Lost	Ratin
Palmer	565	345	4018	61.1	. 7.11	22	3.9	14	2.5	64t	26/	199	85.3
Leinart	33	16	115	48.5	3.48	0	0.0	1	3.0	20	1/	9	44.4
Pryor	30	14	155	46.7	5.17	2	6.7	1	3.3	38	0/	0	70.8
Lechler	1	1	4	100.0	4.00	0	0.0	0	0.0	4	0/	0	83.3
TEAM	629	376	4292	59.8	6.82	24	3.8	16	2.5	64t	27/	208	82.4
OPPONENTS	526	347	3960	66.0	7.53	28	5.3	11	2.1	64	25/	185	97.5



# **2012 DEFENSIVE & SPECIAL TEAMS STATS**



#### TACKLES INTERCEPTIONS FUMBLES Player Total Solo Asst Sk Yds No Yds Lg TD PD FF FR Yds 98 52 3.0 30.0 0 0 Philip Wheeler Tyvon Branch 0.0 0.0 11 11 Miles Burris 1.5 11.0 Rolando McClain 1.0 7.0 0 0 Lamarr Houston 4.5 36.5 0 0 Matt Giordano 0.0 0.0 2 45 24 Michael Huff 0.0 0 0 0 15 0.0 24 21 Joselio Hanson 0.0 0.0 Tommy Kelly 1.0 8.0 Desmond Bryant 3.5 22.5 Mike Mitchell 1.0 6.0 3.5 29.5 Matt Shaughnessy Pat Lee 0.0 0.0 2.5 14.0 Andre Carter Richard Seymour 3.0 18.0 Omar Gaither 0.0 0.0 Ron Bartell 0.0 0.0 Phillip Adams 0.0 0.0 David Tollefson 0.5 2.5 **Brandian Ross** 0.0 0.0 Christo Bilukidi 0.0 0.0 0.0 0.0 Jack Crawford 0.0 0 0 Carl Ihenacho 0.0 0.0 0.0 0 0 Shawntae Spencer Travis Goethel 0.0 0.0 0 0 0 0 Chimdi Chekwa 0.0 0.0 0 0 Aaron Curry 0.0 0.0 0 0 0 0 0 0 Coye Francies 0.0 0.0 0 0 0 1 0 0 Grand Total 776 436 25.0 185.0 <u>11 91 24 0 81 9 6</u>

#### DEFENSIVE SCORING

Player	Int <b>TD</b>	Fum <b>Ret</b>	Ret	Safeties
Totals	0	0	0	0

**DEFENSIVE TOUCHDOWNS (none)** 

#### SPECIAL TEAMS

TACKLES												
Player	Total	Solo	Asst	FF	FR	Blk						
Taiwan Jones	12	11	1	0	0	0						
Richard Gordon	10	10	0	0	1	0						
Mike Mitchell	8	7	1	0	0	0						
Keenan Clayton	5	5	0	0	0	0						
Jon Condo	5	4	1	0	1	0						
David Ausberrry	5	3	2	0	0	0						
Coye Francies	3	3	0	0	0	1						
Chimdi Chekwa	3	3	0	1	0	0						
Phillip Adams	3	3	0	0	0	0						
Pat Lee	3	3	0	0	0	0						
Matt Giordano	3	3	0	0	0	0						
Brandian Ross	3	2	1	0	0	0						
Brandon Myers	2	2	0	0	0	0						
Mike Goodson	2	2	0	0	0	0						
Omar Gaither	2	1	1	0	0	0						
Shane Lechler	1	1	0	0	0	0						
Vic So'oto	1	1	0	0	0	0						
Rod Streater	1	1	0	0	0	0						
Joselio Hanson	1	1	0	0	0	0						
Travis Goethel	1	1	0	0	0	0						
Owen Schmitt	1	1	0	0	0	0						
Kaelin Burnett	1	1	0	0	0	0						
David Tollefson	1	1	0	0	0	0						
Mike Brisiel	1	0	1	0	0	0						
Cooper Carlisle	1	0	1	0	0	0						
Desmond Bryant	0	0	0	0	0	1						
Lamarr Houston	0	0	0	0	0	1						
Totals	79	70	9	1	2	3						

#### **MISCELLANEOUS TACKLES**

Player	Tkl	FF	FR
Denarius Moore	3	0	0
Darren McFadden	3	0	0
Marcel Reece	2	0	0
Mike Brisiel	2	0	0
Khalif Barnes	2	0	0
Darrius Heyward-Bey	2	0	1
Carson Palmer	2	0	2
Jared Veldheer	1	0	0
Juron Criner	1	0	1
Rod Streater	1	0	0
Mike Goodson	1	0	0
Stefen Wisniewski	1	0	0
Cooper Carlisle	1	0	0
Shane Lechler	0	0	1
David Ausberry	0	0	1
Taiwan Jones	0	0	2
Willie Smith	0	0	1
Totals	22	0	9



# **2013 NUMERICAL ROSTER**



C										
<u>No.</u>	Name	Pos	Ht	Wt	Birthdate	<u>Age</u>	<u>Exp</u>	<u>School</u>	Hometown	Acq.
3	Eddy Carmona	K	<u>5-</u> 10	203	09/04/88	24	1	Harding	Charleston, Ark.	FA-'13
5	Chris Kluwe	P	6-4	210	12/24/81	31	9	UCLA	Los Alamitos, Calif.	FA-'13
6	Terrelle Pryor	QB	6-4	233	06/20/89	24	3	Ohio State	Jeanette, Pa.	D3-'11 (SUP)
7	Marguette King	P	6-0	192	10/26/88	24	2	Fort Valley State	Macon, Ga.	FA-'12
8	Tyler Wilson	QB	6-2	215	08/16/89	24	R	Arkansas	Greenwood, Ark.	D4-'13
9	Conner Vernon	WR	6-0	192	08/18/90	22	R	Duke	Miami, Fla.	FA-'13
10	Greg Jenkins	WR	6-1	208	08/23/89	23	R	Alabama State	Dade City, Fla.	FA-'13
11	Sebastian Janikowski	Κ	6-1	258	03/02/78	35	14	Florida State	Daytona Beach, Fla.	D1-'00
12	Jacoby Ford	WR	5-9	190	07/27/87	25	4	Clemson	West Palm Beach, Fla.	D4b-'10
14	Matt McGloin	QB	6-1	210	12/02/89	23	R	Penn State	Scranton, Pa.	FA-'13
15	Matt Flynn	QB	6-2	230	06/20/85	28	6	LSU	Tyler, Texas	Tr-'13 Sea.
16	Josh Cribbs	WR	6-1	192	06/09/83	30	9	Kent State	Washington D.C.	UFA-'13 Cle.
17	Denarius Moore	WR	6-0	190	12/09/88	24	3	Tennessee	Tatum, Texas	D5-'11
18	Andre Holmes	WR	6-4	210	06/16/88	25	2	Hillsdale	Elk Grove, III.	W-'13 NE
19	Brice Butler	WR	6-3	213	01/29/90	23	R	San Diego State	Norcross, Ga.	D7a-'13
20	Darren McFadden	RB	6-1	218	08/27/87	25	6	Arkansas	North Little Rock, Ark.	D1-'08
21	Mike Jenkins	CB	5-10	197	03/22/85	28	6	South Florida	Bradenton, Fla.	UFA-'13 Dal.
22	Taiwan Jones	CB	6-0	197	07/26/88	24	3	Eastern Washington	Antioch, Calif.	D4b-'11
23	Joselio Hanson	CB	5-9	185	08/13/81	32	9	Texas Tech	Inglewood, Calif.	FA-'12
24	Charles Woodson	DB	6-1	210	10/07/76	36	16	Michigan	Fremont, Ohio	FA-'13
25	DJ Hayden	CB	5-11	190	06/27/90	23	R	Houston	Houston, Texas	D1-'13
26	Usama Young	S	6-0	200	05/08/85	28	7	Kent State	Largo, Md.	FA-'13
27	Rashad Jennings	RB	6-1	231	03/26/85	28	5	Liberty	Lynchburg, Va.	UFA-'13 Jac.
28	Phillip Adams	DB	5-11	195	07/20/88	24	4	South Carolina State	Rock Hill, S.C.	W-'12 Sea.
29	Brandian Ross	DB	6-1	191	09/28/89	23	2	Youngstown State	Meadowbrook, Va.	FA-'12
30	Deonte Williams	RB	5-10	213	07/09/90	23	R	Cal Poly	Oakland, Calif.	FA-'13
31	Tracy Porter	CB	5-11	188	08/11/86	27	6	Indiana	Port Allen, La.	UFA-'13 Den.
32	Jeremy Stewart	RB	5-11	215	02/17/89	23	2	Stanford	Baton Rouge, La.	FA-'12
33	Tyvon Branch	S	6-0	210	12/11/86	26	6	Connecticut	Cicero, N.Y.	D4-'08
34	Latavius Murray	RB	6-3	230	01/18/90	23	R	Central Florida	Nedrow, N.Y.	D6b-'13
35	Chimdi Chekwa	CB	6-0	190	09/07/88	24	2	Ohio State	Clermont, Fla.	D4-'11
36	Reggie Smith	S	6-1	192	09/03/86	26	5	Oklahoma	Edmond, Okla.	FA-'13
37	Chance Casey	CB	5-11	190	03/11/91	22	R	Baylor	Crosby, Texas	FA-'13
38	Cory Nelms	DB	6-1	191	02/27/88	25	1	Miami	Neptune, N.J.	FA-'12
39	Mitchell White	CB	5-11	184	03/30/90	23	R	Michigan State	Livonia, Mich.	FA-'13
40	Jon Hoese	FB	6-2	248	07/04/89	24	1	Minnesota	Glencoe, Minn.	FA-'13
42	Shelton Johnson	S	6-0	197	07/16/90	23	R	Wisconsin	Carrollton, Texas	FA-'13
45	Marcel Reece	FB	6-1	255	06/23/85	28	4	Washington	Hesperia, Calif.	FA-'08
47	Eric Harper	LB	6-3	240	10/29/87	25	R	Grambling	New Orleans, La.	FA-'13
48	Jeron Mastrud	TE	6-5	255	12/17/87	25	4	Kansas State	Beaverton, Ore.	FA-'13
49	Jamize Olawale	FB/RB	6-1	240	04/17/89	24	2	North Texas	Long Beach, Calif.	FA-'12
50	Kaluka Maiava	LB	6-0	230	12/27/86	26	5	USC Miagouri Wastern St	Wailuku, Hawaii	UFA-'13 Cle.
51 52	David Bass	DE	6-4 6-1	256 235	09/11/90 03/18/84	22 29	R	Missouri Western St.	St. Louis, Mo.	D7b-'13 FA-'13
	Omar Gaither	LB	6-1 6-1			29 28	8	Tennessee Northwestern	Charlotte, N.C.	UFA-'13 Chi.
53 54	Nick Roach	LB LB	6-2	234 240	06/16/85	28 22	7		Milwaukee, Wisc.	0FA- 13 Chi. FA-'13
54 55	Billy Boyko Sio Moore	LB	6-2 6-1	240	08/03/91 05/02/90	22	R R	Lehigh Connecticut	Northampton, Pa. Cary, N.C.	D3-'13
55 57	Keenan Clayton	LB	6-1	240	05/02/90 06/19/87	23 26	4	Oklahoma	Sulphur Springs, Texas	W-'12 Phi.
58	Ryan Robinson	DE	6-4	255	12/09/90	20	R	Oklahoma State	Buford, Ga.	FA-'13
59	Jon Condo	LS	6-3	235	08/26/81	31	7	Maryland	Philipsburg, Pa.	FA-'06
60	Ryan Baker	DL	6-5	302	11/25/84	28	5	Purdue	Indianapolis, Ind.	FA-'13
61	Stefen Wisniewski	C/G	6-3	302	03/22/89	20	3	Penn State	Pittsburgh, Pa.	D2-'11
62	Jason Foster	G	6-3	300	10/21/88	24	1	Rhode Island	East Pittsford, Vt.	FA-'12
63	Lamar Mady	G	6-2	315	12/13/90	24	R	Youngstown State	Topeka, Kan.	FA-'12
65	Mike Brisiel	G	6-5	310	03/14/83	30	6	Colorado State	Fayetteville, Ark.	UFA-'12 HouT.
66	Andrew Robiskie	C	6-1	297	05/18/89	24	R	Western Illinois	Chagrin Falls, Ohio	FA-'13
67	Alex Parsons	C/G	6-4	316	09/14/87	25	2	USC	Irvine, Calif.	FA-'10
68	Jared Veldheer	T	6-8	321	06/14/87	26	4	Hillsdale	Grand Rapids, Mich.	D3-'10
69	Khalif Barnes	Ť	6-6	321	04/21/82	31	9	Washington	Spring Valley, Calif.	UFA-'09 Jac.
70	Tony Bergstrom	OL	6-5	310	04/21/02	27	2	Utah	Salt Lake City, Utah	D3-'12
70	Menelik Watson	T	6-5	315	12/22/88	24	R	Florida State	Manchester, England	D3- 12 D2-'13
72	Andre Gurode	OL	6-4	320	03/06/79	34	12	Colorado	Houston, Texas	FA-'13
73	John Wetzel	T	6-7	315	03/00/79	22	R	Boston College	Pittsburgh, Pa.	FA-'13
74	Kurt Taufa'asau	DT	6-2	300	09/18/90	22	R	Wyoming	Pago Pago, American Sam	
75	Brandon Bair	DL	6-6	285	11/24/84	28	2	Oregon	St. Anthony, Idaho	FA-'12
				200			-			



# **2013 NUMERICAL ROSTER**



$\sim$										
No.	Name	Pos	Ht	Wt	Birthdate	<u>Age</u>	Exp	School	Hometown	Acq.
76	Lucas Nix	OL	6-5	320	09/28/89	23	2	Pittsburgh	Jefferson Hills, Pa.	FA-'12
77	Alex Barron	Т	6-8	315	09/28/82	30	8	Florida State	Orangeburg, S.C.	FA-'13
78	Myles Wade	DT	6-1	300	08/30/89	23	1	Portland State	Portland, Ore.	FA-'13
79	Willie Smith	Т	6-5	310	11/13/86	26	3	East Carolina	Kenly, N.C.	W-'12 Was.
80	Rod Streater	WR	6-3	200	02/09/88	25	2	Temple	Burlington, N.J.	FA-'12
81	Mychal Rivera	TE	6-3	245	09/08/90	22	R	Tennessee	Valencia, Calif.	D6c-'13
82	Richard Gordon	TE	6-4	268	06/07/87	26	3	Miami	Miami, Fla.	D6-'11
83	Isaiah Williams	WR	6-2	201	01/30/87	26	1	Maryland	Bergen, N.J.	FA-'13
84	Juron Criner	WR	6-3	221	12/12/89	23	2	Arizona	Las Vegas, Nev.	D5-'12
85	Sam McGuffie	WR	5-10	200	10/16/89	23	R	Rice	Cypress, Texas	FA-'13
86	David Ausberry	TE	6-4	258	09/25/87	25	3	USC	Lemoore, Calif.	D7-'11
87	Travionte Session	WR	6-2	195	07/18/89	24	1	Nevada	Long Beach, Calif.	FA-'12
88	Nick Kasa	TE	6-6	265	11/05/90	22	R	Colorado	Thornton, Colo.	D6a-'13
89	Brian Leonhardt	TE	6-5	255	04/02/90	23	R	Bemidji State	Blaine, Minn.	FA-'13
90	Pat Sims	DT	6-2	310	11/29/85	27	5	Auburn	Ft. Lauderdale, Fla.	UFA-'13 Cin.
91	Jack Crawford	DE	6-5	281	09/07/88	24	2	Penn State	Longport, N.J.	D5-'12
92	Stacy McGee	DT	6-3	310	01/17/90	23	R	Oklahoma	Muskogee, Okla.	D6d-'13
93	Jason Hunter	DE	6-4	270	08/28/83	29	7	Appalachian State	Fayetteville, N.C.	UFA-'13 Den.
94	Kevin Burnett	LB	6-3	230	12/24/82	30	8	Tennessee	Compton, Calif.	FA-'13
95	Kaelin Burnett	LB	6-4	240	09/06/89	23	2	Nevada	Lakewood, Calif.	FA-'12
96	Christo Bilukidi	DT	6-5	320	12/13/89	23	2	Georgia State	Ottawa, Ont.	D6-'12
97	Andre Carter	DE	6-4	260	05/12/79	34	13	California	San Jose, Calif.	FA-'12
98	Vance Walker	DT	6-2	305	04/26/87	26	5	Georgia Tech	Fort Mill, S.C.	UFA-'13 Atl.
99	Lamarr Houston	DE	6-3	300	06/24/87	26	4	Texas	Colorado Springs, Colo.	D2-'10
Acti	ve/Physically Unable to	o Perfor	m							
56	Miles Burris	LB	6-2	240	06/27/88	25	2	San Diego State	Granite Bay, Calif.	D4-'12
			· -		20121100		-		, com	2.12
	<u>erve/Injured</u>									
64	Johnny Jones	NT	6-4	314	10/19/88	24	1	Marshall	Clewiston, Fla.	FA-'13

#### **Coaching Staff**

Head Coach Dennis Allen

Offense: Greg Olson (offensive coordinator), John DeFilippo (quarterbacks), Ted Gilmore (wide receivers), Justin Griffith (quality control - offense),

Nick Holz (offensive assistant), Mark Hutson (tight ends), Al Saunders (senior offensive assistant), Kelly Skipper (running backs), Tony Sparano (assistant head coach/offensive line)

Defense: Jason Tarver (defensive coordinator), Clayton Lopez (defensive backs), Johnnie Lynn (defensive backs), Bob Sanders (linebackers),

Eric Sanders (quality control - defense), Travis Smith (defensive assistant), Terrell Williams (defensive line)

Special Teams/Strength and Conditioning: Bobby April (special teams coordinator), Keith Burns (assistant special teams), John Grieco (assistant strength and conditioning), Al Miller (strength and conditioning)



# 2013 ALPHABETICAL ROSTER



Co										
No.	Name	Pos	Ht	Wt	<b>Birthdate</b>	<u>Age</u>	Exp	School	Hometown	<u>Acq.</u>
28	Adams, Phillip	DB	<u>5-</u> 11	195	07/20/88	24	4	South Carolina State	Rock Hill, S.C.	W-'12 Sea.
86	Ausberry, David	TE	6-4	258	09/25/87	25	3	USC	Lemoore, Calif.	D7-'11
75	Bair, Brandon	DL	6-6	285	11/24/84	28	2	Oregon	St. Anthony, Idaho	FA-'12
60	Baker, Ryan	DL	6-5	302	11/25/84	28	5	Purdue	Indianapolis, Ind.	FA'13
69	Barnes, Khalif	Т	6-6	321	04/21/82	31	9	Washington	Spring Valley, Calif.	UFA-'09 Jac.
77	Barron, Alex	Т	6-8	315	09/28/82	30	8	Florida State	Orangeburg, S.C.	FA-'13
51	Bass, David	DE	6-4	256	09/11/90	22	R	Missouri Western St.	St. Louis, Mo.	D7b-'13
70	Bergstrom, Tony	OL	6-5	310	08/06/86	27	2	Utah	Salt Lake City, Utah	D3-'12
96	Bilukidi, Christo	DT	6-5	320	12/13/89	23	2	Georgia State	Ottawa, Ont.	D6-'12
54	Boyko, Billy	LB	6-2	240	08/03/91	22	R	Lehigh	Northampton, Pa.	FA-'13
33	Branch, Tyvon	S	6-0	210	12/11/86	26	6	Connecticut	Cicero, N.Y.	D4-'08
65	Brisiel, Mike	G	6-5	310	03/14/83	30	6	Colorado State	Fayetteville, Ark.	UFA-'12 HouT.
95	Burnett, Kaelin	LB	6-4	240	09/06/89	23	2	Nevada	Lakewood, Calif.	FA-'12
94	Burnett, Kevin	LB	6-3	230	12/24/82	30	8	Tennessee	Compton, Calif.	FA-'13
19	Butler, Brice	WR	6-3	213	01/29/90	23	R	San Diego State	Norcross, Ga.	D7a-'13
3	Carmona, Eddy	K	5-10	203	09/04/88	24	1	Harding	Charleston, Ark.	FA-'13
97	Carter, Andre	DE	6-4	260	05/12/79	34	13	California	San Jose, Calif.	FA-'12
37	Casey, Chance	CB	5-11	190	03/11/91	22	R	Baylor	Crosby, Texas	FA-'13
35	Chekwa, Chimdi	CB	6-0	190	09/07/88	24	2	Ohio State	Clermont, Fla.	D4-'11
57	Clayton, Keenan	LB	6-1	230	06/19/87	26	4	Oklahoma	Sulphur Springs, Texas	W-'12 Phi.
59	Condo, Jon	LS	6-3	245	08/26/81	31	7	Maryland	Philipsburg, Pa.	FA-'06
91	Crawford, Jack	DE	6-5	281	09/07/88	24	2	Penn State	Longport, N.J.	D5-'12
16	Cribbs, Josh	WR	6-1	192	06/09/83	30	9	Kent State	Washington D.C.	UFA-'13 Cle.
84	Criner, Juron	WR	6-3	221	12/12/89	23	2	Arizona	Las Vegas, Nev.	D5-'12
15	Flynn, Matt	QB	6-2	230	06/20/85	28	6	LSU	Tyler, Texas	TR-'13 Sea.
12	Ford, Jacoby	WR	5-9	190	07/27/87	26	4	Clemson	West Palm Beach, Fla.	D4-'10
62	Foster, Jason	G	6-3	300	10/21/88	24	1	Rhode Island	East Pittsford, Vt.	FA-'12
52	Gaither, Omar	LB	6-1	235	03/18/84	29	8	Tennessee	Charlotte, N.C.	FA-'13
82	Gordon, Richard	TE	6-4	268	06/07/87	26	3	Miami	Miami, Fla.	D6-'11
72	Gurode, Andre	OL	6-4	320	03/06/79	34	12	Colorado	Houston, Texas	FA-'13
23	Hanson, Joselio	CB	5-9	185	08/13/81	32	9	Texas Tech	Inglewood, Calif.	FA-'12
47	Harper, Eric	LB	6-3	240	10/29/87	25	R	Grambling State	New Orleans, La.	FA-'13
25	Hayden, DJ	CB	5-11	190	06/27/90	23	R	Houston	Houston, Texas	D1-'13
40	Hoese, Jon	FB	6-2	248	07/04/89	24	1 2	Minnesota	Glencoe, Minn.	FA-'13
18	Holmes, Andre	WR	6-4	210	06/16/88	25		Hillsdale	Elk Grove, III.	W-'13 NE
99 93	Houston, Lamarr	DE DE	6-3 6-4	300 270	06/24/87 08/28/83	26 29	4 7	Texas Appalachian State	Colorado Springs, Colo.	D2-'10 UFA-'13 Den.
93 11	Hunter, Jason	K	6-1	270	03/02/78	29 35	7 14	Florida State	Fayetteville, N.C.	D1-'00
10	Janikowski, Sebastian	WR	6-1	208	03/02/78	23	R	Alabama State	Daytona Beach, Fla.	FA-'13
21	Jenkins, Greg Jenkins, Mike	CB	5-10	197	03/22/85	23	6	South Florida	Dade City, Fla. Bradenton, Fla.	UFA-'13 Dal.
27	Jennings, Rashad	RB	6-1	231	03/26/85	28	5	Liberty	Lynchburg, Va.	UFA-'13 Jac.
42	Johnson, Shelton	S	6-0	197	07/16/90	23	R	Wisconsin	Carrollton, Texas	FA-'13
22	Jones, Taiwan	СВ	6-0	197	07/26/88	25	3	Eastern Washington	Antioch, Calif.	D4b-'11
88	Kasa, Nick	TE	6-6	265	11/05/90	22	R	Colorado	Thornton, Colo.	D6a-'13
7	King, Marquette	P	6-0	192	10/26/88	24	2	Fort Valley State	Macon, Ga.	FA-'12
5	Kluwe, Chris	P	6-4	210	12/24/81	31	9	UCLA	Los Alamitos, Calif.	FA-'13
89	Leonhardt, Brian	ŤE	6-5	255	04/02/90	23	Ř	Bemidji State	Blaine, Minn.	FA-'13
63	Mady, Lamar	G	6-2	315	12/13/90	22	R	Youngstown State	Topeka, Kan.	FA-'13
50	Maiava, Kaluka	LB	6-0	230	12/27/86	26	5	USC	Wailuku, Hawaii	UFA-'13 Cle.
48	Mastrud, Jeron	TE	6-5	255	12/17/87	25	4	Kansas State	Beaverton, Ore.	FA-'13
20	McFadden, Darren	RB	6-1	218	08/27/87	25	6	Arkansas	North Little Rock, Ark.	D1-'08
92	McGee, Stacy	DT	6-3	310	01/17/90	23	Ř	Oklahoma	Muskogee, Okla.	D6d-'13
14	McGloin, Matt	QB	6-1	210	12/02/89	23	R	Penn State	Scranton, Pa.	FA-'13
85	McGuffie, Sam	WR	5-10	200	10/16/89	23	R	Rice	Cypress, Texas	FA-'13
17	Moore, Denarius	WR	6-0	190	12/09/88	24	3	Tennessee	Tatum, Texas	D5-'11
55	Moore, Sio	LB	6-1	240	05/02/90	23	R	Connecticut	Cary, N.C.	D3-'13
34	Murray, Latavius	RB	6-3	230	01/18/90	23	R	Central Florida	Nedrow, N.Y.	D6b-'13
38	Nelms, Cory	DB	6-1	191	02/27/88	25	1	Miami	Neptune, N.J.	FA-'12
76	Nix, Lucas	OL	6-5	320	09/28/89	23	2	Pittsburgh	Jefferson Hills, Pa.	FA-'12
49	Olawale, Jamize	FB/RB	6-1	240	04/17/89	24	2	North Texas	Long Beach, Calif.	FA-'12
67	Parsons, Alex	C/G	6-4	316	09/14/87	25	2	USC	Irvine, Calif.	FA-'10
31	Porter, Tracy	CB	5-11	188	08/11/86	27	6	Indiana	Port Allen, La.	UFA-'13 Den.
6	Pryor, Terrelle	QB	6-4	233	06/20/89	24	3	Ohio State	Jeanette, Pa.	D3-'11 (SUP)
45	Reece, Marcel	FB	6-1	255	06/23/85	28	4	Washington	Inglewood, Calif.	FA-'08
81	Rivera, Mychal	TE	6-3	245	09/08/90	22	R	Tennessee	Valencia, Calif.	D6c-'13



# **2013 ALPHABETICAL ROSTER**



$\sim$										$\sim$
<u>No.</u>	<u>Name</u>	Pos	<u>Ht</u>	Wt	<b>Birthdate</b>	<u>Age</u>	Exp	<u>School</u>	<u>Hometown</u>	<u>Acq.</u>
53	Roach, Nick	LB	6-1	234	06/16/85	28	7	Northwestern	Milwaukee, Wisc.	UFA-'13 Chi.
58	Robinson, Ryan	DE	6-4	255	12/09/90	22	R	Oklahoma State	Buford, Ga.	FA-'13
66	Robiskie, Andrew	С	6-1	297	05/18/89	24	R	Western Illinois	Chagrin Falls, Ohio	FA-'13
29	Ross, Brandian	DB	6-1	191	09/28/89	23	2	Youngstown State	Meadowbrook, Va.	FA-'12
87	Session, Travionte	WR	6-2	195	07/18/89	24	1	Nevada	Long Beach, Calif.	FA-'12
90	Sims, Pat	DT	6-2	310	11/29/85	27	5	Auburn	Ft. Lauderdale, Fla.	UFA-'13 Cin.
36	Smith, Reggie	S	6-1	192	09/03/86	26	5	Oklahoma	Edmond, Okla.	FA-'13
79	Smith, Willie	Т	6-5	310	11/13/86	26	3	East Carolina	Kenly, N.C.	W-'12 Was.
32	Stewart, Jeremy	RB	5-11	215	02/17/89	23	2	Stanford	Baton Rouge, La.	FA-'12
80	Streater, Rod	WR	6-3	200	02/09/88	25	2	Temple	Burlington, N.J.	FA-'12
74	Taufa'asau, Kurt	DT	6-2	300	09/18/90	22	R	Wyoming	Pago Pago, American Samoa	FA-'13
68	Veldheer, Jared	Т	6-8	321	06/14/87	26	4	Hillsdale	Grand Rapids, Mich.	D3-'10
9	Vernon, Conner	WR	6-0	192	08/18/90	22	R	Duke	Miami, Fla.	FA-'13
78	Wade, Myles	DT	6-1	300	08/30/89	23	1	Portland State	Portland, Ore.	FA-'13
98	Walker, Vance	DT	6-2	305	04/26/87	26	5	Georgia Tech	Fort Mill, S.C.	UFA-'13 Atl.
71	Watson, Menelik	Т	6-5	315	12/22/88	24	R	Florida State	Manchester, England	D2-'13
73	Wetzel, John	Т	6-7	315	07/18/91	22	R	Boston College	Pittsburgh, Pa.	FA-'13
39	White, Mitchell	CB	5-11	184	03/30/90	23	R	Michigan State	Livonia, Mich.	FA-'13
30	Williams, Deonte	RB	5-10	213	07/09/90	23	R	Cal Poly	Oakland, Calif.	FA-'13
83	Williams, Isaiah	WR	6-2	201	01/30/87	26	1	Maryland	Bergen, N.J.	FA-'13
8	Wilson, Tyler	QB	6-2	215	08/16/89	24	R	Arkansas	Greenwood, Ark.	D4-'13
61	Wisniewski, Stefen	C/G	6-3	307	03/22/89	24	3	Penn State	Pittsburgh, Pa.	D2-'11
24	Woodson, Charles	DB	6-1	210	10/07/76	36	16	Michigan	Fremont, Ohio	FA-'13
26	Young, Usama	S	6-0	200	05/08/85	28	7	Kent State	Largo, Md.	FA-'13
	0,								0.7	
Acti	ve/Physically Unable to	o Perfori	<u>n</u>							
56	Burris, Miles	LB	6-2	240	06/27/88	25	2	San Diego State	Granite Bay, Calif.	D4-'12
								-	•	
Res	<u>erve/Injured</u>									
64	Johnny Jones	NT	6-4	314	10/19/88	24	1	Marshall	Clewiston, Fla.	FA-'13

#### **Coaching Staff**

Head Coach Dennis Allen

Offense: Greg Olson (offensive coordinator), John DeFilippo (quarterbacks), Ted Gilmore (wide receivers), Justin Griffith (quality control - offense),

Nick Holz (offensive assistant), Mark Hutson (tight ends), Al Saunders (senior offensive assistant), Kelly Skipper (running backs), Tony Sparano (assistant head coach/offensive line)

Defense: Jason Tarver (defensive coordinator), Clayton Lopez (defensive backs), Johnnie Lynn (defensive backs), Bob Sanders (linebackers),

Eric Sanders (quality control - defense), Travis Smith (defensive assistant), Terrell Williams (defensive line)

Special Teams/Strength and Conditioning: Bobby April (special teams coordinator), Keith Burns (assistant special teams), John Grieco (assistant strength and conditioning), Al Miller (strength and conditioning)



# HOW THE 2013 RAIDERS WERE BUILT



<u>Year</u> 2000	<u><b>Record</b></u> (12-4)	<u>Draft (28)</u> K Sebastian Janikowski (1)	<u>Free Agents (57)</u>	Trades/Waivers (5)
006	(2-14)		LS Jon Condo	
2008	(5-11)	RB Darren McFadden (1) DB Tyvon Branch (4a)	FB Marcel Reece	
009	(5-11)		T Khalif Barnes (UFA-Jac.)	
2010	(8-8)	DE Lamarr Houston (2) T Jared Veldheer (3) WR Jacoby Ford (4b)	C/G Alex Parsons	
2011	(8-8)	C Stefen Wisniewski (2) CB Chimdi Chekwa (4a) RB/CB Taiwan Jones (4b) WR Denarius Moore (5) TE Richard Gordon (6) TE David Ausberry (7) QB Terrelle Pryor (3-SUP)		
2012	(4-12)	G Tony Bergstrom (3) LB Miles Burris (4) DE Jack Crawford (5a) WR Juron Criner (5b) DT Christo Bilukidi (6)	DL Brandon Bair G Mike Brisiel (UFA-HouT.) LB Kaelin Burnett DE Andre Carter G Jason Foster CB Joselio Hanson P Marquette King DB Cory Nelms OL Lucas Nix FB/RB Jamize Olawale CB Brandian Ross WR Travionte Session RB Jeremy Stewart WR Rod Streater	CB Phillip Adams (W-Sea.) LB Keenan Clayton (W-Phi.) T Willie Smith (W-Was.)
2013		CB DJ Hayden (1) T Menelik Watson (2) LB Sio Moore (3) QB Tyler Wilson (4) TE Nick Kasa (6a) RB Latavius Murray (6b) TE Mychal Rivera (6c) DT Stacy McGee (6d) WR Brice Butler (7a) DE David Bass (7b)	T Alex Barron DL Ryan Baker LB Billy Boyko LB Kevin Burnett K Eddy Carmona CB Chance Casey WR Josh Cribbs (UFA-Cle.) LB Omar Gaither OL Andre Gurode LB Eric Harper FB Jon Hoese DE Jason Hunter (UFA-Den.) WR Greg Jenkins CB Mike Jenkins (UFA-Dal.) RB Rashad Jennings (UFA-Jac.) S Shelton Johnson P Chris Kluwe TE Brian Leonhardt G Lamar Mady LB Kaluka Maiava (UFA-Cle.) TE Jeron Mastrud QB Matt McGloin WR Sam McGuffie CB Tracy Porter (UFA-Den.) LB Nick Roach (UFA-Chi.) DE Ryan Robinson C Andrew Robiskie DT Pat Sims (UFA-Cin.) CB Reggie Smith DT Kurt Taufa'asau WR Conner Vernon DT Myles Wade DT Vance Walker (UFA-Atl.) T John Wetzel CB Mitchell White RB Deonte Williams WR Isaiah Williams DB Charles Woodson S Usama Young	QB Matt Flynn (TR-Sea.) WR Andre Holmes (W-NE)



# **2013 TRANSACTIONS**



Date	Pos.	<u>Player</u>	Transaction
Jan. 2	G	Jason Foster	Signed as reserve/future free agent
	LB DB	Jerrell Harris Akwasi Owusu-Ansah	Signed as reserve/future free agent
	WR	Travionte Session	Signed as reserve/future free agent Signed as reserve/future free agent
	TE	Mickey Shuler	Signed as reserve/future free agent
	T	Jason Slowey	Signed as reserve/future free agent
Jan. 4	FB	Jon Hoese	Signed as reserve/future free agent
	WR	Isaiah Williams	Signed as reserve/future free agent
	NT	Johnny Jones	Signed as reserve/future free agent
Mar. 12	CB	Phillip Adams	Re-signed
	WR	Darrius Heyward-Bey	Released
	DB	Michael Huff	Released
M 40	DE	David Tollefson	Released
Mar. 13	DB DE	Coye Francies	Signed
	LB	Jason Hunter Kaluka Maiava	Signed as UFA (Den.) Signed as UFA (Cle.)
	DT	Pat Sims	Signed as UFA (Cin.)
Mar. 15	LB	Nick Roach	Signed as UFA (Chi.)
Mar. 17	LB	Kevin Burnett	Signed as FA
Mar. 18	DT	Vance Walker	Signed as UFA (Atl.)
Mar. 20	Т	Khalif Barnes	Re-signed
Mar. 22	LB	Kaelin Burnett	Re-signed/exclusive rights
Mar. 26	Т	Alex Barron	Signed as FA
Mar. 27	DT	Tommy Kelly	Released
April 1	QB	Matt Flynn	Acquired via trade (Sea.)
April 2	QB	Carson Palmer	Traded (Ari.)
April 3	CB	Tracy Porter	Signed as UFA (Den.)
April 5	LB T	Rolando McClain Jason Slowey	Waived Waived
April 8 April 9	CB	Mike Jenkins	Signed as UFA (Dal.)
Арпі э	S	Usama Young	Signed as FA
	DE	Andre Carter	Re-signed
April 10	CB	Joselio Hanson	Re-signed
April 11	RB	Rashad Jennings	Signed as UFA (Jac.)
·	S	Reggie Smith	Signed as FA
April 15	C/G	Alex Parsons	Re-signed/exclusive rights
	DB	Brandian Ross	Re-signed/exclusive rights
A :1.00	RB	Jeremy Stewart	Re-signed/exclusive rights
April 29	LB	Billy Boyko	Signed as FA
	DB P	Adrian Bushell	Signed as FA
	Г С	Bobby Cowan Deveric Gallington	Signed as FA Signed as FA
	S	Shelton Johnson	Signed as FA
	TE	Brian Leonhardt	Signed as FA
	G	Lamar Mady	Signed as FA
	WR	Sam McGuffie	Signed as FA
	QB	Kyle Padron	Signed as FA
	LS	Adam Steiner	Signed as FA
	DT	Kurt Taufa'asau	Signed as FA
	WR	Conner Vernon	Signed as FA
	T	John Wetzel	Signed as FA
April 20	RB K	Deonte Williams	Signed as FA
<u>April 30</u> May 1	LS	Eddy Carmona Nick Guess	<u>Signed as FA</u> Signed as FA
May 13	DB	Chance Casey	Signed as FA
May 10	LB	Eric Harper	Signed as FA
	WR	Greg Jenkins	Signed as FA
	TE	Jeron Mastrud	Signed as FA
	DE	Ryan Robinson	Signed as FA
	С	Andrew Robiskie	Signed as FA
	CB	Mitchell White	Signed as FA
	WR	Andre Holmes	Claimed via waivers
	CB	Adrian Bushell	Waived
	С	Deveric Gallington	Waived
	DB	Akwasi Owusu-Ansah	Waived



# **2013 TRANSACTIONS**



	TE Micky Shuler LS Adam Steiner	Waived Waived
May 16	WR Josh Cribbs	Signed as UFA (Cle.)
May 10	QB Matt McGloin	Signed as FA
	LS Nick Guess	Waived
	LB Jerrell Harris	Waived
May 17	P Chris Kluwe	Signed as FA
5	P Bobby Cowan	Waived
May 22	DB Charles Woodson	Signed as FA
	QB Kyle Padron	Waived
June 24	LB Mario Kurn	Waived
July 23	CB Coye Francies	Waived
	LB Travis Goethel	Waived
July 26	OL Andre Gurode	Signed as FA
July 29	LB Omar Gaither	Signed as FA
July 31	DT Myles Wade	Signed as FA
Aug. 5	DL Ryan Baker	Signed as FA
Aug. 6	NT Johnny Jones	Reserve/Injured

#### By Player

Adams, Phillip Re-signed (3/12) Baker, Ryan - DL Signed as FA (8/5) Barnes, Khalif - T Re-signed (3/20) Barron, Alex - T Signed as FA (3/26) Boyko, Billy - LB Signed as FA (4/29) Burnett, Kaelin - LB Re-signed/exclusive rights (3/22) Bushell, Adrian - CB Signed as FA (3/26) Waived (5/13) Casey, Chance - CB Signed as FA (5/13) Carmona, Eddy - K Re-signed (4/30) Carter, Andre - DE Re-signed (4/9) Cowan, Bobby - P Signed as FA (4/29) Waived (5/16) Cribbs, Josh - WR Signed as UFA (Cle.) (5/16) Flynn, Matt - QB Acquired via trade (Sea.) (4/1) Foster, Jason - G Signed as reserve/future free agent (1/2) Francies, Coye - CB Signed (3/13) Waived (7/23) Gallington, Deveric - C Signed as FA (4/29) Waived (5/13) Guess, Nick - LS Signed as FA (5/1) Waived (5/16) Hanson, Joselio - CB Re-signed (4/10) Harper, Eric - LB Signed as FA (5/13) Harris, Jerrell - LB Signed as reserve/future free agent (1/2) Waived (5/16)

Heyward-Bey, Darrius - WR Released (3/12) Hoese, Jon - FB Signed as reserve/future free agent (1/4) Holmes, Andre - WR Claimed via waivers (5/13) Hunter, Jason - DE Signed as UFA (Den.) (3/13) Huff, Michael - DB Released (3/12) Jenkins, Greg - WR Signed as FA (5/13) Jenkins, Mike - CB Signed as UFA (Dal.) (4/9) Jennings, Rashad - RB Signed as UFA (Jac.) (4/11) Johnson, Shelton - S Signed as FA (4/29) Jones, Johnny - NT Signed as reserve/future free agent (1/4) Reserve/Injured (8/6) Kelly, Tommy - DT Released (3/27) Leonhardt, Brian - TE Signed as FA (4/29) Mady. Lamar - G Signed as FA (4/29) Maiava, Kaluka - LB Signed as UFA (Cle.) (3/13) Mastrud, Jeron - TE Signed as FA (5/13) McClain, Rolando - LB Waived (4/5) McGloin, Matt - QB Signed as FA (5/16) McGuffie, Sam - WR Signed as FA (4/29) Owusu-Ansah, Akwasi - DB Signed as reserve/future free agent (1/2) Waived (5/13) Padron, Kyle - QB Signed as FA (4/29) Waived (5/22) Palmer, Carson - QB Traded (Ari.) (4/2) Parsons, Alex - G/C Re-signed/exclusive rights (4/15) Porter, Tracy - CB Signed as UFA (Den.) (4/3) Roach, Nick - LB Signed as UFA (Chi.) (3/15) Robinson, Ryan - DE Signed as FA (5/13) Robiskie, Andrew Signed as FA (5/13) Ross, Brandian - DB Re-signed/exclusive rights (4/15) Session, Travionte - WR Signed as reserve/future free agent (1/2) Shuler, Mickey - TE Signed as reserve/future free agent (1/2) Waived (5/13) Sims, Pat - DT Signed as UFA (Cin.) (3/13) Slowey, Jason - OL Signed as reserve/future free agent (1/2) Waived (4/8)



# **2013 TRANSACTIONS**



Smith, Reggie - S • Signed as FA (4/11) Steiner, Adam - LS Signed as FA (4/29) ٠ Waived (5/13) . Stewart, Jeremy - RB • Re-signed/exclusive rights (4/15) Taufa'asau, Kurt - DT Signed as FA (4/29) . Tollefson, David - DE Released (3/12) • Vernon, Conner - WR Signed as FA (4/29) . Walker, Vance - DT Signed as UFA (Atl.) (3/18) ٠ Wetzel, John - T Signed as FA (4/29) . White, Mitchell - CB Signed as FA (5/13) . Williams, Deonte - RB Signed as FA (4/29) ٠ Williams, Isaiah - WR Signed as reserve/future free agent (1/4) . Young, Usama - S ٠ Signed as FA

# **GAME-BY-GAME TEAM STATISTICS/STARTERS**

OFF	FNS	SF	Score by g	uarter F	First Downs	Third I	- ourth Total Offe	ense Net	Rushing	Net	Passing	QB	Punts	Pen	Fumbles	2-pt Time
Date		Орр	1 2 3	4 OT To	t Ru Pa P	e Downs I	Downs Pl Yds	s Avg Att	Yds TE	Att Com	n Int Yds	TD Skd No	G-Avg Ne	t No Yds	No Lst	Conv Poss
09/10 09/16	at	SD Mia	3 3 0 7 3 0			3 5 15 2 1 12	0 2 69 32 <sup>2</sup> 0 0 62 396	1 4.7 20 5 6.4 14					38.0 32.0 46.9 35.2		4 1 1 0	1 1 29:26 0 0 25:19
09/23		Pit	777	13 - 21	4 15	2 7 12	0 0 56 32	1 5.7 21	119 <sup>-</sup>	1 34 24	1 202	3 1 3	51.7 44.3	3 3 25	0 0	0 0 23:45
09/30 10/14	at	Den Atl	3 3 0 3 10 0	•		1 1 12 1 5 13	1 2 53 237 0 0 68 474	7 4.5 16 1 7.0 32				0 3 7	49.4 43.4 48.2 36.2		1 0 2 2	0 0 22:35 0 0 36:26
10/21		Jac	3 3 7	10 3 20	89	3617	0 0 74 35	1 4.7 26	69	1 46 26	6 1 282	1 2 6	44.0 33.3	3 9 58	4 2	0 0 32:01
10/28 11/04	at	KC TB	3 10 10 3 7 0			1 2 12 4 5 14	0 0 62 344 1 2 75 424			) 28 14 ) 62 40			42.7 29.5 54.5 43.0		0 0 2 0	0 0 28:58 1 1 31:56
11/11	at	Bal	0 10 7			0 8 18		2 5.8 24		46 29			54.8 47.6		2 2	0 0 33:22
11/18		NO	0 7 3			2 4 12	1 3 69 404			0 40 22			45.0 38.3		0 0	0 0 31:24
11/25 12/02	at	Cin Cle	0 0 10			0 3 12 0 9 16	0 2 61 218			) 34 19 ) 54 34			46.8 42.0 40.4 33.2		1 1 1 0	0 0 29:14 0 0 27:30
12/06		Den	0 7 0	-		128	0 0 47 324	4 6.9 16		0 30 19		2 1 5	43.4 43.4	4 11 94	1 1	0 1 22:41
12/16 12/23	at	KC Car	3 6 3 0 3 0			2 7 17 3 4 15	0 0 75 385 0 2 59 185			) 30 18 ) 36 20			51.3 40.3 43.8 41.0		2 1 0 0	0 0 40:06 0 0 29:05
12/30 Totals	at	SD	0 7 0 35 89 54			3 8 15 8 77 220	0 0 57 265 4 16 1032 5504			1 28 13 <b>1 629 376</b>			46.2 43.7 <b>46.7 39.</b> 0		1 0 <b>22 10</b>	0 0 28:18 2 3 29:27
DEF		ŝF	Score by q		First Downs	1	Fourth Total Offe	1	Rushing		Passing	QB	Punts	Pen	Fumbles	2-pt Time
Date		Орр	1 2 3		t Ru Pa P			s Avg Att		1	-	TD Skd No				Conv Poss
09/10 09/16	at	SD Mia	3 7 6 7 0 14			3 5 13 1 9 17		3 4.8 20 2 6.1 43					54.3 49.3 49.7 41.4		0 0 0 0	0 0 30:34 0 0 34:41
09/23	aı	Pit	14 3 14			0 8 14	2 2 70 433						36.0 34.3		4 2	0 0 36:15
09/30 10/14	at	Den Atl	10 0 21 0 7 6	6 - 26 10 - 16		1 10 16 2 2 9	1 2 77 503 0 0 53 286			1 39 30 ) 37 24		3 0 0 1 1 4	0.0 0.0 52.8 52.8		1 1 0 0	0 0 37:25 0 0 23:34
10/21		Jac	7 10 3	3 0 10		1 1 15	0 1 61 209		54	1 32 17	7 0 155	1 3 9	42.1 39.2		1 1	0 0 30:05
10/28 11/04	at	KC TB	0 6 3 0 7 21	7 - 17 14 - 23		1 4 13 3 5 12	0 0 59 299 0 1 63 515			) 34 22 4 30 18			47.2 39.6 38.5 38.5		3 2 2 1	0 0 31:02 0 0 28:04
11/11	at	Bal	10 17 21	7 - 22	2 4 15	3 5 12	1 1 62 419	9 6.8 28	78	3 34 21	1 1 341	3 0 4	52.5 52.5		0 0	0 0 26:38
11/18 11/25	at	NO Cin	14 7 14 14 10 0			0 6 11 0 9 17	0 0 56 380			1 28 21 1 30 16			43.0 43.0 40.8 37.4		1 0 0 0	0 0 28:36 0 0 30:46
12/02	a	Cle	0 10 3	7 - 23	3 8 14	1 3 11	2 2 67 475	5 7.1 30	122 *	1 36 25	5 2 353	1 1 2	34.5 34.5	5 2 25	0 0	0 0 32:30
12/06 12/16		Den KC	10 3 13 0 0 0			6 7 14 2 1 12	0 0 78 428			1 36 26 ) 32 18			44.5 40.5 54.7 51.9		1 0 0 0	0 0 37:19 0 0 19:54
12/23	at	Car	7 7 0	3 - 16	5 5 8	3 6 15	0 0 59 27	1 4.6 28	112 <sup>-</sup>	1 29 18	3 1 159	1 2 4	48.8 48.3	3 10 97	1 1	0 0 30:55
12/30 Totals		SD	10 7 7 106 101 146	0 - 14 90 0 304		2 2 11 9 83 212	1 1 50 210 8 14 995 5672				3 0 140 7 <b>11 3775</b>		41.7 37.7 <b>46.0 42.</b> 9		0 0 14 8	0 0 31:42 0 0 30:33
OFFE	NSE	0.0	<u>WR</u>	<u>TE</u>	<u>LT</u>	<u>LG</u>	<u>C</u>	<u>RG</u>	<u>RT</u>	<u>WR</u>	<u>QB</u>	<u>RB</u>	<u>FB</u>	<u>2TE</u>	<u>3WR</u>	
09/10 09/16	at	SD Mia	D.Heyward-Bey D.Heyward-Bey	B.Myers B.Myers	J.Veldheer J.Veldheer	C.Carlisle C.Carlisle	A.Parsons S.Wisniewski	M.Brisiel M.Brisiel	K.Barnes K.Barnes	R.Streater D.Moore	C.Palmer C.Palmer	D.McFadden D.McFadden	M.Reece	R.Gordon		
09/23		Pit	D.Heyward-Bey		J.Veldheer	C.Carlisle	S.Wisniewski	M.Brisiel	W.Smith	D.Moore	C.Palmer	D.McFadden				
09/30 10/14	at	Den Atl	D.Hagan D.Heyward-Bey	B.Myers B.Myers	J.Veldheer J.Veldheer	C.Carlisle C.Carlisle	S.Wisniewski S.Wisniewski	M.Brisiel M.Brisiel	W.Smith W.Smith	D.Moore D.Moore	C.Palmer C.Palmer	D.McFadden D.McFadden				
10/21		Jac	D.Heyward-Bey	B.Myers	J.Veldheer	C.Carlisle	S.Wisniewski	M.Brisiel	W.Smith	D.Moore	C.Palmer	D.McFadden			R.Streater	
10/28 11/04	at	KC TB	D.Heyward-Bey D.Heyward-Bey	B.Myers	J.Veldheer J.Veldheer	C.Carlisle C.Carlisle	S.Wisniewski S.Wisniewski	M.Brisiel M.Brisiel	W.Smith W.Smith	D.Moore D.Moore	C.Palmer C.Palmer	D.McFadden D.McFadden				
11/11	at	Bal	D.Heyward-Bey	B.Myers	J.Veldheer	C.Carlisle	S.Wisniewski	M.Brisiel	W.Smith	D.Moore	C.Palmer	M.Reece	O.Schmitt			
11/18		NO	D.Hagan	B.Myers	J.Veldheer	C.Carlisle	S.Wisniewski	M.Brisiel	K.Barnes	D.Moore	C.Palmer	M.Reece	O.Schmitt			
11/25 12/02	at	Cin Cle	D.Heyward-Bey D.Heyward-Bey	B.Myers B.Myers	J.Veldheer J.Veldheer	C.Carlisle C.Carlisle	S.Wisniewski S.Wisniewski	M.Brisiel M.Brisiel	K.Barnes K.Barnes	D.Moore D.Moore	C.Palmer C.Palmer	M.Reece M.Reece	O.Schmitt O.Schmitt			
12/06		Den	D.Heyward-Bey	B.Myers	J.Veldheer	C.Carlisle	S.Wisniewski	M.Brisiel	K.Barnes	D.Moore	C.Palmer	D.McFadden	M.Reece			
12/16 12/23	at	KC Car	D.Heyward-Bey D.Heyward-Bey	B.Myers B.Myers	J.Veldheer J.Veldheer	C.Carlisle C.Carlisle	S.Wisniewski S.Wisniewski	M.Brisiel M.Brisiel	K.Barnes K.Barnes	D.Moore D.Moore	C.Palmer C.Palmer	D.McFadden D.McFadden				
12/30	at	SD	D.Heyward-Bey		J.Veldheer	C.Carlisle	S.Wisniewski	T.Bergstrom		D.Moore	T.Pryor	D.McFadden				
DEFE	NSE		RE	DT	<u>NT</u>	<u>LE</u>	<u>SLB</u>	MLB	<u>WLB</u>	RCB	LCB	<u>SS</u>	<u>FS</u>	5DB		
09/10 09/16							D M/h l		M Durrie	S.Spencer	D Dartell	T.Branch	M.Huff			
00/10	at	SD Mia	M.Shaughnessy M.Shaughnessy		T.Kelly T Kelly	L.Houston	P.Wheeler P Wheeler	R.McClain R McClain	M.Burris M Burris							
09/23	at	SD Mia Pit	M.Shaughnessy M.Shaughnessy M.Shaughnessy	R.Seymour	T.Kelly T.Kelly T.Kelly	L.Houston L.Houston L.Houston	P.Wheeler P.Wheeler P.Wheeler	R.McClain R.McClain R.McClain	M.Burris M.Burris M.Burris	S.Spencer P.Lee		T.Branch T.Branch	M.Huff M.Giordano			
09/30		Mia Pit Den	M.Shaughnessy M.Shaughnessy M.Shaughnessy	R.Seymour R.Seymour R.Seymour	T.Kelly T.Kelly T.Kelly	L.Houston L.Houston L.Houston	P.Wheeler P.Wheeler P.Wheeler	R.McClain R.McClain R.McClain	M.Burris M.Burris	S.Spencer P.Lee P.Lee	P.Lee M.Huff M.Huff	T.Branch T.Branch T.Branch	M.Huff M.Giordano M.Giordano	J.Hanson		
		Mia Pit	M.Shaughnessy M.Shaughnessy	R.Seymour R.Seymour R.Seymour R.Seymour	T.Kelly T.Kelly	L.Houston L.Houston	P.Wheeler P.Wheeler	R.McClain R.McClain	M.Burris	S.Spencer P.Lee	P.Lee M.Huff	T.Branch T.Branch	M.Huff M.Giordano	J.Hanson		
09/30 10/14 10/21 10/28	at	Mia Pit Den Atl Jac KC	M.Shaughnessy M.Shaughnessy M.Shaughnessy M.Shaughnessy M.Shaughnessy M.Shaughnessy	R.Seymour R.Seymour R.Seymour R.Seymour R.Seymour R.Seymour	T.Kelly T.Kelly T.Kelly T.Kelly T.Kelly T.Kelly	L.Houston L.Houston L.Houston L.Houston L.Houston L.Houston	P.Wheeler P.Wheeler P.Wheeler P.Wheeler P.Wheeler P.Wheeler	R.McClain R.McClain R.McClain R.McClain	M.Burris M.Burris M.Burris M.Burris M.Burris	S.Spencer P.Lee P.Lee P.Lee P.Lee P.Lee	P.Lee M.Huff M.Huff M.Huff M.Huff M.Huff	T.Branch T.Branch T.Branch T.Branch T.Branch T.Branch	M.Huff M.Giordano M.Giordano M.Giordano M.Giordano	J.Hanson		
09/30 10/14 10/21 10/28 11/04	at at	Mia Pit Den Atl Jac KC TB	M.Shaughnessy M.Shaughnessy M.Shaughnessy M.Shaughnessy M.Shaughnessy M.Shaughnessy M.Shaughnessy	R.Seymour R.Seymour R.Seymour R.Seymour R.Seymour R.Seymour R.Seymour	T.Kelly T.Kelly T.Kelly T.Kelly T.Kelly T.Kelly T.Kelly	L.Houston L.Houston L.Houston L.Houston L.Houston L.Houston L.Houston	P.Wheeler P.Wheeler P.Wheeler P.Wheeler P.Wheeler P.Wheeler P.Wheeler	R.McClain R.McClain R.McClain R.McClain R.McClain	M.Burris M.Burris M.Burris M.Burris M.Burris M.Burris	S.Spencer P.Lee P.Lee P.Lee P.Lee P.Lee P.Lee	P.Lee M.Huff M.Huff M.Huff M.Huff M.Huff	T.Branch T.Branch T.Branch T.Branch T.Branch T.Branch T.Branch	M.Huff M.Giordano M.Giordano M.Giordano M.Giordano M.Giordano			
09/30 10/14 10/21 10/28	at at	Mia Pit Den Atl Jac KC	M.Shaughnessy M.Shaughnessy M.Shaughnessy M.Shaughnessy M.Shaughnessy M.Shaughnessy	R.Seymour R.Seymour R.Seymour R.Seymour R.Seymour R.Seymour D.Bryant	T.Kelly T.Kelly T.Kelly T.Kelly T.Kelly T.Kelly	L.Houston L.Houston L.Houston L.Houston L.Houston L.Houston	P.Wheeler P.Wheeler P.Wheeler P.Wheeler P.Wheeler P.Wheeler	R.McClain R.McClain R.McClain R.McClain	M.Burris M.Burris M.Burris M.Burris M.Burris	S.Spencer P.Lee P.Lee P.Lee P.Lee P.Lee	P.Lee M.Huff M.Huff M.Huff M.Huff M.Huff	T.Branch T.Branch T.Branch T.Branch T.Branch T.Branch	M.Huff M.Giordano M.Giordano M.Giordano M.Giordano	J.Hanson		
09/30 10/14 10/21 10/28 11/04 11/11 11/18 11/25	at at at	Mia Pit Den Atl Jac KC TB Bal NO Cin	M.Shaughnessy M.Shaughnessy M.Shaughnessy M.Shaughnessy M.Shaughnessy M.Shaughnessy M.Shaughnessy M.Shaughnessy M.Shaughnessy M.Shaughnessy	R.Seymour R.Seymour R.Seymour R.Seymour R.Seymour R.Seymour D.Bryant D.Bryant D.Bryant	T.Kelly T.Kelly T.Kelly T.Kelly T.Kelly T.Kelly T.Kelly T.Kelly T.Kelly T.Kelly	L.Houston L.Houston L.Houston L.Houston L.Houston L.Houston L.Houston L.Houston L.Houston L.Houston	P.Wheeler P.Wheeler P.Wheeler P.Wheeler P.Wheeler P.Wheeler P.Wheeler P.Wheeler P.Wheeler P.Wheeler	R.McClain R.McClain R.McClain R.McClain R.McClain R.McClain R.McClain	M.Burris M.Burris M.Burris M.Burris M.Burris M.Burris M.Burris M.Burris M.Burris	S.Spencer P.Lee P.Lee P.Lee P.Lee P.Lee R.Bartell R.Bartell R.Bartell	P.Lee M.Huff M.Huff M.Huff M.Huff M.Huff M.Huff M.Huff M.Huff M.Huff	T.Branch T.Branch T.Branch T.Branch T.Branch T.Branch T.Branch M.Mitchell T.Branch	M.Huff M.Giordano M.Giordano M.Giordano M.Giordano M.Giordano M.Giordano M.Giordano M.Giordano	J.Hanson		
09/30 10/14 10/21 10/28 11/04 11/11 11/18 11/25 12/02	at at at	Mia Pit Den Atl Jac KC TB Bal NO Cin Cle	M.Shaughnessy M.Shaughnessy M.Shaughnessy M.Shaughnessy M.Shaughnessy M.Shaughnessy M.Shaughnessy M.Shaughnessy M.Shaughnessy M.Shaughnessy	R.Seymour R.Seymour R.Seymour R.Seymour R.Seymour R.Seymour D.Bryant D.Bryant D.Bryant	T.Kelly T.Kelly T.Kelly T.Kelly T.Kelly T.Kelly T.Kelly T.Kelly T.Kelly T.Kelly	L.Houston L.Houston L.Houston L.Houston L.Houston L.Houston L.Houston L.Houston L.Houston L.Houston L.Houston	P.Wheeler P.Wheeler P.Wheeler P.Wheeler P.Wheeler P.Wheeler P.Wheeler P.Wheeler P.Wheeler P.Wheeler P.Wheeler	R.McClain R.McClain R.McClain R.McClain R.McClain R.McClain	M.Burris M.Burris M.Burris M.Burris M.Burris M.Burris M.Burris M.Burris M.Burris	S.Spencer P.Lee P.Lee P.Lee P.Lee P.Lee R.Bartell R.Bartell R.Bartell R.Bartell	P.Lee M.Huff M.Huff M.Huff M.Huff M.Huff M.Huff M.Huff M.Huff M.Huff M.Huff	T.Branch T.Branch T.Branch T.Branch T.Branch T.Branch T.Branch M.Mitchell T.Branch T.Branch	M.Huff M.Giordano M.Giordano M.Giordano M.Giordano M.Giordano M.Giordano M.Giordano J.Hanson	J.Hanson J.Hanson		
09/30 10/14 10/21 10/28 11/04 11/11 11/18 11/25 12/02 12/06 12/16	at at at	Mia Pit Den Atl Jac KC TB Bal NO Cin Cle Den KC	M.Shaughnessy M.Shaughnessy M.Shaughnessy M.Shaughnessy M.Shaughnessy M.Shaughnessy M.Shaughnessy M.Shaughnessy M.Shaughnessy M.Shaughnessy M.Shaughnessy M.Shaughnessy M.Shaughnessy	R.Seymour R.Seymour R.Seymour R.Seymour R.Seymour R.Seymour D.Bryant D.Bryant D.Bryant D.Bryant D.Bryant D.Bryant	T.Kelly T.Kelly T.Kelly T.Kelly T.Kelly T.Kelly T.Kelly T.Kelly T.Kelly T.Kelly T.Kelly T.Kelly	L.Houston L.Houston L.Houston L.Houston L.Houston L.Houston L.Houston L.Houston L.Houston L.Houston L.Houston L.Houston L.Houston	P.Wheeler P.Wheeler P.Wheeler P.Wheeler P.Wheeler P.Wheeler P.Wheeler P.Wheeler P.Wheeler P.Wheeler P.Wheeler P.Wheeler P.Wheeler	R.McClain R.McClain R.McClain R.McClain R.McClain R.McClain R.McClain R.McClain O.Gaither	M.Burris M.Burris M.Burris M.Burris M.Burris M.Burris M.Burris M.Burris M.Burris M.Burris M.Burris M.Burris	S.Spencer P.Lee P.Lee P.Lee P.Lee P.Lee R.Bartell R.Bartell R.Bartell R.Bartell R.Bartell P.Adams	P.Lee M.Huff M.Huff M.Huff M.Huff M.Huff M.Huff M.Huff M.Huff M.Huff M.Huff M.Huff M.Huff M.Huff	T.Branch T.Branch T.Branch T.Branch T.Branch T.Branch T.Branch M.Mitchell T.Branch T.Branch T.Branch T.Branch	M.Huff M.Giordano M.Giordano M.Giordano M.Giordano M.Giordano M.Giordano J.Hanson M.Giordano M.Giordano	J.Hanson J.Hanson		
09/30 10/14 10/21 10/28 11/04 11/11 11/18 11/25 12/02 12/06	at at at	Mia Pit Den Atl Jac KC TB Bal NO Cin Cle Den	M.Shaughnessy M.Shaughnessy M.Shaughnessy M.Shaughnessy M.Shaughnessy M.Shaughnessy M.Shaughnessy M.Shaughnessy M.Shaughnessy M.Shaughnessy M.Shaughnessy M.Shaughnessy	R.Seymour R.Seymour R.Seymour R.Seymour R.Seymour R.Seymour D.Bryant D.Bryant D.Bryant D.Bryant D.Bryant D.Bryant D.Bryant	T.Kelly T.Kelly T.Kelly T.Kelly T.Kelly T.Kelly T.Kelly T.Kelly T.Kelly T.Kelly T.Kelly	L.Houston L.Houston L.Houston L.Houston L.Houston L.Houston L.Houston L.Houston L.Houston L.Houston L.Houston L.Houston	P.Wheeler P.Wheeler P.Wheeler P.Wheeler P.Wheeler P.Wheeler P.Wheeler P.Wheeler P.Wheeler P.Wheeler P.Wheeler P.Wheeler	R.McClain R.McClain R.McClain R.McClain R.McClain R.McClain R.McClain R.McClain R.McClain O.Gaither	M.Burris M.Burris M.Burris M.Burris M.Burris M.Burris M.Burris M.Burris M.Burris M.Burris M.Burris	S.Spencer P.Lee P.Lee P.Lee P.Lee P.Lee R.Bartell R.Bartell R.Bartell R.Bartell R.Bartell	P.Lee M.Huff M.Huff M.Huff M.Huff M.Huff M.Huff M.Huff M.Huff M.Huff M.Huff M.Huff	T.Branch T.Branch T.Branch T.Branch T.Branch T.Branch T.Branch M.Mitchell T.Branch T.Branch T.Branch	M.Huff M.Giordano M.Giordano M.Giordano M.Giordano M.Giordano M.Giordano M.Giordano J.Hanson M.Giordano	J.Hanson J.Hanson		

# **INDIVIDUAL STATISTICS, OFFENSE**

RUSHING		D.N	<b>IcFadd</b>	en			M.Go	odson			T.J	ones				C	.Palmer				M.F	Reece			J.Stewart	
	No	Yds	Avg	Lg	TD	No	Yds	<u>Avg Lg</u>	TD	No	Yds	Avg	Lg	TD	No	Yds	Avg	Lg	TD	No	Yds	<u>Avg Lg</u>	<u>TD</u>	No	<u>Yds Avg Lg</u>	TD
09/10 SD	15	32	2.1	8	0	2	13	6.5 11	0	0	0	-	-	0	0	0	-	-	0	1	0	0.0 0	0		(practice squad)	
09/16 at Mia	11	22	2.0	4	0	1	-6	-6.0 -6	0	0	0	-	-	0	2	7	3.5	7	0	0	0		0		(practice squad)	
09/23 Pit	18	113	6.3	64 t	1	1	1	1.0 1	0	0	0	-	-	0	2	5	2.5	6	0	0	0		0		(practice squad)	
09/30 at Den	13	34	2.6	8	0	3	22	7.3 13	0	0	0	-	-	0	0	0	-	-	0	0	0		0		(practice squad)	
10/14 at Atl	27	70	2.6	14	1	4	59	14.8 43	0	0	0	-	-	0	0	0	-	-	0	0	0		0		(practice squad)	
10/21 Jac	19	53	2.8	13	0	0	0		0		(inact	ive k	nee)		6	14	2.3	9	1	0	0		0		(practice squad)	
10/28 at KC	29	114	3.9	28	0	4	22	5.5 21	0		(inact	ive k	nee)		1	-1	-1.0	-1	0	0	0		0		(practice squad)	
11/04 TB	7	17	2.4	7	0	2	0	0.0 0	0	1	2	2.0	2	0	1	3	3.0	3	0	0	0		0		(promoted 11/10)	
11/11 at Bal		(inactive	e ankl	e)		(	inactive	e ankle)		2	6	3.0	3	0	1	0	0.0	0	0	13	48	3.7 9	0	7	22 3.1 6	0
11/18 NO		(inactive	e ankl	e)		(	inactive	e ankle)		3	13	4.3	7	0	1	2	2.0	2	0	19	103	5.4 17	0	2	7 3.5 3	0
11/25 at Cin		(inactive	e ankl	e)		(	inactive	e ankle)		0	0	-	-	0	0	0	-	-	0	15	74	4.9 15	0	7	26 3.7 8	0
12/02 Cle		(inactive	e ankl	e)		(	inactive	e ankle)		0	0	-	-	0	1	3	3.0	3	0	7	36	5.1 12	0	9	46 5.1 14	0
12/06 Den	11	52	4.7	36	0	0	0		0	0	0	-	-	0	1	-1	-1.0	-1	0	4	10	2.5 5	0		(inactive)	
12/16 KC	30	110	3.7	19	0	13	89	6.8 43	0	0	0	-	-	0	2	4	2.0	2	0	0	0		0		(inactive)	
12/23 at Car	17	33	1.9	13	0	4	12	3.0 7	0	0	0	-	-	0	0	0	-	-	0	0	0		0		(inactive)	
12/30 at SD	19 57 3.0 8 0 1 9 9.0 9								0	0	0	-	-	0	(	inactive	e ribs)			0	0		0		(inactive)	
Season	216	707	3.3	64 t	2	35	221	6.3 43	0	6	21	3.5	7	0	18	36	2.0	9	1	59	271	4.6 17	0	25	101 4.0 14	0

ADDITIONAL RUSHING -- S.Lechler 2-0, 09/10 vs. SD. D.Heyward-Bey 1-20, 10/14 at Atl.; 1-(-4), 11/11 at Bal. O.Schmitt 1-2, 10/21 vs. Jac.; 1-(-1), 11/25 at Cin. D.Moore 1-(-5), 11/18 vs. NO; T.Pryor 1-2, 12/23 at Car.

PASSING				C	.Palme	er				M.Leinart	
	Att	Com	Pct	Yds	<u>Sk/ Y</u>	<u>'d</u>	<u>TD Lg</u>	Int	Rtg	<u>Att Com Pct Yds Sk/Yd TD Lg Int Rt</u>	g
09/10 SD	46	32	69.6	297	3	21	1 26	C	94.2	(did not play)	
09/16 at Mia	48	24	50.0	373	0	0	1 64	t 1	74.4	(did not play)	
09/23 Pit	34	24	70.6	209	1	7	3 18	1	103.7	(did not play)	
09/30 at Den	34	19	55.9	202	3	21	0 37	C	73.4	(did not play)	
10/14 at Atl	33	23	69.7	353	3	28	1 49	1	102.2	(did not play)	
10/21 Jac	46	26	56.5	298	2	16	1 59	1	74.4	(did not play)	
10/28 at KC	28	14	50.0	209	0	0	2 58	1	83.8	(did not play)	
11/04 TB	61	39	63.9	414	2	16	4 46	3	85.0	(did not play)	
11/11 at Bal	45	29	64.4	368	3	18	2 55	t 1	95.4	1 0 0.0 0 0 0 0 0 39.6	6
11/18 NO	40	22	55.0	312	3	38	2 56	2	76.2	(did not play)	
11/25 at Cin	34	19	55.9	146	4	27	1 26	1	64.1	(did not play)	
12/02 Cle	54	34	63.0	351	1	7	2 64	t 1	86.3	(did not play)	
12/06 Den	30	19	63.3	273	1	10	2 58	1	101.1	(did not play)	
12/16 KC	29	18	62.1	182	0	0	0 19	C	80.0	(did not play)	
12/23 at Car	3	3	100	31	0	0	0 22	C	109.7	32 16 50.0 115 1 9 0 0 0 45.	7
12/30 at SD				(inactiv	e ribs	5)				(did not play)	
Season	565	345	61.1	4018	26	209	22 64	t 14	85.3	33 16 48.5 115 1 9 0 0 44.	4

ADDITIONAL PASSING -- S.Lechler 1-1, 4 yds, 11/04 vs. TB; T.Pryor 0-1, 0 yds, 12/16 vs. KC; 1-1, 5 yards, 12/23 at Car.; 13-28, 150 yds, 12/30 at SD.

RECEIVING		D.	Ausber	ry			J.C	riner			J.Foi	rd			М.	Goodso	on			R.G	ordon				D.H	agan	
	No	Yds	Avg	Lg	<u>TD</u>	No	Yds	<u>Avg Lg</u>	<u>TD</u>	<u>No 1</u>	Yds /	Avg Lg	TD	No	Yds	Avg	Lg	TD	No	Yds	<u>Avg</u>	Lg	TD	No	Yds	<u>Avg</u> Lg	<u>TD</u>
09/10 SD	1	12	12.0	12	0	0	0		0	(	(inactiv	e foot)		0	0	-	-	0	0	0	-	-	0	4	44	11.0 17	0
09/16 at Mia	1	31	31.0	31	0		(inacti	ve ankle		(inju	ured res	serve fo	ot)	3	83	27.7	64 t	1	0	0	-	-	0	1	10	10.0 10	0
09/23 Pit	1	13	13.0	13	0		(inacti	ve ankle		(inju	ured res	serve fo	ot)	0	0	-	-	0	1	1	1.0	1 t	1	3	30	10.0 17	0
09/30 at Den	1	9	9.0	9	0	2	29	14.5 16	0	(inju	ured res	serve fo	ot)	3	-5	-1.7	0	0	<b>(</b> i	inactive	ham	string	J)	2	18	9.0 10	0
10/14 at Atl	1	12	12.0	12	0	0	0		0	(inju	ured res	serve fo	ot)	1	37	37.0	37	0	(i	inactive	ham	string	J)	4	85	21.3 38	0
10/21 Jac	0	0	-	-	0	0	0		0	0 (injured reserve foot)					6	6.0	6	0	<b>(</b> i	inactive	ham	string	J)	0	0		0
10/28 at KC	0	0	-	-	0	0	0		0	0 (injured reserve foot)				0	0	-	-	0	0	0	-	-	0	0	0		0
11/04 TB	0	0	-	-	0	0	0		0	(inju	ured res	serve fo	ot)	6	52	8.7	12	0	1	8	8.0	8	0	1	6	6.0 6	0
11/11 at Bal	2	15	7.5	20	0	2	26	13.0 13	0	(inju	ured res	serve fo	ot)	(	inactive	e ank	le)		0	0	-	-	0	2	24	12.0 14	0
11/18 NO	0	0	-	-	0	3	23	7.7 13	1	(inju	ured res	serve fo	ot)	(	inactive	e ank	le)		0	0	-	-	0	1	17	17.0 17	0
11/25 at Cin	0	0	-	-	0	3	23	7.7 11	0	(inju	ured res	serve fo	ot)	(	inactive	e ank	le)		0	0	-	-	0	0	0		0
12/02 Cle	0	0	-	-	0	4	26	6.5 8	0	(inju	ured res	serve fo	ot)	(	inactive	e ank	le)		0	0	-	-	0	1	6	6.0 6	0
12/06 Den	0	0	-	-	0	2	24	12.0 17	0	(inju	ured res	serve fo	ot)	0	0	-	-	0	0	0	-	-	0			inactive)	
12/16 KC	0	0	-	-	0	0	0		0	(inju	ured res	serve fo	ot)	1	14	14.0	14	0	0	0	-	-	0			inactive)	
12/23 at Car	0	0	-	-	0	0	0		0	(inju	ured res	serve fo	ot)	1	8	8.0	8	0	0	0	-	-	0	1	19	19.0 19	0
12/30 at SD	0	0	-	-	0		(	(inactive)		(inju	ured res	serve fo	ot)	0	0	-	-	0	0	0	-		0	0	0		0
Season	7	92	13.1	31	0	16	151	9.4 17	1	0	16	195	12.2	64 t	1	2	9	4.5	8	1	20	259	13.0 38	0			

# **INDIVIDUAL STATISTICS, OFFENSE**

RECEIVING	D	).Hey	ward-l	Bey			Т.,	lones			D.M	cFadd	en			D	.Moore	9			B.M	lyers				M.R	eece		
	No	Yds	Avg	Lg	TD	No	Yds	<u>Avg</u> Lg	TD	No	Yds	Avg	Lg	TD	No	Yds	Avg	Lg	TD	No	Yds	Avg	Lg	TD	No	Yds	Avg	Lg	TD
09/10 SD	3	43	14.3	21	0	0	0		0	13	86	6.6	17	0	(	inactive	e har	nstring)		5	65	13.0	26	0	2	20	10.0	15	0
09/16 at Mia	4	41	10.3	19	0	0	0		0	2	19	9.5	13	0	3	67	22.3	31	0	6	86	14.3	21	0	2	17	8.5	14	0
09/23 Pit	2	14	7.0	11	1	0	0		0	2	2	1.0	5	0	5	45	9.0	18	1	4	55	13.8	17	0	4	27	6.8	10	0
09/30 at Den	(ina	active	cond	cussio	n)	0	0		0	1	4	4.0	4	0	4	71	17.8	37	0	1	22	22.0	22	0	5	54	10.8	31	0
10/14 at Atl	0	0	-	-	0	0	0		0	3	28	9.3	20	0	5	104	20.8	49	1	5	62	12.4	18	0	1	1	1.0	1	0
10/21 Jac	4	85	21.3	59	0		(inacti	ve kne	e)	4	28	7.0	11	0	4	36	9.0	17	1	7	44	6.3	17	0	4	58	14.5	35	0
10/28 at KC	1	32	32.0	32 t	1		(inacti	ve kne	e)	4	23	5.8	11	0	5	96	19.2	58	1	3	49	16.3	29	0	0	0	-	-	0
11/04 TB	5	74	14.8	46	0	1	4	4.0 4	0	2	0	0.0	2	0	4	66	16.5	26	0	8	59	7.4	13	2	8	95	11.9	26	1
11/11 at Bal	5	82	16.4	55 t	1	1	7	7.0 7	0		(inactiv	/e ar	ıkle)		4	90	22.5	38	1	5	57	11.4	21	0	7	56	8.0	24	0
11/18 NO	4	69	17.3	22	0	0	0		0		(inactiv	/e ar	ıkle)		1	9	9.0	9	0	6	55	9.2	27	1	4	90	22.5	56	0
11/25 at Cin	0	0	-	-	0	0	0		0		(inactiv	/e ar	ıkle)		1	20	20.0	20 t	1	5	37	7.4	12	0	4	29	7.3	11	0
12/02 Cle	4	40	10.0	11	0	0	0		0		(inactiv	/e ar	ıkle)		2	31	15.5	20	0	14	130	9.3	21	1	5	20	4.0	11	0
12/06 Den	5	82	16.4	56 t	1	0	0		0	2	12	6.0	6 t	1	4	43	10.8	15	0	1	7	7.0	7	0	1	5	5.0	5	0
12/16 KC	0	0	-	-	0	0	0		0	4	39	9.8	15	0	5	46	9.2	18	0	2	15	7.5	14	0	1	6	6.0	6	0
12/23 at Car	2	31	15.5	20	0	0	0		0	3	15	5.0	11	0	3	12	4.0	7	0	3	10	3.3	7	0	4	18	4.5	19	0
12/30 at SD	2	13	6.5	9 t	1	0	0		0	2	2	1.0	3	0	1	5	5.0	5 t	1	4	53	13.3	22	0	0	0	0.0	0	0
Season	41	606	14.8	59	5	2	11	5.5 7	0	42	258	6.1	20	1	51	741	14.5	58	7	79	806	10.2	29	4	52	496	9.5	56	1

RECEIVI	NG	0.5	Schmitt			J.St	tewart	t			R.S	Streate	r	
	No	Yds	<u>Avg</u> l	<u>g</u> TD	No	Yds	Avg	Lg	TD	No	Yds	<u>Avg</u>	Lg	<u>TD</u>
09/10 S	D 0	0	-	- 0		(practi	ice sq	uad)		4	27	6.8	13	1
09/16 at M	ia O	0	-	- 0		(practi	ice sq	uad)		2	19	9.5	13	0
09/23 Pi	t 0	0	-	- 0		(practi	ice sq	uad)		2	22	11.0	17	0
09/30 at D	en O	0	-	- 0		(practi	ice sq	uad)		0	0	-	-	0
10/14 at At	i 0	0	-	- 0		(practi	ice sq	uad)		3	24	8.0	14	0
10/21 Ja	ac 0	0	-	- 0		(practi	ice sq	uad)		2	41	20.5	23	0
10/28 at K	C 0	0	-	- 0		(practi	ice sq	uad)		1	9	9.0	9	0
11/04 TI	з 0	0	-	- 0		(promo	oted 1	1/10)		4	54	13.5	25 t	1
11/11 at B	al O	0	-	- 0	0	0	-	-	0	1	11	11.0	11	0
11/18 N	0 0	0	-	- 0	1	23	23.0	23	0	2	26	13.0	20	0
11/25 at C	in O	0	-	- 0	6	37	6.2	26	0	0	0	-	-	0
12/02 C	e 0	0	-	- 0	1	2	2.0	2	0	3	96	32.0	64 t	1
12/06 D	en O	0	-	- 0		(	inactiv	ve)		4	100	25.0	58	0
12/16 K	0	(relea	ased 12/	'10)		(	inactiv	ve)		5	62	12.4	19	0
12/23 at C	ar					(	inactiv	ve)		2	16	8.0	12	0
12/30 at S	D					(	inactiv	ve)		4	77	19.3	38	0
Season	0	0	####	0 0	8	62 7	75.0	26	0	39	584	15.0	64 t	3

ADDITIONAL RECEIVING -- T.Pryor 1-22, 12/23 at Car.

#### LONGEST PLAYS FROM SCRIMMAGE

Oakland F	Raider
-----------	--------

lers			Opponent		
Yds	Date, Opp	<u>Play</u>	Yds	Date, Opp	<u>Play</u>
64	09/16 at Mia.	C.Palmer pass to M.Goodson (TD)	70	11/04 vs. TB	D.Martin run (TD)
	09/23 vs. Pit.	D.McFadden run (TD)	67	11/04 vs. TB	D.Martin run (TD)
	12/02 vs. Cle.	C.Palmer pass to R.Streater (TD)	65	09/16 at Mia.	R.Bush run (TD)
59	10/21 vs. Jac.	C.Palmer pass to D.Heyward-Bey	64	11/04 vs. TB	J.Freeman pass to V.Jackson
58	10/28 at KC	C.Palmer pass to D.Moore	54	12/02 vs. Cle.	B.Weeden pass to M.Massaquoi
	12/06 vs. Den.	C.Palmer pass to R.Streater			

No. plays 20-plus yards: 60 (52 passes, 8 runs) No. plays 40-plus yards: 13 (10 passes, 3 runs) No. plays 20-plus yards: 69 (56 passes, 13 runs) No. plays 40-plus yards: 17 (12 passes, 5 runs)

# **INDIVIDUAL STATISTICS, DEFENSE**

			P.A	dams					R.	Bartel	I			C.Bi	ilukid	i					T.B	ranch						D.E	ryant	:				М	.Burri	s			
	Sol	Ast	Sk	Yd	Int `	<u>íd</u>	D S	Sol A	<u>st</u> Sk	Yd	Int Yo	I PD	Sol	Ast	Sk	Yd	Int \	Yd F	<u>PD S</u>	Sol	Ast	Sk	Yd	Int `	Yd F	D	Sol	Ast	Sk	Yd	Int \	Yd P	D Sol	Ast	Sk	Yd	Int	Yd I	PD
09/10 SD	0	0	0.0	0.0	0	0	0	4	0 0.0	0.0	0 0	) ()	0	0	0.0	0.0	0	0	0	4	7	0.0	0.0	0	0	1	0	0	0.0	0.0	0	0	0 9	3	0.0	0.0	0	0	0
09/16 at Mia	0	0	0.0	0.0	0	0	0	(IR/d	lesig to	return	shoi	ulder)	0	1	0.0	0.0	0	0	0	11	5	0.0	0.0	0	0	0	1	2	0.0	0.0	0	0	0 3	3	0.0	0.0	0	0	0
09/23 Pit	0	0	0.0	0.0	0	0	0	(IR/d	lesig to	return	shoi	ulder)			(in	active	)			8	9	0.0	0.0	0	0	1	3	2	0.0	0.0	0	0	0 2	3	0.0	0.0	0	0	1
09/30 at Den	0	0	0.0	0.0	0	0	0	(IR/d	lesig to	return	shoi	ulder)	0	0	0.0	0.0	0	0	0	9	5	0.0	0.0	0	0	0	2	2	0.0	0.0	0	0	0 0	1	0.0	0.0	0	0	0
10/14 at Atl	2	1	0.0	0.0	0	0	0	(IR/d	lesig to	return	shoi	ulder)			(in	active	)			4	5	0.0	0.0	1	11	1	0	1	0.0	0.0	0	0	0 4	7	0.0	0.0	0	0	0
10/21 Jac	2	0	0.0	0.0	0	0	0	(IR/d	lesig to	return	shoi	ulder)	0	0	0.0	0.0	0	0	0	4	6	0.0	0.0	0	0	1	0	2	0.0	0.0	0	0	0 8	5	i 1.0	10.0	0	0	0
10/28 at KC	1	1	0.0	0.0	0	0	0	(IR/d	lesig to	return	shoi	ulder)	0	0	0.0	0.0	0	0	0	5	4	0.0	0.0	0	0	1	1	0	0.0	0.0	0	0	0 8	3	0.0	0.0	0	0	0
11/04 TB	1	0	0.0	0.0	0	0	0		(activ	ated 1	1/10)				(in	active	)			10	3	0.0	0.0	0	0	1	0	0	0.0	0.0	0	0	0 4	3	0.0	0.0	0	0	0
11/11 at Bal	0	0	0.0	0.0	0	0	0	2	1 0.0	0.0	0 0	) 1	2	0	0.0	0.0	0	0	0	8	2	0.0	0.0	0	0	0	3	3	0.0	0.0	0	0	0 3	3	0.0	0.0	0	0	0
11/18 NO	0	0	0.0	0.0	0	0	0	2	1 0.0	0.0	0 0	) ()	0	0	0.0	0.0	0	0	0		(i	nactiv	ve r	eck	)		1	3	0.0	0.0	0	0	18	3	0.0	0.0	0	0	0
11/25 at Cin	0	0	0.0	0.0	0	0	0	1	1 0.0	0.0	0 0	) 3	0	1	0.0	0.0	0	0	0	6	3	0.0	0.0	0	0	0	1	0	0.0	0.0	0	0	0 11	3	0.0	0.0	0	0	0
12/02 Cle	0	1	0.0	0.0	1	0	2	1	1 0.0	0.0	0 0	) ()	1	1	0.0	0.0	0	0	1	10	5	0.0	0.0	0	0	0	1	2	0.0	0.0	0	0	1 7	2	0.0	0.0	0	0	0
12/06 Den	4	1	0.0	0.0	1	0	2	3	0 0.0	0.0	0 0	) 1	3	0	0.0	0.0	0	0	0	5	1	0.0	0.0	0	0	1	3	3	1.0	5.0	0	0	0 4	4	0.0	0.0	0	0	0
12/16 KC	1	0	0.0	0.0	0	0	0		(relea	ased 1	2/10)		0	1	0.0	0.0	0	0	0	4	1	0.0	0.0	0	0	0	3	2	1.0	6.0	0	0	0 2	2	0.0	0.0	0	0	1
12/23 at Car	0	1	0.0	0.0	0	0	2						1	0	0.0	0.0	0	0	0	2	0	0.0	0.0	0	0	0	2	1	1.0	9.0	0	0	0 6	5	0.5	1.0	1	7	1
12/30 at SD		(inju	red re	serve	gi	roin)							1	0	0.0	0.0	0	0	0		(i	nactiv	/e a	nkle	e)		1	3	0.5	2.5	0	0	0 5	4	0.0	0.0	0	0	0
Season	11	5	0.0	0.0	2	0	6	13	4 0.0	0.0	0 (	) 5	8	4	0.0	0.0	0	0	1	90	56	0.0	0.0	1	11	7	22	26	3.5	22.5	0	0	2 84	54	1.5	11.0	1	7	3

		Α.	Carter						K.CI	aytor	1					J.Cı	awfo	rd					0.0	aithe	r					M.Gi	ordar	10				J.H	ansor	ı		
Sol	As	t <u>Sk</u>	Yd	Int `	<u>íd</u> F	<u>D</u>	Sol A	st	Sk	Yd	Int Y	d P	D S	ol A	st	Sk	Yd	Int	Yd	PD	Sol	Ast	Sk	Yd	Int `	Yd F	D	Sol	Ast	Sk	Yd	Int Y	<u>d</u> P	D Sol	As	<u>t Sk</u>	Yd	Int \	<u>(d</u> F	Dر
09/10 SD							0	0	0.0	0.0	0	0	0			(iı	nactiv	e)										0	2	0.0	0.0	0	0	0 0	(	0.0	0.0	0	0	0
09/16 at Mia							0	0	0.0	0.0	0	0	0			(ii	nactiv	e)										0	0	0.0	0.0	0	0	0 6		1 0.0	0.0	0	0	0
09/23 Pit		(sig	ned 9/	27)			0	0	0.0	0.0	0	0	0	1	1	0.0	0.0	0	0	0								5	4	0.0	0.0	0	0	0 6	;	3 0.0	0.0	0	0	0
09/30 at Den		(ii	nactive	e)			0	0	0.0	0.0	0	0	0	1	1	0.0	0.0	0	0	0								10	3	0.0	0.0	0	0	0 3		1 0.0	0.0	0	0	0
10/14 at Atl 1	(	0.0	0.0	0	0	0	0	0	0.0	0.0	0	0	0			(ii	nactiv	e)										2	2	0.0	0.0	0	0	1 1	;	3 0.0	0.0	1 :	21	2
10/21 Jac 0	) 2	2 0.0	0.0	0	0	0	0	0	0.0	0.0	0	0	0			(iı	nactiv	e)										1	3	0.0	0.0	0	0	0 1	2	2 0.0	0.0	0	0	1
10/28 at KC 2	2 (	0.0	0.0	0	0	0	0	0	0.0	0.0	0	0	0			(iı	nactiv	e)										1	2	0.0	0.0	12	21	1 3		1 0.0	0.0	0	0	0
11/04 TB 4	ļ ´	1.0	10.0	0	0	0		(ina	active	sho	oulde	r)				(iı	nactiv	e)										4	1	0.0	0.0	0	0	0 1	(	0.0	0.0	0	0	1
11/11 at Bal 1	1 3	3 0.0	0.0	0	0	0	0	0	0.0	0.0	0	0	0			(ii	nactiv	e)					(sign	ed 11	/14)			3	0	0.0	0.0	0	0	0 2	(	0.0	0.0	0	0	0
11/18 NO 1	(	0.0	0.0	0	0	0	0	0	0.0	0.0	0	0	0	1	0	0.0	0.0	0	0	0	0	0	0.0	0.0	0	0	0	5	5	0.0	0.0	0	0	0 1	:	2 0.0	0.0	0	0	0
11/25 at Cin 1	(	0.0	0.0	0	0	0	0	0	0.0	0.0	0	0	0		(	inac	tive -	- toe	)		0	0	0.0	0.0	0	0	0	5	4	0.0	0.0	0	0	1 3	;	3 0.0	0.0	0	0	1
12/02 Cle 1	(	0.0	0.0	0	0	0	0	0	0.0	0.0	0	0	0		(	inac	tive -	- toe	)		3	2	0.0	0.0	0	0	0	1	1	0.0	0.0	12	24	1 5	(	0.0	0.0	0	0	0
12/06 Den 3	3	0.0	0.0	0	0	0	0	0	0.0	0.0	0	0	0		(	inac	tive -	- toe	)		0	2	0.0	0.0	0	0	0	3	1	0.0	0.0	0	0	0 7		1 0.0	0.0	0	0	0
12/16 KC 3	3 <sup>,</sup>	1.0	3.0	0	0	0	0	0	0.0	0.0	0	0	0		(	inac	tive -	- toe	)		1	2	0.0	0.0	0	0	0	1	0	0.0	0.0	0	0	1 3	(	0.0	0.0	1	3	1
12/23 at Car 1	1 2	2 0.5	1.0	0	0	0	0	0	0.0	0.0	0	0	0	0	0	0.0	0.0	0	0	0	2	3	0.0	0.0	0	0	0	2	3	0.0	0.0	0	0	2 5	(	0.0	0.0	0	0	0
12/30 at SD 0	) (	0.0	0.0	0	0	0	0	0	0.0	0.0	0	0	0			(did	not p	olay)			4	1	0.0	0.0	0	0	0	2	0	0.0	0.0	0	0	1 3		1 0.0	0.0	0	0	0
Season 18	3 10	2.5	14.0	0	0	0	0	0	0.0	0.0	0	0	0	3	2	0.0	0.0	0	0	0	10	10	0.0	0.0	0	0	0	45	31	0.0	0.0	24	5	8 50	1	B 0.0	0.0	2 2	24	6

L.Houston	M.Huff T.Kelly	P.Lee	R.McClain	M.Mitchell
<u>Sol Ast Sk Yd Int Yd PD So</u>	<u>ol Ast Sk Yd IntYd PD Sol Ast Sk Yd I</u>	nt Yd PD Sol Ast Sk Yd Int Yd PD Sol	Ast Sk Yd Int Yd PD Sol	<u>I Ast Sk Yd Int Yd PD</u>
09/10 SD 3 0 0.0 0.0 0 0 5	5 2 0.0 0.0 0 0 0 2 2 0.0 0.0	0 0 0 2 0 0.0 0.0 0 0 5	2 0.0 0.0 0 0 0	0 0 0.0 0.0 0 0
09/16 at Mia 2 1 0.0 0.0 0 0 1	1 3 0.0 0.0 0 0 0 3 1 0.0 0.0	0 0 0 2 0 0.0 0.0 0 2 3	2 0.0 0.0 0 0 1 0	0 0 0.0 0.0 0 0
09/23 Pit 5 1 0.0 0.0 0 3	3 0 0.0 0.0 0 0 1 0 2 0.0 0.0	0 0 0 4 2 0.0 0.0 0 0 9	4 0.0 0.0 0 0 0 1	0 0.0 0.0 0 0
09/30 at Den 5 1 0.0 0.0 0 0 2	2 2 0.0 0.0 0 0 1 2 2 0.0 0.0	0 0 0 6 1 0.0 0.0 0 2 6	5 0.0 0.0 0 0 0	0 0.0 0.0 0 0 0
10/14 at Atl 1 2 0.0 0.0 0 0 4	4 2 0.0 0.0 1 0 4 0 1 0.0 0.0	0 0 0 2 1 0.0 0.0 0 0 3	3 0.0 0.0 0 0 1 0	4 0.0 0.0 0 0 0
10/21 Jac 6 1 1.0 6.0 0 0 4	4 0 0.0 0.0 0 0 2 2 2 0.0 0.0	0 0 0 4 3 0.0 0.0 0 0 4	4 0.0 0.0 0 0 1 0	0 0.0 0.0 0 0 1
10/28 at KC 2 0 0.0 0.0 0 0 1 1	1 2 0.0 0.0 0 0 0 0 1 0.0 0.0	0 0 0 6 0 0.0 0.0 1 4 3 5	3 1.0 7.0 0 0 0 2	2 1 0.0 0.0 0 0 0
11/04 TB 3 2 0.0 0.0 0 0 3	3 2 0.0 0.0 0 0 0 0 4 0.0 0.0	0 0 0 1 0 0.0 0.0 0 1 7	1 0.0 0.0 0 0 0	0 1 0.0 0.0 0 0 0
11/11 at Bal 3 1 0.0 0.0 0 0 4	4 2 0.0 0.0 1 0 4 1 2 0.0 0.0	0 0 0 (waived 11/10) 3	1 0.0 0.0 0 0 0	0 0.0 0.0 0 0 0
11/18 NO 2 2 0.0 0.0 0 0 1	1 0 0.0 0.0 0 0 1 2 0 0.0 0.0	0 0 0 8	4 0.0 0.0 0 0 0 7	6 0.0 0.0 0 0 0
11/25 at Cin 3 1 0.0 0.0 0 0 4	4 3 0.0 0.0 0 0 0 2 1 0.0 0.0	0 0 0 6	2 0.0 0.0 0 0 0 0	0 0.0 0.0 0 0 0
12/02 Cle 4 2 1.0 11.0 0 0 1 5	5 1 0.0 0.0 0 0 0 3 1 0.0 0.0	0 0 1 (re	eserve/suspended by club) 2	2 3 0.0 0.0 0 0 0
12/06 Den 5 1 1.0 11.0 0 0 0 2	2 1 0.0 0.0 0 0 0 4 2 0.0 0.0	0 0 0 (re	eserve/suspended by club) 6	6 1 1.0 6.0 0 0 0
12/16 KC 3 0 0.0 0.0 0 0 1	1 2 0.0 0.0 0 0 1 4 2 1.0 8.0	0 0 1	(inactive) 1	0 0.0 0.0 0 0
12/23 at Car 3 1 0.0 0.0 0 0 3	3 0 0.0 0.0 0 0 1 3 2 0.0 0.0	0 0 0	(inactive) 4	1 0.0 0.0 0 0 0
12/30 at SD 8 4 1.5 8.5 0 0 0 3	3 3 0.0 0.0 0 0 0 3 2 0.0 0.0	0 0 0	(inactive) 3	3 4 0.0 0.0 0 0 0
Season 58 20 4.5 36.5 0 0 2 46	46 25 0.0 0.0 2 0 15 31 27 1.0 8.0	0 0 2 27 7 0.0 0.0 1 4 8 59	31 1.0 7.0 0 0 3 26	6 21 1.0 6.0 0 0 1

ADDITIONAL DEFENSE: T.Goethel 2 tackles (1 solo), 09/16 at Mia.; C.Ihenacho 3 tackles (2 solo), 09/16 at Mia.; A.Curry 1 solo tackle, 11/11 at Bal.;

# **INDIVIDUAL STATISTICS, DEFENSE**

B.Ross	R.Seymour M.Sł	Shaugnessy S.Spencer	D.Tollefson	P.Wheeler
<u>Sol</u> <u>Ast</u> <u>Sk</u> <u>Yd</u> Int <u>Yd</u> Pl	Sol Ast Sk Yd Int Yd PD Sol Ast Sk	<u>Sk Yd Int Yd PD Sol Ast Sk Yd Int Yd PD So</u>	<u>ol Ast Sk. Yd Int Yd PD So</u>	<u>ol Ast Sk Yd Int Yd PD</u>
09/10 SD	2 2 0.0 0.0 0 0 0 2 1 0.5	.5 2.5 0 0 0 1 0 0.0 0 0 0 0	2 1 0.5 2.5 0 0 0	6 4 0.0 0.0 0 0 0
09/16 at Mia (signed 9/19)	0 2 0.0 0.0 0 0 0 4 0 1.0	.0 11.0 0 0 0 2 1 0.0 0.0 0 1 2	2 1 0.0 0.0 0 0 0 1	10 2 0.0 0.0 0 0 0
09/23 Pit 0 0 0.0 0.0 0 0	2 1 1.0 5.0 0 0 0 1 0.0	.0 0.0 0 0 0 (inactive foot)	1 1 0.0 0.0 0 0 0	8 4 0.0 0.0 0 0 2
09/30 at Den 0 0 0.0 0.0 0 0	2 2 0.0 0.0 0 0 2 5 1 0.0	.0 0.0 0 0 0 (inactive foot)	0 0 0.0 0.0 0 0	9 5 0.0 0.0 0 0 0
10/14 at Atl 0 0 0.0 0.0 0 0	2 2 0.0 0.0 0 0 0 5 1 1.0	.0 8.0 0 0 0 (inactive foot)	1 0 0.0 0.0 0 0 0	7 3 0.0 0.0 0 0 0
10/21 Jac 0 0.0.0.0.0 0	5 1 1.0 10.0 0 0 0 2 0.0	.0 0.0 0 0 0 (inactive foot)	0 0 0.0 0.0 0 0	3 4 0.0 0.0 0 0 0
10/28 at KC 0 0 0.0 0.0 0 0	3 0 1.0 3.0 0 0 0 1 0 0.0	.0 0.0 0 0 0 (inactive foot)	0 0 0.0 0.0 0 0 0 1	12 1 1.0 12.0 0 0 0
11/04 TB 0 0 0.0 0.0 0 0	0 1 0.0 0.0 0 0 1 1 1 0.0	.0 0.0 0 0 0 (inactive foot)	1 0 0.0 0.0 0 0 0	5 4 0.0 0.0 0 0 0
11/11 at Bal 0 0 0.0 0.0 0 0	(inactive hamstring) 2 2 0.0	.0 0.0 0 0 0 (injured reserve foot)	0 0 0.0 0.0 0 0	5 5 0.0 0.0 0 0 0
11/18 NO 0 0.0 0.0 0 0	(inactive hamstring) 2 0 0.0	.0 0.0 0 0 0 (injured reserve foot)	0 1 0.0 0.0 0 0 0	5 3 0.0 0.0 0 0 0
11/25 at Cin 0 0 0.0 0.0 0 0	(inactive hamstring) 3 0 1.0	.0 8.0 0 0 0 (injured reserve foot)	1 0 0.0 0.0 0 0 0	4 4 1.0 8.0 0 0 0
12/02 Cle 0 0 0.0 0.0 0 0	(inactive hamstring) 0 0 0.0	.0 0.0 0 0 0 (injured reserve foot)	0 0 0.0 0.0 0 0	3 5 0.0 0.0 0 0 1
12/06 Den 1 0 0.0 0.0 0 0	(inactive hamstring) 1 2 0.0	.0 0.0 0 0 0 (injured reserve foot)	1 0 0.0 0.0 0 0 0	9 4 0.0 0.0 0 0 1
12/16 KC 4 0 0.0 0.0 0 0	(inactive hamstring) 1 0 0.0	.0 0.0 0 0 0 (injured reserve foot)	1 1 0.0 0.0 0 0 0	8 1 1.0 10.0 0 0 0
12/23 at Car 5 0 0.0 0.0 0 0	(inactive hamstring) 0 1 0.0	.0 0.0 0 0 0 (injured reserve foot)	(inactive)	2 2 0.0 0.0 0 0 2
12/30 at SD 3 1 0.0 0.0 0 0	(injured reserve hamstring) 2 1 0.0	.0 0.0 0 0 0 (injured reserve foot)	0 0 0.0 0.0 0 0	2 1 0.0 0.0 0 0 0
Season 13 1 0.0 0.0 0 0	16 11 3.0 18.0 0 0 3 29 13 3.5	.5 29.5 0 0 0 3 1 0.0 0.0 0 0 1 1	10 5 0.5 2.5 0 0 9	98 52 3.0 30.0 0 0 6

#### **DEFENSIVE FUMBLE STATISTICS**

#### Forced fumbles (9)

- 2 P.Wheeler -- 9/23 vs. Pit. (A.Brown); 09/23 vs. Pit. (M.Wallace)
- 1 M.Burris -- 9/16 at Mia. (R.Tannehill) D.Bryant -- 9/23 vs. Pit. (J.Dwyer)
- P.Lee -- 9/23 vs. Pit. (A.Brown)
- L.Houston -- 10/21 vs. Jac. (C.Shorts)
- L.Houston -- 10/21 vs. Jac. (C.Sho
- R.McClain -- 10/28 at KC (B.Quinn)
- A.Carter -- 11/04 vs. TB (J.Freeman)
- J.Hanson -- 11/18 vs. NO (J.Graham)

#### **TACKLES FOR LOSS (78)**

- 14.0 L.Houston -- 9/30 at Den.; 10/21 vs. Jac. (2.0); 11/04 vs. TB; 11/18 vs. NO; 12/02 vs. Cle. (2.0); 12/06 vs. Den.; 12/16 vs. KC; 12/23 at Car. (2.0); 12/30 at SD (2.0).
- 9.5 M.Shaughnessy -- 9/10 vs. SD (0.5); 9/16 at Mia. (2.0); 9/30 at Den.; 10/14 at Atl. (3.0); 11/11 at Bal.; 11/18 vs. NO; 11/25 at Cin.
- 8.0 D.Bryant -- 9/23 vs. Pit.; 11/11 at Bal. (2.0); 12/06 vs. Den.; 12/16 vs. KC; 12/23 at Car. (2.0); 12/30 at SD.
- 6.5 M.Burris -- 9/10 vs. SD (2.0); 10/21 vs. Jac.; 10/28 at KC; 11/25 at Cin.; 12/23 at Car. (0.5); 12/30 at SD
- 6.0 T.Kelly -- 9/10 vs. SD; 9/16 at Mia.; 9/30 at Den.; 12/06 vs. Den.; 12/16 vs. KC; 12/23 at Car.
- P.Wheeler -- 10/28 at KC (2.0); 11/04 vs. TB; 11/18 at Cin.; 12/02 vs. Cle.; 12/16 vs. KC
- 5.0 R.Seymour -- 9/10 vs. SD; 9/23 vs. Pit.; 10/14 at Atl.; 10/21 vs. Jac.; 10/28 at KC
- 4.5 A.Carter -- 11/04 vs. TB (2.0); 12/16 vs. KC; 12/23 at Car. (1.5)
- 3.0 T.Branch -- 9/30 at Den.; 11/04 vs. TB; 11/11 at Bal.
  - R.McClain -- 10/14 at Atl.; 10/28 at KC; 11/18 vs. NO
- J.Hanson -- 9/23 vs. Pit.; 12/23 at Car. (2.0).
- 2.0 M.Mitchell -- 12/06 vs. Den. (2.0)
- O.Gaither -- 12/23 at Car.; 12/30 at SD
- 1.5 D.Tollefson -- 9/10 vs. SD (0.5); 11/04 vs. TB
- 1.0 M.Huff -- 10/21 vs. Jac.
  - C.lhenacho -- 9/16 at Mia. P.Adams -- 12/16 vs. KC
  - B.Ross -- 12/23 at Car.

#### Fumble recoveries (6)

2 J.Hanson -- 9/23 vs. Pit. (J.Dwyer); 10/21 vs. Jac. (C.Shorts)
1 P.Wheeler -- 9/23 vs. Pit. (A.Brown)
L.Houston -- 9/30 at Den. (D.Thomas)
T.Kelly -- 10/28 at KC (M.Cassel)
R.Seymour -- 11/04 vs. TB (J.Freeman)

#### **QB HURRIES**

- 20 Tommy Kelly
- 17 Lamarr Houston
- 14 Desmond Bryant 11 Richard Seymour
- Matt Shaughnessy
- 8 Tyvon Branch
- 7 Joselio Hanson Andre Carter Philip Wheeler
- 4 Miles Burris
- 3 Mike Mitchell
- 2 Rolando McClain
- 1 Brandian Ross
- Michael Huff Omar Gaither
- David Tollefson

#### **QB HITS**

- 31 Lamarr Houston
- 27 Desmond Bryant
- 21 Philip Wheeler
- 16 Tommy Kelly
- 14 Matt Shaughnessy
- 13 Miles Burris 12 Andre Carter
- 9 Richard Seymour
- 8 Mike Mitchell
- 4 Joselio Hanson
- David Tollefson 2 Rolando McClain
- Z Rolando McCla Tyvon Branch
- 1 Ron Bartell Matt Giordano
- Jack Crawford Christo Bilukidi
- Brandian Ross

e. (2.0); 12/06 vs. Den.; 12/16 vs. KC; 12/23 at Car. (2.0); 1 11/11 at Bal.; 11/18 vs. NO; 11/25 at Cin.

**INTERCEPTIONS CAUSED (9)** 

3 Lamarr Houston

1 Matt Shaughnessy

3 Philip Wheeler

Andre Carter

Chimdi Chekwa

# **INDIVIDUAL STATISTICS, SPECIAL TEAMS**

<b>PUNTING</b>				S.Le	chle	r		
	<u>No</u>	Yds	Avg	<u>TB I</u>	n20	Lg	<u>Bk</u>	Net
09/10 SD	2	114	57.0	0	0	62	1	32.0
09/16 at Mia	9	422	46.9	1	1	60	0	35.2
09/23 Pit	3	155	51.7	0	1	60	0	44.3
09/30 at Den	7	346	49.4	0	1	68	0	43.4
10/14 at Atl	5	241	48.2	3	1	57	0	36.2
10/21 Jac	6	264	44.0	1	1	49	0	33.3
10/28 at KC	6	256	42.7	1	1	54	0	29.5
11/04 TB	4	218	54.5	0	1	58	0	43.0
11/11 at Bal	5	274	54.8	0	1	60	0	47.6
11/18 NO	3	135	45.0	1	0	53	0	38.3
11/25 at Cin	6	281	46.8	0	3	57	0	42.0
12/02 Cle	5	202	40.4	1	2	51	0	33.2
12/06 Den	5	217	43.4	0	3	58	0	43.4
12/16 KC	4	205	51.3	1	0	64	0	40.3
12/23 at Car	5	219	43.8	0	4	61	0	43.8
12/30 at SD	6	277	46.2	0	1	58	0	43.7
Season	81	3826	47.3	9	21	68	1	38.6

KICKOFF		C.	Franci	es			M.	Goods	on			J.	Stewar	t	
<b>RETURNS</b>	No	Yds	Avg	Lg	<u>TD</u>	<u>No</u>	Yds	Avg	Lg	TD	No	Yds	Avg	Lg	<u>TD</u>
09/10 SD		(sig	ned 9/1	5)		0	0	-	-	0		(prac	tice squ	uad)	
09/16 at Mia	1	13	13.0	13	0	2	41	20.5	25	0		(prac	tice squ	uad)	
09/23 Pit	0	0	-	-	0	1	51	51.0	51	0		(prac	tice squ	uad)	
09/30 at Den	0	0	-	-	0	0	0	-	-	0		(prac	tice squ	uad)	
10/14 at Atl	0	0	-	-	0	2	25	12.5	25	0		(prac	tice squ	uad)	
10/21 Jac	0	0	-	-	0	4	99	24.8	45	0		(prac	tice squ	uad)	
10/28 at KC	0	0	-	-	0	2	46	23.0	23	0		(prac	tice squ	uad)	
11/04 TB	0	0	-	-	0	1	22	22.0	22	0		(sigr	ned 11/	10)	
11/11 at Bal	5	136	27.2	31	0		(inactiv	/e an	kle)		0	0	-	-	0
11/18 NO	3	78	26.0	30	0		(inactiv	/e an	kle)		2	27	13.5	15	0
11/25 at Cin	5	117	23.4	28	0		(inactiv	/e an	kle)		0	0	-	-	0
12/02 Cle	4	85	21.3	32	0		(inactiv	/e an	kle)		1	16	16.0	16	0
12/06 Den	0	0	-	-	0	2	34	17.0	18	0		(	inactive	e)	
12/16 KC	0	0	-	-	0	0	0	-	-	0		(	inactive	e)	
12/23 at Car	0	0	-	-	0	1	26	26.0	26	0		(	inactive	e)	
12/30 at SD	2	46	23.0	25	0	1	15	15.0	15	0		(	inactive	e)	
Season	20	475	23.8	32	0	16	359	24.0	51	0	3	43	24.0	51	0

ADDITIONAL RETURNS: T.Jones 1-6, 09/10 vs. SD; 1-16, 11/18 vs. NO. M.Reece 1-36, 09/23 vs. Pit.; 0-(-14), 10/14 at Atl. D.Ausberry 1-(-12), 10/14 at Atl. D.Tollefson 0-(-7), 10/14 at Atl.

													_,,				- ( -	,,							
KICKING			\$	S.Jan	ikow	ski				PUN	Т				P.Ada	ams						D.	Моо	e	
							Kic	koffs		RET	UF	RNS	No	Yds	Avg	Lg	FC	TD	N	٥١	<b>Yds</b>	Avg	Lg	FC	TD
									тв	09/10		SD	1	15	15.0	15	1	0		(in	active	har	nstrin	g)	
	<u>FG</u> F	GA	PAT	<u>Att</u>	<u>Pts</u>	No	<u>Ret</u>	<u>TB</u>	Pct	09/16	at	Mia	5	58	11.6	47	1	0		0	0	-	-	0	0
09/10 SD	2	2	0	0	6	4	4	0	0.0	09/23		Pit	1	5	5.0	5	1	0		0	0	-	-	0	0
09/16 at Mia	2	2	1	1	7	4	0	4	100.0	09/30	at	Den	0	0	-	-	C	0		0	0	-	-	0	0
09/23 Pit	2	2	4	4	10	6	2	3	50.0	10/14	at	Atl	1	0	0.0	0	1	0		1	0	0.0	0	0	0
09/30 at Den	2	2	0	0	6	3	0	2	66.7	10/21		Jac	4	6	1.5	5	1	0		1	0	0.0	0	0	0
10/14 at Atl	2	2	2	2	8	5	1	4	80.0	10/28	at	KC	3	38	12.7	27	2	0		0	0	-	-	0	0
10/21 Jac	4	5	2	2	14	7	3	4	57.1	11/04		ΤB	2	0	0.0	2	C	0		0	0	-	-	0	0
10/28 at KC	4	4	2	2	14	7	2	5	71.4	11/11	at	Bal	3	0	0.0	0	C	0		0	0	-	-	0	0
11/04 TB	1	1	3	3	6	6	3	3	50.0	11/18		NO	1	0	0.0	0	1	0		0	0	-	-	0	0
11/11 at Bal	2	2	2	2	8	5	3	3	60.0	11/25	at	Cin	2	17	8.5	11	1	0		0	0	-	-	0	0
11/18 NO	1	1	2	2	5	3	3	0	0.0	12/02		Cle	0	0	-	-	C	0		0	0	-	-	1	0
11/25 at Cin	1	1	1	1	4	3	1	2	66.7	12/06		Den	0	0	-	-	C	0		1	8	8.0	8	1	0
12/02 Cle	1	2	2	2	5	3	1	2	66.7	12/16		KC	0	0	-	-	C	0		0	0	-	-	2	0
12/06 Den	0	0	1	1	1	2	1	1	50.0	12/23	at	Car	2	0	0.0	3	C	0		2	0	0.0	0	0	0
12/16 KC	5	6	0	0	15	5	3	2	40.0	12/30	at	SD	(in	jured r	eserve	gro	in)			4	24	6.0	19	0	0
12/23 at Car	2	2	0	0	6	3	1	2	66.6	Seaso	n		25	139	5.6	47	g	0	1	9	32	3.6	19	4	0
12/30 at SD	0	0	3	3	3	3	2	1	33.3	ADDIT	101	IAL RE	TURNS	: M.Gi	ordano	, 0-0,	1 FC	12/30 a	t SD.						
Season	31	34	25	25	118	69	30	38	55.1																

#### **ONSIDE-KICK RECOVERIES**

Raiders kicks (0/7) Failed: 09/10 vs. SD (M.Ingram) Failed: 09/23 vs. Pit. (no recovery) Failed: 11/04 vs. TB (A.Black) Failed: 11/18 vs. NO (J.Graham) Failed: 12/02 vs. Cle (no recovery) Failed: 12/06 vs. Den. (J.Tamme) Failed: 12/30 at SD (M.Spurlock) Opponent kicks (1/2)

#### SPECIAL-TEAMS FUMBLE STATISTICS

Forced fumbles on coverage (1) C.Chekwa -- 12/23 at Car. (J.Adams)

#### Fumble recoveries on coverage (2)

J.Condo -- 10/28 at KC (J.Arenas) R.Gordon -- 12/23 at Car. (J.Adams)

### **BLOCKED KICKS**

Successful: 1	10/21 vs	Jac. (A.Blake)	Blocked punts	Blocked field go	als		Blocked PATs
Failed: 10/28	at KC (R	.Streater)	OPP D.Rosario, 09/10 vs. SD (S.Lechler)	OAK L.Houstor	n, 11/04 vs	. TB (C.Barth)	
			OAK C.Francies, 12/30 at SD (M.Scifres)	OAK D.Bryant,	12/02 vs.	Cle. (P.Dawson)	
LONGES	ST KIC	K/PUNT RETU	JRNS	Opponent			
Oakland R	Yds	Date, Opp	<u>Player</u>	Type	Yds	Date, Opp	Player
Туре	51	09/23 vs. Pit.	M.Goodson	Kickoff	105	11/11 at Bal.	J.Jones (TD)
Kickoff	47	09/16 at Mia.	P.Adams	Kickoff	99	12/30 at SD	M.Spurlock (TD)
Punt	45	10/21 vs. Jac.	M.Goodson	Kickoff	75	11/18 vs. NO	T.Cadet
Kickoff	36	09/23 vs. Pit.	M.Reece	Kickoff	34	09/10 vs. SD	R.Goodman
Kickoff	32	12/02 vs. Cle.	C.Francies	Kickoff	34	11/04 vs. TB	A.Benn
No. returns 2	0-plus ya	rds: 23 (2 punts, 21 k	ickoff)	No. returns	s 20-plus y	ards: 22 (16 kickoff	s, 6 punts)

No. returns 40-plus yards: 3 (punt, 2 kickoff)

No. returns 40-plus yards: 3 (3 kickoffs)

2012 Oakland Raiders Supplemental Statistics

# **DRIVE STATISTICS**

RAIDE	RS SCOR	ING DR	VES.	GAME	E-BY-G	AME	
Date	Орр	Plays	Yards	Time	Result	Qtr Scoring play	QB
09/10	vs. SD	7	33	2:55	FG	1 S.Janikowski 51 field goal	C.Palmer
09/10	vs. SD	14	78	3:06	FG	2 S.Janikowski 19 field goal	C.Palmer
09/10	vs. SD	12	80	4:12	TD	4 C.Palmer 2 pass to R.Streater	C.Palmer
09/16	at Mia.	6	92	3:17	TD	1 C.Palmer 64 pass to M.Goodson	C.Palmer
09/16	at Mia.	12	81	2:47	FG	2 S.Janikowski 25 field goal	C.Palmer
09/16	at Mia.	5	15	1:25	FG	4 S.Janikowski 27 field goal	C.Palmer
09/23	vs. Pit.	3	80	1:00	TD	1 D.McFadden 64 run	C.Palmer
09/23	vs. Pit.	6	30	2:26	TD	2 C.Palmer 3 pass to D.Heyward-Bey	C.Palmer
09/23	vs. Pit.	10	48	5:05	TD	3 C.Palmer 1 pass to R.Gordon	C.Palmer
09/23	vs. Pit.	11	80	4:18	TD	4 C.Palmer 6 pass to D.Moore	C.Palmer
09/23	vs. Pit.	9	50	4:15	FG	4 S.Janikowski 32 field goal	C.Palmer
09/23	vs. Pit.	9	49	1:43	FG	4 S.Janikowski 42 field goal	C.Palmer
09/30	at Den.	9	60	3:45	FG	1 S.Janikowski 38 field goal	C.Palmer
09/30	at Den.	9	58	2:52	FG	2 S.Janikowski 24 field goal	C.Palmer
10/14	at Atl.	8	65 76	4:24	FG	1 S.Janikowski 52 field goal	C.Palmer
10/14 10/14	at Atl. at Atl.	10	76 28	5:40 0:54	FG	2 S.Janikowski 22 field goal	C.Palmer
	at Atl. at Atl.	2 8	20 80	2:00	TD TD	2 C.Palmer 25 pass to D.Moore	C.Palmer
10/14 10/21		7	69	2:00	FG	4 D.McFadden 2 run	C.Palmer
10/21	vs. Jac. vs. Jac.	11	39	2:44	FG	1 S.Janikowski 21 field goal 2 S.Janikowski 33 field goal	C.Palmer C.Palmer
10/21	vs. Jac. vs. Jac.	9	85	4:41	TD	3 C.Palmer 8 pass to D.Moore	C.Palmer
10/21	vs. Jac.	12	79	5:48	FG	4 S.Janikowski 31 field goal	C.Palmer
10/21	vs. Jac.	10	58	2:57	TD	4 C.Palmer 1 run	C.Palmer
10/21	vs. Jac.	2	-1	0:37	FG	OT S.Janikowski 40 field goal	C.Palmer
10/28	at KC	8	76	3:43	FG	1 S.Janikowski 36 field goal	C.Palmer
10/28	at KC	8	28	2:43	FG	2 S.Janikowski 35 field goal	C.Palmer
10/28	at KC	3	11	0:50	TD	2 C.Palmer 9 pass to D.Moore	C.Palmer
10/28	at KC	4	7	0:54	FG	3 S.Janikowski 29 field goal	C.Palmer
10/28	at KC	6	80	3:00	TD	3 C.Palmer 32 pass to D.Heyward-Bey	C.Palmer
10/28	at KC	9	62	4:47	FG	4 S.Janikowski 32 field goal	C.Palmer
11/04	vs. TB	10	33	4:08	FG	1 S.Janikowski 29 field goal	C.Palmer
11/04	vs. TB	4	71	0:21	TD	2 C.Palmer 25 pass to R.Streater	C.Palmer
11/04	vs. TB	9	80	3:04	TD	4 C.Palmer 4 pass to B.Myers	C.Palmer
11/04	vs. TB	7	80	4:03	TD	4 C.Palmer 1 pass to B.Myers	C.Palmer
11/04	vs. TB	11	65	3:52	TD	4 C.Palmer 13 pass to M.Reece	C.Palmer
11/11	at Bal.	6	16	2:25	FG	2 S.Janikowski 32 field goal	C.Palmer
11/11	at Bal.	7	80	1:39	TD	2 C.Palmer 55 pass to D.Heyward-Bey	C.Palmer
11/11	at Bal.	7	80	3:11	TD	3 C.Palmer 30 pass to D.Moore	C.Palmer
11/11	at Bal.	10	61	4:46	FG	4 S.Janikowski 47 field goal	C.Palmer
11/18	vs. NO	4	81	2:17	TD	2 C.Palmer 1 pass to B.Myers	C.Palmer
11/18	vs. NO	10	45	4:21	FG	3 S.Janikowski 40 field goal	C.Palmer
11/18	vs. NO	7	93	2:03	TD	4 C.Palmer 3 pass to J.Criner	C.Palmer
11/25	at Cin.	6	13	3:32	FG	3 S.Janikowski 55 field goal	C.Palmer
11/25	at Cin.	5	52	3:08	TD	3 C.Palmer 20 pass to D.Moore	C.Palmer
12/02	vs. Cle.	8	37	2:44	FG	2 S.Janikowski 51 field goal	C.Palmer
12/02 12/02	vs. Cle. vs. Cle.	4 15	80 84	1:41 3:26	TD TD	3 C.Palmer 64 pass to R.Streater	C.Palmer
12/02	vs. Cie. vs. Den.	13	80	6:33	TD	4 C.Palmer 17 pass to B.Myers 2 C.Palmer 6 pass to D.McFadden	C.Palmer C.Palmer
12/06	vs. Den. vs. Den.	4	86	1:50	TD	4 C.Palmer 56 pass to D.Heyward-Bey	C.Palmer
12/00	vs. KC	11	58	5:52	FG	1 S.Janikowski 20 field goal	C.Palmer
12/16	vs. KC	4	7	1:46	FG	2 S.Janikowski 50 field goal	C.Palmer
12/16	vs. KC	7	52	0:56	FG	2 S.Janikowski 57 field goal	C.Palmer
12/16	vs. KC	13	81	7:25	FG	3 S.Janikowski 30 field goal	C.Palmer
12/16	vs. KC	9	69	4:04	FG	4 S.Janikowski 41 field goal	C.Palmer
12/10	at Car.	11	73	6:07	FG	2 S.Janikowski 21 field goal	M.Leinart
12/23	at Car.	7	5	1:42	FG	4 S.Janikowski 31 field goal	M.Leinart
12/30	at SD	12	80	7:00	TD	2 T.Pryor 9 pass to D.Heyward-Bey	T.Pryor
12/30	at SD	8	76	5:19	TD	4 T.Pryor 3 run	T.Pryor
12/30	at SD	3	11	0:53	TD	4 T.Pryor 5 pass to D.Moore	T.Pryor
							-

#### **DRIVE ENGINEERING**

	Drives D	rives end	ed by								Pts	Pts/ E	ing*
<u>QB</u>	<b>Started</b>	<u>TD</u>	FG	MFG	Pnt Pnt	Dwn	<u>Trn</u>	<u>Saf</u>	Cik	<u>Rpl</u>	Prod	Drive E	fficiency
C.Palmer	166	25	29	3	71	8	21	0	7	1	263	1.6	.301
M.Leinart	10	0	2	0	5	2	1	0	1	0	6	0.6	.100
T.Pryor	12	3	0	0	7	0	1	0	1	0	21	0.0	.000
Raiders	188	28	31	3	83	10	23	0	9	1	290	1.5	.282
Opponents	187	46	31	6	68	6	17	0	11	0	419	2.2	.385

\*--percentage QB has put his team in position to score (allowing for missed field goals, subtracting drives ended by clock)

#### YARDS-GAINED ANALYSIS

	1st down		:	2nd down		3	rd dowr	1	4	th dow	n		Season			By half .	
	Att	Yds	Avg	Att	Yds	Avg	Att	Yds	Avg	Att	Yds	Avg	Att	Yds	Avg	1	2/OT
Raiders	450	2288	5.1	346	1983	5.7	220	1205	5.5	16	28	1.8	1032	5504	5.3	2610	2894
Орр	433	2434	5.6	336	1741	5.2	212	1427	6.7	14	70	5.0	995	5672	5.7	3036	2636

#### SCORING-DRIVE LENGTH

0000				0111				
		Raiders	Opp	onent				
Length		TD FG	5 TD	FG				
(minus)		0 1	1 0	1				
0-9		0 3						
10-19		2 3						
20-29			1 4					
				-				
30-39		1 4						
40-49			2 3					
50-59		2 4	1 2	3				
60-69		1 6	6 6	3				
70-79		2 5	5 5	2				
80-89		16 2						
90-99		2 0						
Totals		28 31						
101015		20 31	1 40	31				
<b>D</b>								
Posses	sion	s at a glan		*0 1		~	,	
		Tota		*3 play		Snap		
		No Snaps			<u>TD</u>		Gm	
Raiders		188 1032	2 64.5	51	28	36.9	16	
Орр		187 995	5 62.2	47	46	21.6	16	
	f turn	over; no firs	st downs	or score	s			
		,						
Game-o	neac	ing drives						
		<b>J</b>	1	Raiders		0	ppon	ent
Game			Pts		Yds	Pts	FD	Yds
09/10		SD	0		56	0	0	-1
09/16	-				28			
	at	Mia	0			7	6	80
09/23		Pit	0		0	7	2	36
09/30	at	Den	3		60	7	4	80
10/14	at	Atl	0	0	-14	0	2	37
10/21		Jac	0	0	-6	0	0	0
10/28	at	KC	0	0	0	0	0	5
11/04		TB	0	0	7	0	1	7
11/11	at	Bal	Ő		32	7	1	22
11/18	u	NO	0		24	7	6	80
	- 4							
11/25	at	Cin	0		3	7	2	58
12/02		Cle	0		44	0	3	53
12/06		Den	0	0	4	7	4	68
12/16		KC	0	0	0	0	0	-4
12/23	at	Car	0	1	27	0	2	22
12/30	at	SD	Ő		8	Ő	0	-3
Totals	u	00	3		273	49	33	540
lotalo				10	2.0	10		040
Second	l hali	f-opening d	lrives					
				Raiders		0	ppon	ent
Game			Pts		Yds	Pts	FD	Yds
09/10		SD	0		32	0	0	9
09/16	at	Mia	0		4	0	0	7
	aı							
09/23		Pit	7		48	7	4	80
09/30	at	Den	0		9	7	4	79
10/14	at	Atl	0	0	4	0	0	5
10/21		Jac	0	0	1	3	1	17
10/28	at	KC	3	0	7	0	0	-2
11/04		TB	0		8	7	2	80
11/11	at	Bal	7		80	3	2	70
11/18	αι		3		45	7	1	27
	<b>.</b>	NO						
11/25	at	Cin	3	1	13	0	0	1
12/02		Cle	3		48	0	4	40
12/06		Den	0		33	3	4	89
12/16		KC	3	4	81	0	0	4
12/23	at	Car	0	0	1	0	2	21
12/30	at	SD	0	3	52	0	0	5
Totals			29	24	466	37	24	532

**GOAL-TO-GO SITUATIONS** 

Total

22

29

Raiders

Орр

Summary .....

<u>TD</u> <u>Pct</u> 12 .545

21 .724

..... GTG plays ...

 $\frac{\mathbf{FG}}{8} \frac{\mathbf{MFG}}{0} \frac{\mathbf{Trn}}{1} \frac{\mathbf{Clk}}{1}$ 

. . . . . . . . .

7 0 0 1 76 21 .276

. . . . . .

<u>Pct</u> .267

<u>No</u> <u>TD</u> 45 12

### MISCELLANEOUS

#### **RED-ZONE EFFICIENCY**

#### **AVERAGE FIELD POSITION**

Times penetrated Opponent 20 Total scores Touchdowns		<u>Oak</u> 42 38 18		<u>Opp</u> 54 45 30	Drives started Cumulative starting YL Average starting field position	<u>Oak</u> 187 4936 <b>26.4</b>	<u>Opp</u> 188 5816 <b>30.9</b>
Field goals/attempts	20	20	16	18	Drives started in plus territory	18	34
Touchdown percentage		.429		.556	Scores	13	22
Scoring percentage		.905		.833	Touchdowns	5	11
Turnovers		2		0	Field goals	8	10
Downs		1		2	Missed field goals	0	1
Missed field goals		0		1	Punts	2	2
Time ran out		0		0	Turnovers	1	1
Ended not trying to score		1		3	Turnover on downs	0	2
Scores from outside 20		21		31	Ran out clock	2	6
Touchdowns		10		16	Drives started inside/at own 20	114	89
Field goals		11		15			

#### WEEKI VINACTIVES

WE	EKL	Y IN/	ACTIVES	TIME SPENT IN LEAD							
09/10		SD	J.Barksdale, T.Bergstrom, J.Crawford, J.Ford, L.Nix, D.Moore, T.Pryor				Raiders	Raiders			
09/16	at	Mia	J.Barksdale, T.Bergstrom, J.Crawford, J.Criner, N.Guess, L.Nix, T.Pryor				in lead	trailing			
09/23		Pit	J.Barksdale, K.Barnes, C.Bilukidi, J.Criner, L.Nix, T.Pryor, S.Spencer	09/10		SD	3:56	33:10			
09/30	at	Den	K.Barnes, A.Carter, R.Gordon, D.Heyward-Bey, L.Nix, T.Pryor, S.Spencer	09/16	at	Mia	7:49	32:05			
10/14	at	Atl	K.Barnes, C.Bilukidi, J.Crawford, R.Gordon, L.Nix, T.Pryor, S.Spencer	09/23		Pit	0:00	41:25			
10/2		Jac	K.Barnes, J.Crawford, R.Gordon, T.Jones, L.Nix, T.Pryor, S.Spencer	09/30	at	Den	0:00	55:32			
10/28	at	KC	K.Barnes, J.Crawford, T.Goethel, T.Jones, L.Nix, T.Pryor, S.Spencer	10/14	at	Atl	19:52	10:02			
11/04		ΤB	K.Barnes, C.Bilukidi, K.Clayton, J.Crawford, L.Nix, T.Pryor, S.Spencer	10/21		Jac	2:49	44:50			
11/1	at	Bal	K.Barnes, J.Crawford, M.Goodson, D.McFadden, L.Nix, T.Pryor, R.Seymour	10/28	at	KC	51:28	0:00			
11/18		NO	T.Branch, M.Goodson, D.McFadden, L.Nix, T.Pryor, R.Seymour, W.Smith	11/04		TB	7:02	38:43			
11/2	at	Cin	J.Crawford, M.Goodson, D.McFadden, L.Nix, T.Pryor, R.Seymour, W.Smith	11/11	at	Bal	0:00	51:49			
12/02		Cle	J.Crawford, M.Goodson, D.McFadden, L.Nix, R.Seymour, W.Smith	11/18		NO	0:00	52:53			
12/06		Den	J.Crawford, D.Hagan, L.Nix, J.Olawale, R.Seymour, W.Smith, J.Stewart	11/25	at	Cin	0:00	54:12			
12/10		KC	J.Crawford, D.Hagan, R.McClain, L.Nix, R.Seymour, W.Smith, J.Stewart	12/02		Cle	0:00	42:59			
12/23	at	Car	J.Criner, R.McClain, L.Nix, R.Seymour, W.Smith, J.Stewart, D.Tollefson	12/06		Den	0:00	55:30			
12/30	at	SD	B.Bair, T.Branch, M.Brisiel, J.Criner, R.McClain, C.Palmer, J.Stewart	12/16		KC	46:44	0:00			
Tota	<b>s</b> B.E	Bair (1	), J.Barksdale (3), K.Barnes (7), T.Bergstrom (2), C.Bilukidi (3), T.Branch (2), M.Brisiel (1), A.Carter (1), J.Crawford (11), J.Criner (4), J.	12/23	at	Car	0:00	48:12			
	Т.(	Goethe	d (1), M.Goodson (4), R.Gordon (3), N.Guess (1), D.Hagan (2), D.Heyward-Bey (1), T.Jones (2), R.McClain (3), D.McFadden (4), L.Niv	( 12/30	at	SD	0:00	59:48			
	D.I	Moore	(1), J.Olawale (1), C.Palmer (1), T.Pryor (11), R.Seymour (7), W.Smith (6), S.Spencer (6), J.Stewart (4), D.Tollefson (1).	Totals			139:40	621:10			
				Average	/gam	e	8:43	38:49			

#### **NON-OFFENSIVE SCORES**

Raiders (0):

Opponent (4): A.Samuel 79 interception return 10/14 at Atl.; J.Jones 105 kickoff return 11/11 at Bal.; M.Jenkins 55 interception return 11/18 vs. NO; M.Spurlock 99 kickoff return 12/30 at SD.

#### **REPLAY CHALLENGES**

#### DENNIS ALLEN (4/4)

	Date	Op	<u>p</u>	Initial ruling	Final ruling							
	09/23		Pit.	H.Miller 22 reception	Reversed, incomplete							
	09/30	at	Den.	E.Decker 9 reception	Reversed, incomplete							
	10/14	at	Atl.	J.Jones 18 reception	Reversed, incomplete							
	11/18		NO	T.Cadet 29 reception	Reversed, incomplete							

#### **OPPONENTS (2/3)**

Date	Opp		Initial ruling	Final ruling
09/16	at	Mia.	R.Streater reception	Reversed, trapped incompletion
09/23		Pit.	B.Roethlisberger incompletion	Upheld
09/30	at	Den.	M.Goodson first-down reception (spot)	Reversed, fourth down

#### REPLAY ASSISTANT

Last two	o minute:	s of half and overtime	e, turnovers and scoring plays
Data	0	In the standard section of	Et a standing of

Date	Op	p	Initial ruling	Final ruling
09/10		SD	Spot, D.McFadden 1 YL	Reversed, 2 YL
09/23		Pit.	D.McFadden 5 TD	Reversed, 4 run, 1YL
10/21		Jac.	C.Palmer sack/fumble lost	Reversed, incomplete
10/21		Jac.	D.Moore 8 TD	Upheld
10/28	at	KC	P.Lee interception	Upheld
11/18		NO	M.Jenkins 55 interception return TD	Upheld
11/18		NO	R.Streater fumble	Reversed, incomplete
11/25	at	Cin.	B.Green-Ellis 49 TD	Reversed, 48 run, 1YL
11/25	at	Cin.	M.Sanu 2 TD	Upheld
12/02		Cle.	P.Adams interception	Upheld
12/16		KC	D.McFadden fumble	Upheld

#### PENALTY STATISTICS

	<u>Оак</u>	Opp
Times penalized after offensive gain	22	20
Gains wiped out, offensive penalties	236	244
Touchdowns cost	2	1
Field goals cost	0	0
First downs lost	14	6
Intentional grounding penalties	0	1
Defensive pass interference, times penalized	4	9
Yards given up	79	158
Defensive 3rd/4th-down flags (kept drive alive)	16	20
Kick/punt-return penalties	10	11
Return yards wiped out	91	209

0.1.1

**•**••••

Touchdowns nullified: OAKLAND (2): D.Hagan 47 reception 11/04 vs. TB, D.McFadden 3 run 12/23 at Car. OPPONENTS (2): A.Brown 72 punt return 09/23 vs. Pit., D.Williams 76 run 12/23 at Car.

#### TWO-POINT CONVERSIONS

Raiders (2-3): C.Palmer pass to R.Streater, 09/10 vs. SD; C.Palmer pass to J.Criner, 11/04 vs TB; C.Palmer failed pass to D.Moore, 12/06 vs. Den. Opponent (0-0):

# **TURNOVER STATISTICS**

TAKEAWAY AI									
<u>.,,,,,</u> ,,,,,,,,,,,,,,,,,,,,,,,,,,,,,,,	Raiders	Opponen				POINTS OFF TURNOVERS			RECORD BREAKDOWN
	Takeaways	Takeaway	5	Gm	Season		<u>Oak</u>	Opp	Raiders when
	<u>Int Fum To</u>	ot Int Fun	<u>1 Tot</u>	Diff	Diff	Points off turnovers	67	91	+4 or more turnover margin 0-0
09/10 SE			1 1	-1	-1	Touchdowns	6	10	+3 turnover margin 1-0
09/16 at Mia	a 0 0	0 1	) 1	-1	-2	Field goals	8	7	+2 turnover margin 0-0
09/23 Pit	0 2	2 1	) 1	+1	-1	Ū			+1 turnover margin 1-3
09/30 at De	n 0 1	1 0	0 0	+1	0		Oak	Oak	even turnover margin 1-2
10/14 at Atl			2 3	0	0		Take	Give	-1 turnover margin 0-4
10/21 Ja			2 3	-2	-2	TURNOVER LOCATION	aways	aways	-2 turnover margin 1-4
10/28 at KC			) 1	+3	+1	Total	19	26	-3 turnover margin 0-0
11/04 TB			3 3	-2	-1	Own territory	9	11	-4 or more turnover margin 0-0
			2 3	-2	-3	EZ/G-10	<b>9</b> 5	1	0
11/11 at Ba 11/18 NC			2 3	-2 -2	-3 -5	11-20	0	1	<b>a</b> ,
									5,
11/25 at Cir			1 2	-2	-7	21-30	0	4	recording 2 takeaways 1-2
12/02 Cle			) 1	+1	-6	31-40	4	2	recording 3 takeaways 0-1
12/06 De			1 2	-1	-7	41-50	0	3	recording 4 takeaways 1-0
12/16 KC			1 1	0	-7	Opponent territory	10	15	recording 5-plus takeaways 0-0
12/23 at Ca			D 1	+1	-6	49-40	1	3	recording 0 giveaways 0-0
12/30 at SD	0 0	0 1	) 1	-1	-7	39-30	3	4	recording 1 giveaway 3-5
Totals	11 8 1	9 16 1	) 26		-6	29-20	2	3	recording 2 giveaways 0-3
						19-10	3	1	recording 3 giveaways 1-3
Takeaway touc	hdown returns					9-G/EZ	1	4	recording 4 giveaways 0-0
Raiders (none) -	-					NOTE: Location indicates spot	where turnov	ver	recording 5-plus giveaways 0-0
( )						occurred, not necessarily lir	ne of scrimma	ade.	Intercepting 0 passes 2-7
Opponent (2)	A.Samuel 79 intercept	ion 10/14 at A	tl.: M.Jei	nkins 5	5 intercept	· · ·			Intercepting 1 pass 1-3
			,						Intercepting 2 passes 1-1
TAKEAWAY SU	ΙΜΜΔΡΥ								Intercepting 3 passes 0-1
09/10 SE									Intercepting 4-plus passes 0-0
09/16 at Mi	( )								Throwing 0 interceptions 1-2
09/23 Pit	( )		lonoon f	mbla		5 1			
			1811501111	Indie	<b>0</b>				
09/30 at De					and the last of th	Throwing 2 interceptions 0-1			
10/14 at Atl			itercepti	on, I.E	ranch inte	rception			Throwing 3 interceptions 0-1
10/21 Ja					<b>.</b> .	<b>.</b> . <b>.</b>			Throwing 4-plus interceptions 0-0
10/28 at KC			intercep	tion, J.	Condo mu	ff punt recovery, T.Kelly fumble r	ecovery		Recovering 0 fumbles 1-9
11/04 TB	,								Recovering 1 fumble 1-3
11/11 at Ba		n							Recovering 2 fumbles 2-0
11/18 NC	) (none)								Recovering 3-plus fumbles 0-0
11/25 at Cir	n (none)								Losing 0 fumbles 2-7
12/02 Cle	<ul> <li>M.Giordano interc</li> </ul>	ception, P.Ada	ms inter	ceptior	1				Losing 1 fumble 2-2
12/06 De	n P.Adams intercep	otion							Losing 2 fumbles 1-2
12/16 KC	J.Hanson intercep	otion							Losing 3-plus fumbles 0-0
12/23 at Ca	r R.Gordon fumble	recovery, M.E	urris inte	erceptio	on				
12/30 at SD									
Totals	( )	recovery (2).	.Wheel	er fuml	ole recover	v. L.Houston fumble recovery. J.	Condo muff	ount reco	very, T.Kelly fumble recovery, R.Gordon fumble recovery,
									interception, M.Giordano interception (2), P.Lee interception,
	P.Adams intercep				0. j, 0 ia.		oop(_), .		
GIVEAWAY SU									
09/10 SC									
09/16 at Mi									
09/23 Pit									
09/30 at De		JUUII							
	. ,	hla C Dalmas	fumble		or interes	ation			
10/14 at Atl									
10/21 Jac				puon,	o.Paimer	luiiiiie			
10/28 at KC									
11/04 TB									
11/11 at Ba			er fumble	, P.Ada	ams muffe	d punt			
11/18 NC									
11/25 at Cir			erception						
12/02 Cle									
12/06 De	n C.Palmer intercep	otion, C.Palme	r fumble						
12/16 KC	D.McFadden fum	ble							

12/16 KC D.McFadden fumble

12/10 RC 12/23 at Car 12/30 at SD M.Leinart interception

T.Pryor interception

Totals

R.Streater fumble, C.Palmer interception (14), C.Palmer fumble (5), D.McFadden fumble (2), P.Adams muffed punt (2), M.Leinart interception, T.Pryor interception.

### PARTICIPATION

NFL WEEK>>>>>>>>>>>>>>>>>>>>>>>>>>>>>>>>>>>	1 <u>SD</u>	2 <u>at Mia</u>	3 <u>PIT</u>	4 <u>at Den</u>	6 <u>at Atl</u>	7 <u>Jac</u>	8 <u>at KC</u>	9 <u>TB</u>	10 <u>at Bal</u>	11 <u>NO</u>	12 <u>at Cin</u>	13 <u>CLE</u>	14 <u>DEN</u>	15 <u>KC</u>	16 <u>at Car</u>	17 <u>at SD</u>	<u>GP</u>	Seas <u>GS</u>	on totals - <u>DNP</u>	- <u>INA</u>
Adams, Phillip	SUB	SUB	SUB	SUB	SUB	SUB	SUB	SUB	SUB	SUB	SUB	SUB	SUB	RCB	RCB	IR	15	2	0	0
Ausberry, David	SUB	SUB	SUB	SUB	SUB	SUB	SUB	SUB	SUB	SUB	SUB	SUB	SUB	SUB	SUB	SUB	16	0	0	0
Bair, Brandon Barkadala, Jacoph	- INA	PS INA	PS	PS	PS	PS	PS	PS	PS	PS Vaived 9/2	PS	PS	PS	PS	PS	INA	0	0	0	1
Barksdale, Joseph Barnes, Khalif	RT	RT	INA INA	INA	INA	INA	INA	INA	INA	RT	RT	RT	RT	RT	RT	RT	9	9	0	3 7
Bartell, Ron	LCB			ed reserve/de			noulder) 9/		RCB	RCB	RCB	RCB	RCB		Waived 12/		 6	6	0	0
Bergstrom, Tony	INA	INA	DNP	DNP	SUB	DNP	DNP	DNP	SUB	SUB	SUB	SUB	SUB	SUB	SUB	RG	9	1	5	3
Bilukidi, Christo	SUB	SUB	INA	SUB	INA	SUB	SUB	INA	SUB	SUB	SUB	SUB	SUB	SUB	SUB	SUB	13	0	0	3
Branch, Tyvon	SS	SS	SS	SS	SS	SS	SS	SS	SS	INA	SS	SS	SS	SS	SS	INA	14	14	0	2
Brisiel, Mike	RG	RG	RG	RG	RG	RG	RG	RG	RG	RG	RG	RG	RG	RG	RG	INA	15	15	0	1
Bryant, Desmond	SUB	SUB	SUB	SUB	SUB	SUB	SUB	SUB	DT	DT	DT	DT	DT	DT	DT	DT	16	8	0	0
Burnett, Kaelin	PS	PS	PS	PS	PS	PS	PS	PS	PS	PS	SUB	SUB	SUB	SUB	SUB	SUB	6	0	0	0
Burris, Miles	WLB	WLB	WLB	SUB	WLB	WLB	WLB	WLB	WLB	WLB	WLB	WLB	WLB	WLB	WLB	WLB	16	15	0	0
Calhoun, Duke									l reserve (kr	,							0	0	0	0
Carlisle, Cooper	LG	LG	LG	LG	LG	LG	LG	LG	LG	LG	LG	LG	LG	LG	LG	LG	16	16	0	0
Carswell, Brandon	PS	-	-	-	-	-	-	-	-	-	-	-	-	-	-	-	0	0	0	0
Carter, Andre		Signed 9/21		INA	SUB	SUB	SUB	SUB	SUB	SUB	SUB	SUB	SUB	SUB	SUB	SUB	12	0	0	1
Chekwa, Chimdi	PS	PS	PS	PS	PS	PS	PS	PS	PS	PS	PS	PS	PS	SUB	SUB	SUB	3	0	0	0
Clayton, Keenan	SUB	SUB	SUB	SUB	SUB	SUB	SUB	INA	SUB	SUB	SUB	SUB	SUB	SUB	SUB	SUB	15	0	0	0
Condo, Jon Crawford, Jack	SUB INA	SUB INA	SUB SUB	SUB SUB	SUB INA	SUB INA	SUB INA	SUB INA	SUB INA	SUB SUB	SUB INA	SUB INA	SUB INA	SUB INA	SUB SUB	SUB DNP	16 4	0	1	11
Criner, Juron	SUB	INA	INA	SUB	SUB	SUB	SUB	SUB	SUB	SUB	SUB	SUB	SUB	SUB	INA	INA	12	0	0	4
Curry, Aaron	PUP	PUP	PUP	PUP	PUP	PUP	PUP	PUP	SUB	SUB	306	306		ed 11/20	INA	INA	2	0	0	4
Ford, Jacoby	INA	1 UF	1 UF	T UF	TUP	1 UF		-	ijured reserv		15		waiv	Jann/20			2	0	0	1
Foster, Jason	-	-	-	-	-		-	PS	PS	PS	PS	PS	PS	PS	PS	PS	0	0	0	0
Francies, Coye		SUB	SUB	SUB	SUB	SUB	SUB	SUB	SUB	SUB	SUB	SUB	SUB	SUB	SUB	SUB	15	Ő	0	0
Gaither, Omar					igned 11/14		550	555		SUB	SUB	MLB	SUB	MLB	MLB	MLB	7	4	0	0
Giordano, Matt	SUB	SUB	FS	FS	FS	FS	FS	FS	FS	FS	FS	SUB	FS	FS	FS	FS	16	13	0	Ő
Goethel, Travis	SUB	SUB	SUB	SUB	SUB	SUB	INA	SUB	SUB			aced on inj			11/14		8	0	0	1
Goodson, Mike	SUB	SUB	SUB	SUB	SUB	SUB	SUB	SUB	INA	INA	INA	INA	SUB	SUB	SUB	SUB	12	0	0	4
Gordon, Richard	SUB	2TE	SUB	INA	INA	INA	SUB	SUB	SUB	SUB	SUB	SUB	SUB	SUB	SUB	SUB	13	1	0	3
Guess, Nick	-	INA							Waiv	ed 9/18							0	0	0	0
Gurley, Tori	-	-	-	PS	-	-	-	-	-	-	-	-	-	-	-	-	0	0	0	0
Hagan, Derek	SUB	SUB	SUB	WR	SUB	SUB	SUB	SUB	SUB	WR	SUB	SUB	INA	INA	SUB	SUB	14	2	0	2
Hanson, Joselio	SUB	SUB	SUB	5DB	SUB	SUB	5DB	5DB	SUB	SUB	SUB	FS	5DB	SUB	SUB	SUB	16	5	0	0
Harris, Jerrell	-	-	-	-	-	-	-	-	-	-	-	PS	PS	PS	PS	PS	0	0	0	0
Heyward-Bey, Darrius	WR	WR	WR	INA	WR	WR	WR	WR	WR	SUB	WR	WR	WR	WR	WR	WR	15	13	0	1
Houston, Lamarr	LE	LE	LE	LE	LE	LE	LE	LE	LE	LE	LE	LE	LE	LE	LE	LE	16	16	0	0
Huff, Michael	FS	FS	LCB	LCB	LCB	LCB	LCB	LCB	LCB	LCB	LCB	LCB	LCB	LCB	LCB	LCB	16	16	0	0
Hurd, Zach			01.15				Placed	on injure	l reserve (he	ead) 8/29							0	0	0	0
Ihenacho, Carl	SUB	SUB	SUB	PS	PS	-	-	-	-	-	-	-	-	-	-	-	3	0	0	0
Janikowski, Sebastian	SUB	SUB	SUB	SUB	SUB	SUB	SUB	SUB	SUB	SUB	SUB	SUB	SUB	SUB	SUB	SUB	16	0	0	0
Jones, Taiwan Kelly, Tommy	SUB NT	SUB NT	SUB NT	SUB NT	SUB NT	INA NT	INA NT	SUB NT	SUB NT	SUB NT	SUB NT	SUB NT	SUB NT	SUB NT	SUB NT	SUB NT	14 16	0 16	0 0	2 0
King, Marquette		NI	NI	N1	NI	NI			d reserve (t		NI	N I	N I	NI	N I	NI	0	0	0	0
Kurn, Mario									d reserve (kr								 0	0	0	0
Lechler, Shane	SUB	SUB	SUB	SUB	SUB	SUB	SUB	SUB	SUB	SUB	SUB	SUB	SUB	SUB	SUB	SUB	16	0	0	0
Lee, Pat	SUB	LCB	RCB	RCB	RCB	RCB	RCB	RCB	005	000	005		11/10	005	005	005	8	7	ů 0	0
Leinart, Matt	DNP	DNP	DNP	DNP	DNP	DNP	DNP	DNP	SUB	DNP	DNP	DNP	DNP	DNP	SUB	DNP	2	0	14	0
McClain, Rolando	MLB	MLB	MLB	MLB	MLB	MLB	SUB	SUB	MLB	MLB	MLB	SUSP	SUSP	INA	INA	INA	11	9	0	3
McFadden, Darren	RB	RB	RB	RB	RB	RB	RB	RB	INA	INA	INA	INA	RB	RB	RB	RB	12	12	0	4
Meatoga, Vaughn	PS	-	PS	-	-	-	-	-	-	-	-	-	-	-	-		0	0	0	0
Miller, Colin	PS	PS	PS	PS	PS	PS	-	-	-	-	-	-	-	-	-	-	0	0	0	0
Mitchell, Mike	SUB	SUB	SUB	SUB	SUB	SUB	SUB	SUB	SUB	SS	SUB	SUB	SUB	SUB	SUB	SS	16	2	0	0
Mondek, Nick	-	-	-	-	PS	-	-	-	-	-	-	-	-	-	-	-	0	0	0	0
Moore, Denarius	INA	WR	WR	WR	WR	WR	WR	WR	WR	WR	WR	WR	WR	WR	WR	WR	15	15	0	1
Myers, Brandon	TE	TE	TE	TE	TE	TE	TE	TE	TE	TE	TE	TE	TE	TE	TE	TE	16	16	0	0
Nelms, Cory	-	-	-	-	-	-	-	-	-	PS	PS	PS	PS	PS	PS	SUB	1	0	0	0
Nix, Lucas	INA	INA	INA	INA	INA	INA	INA	INA	INA	INA	INA	INA	INA	INA	INA	SUB	1	0	0	15
						Signed							INA	SUB	SUB	SUB	3	0	0	1
					PS	PS	PS	-		-	-	-	-	PS	PS	PS	0	0	0	0
Owusu-Ansah, Akwasi	-	-	PS	-				QB	QB	QB	QB	QB	QB	QB	QB	INA	15	15	0	1
Owusu-Ansah, Akwasi Palmer, Carson	QB	QB	QB	QB	QB	QB	QB									SUB			0	0
Owusu-Ansah, Akwasi Palmer, Carson Parsons, Alex	QB C	QB SUB	QB SUB	QB SUB	QB SUB	SUB	SUB	SUB	SUB	SUB	SUB	SUB	SUB	SUB	SUB		16	1		
Owusu-Ansah, Akwasi Palmer, Carson Parsons, Alex Pryor, Terrelle	QB C INA	<b>QB</b> SUB INA	QB SUB INA	<b>QB</b> SUB INA	QB SUB INA	SUB INA	SUB INA	SUB INA	INA	SUB INA	INA	DNP	DNP	SUB	SUB	QB	3	1	2	0
Owusu-Ansah, Akwasi Palmer, Carson Parsons, Alex Pryor, Terrelle Reece, Marcel	QB C INA FB	QB SUB INA SUB	QB SUB INA FB	QB SUB INA FB	QB SUB INA FB	SUB INA SUB	SUB INA FB	SUB INA FB	INA RB	SUB INA RB	INA RB	DNP RB	DNP FB	SUB FB	SUB FB	QB FB	3 16	1	0	0
Owusu-Ansah, Akwasi Palmer, Carson Parsons, Alex Pryor, Terrelle Reece, Marcel Ross, Brandian	QB C INA FB Sigr	QB SUB INA SUB ned 9/19	QB SUB INA FB SUB	QB SUB INA FB SUB	QB SUB INA FB SUB	SUB INA SUB SUB	SUB INA FB SUB	SUB INA FB SUB	INA RB SUB	SUB INA RB SUB	INA RB SUB	DNP RB SUB	DNP FB SUB	SUB	SUB FB SUB	QB FB RCB	3 16 14	1 14 1	0 0	0 0
Owusu-Ansah, Akwasi Palmer, Carson Parsons, Alex Pryor, Terrelle Reece, Marcel Ross, Brandian Schmitt, Owen	QB C INA FB SUB	QB SUB INA SUB red 9/19 SUB	QB SUB INA FB SUB SUB	QB SUB INA FB SUB SUB	QB SUB INA FB SUB SUB	SUB INA SUB SUB SUB	SUB INA FB SUB SUB	SUB INA FB SUB SUB	INA RB SUB FB	SUB INA RB SUB FB	INA RB SUB FB	DNP RB SUB FB	DNP FB SUB SUB	SUB FB SUB	SUB FB SUB Waived 12/	QB FB RCB	3 16 14 13	1 14 1 4	0 0 0	0 0 0
Owusu-Ansah, Akwasi Palmer, Carson Parsons, Alex Pryor, Terrelle Reece, Marcel Ross, Brandian Schmitt, Owen Session, Travionte	QB C INA FB Sigr SUB PS	QB SUB INA SUB ed 9/19 SUB PS	QB SUB INA FB SUB SUB SUB PS	QB SUB INA FB SUB SUB PS	QB SUB INA FB SUB SUB PS	SUB INA SUB SUB SUB PS	SUB INA FB SUB SUB PS	SUB INA FB SUB SUB PS	INA RB SUB FB PS	SUB INA RB SUB FB PS	INA RB SUB FB PS	DNP RB SUB FB PS	DNP FB SUB SUB PS	SUB FB SUB PS	SUB FB SUB Waived 12/ PS	QB FB RCB 0 PS	 3 16 14 13 0	1 14 1 4 0	0 0 0 0	0 0 0 0
Owusu-Ansah, Akwasi Palmer, Carson Parsons, Alex Pryor, Terrelle Reece, Marcel Ross, Brandian Schmitt, Owen Session, Travionte Seymour, Richard	QB C INA FB Sign SUB PS DT	QB SUB INA SUB red 9/19 SUB PS DT	QB SUB INA FB SUB SUB SUB PS DT	QB SUB INA FB SUB SUB PS DT	QB SUB INA FB SUB SUB PS DT	SUB INA SUB SUB SUB PS DT	SUB INA FB SUB SUB PS DT	SUB INA FB SUB SUB PS DT	INA RB SUB FB PS INA	SUB INA RB SUB FB PS INA	INA RB SUB FB PS INA	DNP RB SUB FB PS INA	DNP FB SUB SUB PS INA	SUB FB SUB PS INA	SUB FB SUB Waived 12/* PS INA	QB FB RCB 0 PS IR	 3 16 14 13 0 8	1 14 1 4 0 8	0 0 0 0 0	0 0 0 0 7
Owusu-Ansah, Akwasi Palmer, Carson Parsons, Alex Pryor, Terrelle Reece, Marcel Ross, Brandian Schmitt, Owen Session, Travionte Seymour, Richard Shaughnessy, Matt	QB C INA FB Sigr SUB PS	QB SUB INA SUB ed 9/19 SUB PS	QB SUB INA FB SUB SUB SUB PS	QB SUB INA FB SUB SUB PS DT RE	QB SUB INA FB SUB SUB PS DT RE	SUB INA SUB SUB SUB PS DT RE	SUB INA FB SUB SUB PS DT RE	SUB INA FB SUB SUB PS DT RE	INA RB SUB FB PS INA RE	SUB INA RB SUB FB PS INA RE	INA RB SUB FB PS INA RE	DNP RB SUB FB PS INA RE	DNP FB SUB SUB PS INA RE	SUB FB SUB PS INA RE	SUB FB SUB Waived 12/ PS INA RE	QB FB RCB 0 PS IR RE	 3 16 14 13 0 8 16	1 14 1 4 0 8 16	0 0 0 0 0	0 0 0 7 0
Owusu-Ansah, Akwasi Palmer, Carson Parsons, Alex Pryor, Terrelle Reece, Marcel Ross, Brandian Schmitt, Owen Session, Travionte Seymour, Richard Shaughnessy, Matt Shuler, Mickey	QB C INA FB SUB PS DT RE	QB SUB INA SUB ed 9/19 SUB PS DT RE	QB SUB INA FB SUB SUB PS DT RE	QB SUB INA FB SUB SUB PS DT	QB SUB INA FB SUB SUB PS DT	SUB INA SUB SUB SUB PS DT	SUB INA FB SUB SUB PS DT RE PS	SUB INA FB SUB SUB PS DT RE PS	INA RB SUB FB PS INA RE PS	SUB INA RB SUB FB PS INA RE PS	INA RB SUB FB PS INA RE PS	DNP RB SUB FB PS INA RE PS	DNP FB SUB SUB PS INA RE PS	SUB FB SUB PS INA RE PS	SUB FB SUB Waived 12/* PS INA RE PS	QB FB RCB 0 PS IR RE PS	3 16 14 13 0 8 16 0	1 14 1 4 0 8	0 0 0 0 0 0	0 0 0 7 0
Owusu-Ansah, Akwasi Palmer, Carson Parsons, Alex Pryor, Terrelle Reece, Marcel Ross, Brandian Schmitt, Owen Session, Travionte Seymour, Richard Shaughnessy, Matt Shuler, Mickey Slowey, Jason	QB C INA FB SUB PS DT RE	QB SUB INA SUB ted 9/19 SUB PS DT RE - -	QB SUB INA FB SUB SUB PS DT RE -	QB SUB INA FB SUB SUB PS DT RE	QB SUB INA FB SUB SUB PS DT RE - -	SUB INA SUB SUB PS DT RE PS -	SUB INA FB SUB SUB PS DT RE PS PS	SUB INA FB SUB SUB PS DT RE PS PS PS	INA RB SUB FB PS INA RE PS PS PS	SUB INA RB SUB FB PS INA RE PS PS PS	INA RB SUB FB PS INA RE PS PS	DNP RB SUB FB PS INA RE PS PS	DNP FB SUB SUB PS INA RE PS PS PS	SUB FB SUB PS INA RE PS PS	SUB FB SUB Waived 12/* PS INA RE PS PS	QB FB RCB 0 PS IR RE PS PS PS	 3 16 14 13 0 8 16	1 14 1 4 0 8 16 0	0 0 0 0 0	0 0 0 7 0
Owusu-Ansah, Akwasi Palmer, Carson Parsons, Alex Pryor, Terrelle Reece, Marcel Ress, Brandian Schmitt, Owen Session, Travionte Session, Travionte Seymour, Richard Shaughnessy, Matt Shuler, Mickey Slowey, Jason Smith, Willie	QB C INA FB SUB PS DT RE	QB SUB INA SUB SUB PS DT RE - SUB	QB SUB INA FB SUB SUB PS DT RE - RT	QB SUB INA FB SUB SUB PS DT RE	QB SUB INA FB SUB SUB PS DT RE	SUB INA SUB SUB PS DT RE PS	SUB INA FB SUB SUB PS DT RE PS PS RT	SUB INA FB SUB SUB PS DT RE PS PS RT	INA RB SUB FB PS INA RE PS	SUB INA RB SUB FB PS INA RE PS	INA RB SUB FB PS INA RE PS	DNP RB SUB FB PS INA RE PS PS INA	DNP FB SUB SUB PS INA RE PS PS INA	SUB FB SUB PS INA RE PS	SUB FB SUB Waived 12/* PS INA RE PS	QB FB RCB 0 PS IR RE PS	 3 16 14 13 0 8 16 0 0	1 14 1 4 0 8 16 0 0	0 0 0 0 0 0 0	0 0 0 7 0 0 0
Owusu-Ansah, Akwasi Palmer, Carson Parsons, Alex Pryor, Terrelle Reece, Marcel Ross, Brandian Schmitt, Owen Session, Travionte Seymour, Richard Shaughnessy, Matt Shuler, Mickey Slowey, Jason Smith, Willie So'oto, Vic	QB C INA FB SUB PS DT RE - SUB	QB SUB INA SUB ed 9/19 SUB PS DT RE SUB Signed 9/25	QB SUB INA FB SUB SUB PS DT RE - RT	QB SUB INA FB SUB SUB PS DT RE - RT DNP	QB SUB INA FB SUB SUB PS DT RE - RT SUB	SUB INA SUB SUB PS DT RE PS - RT SUB	SUB INA FB SUB SUB PS DT RE PS PS RT SUB	SUB INA FB SUB SUB PS DT RE PS PS RT SUB	INA RB SUB FB PS INA RE PS PS PS	SUB INA RB SUB FB PS INA RE PS PS PS	INA RB SUB FB PS INA RE PS PS INA	DNP RB SUB FB PS INA RE PS PS INA Waive	DNP FB SUB SUB PS INA RE PS PS INA 111/6	SUB FB SUB PS INA RE PS PS INA	SUB FB SUB Waived 12/* PS INA RE PS PS	QB FB RCB 0 PS IR RE PS PS PS	 3 16 14 13 0 8 16 0 0 9	1 14 1 4 0 8 16 0 0 7	0 0 0 0 0 0 0 1	0 0 0 7 0 0 0 0 6
Owusu-Ansah, Akwasi Palmer, Carson Parsons, Alex Pryor, Terrelle Resce, Marcel Ross, Brandian Schmitt, Owen Session, Travionte Seymour, Richard Shaughnessy, Matt Shuler, Mickey Slowey, Jason Smith, Willie So'dot, Vic Spencer, Shawntae	QB C INA FB SUB PS DT RE	QB SUB INA SUB SUB PS DT RE - SUB	QB SUB INA FB SUB SUB PS DT RE - RT	QB SUB INA FB SUB SUB PS DT RE - - RT	QB SUB INA FB SUB SUB PS DT RE - RT	SUB INA SUB SUB SUB PS DT RE PS - RT	SUB INA FB SUB SUB PS DT RE PS PS RT	SUB INA FB SUB SUB PS DT RE PS PS RT	INA RB SUB FB PS INA RE PS PS PS	SUB INA RB SUB FB PS INA RE PS PS PS	INA RB SUB FB PS INA RE PS PS INA	DNP RB SUB FB PS INA RE PS PS INA	DNP FB SUB SUB PS INA RE PS PS INA 111/6	SUB FB SUB PS INA RE PS PS INA	SUB FB SUB Waived 12/* PS INA RE PS PS	QB FB RCB 0 PS IR RE PS PS PS	 3 16 14 13 0 8 16 0 0 9 9 4	1 14 1 4 0 8 16 0 0 7 0	0 0 0 0 0 0 0 1 1	0 0 0 7 0 0 0 6 0
Owusu-Ansah, Akwasi Palmer, Carson Parsons, Alex Pryor, Terrelle Rece, Marcel Ross, Brandian Schmitt, Owen Session, Travionte Seymour, Richard Shaughnessy, Matt Shuler, Mickey Slowey, Jason Smith, Willie So'oto, Vic So'oto, Vic	QB C INA FB SUB PS DT RE - - SUB RCB	QB SUB INA SUB ed 9/19 SUB PS DT RE SUB SUB Signed 9/28 RCB	QB SUB INA FB SUB SUB PS DT RE RT	QB SUB INA FB SUB SUB PS DT RE C RT DNP INA	QB SUB INA FB SUB SUB PS DT RE - RT SUB INA	SUB INA SUB SUB PS DT RE PS - RT SUB INA	SUB INA FB SUB SUB PS DT RE PS PS RT SUB INA	SUB INA FB SUB SUB PS DT RE PS PS RT SUB INA	INA RB SUB FB PS INA RE PS PS RT	SUB INA RB SUB FB PS INA RE PS PS INA	INA RB SUB FB PS INA RE PS INA Placed o	DNP RB SUB FB PS INA RE PS PS INA Waive on injured	DNP FB SUB SUB PS INA RE PS PS INA 11/6 eserve (fo	SUB FB SUB PS INA RE PS PS INA	SUB FB SUB Waived 12/ PS INA RE PS PS INA	QB FB RCB PS IR RE PS PS DNP	 3 16 14 13 0 8 16 0 0 9 4 2	1 14 1 4 0 8 16 0 0 7 0 2	0 0 0 0 0 0 1 1 1 0	0 0 7 0 0 0 6 0 6
Owusu-Ansah, Akwasi Palmer, Carson Parsons, Alex Pryor, Terrelle Reece, Marcel Ress, Brandian Schmitt, Owen Session, Travionte Seymour, Richard Shaughnessy, Matt Shuler, Mickey Shuler, Mickey Slowey, Jason Smith, Willie So'oto, Vic Spencer, Shawntae Stewart, Jeremy Streater, Rod	QB C INA FB SUB PS DT RE - - - SUB RCB PS	QB SUB INA SUB ed 9/19 PS DT RE - - SUB Signed 9/22 RCB PS	QB SUB INA FB SUB SUB PS DT RE - RT TNA PS	QB SUB INA FB SUB SUB PS DT RE - C RT DNP INA PS	QB SUB INA FB SUB PS DT RE - - RT SUB INA PS	SUB INA SUB SUB PS DT RE PS - RT SUB INA PS	SUB INA FB SUB SUB PS DT RE PS PS RT SUB INA PS	SUB INA FB SUB SUB PS DT RE PS PS RT SUB INA PS	INA RB SUB FB PS INA RE PS PS RT SUB	SUB INA RB SUB FB PS INA RE PS PS INA SUB	INA RB SUB FB PS INA RE PS INA Placed of SUB	DNP RB SUB FB PS INA RE PS INA Waiveon injured f	DNP FB SUB SUB PS INA RE PS PS INA 111/6 eserve (fo INA	SUB FB SUB PS INA PS PS INA Ot) 11/10 INA	SUB FB SUB Waived 12/7 PS INA PS PS INA INA	QB FB RCB PS IR PS PS DNP INA	 3 16 14 13 0 8 16 0 0 9 4 2 4	1 14 1 4 0 8 16 0 0 7 0 2 0	0 0 0 0 0 0 1 1 1 0 0	0 0 7 0 0 0 6 6 4
Owusu-Ansah, Akwasi Palmer, Carson Parsons, Alex Pryor, Terrelle Reece, Marcel Ross, Brandian Schmitt, Owen Session, Travionte Seymour, Richard Shaughnessy, Matt Shuler, Mickey Slowey, Jason Smith, Willie So'oto, Vic Spencer, Shawntae Stewart, Jeremy Streater, Rod Stupar, Nathan	QB C INA FB SIG SUB PS DT RE SUB RCB PS WR	QB SUB INA SUB ed 9/19 PS DT RE - - SUB Signed 9/22 RCB PS	QB SUB INA FB SUB SUB PS DT RE - RT TNA PS	QB SUB INA FB SUB SUB PS DT RE - C RT DNP INA PS	QB SUB INA FB SUB PS DT RE - - RT SUB INA PS	SUB INA SUB SUB PS DT RE PS - RT SUB INA PS	SUB INA FB SUB SUB PS DT RE PS PS RT SUB INA PS	SUB INA FB SUB SUB PS DT RE PS PS RT SUB INA PS	INA RB SUB FB PS INA RE PS PS RT SUB	SUB INA RB SUB FB PS INA RE PS PS INA SUB	INA RB SUB FB PS INA RE PS INA Placed of SUB	DNP RB SUB FB PS INA RE PS INA Waiveon injured f	DNP FB SUB SUB PS INA RE PS PS INA 111/6 eserve (fo INA	SUB FB SUB PS INA PS PS INA Ot) 11/10 INA	SUB FB SUB Waived 12/7 PS INA PS PS INA INA	QB FB RCB PS IR PS PS DNP INA	 3 16 14 13 0 8 16 0 9 4 2 4 16	1 14 1 4 0 8 16 0 0 7 0 2 0 2	0 0 0 0 0 0 0 1 1 1 0 0 0	0 0 7 0 0 0 6 0 6 4 0
Olawale, Jamize Owusu-Ansah, Akwasi Palmer, Carson Parsons, Alex Pryor, Terrelle Reece, Marcel Ross, Brandian Schmitt, Owen Session, Travionte Seymour, Richard Shaughnessy, Matt Shuler, Mickey Slowey, Jason Smith, Willie So'oto, Vic Spencer, Shawntae Stewart, Jeremy Streater, Rod Stupar, Nathan Tollefson, David Veldheer, Jared	QB C INA FB SUB PS DT RE - SUB RCB PS WR PS	QB SUB INA Ed 9/19 SUB PS DT RE SUB SUB SUB SUB SUB SUB -	QB SUB INA FB SUB SUB PS DT RE - - RT INA PS SUB -	QB SUB INA FB SUB SUB PS DT RT CNP INA PS SUB SUB	QB SUB INA FB SUB SUB PS DT RE - RT SUB INA PS SUB -	SUB INA SUB SUB PS DT RE PS - RT SUB INA PS 3WR	SUB INA FB SUB SUB PS DT RE PS RT SUB INA PS SUB -	SUB INA FB SUB SUB PS DT RE PS PS RT SUB INA PS SUB	INA RB SUB FB PS INA RE PS PS RT SUB SUB SUB -	SUB INA RB SUB FB INA RE PS INA PS INA SUB SUB SUB	INA RB SUB FB PS INA PS PS INA Placed of SUB SUB SUB	DNP RB SUB FB PS INA RE PS INA Waitve on injured n SUB SUB	DNP FB SUB SUB PS INA RE PS PS INA 11/6 eserve (fo INA SUB -	SUB FB SUB PS INA RE PS INA Ot) 11/10 INA SUB -	SUB FB SUB Waived 12/ PS INA RE PS PS INA SUB -	QB FB RCB 0 PS IR RE PS DNP INA SUB -	3 16 14 13 0 8 16 0 9 4 2 4 16 0	1 14 1 4 0 8 16 0 0 7 0 2 0 2 0 2 0	0 0 0 0 0 0 0 1 1 0 0 0 0 0 0 0	0 0 7 0 0 6 0 6 4 0 0
Owusu-Ansah, Akwasi Palmer, Carson Parsons, Alex Pryor, Terrelle Reece, Marcel Ross, Brandian Schmitt, Owen Session, Travionte Seymour, Richard Shaughnessy, Matt Shuler, Mickey Slowey, Jason Smith, Willie So'do, Vic Spencer, Shawntae Stewart, Jeremy Streater, Rod Stupar, Nathan Tollefson, David	QB C INA FB SIG SUB PS DT RE - - - - - - - - - - - - - - - - - -	QB SUB INA SUB PS DT RE SUB Signed 9/25 RCB PS SUB SUB	QB SUB INA FB SUB SUB PS DT RE	QB SUB INA FB SUB SUB PS DT RE - - RT DNP INA PS SUB	QB SUB INA FB SUB SUB PS DT RE - RT SUB INA PS SUB - SUB	SUB INA SUB SUB PS DT RE PS - RT SUB INA PS 3WR - SUB	SUB INA FB SUB SUB PS DT RE PS PS RT SUB INA PS SUB	SUB INA FB SUB SUB PS DT RE PS PS RT SUB INA PS SUB	INA RB SUB FB PS INA RE PS PS RT SUB SUB SUB	SUB INA RB SUB FB PS INA RE PS PS INA SUB SUB SUB	INA RB SUB FB PS INA RE PS INA Placed C SUB SUB	DNP RB SUB FB PS INA RE PS PS INA Waived on injured f SUB SUB SUB	DNP FB SUB SUB PS INA RE PS PS INA 11/6 sserve (fo SUB	SUB FB SUB PS INA PS PS INA TO TO TO SUB	SUB FB SUB Watved 12/ PS INA RE PS INA INA SUB - INA	QB FB RCB 0 PS PS PS PS PS DNP NNP INA SUB	 3 16 14 13 0 8 16 0 9 4 2 4 16 0 15	1 14 1 4 0 8 16 0 0 7 0 2 0 2 0 2 0 0	0 0 0 0 0 0 0 1 1 1 0 0 0 0 0 0	0 0 7 0 0 0 6 0 6 4 0 0 1



**Ryan BAKER** DEFENSIVE LINEMAN | PURDUE HT. 6-2 WT. 302

Born: 11/25/84 Acquired: FA-'13 Fifth NFL season First Raiders season High School: Bishop Chatard (Indianapolis, Ind.)

Signed by Miami Dolphins as non-drafted free agent, May 1, 2009...Released by Dolphins, Sept. 5, 2009 and signed to practice squad, Sept. 6, 2009...Promoted by Dolphins to active roster, Nov. 28, 2009...Waived by Dolphins, Sept. 4, 2010...Signed by Dolphins to practice squad, Sept. 6, 2010...Promoted by Dolphins to active roster, Sept. 18, 2010...Waived by Dolphins as free agent, Nov. 30, 2011...Re-signed by Dolphins as unrestricted free agent, March 16, 2012...Waived by Dolphins, Aug. 31, 2012...Signed by Dolphins as free agent, Sept. 12, 2012...Waived by Dolphins, Sept. 18, 2012...Signed by Oakland Raiders as free agent, Aug. 5, 2013.

**CAREER**: Played four seasons with the Miami Dolphins after entering league as an undrafted free agent in 2009...Has seen action in 17 career games, totaling seven tackles (five solo), a half-sack and one pass defensed...Played in a career-high nine games in 2010.

**2012**: Saw action in one game with the Dolphins after signing on Sept. 12...Lone appearance of the season came vs. Oakland...Waived on Sept. 18.

2011: Played in two games, totaling one tackle...(9/18) vs. Hou.: Credited with one solo stop.

**2010**: Played in a career-high nine games in a reserve role...Inactive for six games...Began season on practice squad before being signed to active roster on Sept. 18...Finished season with four tackles (three solo)...(10/31) at Cin.: Posted first-career pass defensed.

**2009**: Saw action in five games...Inactive in one contest...Promoted from the Dolphin's practice squad on Nov. 28...(11/29) at Buf.: Made NFL debut...Credited with two tackles (one) and a half-sack...Shared a sack with Jason Taylor, getting to QB Ryan Fitzpatrick for a 9-yard loss.

**COLLEGE:** Four-year letterman at Purdue...Tallied 88 career tackles (55 solo), including 24 for losses and eight sacks, with two fumble recoveries and two interceptions...Team captain

as a senior...Four-time Academic All-Big Ten...Received team's Leonard Wilson Award for unselfishness and dedication, Kiwanis Citizenship Award and also was voted by his teammates as the football squad's recipient of the Guy "Red" Mackey Award, exemplifying the overall success of the university's intercollegiate athletics programs, as a senior...Two-time recipient of team's Pit Bull Award - Defense for spring season (2007-08)...As a senior, started all 13 games...Finished season with 22 tackles (12 solo), including four for loss, with one pass breakup...Appeared in all 14 games with 11 starts during junior campaign...Recorded 25 tackles (15 solo) with one interception, one fumble recovery and one pass breakup along with six sacks...Registered career-high two sacks at Northwestern and vs. Wisconsin...As a redshirt freshman, appeared in all 11 games with two starts...Finished season with 10 tackles (seven solo)...Earned a degree in business management.

**PERSONAL:** Married to Susanah...Attended Bishop Chatard High School in Indianapolis, Ind. ...Named as a high school All-American, Indiana Gatorade Player of the Year, Indiana Defensive Lineman of the Year, Indianapolis Star City Player of the Year and City Male Athlete of the Year by the Indianapolis Star as a senior...Was runner-up for Indiana's Mr. Football... Also lettered in basketball...Participated in the Miami Dolphins Foundation's Golf and Fishing Tournaments, the Touchdown for Life Blood Drive, the Kids and Fins Publix Shopping Spree, the United Way Home Town Huddle and the team's Thanksgiving Meal Giveaway and the Dolphins Community Blitz in which he and teammates took Boys and Girls Club members shopping at Dick's Sporting Goods...Started Ryan Baker Foundation in 2011 with a focus on health, education, sports and mental well being .



Omar GAITHER

HT. 6-1 WT. 235 Born: 3/18/84 Acquired: FA-'13 Eighth NFL season Second Raiders season High School: Myers Park (Charlotte, N.C.)

Selected by Philadelphia Eagles in fifth round (168th overall) of 2006 NFL Draft, April 30, 2006...Signed first contract, June 16, 2006...Placed on reserve/injured (foot), Oct. 28, 2009... Re-signed by Eagles as restricted free agent, March 31, 2010...Signed by Carolina Panthers as unrestricted free agent July 31, 2011...Signed by Houston Texans as free agent Aug. 9, 2012...Terminated by Texans, Aug. 27, 2012...Signed by Oakland Raiders as free agent, Nov. 14, 2012...Re-signed by Raiders as free agent, July 29, 2013.

**CAREER**: Versatile linebacker re-joined Raiders after finishing 2012 campaign with the Silver and Black...Has played in 84 games with 44 starts over seven combined seasons with Philadelphia, Carolina and Oakland...Was in 2012 training camp with Houston and spent the 2011 season with Carolina...Played in 67 games with 36 starts over five seasons with the Eagles, entering the league as Philadelphia's fifth-round selection (168th overall) in the 2006 NFL Draft out of Tennessee...Career totals totaling six sacks, 18 passes defensed, two interceptions, two forced fumbles and two fumble recoveries..

**2012**: Played in seven games with four starts after joining the Raiders in November...Started four of the campaign's final five contests...Played 144 defensive snaps, and compiled 20 tackles (10 solo), two for loss...Waived in preseason by the Texans, then signed with Oakland Nov. 14 after the Raiders placed LB Travis Goethel (knee) on injured reserve...(11/18) vs. NO: Made his Raiders debut, playing on special teams...(12/2) vs. Cle.: Replaced a suspended Rolando McClain in starting lineup, his first start since Nov. 20, 2011, with Carolina...(12/16) vs. KC: Had three tackles in 150 win...Helped limit Chiefs to 119 total yards, fewest by a Raiders defense since 1975, and helped Oakland match its franchise record by allowing just 10 rushing yards...(12/30) at SD: Recorded a tackle in the backfield for a 4iyard loss...Also forced a Philip Rivers incompletion with pressure in the second quarter.

**2011**: Signed by Carolina as unrestricted free agent on July 31...Played in 10 games with four starts for Panthers...Was inactive for six games...Tallied seven total tackles in consecutive games vs. MIN (10/30) and vs. TEN (11/13)...(10/9) Started at middle linebacker when Panthers began in a nickel defense vs. New Orleans.

**2010**: Played in 14 games with two starts...(9/19) Recorded season-high 11 tackles in 35-32 win at DET...(1/2) Had 10 tackles in loss vs. DAL...Logged 10 special-teams tackles... (1/9) vs. GB: Tallied one special-teams tackle and recovered a muffed punt in NFC Wild Card Game.

**2009**: Played in five games with three starts and was inactive for one game...Earned 38 tackles, 1.5 sacks, five quarterback pressures, one fumble recovery and one pass defensed... (10/18) Recorded season-high 12 tackles in 13-9 loss at OAK; suffered Lisfranc sprain in left foot forcing him to miss his next game at WAS (10/26)...Placed on injured reserve Oct. 28.

**2008**: Played in 16 games with 10 starts...Collected 63 tackles, 2.5 sacks, two quarterback pressures, one fumble recovery and six passes defensed...Recorded one special-teams tackle in each of Philadelphia's three playoff games (1/4) at MIN, (1/11) at NYG and (1/18) at ARI.

**2007**: Started all 16 games at middle linebacker...Led the Eagles with a career-high 170 tackles and 14 quarterback pressures to go along with one forced fumble, one interception and 14 passes defensed, which ranked second on the team...(9/30) Picked off Eli Manning at Philadelphia's 8-yard line, and returned the ball 49 yards in a 16-3 loss at NYG.

**2006**: Played in 16 games with five starts as a rookie...Had 58 tackles, one sack, three quarterback hurries, one interception and one pass defensed...(9/10) Made NFL debut in 24-10 win at HOU...(12/10) Intercepted a pass from Jason Campbell in 21-19 win at WAS...Finished second on the team with 30 special-teams tackles.

**COLLEGE:** Played in 38 games with 11 starts in three years at Tennessee...Totaled 210 stops, 23 tackles for loss, six sacks, five forced fumbles, one fumble recovery, two interceptions and five passes defensed...Named second-team AlI-SEC his senior year ...Posted 18 tackles in 2004 SEC title game, most by a Tennessee player in regulation contest since Shon Walker had 19 vs. Kentucky in 1991 ... Led Vols in special-teams tackles each of first two collegiate seasons...Made most of first career start in 2004, posting team-leading 11 tackles and one interception against Louisiana Tech.

**PERSONAL:** Attended Myers Park High School in Charlotte, N.C. ...Earned All-America honors from PrepStar, Tom Lemming and Borderwars.com ... Named Student-Athlete of the Year by Charlotte Touchdown Club ... At 2001 Shrine Bowl, blocked field goal and two punts, and added interception, nine tackles, three hurries, two sacks and three knockdowns to earn North Carolina Defensive MVP... First Myers Park athlete to earn 12 letters (four each in football, basketball and track and field)... Averaged 13 points and eight rebounds in basketball his senior year, and had long jump of 23-4...Had 4.1 high school GPA...Majored in sport management at Tennessee.

raiders.com

#### **OMAR GAITHER'S NFL STATISTICS**

				T	FACKLE	S			IN	NTERCER	PTIONS			F	UMBLE	S
Year	Team	GP	GS	Tot	Solo	Asst	Sk	Yds	No	Yds	Lg	TD	PD	FF	FR	Yds
2006	Philadelphia	16	5	58	36	22	1	12	1	16	16	0	2	0	0	0
2007	Philadelphia	16	16	170	106	64	0	0	1	49	49	0	15	1	0	0
2008	Philadelphia	16	10	63	40	23	2.5	17	0	0	0	0	6	0	1	6
2009	Philadelphia	5	3	38	23	15	1.5	5	0	0	0	0	1	0	1	0
2010	Philadelphia	14	2	28	25	3	0	0	0	0	0	0	1	0	0	0
<u>2011</u>	Carolina	10	4	36	24	12	1	1	0	0	0	0	0	0	0	0
NFL tot	tals (six years)	77	40	393	254	139	6	35	2	65	49	0	25	1	2	6
PLAYO	FFS															
2006	Philadelphia	2	2	12	10	2	0	0	0	0	0	0	1	0	0	0
2008	Philadelphia	3	0	0	0	0	0	0	0	0	0	0	0	0	0	0
<u>2010</u>	Philadelphia	1	0	0	0	0	0	0	0	0	0	0	0	0	0	0
⊺otals		6	2	12	10	2	0	0	0	0	0	0	1	0	0	0

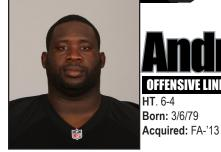
ADDITIONAL STATISTICS: Special-eams tackles: 30 in 2006, 1 in '06 playoffs, 2 in 2007, 7 in 2008, 3 in '08 playoffs, 10 in 2010, 1 in '10 playoffs, 2 in 2011, 2 in 2012; NFL totals: 53. Playoff totals: 4.

SINGLE-GAME HIGHS & CAREER MILESTONES: TACKLES: Total- 16, vs. Chi., 10/21/07. Solo-11, three times; last: vs. Jac., 9/26/10. NFL debut: at Hou., 9/10/06 with Eagles. First NFL start: vs. Car., 12/4/06, with Eagles.

2

## GAITHER continued...

		GAITHEN CUIILIIIUCU
OMAR GAITHER GAME-BY-GAME		
2006, PHILADELPHIA	2009, PHILADELPHIA	
Date Opp GPGS Tot So As Sk Yd Int Yd Lg TD PD FF FR	Date Opp GPGS Tot So As Sk Yd	Int Yd Lg TD PD FF FR
09/10 at Hou-W 1 0 0 0 0.0 0.0 0 0 0 0 0 0 0 0	09/13 at Car-W 1 1 6 3 3 0.5 5.0	0 0 0 0 0 1
09/17 NYG-L 1 0 0 0 0.0 0.0 0 0 0 0 0 0 0 0	09/20 NO-L 1 1 3 0 3 0.0 0.0	0 0 0 0 0 0
09/24 at SF-W 1 0 3 3 0 0.0 0.0 0 0 0 0 0 0 0	09/27 KC-W 1 1 11 9 2 1.0 0.0	0 0 0 0 0 0
10/02 GB-W 1 0 3 3 0 0.0 0.0 0 0 0 0 0 0 0	10/11 TB-W 1 0 6 5 1 0.0 0.0	0 0 0 0 1 0 0
10/08 Dal-W 1 0 0 0 0.0 0.0 0 0 0 0 0 0 0	10/18 at Oak-L 1 0 12 6 6 0.0 0.0	0 0 0 0 0 0 0
10/15 at NO-L 1 0 4 2 2 0.0 0.0 0 0 0 0 0 0 0	10/26 at Was-W Injured reserve foot	
10/22 at TB-L 1 0 3 2 1 0.0 0.0 0 0 0 0 0 0 0	11/01 NYG-W Injured reserve foot	
10/29 Jac-L 1 0 0 0 0 0.0 0.0 0 0 0 0 0 0 0	11/08 Dal-L Injured reserve foot	
11/12 Was-W 1 0 0 0 0 0.0 0.0 0 0 0 0 0 0 0	11/15 at SD-L Injured reserve foot	
11/19 Ten-L 1 0 0 0 0.0 0.0 0 0 0 0 0 0 0 0	11/22 at Chi-W Injured reserve foot	
11/26 at Ind-L 1 0 0 0 0.0 0.0 0 0 0 0 0 0 0 0	11/29 Was-W Injured reserve foot	
12/04 Car-W 1 1 6 3 3 0.0 0.0 0 0 0 0 0 0 0 0 0 0 0 0 0 0	12/06 at Atl-L Injured reserve foot	
12/10 at Was-W 1 1 7 4 3 0.0 0.0 1 16 16 0 2 0 0	12/13 at NYG-W Injured reserve foot	
12/17 at NYG-W 1 1 11 8 3 1.0 12.0 0 0 0 0 0 0 0	12/20 SF-W Injured reserve foot	
12/25 at Dal-W 1 1 7 4 3 0.0 0.0 0 0 0 0 0 0 0 0 0 0 0 0 0 0 0	12/27 Den-W Injured reserve foot	
	01/03 at Dal-L Injured reserve foot	0 0 0 0 1 0 1
06 TOTALS         16         5         58         36         22         1.0         1         16         16         0         2         0         0           01/07         NYG-W1         1         1         6         5         1         0.0         0         0         0         1         0         0	09 TOTALS         5         3         38         23         15         1.5         5.0           01/09 at Dal-L1         Injured reserve foot	0 0 0 0 1 0 1
01/13at NO-L2 1 1 6 5 1 0.0 0.0 0 0 0 0 0 0 0 0 0 0		
	1NFC Wild Card playoff	
1NFC Wild Card playoff; 2NFC Divisional playoff	2010. PHILADELPHIA	
2007, PHILADELPHIA	Date Opp GPGS Tot So As Sk Yd	Int Yd Lg TD PD FF FR
Date Opp GPGS Tot So As Sk Yd Int Yd Lg TD PD FF FR	09/11 GB-L 1 0 4 4 0 0.0 0.0	
09/09 at GB-L 1 1 6 5 1 0.0 0.0 0 0 0 0 0 0	09/19 at Det-W 1 1 13 11 2 0.0 0.0	
09/17 Was-L 1 1 11 9 2 0.0 0.0 0 0 0 0 0 0 0	09/26 at Jac-W inactive	
09/23 Det-W 1 1 5 3 2 0.0 0.0 0 0 0 1 0 0	10/03 Was-L 1 0 0 0 0 0.0 0.0	0 0 0 0 0 0
09/30 at NYG-L 1 1 13 8 5 0.0 0.0 1 49 49 0 1 0 0	10/10 at SF-W 1 0 0 0 0 0.0 0.0	
10/14 at NYJ-W 1 1 10 8 2 0.0 0.0 0 0 0 1 0 0	10/17 Atl-W 1 0 0 0 0.0 0.0	0 0 0 0 0 0 0
10/21 Chi-L 1 1 16 11 5 0.0 0.0 0 0 0 0 1 0 0	10/24 at Ten-L 1 0 0 0 0 0.0 0.0	0 0 0 0 0 0 0
10/28 at Min-W1 1 11 5 6 0.0 0.0 0 0 0 0 1 0 0	11/07 Ind-W 1 0 0 0 0 0.0 0.0	0 0 0 0 0 0 0
11/04 Dal-L 1 1 11 8 3 0.0 0.0 0 0 0 0 0 0 0	11/15 at Was-W 1 0 0 0 0 0.0 0.0	0 0 0 0 0 0 0
11/11 at Was-W 1 1 9 4 5 0.0 0.0 0 0 0 0 0 0	11/21 NYG-W 1 0 0 0 0.0 0.0	0 0 0 0 0 0
11/18 Mia-W 1 1 13 4 7 0.0 0.0 0 0 0 0 0 0	11/28 at Chi-L 1 0 0 0 0 0.0 0.0	0 0 0 0 0 0
11/25 at NE-L 1 1 13 9 4 0.0 0.0 0 0 0 5 0 0	12/02 Hou-W1 0 0 0 0 0.0 0.0 0	0 0 0 0 0 0
12/02 Sea-L 1 1 8 4 4 0.0 0.0 0 0 0 3 0 0	12/12 at Dal-W inactive	
12/09 NYG-L 1 1 15 11 4 0.0 0.0 0 0 0 0 1 1 0	12/19 at NYG-W 1 0 0 0 0 0.0 0.0	0 0 0 0 0 0
12/16 at Dal-W 1 1 10 6 4 0.0 0.0 0 0 0 0 0 0 0	12/28 Min-L 1 0 0 0 0 0.0 0.0	0 0 0 0 0 0
12/23 at NO-W 1 1 7 4 3 0.0 0.0 0 0 0 1 0 0	<u>01/02 Dal-L 1 1 11 10 1 0.0 0.0</u>	0 0 0 0 0 0
<u>12/30 Buf-W 1 1 14 7 7 0.0 0.0 0 0 0 0 0 0 0 0 0 0 0 0 0 0</u>	10 TOTALS 14 2 28 25 3 0.0 0.0	0 0 0 0 1 0 0
07 TOTALS 16 16 172 106 64 0.0 0.0 1 49 49 0 15 1 0	01/09 GB-L1 1 0 0 0 0 0.0 0.0	0 0 0 0 0 0
2008. PHILADELPHIA	1NFC Wild Card playoff	
Date         Opp         GP GS         Tot         So         As         Sk         Yd         Int         Yd         Lg         TD         PD         FF         FR           09/07         StL-W         1         1         2         0         0.0         0         0         0         1         0         0	2011, CAROLINA	
09/07         StL-W         1         1         2         2         0         0.0         0         0         0         1         0         0         0         1         0 <th< td=""><td>Date Opp GPGS Tot So As Sk Yd</td><td>Int Yd Lg TD PD FF FR</td></th<>	Date Opp GPGS Tot So As Sk Yd	Int Yd Lg TD PD FF FR
09/21 Pit-W 1 1 7 4 3 1.5 10.0 0 0 0 0 0 0 0 0 0 0	09/11 at Ari-L 1 0 0 0 0 0.0 0.0	0 0 0 0 0 0 0
09/28 at Chi-L 1 1 7 6 1 0.0 0.0 0 0 0 0 2 0 1	09/18 GB-L 1 0 0 0 0.0 0.0	0 0 0 0 0 0 0
10/05 Was-L 1 1 8 5 3 0.0 0.0 0 0 0 0 0 1 0 0	09/25 Jac-W 1 0 6 5 1 0.0 0.0	0 0 0 0 0 0 0
10/12 at SF-W 1 1 10 6 4 0.0 0.0 0 0 0 0 0 0 0 0 0	10/02 at Chi-L 1 0 3 2 1 0.0 0.0	0 0 0 0 0 0 0
10/26 Atl-W 1 1 2 0 2 0.0 0.0 0 0 0 0 0 0 0 0	10/09 NO-L 1 1 8 7 1 0.0 0.0	0 0 0 0 0 0 0
11/02 at Sea-W 1 1 10 6 4 1.0 7.0 0 0 0 0 0 0 0 0	10/16 at Atl-L inactive knee	
11/09 NYG-L 1 1 6 2 4 0.0 0.0 0 0 0 0 0 0 0 0	10/23 Was-W inactive knee	
11/06 at Cin-T 1 1 7 6 1 0.0 0.0 0 0 0 0 0 0 0 0	10/30 Min-L 1 1 12 8 4 1.0 1.0	0 0 0 0 0 0 0
11/23 at Bal-L 1 0 0 0 0 0.0 0.0 0 0 0 0 0 0 0 0	11/13 Ten-L 1 1 7 2 5 0.0 0.0	
11/27 Ari-W 1 0 0 0 0 0.0 0.0 0 0 0 0 0 0 0 0 0 0	11/20 at Det-L 1 1 0 0 0 0.0 0.0	0 0 0 0 0 0 0
12/07 at NYG-W 1 0 0 0 0 0.0 0.0 0 0 0 0 0 0 0 0 0	11/27 at Ind-W inactive knee	
12/15 Cle-W 1 0 0 0 0 0.0 0.0 0 0 0 0 0 1 0 0	12/04 at TB-W inactive knee	0 0 0 0 0 0 0
12/21 at Was-L 1 0 0 0 0 0.0 0.0 0 0 0 0 0 0 0 0 0 0	12/11 Atl-L 1 0 0 0 0 0.0 0.0 12/18 at Hou-W/ 1 0 0 0 0 0 0 0 0	
<u>12/28 Dal-W 1 0 1 1 0 0.0 0.0 0 0 0 0 0 0 0 0 0 0 0</u>	12/18 at Hou-W 1 0 0 0 0.0 0.0 12/24 TP W inserting apple	0 0 0 0 0 0 0
08 TOTALS 16 10 63 40 23 2.5 17.0 0 0 0 0 6 0 1	12/24 TB-W inactiveankle	
01/04 at Min-W1 1 0 0 0 0 0.0 0.0 0 0 0 0 0 0 0 0	01/01 at NO-L inactiveankle 11 TOTALS 10 4 36 24 12 1.0 1.0	0 0 0 0 0 0
01/11 at NYG-W2 1 0 0 0 0 0.0 0.0 0 0 0 0 0 0 0 0 0	11 TOTALS 10 4 36 24 12 1.0 1.0	
01/18 at Ari-L3 1 0 0 0 0.0 0.0 0 0 0 0 0 0 0 0		
raiders.com	RAIDERS	3
	V	



Andre Gurod Offensive Lineman | Colorado HT. 6-4 WT. 320 Born: 3/6/79

12th NFL season First Raiders season High School: North Shore (Houston, Texas)

Selected by Dallas Cowboys in second round (37th overall) of 2002 NFL Draft...Signed first contract, July 26, 2002...Re-signed by Cowboys, March 11, 2006...Re-signed by Cowboys, February 20, 2007...Waived by Cowboys, August 29, 2011...Signed by Baltimore Ravens as free agent, September 4, 2011...Signed by Chicago Bears as a free agent, November 27, 2012...Waived by Bears, December 11, 2012...Signed by Oakland Raiders as a free agent, July 26, 2013.

**CAREER**: Five-time Pro Bowl offensive lineman enters his 12th season...Has played at both center and guard throughout career, seeing the most time at center...Was selected to five straight Pro Bowls (2006-10), including four straight as a starter (2006-09)...Set a Cowboys franchise record for most Pro Bowl selections by a center...In 2007 and 2009, was selected to the All-Pro team...Was briefly a member of the Bears during the second half of the season in 2012, but did not see any game action...Has appeared in at least 13 games in all but one season (2012) during his career...From 2005-10, missed only two games... Helped pave the way for the Cowboys to set a franchise record in 2009 with 6,390 yards... Was the starting center for Dallas when RB Emmitt Smith broke Walter Payton's record for career rushing yards (10/27/02) vs. Sea.

**2012**: Spent two weeks on Chicago's active roster, but did not see game action.

**2011**: Played in 13 games, including five starts at left guard and helped pave the way for RB Ray Rice to score a franchise-record 15 total TDs (12 rushing and 3 receiving) and rush for a career-high 1,364yards, part of 1,996 rushing yards by the Ravens...Rice led the league with 2,068 yards from scrimmage...Also helped protect QB Joe Flacco, allowing him to throw for 3,610 yards and 20 TDs... (10/30) vs. Ari: Started at left guard and helped Flacco establish career highs in both completions (31) and attempts (51) for 336 yards... Also helped pave the way for Rice to rush for a career-high three TDs...(10/16) vs. Hou.: Started at LG and helped pave the way for the Ravens to rush for 113 yards (101 Rice) and two TDs and allowed Flacco time to throw for 305 yards...(9/25) at StL: Started at LG and helped the Ravens produce a franchise-record 553 total yards, including a career-high 389 passing yards and 3 TDs from Flacco...Postseason: Saw action on special teams in AFC Divisional contest (1/15/12 vs. Hou.) and AFC Championship game (1/22/12 at NE).

**2010**: Started all 16 games at center, earning his fifth consecutive Pro Bowl and fourth straight as a starter...Helped the Cowboys amass 5,828 yards on the season...(9/19) vs. Chi....Helped the offense gain 410 total yards with 374 passing yards by QB Tony Romo, while not allowing a sack in 51 pass attempts...(10/10) vs. Ten.: Helped the offense rack up 511 yards of total offense, and blocked for a 400-yard passer (Romo, 406) and 100-yard rusher (RB Julius Jones, 109), the first time in club history that Dallas had a 400-yard passer along with a 100-yard rusher...(11/25) vs. NO: Helped the offense gain 457 total yards, as the unit amassed 144 rushing yards with three rushing TDs and 313 passing yards...(12/19) vs. Was.: Helped Dallas compile 434 total yards, the sixth time the Cowboys gained 400-ormore yards in a game in 2010.

**2009**: Started all 16 games at center and earned his fourth consecutive Pro Bowl berth... Helped the Cowboys finish second in the NFL and NFC in total offense, averaging 399.4 yards-per-game...Paved way for Dallas offense that produced 6,390 total yards, the first 6,000-plus yard season in team history and a franchise record...(9/20) vs. NYG: Helped pave the way for 251 rushing yards as the ground game averaged 8.7 yards per carry, the highest rushing-yard average for any game dating back to the 1970 season...(10/11) at KC: Helped the Cowboys gain a season-high 498 total yards...(12/6) at NYG: Helped Romo establish career-bests in attempts (55 - second in team history), completions (41 - team record) and passing yards (392)...Dallas totaled 424 yards of offense, the sixth game of the season with 400-or-more yards, which tied the most games of 400-or-more yards in a season in club history (1979, 1981, 1983 and 2007)...Postseason: (1/9/10) vs. Phi:: Helped pave the way for Dallas to gain 426 yards of total offense, including 198 rushing yards with two rushing TDs in NFC Wild Card game.

**2008**: Earned his third consecutive Pro Bowl berth as he started all 16 games at center for Dallas...(9/7) at Cle.: The offensive line did not allow a sack as the offense rolled up 487 total yards and the ground game picked up 167 yards with three TDs...(9/15) vs. Phi.: Allowed Romo to throw for 312 yards to mark back-to-back 300-yard passing games in the home opener...(9/21) at GB: Provided holes for a running game that finished with 217 total yards, with RB Marion Barber posting a career-high 142 rushing yards...(9/28) vs. Was.: Part of a line that did not allow a sack in 47 passing attempts as Romo threw for 300 yards – his 13th career 300-yard passing game, tying him with Troy Aikman for the most in franchise history...(11/23) vs. SF: Allowed Romo to throw for a season-high 341 yards, marking his fifth 300-yard passing game of the season...(11/27) vs. Sea.: Helped the offense score on its first four possessions...Line did not give up a sack and allowed time for Romo to throw for 331 yards.

**2007**: Was one of 13 Cowboys selected to the Pro Bowl, setting a team and NFL record... Selected by The Sporting News as an All-Pro at center...Played a key role in one of the most prolific offensive seasons in club history, while helping the team to a club-record tying 13 victories and the first NFC East title for Dallas since 1998...Helped the Dallas offense finish the season ranked second in the NFL in scoring (first in the NFC) with an average of 28.4 points-per-game, and their 455 points scored marked the second-most in club history behind only the 1983 team (479 points)...(9/9) vs. NYG: Helped the offense score six TDs and rack up 478 total yards, the most by Dallas in a non-overtime game since 1996...(9/23) at Chi.: Paved the way for the offense to produce 431 total yards, including a 100-yard rusher (Barber), 100-yard receiver (Terrell Owens) and a 300-yard passer (Romo) for the first time in a game since 1999...(9/30) vs. StL: Provided time for Romo to complete 21 passes for 339 yards and paved the way for the running game to gain 171 yards...Helped the offense post 502 total yards for the first 500-yard outing since 1999...Postseason: (1/13/08) vs. NYG: Paved the way for Barber to rush for a career-high 129 yards on 27 carries (4.8 avg.).

**2006**: Was the starting center for 16 regular season games and made the Pro Bowl for the first time...Helped the offense post 425 points, fourth in the NFL and the most by the Cowboys since 1995...Paved the way for the Cowboys to have a 1,000-yard rusher (Julius Jones) and two 1,000-yard receivers (Owens and Terry Glenn) in the same season for the second time in team history...(10/1) at Ten.: Helped pave the way for Dallas to rush for 217 yards and three TDs, the team's most rushing yards in a game since 2003...(10/29) at Car.: Allowed Romo time to throw for 270 yards and the team to rush for 156 yards (4.1 yards-per-carry)...(11/23) vs. TB: Helped limit the Buccaneers to one sack on 30 pass plays and helped the offense gain a season-high 435 total yards (306 passing and 137 rushing), while Romo tied the franchise record with five passing TDs.

**2005**: Appeared in all 16 games at center and guard, making starts at right guard in the season's final two games...(9/25) at SF: Saw action at center and helped the Cowboys gain 443 total yards, as QB Drew Bledsoe posted 363 yards passing...(12/11) vs. KC: Saw action at center, helping Bledsoe pass for 332 yards and three TDs...(12/24) at Car.: Made his first start of the season at right guard, paving the way for RB Julius Jones to rush for 194 yards, the fourth-best performance in Cowboys history.

4

### **GURODE** continued...

**2004**: Saw action in 14 games, starting 13 of them at right guard, and helped QB Vinny Testaverde throw for 3,532 yards...(9/12) at Min.: Helped pave the way for Dallas to gain 423 total yards, their best showing since 1999...(10/31) vs. Det.: Helped pave the way for RB Eddie George to rush for 99 yards, his top rushing total of the season...(12/6) at Sea.: Was part of the offensive line that allowed RB Julius Jones to rush for 198 yards, the third-best rushing day in franchise history and the second-best by a Cowboys rookie.

**2003**: Appeared in all 16 games for Dallas, including 15 starts at right guard...(9/15) at NYG: Was part of a line that allowed QB Quincy Carter time to throw for a career-high 321 yards...(9/28) at NYJ: Helped pave the way for the Cowboys to gain 202 yards on 41 carries (4.9 avg.)...(11/2) vs. Was.: Helped the Cowboys' offense post 400 total yards, including 208 rushing yards, and allowed only one sack in 34 pass plays.

**2002**: Started 14 games at center as a rookie, becoming the first Cowboys rookie to do so since Mark Stepnoski in 1989...(9/28) at Hou.: Made his NFL debut and helped the team rush for 155 yards...(10/27) vs. Sea.: Started at center as RB Emmitt Smith broke Walter Payton's record for career rushing yards...Smith rushed for 109 yards in the contest, his first 100-yard rushing game of the season...(11/24) vs. Jac: Helped the Dallas offense produce a season-high 405 total yards, including 301 yards passing by QB Chad Hutchinson.

**COLLEGE**: Played four years at Colorado, including three as a starter on the offensive line...Allowed just 7.5 sacks in 2,563 plays in his career...Started at center during his freshman and sophomore years, before being moved to right guard during the middle of his junior season...As a senior, earned All-America honors after starting every game at right guard and was also a unanimous All-Big 12 selection...Earned All-Big 12 honors and the John Mack Award, a coaches award presented to Colorado's most outstanding offensive player, in his junior season...Earned honorable mention All-Big 12 honors as a sophomore and helped the Buffaloes go 7-5 and defeat Boston College in the Insight.com Bowl...Majored in ethnic studies and was a member of the school's 'Academic Starters' team.

**PERSONAL:** Attended North Shore High School in Houston, Texas...Was a PrepStar and SuperPrep All-America and USA Today selected him as an honorable mention All-America as a senior...Was also named to the Houston Chronicle Top 100 List and made the Austin American-Statesman "Fab 55"team...Earned all-area honors as a senior and second-team honors as a junior...Was all-district and All-Greater Houston as a junior and senior, when he also was his team's most outstanding offensive lineman...Lettered three times in basketball and four times in track...As a junior, won third place in a drafting competition for intermediate computer design.

#### ANDRE GURODE'S GAMES PLAYED/STARTED

Year	Team	GP	GS
2002	Dallas	14	14
2003	Dallas	16	15
2004	Dallas	14	13
2005	Dallas	16	2
2006	Dallas	16	16
2007	Dallas	14	14
2008	Dallas	16	16
2009	Dallas	16	16
2010	Dallas	16	16
2011	Baltimore	13	5
NFL tot	als (10 seasons)	151	127

CAREER MILESTONES: NFL debut: at Hou., 9/28/02. First NFL start: at Hou., 9/28/02 (center).

raiders.com





First NFL season First Raiders season High School: Central Catholic (Portland, Ore.)

Signed by Tampa Bay Buccaneers as an undrafted free agent on May 7, 2012, waived June 4, 2012...Signed to Seattle Seahawks practice squad on January 15, 2013, released on June 2, 2013 Signed by Raiders as free agent on July 31, 2013.

**COLLEGE**: Played senior season at Portland State after playing previous two seasons at Texas Tech... Started all 11 games of senior season for the Vikings...Had 30 tackles during the season, which ranked 10th on the team...Also made four tackles for loss and two sacks... Named second team All-Big Sky Conference...Had four tackles in game against Northern Arizona and was named Big Sky Conference Special Teams Player of the Week...In 2010, played in six games at Texas Tech and started twice...Recorded six tackles and one sack during the season...Played in four games in 2009 for Texas Tech and made two tackles... Originally attended Western Arizona Junior College...Earned second-team All-American honors and made 62 tackles and 7.5 sacks...Attended Central Catholic High School and was named U.S. Army All-American...Received collegiate offers from Oregon, Washington and Nebraska...Son of Jerry Wade and the late Lori Jean Robinson-Wade, has one sister, Olyvia.

Acquired: FA-'13



## RAIDERS





## **OAKLAND RAIDERS (0-0) vs. DALLAS COWBOYS (1-0)**



## Friday, Aug. 9, 2013 - 7 p.m. - O.co Coliseum

		RAI		<b>RS OFFEN</b>	ISE			RA	DE	<b>RS DEFEN</b> S	SE	
WR	17	Denarius Moore	19	Brice Butler	12 Jacoby Ford	RE	99	Lamarr Houston	97	Andre Carter		David Bass
		Travionte Session	83	Isaiah Williams	3	DT	99 98	Vance Walker	96	Christo Bilukidi	-	Brandon Bair
	87					וטן	90	vance walker				
LT	68	Jared Veldheer	77	Alex Barron	79 Willie Smith				<u>74</u>	Kurt Taufa'asau		Nyles Wade
LG	76	Lucas Nix	70	Tony Bergstrom		NT	90	Pat Sims	<u>92</u>	Stacy McGee		Ryan Baker
С	61	Stefen Wisniewski	67	Alex Parsons	72 Andre Gurode	LE	93	Jason Hunter	91	Jack Crawford	<u>58</u>	Ryan Robinson
					66 Andrew Robiskie	WLB	94	Kevin Burnett	50	Kaluka Maiava	57 I	Keenan Clayton
RG	65	Mike Brisiel	62	Jason Foster	63 Lamar Mady	MLB	53	Nick Roach	56	Miles Burris		Omar Gaither
RT	69	Khalif Barnes	71	Menelik Watson	73 John Wetzel		00		00			Billy Boyko
TE	82	Richard Gordon	86				EE	Sio Moore	95	Kaelin Burnett	-	Eric Harper
				David Ausberry		SLB	<u>55</u>					
	48	Jeron Mastrud	<u>88</u>	Nick Kasa	89 Brian Leonhardt	RCB	31	Tracy Porter	35	Chimdi Chekwa		Phillip Adams
WR	80	Rod Streater	84	Juron Criner	18 Andre Holmes							<u> Mitchell White</u>
	9	Conner Vernon	16	Josh Cribbs	10 Greg Jenkins	LCB	21	Mike Jenkins	<u>25</u>	DJ Hayden	23 、	Joselio Hanson
QB	15	Matt Flynn	6	Terrelle Pryor	14 Matt McGloin				22	Taiwan Jones	37 (	Chance Casey
~-			Ũ	lonono i gol	8 Tyler Wilson	FS	24	Charles Woodson	26	Usama Young		Reggie Smith
RB	20	Darren McFadden	27	Rashad Jennings	32 Jeremy Stewart		27	0110103 110003011	20	osania roung		Cory Nelms
ND	20	Darren wichauden		•	,		22	Taxa Dava da	00	Deservatives Deserv		•
			<u>34</u>	Latavius Murray	<u>30 Deonte Williams</u>	SS	33	Tyvon Branch	29	Brandian Ross	42 3	<u>Shelton Johnson</u>
FB	45	Marcel Reece	49	Jamize Olawale	40 Jon Hoese							
	_		_				_		_			
		COM	<b>/B</b>	<b>OYS DEFE</b>	NSE			COM	<b>VB</b>	DYS OFFEN	ISE	
LDE	[93	Anthony Spencer]	79	Ben Bass	64 Toby Jackson	WR	88	Dez Bryant	83	Terrance Willams	13	Anthony Armstrong
DT	[90	Jay Ratliff]	96	Nick Hayden	99 Jerome Long		00	DOZ DIYUN	16	Tim Benford		Eric Rogers
DT	97	Jason Hatcher	95	Sean Lissemore	72 Jeris Pendleton		00	La a a a MCHan			-	
וט	91	Jason natcher	90	Sean Lisseniore	92 Landon Cohen	TE	82	Jason Witten	89	Gavin Escobar		Colin Cochart
	04	DeManaue Mana	E 4	Kula William		LT	77	Tyron Smith	75	Darrion Weems	[74	Demetress Bell]
RDE	94	DeMarcus Ware	51	Kyle Wilber	98 George Selvie						61	James Nelson
	-0				61 Monte Taylor	LG	[71	Nate Livings]	65	Ronald Leary	[60	Kevin Kowalski]
SLB	52	Justin Durant	55	Alex Albright	58 Taylor Reed			0.1		· · · · <b>,</b>	69	Jeff Olson
	- 0	0	- 0	<u></u>	45 Deon Lacey	С	70	Travis Frederick	67	Phil Costa	63	Ryan Cook
MLB	50	Sean Lee	56	Caleb McSurdy	46 Brandon Magee							
WLB	54	Bruce Carter	59	Ernie Sims	57 Devonte Holloman	RG	73	Mackenzy Bernadea		David Arkin	66	Ray Dominguez
					48 Cameron Lawrence	RT	68	Doug Free	78	Jermey Parnell		Edawn Coughman
LCB	39	Brandon Carr	21	Sterling Moore	23 Brandon Underwood	TE	84	James Hanna	80	Dante Rosario	87	Andre Smith
					33 Xavier Brewer	WR	19	Miles Austin	17	Dwayne Harris	11	Cole Beasley
RCB	24	Morris Claiborne	32	Orlando Scandrick	20 B.W. Webb		81	Danny Coale	85	Jared Green	10	Anthony Amos
					31 Micah Pellerin	QB	9	Tony Romo	18	Kyle Orton	3	Nick Stephens
FS	42	Barry Church	37	Matt Johnson	40 Danny McCray		0	Torry Romo	10	Ryle Onton	7	
		•			43 Jakar Hamilton		00	DaMasa Museu	05	Laws Durker		Alex Tanney
SS	26	Will Allen	27	J.J. Wilcox	41 Eric Frampton	RB	29	DeMarco Murray		Lance Dunbar		Phillip Tanner
					38 Jeff Heath				<u>35</u>	Joseph Randle	<u>28</u>	Kendial Lawrence
		RAINE	R	<b>S SPECIAI</b>	2721			COWR	NV	S SPECIAI	IST	9
-	-						0					
Р	5	Chris Kluwe	1	Marquette King		P	6	Chris Jones	2	Spencer Benton		
K	11	Sebastian Janikowski	3	Eddy Carmona		K	5	Dan Bailey				
H	5	Chris Kluwe	1	Marquette King		Н	6	Chris Jones	9	Tony Romo		
LS	59	Jon Condo				KOR	17	Dwayne Harris	25	Lance Dunbar		
KR	16	Josh Cribbs	12	Jacoby Ford	21 Mike Jenkins	PR	17	Dwayne Harris	11	Cole Beasley	88	Dez Bryant
			33	Tyvon Branch	22 Taiwan Jones	LS	91	L.P. Ladouceur	44	Jackson Anderson	00	
PR	16	Josh Cribbs	28	Phillip Adams	12 Jacoby Ford		51		<u>44</u>			
	31	Tracy Porter	<u>25</u>	DJ Hayden	21 Mike Jenkins							
		<u>Underline</u> : Roo	okie	[Brack	tets]: Injured			<u>Underline</u> : Ro	okie	[Bracket	ts]: Injured	1
	C	CRATCHES			OFFI		2			CU	рлт	рисс
4				REFERE	E - Bill Vinovich (52)			- Paul King (121)		30		CHES
l		5			NESMAN - Jim Mello (48)	I IN	E .IU	DGE - Julian Mapp	(10)	L	<u>5.</u>	
2		6			JDGE- Steve Zimmer (33)	SIC	E JL	IDGE - Jimmy DeBe	əli (58)	2	<u> </u>	
3.		7			JDGE - Jim Quirk (63)			OFFICIAL - Bill Sp			7.	
4.				_				-1-		4.		

C	owboys
	NAME POS
0 2 3 5 6	Spencer BentonP
3	Nick StephensQB Dan BaileyK
6	Chris JonesP
7 9	Alex TanneyQB
9 10	Tony RomoQB Anthony AmosWR
11	Cole BeasleyWR
13 14	Anthony ArmstrongWR Eric RogersWR
16	Tim BenfordWR
17 18	Dwayne HarrisWR Kyle OrtonQB
19	Miles AustinWR
20 21	B.W. WebbCB Sterling MooreCB
23	Brandon UnderwoodCB
24 25	Morris ClaiborneCB Lance DunbarRB
26	Will Allen S
27 28	J.J. WilcoxS Kendial LawrenceRB
29	DeMarco MurrayRB
31 32	Micah PellerinS Orlando ScandrickCB
33	Xavier BrewerCB
34 35	Phillip TannerRB Joseph RandleRB
37	Matt Johnson
38 39	Jeff HeathS
10	Brandon CarrCB Danny McCrayS
11	Eric Frampton S
42 43	Barry ChurchS Jakar HamiltonS
14	Jackson Anderson LS
45 46	Deon Lacey LB Brandon Magee LB
18	Cameron Lawrence LB
50 51	Sean Lee LB Kyle WilberDE
52	Justin Durant LB
54 55	Bruce Carter LB Alex Albright LB
56	Caleb McSurdy LB
57 58	DeVonte Holloman LB Taylor Reed LB
59	Ernie Sims LB
50 51	Kevin Kowalski C/G James NelsonT
51	Monte TaylorDE
52 53	David ArkinG
54	Ryan Cook C/G Toby Jackson DE
55	Ronald LearyG
00 67	Ray DominguezG Phil CostaC
58	Doug FreeT
59 70	Jeff OlsonG Travis FrederickC
71	Nate Livings G
72 73	Jeris PendletonDT Mackenzy BernadeauG
74	Demetress BellT
75 76	Darrion WeemsT Edawn CoughmanT
77	Tyron SmithT
78 79	Jermey ParnellT Ben BassDE
30	Dante Rosario TE
31 32	Danny CoaleWR Jason WittenTE
33	Terrance WilliamsWR
34 35	James HannaTE Jared GreenWR
36	
37 38	Colin Cochart TE Andre Smith TE
39	Dez BryantWR Gavin EscobarTE
90	Jay RatliffDT
91 92	Louis-Philippe Ladouceur LS Landon Cohen DT
93	Anthony SpencerDE
94 95	DeMarcus WareDE Sean LissemoreNT
96	Nick HaydenDT
97 98	Jason HatcherDT Tyrone CrawfordDE
98	George SelvieDE
99	Jerome Long DT

# NAME

Adams, Phillip

Ausberry, David

Bair, Brandon ...

Baker, Ryan

Barron, Alex.

Bass, David.

Boyko, Billy.

Branch, Tyvon. Brisiel, Mike ....

Burnett, Kaelin

Burnett, Kevin

Burris, Miles ..

Butler, Brice

Carmona, Eddy

Casey, Chance

Chekwa, Chimd

Clayton, Keenar

Crawford, Jack.

Condo. Jon.

Cribbs, Josh.

Criner, Juron

Ford, Jacoby

Foster, Jason

Gaither, Omar

Gurode, Andre

Harper, Eric.

Havden, DJ.,

Hoese, Jon.

Holmes, Andre

Houston, Lamar

Janikowski, Seb

Jenkins, Greg.

Jenkins, Mike

Jennings, Rash

Johnson, Shelton

Jones, Taiwan

King, Marquette Kluwe, Chris.....

Leonhardt, Briar

Mady, Lamar.

Majava, Kaluka

Mastrud, Jeron.

McFadden, Da

McGee, Stacy McGloin, Matt.

McGuffie, Sam.

Moore, Sio ..

Nix, Lucas.

Moore, Denarius

Murray, Latavius

Nelms, Cory ....

Olawale, Jamize

Parsons, Alex...

Porter, Tracy. Pryor, Terrelle

Reece, Marcel

Rivera, Mychal,

Robinson, Rva

Rohiskie Andrey

Ross, Brandian

Session, Travior

Sims, Pat.

Smith, Reggie Smith, Willie...

Stewart, Jerem

Taufa'asau. Kur

Veldheer Jared

Vernon, Conner.

Walker, Vance... Watson, Menelik

Wade, Myles.

Wetzel, John,

White, Mitchell

Williams, Deonte

Williams, Isaiah

Wisniewski, Stefe

Woodson, Charle

Young, Usama.

Wilson, Tyler,

Streater, Rod

Roach, Nick .

Kasa, Nick...

Hunter Jason

Hanson, Joselio

Gordon, Richard

Flynn, Matt.

Carter Andre

Bergstrom, Tony Bilukidi, Christo

Barnes, Khalif

NO

28 86

75

60

69

77

51

70

96 54

33

65

95 94

56

19

97

35

57

59

91

16

84

15

62

82

72

23

47 25

40

18

99

93

21 27

42

22

88

89 63

50

48

20

92 14

85

55

34

76

49

67

31

45

81

53

58

66

29

87

90

36 79

32

80 74

68

78

98 71

73 39

30

83

61 24 26

#### 

PBS         5         Chris Klawe         P         6-4         210         31         9         UCCase           PD         F         Tent Riveron         P         6-4         210         24         9         UCCase           PD         F         Tent Riveron         P         6-4         210         22         R         Monage           PD         F         Come Wernon         WR         6-1         232         25         H         Ampoint           PD         E         Jone Parina         WR         6-1         232         25         H         Ampoint           PD         E         Jone Parina         WR         6-1         232         25         H         Ampoint         Mark Mark           PD         E         Jone Parina         Mark Mark         Mark Mark         Come Parina         Mark Mark         Come Parina         Mark         Come Parina         Mark Mark         Come Parina         Mark         Come Parina         Mark         Come Parina         Come Parina         Mark         Mark         Mark         Mark </th <th></th> <th>NO</th> <th>NAME</th> <th>POS</th> <th>HT</th> <th>WT</th> <th>AGE</th> <th>EXP</th> <th>COLLEGE</th>		NO	NAME	POS	HT	WT	AGE	EXP	COLLEGE
Bit         6         Finalle Proc         0B         6-4         233         24         3         Ohos State           B         Conner Vertion         D         6-0         192         24         2         Finalle Proc           B         Conner Vertion         D         6-0         192         24         2         Finalle Proc           B         Conner Vertion         D         6-0         192         24         2         Finalle Proc           B         Conner Vertion         D         6-0         120         236         14         Alterna State           D         OF         14         Mail MoSan         OB         6-2         200         20         20         Charles State           D </th <th>POS</th> <th>3</th> <th>Eddy Carmona</th> <th>K</th> <th>5-10 6-4</th> <th>203 210</th> <th>24 31</th> <th>1 9</th> <th>Harding</th>	POS	3	Eddy Carmona	K	5-10 6-4	203 210	24 31	1 9	Harding
Image: Text Velocity State         P<         P<         P	DB								
D         9         Constructions         VR         6-0         132         223         R         Authentia State           010         Constructions avoid         VR         6-1         123         223         R         Authentia State           010         Constructions avoid         VR         6-1         233         236         4         Authentia State           010         Hand Nym         CR         6-1         230         23         R         Prion State           110         Hand Nym         CR         6-2         230         24         9         Met State           110         Tobasia More         VR         6-3         210         25         6         State Mathentia           110         Tobasia More         VR         6-3         101         25         5         State Mathentia           110         Tobasia More         VR         6-3         101         25         State Mathentia         66         107         25         3         Easter         Value Mathentia           110         Tobasia More         CR         6-1         101         27         State Mathentia         101         101         101         101         101 <th>1 TE</th> <td>7</td> <td>Marquette King</td> <td>P</td> <td></td> <td>192</td> <td>24</td> <td>2</td> <td>Fort Valley State</td>	1 TE	7	Marquette King	P		192	24	2	Fort Valley State
10         Cing Jenkins         WR         6-1         238         23         R         Auboth Sinia           v         10         Sebeland Inthrowski         K         6-1         235         25         R         Auboth Find           v         10         Moth Find         WR         6-1         100         25         R         Auboth Find           11         Sebeland         WR         6-1         122         20         9         Neth Sites           11         Sebeland         WR         6-1         120         25         7         Restance           13         Bencie Marce         WR         6-1         121         25         R         Sendes Sites           14         Bencie Marce         CB         5-10         127         25         R         Marce Sites           15         Bencie Marce         CB         5-10         127         25         Secontrom Sites         Marce Sites           16         Marce Sites         Charles Moral         CB         5-11         120         25         Secontrom Sites           17         Decontrom Sites         Charles Moral         CB         5-11         120         26         Ch		8					23		
T         11         Seeman Jonkowski         K         6-1         236         35         14         Three Street           1         1         Aucoby Ford         GB         5-1         230         A         Penn Site           1         1         Math McCoth         GB         5-1         230         A         Penn Site           1         1         Aucoby Fords         WR         6-1         190         24         3         Termessee           1         1         Aucoby Fords         WR         6-1         190         24         3         Termessee           1         1         Aucoby McFadden         RR         6-1         187         25         6         SumPrintsee           1         1         Aucoby McFadden         RR         6-1         187         25         3         Eastern Wachsee           1         1         200         1         190         23         R         Mrepathy           1         1         190         23         R         Mrepathy         Mrepathy           1         1         190         23         R         Mrepathy         Mrepathy           1 <t< td=""><th></th><td></td><td></td><td></td><td></td><td></td><td></td><td></td><td></td></t<>									
DE         12         Jacoby Ford         VIR         5-9         180         26         4         Centerson           11         Matt Kym         OIR         6-2         210         23         9         Matt Sym           15         Matt Kym         OIR         6-2         210         24         9         Matt Sym           16         16         Matt Kym         OIR         6-2         210         24         9         Matt Sym           17         Decalus More         WIR         6-3         210         23         R         Ban Diano Site           18         Andre Holmes         WIR         6-3         210         25         R         Ban Diano Site           18         21         Jaceis Alemena         CB         6-10         197         25         3         Baster Weshington           18         21         Jaceis Alemina         CB         5-1         150         24         Jaceis Alemina         Jaceis Alemina         Jaceis Alemin	Т								
Mod         Heat         Math McCelon         GB         6-1         210         220         R         Penn State           15         Math Tyrna         Otto         State         State<	DE								
18         16         2001         17         2001<	yOL			QB	6-1			R	
S         17         Densitie More         VMR         6-0         190         24         3         Termission           18         Andre Holmiss         VMR         6-4         210         25         2         Mittage           18         Andre Holmiss         VMR         6-4         213         23         R         SanDao State           19         Doment Mickstein         CB         5-1         213         25         5         SanDao State           19         Doment Mickstein         CB         5-1         213         25         5         SanDao State           10         Contract Monition         CB         5-1         215         15         Mittagent           10         CB         SanDao State									LSU
Image         Image         VIR         6-4         210         25         2         Image           119         Brock Buller         VIR         6-4         210         25         6         Arkansas           119         Brock Buller         VIR         6-1         218         25         6         Arkansas           119         Brock Buller         VIR         6-1         216         6         Arkansas           119         Brock Buller         VIR         6-3         216         6         Arkansas           119         Brock Buller         VIR         6-3         216         7         Brock Buller         7           110         22         Differder         CB         5-11         191         23         R         Hock Buller           110         28         Brock Buller         CB         5-11         191         23         Concolora Suble           110         28         Brock Buller         CB         5-11         193         23         Concolora Suble         191         23         Concolora Suble           110         216         Brock Buller         CB         5-11         193         23         Concolora Suble								9	
Image         Brites Buller         WR         6-3         213         23         R         Stant Bullego State           10         Dame Mich Fadden         RB         6-10         219         25         6         State State           11         21         Data Mich Fadden         RB         6-10         197         25         6         State State           12         Josein Mich Fadden         CB         6-10         197         25         1         Mich Fadden         CB         6-10         197         28         Mich Fadden         CB         6-10         201         36         16         Mich Fadden         Mich Fadden         CB         6-11         210         28         Mich Fadden         CB         6-11         213         24         South Carolina State         Liberty           10         Context Mich Fadden         CB         6-11         215         23         2         Young Mich Fadden         South Carolina State         Liberty         Mich Fadden         South Carolina State         Car	G							2	
110         200         Daren McFadden         RB         6-1         218         25         6         Arkanss           117         21         Mea Jarkins         CB         5-10         197         28         6         South Florida           118         21         Mea Jarkins         CB         5-10         197         28         6         South Florida           118         21         Mea Jarkins         CB         5-11         190         23         R         Holuston           118         21         Mean Vongo         S         6-11         191         23         2         Youngstom State           118         28         Sead Ross         DB         6-11         191         23         2         Youngstom State           118         28         Sead Ross         DB         6-11         191         23         2         Carhedrica           119         21         Lawain Muray         CB         6-1         192         23         2         Carhedrica           119         Mea Javain Muray         CB         6-1         192         23         2         Carhedrica           119         Mea Javain Mea Javain	LB								
WM         22         Table Plane         CB         F-0         177         25         3         Easter Montane           23         Josel Hanson         CB         6-9         165         31         9         McDigan           1         CB         24         Charles Woodson         CB         6-1         210         36         16         McDigan           1         CB         25         DL Hayden         CB         5-11         295         27         Kent LStep           1         Caster Montane         CB         5-11         210         23         Philop Martin         CB         5-11         210         24         Assouth Caroline State           12         Parting Martin         CB         5-11         216         23         2         Voinstom State           13         Trace Porter         CB         5-11         216         23         24         China State           14         34         Latenius Muray         CB         6-3         230         23         Regula State         S         6-11         191         25         China Milane         Milane         Milane         Milane         Milane         Milane         Milane									Arkansas
Image         Loss         Loss <thloss< th="">         Loss         Loss         <th< td=""><th></th><td></td><td></td><td></td><td></td><td></td><td></td><td>6</td><td></td></th<></thloss<>								6	
m         Ces         24         Charles Woodson         DB         6-1         210         36         16         Michigan           n         LEB         25         Dilleyden         CB         6-11         200         23         7         Kent Sath           28         Polity Adms         DB         6-11         191         23         2         Youngston Sath           WK         23         Brandan Ross         DB         6-11         191         23         2         Youngston Sath           WK         23         Brandan Ross         DB         6-11         191         23         2         Youngston Sath           WK         23         Brandan Ross         DB         6-11         191         23         Root Call Poly           WK         23         Tyoung Brand         R         6-3         120         28         Call Poly           WK         24         Lakavis Murray         RB         6-3         120         28         Call Poly           WK         24         Lakavis Murray         RB         6-3         190         24         2         Oho Sath           CB         33         Cony Nethins         CB	νΚ							3	
Image: Construct of the second seco		24							
1         16         2         16         20         16         20         16         20         16         20         17         18         20         17         18         20         17         18         20         17         18         20         17         18         20         17         18         20         17         18         20         17         18         18         15         12         21 <th></th> <td>25</td> <td></td> <td>CB</td> <td></td> <td>190</td> <td>23</td> <td>R</td> <td></td>		25		CB		190	23	R	
LS         2         Hearts Jeannags         HB         6-1         231         23         5         South Calculation State           02         20         Philip Adams         DB         5-11         190         24         2         South Calculation State           03         Deorke Williams         RB         5-10         213         23         R         Cal Poly           04         30         Deorke Williams         RB         5-10         213         23         R         Cal Poly           05         Jearem Stewart         RB         6-11         215         23         2         Stateford           06         33         Tyoon Brach         R         6-11         190         22         R         Calental Eloida           11         33         Cons Brach         RB         6-11         190         22         R         Mediatora           116         33         Cons Brach         RB         6-1         191         25         1         Meani           126         Michel Mille         CB         6-1         191         22         R         Grambing           126         Michel Mille         CB         6-1 <td< td=""><th>nLB</th><td></td><td></td><td></td><td></td><td></td><td></td><td>7</td><td></td></td<>	nLB							7	
Wite         Bendian Ross         DB         6-1         191         23         2         Youngstom State           Wite         30         Toors / Poter         CB         5-11         88         26         6         Initians           Wite         32         Jeens / Shavet         RB         5-10         213         23         R         Cal Poly           Wite         33         Toors / Shavet         RB         6-10         23         R         Cal Poly           Wite         33         Toors / Shavet         RB         6-10         23         R         Carl Poly           1         6         Regige Smth         S         6-11         190         22         R         Baylor           1         Cory Netrins         CB         6-11         191         23         R         Mithiamesta           7         Chare Casey         CB         6-11         191         23         R         Mithiamesta           7         Chare Resce         FB         6-12         246         24         Mithiamesta           7         Chare Resce         FB         6-12         25         R         Mithiamesta           7	LS								
Wire GB         30         Tecey Porter         CB         5-10         213         223         R         Call Poly Call Poly           30         Jeromy Slewart         RB         5-10         213         223         R         Call Poly           31         Type Darich         RB         5-11         213         223         R         Call Poly           31         Type Darich         RB         6-31         210         24         R         Call Poly           31         Type Darich         RB         6-31         190         24         R         Call Poly           31         Trace Porter         CB         6-1         190         22         R         Balyor           30         Technic Newa         CB         6-1         191         25         1         Main           31         Torkine Seepey         CB         6-1         191         25         1         Main           32         Michael White         CB         6-1         243         24         Main         1         1         1         Main         1         1         1         1         1         1         1         1         1         1									
OB         30         Decine Williams         RB         5-10         213         23         R         Gal Poly           33         Jerremy Skewart         RB         6-11         213         23         R         Canneellout           4         IB         Jalausa, Murzy         RB         6-0         210         25         6         Conneellout           4         IB         Salausa, Murzy         RB         6-0         220         22         R         Conneellout           5         GB         Salausa, Murzy         RB         6-0         220         22         R         Balylon           6         B         36         Cony Neins         DB         6-11         191         22         1         Mirami           7         R         40         Jon Hoese         FB         6-2         248         24         1         Mirami           8         40         Jon Hoese         FB         6-1         240         24         Nothesets         USC           8         Gene Thistowald         TE         6-5         25         25         4         Kanas State           9         Janazo Lowale Bass         DE		31							
WR         32         Jeremy Slewart         RB         5-11         215         23         2         Cannedicat           d         33         Tyron Dirarch         RS         6-0         210         22         R         Cannedicat           d         TG         33         Tyron Dirarch         RS         6-0         210         22         R         Cannedicat           d         TG         36         Tegge Smith         S         6-1         190         22         R         Main           GB         37         Chance Casery         CB         5-11         190         22         R         Michae           GB         38         Cory Neins         DB         6-1         191         25         1         Main           GB         33         Michael Neece         FB         6-2         243         24         1         Minnescia           FB         40         Jon Tosse         FB         6-1         240         24         24         Netrin Diracia           m         DF         S         Side Indira         1B         6-1         220         26         4         Kassa Sidaia           m         <		30	Deonte Williams	RB	5-10	213	23	R	Cal Poly
Life         34         Litzwice Murray         RB         6-3         230         23         R         Central Findia           d         TC         35         Chind Chekva         CB         6-0         190         24         2         Ohio State           s         CB         Reggie Smith         S         6-1         190         25         S         Okistoma           s         CB         37         Chance Casey         CB         6-1         190         25         R         Baylor           FB         30         Chance Casey         CB         6-2         248         24         1         Michina Mane           rm         DE         42         Shelton Johnson         S         6-0         197         23         R         Wicksingto           d         Harace Resce         FB RB         6-1         240         25         R         GramsState           d         Harace Resce         FB RB         6-1         240         24         2         North Resce           d         Jarace Resce         FB RB         6-1         240         22         R         Micrams State           d         Jarace Resce <td< td=""><th>WR</th><td></td><td></td><td></td><td></td><td></td><td></td><td>2</td><td></td></td<>	WR							2	
d									
OIL         36         Regise Smith         S         6-1         192         26         5         Oklatoma           0<		35	Chimdi Chekwa						
AB         38         Cory Nelms _         DB         6-1         191         25         1         Márni           39         Michal White         CB         6-1         194         23         R         Michaga State           wr         DB         6-1         197         23         R         Witconsin           wr         DB         6-1         252         28         4         Washington           asatian         K         Marca Reece         FB         6-1         252         28         4         Washington           asatian         K         Marca Reece         FB         6-1         250         22         A         Washington           asatian         K         Marca Reece         FB         6-1         250         22         North Texas           asatian         Marca Reece         FB         6-1         240         24         2         North Texas           asatian         Marca Reece         FB         BA         6-1         240         22         Reason Restrict         North Texas           asatian         Marca Reece         FB         BA         6-1         240         22         Reason Restrict		36					26	5	
OB         39         Mitchell Write         CB         5-11         184         23         R         Mitchell Mittle           r*         DE         40         John Hoese         FB         6-2         248         24         1         Mirsconsin           r*         DE         42         Shelton Johnson         S         6-0         197         23         R         Mirsconsin           r*         DE         45         Mirscon Resce         FB         6-1         252         28         4         Mirsconsin State           r*         DE         6-1         252         25         4         Mirscon Western St.           del         RB         Sold Mirs         BE         6-1         224         2         Northresstern St.           r*         TE         53         Nick Roach         LB         6-1         224         2         R         Mirscon Western St.           r*         TE         55         Sold Mirs Roach         LB         6-1         224         2         S         Sold Mirscon State           r*         TE         55         Sold Mirs Roach         LB         6-1         220         2         San Doese         San	oCB								
FR         40         Jon Hosse         FB         6-2         248         24         1         Minnessta           WT         40         Stellon Johnson         S         6-0         197         23         R         Wissonin           42         Stellon Johnson         S         6-0         197         23         R         Wissonin           43         Jarco Mastud         TE         6-5         250         28         4         Wissonin           44         Jarco Mastud         TE         6-5         250         25         4         Kanas State           64         Jarco Mastud         TE         6-5         240         24         2         Northrease           70         55         Jon Canbar         LB         6-1         240         23         R         Connecticut           71         55         Sio Moore         LB         6-1         240         22         R         Lehipin           75         Simile Surra         LB         6-2         240         22         2         San Dispositate           76         Mile Surra         LB         6-1         240         23         R         Outhwestan		38							
WT         42         Shelton Johnson         S         6-0         197         23         R         Wisconsin           45         Marcel Reace         FB         6-1         255         28         4         Westington           48         Jerror Mastrud         TE         6-5         255         4         Kanass         CB           ad         58         Kaluka Maixa         LB         6-1         240         24         2         North Texas           ad         51         David Bass         DB         6-1         230         26         5         Mickalka Maixa         LB         6-1         230         25         7         Morth Texas           ad         51         David Bass         DB         6-2         240         22         R         Lachigh           54         Billy Boyko         LB         6-1         240         23         28         San Diogo State           55         Nick Roach         LB         6-1         240         22         R         Oktalward           56         Miss Davison         DB         6-2         240         22         R         Oktalward         Miss           57		<u>39</u> 40					23		
m.         DE         45         Marcel Resce         FB         6-1         255         28         4         Washington           add         FB         6-1         256         25         R         Grambing           with         49         Jarcol Masiva         EB         6-3         240         25         R         Kanasa State           with         49         Jarcol Masiva         EB         6-1         240         24         2         North Texas           add         RB         51         David Bass         DE         6-4         226         2         R         Missouri Western St.           S         Orard Gather         LB         6-1         223         2         San Diego State           S         Orard Sathers         LB         6-2         240         25         2         San Diego State           S         Son Kick Raceh         LB         6-1         230         26         4         Okthora           S         Son Kick Raceh         LB         6-1         230         26         4         Okthora           S         Jano Chado         LS         6-2         240         25         2         Sa	WR								
astian         WK         49         Jeron Mastrud         TE         6:5         255         25         4         Kanisa State           ad         CB         50         Kaluka Maiava         EB         6:1         230         26         5         USC           ad         CB         51         David Bass         DE         6:4         235         229         8         Missouri Western St.           CB         52         Ornar Gaither         LB         6:1         235         239         8         Tennessee           CB         53         Nick Roach         LB         6:1         234         28         7         Northwestern           F         55         Sio Moore         LB         6:1         240         22         R         Lehigh           F         F         Seenan Clayton         LB         6:1         230         26         4         Oklahoma           Term         TE         55         Sio Moore         LB         6:1         230         28         5         Purclue           Term         TE         59         Jon Condo         LS         6:3         202         2         Roklahoma         Sites	rrDE						28		
WR         49         Jamize Olavale         FB/RB         6.1         240         24         2         North Texas           ad         GS         Statuka Maiava         LB         6.0         230         26         5         Usc           an         GS         Statuka Maiava         LB         6.1         235         29         8         Missouri Western St.           an         GS         Statuka Maiava         LB         6.1         234         28         7         Northwestern St.           an         GS         Statuka Maiava         LB         6.2         240         22         R         Lehigh           b         Silip Boyko         LB         6.2         240         22         2         San Connecticut           an         GE         Silip Boyko         LB         6.2         240         22         2         San Connecticut           an         GE         Missiana         LB         6.2         240         22         2         San Connecticut           c         Missiana         LB         6.2         240         23         24         1         Missiana           c         San Robinsion         DE									
CB         50         Kaluka Maina         LB         6.0         230         26         5         Montu USC           an         CB         51         David Bass         DE         6.4         235         22         R         Missouri Westorn St.           CB         52         Omar Gaither         LB         6.1         235         22         R         Missouri Westorn St.           CB         54         Billy Boylo         LB         6.1         234         R         Connecticut           C         FF         55         Sio Moore         LB         6.1         240         22         R         Connecticut           CB         61         Stomore         LB         6.1         240         23         R         Connecticut           CB         61         Stomore         LB         6.1         200         26         4         Oklahoma           CB         CB         CA         200         26         2         28         7         Outhers           CB         CB         CB         CB         6.1         200         20         21         21         22         21 <th21< th=""> <th21< th=""> <th21< th=""></th21<></th21<></th21<>									
ad         RB         51         David Bass         DE         6-4         266         22         R         Missouri Western St.           mm         CB         52         Omar Gaither         LB         6-1         234         28         7         Northwestern           F54         Billy Boyko         LB         6-2         240         22         R         Lehigh           m         F55         Sio Moore         LB         6-2         240         22         2         Sonopos State           m         F55         Sio Moore         LB         6-2         240         25         2         Sonopos State           F66         Negan Robinson         DE         6-4         255         22         R         Oklahoma           GB         59         Jon Condo         LS         6-3         300         24         1         Rhode Island           GB         61         Stefer Wisniewski         CIG         6-3         310         30         6         Colardo State           S         MR         65         Alke Parsons         CIG         6-4         315         2         R         Wastern Hinos           S         B <th>СВ</th> <td></td> <td></td> <td></td> <td></td> <td></td> <td></td> <td>5</td> <td></td>	СВ							5	
CB         53         Nick Reach         LB         6-1         224         28         7         Nothwestern           TP         55         Silv Boylo         LB         6-2         240         23         R         Connecticut           TP         55         Silv More         LB         6-1         240         23         R         Connecticut           T         TE         57         Keenan Clayton         DE         6-4         220         26         2         San Diago State           G         58         Rean Robitison         DE         6-4         226         22         R         Oklahoma State           G         58         Jan Condo         LL         6-5         246         31         7         Maryland           G         Repent State         DL         6-6         3         307         24         3         Rhores           G         Lemar Mady         G         6-6         310         22         R         Youngstown State           G         Lemar Mady         G         6-6         310         30         6         Colorado State           S         MR         65         Mare State         <	adRB	51		DE		256	22	R	
Ed.         Mach Made         Dis         Oracle         Dis         Oracle         Inclumestal           p         55         Sto Moore         LB         6-1         240         23         R         Connecticut           n         TE         56         Miles Burris         LB         6-1         240         25         2         Sam Diego State           Miles         Sam Robinson         DE         6-4         255         22         R         Oklahoma           B         Sam Rohnson         DE         6-4         255         22         R         Oklahoma           B         Sam Rohnson         DE         6-4         255         22         R         Oklahoma         State           B         Sam Rohnson         DE         6-5         300         24         1         Rhode Island           G         G         Grado         3307         24         3         Penn State           G         Grado         G         Grado         300         24         1         Rhode Island           G         Grado         G         Grado         310         30         G         Colorado           S         RB									
P         Exist Only Div         EB         6-1         240         25         T         Concentry           n         TE         56         Miles Burris         LB         6-2         240         25         2         San Diego State           n         TE         56         Miles Burris         LB         6-2         240         25         2         San Diego State           n         TE         50         Ancondo         LS         6-4         235         22         R         Oklahoma State           tren         DT         61         Stefen Wisniewski         C/G         6-3         3007         243         3         Rhode Island           00B         62         Jason Foster         G         6-5         310         30         6         Colorado State           wR         65         Mile Braiel         G         6-5         310         30         6         Colorado State           s         WR         65         Andrew Robiskie         C (G         6-4         316         22         2         Hildide           s         DB         66         Andrew Robiskie         C (G         6-1         277         24 <t< td=""><th></th><td>53</td><td></td><td></td><td></td><td></td><td></td><td></td><td></td></t<>		53							
56         Miles Buris         LB         6-2         240         25         2         San Diego State           LB         59         Ryan Robinson         DE         6-4         255         22         R         Oklahoma State           LB         59         Jon Condo         LS         6-3         245         31         7         Maryland           TE         60         Ryan Robinson         DE         6-4         255         22         R         Oklahoma State           CB         Siften Winniewski         CIG         6-3         300         24         1         Rhode Island           GB         Siften Winniewski         CIG         6-3         310         30         6         Colardo State           GB         Jason Foster         G         6-5         310         30         6         Colardo State           S         MR         65         Aarde Watsons         C/G         6-1         297         24         R         Western Illnois           S         RB         FA dex Parsons         C/G         6-4         316         25         2         Ustson           S         MR         FA dex Parsons         C/G         <	eP								
G         G									
1B         35         Avgan Hoomson         DE         0-4         255         22         R         Oxtandma State           mem         RB         60         Ryan Baker         DL         6-5         302         28         5         Purclue           mem         DT         61         Stefen Wisniewski         C/G         6-3         300         24         1         Rhode Island           MWR         63         Lamar Mady         G         6-2         315         22         R         YoungStownState           s         WR         65         Mike Bristel         G         6-5         310         30         6         Colorado State           s         MR         66         Andrew Robiskie         C         6         16         30         6         Colorado State           s         B6         Andrew Robiskie         C         6         16         31         9         Washington           s         DB         68         Jared Vielkheer         T         6-6         321         31         9         Washington           s         C/G         Tony Bergstrom         OL         6-5         310         27         2								4	Oklahoma
Image         60         Ryan Baker         DL         6-5         302         28         5         Purdule           0T         53 fefen Wisniewski         C/G         6-3         300         24         1         Rhode Island           0B         63         Lamar Mady         G         6-2         315         22         R         Youngstown State           s         WR         66         Andrew Robiskie         C         6-1         29         24         R         Western Illinois           s         RB         67         Alex Parsons         C/G         6-4         316         22         R         Western Illinois           s         MR         Brisiel         G         6-5         310         26         4         Hillsdale           c         C6         Alex Parsons         C/G         6-4         316         27         2         Utah           c         C/G         Tony Bergstrom         OL         6-5         310         27         2         Utah           c         C/G         Tony Bergstrom         OL         6-6         320         34         12         Colorado           c         Andre Gurode <th>LB</th> <td>58</td> <td></td> <td></td> <td></td> <td></td> <td></td> <td></td> <td></td>	LB	58							
Heil         AD         61         Stefen Wisniewski         C/G         6-3         307         24         3         Penn State           WR         63         Lamar Mady         G         6-2         315         22         R         Youngstown State           S         WR         65         Mike Brisiel         G         6-5         310         30         6         Colorado State           S         B6         Andrew Robiskie         C         6-1         297         24         R         Western Illinois           G7         Aek Parsons         C/G         6-4         316         25         2         Wistington           B         64         Jared Veldheer         T         6-6         321         26         4         Hilidale           C/G         70         Pengstrom         OL         6-5         310         27         2         Utah           71         Meneik Watson         T         6-5         310         27         2         Utah           72         Andre Gurode         OL         6-4         320         34         12         Colorado           73         John Wetzel         T         6-7	<u>TE</u>								
OB         52         Jason Poster         G         6-3         300         24         1         Nthole Island           WR         65         Mike Brisiel         G         6-5         310         300         6         Colorado State           S         IB         66         Mike Brisiel         G         6-5         310         300         6         Colorado State           S         IB         66         Andrew Robiskie         C         6-1         297         24         R         Western Illinois           G7         Andrew Robiskie         C         6-1         297         24         R         Western Illinois           G8         Jace Veldheer         T         6-6         321         31         9         Washington           B         67         Andre Gurode         OL         6-5         310         27         2         Ulah           Cf         Torny Bergstrom         OL         6-5         315         24         R         Florida State           Cf         Torny Bergstrom         OL         6-6         320         24         R         Worning           Cf         Tornory Bergstrom         OL         6-6					6-3			3	
WR         63         Lamar Mady         G         6-2         315         22         R         Youngstown State           s         MR         66         Mike Brislel         G         6-5         310         30         6         Colorado State           s         MR         66         Andrew Robiskie         C         6-1         297         24         R         Western Illinois           s         MR         66         Andrew Robiskie         C         6-1         297         24         R         Western Illinois           s         MR         66         Andrew Robiskie         C         6-1         297         24         R         Western Illinois           s         MR         61         Jared Veldheer         T         6-8         321         31         9         Washington           c         C         Grog system         OL         6-5         310         27         Utah         Hillsdale           c         C/G         Grod oc         OL         6-6         316         32         C         Colorado           c         G         Juno Cring'a sau         DT         6-6         285         28         2				G					
s         m. LB         66         Andrew Robiskie         C         6-1         297         24         R         Western Illinois           s         RB         67         Alex Parsons         C/G         6-4         316         25         2         USC           0         0         68         Jared Veldheer         T         6-8         321         26         4         Hillsdale           0         0         6.6         310         27         2         Utah           e         FB/RB         70         Tony Bergstrom         OL         6-5         310         27         2         Colorado           0.0         73         John Wetzel         T         6-7         315         22         R         Boton College           75         Bardon Bair         DL         6-6         285         28         2         Oregon           1         B         76         Lucas Nix         OL         6-5         320         32         1         Portland State           1         Myes Wade         DT         6-1         300         23         1         Portland State           1         Mychal Rivera         T	WR								
S         RB         67         Alex Parsons         C/G         6.4         316         25         2         USC           BB         G8         Jared Veldheer         T         6.6         321         26         4         Hillsdale           CB         CG         T         6.6         321         26         4         Hillsdale           CB         Marelik Watson         T         6.6         321         26         4         Hillsdale           CG         Marelik Watson         T         6.6         321         31         9         Washington           CG         Marelik Watson         T         6.6         315         24         R         Florida State           CG         Audre Gurode         OL         6.4         320         34         12         Colorado           M         DE         T         Marelik Watson         T         6.2         300         22         R         Wyoming           T         F         Brandon Bair         DL         6.6         320         23         Pritrida State           W         More State         DT         6.1         300         23         1         Portinal									
Bit         Bit <th></th> <td></td> <td></td> <td></td> <td></td> <td></td> <td></td> <td></td> <td></td>									
e         FB/RB         70         Tony Bergstrom         OL         6-5         310         27         2         Utah           C/G         71         Menelik Watson         T         6-5         315         24         R         Florida State           C/B         72         Andre Gurode         OL         6-4         320         34         12         Colorado           QB         73         John Wetzel         T         6-7         315         22         R         Boston College           TE         75         Brandon Bair         DL         6-6         285         28         2         Oregon           Te         76         Lucas Nix         OL         6-6         285         28         2         Oregon           M         T         Alex Barron         T         6-8         315         30         8         Florida State           w         C         78         Myles Wade         DT         6-1         300         23         1         Portiand State           w         8         Roi State Itrampite         T         6-5         310         26         3         Maryland           Mite         Stat	DB	68	Jared Veldheer	Т		321	26	4	Hillsdale
	OL							9	
CB         72         Andre Gurode         OL         6-4         320         34         12         Colorado           CB         73         John Wetzel         T         6-7         315         22         R         Boston College           TE         74         Kurt Taufaasau         DT         6-2         300         22         R         Wyoming           TE         75         Brandon Bair         DL         6-6         285         28         2         Oregon           M         DE         76         Lucas Nix         OL         6-5         320         23         1         Portland State           W         C         78         Myles Wade         DT         6-1         300         23         1         Portland State           M         WR         80         Rod Streater         WR         6-3         200         25         2         Temple           M         Wreat Gordon         TE         6-4         268         26         3         Miami           Maiani         Isaiah Williams         WR         6-2         201         26         1         Maryland           Mr         R         Sam McGuffle									
Algebra       T3       John Wetzel       T       6-7       315       22       R       Boston College         FB       T4       Kurt Taufa'sasu       DT       6-2       300       22       R       Wyoming         TE       T6       Brandon Bair       DL       6-6       285       28       2       Oregon         M       DE       T6       Lucas Nix       OL       6-5       320       23       2       Pittsburgh         M       DE       T7       Alex Barron       T       6-8       315       30       8       Florida State         W       C       C       Mychal Rivera       T       6-5       310       26       3       East Carolina         me       MR       Rod Streater       WR       6-3       200       25       2       Temple         M       Mychal Rivera       TE       6-4       268       26       3       Miami         M       S       Sisaiah Williams       WR       6-3       221       23       2       Arizona         M       Mychal Bite       WR       5-10       200       23       R       Rice       23       22 <t< td=""><th></th><td></td><td></td><td></td><td></td><td></td><td></td><td></td><td></td></t<>									
FB         74         Kurt Taufa saau         DT         6-2         300         22         R         Wyoning	QB	73	John Wetzel	Т	6-7	315	22	R	Boston College
LB         76         Lucas Nix         OL         6-5         320         23         2         Pittsburgh           w         DE         77         Alex Barron         T         6-8         315         30         8         Florida State           DB         78         Myles Wade         DT         6-1         300         23         1         Portland State           T         80         Rod Streater         WR         6-3         200         25         2         Temple           S         80         Rod Streater         WR         6-3         200         25         2         Temple           S         82         Richard Gordon         TE         6-4         268         26         3         Miami           M         83         Isaiah Williams         WR         6-2         201         26         1         Maryland           M         40         Juro Criner         WR         6-3         221         23         2         Arizona           WR         85         Sam McGuffie         WR         5-10         200         23         R         Rice           TraviontSession         WR         6-2	FB								Wyoming
n								2	Ditteburgh
www         C         78         Myles Wade         DT         6-1         300         23         1         Portland State           mte         DB         79         Willie Smith         T         6-5         310         26         3         East Carolina           DT         B0         Rod Streater         WR         6-3         200         25         2         Temple           DT         81         Mychal Rivera         TE         6-3         245         22         R         Tennessee           S         82         Richard Gordon         TE         6-4         268         26         3         Miani           X         RB         84         Juron Criner         WR         6-2         201         26         1         Maryland           K         MR         85         Sam McGuffie         WR         5-10         200         23         R         Rice           MR         84         Juron Criner         WR         6-2         195         24         1         Nevada           T         Travionte Session         WR         6-2         195         24         1         Nevada           DT         <	nDE								
Inte         WR         80         Rod Streater         WR         6-3         200         25         2         Temple	ewC						23	1	
DT         81         Mychal Rivera         TE         6-3         245         22         R         Tennessee           S         82         Richard Gordon         TE         6-4         268         26         3         Miami           V         RB         31         Isaiah Williams         WR         6-2         201         26         1         Maryland           MR         84         Juron Criner         WR         6-3         221         23         2         Arizona           WR         85         Sam McGuffie         WR         5-10         200         23         R         Rice           T         7         Travionte Session         WR         6-2         195         24         1         Nevada           MR         85         Sam McGuffie         WR         6-2         195         24         1         Nevada           MR         86         David Ausberry         TE         6-4         255         23         R         Colorado           B         Brian Leonhardt         TE         6-5         281         24         2         Penn State           MR         90         Pat Sims         DT									
S         Normation         TE         6.4         268         26         3         Miami           T         82         Richard Gordon         TE         6.4         268         26         3         Miami           X         RB         83         Isaiah Williams         WR         6.2         201         26         1         Maryland           X         RB         84         Juron Criner         WR         6.3         221         23         2         Arizona           X         RB         85         Sam McGuffie         WR         6.1         200         23         R         Rice           X         T         Travionte Session         WR         6.2         195         24         1         Nevada           DT         R         Travionte Session         WR         6.2         195         24         1         Nevada           DT         B         Birian Leonhardt         TE         6.4         265         22         R         Colorado           B         Pirick Kasa         T         T         90         Pat Sims         DT         6.2         310         27         5         Auburn									
T       83       Isaiah Williams       WR       6-2       201       26       1       Maryland         MR       84       Juron Criner       WR       6-3       221       23       2       Arizona         t       DT       85       Sam McGuffie       WR       6-1       200       23       R       Rice         t       DT       86       David Ausberry       TE       6-4       258       25       3       USC         T       T       Travionte Session       WR       6-2       195       24       1       Nevada         DT       B       Nick Kasa       TE       6-6       265       22       R       Colorado         B       Nick Kasa       DT       6-5       255       23       R       Bemidij State         DT       B       Brian Leonhardt       TE       6-5       255       23       R       Oclorado         #       MC       T       90       Pat Sims       DT       6-2       310       27       5       Auburn         #       Mc Crawford       DE       6-5       281       24       Penn State       2         # <t< td=""><th></th><td></td><td></td><td></td><td></td><td></td><td></td><td></td><td></td></t<>									
WR         84         Juron Criner         WR         6-3         221         23         2         Arizona           WR         85         Sam McGuffie         WR         5-10         200         23         R         Rice           T         85         Sam McGuffie         WR         5-10         200         23         R         Rice           T         86         David Ausberry         TE         6-4         258         25         3         USC           T         7         Travionte Session         WR         6-2         195         24         1         Nevada           DT         89         Brian Leonhardt         TE         6-5         255         23         R         Bernidji State           0         Pat Sims         DT         6-2         310         27         5         Auburn           r         90         Pat Sims         DT         6-2         2810         24         2         Penn State           0         Pat Sims         DT         6-3         310         23         R         Oklahoma           91         Jack Crawford         DE         6-4         270         29         7<	Ť							1	
t.       DT       86       David Ausberry       TE       6.4       258       25       3       USC									Arizona
T         Brian Leonhardt         TE         6-4         2-30         2-3         3         0-00           WR         87         Travionte Session         WR         6-2         195         24         1         Nevada           DT         Nick Kasa         TE         6-6         265         22         R         Colorado           Brian Leonhardt         TE         6-5         255         23         R         Bemidii State           0         Pat Sims         DT         6-5         255         23         R         Bemidii State           0         Pat Sims         DT         6-2         310         27         5         Auburn           91         Jack Crawford         DE         6-5         281         24         2         Penn State           92         Stacy McCee         DT         6-3         310         23         R         Oklahoma           93         Jason Hunter         DE         6-4         270         29         7         Appalachian State           93         Jason Hunter         LB         6-3         230         30         8         Tennessee           94         Kevin Burnett <td< td=""><th></th><td></td><td></td><td></td><td></td><td></td><td></td><td></td><td></td></td<>									
WR         88         Nick Kasa         TE         6-6         265         22         R         Colorado           DT         Brian Leonhardt         TE         6-5         255         23         R         Bemidij State           0         Pat Sims         DT         6-2         310         27         5         Auburn           x         T         91         Jack Crawford         DE         6-5         281         24         2         Penn State           90         Pat Sims         DT         6-3         310         23         R         Oklahoma           91         Jack Crawford         DE         6-5         281         24         2         Penn State           92         Stacy McCee         DT         6-3         310         23         R         Oklahoma           93         Jason Hunter         DE         6-4         270         29         7         Appalachian State           94         Kevin Burnett         LB         6-4         240         23         2         Nevada           96         Christo Bilukidi         DT         6-5         320         23         2         Georgia State	ΙΤ								
DT         89         Brian Leonhardt         TE         6-5         255         23         R         Bernidiji State           w         DT         90         Pat Sims         DT         6-2         310         27         5         Auburn           90         Pat Sims         DT         6-2         310         27         5         Auburn           91         Jack Crawford         DE         6-5         281         24         2         Penn State           92         Stacy McGee         DT         6-3         310         23         R         Oklahoma           92         Stacy McGee         DT         6-3         310         23         R         Oklahoma           93         Jason Hunter         DE         6-4         270         29         7         Appalachian State           94         Kevin Burnett         LB         6-4         240         23         2         Nevada           1fen.         CG         96         Christo Bilukidi         DT         6-5         320         23         2         Georgia State           1fen.         CG         97         Andre Carter         DE         6-4         260 <th></th> <td></td> <td></td> <td></td> <td></td> <td></td> <td></td> <td></td> <td></td>									
k         T         300         Patismis         D1         6-2         310         27         5         Aubuli Aubuli           T         T         91         Jack Crawford         DE         6-5         281         24         2         Penn State           92         Stacy McGee         DT         6-3         310         23         R         Oklahoma           93         Jason Hunter         DE         6-4         270         29         7         Appalachian State           94         Kevin Burnett         LB         6-3         230         30         8         Tennessee           95         Kaelin Burnett         LB         6-4         240         23         2         Nevada           fen.         C/G         96         Christo Bilukidi         DT         6-5         320         23         2         Georgia State           les         DB         97         Andre Carter         DE         6-4         260         34         13         California           98         Vance Walker         DT         6-2         305         26         5         Georgia Tech           99         Lamarr Houston         DE	DT	89	Brian Leonhardt	TE	6-5	255	23	R	Bemidji State
T         91         Jack Clawford         DE         6-3         261         24         2         Permissing         Permissing           CB         92         Stacy McGee         DT         6-3         310         23         R         Oklahoma           93         Jason Hunter         DE         6-4         270         29         7         Appalachian State           94         Kevin Burnett         LB         6-3         230         30         8         Tennessee           0B         95         Kaelin Burnett         LB         6-4         240         23         2         Nevada           0B         6         Christo Bilukidi         DT         6-5         320         23         2         Georgia State           1es         DB         6-4         260         34         13         California           98         Vance Walker         DT         6-2         305         26         5         Georgia Tech           99         Lamarr Houston         DE         6-3         300         26         4         Texas								5	
CB         32         Stady McGebe         D1         6-3         310         23         R         Oklaholita           e	T								
e         MR         94         Kevin Burnett         LB         6-3         230         30         8         Tennessee           OB         95         Kaelin Burnett         LB         6-4         240         23         2         Nevada           OB         96         Christo Bilukidi         DT         6-5         320         23         2         Georgia State           les         DB         97         Andre Carter         DE         6-4         260         34         13         California           98         Vance Walker         DT         6-2         305         26         5         Georgia Tech           99         Lamarr Houston         DE         6-3         300         26         4         Texas								7	
OB         95         Kaelin Burnett         LB         6-4         240         23         2         Nevada           fen.        C/G         96         Christo Bilukidi         DT         6-5         320         23         2         Georgia State           les.        DB         97         Andre Carter         DE         6-4         260         34         13         California           98         Vance Walker         DT         6-2         305         26         5         Georgia Tech           99         Lamarr Houston         DE         6-3         300         26         4         Texas		94	Kevin Burnett	LB		230	30	8	
fen			Kaelin Burnett			240			Nevada
Jes         DE         6-4         260         34         13         California           98         Vance Walker         DT         6-2         305         26         5         Georgia Tech           99         Lamarr Houston         DE         6-3         300         26         4         Texas	efenC/G								
99 Lamarr Houston DE 6-3 300 26 4 Texas	lesDB								
	S								

## **OAKLAND RAIDERS COACHING STAFF**

#### Dennis Allen (Head Coach)

Definits Alter (Head Codaci) Bobby April (Special teams coordinator), Keith Burns (assistant special teams), John DeFilippo (quarterbacks), Ted Gilmore (wide receivers), John Grieco (assistant strength and conditioning), Justin Griffith (quality control - offense), Nick Holz (offensive assistant), Mark Hutson (tight ends), Clayon Lopez (defensive backs), Johnnie Lynn (defensive backs), Al Miller (strength and conditioning), Greg Olson (offensive coordinator), Bob Sanders (lunebackers), Eric Sanders (quality control - defense), Al Saunders (senior offensive assistant), Kelly Skipper (running backs), Travis Smith (defensive assistant), Tony Sparano (assistant head coach/offensive line), Jason Tarver (defensive coordinator), Terrell Williams (defensive line).

## **DALLAS COWBOYS**

NAME

Albright, Alex.

Arkin, David.

Austin, Miles

Beasley, Cole.

Benford, Tim.

Brewer, Xavier

Brvant, Dez.

Carr, Brandon

Carter, Bruce.

Church, Barry,

Coale, Danny.

Cochart, Colin

Cook, Rvan.

Costa, Phil.

Cohen Landon

Coughman, Edawn

Crawford, Tyrone

Dominguez, Ray

Dunbar, Lance .

Durant, Justin.

Escobar, Gavin

Frampton, Eric

Free, Doug.

Green, Jared

Hamilton, Jakar

Hanna, James.

Harris, Dwayne

Hatcher Jason

Holloman, DeVonte

Havden, Nick

Jackson, Toby

Johnson, Matt

Jones, Chris..

Lacey, Deon.

Leary, Ronald,

Livings, Nate.

Long, Jerome.

Magee, Brandon

McCray, Danny

McSurdy, Caleb

Moore, Sterling

Murray, DeMarco

Nelson, James.

Parnell, Jermey

Pellerin, Micah

Pendleton, Jeris

Randle, Joseph

Ratliff, Jay ..

Reed, Taylor.

Rogers, Éric.

Rosario, Dante

Selvie, George.

Scandrick, Orlando

Romo, Tony

Sims, Ernie

Smith, Andre.

Smith, Tyron.

Spencer, Anthony

Stephens, Nick.

Tanner, Phillip

Tanney, Alex... Taylor, Monte

Underwood Brandon

Ware, DeMarcus

Weems, Darrion

Williams, Terrance

Webb, B.W.

Wilber, Kyle ..

Witten, Jason.

Wilcox, J.J.

Olson, Jeff.

Orton, Kyle.

Lee. Sean

Kowalski, Kevin

Ladouceur, Louis-Philippe

Lawrence, Cameron

Lawrence, Kendial.

Lissemore, Sean..

Heath, Jeff

Frederick, Travis

Claiborne, Morris

Bell, Demetress

Benton, Spencer.

Bernadeau, Mackenzy

Bailey, Dan.

Bass, Ben

Amos Anthony

Anderson, Jackson

Armstrong, Anthony

Allen, Will.

POS

..LB

WR

.LS

. G

WR

.WR

k

DE

.WR

.WR

F

. G

..CB .WR

CB

.LB

S

.CB

WR

TE

. D1

.DE

. G

.RB

.LB TE

\_ <

WR

ΤE

WR

DT

. D1

.LB

..S

..C/G

.LB .LS

.LB

.RB

. G

.LB

NT

(-

.LB

.LB

CB

.RB

G

.QB

. DT

.RB .DT

.LB

.WR

.QB .TE

ĊВ

.DE

.LB TE

.DE

.QB .RB

.QB .DE .CB

.DE

.CB

.DE

S

WR

. TE

. D1

DF

	UA							
NO	NAME	POS	HT	WT	AGE	EXP	COLLEGE	
2	Spencer Benton	P	6-1	187	24	R	Clemson	
3	Nick Stephens	QB	6-3	221	26	1	Tarleton State	NO
5	Dan Bailey	K	6-0	191	25	3	Oklahoma State	55
6	Chris Jones	Р	6-0	197	24	2	Carson Newman	26
7	Alex Tanney	QB	6-4	220	25	1	Monmouth	10
9	Tony Romo	QB	6-2	236	33	11	Eastern Illinois	44
10	Anthony Amos	WR	5-11	178	23	R	Middle Tennessee St	62
11	Cole Beasley	WR	5-8	180	24	2	Southern Methodist	13
13	Anthony Armstrong	WR	5-11	184	30	4	West Texas A&M	19
14	Eric Rogers	WR	6-3	210	22	R	Cal Lutheran	5
16	Tim Benford	WR	5-11	193	23	1	Tennessee Tech	79
17	Dwayne Harris	WR	5-10	207	25	3	East Carolina	11
18	Kyle Orton	QB	6-4	228	30	9	Purdue	74
19	Miles Austin	WR	6-2	216	29	8	Monmouth	16 2
20	B.W. Webb	CB	5-11	178	23	<u>R</u>	William & Mary	73
21	Sterling Moore	CB	5-10	199	23	3	Southern Methodist	33
23	Brandon Underwood	CB	6-1	190	27	3	Cincinnati	88
24	Morris Claiborne	CB	5-11	190	23	2	Louisiana State	39
25	Lance Dunbar	RB	5-8	188	25	2	North Texas	54
26	Will Allen	S	6-1	203	31	10	Ohio State	42
27	J.J. Wilcox	S	6-0	217	22	R	Georgia Southern	24
28	Kendial Lawrence	RB	5-9	193	22	R	Missouri	81
29	DeMarco Murray	RB	6-0	219	25	3	Oklahoma	86
31	Micah Pellerin Orlando Seandrick	S	6-0 5 10	192	24 26	1 6	Hampton Roise State	92
32	Orlando Scandrick	CB	5-10	195			Boise State	63
33	Xavier Brewer	CB	5-10	194	23	R	Clemson Middle Tennessee St	67
34 35	Phillip Tanner	RB RB	5-10 6-0	208 198	25 21	3 R	Middle Tennessee St	76
35 37	Joseph Randle Matt Johnson	кв S	6-0 6-1	212	21	R 2	Oklahoma State Eastern Washington	98
37 38	Jeff Heath	S	6-1	212	24 22	R	Saginaw Valley State	66
<u>30</u> 39	Brandon Carr	CB	6-0	209	22	<u> </u>	Grand Valley State	25
39 40	Danny McCray	S	6-1	200	25	4	Louisiana State	52
40 41	Eric Frampton	S	5-11	202	25 29	4 7	Washington State	89
41	Barry Church	0	5-11 6-2	202	29 25	4	Toledo	41 70
42	Jakar Hamilton	S S	5-11	195	23	R R	South Carolina State	68
43	Jackson Anderson	LS	6-3	247	23	R	Duke	68 85
44	Deon Lacev	LB	6-1	225	23	R	West Alabama	43
46	Brandon Magee	LB	5-11	224	22	R	Arizona State	84
48	Cameron Lawrence	LB	6-2	234	22	R	Mississippi State	17
50	Sean Lee	LB	6-2	234	27	4	Penn State	97
51	Kyle Wilber	DE	6-4	250	24	2	Wake Forest	96
52	Justin Durant	LB	6-1	228	27	7	Hampton	38
54	Bruce Carter	LB	6-2	246	25	3	North Carolina	57
55	Alex Albright	LB	6-5	254	25	3	Boston College	64
56	Caleb McSurdy	LB	6-1	237	23	ĭ	Montana	37
57	DeVonte Holloman	LB	6-2	242	22	Ř	South Carolina	6
58	Taylor Reed	LB	5-11	236	22	R	Southern Methodist	60
59	Ernie Sims	LB	6-0	233	28	8	Florida State	45
60	Kevin Kowalski	C/G	6-4	298	24	3	Toledo	91
61	James Nelson	Т	6-7	355	22	R	UTEP	48
61	Monte Taylor	DE	6-4	283	24	1	Cincinnati	28
62	David Arkin	G	6-5	310	25	2	Missouri State	65
63	Ryan Cook	C/G	6-6	331	30	8	New Mexico	50
64	Toby Jackson	DE	6-5	257	23	R	Central Florida	95 71
65	Ronald Leary	G	6-3	331	24	1	Memphis	99
66	Ray Dominguez	G	6-4	328	25	1	Arkansas	99 46
67	Phil Costa	С	6-3	302	26	4	Maryland	40
68	Doug Free	Т	6-6	325	29	7	Northern Illinois	56
69	Jeff Ölson	G	6-4	282	22	R	Texas Christian	21
70	Travis Frederick	C	6-3	311	22	<u>R</u>	Wisconsin	29
71	Nate Livings	G	6-4	320	31	6	Louisiana State	61
72	Jeris Pendleton	DT	6-2	334	29	2	Ashland	69
73	Mackenzy Bernadeau	Ģ	6-4	333	27	6	Bentley	18
74	Demetress Bell	Ţ	6-5	311	29	5	Northwestern State	78
<u>75</u> 76	Darrion Weems	<u> </u>	6-5	308	24	1	Oregon	31
	Edawn Coughman	Ţ	6-4	313	25	1	Shaw	72
77	Tyron Smith	Ţ	6-5	318	22	3	Southern California	35
78	Jermey Parnell	T	6-6	307	27	4	Mississippi	90
79	Ben Bass Dante Posario	DE	6-5	294	23	2 7	Texas A&M	58
80	Dante Rosario	TE	6-3	242	28		Oregon Virginia Tach	14
81	Danny Coale	WR	6-0	187	25	1	Virginia Tech	9 80
82	Jason Witten	TE	6-6	261	31	11	Tennessee	80 32
83 84	Terrance Williams	WR	6-2	200	23 24	R	Baylor	32 98
84 85	James Hanna	TE WR	6-4 6-1	250 186	24 24	2 1	Oklahoma Southern University	98 59
85 86	Jared Green	TE	6-4	249	24 26	2		59 87
00 87	Colin Cochart Andre Smith	TE	6-4 6-5	249 270	20 24	2	South Dakota State Virginia Tech	77
67 88		WR	6-2	270	24 24	4	Oklahoma State	93
88 89	Dez Bryant Gavin Escobar	TE	6-2 6-6	222	24 22	4 R	San Diego State	3
89 <u>90</u>		DT	ь-ь 6-4			R 9		34
<u>90</u> 91	Jay Ratliff Louis-Philippe Ladouceur	LS	<u>6-4</u> 6-5	<u>303</u> 259	<u>31</u> 32	9	<u>Auburn</u> California	7
91 92	Louis-Philippe Ladouceur Landon Cohen	DT	6-5 6-1	259 300	32 27	95	Ohio	61
92 93		DE	6-3	262	27	5 7	Purdue	23
93 94	Anthony Spencer DeMarcus Ware	DE	6-3 6-4	262	29 31	9	Troy	94
94 95	Sean Lissemore	NT	6-4 6-3	256 314	25	9 4	William & Mary	20
<u>95</u> 96	Nick Hayden	DT	6-4	301	25	6	William & Wary Wisconsin	75
96 97	Jason Hatcher	DT	6-6	299	31	8	Grambling State	51
97	Tyrone Crawford	DE	6-4	299	23	2	Boise State	27
98 98	George Selvie	DE	6-4 6-4	204	23	4	South Florida	83
99	Jerome Long	DE	6-4	297	20	1	San Diego State	82
		21		201			San Diogo Gialo	

#### **DALLAS COWBOYS COACHING STAFF**

Jason Garrett (Head Coach)

Joe Baker (ast. secondary), Brett Bech (asst. strength and conditioning), Rich Bisaccia (special teams coordinator), Ben Bloom (defensive quality control/linebackers), Chris Boniol (asst. special teams/kickers), Dave Borgonzi (offensive asst.), Gary Brown (running backs), Bill Callahan (offensive coordinator/offensive line), Derek Dooley (wide receivers), Matt Eberflus (linebackers), Jerome Henderson (secondary), Monte Kiffn (defensive coordinator), Lett (defensive asst./defensive line), Rod Marinelli (defensive line), Monte Kiffn (defensive quality control/wide receivers), Wes Phillips (tight ends), Frank Pollack (asst. offensive line), Kendall Smith (asst. strength and conditioning), Wade Wilson (quarterbacks), Mike Woicik (strength and conditioning coordinator).

## **National Football League Game Summary**

NFL Copyright © 2013 by The National Football League. All rights reserved. This summary and play-by-play is for the express purpose of assisting media in their coverage of the game; any other use of this material is prohibited without the written permission of the National Football League. Updated: 8/11/2013

	ay, 8/9/2013		Da	allas Cowboys a			iders		Start	Time: 7:08 I	
				at O.co Coliseu		A					
				Game Day	Weather —		<b>–</b> (200 <b>–</b>				
	ather: Overcast tdoor on Turf: Grass						Temp: 62° F	(16.7° C) Humidity	-	Wind: West r Weather: C	
ayeu Ou				015				C C	Juluooi	Weather. C	vercas
ſ	Referee: Vinovich, Bill (5	52)		Umpire: King,	Paul (121)		F	lead Linesman: Mell	o lim (	(48)	
	e Judge: Mapp, Julian (1	,		Side Judge: Jimmy				Field Judge: Stev		. ,	
	k Judge: Jim Quirk (63)		I	Replay Official: Bill Sp	. ,					- ()	
				Line	ups ———						
	Dal	las Cowboys			.up5		ſ	akland Raiders			
	Offense	ias comboys	De	efense			Offense		C	Defense	
WR	88 D.Bryant	LDE	98 G.S	Selvie	WR	17	D.Moore	RE	97 A	.Carter	
	82 J.Witten		96 N.H		LT		J.Veldheer			C.Bilukidi	
LT	77 T.Smith		97 J.H	•	LG	70	T.Bergstrom	NT	92 S	S.McGee	
LG	65 R.Leary	RDE	94 D.V	Ware	С	61	S.Wisniewski	LE	93 J.	.Hunter	
С	70 T.Frederick	SLB	52 J.D	Durant	G	65	M.Brisiel	WLB	94 K	e.Burnett	
RG	73 M.Bernadeau	MLB	50 S.L	_ee	RT	69	K.Barnes	MLB	53 N	I.Roach	
RT	68 D.Free	WLB	54 B.C	Carter	TE	82	R.Gordon	SLB	55 S	6.Moore	
WR	19 M.Austin	LCB	39 B.C	Carr	WR	80	R.Streater	RCB	31 T	.Porter	
WR	17 D.Harris	RCB	32 0.5	Scandrick	QB	15	M.Flynn	LCB	21 M	1.Jenkins	
QB	9 T.Romo	FS	42 B.C	Church	RB	20	D.McFadden	FS	24 C	C.Woodson	
	29 D.Murray	SS	26 W./	Allen	FB	45	M.Reece	SS	33 T	.Branch	
					i						
/R 11 C.B 8 K.Ortor .Dunbar,	ephens, K 5 D.Bailey, P 6 Beasley, WR 13 A.Armstr n, CB 20 B.Webb, CB 21 S 27 J.Wilcox, RB 28 K.I	ong, WR 14 E.R S.Moore, CB 23 Lawrence, DB 31	A.Tanne .ogers, W B.Under 1 M.Pelle	WR 16 T.Benford, QB rwood, RB 25 erin, CB 33 X.Brewer,	K 3 E.Carmo C.Vernon, W J.Cribbs, WR 26 U.Young,	na, F /R 10 (R 18 (RB 2	) G.Jenkins, K A.Holmes, WR 27 R.Jennings,	- <b>Substitutions</b> B 6 T.Pryor, P 7 M.K 11 S.Janikowski, QB 19 B.Butler, CB 22 DB 28 P.Adams, DE	14 M.M T.Jones 3 29 B.F	McGloin, WR s, CB 23 J.Ha Ross, RB 30	16 Inson,
VR 11 C.B 8 K.Ortor .Dunbar, B 34 P.Ta .Frampto .Lawrenc .Reed, LE .Jackson, 76 E.Cou .Hanna, V	ephens, K 5 D.Bailey, P 6 Beasley, WR 13 A.Armstr n, CB 20 B.Webb, CB 21 S 27 J.Wilcox, RB 28 K.I anner, RB 35 J.Randle, S on, S 43 J.Hamilton, LB 4 ce, DE 51 K.Wilber, LB 56 B 59 E.Sims, DE 61 J.Flei , G 64 D.Godfrey, C 67 P ughman, DE 79 B.Bass, WR 85 J.Green, TE 87 A. ohen, DT 95 S.Lissemore	5 C.Jones, QB 7 ong, WR 14 E.R S.Moore, CB 23 Lawrence, DB 31 5 38 J.Heath, S 4 5 D.Lacey, LB 4 6 C.McSurdy, LB tcher, T 61 J.Ne P.Costa, DT 72 J. TE 80 D.Rosario Smith, TE 89 G. e, DE 98 T.Craw	A.Tanne ogers, W B.Under 1 M.Pelle 40 D.McC 6 B.Mag 57 D.Hc Ison, G 6 .Pendletc , WR 81 Escobar, ford, DT	ey, WR 10 A.Amos, WR 16 T.Benford, QB rrwood, RB 25 erin, CB 33 X.Brewer, Cray, S 41 gee, LB 48 olloman, LB 58 62 D.Arkin, DE 64 con, T 75 D.Weems, D.Coale, TE 84 c, LS 91 L.Ladouceur, F 99 J.Long	K 3 E.Carmo C.Vernon, W J.Cribbs, WR 26 U.Young, D.Williams, F CB 37 C.Cas S.Johnson, L D.Bass, LB 5 DL 60 R.Bak A.Parsons, C DT 78 M.Wa J.Criner, WR	na, F (R 10 (R 10 (R 18) (R 10 (R 10) (R 10)	<ul> <li>G.Jenkins, K</li> <li>A.Holmes, WR</li> <li>T.R.Jennings,</li> <li>J.Stewart, RI</li> <li>B 38 C.Nelms</li> <li>E.Harper, TE</li> <li>Gaither, LB 57</li> <li>G J.Foster, C</li> <li>A.Gurode, T</li> <li>T 79 W.Smith,</li> <li>S.McGuffie, TE</li> <li>Leonhardt, DE</li> </ul>	B 6 T.Pryor, P 7 M.K 11 S.Janikowski, QB 19 B.Butler, CB 22 DB 28 P.Adams, DE 8 34 L.Murray, CB 33 , CB 39 M.White, FB 48 J.Mastrud, FB/RE K.Clayton, DE 58 R. G 63 L.Mady, C 66 A 73 J.Wetzel, DT 74 k TE 81 M.Rivera, WR 86 D.Ausberry, WR 91 J.Crawford, LB 9	14 M.N T.Jones 3 29 B.F 5 C.Che 40 J.H 3 49 J.C Robins Robiski (Taufa' & 83 I.W 87 T.S 05 K.Bu	AcGloin, WR s, CB 23 J.Ha Ross, RB 30 ekwa, S 36 R oese, S 42 Dlawale, DE Jawale, DE Son, LS 59 J.( ie, C/G 67 'asau, T 77 <i>A</i> Villiams, WR ession, TE 8 rnett	16 inson, .Smith 51 Condo, A.Barrc 84
VR 11 C.B 8 K.Ortor .Dunbar, B 34 P.Ta Frampto C.Lawrenc .Reed, LE .Jackson, 76 E.Cou .Hanna, V DT 92 L.Co	ephens, K 5 D.Bailey, P 6 Beasley, WR 13 A.Armstr n, CB 20 B.Webb, CB 21 S 27 J.Wilcox, RB 28 K.I anner, RB 35 J.Randle, S an, S 43 J.Hamilton, LB 4 e, DE 51 K.Wilber, LB 56 B 59 E.Sims, DE 61 J.Fle , G 64 D.Godfrey, C 67 P ughman, DE 79 B.Bass, WR 85 J.Green, TE 87 A. ohen, DT 95 S.Lissemore	6 C.Jones, QB 7 rong, WR 14 E.R S.Moore, CB 23 Lawrence, DB 31 5 38 J.Heath, S 4 5 D.Lacey, LB 4 5 C.McSurdy, LB tcher, T 61 J.Ne P.Costa, DT 72 J. TE 80 D.Rosario Smith, TE 89 G. e, DE 98 T.Craw	A.Tanne ogers, W B.Under 1 M.Pelle 40 D.McC 6 B.Mag 57 D.H (son, G 6 Son, G 6 .Pendletc , WR 81 Escobar, ford, DT	ey, WR 10 A.Amos, WR 16 T.Benford, QB rwood, RB 25 erin, CB 33 X.Brewer, Cray, S 41 gee, LB 48 olloman, LB 58 62 D.Arkin, DE 64 con, T 75 D.Weems, D.Coale, TE 84 ; LS 91 L.Ladouceur, F 99 J.Long	K 3 E.Carmo C.Vernon, W J.Cribbs, WR 26 U.Young, D.Williams, F CB 37 C.Cas S.Johnson, L D.Bass, LB 5 DL 60 R.Bak A.Parsons, C DT 78 M.Wa J.Criner, WR N.Kasa, TE 8	na, F (R 10) (RB 2) (RB 3) (ey, C (B 47) (2 0, C (C) (2 0, C) (2 0, C (C) (2 0, C) (2 0, C	G.Jenkins, K A.Holmes, WR 27 R.Jennings, 2 J.Stewart, RI 38 38 C.Nelms 2 E.Harper, TE Gaither, LB 57 5 62 J.Foster, C 2 A.Gurode, T 5 79 W.Smith, 5.McGuffie, TE Leonhardt, DE	B 6 T.Pryor, P 7 M.K 11 S.Janikowski, QB 19 B.Butler, CB 22 DB 28 P.Adams, DE 34 L.Murray, CB 32 (CB 39 M.White, FB 48 J.Mastrud, FB/RE K.Clayton, DE 58 R. 6 63 L.Mady, C 66 A 73 J.Wetzel, DT 74 K TE 81 M.Rivera, WR 86 D.Ausberry, WR 91 J.Crawford, LB 9 <b>Did Not Play</b>	14 M.N T.Jones 3 29 B.F 5 C.Che 40 J.H 3 49 J.C Robins Robiski (Taufa' 8 3 I.W 83 I.W 87 T.S 5 K.Bu	AcGloin, WR c, CB 23 J.Ha Ross, RB 30 ekwa, S 36 R oese, S 42 Dlawale, DE con, LS 59 J.0 ie, C/G 67 'asau, T 77 A Villiams, WR ession, TE 8 rnett	16 Inson, Smith 51 Condo, A.Barro 84 8
VR 11 C.B 8 K.Ortor .Dunbar, B 34 P.Ta .Frampto .Lawrenc .Jackson, 76 E.Cou .Hanna, V DT 92 L.Co .B 24 M.C .Kowalski	ephens, K 5 D.Bailey, P 6 Beasley, WR 13 A.Armstr n, CB 20 B.Webb, CB 21 S 27 J.Wilcox, RB 28 K.I anner, RB 35 J.Randle, S on, S 43 J.Hamilton, LB 4 ce, DE 51 K.Wilber, LB 56 B 59 E.Sims, DE 61 J.Flei , G 64 D.Godfrey, C 67 P ughman, DE 79 B.Bass, WR 85 J.Green, TE 87 A. ohen, DT 95 S.Lissemore	6 C.Jones, QB 7 rong, WR 14 E.R S.Moore, CB 23 Lawrence, DB 31 5 38 J.Heath, S 4 5 D.Lacey, LB 4 6 C.McSurdy, LB tcher, T 61 J.Ne 2.Costa, DT 72 J. TE 80 D.Rosario Smith, TE 89 G. e, DE 98 T.Craw <b>id Not Play</b> — n, LS 44 J.Ander Dominguez, G 71	A.Tanne ogers, W B.Under 1 M.Pelle 40 D.McC 6 B.Mag 57 D.Hc Ison, G 6 Pendletc Ford, DT Fscobar, ford, DT	ey, WR 10 A.Amos, WR 16 T.Benford, QB rwood, RB 25 erin, CB 33 X.Brewer, Cray, S 41 gee, LB 48 olloman, LB 58 62 D.Arkin, DE 64 con, T 75 D.Weems, D.Coale, TE 84 ; LS 91 L.Ladouceur, F 99 J.Long	K 3 E.Carmo C.Vernon, W J.Cribbs, WR 26 U.Young, D.Williams, f CB 37 C.Cas S.Johnson, L D.Bass, LB 5 DL 60 R.Bak A.Parsons, C DT 78 M.Wa J.Criner, WR N.Kasa, TE 8	na, F (R 100 RB 2 RB 3 ey, E B 47 2 0. F (R 47 2 0. C (R 7 2 de, T 85 8 39 B. (A, CE 7 1 M.	G.Jenkins, K A.Holmes, WR Z7 R.Jennings, 2 J.Stewart, RI B 38 C.Nelms E.Harper, TE Gaither, LB 57 G 62 J.Foster, G A.Gurode, T 7 79 W.Smith, S.McGuffie, TE Leonhardt, DE 3 25 D.Hayden Watson, DL 7	B 6 T.Pryor, P 7 M.K 11 S.Janikowski, QB 19 B.Butler, CB 22 DB 28 P.Adams, DE 8 34 L.Murray, CB 33 , CB 39 M.White, FB 48 J.Mastrud, FB/RE K.Clayton, DE 58 R. G 63 L.Mady, C 66 A 73 J.Wetzel, DT 74 k TE 81 M.Rivera, WR 86 D.Ausberry, WR 91 J.Crawford, LB 9	14 M.N T.Jones 3 29 B.F 5 C.Che 40 J.H 3 49 J.C Robins Robiski (.Taufa' 8 83 I.W 87 T.S 95 K.Bu 3 54 B.E	AcGloin, WR s, CB 23 J.Ha Ross, RB 30 ekwa, S 36 R oese, S 42 Dlawale, DE 1 son, LS 59 J.( ie, C/G 67 'asau, T 77 A Villiams, WR ession, TE 8 rnett Boyko, LB 56	16 inson, .Smith 51 Condo, 84 8
VR 11 C.B 8 K.Ortor .Dunbar, .B 34 P.Ta .Frampto .Lawrenc .Jackson, 76 E.Cou .Hanna, V DT 92 L.Co .B 24 M.C .Kowalski	ephens, K 5 D.Bailey, P 6 Beasley, WR 13 A.Armstr n, CB 20 B.Webb, CB 21 S 27 J.Wilcox, RB 28 K.I anner, RB 35 J.Randle, S on, S 43 J.Hamilton, LB 4 e, DE 51 K.Wilber, LB 56 B 59 E.Sims, DE 61 J.Flei , G 64 D.Godfrey, C 67 P ughman, DE 79 B.Bass, WR 85 J.Green, TE 87 A. ohen, DT 95 S.Lissemore Daiborne, S 37 M.Johnso i, G 63 R.Cook, G 66 R.E WR 83 T.Williams, TE 86	6 C.Jones, QB 7 rong, WR 14 E.R S.Moore, CB 23 Lawrence, DB 31 5 38 J.Heath, S 4 5 D.Lacey, LB 4 6 C.McSurdy, LB tcher, T 61 J.Ne 2.Costa, DT 72 J. TE 80 D.Rosario Smith, TE 89 G. e, DE 98 T.Craw <b>id Not Play</b> — n, LS 44 J.Ander Dominguez, G 71	A.Tanne ogers, W B.Under 1 M.Pelle 40 D.McC 6 B.Mag 57 D.Hc Ison, G 6 Pendletc Ford, DT Fscobar, ford, DT	ey, WR 10 A.Amos, WR 16 T.Benford, QB rwood, RB 25 erin, CB 33 X.Brewer, Cray, S 41 gee, LB 48 olloman, LB 58 62 D.Arkin, DE 64 con, T 75 D.Weems, D.Coale, TE 84 ; LS 91 L.Ladouceur, F 99 J.Long	K 3 E.Carmo C.Vernon, W J.Cribbs, WR 26 U.Young, D.Williams, f CB 37 C.Cas S.Johnson, L D.Bass, LB 5 DL 60 R.Bak A.Parsons, C DT 78 M.Wa J.Criner, WR N.Kasa, TE 8 WR 12 J.For M.Burris, T 7	na, F (R 100 RB 2 RB 3 ey, E B 47 2 0. F (R 47 2 0. C (R 7 2 de, T 85 8 39 B. (A, CE 7 1 M.	G.Jenkins, K A.Holmes, WR Z7 R.Jennings, 2 J.Stewart, RI B 38 C.Nelms E.Harper, TE Gaither, LB 57 G 62 J.Foster, G A.Gurode, T 7 79 W.Smith, S.McGuffie, TE Leonhardt, DE 3 25 D.Hayden Watson, DL 7	B 6 T.Pryor, P 7 M.K 11 S.Janikowski, QB 19 B.Butler, CB 22 DB 28 P.Adams, DE 34 L.Murray, CB 32 , CB 39 M.White, FB 48 J.Mastrud, FB/RE K.Clayton, DE 58 R. 6 3 L.Mady, C 66 A 73 J.Wetzel, DT 74 k TE 81 M.Rivera, WR 86 D.Ausberry, WR 91 J.Crawford, LB 9 - <b>Did Not Play</b> — 1, LB 50 K.Maiava, LE	14 M.N T.Jones 3 29 B.F 5 C.Che 40 J.H 3 49 J.C Robins Robiski (.Taufa' 8 83 I.W 87 T.S 95 K.Bu 3 54 B.E	AcGloin, WR s, CB 23 J.Ha Ross, RB 30 ekwa, S 36 R oese, S 42 Dlawale, DE 1 son, LS 59 J.( ie, C/G 67 'asau, T 77 A Villiams, WR ession, TE 8 rnett Boyko, LB 56	16 inson, .Smith 51 Condo, 84 8
VR 11 C.B 8 K.Ortor .Dunbar, B 34 P.Ta .Frampto .Lawrenc .Jackson, 76 E.Cou .Hanna, V DT 92 L.Co .B 24 M.C .Kowalski	ephens, K 5 D.Bailey, P 6 Beasley, WR 13 A.Armstr n, CB 20 B.Webb, CB 21 S 27 J.Wilcox, RB 28 K.I anner, RB 35 J.Randle, S on, S 43 J.Hamilton, LB 4 e, DE 51 K.Wilber, LB 56 B 59 E.Sims, DE 61 J.Flei , G 64 D.Godfrey, C 67 P ughman, DE 79 B.Bass, WR 85 J.Green, TE 87 A. ohen, DT 95 S.Lissemore Daiborne, S 37 M.Johnso i, G 63 R.Cook, G 66 R.E WR 83 T.Williams, TE 86	6 C.Jones, QB 7 ong, WR 14 E.R S.Moore, CB 23 Lawrence, DB 31 5 38 J.Heath, S 4 5 D.Lacey, LB 4 6 C.McSurdy, LB tcher, T 61 J.Ne P.Costa, DT 72 J. TE 80 D.Rosario Smith, TE 89 G. e, DE 98 T.Craw <b>id Not Play</b> — n, LS 44 J.Ander Ominguez, G 71 6 C.Cochart, DT 9 <b>Not Active</b> —	A.Tanne ogers, W B.Under I M.Pelle 40 D.McC 6 B.Mag 57 D.Hc Ison, G 6 .Pendletc , WR 81 Escobar, ford, DT rson, LB L N.Living 90 J.Ratl	ey, WR 10 A.Amos, WR 16 T.Benford, QB erwood, RB 25 erin, CB 33 X.Brewer, Cray, S 41 gee, LB 48 olloman, LB 58 62 D.Arkin, DE 64 con, T 75 D.Weems, D.Coale, TE 84 c, LS 91 L.Ladouceur, F 99 J.Long 8 55 A.Albright, G 60 rgs, T 74 D.Bell, T 78 cliff, DE 93 A.Spencer	K 3 E.Carmo C.Vernon, W J.Cribbs, WR 26 U.Young, D.Williams, F CB 37 C.Casi S.Johnson, L D.Bass, LB 5 DL 60 R.Bak A.Parsons, C DT 78 M.Wa J.Criner, WR N.Kasa, TE 8 WR 12 J.For M.Burris, T 7 V.Walker, DR	na, F RB 2 RB 3 ey, E B 47 2 0. er, G DL 72 de, 7 89 B. d, CE 71 M. E 99	<ul> <li>G.Jenkins, K</li> <li>A.Holmes, WR</li> <li>T.R.Jennings,</li> <li>J.Stewart, RI</li> <li>B 38 C.Nelms</li> <li>E.Harper, TE</li> <li>Gaither, LB 57</li> <li>G.J.Foster, C</li> <li>A.Gurode, T</li> <li>T 79 W.Smith,</li> <li>S.McGuffie, TE</li> <li>Leonhardt, DE</li> <li>3 25 D.Hayden</li> <li>Watson, DL 7</li> <li>L.Houston</li> </ul>	B 6 T.Pryor, P 7 M.K 11 S.Janikowski, QB 19 B.Butler, CB 22 DB 28 P.Adams, DE 34 L.Murray, CB 32 , CB 39 M.White, FB 48 J.Mastrud, FB/RE K.Clayton, DE 58 R. 6 63 L.Mady, C 66 A 73 J.Wetzel, DT 74 k TE 81 M.Rivera, WR 86 D.Ausberry, WR 91 J.Crawford, LB 9 - <b>Did Not Play</b> — 1, LB 50 K.Maiava, LE 5 B.Bair, OL 76 L.Nix	14 M.N T.Jones 2 29 B.F 5 C.Che 40 J.H 3 49 J.C Robinsk Robisk (Taufa' 8 3 I.W 87 T.S 95 K.Bu 3 54 B.E (, DT 90	AcGloin, WR s, CB 23 J.Ha Ross, RB 30 ekwa, S 36 R oese, S 42 Dlawale, DE 1 ion, LS 59 J.0 ie, C/G 67 'asau, T 77 A Villiams, WR ession, TE 8 rnett Boyko, LB 56 0 P.Sims, DT	16 inson, .Smith 51 Condo, 84 8 8
VR 11 C.B 8 K.Ortor .Dunbar, 8 34 P.Ta Frampto C.Lawrenc T.Reed, LE Jackson, 76 E.Cou .Hanna, V T 92 L.Co CB 24 M.C C.Kowalski .Parnell, V	ephens, K 5 D.Bailey, P 6 Beasley, WR 13 A.Armstr n, CB 20 B.Webb, CB 21 S 27 J.Wilcox, RB 28 K.I anner, RB 35 J.Randle, S on, S 43 J.Hamilton, LB 4 e, DE 51 K.Wilber, LB 56 B 59 E.Sims, DE 61 J.Flei , G 64 D.Godfrey, C 67 P ughman, DE 79 B.Bass, WR 85 J.Green, TE 87 A. ohen, DT 95 S.Lissemore Daiborne, S 37 M.Johnso i, G 63 R.Cook, G 66 R.E WR 83 T.Williams, TE 86	5 C.Jones, QB 7 rong, WR 14 E.R S.Moore, CB 23 Lawrence, DB 31 5 38 J.Heath, S 4 5 D.Lacey, LB 4 5 C.McSurdy, LB tcher, T 61 J.Ne P.Costa, DT 72 J. TE 80 D.Rosario Smith, TE 89 G. e, DE 98 T.Craw <b>id Not Play</b> — n, LS 44 J.Ander Dominguez, G 71 5 C.Cochart, DT 9 Not Active —	A.Tanne ogers, W B.Under 1 M.Pelle 40 D.McC 6 B.Mag 57 D.Hc Ison, G 6 P.Pendletc , WR 81 Escobar, ford, DT rson, LB L N.Living 90 J.Ratl	ey, WR 10 A.Amos, WR 16 T.Benford, QB rwood, RB 25 erin, CB 33 X.Brewer, Cray, S 41 gee, LB 48 olloman, LB 58 62 D.Arkin, DE 64 con, T 75 D.Weems, D.Coale, TE 84 ; LS 91 L.Ladouceur, F 99 J.Long	K 3 E.Carmo C.Vernon, W J.Cribbs, WR 26 U.Young, D.Williams, f CB 37 C.Casi S.Johnson, L D.Bass, LB 5 DL 60 R.Bak A.Parsons, C DT 78 M.Wa J.Criner, WR N.Kasa, TE 8 WR 12 J.For M.Burris, T 7 V.Walker, DB	na, F (R 10 RB 2 RB 3 RB 3 RB 3 RB 3 RB 4 RB 4 R RB 4 R R R R R R R R R R R R R R R R R R R	<ul> <li>G.Jenkins, K</li> <li>A.Holmes, WR</li> <li>T.R.Jennings,</li> <li>J.Stewart, RI</li> <li>B 38 C.Nelms</li> <li>E.Harper, TE</li> <li>Gaither, LB 57</li> <li>G.J.Foster, C</li> <li>A.Gurode, T</li> <li>T 79 W.Smith,</li> <li>S.McGuffie, TE</li> <li>Leonhardt, DE</li> <li>3 25 D.Hayden</li> <li>Watson, DL 7</li> <li>L.Houston</li> </ul>	B 6 T.Pryor, P 7 M.K 11 S.Janikowski, QB 19 B.Butler, CB 22 DB 28 P.Adams, DE 34 L.Murray, CB 31 (CB 39 M.White, FB 48 J.Mastrud, FB/RE K.Clayton, DE 58 R 6 34 L.Mady, C 66 A 73 J.Wetzel, DT 74 k TE 81 M.Rivera, WR 86 D.Ausberry, WR 91 J.Crawford, LB 9 <b>Did Not Play</b> 1, LB 50 K.Maiava, LE 5 B.Bair, OL 76 L.Nix	14 M.N T.Jones 2 29 B.F 5 C.Che 40 J.H 3 49 J.C Robinsk Robisk (Taufa' 8 3 I.W 87 T.S 95 K.Bu 3 54 B.E (, DT 90	AcGloin, WR s, CB 23 J.Ha Ross, RB 30 ekwa, S 36 R oese, S 42 Dlawale, DE 1 ion, LS 59 J.0 ie, C/G 67 'asau, T 77 A Villiams, WR ession, TE 8 rnett Boyko, LB 56 0 P.Sims, DT	16 inson, .Smith 51 Condo, 84 8 8
VR 11 C.B 8 K.Ortor .Dunbar, B 34 P.Ta .Frampto .Lawrenc .Reed, LE .Jackson, 76 E.Cou .Hanna, V 0T 92 L.Co .Kowalski .Parnell, V	ephens, K 5 D.Bailey, P 6 Beasley, WR 13 A.Armstr n, CB 20 B.Webb, CB 21 S 27 J.Wilcox, RB 28 K.I anner, RB 35 J.Randle, S on, S 43 J.Hamilton, LB 4 e, DE 51 K.Wilber, LB 56 B 59 E.Sims, DE 61 J.Flei , G 64 D.Godfrey, C 67 P ughman, DE 79 B.Bass, WR 85 J.Green, TE 87 A. ohen, DT 95 S.Lissemore Daiborne, S 37 M.Johnso i, G 63 R.Cook, G 66 R.E WR 83 T.Williams, TE 86	6 C.Jones, QB 7 ong, WR 14 E.R S.Moore, CB 23 Lawrence, DB 31 5 38 J.Heath, S 4 5 D.Lacey, LB 4 6 C.McSurdy, LB tcher, T 61 J.Ne P.Costa, DT 72 J. TE 80 D.Rosario Smith, TE 89 G. e, DE 98 T.Craw <b>id Not Play</b> — n, LS 44 J.Ander Ominguez, G 71 6 C.Cochart, DT 9 <b>Not Active</b> —	A.Tanne ogers, W B.Under 1 M.Pelle 40 D.McC 6 B.Mag 57 D.Hc Ison, G 6 P.Pendletc , WR 81 Escobar, ford, DT rson, LB L N.Living 90 J.Ratl	ey, WR 10 A.Amos, WR 16 T.Benford, QB erwood, RB 25 erin, CB 33 X.Brewer, Cray, S 41 gee, LB 48 olloman, LB 58 62 D.Arkin, DE 64 con, T 75 D.Weems, D.Coale, TE 84 c, LS 91 L.Ladouceur, F 99 J.Long 8 55 A.Albright, G 60 rgs, T 74 D.Bell, T 78 cliff, DE 93 A.Spencer	K 3 E.Carmo C.Vernon, W J.Cribbs, WR 26 U.Young, D.Williams, F CB 37 C.Casi S.Johnson, L D.Bass, LB 5 DL 60 R.Bak A.Parsons, C DT 78 M.Wa J.Criner, WR N.Kasa, TE 8 WR 12 J.For M.Burris, T 7 V.Walker, DR	na, F (R 10 RB 2 RB 3 RB 3 RB 3 RB 3 RB 4 RB 4 R RB 4 R R R R R R R R R R R R R R R R R R R	<ul> <li>G.Jenkins, K</li> <li>A.Holmes, WR</li> <li>T.R.Jennings,</li> <li>J.Stewart, RI</li> <li>B 38 C.Nelms</li> <li>E.Harper, TE</li> <li>Gaither, LB 57</li> <li>G.J.Foster, C</li> <li>A.Gurode, T</li> <li>T 79 W.Smith,</li> <li>S.McGuffie, TE</li> <li>Leonhardt, DE</li> <li>3 25 D.Hayden</li> <li>Watson, DL 7</li> <li>L.Houston</li> </ul>	B 6 T.Pryor, P 7 M.K 11 S.Janikowski, QB 19 B.Butler, CB 22 DB 28 P.Adams, DE 34 L.Murray, CB 32 , CB 39 M.White, FB 48 J.Mastrud, FB/RE K.Clayton, DE 58 R. 6 63 L.Mady, C 66 A 73 J.Wetzel, DT 74 k TE 81 M.Rivera, WR 86 D.Ausberry, WR 91 J.Crawford, LB 9 - <b>Did Not Play</b> — 1, LB 50 K.Maiava, LE 5 B.Bair, OL 76 L.Nix	14 M.N T.Jones 3 29 B.F 5 C.Che 40 J.H 3 49 J.C Robiski (.Taufa' & 83 I.W 87 T.S 95 K.Bui 3 54 B.E (, DT 90	AcGloin, WR s, CB 23 J.Ha Ross, RB 30 ekwa, S 36 R oese, S 42 Dlawale, DE 1 ion, LS 59 J.0 ie, C/G 67 'asau, T 77 A Villiams, WR ession, TE 8 rnett Boyko, LB 56 0 P.Sims, DT	16 inson, .Smith 51 Condo, 84 8 8
VR 11 C.B 8 K.Ortor .Dunbar, 8 34 P.Ta Frampto C.Lawrenc T.Reed, LE Jackson, 76 E.Cou .Hanna, V T 92 L.Co CB 24 M.C C.Kowalski .Parnell, V	ephens, K 5 D.Bailey, P 6 Beasley, WR 13 A.Armstr n, CB 20 B.Webb, CB 21 S 27 J.Wilcox, RB 28 K.I anner, RB 35 J.Randle, S on, S 43 J.Hamilton, LB 4 e, DE 51 K.Wilber, LB 56 B 59 E.Sims, DE 61 J.Flei , G 64 D.Godfrey, C 67 P ughman, DE 79 B.Bass, WR 85 J.Green, TE 87 A. ohen, DT 95 S.Lissemore Daiborne, S 37 M.Johnso i, G 63 R.Cook, G 66 R.E WR 83 T.Williams, TE 86	5 C.Jones, QB 7 rong, WR 14 E.R S.Moore, CB 23 Lawrence, DB 31 5 38 J.Heath, S 4 5 D.Lacey, LB 4 5 C.McSurdy, LB tcher, T 61 J.Ne P.Costa, DT 72 J. TE 80 D.Rosario Smith, TE 89 G. e, DE 98 T.Craw <b>id Not Play</b> — n, LS 44 J.Ander Dominguez, G 71 5 C.Cochart, DT 9 Not Active —	A.Tanne ogers, W B.Under 1 M.Pelle 40 D.McC 6 B.Mag 57 D.Hc Ison, G 6 P.Pendletc , WR 81 Escobar, ford, DT rson, LB L N.Living 90 J.Ratl	ey, WR 10 A.Amos, WR 16 T.Benford, QB erwood, RB 25 erin, CB 33 X.Brewer, Cray, S 41 gee, LB 48 olloman, LB 58 62 D.Arkin, DE 64 con, T 75 D.Weems, D.Coale, TE 84 c, LS 91 L.Ladouceur, F 99 J.Long 8 55 A.Albright, G 60 rgs, T 74 D.Bell, T 78 cliff, DE 93 A.Spencer	K 3 E.Carmo C.Vernon, W J.Cribbs, WR 26 U.Young, D.Williams, F CB 37 C.Cas S.Johnson, L D.Bass, LB 5 DL 60 R.Bak A.Parsons, C DT 78 M.Wa J.Criner, WR N.Kasa, TE 8 WR 12 J.For M.Burris, T 7 V.Walker, DB	na, F (R 10 RB 2 RB 3 RB 3 RB 3 RB 3 RB 4 RB 4 R RB 4 R R R R R R R R R R R R R R R R R R R	<ul> <li>G.Jenkins, K</li> <li>A.Holmes, WR</li> <li>A.Holmes, WR</li> <li>R.Jennings,</li> <li>J.Stewart, RI</li> <li>B 38 C.Nelms</li> <li>E.Harper, TE</li> <li>Gaither, LB 57</li> <li>G J.Foster, C</li> <li>A.Gurode, T</li> <li>T 79 W.Smith,</li> <li>S.McGuffie, TE</li> <li>Leonhardt, DE</li> <li>3 25 D.Hayden</li> <li>Watson, DL 7</li> <li>L.Houston</li> </ul>	B 6 T.Pryor, P 7 M.K 11 S.Janikowski, QB 19 B.Butler, CB 22 DB 28 P.Adams, DE B 34 L.Murray, CB 33 , CB 39 M.White, FB 48 J.Mastrud, FB/RE K.Clayton, DE 58 R. G 63 L.Mady, C 66 A 73 J.Wetzel, DT 74 K TE 81 M.Rivera, WR 86 D.Ausberry, WR 91 J.Crawford, LB 9 - <b>Did Not Play</b> — 1, LB 50 K.Maiava, LE 5 B.Bair, OL 76 L.Nix - <b>Not Active</b> — (51) (40)	14 M.N T.Jones 3 29 B.F 5 C.Che 40 J.H 3 49 J.C Robiski (.Taufa' & 83 I.W 87 T.S 95 K.Bui 3 54 B.E (, DT 90	AcGloin, WR s, CB 23 J.Ha Ross, RB 30 ekwa, S 36 R oese, S 42 Dlawale, DE 1 ion, LS 59 J.0 ie, C/G 67 'asau, T 77 A Villiams, WR ession, TE 8 rnett Boyko, LB 56 0 P.Sims, DT	16 inson, .Smith 51 Condo, 84 8 5 98
VR 11 C.B 8 K.Ortor .Dunbar, B 34 P.Ta Frampto C.Lawrenc .Reed, LE .Jackson, 76 E.Cou .Hanna, V OT 92 L.Co CB 24 M.C C.Kowalski .Parnell, V D.Bailey	ephens, K 5 D.Bailey, P 6 Beasley, WR 13 A.Armstr n, CB 20 B.Webb, CB 21 S 27 J.Wilcox, RB 28 K.I anner, RB 35 J.Randle, S on, S 43 J.Hamilton, LB 4 e, DE 51 K.Wilber, LB 56 B 59 E.Sims, DE 61 J.Fle , G 64 D.Godfrey, C 67 P ughman, DE 79 B.Bass, WR 85 J.Green, TE 87 A. ohen, DT 95 S.Lissemore Claiborne, S 37 M.Johnso i, G 63 R.Cook, G 66 R.D WR 83 T.Williams, TE 86 Dallas Cowboy	5 C.Jones, QB 7 rong, WR 14 E.R S.Moore, CB 23 Lawrence, DB 31 5 38 J.Heath, S 4 5 D.Lacey, LB 4 5 C.McSurdy, LB tcher, T 61 J.Ne P.Costa, DT 72 J. TE 80 D.Rosario Smith, TE 89 G. e, DE 98 T.Craw id Not Play — n, LS 44 J.Ander Dominguez, G 71 5 C.Cochart, DT 9 Not Active — (38) 26B s	A.Tanne ogers, W B.Under 1 M.Pelle 40 D.McC 6 B.Mag 57 D.Hc Ison, G 6 P.Pendletc , WR 81 Escobar, ford, DT rson, LB L N.Living 90 J.Ratl	ey, WR 10 A.Amos, WR 16 T.Benford, QB erwood, RB 25 erin, CB 33 X.Brewer, Cray, S 41 gee, LB 48 olloman, LB 58 62 D.Arkin, DE 64 con, T 75 D.Weems, D.Coale, TE 84 c, LS 91 L.Ladouceur, F 99 J.Long 8 55 A.Albright, G 60 rgs, T 74 D.Bell, T 78 cliff, DE 93 A.Spencer	K 3 E.Carmo C.Vernon, W J.Cribbs, WR 26 U.Young, D.Williams, F CB 37 C.Casi S.Johnson, L D.Bass, LB 5 DL 60 R.Bak A.Parsons, C DT 78 M.Wa J.Criner, WR N.Kasa, TE 8 WR 12 J.For M.Burris, T 7 V.Walker, DF de () & misse S.Janikowski E.Carmona 1 3	na, F (R 10 RB 2 RB 3 RB 3 RB 3 RB 3 RB 4 RB 4 R RB 4 R R R R R R R R R R R R R R R R R R R	<ul> <li>G.Jenkins, K</li> <li>A.Holmes, WR</li> <li>T.R.Jennings,</li> <li>J.Stewart, RI</li> <li>B 38 C.Nelms</li> <li>E.Harper, TE</li> <li>Gaither, LB 57</li> <li>G 2 J.Foster, C</li> <li>A.Gurode, T</li> <li>T 79 W.Smith,</li> <li>S.McGuffie, TE</li> <li>Leonhardt, DE</li> <li>3 25 D.Hayden</li> <li>Watson, DL 7</li> <li>L.Houston</li> </ul>	B 6 T.Pryor, P 7 M.K 11 S.Janikowski, QB 19 B.Butler, CB 22 DB 28 P.Adams, DE B 34 L.Murray, CB 32 , CB 39 M.White, FB 48 J.Mastrud, FB/RE K.Clayton, DE 58 R. G 63 L.Mady, C 66 A 73 J.Wetzel, DT 74 K TE 81 M.Rivera, WR 86 D.Ausberry, WR 91 J.Crawford, LB 9 - <b>Did Not Play</b> — 1, LB 50 K.Maiava, LE 5 B.Bair, OL 76 L.Nix - <b>Not Active</b> — (51) (40) (42) (23) 4 0 7	14 M.N T.Jones 3 29 B.F 5 C.Che 40 J.H 3 49 J.C Robiski (.Taufa' & 83 I.W 87 T.S 95 K.Bui 3 54 B.E (, DT 90	AcGloin, WR s, CB 23 J.Ha Ross, RB 30 ekwa, S 36 R oese, S 42 Dlawale, DE 1 ion, LS 59 J.0 ie, C/G 67 'asau, T 77 A Villiams, WR ession, TE 8 rnett Boyko, LB 56 0 P.Sims, DT	16 inson, .Smith 51 Condo, A.Barro 84 8 98 98 98
VR 11 C.B 8 K.Ortor .Dunbar, B 34 P.Ta .Frampto .Lawrenc .Reed, LE .Jackson, 76 E.Cou .Hanna, V 0T 92 L.Co .B 24 M.C .Kowalski .Parnell, V D.Bailey	ephens, K 5 D.Bailey, P 6 Beasley, WR 13 A.Armstr n, CB 20 B.Webb, CB 21 S 27 J.Wilcox, RB 28 K.I anner, RB 35 J.Randle, S on, S 43 J.Hamilton, LB 4 re, DE 51 K.Wilber, LB 56 B 59 E.Sims, DE 61 J.Fle , G 64 D.Godfrey, C 67 P ughman, DE 79 B.Bass, WR 85 J.Green, TE 87 A. ohen, DT 95 S.Lissemore Daiborne, S 37 M.Johnso i, G 63 R.Cook, G 66 R.E WR 83 T.Williams, TE 86	5 C.Jones, QB 7 rong, WR 14 E.R S.Moore, CB 23 Lawrence, DB 31 5 38 J.Heath, S 4 5 D.Lacey, LB 4 5 C.McSurdy, LB tcher, T 61 J.Ne P.Costa, DT 72 J. TE 80 D.Rosario Smith, TE 89 G. e, DE 98 T.Craw id Not Play — n, LS 44 J.Ander Dominguez, G 71 5 C.Cochart, DT 9 Not Active — (38) 26B s	A.Tanne ogers, W B.Under 1 M.Pelle 40 D.McC 6 B.Mag 57 D.Hc Ison, G 6 P.Pendletc , WR 81 Escobar, ford, DT rson, LB L N.Living 90 J.Ratl	ey, WR 10 A.Amos, WR 16 T.Benford, QB erwood, RB 25 erin, CB 33 X.Brewer, Cray, S 41 gee, LB 48 olloman, LB 58 62 D.Arkin, DE 64 con, T 75 D.Weems, D.Coale, TE 84 c, LS 91 L.Ladouceur, F 99 J.Long 8 55 A.Albright, G 60 rgs, T 74 D.Bell, T 78 cliff, DE 93 A.Spencer	K 3 E.Carmo C.Vernon, W J.Cribbs, WR 26 U.Young, D.Williams, f CB 37 C.Cas S.Johnson, L D.Bass, LB 5 DL 60 R.Bak A.Parsons, C DT 78 M.Wa J.Criner, WR N.Kasa, TE 8 WR 12 J.For M.Burris, T 7 V.Walker, Df de () & missa S.Janikowski E.Carmona	na, F (R 10 RB 2 RB 3 RB 3 RB 3 RB 3 RB 4 RB 4 R RB 4 R R R R R R R R R R R R R R R R R R R	<ul> <li>G.Jenkins, K</li> <li>A.Holmes, WR</li> <li>T.A.Jennings,</li> <li>J.Stewart, RI</li> <li>B 38 C.Nelms</li> <li>E.Harper, TE</li> <li>Gaither, LB 57</li> <li>G J.Foster, C</li> <li>A.Gurode, T</li> <li>T 79 W.Smith,</li> <li>S.McGuffie, TE</li> <li>Leonhardt, DE</li> <li>3 25 D.Hayden</li> <li>Watson, DL 7</li> <li>L.Houston</li> </ul>	B 6 T.Pryor, P 7 M.K 11 S.Janikowski, QB 19 B.Butler, CB 22 DB 28 P.Adams, DE B 34 L.Murray, CB 32 (CB 39 M.White, FB 48 J.Mastrud, FB/RE K.Clayton, DE 58 R. 6 63 L.Mady, C 66 A 73 J.Wetzel, DT 74 k TE 81 M.Rivera, WR 86 D.Ausberry, WR 91 J.Crawford, LB 9 <b>Did Not Play</b> — 1, LB 50 K.Maiava, LE 5 B.Bair, OL 76 L.Nix <b>Not Active</b> — (51) (40) (42) (23) 4 <b>3 4</b>	14 M.N T.Jones 3 29 B.F 5 C.Che 40 J.H 3 49 J.C Robiski (.Taufa' & 83 I.W 87 T.S 95 K.Bui 3 54 B.E (, DT 90	AcGloin, WR s, CB 23 J.Ha Ross, RB 30 ekwa, S 36 R oese, S 42 Dlawale, DE 1 on, LS 59 J.( ie, C/G 67 'asau, T 77 <i>A</i> Villiams, WR ession, TE 8 rnett Boyko, LB 56 0 P.Sims, DT	16 inson, .Smith 51 Condo, A.Barro 84 8 98 98 98
VR 11 C.B 8 K.Ortor .Dunbar, B 34 P.Ta Frampto C.Lawrenc .Reed, LE .Jackson, 76 E.Cou .Hanna, V OT 92 L.Co CB 24 M.C C.Kowalski .Parnell, V D.Bailey	ephens, K 5 D.Bailey, P 6 Beasley, WR 13 A.Armstr n, CB 20 B.Webb, CB 21 S 27 J.Wilcox, RB 28 K.I anner, RB 35 J.Randle, S on, S 43 J.Hamilton, LB 4 re, DE 51 K.Wilber, LB 56 B 59 E.Sims, DE 61 J.Flei , G 64 D.Godfrey, C 67 P ughman, DE 79 B.Bass, WR 85 J.Green, TE 87 A. ohen, DT 95 S.Lissemore Claiborne, S 37 M.Johnso i, G 63 R.Cook, G 66 R.E WR 83 T.Williams, TE 86 Dallas Cowboy: Oakland Raider	5 C.Jones, QB 7 ong, WR 14 E.R S.Moore, CB 23 Lawrence, DB 31 5 38 J.Heath, S 4 5 D.Lacey, LB 4 5 C.McSurdy, LB tcher, T 61 J.Ne P.Costa, DT 72 J. TE 80 D.Rosario Smith, TE 89 G. e, DE 98 T.Craw <b>id Not Play</b> — n, LS 44 J.Ander Dominguez, G 71 5 C.Cochart, DT 9 <b>Not Active</b> — (38) 26B s rs	A.Tanne ogers, W B.Under I M.Pelle 40 D.McC 6 B.Mag 57 D.H 6 Ison, G 6 P.endletc , WR 81 Escobar, ford, DT rson, LB I N.Living 90 J.Rati	ey, WR 10 A.Amos, WR 16 T.Benford, QB rwood, RB 25 erin, CB 33 X.Brewer, Cray, S 41 gee, LB 48 olloman, LB 58 62 D.Arkin, DE 64 con, T 75 D.Weems, D.Coale, TE 84 ; LS 91 L.Ladouceur, F 99 J.Long 3 55 A.Albright, G 60 gs, T 74 D.Bell, T 78 cliff, DE 93 A.Spencer Field Goals (mac	K 3 E.Carmo C.Vernon, W J.Cribbs, WR 26 U.Young, D.Williams, F CB 37 C.Cas S.Johnson, L D.Bass, LB 5 DL 60 R.Bak A.Parsons, C DT 78 M.Wa J.Criner, WR N.Kasa, TE 8 WR 12 J.For M.Burris, T 7 V.Walker, DB de () & misse S.Janikowski E.Carmona 1 3 3 g Plays	na, F (R 10 RB 2 RB 3 RB 3 RB 3 RB 3 RB 4 RB 4 R RB 4 R R R R R R R R R R R R R R R R R R R	<ul> <li>G.Jenkins, K</li> <li>A.Holmes, WR</li> <li>T.R.Jennings,</li> <li>J.Stewart, RI</li> <li>B 38 C.Nelms</li> <li>E.Harper, TE</li> <li>Gaither, LB 57</li> <li>G 2 J.Foster, C</li> <li>A.Gurode, T</li> <li>T 79 W.Smith,</li> <li>S.McGuffie, TE</li> <li>Leonhardt, DE</li> <li>3 25 D.Hayden</li> <li>Watson, DL 7</li> <li>L.Houston</li> </ul>	B 6 T.Pryor, P 7 M.K 11 S.Janikowski, QB 19 B.Butler, CB 22 DB 28 P.Adams, DE B 34 L.Murray, CB 32 , CB 39 M.White, FB 48 J.Mastrud, FB/RE K.Clayton, DE 58 R. G 63 L.Mady, C 66 A 73 J.Wetzel, DT 74 K TE 81 M.Rivera, WR 86 D.Ausberry, WR 91 J.Crawford, LB 9 - <b>Did Not Play</b> — 1, LB 50 K.Maiava, LE 5 B.Bair, OL 76 L.Nix - <b>Not Active</b> — (51) (40) (42) (23) 4 0 7	14 M.N T.Jones 3 29 B.F 5 C.Che 40 J.H 3 49 J.C Robiski (.Taufa' & 83 I.W 87 T.S 95 K.Bui 3 54 B.E (, DT 90	AcGloin, WR s, CB 23 J.Ha Ross, RB 30 ekwa, S 36 R oese, S 42 Dlawale, DE 1 ion, LS 59 J.0 ie, C/G 67 'asau, T 77 A Villiams, WR ession, TE 8 rnett Boyko, LB 56 0 P.Sims, DT 0 0 0	16 inson, .Smith 51 Condo, 84 8 98 98 98 5 98
WR 11 C.B L8 K.Ortor Dunbar, RB 34 P.Ta E.Frampto C.Lawrenc F.Jackson, T 76 E.Cou I.Hanna, V DT 92 L.Co CB 24 M.C K.Kowalski	ephens, K 5 D.Bailey, P 6 Beasley, WR 13 A.Armstr n, CB 20 B.Webb, CB 21 S 27 J.Wilcox, RB 28 K.I anner, RB 35 J.Randle, S on, S 43 J.Hamilton, LB 4 e, DE 51 K.Wilber, LB 56 B 59 E.Sims, DE 61 J.Flei , G 64 D.Godfrey, C 67 P ughman, DE 79 B.Bass, T WR 85 J.Green, TE 87 A. ohen, DT 95 S.Lissemore D Claiborne, S 37 M.Johnso i, G 63 R.Cook, G 66 R.D WR 83 T.Williams, TE 86 D Dallas Cowboy: Oakland Raider Qtr Time Pl	5 C.Jones, QB 7 ong, WR 14 E.R S.Moore, CB 23 Lawrence, DB 31 5 38 J.Heath, S 4 5 D.Lacey, LB 4 5 C.McSurdy, LB tcher, T 61 J.Ne P.Costa, DT 72 J. TE 80 D.Rosario Smith, TE 89 G. e, DE 98 T.Craw <b>id Not Play</b> — n, LS 44 J.Ander Dominguez, G 71 5 C.Cochart, DT 9 <b>Not Active</b> — (38) 26B s rs	A.Tanne ogers, W B.Under 1 M.Pelle 40 D.McC 6 B.Mag 57 D.Hc Ison, G 6 Pendletc , WR 81 Escobar, ford, DT rson, LB L N.Living 90 J.Ratt	ey, WR 10 A.Amos, WR 16 T.Benford, QB rwood, RB 25 erin, CB 33 X.Brewer, Cray, S 41 gee, LB 48 olloman, LB 58 62 D.Arkin, DE 64 con, T 75 D.Weems, D.Coale, TE 84 ; LS 91 L.Ladouceur, T 99 J.Long 3 55 A.Albright, G 60 gs, T 74 D.Bell, T 78 cliff, DE 93 A.Spencer Field Goals (mac Scorin a Point) (Drive Info)	K 3 E.Carmo C.Vernon, W J.Cribbs, WR 26 U.Young, D.Williams, F CB 37 C.Cas S.Johnson, L D.Bass, LB 5 DL 60 R.Bak A.Parsons, C DT 78 M.Wa J.Criner, WR N.Kasa, TE 8 WR 12 J.For M.Burris, T 7 V.Walker, DB de () & misse S.Janikowski E.Carmona 1 3 3 g Plays	na, F (R 10 RB 2 RB 3 RB 3 RB 3 RB 3 RB 4 RB 4 R RB 4 R R R R R R R R R R R R R R R R R R R	<ul> <li>G.Jenkins, K</li> <li>A.Holmes, WR</li> <li>T.R.Jennings,</li> <li>J.Stewart, RI</li> <li>B 38 C.Nelms</li> <li>E.Harper, TE</li> <li>Gaither, LB 57</li> <li>G 2 J.Foster, C</li> <li>A.Gurode, T</li> <li>T 79 W.Smith,</li> <li>S.McGuffie, TE</li> <li>Leonhardt, DE</li> <li>3 25 D.Hayden</li> <li>Watson, DL 7</li> <li>L.Houston</li> </ul>	B 6 T.Pryor, P 7 M.K 11 S.Janikowski, QB 19 B.Butler, CB 22 DB 28 P.Adams, DE B 34 L.Murray, CB 32 , CB 39 M.White, FB 48 J.Mastrud, FB/RE K.Clayton, DE 58 R. G 63 L.Mady, C 66 A 73 J.Wetzel, DT 74 K TE 81 M.Rivera, WR 86 D.Ausberry, WR 91 J.Crawford, LB 9 - <b>Did Not Play</b> — 1, LB 50 K.Maiava, LE 5 B.Bair, OL 76 L.Nix - <b>Not Active</b> — (51) (40) (42) (23) 4 0 7	14 M.N T.Jones 3 29 B.F 5 C.Che 40 J.H 3 49 J.C Robiski (.Taufa' & 83 I.W 87 T.S 95 K.Bui 3 54 B.E (, DT 90	AcGloin, WR s, CB 23 J.Ha Ross, RB 30 ekwa, S 36 R oese, S 42 Dlawale, DE 1 ion, LS 59 J.0 ie, C/G 67 'asau, T 77 A Villiams, WR ession, TE 8 rnett Boyko, LB 56 0 P.Sims, DT	16 .smith, 51 Condo, 84 8 5 98

## **National Football League Game Summary**

NFL Copyright © 2013 by The National Football League. All rights reserved. This summary and play-by-play is for the express purpose of assisting media in their coverage of the game; any other use of this material is prohibited without the written permission of the National Football League. Updated: 8/11/2013

Cowboys	2	0:41	C.Beasley 15 yd. pass from K.Orton (D.Bailey kick) (10-80, 5:17)	1	10	3
Raiders	2	0:00	S.Janikowski 40 yd. Field Goal (6-54, 0:41)	1	10	6
Raiders	3	12:23	E.Carmona 42 yd. Field Goal (4-5, 1:35)	1	10	9
Raiders	3	8:54	B.Butler 30 yd. pass from M.McGloin (E.Carmona kick) (5-81, 2:06)	1	10	16
Cowboys	4	11:07	J.Randle 1 yd. run (D.Bailey kick) (14-72, 7:28)	1	17	16
Raiders	4	8:11	E.Carmona 23 yd. Field Goal (4-4, 0:58)	1	17	19
Paid Attendan	ce: 43,01	.3			Time:	2:50

## **Final Individual Statistics**

	Da	llas C	owbo	ys						Oa	kland	l Raid	lers			
RUSHING			ATT	YDS	AVG	6	LG	TD	RUSHING			ATT	YDS	AVG	LG	i TD
P.Tanner			7	25	3.6	5	7	0	R.Jennings			9	39	4.3	16	0
L.Dunbar			3	21	7.0	)	12	0	T.Pryor			3	31	10.3	17	0
J.Randle			8	16	2.0	)	12	1	L.Murray			8	29	3.6	7	' O
D.Murray			2	8	4.0	)	5	0	D.Williams			2	6	3.0	3	0
									D.McFadden			3	5	1.7	3	0
									J.Stewart			2	5	2.5	3	0
									M.Flynn			1	4	4.0	4	0
									J.Olawale			1	2	2.0	2	. 0
									T.Wilson			3	-5	-1.7	-1	. 0
Total			20	70	3.5	5	12	1	Total			32	116	3.6	17	0
PASSING	ATT	СМР	YDS	SK/YD	TD	LG	IN	RT	PASSING	ATT	СМР	YDS	SK/YD	TD	LG IN	RT
N.Stephens	12	7	78	0/0	0	23	1	43.1	T.Pryor	10	6	88	0/0	0	23 1	49.2
T.Romo	8	6	88	1/5	0	26	0	110.4	M.McGloin	7	4	78	0/0	1	40 0	135.7
K.Orton	6	6	52	0/0	1	15	0	142.4	T.Wilson	6	3	28	1/7	0	15 0	63.2
A.Tanney	6	1	8	0/0	0	8	0	39.6	M.Flynn	5	4	37	1/15	0	17 0	97.5
Total	32	20	226	1/5	1	26	1	81.0	Total	28	17	231	2/22	1	40 1	84.1
PASS RECEIVING		TAR	REC	YDS	AVG	6	LG	TD	PASS RECEIVING		TAR	REC	YDS	AVG	LG	TD
D.Bryant		3	3	55	18.3	3	26	0	T.Session		5	3	27	9.0	15	0
C.Beasley		3	3	49	16.3	3	23	1	B.Butler		6	2	70	35.0	40	1
L.Dunbar		3	3	15	5.0	)	5	0	A.Holmes		3	2	27	13.5	18	0
M.Austin		2	2	22	11.0	)	11	0	J.Criner		1	1	23	23.0	23	0
A.Amos		2	2	20	10.0	)	12	0	J.Olawale		1	1	18	18.0	18	0
J.Green		5	2	15	7.5	5	12	0	D.Moore		1	1	17	17.0	17	0
J.Randle		2	1	15	15.0	)	15	0	D.Ausberry		1	1	13	13.0	13	0
T.Benford		4	1	12	12.0	)	12	0	D.McFadden		1	1	8	8.0	8	0
D.Murray		2	1	11	11.0	)	11	0	M.Reece		1	1	8	8.0	8	0
A.Armstrong		1	1	11	11.0	)	11	0	J.Mastrud		1	1	7	7.0	7	0
D.Coale		1	1	1	1.0	)	1	0	C.Vernon		1	1	7	7.0	7	0
D.Rosario		2	0	0	0.0	)	0	0	R.Streater		2	1	4	4.0	4	0
E.Rogers		1	0	0	0.0	)	0	0	J.Stewart		1	1	2	2.0	2	0
J.Witten		1	0	0	0.0	)	0	0	N.Kasa		1	0	0	0.0	0	0
									M.Rivera		1	0	0	0.0	0	0
									L.Murray		1	0	0	0.0	0	0
Total		32	20	226	11.3	3	26	1	Total		28	17	231	13.6	40	) 1
INTERCEPTIONS			NO	YDS	AVG	6	LG	TD	INTERCEPTIONS			NO	YDS	AVG	LG	TD
J.Wilcox			1	0	0.0	)	0	0	U.Young			1	21	21.0	21	0
Total			1	0	0.0	)	0	0	Total			1	21	21.0	21	0
PUNTING	NO	YDS	AVG	NET	TE	3 I	N20	LG	PUNTING	NO	YDS	AVG	NET	ТВ	IN20	LG
C.Jones	3	126	42.0	37.0	(	)	2	50	M.King	1	50	50.0	50.0	0	1	
						_	_		C.Kluwe	1	36	36.0	36.0	0		
Total	3	126	42.0	37.0	(	)	2	50	Total	2	86	43.0	43.0	0	1	50
		NO	YDS	AVG	FC		LG	TD			NO	YDS	AVG	FC		
B.Webb		1	0	0.0		)	0	0	G.Jenkins		1	11	11.0	0		
[DOWNED] Total		1 1	0 0	0.0 0.0		) )	0 0	0 0	P.Adams Total		1 2	4 15	4.0 7.5	1 1		
J.Randle		<b>NO</b> 2	<b>YDS</b> 50	<b>AVG</b> 25.0	FC	2 )	<b>LG</b> 25	<b>TD</b>	KICKOFF RETURNS G.Jenkins		<b>NO</b> 1	<b>YDS</b> 51	<b>AVG</b> 51.0	<b>FC</b>		
C.Beasley		2 1	28	25.0		)	25 28	0	T.Jones		1	29	29.0	0		
D.Harris		1	20 22	28.0		)	20 22	0	J.Cribbs		1	29	29.0	0		
		1	22			)	22				1	23 0		0		
A.Armstrong			22 122	22.0				0	[TOUCHBACK]		1 3		0.0			
Total		5	122	24.4	(	)	28	0	Total		3	103	34.3	0	51	0

## **Final Individual Statistics**

Dallas Cowboys										
FUMBLES	FUM	LOST	OWN-REC	YDS	TD	FORCED	OPP-REC	YDS	TD	OUT-BDS
B.Webb	1	1	0	0	0	0	0	0	0	0
S.Lee	0	0	0	0	0	1	0	0	0	0
J.Hatcher	0	0	0	0	0	0	1	0	0	0
Total	1	1	0	0	0	1	1	0	0	0
Oakland Raiders										
FUMBLES	FUM	LOST	OWN-REC	YDS	TD	FORCED	OPP-REC	YDS	TD	OUT-BDS
M.Flynn	1	1	0	0	0	0	0	0	0	0
E.Harper	0	0	0	0	0	0	1	0	0	0
Total	1	1	0	0	0	0	1	0	0	0

## **Final Team Statistics**

	Visitor	Home
	Cowboys	Raiders
TOTAL FIRST DOWNS	16	17
By Rushing	4	7
By Passing	12	9
By Penalty	0	1
THIRD DOWN EFFICIENCY	6-12-50%	8-16-50%
FOURTH DOWN EFFICIENCY	0-1-0%	0-0-0%
TOTAL NET YARDS	291	325
Total Offensive Plays (inc. times thrown passing)	53	62
Average gain per offensive play	5.5	5.2
NET YARDS RUSHING	70	116
Total Rushing Plays	20	32
Average gain per rushing play	3.5	3.6
Tackles for a loss-number and yards	2-3	0-0
NET YARDS PASSING	221	209
Times thrown - yards lost attempting to pass	1-5	2-22
Gross yards passing	226	231
PASS ATTEMPTS-COMPLETIONS-HAD INTERCEPTED	32-20-1	28-17-1
Avg gain per pass play (inc.# thrown passing)	6.7	7.0
KICKOFFS Number-In End Zone-Touchbacks	4-4-1	5-2-0
PUNTS Number and Average	3-42.0	2-43.0
Had Blocked	0	0
FGs - PATs Had Blocked	1-0	0-0
Net Punting Average	37.0	43.0
TOTAL RETURN YARDAGE (Not Including Kickoffs)	0	36
No. and Yards Punt Returns	1-0	2-15
No. and Yards Kickoff Returns	5-122	3-103
No. and Yards Interception Returns	1-0	1-21
PENALTIES Number and Yards	5-40	4-35
FUMBLES Number and Lost	1-1	1-1
TOUCHDOWNS	2	1
Rushing	1	0
Passing	1	1
EXTRA POINTS Made-Attempts	2-2	1-1
Kicking Made-Attempts	2-2	1-1
FIELD GOALS Made-Attempts	1-2	4-5
RED ZONE EFFICIENCY	2-4-50%	0-2-0%
GOAL TO GO EFFICIENCY	1-1-100%	0-1-0%
SAFETIES	0	0
FINAL SCORE	17	19
TIME OF POSSESSION	27:27	32:33

## **Ball Possession And Drive Chart**

**Dallas Cowboys** 

#	Time Recd	Time Lost	Time How Poss Obta		Drive Began	# Play	Yds Gain	Yds Pen	Net Yds	1st Down	Last Scrm	How Given Up
1	12:47	10:51	1:56 Fumb	ole (	DAK 16	4	6	-10	-4	0	* OAK 20	Field Goal
2	4:02	14:38	4:24 Kicko	off E	DAL 17	9	85	-10	75	4	* OAK 8	Blocked FG
3	5:58	0:41	5:17 Inter	ception [	DAL 20	10	80	0	80	5	* OAK 15	Touchdown
4	15:00	13:58	1:02 Kicko	off [	DAL 29	2	3	0	3	0	DAL 32	Interception
5	12:23	11:00	1:23 Kicko	off D	DAL 30	3	6	0	6	0	DAL 36	Punt
6	8:54	5:07	3:47 Kicko	off [	DAL 26	6	33	0	33	1	OAK 41	Punt
7	3:35	11:07	7:28 Punt	[	DAL 28	14	72	0	72	6	* OAK 1	Touchdown
8	8:11	6:25	1:46 Kicko	off E	DAL 23	3	6	0	6	0	DAL 29	Punt
9	1:48	1:24	0:24 Misse	ed FG 🛛 🛛	DAL 36	4	0	0	0	0	DAL 36	Downs

(293) Average DAL 33

Oa	akland R	aiders										
#	Time Recd	Time Lost		How Ball Obtained	Drive Began	# Play	Yds Gain	Yds Pen	Net Yds	1st Down	Last Scrm	How Given Up
1	15:00	12:47	2:13	Kickoff	OAK 20	4	-4	0	-4	1	OAK 31	Fumble
2	10:51	4:02	6:49	Kickoff	OAK 18	12	49	0	49	3	DAL 33	Field Goal
3	14:38	5:58	8:40	Blocked FG	OAK 10	14	94	-10	84	5	* DAL 6	Interception
4	0:41	0:00	0:41	Kickoff	OAK 24	6	54	0	54	3	DAL 22	Field Goal
5	13:58	12:23	1:35	Interception	DAL 29	4	5	0	5	0	DAL 24	Field Goal
6	11:00	8:54	2:06	Punt	OAK 19	5	81	0	81	3	DAL 30	Touchdown
7	5:07	3:35	1:32	Punt	OAK 29	3	7	0	7	0	OAK 36	Punt
8	11:07	9:09	1:58	Kickoff	DAL 49	3	0	-10	-10	0	OAK 41	Punt
9	9:09	8:11	0:58	Muffed Punt	DAL 9	4	4	0	4	0	* DAL 5	Field Goal
10	6:25	1:48	4:37	Punt	OAK 32	9	40	0	40	2	DAL 28	Missed FG
11	1:24	0:00	1:24	Downs	DAL 36	3	-5	0	-5	0	DAL 40	End of Game

(429) Average OAK 39

\* inside opponent's 20

Time of	Possession by Quarter	1st	2nd	3rd	4th	ОТ	Total
Visitor	Dallas Cowboys	5:58	5:39	9:47	6:03		27:27
Home	Oakland Raiders	9:02	9:21	5:13	8:57		32:33
Kickoff I	Drive NoStart Average	Cowboys: 5 -	DAL 25	R	aiders: 4 -	OAK 28	

## **Final Defensive Statistics**

Dallas Cowboys			R	egular	Defens	ive Pl	ays	;				S	pecial <sup>-</sup>	Team	S			Misc		
	TKL	AST	СОМВ	SK	/ YDS	TFL	Q	IN	PD	FF	FR	TKL	AST	FF	FR	BL	TKL	AST	FF	FR
J.Wilcox	5	1	6	0	0	0	C	) 1	1	0	0	0	0	0	0	0	0	0	0	0
E.Frampton	3	2	5	0	0	0	C	0	1	0	0	0	1	0	0	0	0	0	0	0
S.Lee	3	0	3	1	15	0	C	0	1	1	0	0	0	0	0	0	0	0	0	0
B.Webb	3	0	3	0	0	0	C	0	0	0	0	1	0	0	0	0	0	0	0	0
B.Magee	3	0	3	0	0	0	C	) 0	0	0	0	1	0	0	0	0	0	0	0	0
C.Lawrence	3	0	3	0	0	0	C	0	0	0	0	0	0	0	0	0	0	0	0	0
E.Sims	2	1	3	0	0	0	C	0	0	0	0	0	0	0	0	0	0	0	0	0
D.Ware	2	0	2	0	0	0	C	0	0	0	0	0	0	0	0	0	0	0	0	0
T.Crawford	2	0	2	0	0	0	C	) 0	0	0	0	0	0	0	0	0	0	0	0	0
B.Church	2	0	2	0	0	0	C	0	0	0	0	0	0	0	0	0	0	0	0	0
J.Pendleton	2	0	2	0	0	0	C	0	0	0	0	0	0	0	0	0	0	0	0	0
X.Brewer	2	0	2	0	0	0	C	0	0	0	0	0	0	0	0	0	0	0	0	0
J.Long	2	0	2	0	0	0	C	0 0	0	0	0	0	0	0	0	0	0	0	0	0
B.Underwood	1	1	2	0	0	0	C	0	0	0	0	0	0	0	0	0	0	0	0	0
D.Holloman	1	1	2	0	0	0	C	0	0	0	0	0	0	0	0	0	0	0	0	0
D.Lacey	1	0	1	1	7	1	1	. 0	0	0	0	0	0	0	0	0	0	0	0	0
S.Moore	1	0	1	0	0	0	C	0	1	0	0	0	0	0	0	0	0	0	0	0
D.McCray	1	0	1	0	0	0	C	0	0	0	0	1	0	0	0	0	0	0	0	0
B.Carter	1	0	1	0	0	0	C	0	0	0	0	0	0	0	0	0	0	0	0	0
B.Bass	1	0	1	0	0	0	C	0 (	0	0	0	0	0	0	0	0	0	0	0	0
L.Cohen	1	0	1	0	0	0	C	0	0	0	0	0	0	0	0	0	0	0	0	0
J.Fletcher	1	0	1	0	0	0	C	0 0	0	0	0	0	0	0	0	0	0	0	0	0
C.McSurdy	1	0	1	0	0	0	C	0	0	0	0	0	0	0	0	0	0	0	0	0
T.Reed	0	1	1	0	0	0	C	0 0	0	0	0	0	0	0	0	0	0	0	0	0
K.Wilber	0	1	1	0	0	0	C	0 0	0	0	0	0	0	0	0	0	0	0	0	0
J.Hatcher	0	0	0	0	0	0	C	0 0	0	0	1	0	0	0	0	0	0	0	0	0
L.Dunbar	0	0	0	0	0	0	C	0 0	0	0	0	1	0	0	0	0	0	0	0	0
C.Jones	0	0	0	0	0	0	C	0 (	0	0	0	1	0	0	0	0	0	0	0	0
J.Heath	0	0	0	0	0	0	C	0 0	0	0	0	1	0	0	0	0	0	0	0	0
P.Tanner	0	0	0	0	0	0	C	0	0	0	0	0	1	0	0	0	0	0	0	0
J.Hanna	0	0	0	0	0	0	C	0	0	0	0	0	0	0	0	0	1	0	0	0
Total	44	8	52	2	22	1	1	. 1	4	1	1	6	2	0	0	0	1	0	0	0

TKL = Tackle AST = Assist COMB = Combined QH=QB Hit IN = Interception PD = Pass Defense FF = Forced Fumble FR = Fumble Recovery

## **Final Defensive Statistics**

Oakland Raiders			R	egular	Defens	ive Pl	ays					S	Special <sup>-</sup>	Team	S			Misc		
	TKL	AST	СОМВ	SK	/ YDS	TFL	QH	IN	PD	FF	FR	TKL	AST	FF	FR	BL	TKL	AST	FF	FR
P.Adams	4	1	5	0	0	0	0	0	1	0	0	0	0	0	0	0	0	0	0	0
T.Jones	3	1	4	0	0	0	0	0	1	0	0	0	0	0	0	0	0	0	0	0
C.Chekwa	3	1	4	0	0	0	0	0	0	0	0	0	0	0	0	0	0	0	0	0
K.Clayton	3	1	4	0	0	0	0	0	0	0	0	0	0	0	0	0	0	0	0	0
U.Young	3	0	3	0	0	0	0	1	1	0	0	0	0	0	0	0	0	0	0	0
J.Hanson	3	0	3	0	0	0	0	0	0	0	0	0	0	0	0	0	0	0	0	0
M.Jenkins	2	1	3	0	0	0	0	0	0	0	0	0	0	0	0	0	0	0	0	0
S.Moore	2	0	2	1	5	1	1	0	0	0	0	0	0	0	0	0	0	0	0	0
D.Bass	2	0	2	0	0	0	0	0	0	0	0	0	2	0	0	0	0	0	0	0
B.Ross	2	0	2	0	0	0	0	0	0	0	0	0	1	0	0	0	0	0	0	0
C.Bilukidi	2	0	2	0	0	0	0	0	0	0	0	0	0	0	0	0	0	0	0	0
C.Casey	2	0	2	0	0	1	0	0	0	0	0	0	0	0	0	0	0	0	0	0
O.Gaither	1	1	2	0	0	0	0	0	0	0	0	0	0	0	0	0	0	0	0	0
R.Smith	1	0	1	0	0	0	0	0	0	0	0	1	0	0	0	0	0	0	0	0
TEAM	1	0	1	0	0	0	0	0	0	0	0	0	0	0	0	0	0	0	0	0
K.Burnett	1	0	1	0	0	0	0	0	0	0	0	0	0	0	0	0	0	0	0	0
M.White	1	0	1	0	0	0	0	0	0	0	0	0	0	0	0	0	0	0	0	0
R.Robinson	1	0	1	0	0	1	0	0	0	0	0	0	0	0	0	0	0	0	0	0
C.Woodson	0	1	1	0	0	0	0	0	0	0	0	0	0	0	0	0	0	0	0	0
Ke.Burnett	0	1	1	0	0	0	0	0	0	0	0	0	0	0	0	0	0	0	0	0
A.Carter	0	1	1	0	0	0	0	0	0	0	0	0	0	0	0	0	0	0	0	0
J.Crawford	0	0	0	0	0	0	0	0	1	0	0	1	0	0	0	0	0	0	0	0
S.Johnson	0	0	0	0	0	0	0	0	0	0	0	1	0	0	0	0	0	0	0	0
S.McGuffie	0	0	0	0	0	0	0	0	0	0	0	1	0	0	0	0	0	0	0	0
M.Rivera	0	0	0	0	0	0	0	0	0	0	0	0	1	0	0	0	0	0	0	0
E.Harper	0	0	0	0	0	0	0	0	0	0	0	0	0	0	1	0	0	0	0	0
T.Branch	0	0	0	0	0	0	0	0	0	0	0	0	0	0	0	1	0	0	0	0
M.Brisiel	0	0	0	0	0	0	0	0	0	0	0	0	0	0	0	0	1	0	0	0
Total	37	9	46	1	5	3	1	1	4	0	0	4	4	0	1	1	1	0	0	0

## Dallas Cowboys vs Oakland Raiders

8/9/2013 at O.co Coliseum

## **First Half Summary**

						Fi	rst	; Ha	alf S	Summary								
		Р	ERIOD S	CORES						-	E OF POSSES	SION						
Cowboys			3	7 = 10					Cowboy	S	11:37							
Raiders			3	3 = 6					Raiders		18:23							
										ng Plays ———								
Team	Qtr	Time	Play D	escript	ion (Ext	ra Po	oint)	(Driv	/e Info)						١	/isito	r H	ome
Cowboys	1				. Field Go	•											3	0
Raiders	1				1 yd. Field												3	3
Cowboys	2				•			•		ck) (10-80, 5:17)						1		3
Raiders	2	0:00	S.Janiko	owski 4	0 yd. Field	d Goa	al (6-5	54, 0:4	41)							1	0	6
											Dallas	Cowboy	/S		Oa	kland	Raide	ers
TOTAL FIRS	T DOWNS	S											9					12
First Do	wns Rush	ning-Pass	ing-by P	enalty								2 - 7 -	0				6 - 6 -	· 0
		ENCY										1-3-33				6	6-8-75	
TOTAL NET												17						93
	fensive P												21					34
NET YARDS													36					83
NET YARDS		-										13						10
	ards Pas	•										14	-					25
	nrown-yar										_		-5					15
Pass Attemp	•		lad Inter	rcepted							1	4 - 12 -	-			15	- 10 -	
Punts-Numbe		-										0 -	-				0 -	-
Penalties-Nu												3 - 2					2 - 2	-
Fumbles-Nur		Lost										- 0	-				1 -	
Red Zone Eff	•											1-3-33					0-1-0	
Average Driv	e Start											DAL 4	10				OAK	18
			Dallas C	owboy	/S						Oa	kland	Raider	5				
RUSHING				ATT	YDS	AV	'G	LG	TD	RUSHING			ATT	YDS	AV	G	LG	TD
L.Dunbar				3	21	7	.0	12	0	R.Jennings			9	39	4.	3	16	0
D.Murray				2	8	4	.0	5	0	T.Pryor			3	31	10.	3	17	0
P.Tanner				1	7	7	.0	7	0	D.McFadden			3	5	1.	7	3	0
										M.Flynn			1	4	4.	0	4	0
										J.Olawale			1	2	2.	0	2	0
										J.Stewart			1	2	2.	0	2	0
Total				6	36	6	.0	12	0	Total			18	83	4.	6	17	0
PASSING		ATT	СМР	YDS	SK/YD	TD	LG	IN	RT	PASSING	ATT	СМР	YDS	SK/YD	TD	LG	IN	RT
T.Romo		8	6	88	1/5	0	26	0	110.4	T.Pryor	10	6	88	0/0	0	23	1	49.2
K.Orton		6	6	52	0/0	1	15	0	142.4	M.Flynn	5	4	37	1/15	0	17	0	97.5
Total		14	12	140	1/5	1	26	0	132.1	Total	15	10	125	1/15	0	23	1	64.6
PASS RECE	IVING		TAR	REC	YDS	AV	'G	LG	TD	PASS RECEIVIN	G	TAR	REC	YDS	AV	G	LG	TD
D.Bryant			3	3	55	18	.3	26	0	A.Holmes		3	2	27	13.	5	18	0
L.Dunbar			3	3	15	5	.0	5	0	J.Criner		1	1	23	23.	0	23	0
C.Beasley			2	2	26	13	.0	15	1	J.Olawale		1	1	18	18.	0	18	0
M.Austin			2	2	22	11	.0	11	0	D.Moore		1	1	17	17.	0	17	0
D.Murray			2	1	11	11	.0	11	0	D.Ausberry		1	1	13	13.	0	13	0
							~		•	5 M 5 M				•	~	~	~	~

11.0

11.7

0.0

D.McFadden

M.Reece

J.Mastrud

R.Streater

**B.Butler** 

Total

A.Armstrong

J.Witten

Total

**Regular Defensive Plays** 

Special Teams

8.0

8.0

7.0

4.0

0.0

12.5

Misc

## **First Half Summary**

											_									
	TKL	AST	СОМВ	SK	/ YDS	TFL	Q	IN	PD	FF	FR	TKL	AST	FF	FR	BL	TKL	AST	FF	FR
J.Wilcox	5	1	6	0	0	0	0	1	1	0	0	0	0	0	0	0	0	0	0	0
E.Frampton	3	2	5	0	0	0	0	0	1	0	0	0	0	0	0	0	0	0	0	0
S.Lee	3	0	3	1	15	0	0	0	1	1	0	0	0	0	0	0	0	0	0	0
E.Sims	2	1	3	0	0	0	0	0	0	0	0	0	0	0	0	0	0	0	0	0
Total	13	4	17	1	15	0	0	1	3	1	0	0	0	0	0	0	0	0	0	0

Oakland Raiders			R	egular	Defens	ive Pla	ays					S	pecial <sup>-</sup>	Гeam	IS			Misc		
	TKL	AST	СОМВ	SK	/ YDS	TFL	QH	IN	PD	FF	FR	TKL	AST	FF	FR	BL	TKL	AST	FF	FR
J.Hanson	3	0	3	0	0	0	0	0	0	0	0	0	0	0	0	0	0	0	0	С
U.Young	3	0	3	0	0	0	0	0	0	0	0	0	0	0	0	0	0	0	0	С
C.Chekwa	2	1	3	0	0	0	0	0	0	0	0	0	0	0	0	0	0	0	0	С
M.Jenkins	2	1	3	0	0	0	0	0	0	0	0	0	0	0	0	0	0	0	0	С
Total	10	2	12	0	0	0	0	0	0	0	0	0	0	0	0	0	0	0	0	0

#### **Play By Play**

First Quarter

#### OAK wins toss, elects to Receive, and DAL elects to defend the South goal.

Raiders' Captains: #11 S. Janikowski; #15 M. Flynn; #20 D. McFadden; #24 C. Woodson; #53 N. Roach

Cowboys' Captains:#40 D. McCray;#50 S. Lee; #82 J. Witten;#94 D. Ware

D.Bailey kicks 74 yards from DAL 35 to OAK -9. J.Cribbs, Touchback.

#### Oakland Raiders at 15:00

	DAL 3 OAK 0, 4 plays, -4 yards, 1:56 drive, 4:09 elapsed
4-14-OAK 20	(10:56) D.Bailey 38 yard field goal is GOOD, Center-L.Ladouceur, Holder-C.Jones.
3-25-OAK 31	(11:35) (Shotgun) T.Romo pass short right to M.Austin to OAK 20 for 11 yards (J.Hanson, M.Jenkins).
	Timeout #1 by DAL at 11:35.
2-20-OAK 26	(12:20) (Shotgun) T.Romo sacked at OAK 31 for -5 yards (S.Moore).
1-20-OAK 26	(12:23) (Shotgun) T.Romo pass incomplete short right to D.Murray (J.Crawford).
	PENALTY on DAL-J.Witten, Offensive Holding, 10 yards, enforced at OAK 16 - No Play.
1-10-OAK 16	(12:47) D.Murray right end to OAK 6 for 10 yards (T.Branch).
Dallas Cowboys at 1	
<u>1-10-OAK 31</u>	(12:55) M.Flynn sacked at OAK 23 for -8 yards (S.Lee). FUMBLES (S.Lee), RECOVERED by DAL-J.Hatcher at OAK 16. J.Hatcher to OAK 16 for no gain (M.Brisiel).
3-1-OAK 29	(13:38) J.Olawale up the middle to OAK 31 for 2 yards (D.Ware).
2-9-OAK 21	(14:21) (Shotgun) M.Flynn pass short right to D.McFadden to OAK 29 for 8 yards (B.Carter).
1-10-OAK 20	(15:00) D.McFadden right tackle to OAK 21 for 1 yard (D.Ware).

D.Bailey kicks 70 yards from DAL 35 to OAK -5. J.Cribbs to OAK 18 for 23 yards (L.Dunbar).

#### Oakland Raiders at 10:51, (1st play from scrimmage 10:44)

4-5-DAL 33	(4:06) S.Janikowski 51 yard field goal is GOOD, Center-J.Condo, Holder-C.Kluwe.	
3-5-DAL 33	(4:11) (Shotgun) M.Flynn pass incomplete short middle to R.Streater (S.Lee).	
2-8-DAL 36	(4:53) R.Jennings left tackle to DAL 33 for 3 yards (B.Bass).	
<u>1-10-DAL 38</u>	(5:28) R.Jennings left guard to DAL 36 for 2 yards (B.Church).	
2-2-DAL 41	(6:07) R.Jennings up the middle to DAL 38 for 3 yards (T.Crawford).	R4
<u>1-10-DAL 49</u>	(6:40) M.Flynn pass short left to M.Reece to DAL 41 for 8 yards (S.Lee, E.Sims).	
3-2-OAK 47	(7:19) (Shotgun) M.Flynn pass short left to R.Streater to DAL 49 for 4 yards (B.Webb).	P3
2-6-OAK 43	(8:01) (Shotgun) M.Flynn scrambles up the middle to OAK 47 for 4 yards (S.Lee).	
<u>1-10-OAK 39</u>	(8:45) R.Jennings left tackle to OAK 43 for 4 yards (E.Sims).	
3-6-OAK 22	(9:31) (Shotgun) M.Flynn pass short left to D.Moore to OAK 39 for 17 yards (B.Church).	P2
2-7-OAK 21	(10:10) D.McFadden up the middle to OAK 22 for 1 yard (E.Sims).	
1-10-OAK 18	(10:44) D.McFadden left tackle to OAK 21 for 3 yards (T.Crawford).	

	DAL 3 OAK 3, 12 plays, 49 yards, 6:49 drive, 10:58 elapsed	
S.Janikowski kicks	70 yards from OAK 35 to DAL -5. D.Harris to DAL 17 for 22 yards (R.Smith, B.Ross).	
Dallas Cowboys at	4:02, (1st play from scrimmage 3:55)	
1-10-DAL 17	(3:55) (Shotgun) T.Romo pass to D.Bryant to DAL 31 for 14 yards (M.Jenkins).	P1
<u>1-10-DAL 31</u>	(3:19) D.Murray left guard to DAL 36 for 5 yards (C.Bilukidi).	
2-5-DAL 36	(2:41) (Shotgun) T.Romo pass short middle to M.Austin to DAL 47 for 11 yards (J.Hanson, C.Woodson).	P2
<u>1-10-DAL 47</u>	(2:09) T.Romo pass short middle to D.Bryant to OAK 27 for 26 yards (M.Jenkins).	P3
<u>1-10-OAK 27</u>	(1:30) PENALTY on DAL-J.Hanna, False Start, 5 yards, enforced at OAK 27 - No Play.	
1-15-OAK 32	(1:10) T.Romo pass short middle to D.Bryant to OAK 17 for 15 yards (U.Young).	P4

<u>1-10-OAK 17</u> (:29) D.Murray right tackle to OAK 14 for 3 yards (Ke.Burnett; A.Carter).

END OF QUARTER		Time	F	irst D	owns		Effici	encies
	Score	Poss	R	Р	Х	Т	3 Down	4 Down
Dallas Cowboys	3	5:58	0	4	0	4	0/1	0/0
Oakland Raiders	3	9:02	2	2	0	4	3/4	0/0

## **Second Ouarter**

Play By Play	Second Quarter	8/9/2013
Dallas Cowboys con	tinued.	
2-7-OAK 14	(15:00) (Shotgun) T.Romo pass incomplete short middle to J.Witten.	
3-7-OAK 14	(14:53) (Shotgun) PENALTY on DAL-R.Leary, False Start, 5 yards, enforced at OAK 14 - No Play.	
3-12-OAK 19	(14:53) (Shotgun) T.Romo pass short left to D.Murray to OAK 8 for 11 yards (C.Chekwa).	
4-1-OAK 8	(14:46) D.Bailey 26 yard field goal is BLOCKED (T.Branch), Center-L.Ladouceur, Holder-C.Jones, RECOVERED by OAK-N.Roach at OAK N.Roach to OAK 20 for 19 yards (C.Jones). PENALTY on OAK-C.Bilukidi, Illegal Block Above the Waist, 10 yards, enforced at OAK 20.	1.
Oakland Raiders at		
1-10-OAK 10	(14:38) #6 T. Pryor in at QB. (Shotgun) T.Pryor right guard to OAK 23 for 13 yards (J.Wilcox).	R5
1-10-OAK 23	(13:58) R.Jennings right guard to OAK 24 for 1 yard (B.Magee).	
	PENALTY on OAK-D.Ausberry, Offensive Holding, 10 yards, enforced at OAK 23 - No Play.	
1-20-OAK 13	(13:31) T.Pryor pass short middle to J.Olawale to OAK 31 for 18 yards (J.Wilcox).	
2-2-OAK 31	(12:54) (Shotgun) T.Pryor left end to OAK 32 for 1 yard (E.Frampton).	
3-1-OAK 32	(12:24) R.Jennings up the middle to OAK 35 for 3 yards (E.Frampton).	R6
<u>1-10-OAK 35</u>	(11:43) R.Jennings left guard to OAK 37 for 2 yards (T.Reed; K.Wilber).	10
2-8-OAK 37	(11:03) (Shotgun) T.Pryor pass short left to J.Mastrud to OAK 44 for 7 yards (B.Magee).	
3-1-OAK 44	(10:21) (Shotgun) R.Jennings right tackle to DAL 40 for 16 yards (J.Wilcox).	R7
<u>1-10-DAL 40</u>	(9:44) (Shotgun) T.Pryor left end to DAL 23 for 17 yards (J.Wilcox).	R7 R8
<u>1-10-DAL 40</u> 1-10-DAL 23	(9:07) J.Stewart right end to DAL 21 for 2 yards (J.Wilcox).	Kö
2-8-DAL 21	(8:22) (Shotgun) T.Pryor pass incomplete short right to B.Butler (E.Frampton).	
3-8-DAL 21	(8:17) (Shotgun) T.Pryor pass short right to A.Holmes to DAL 12 for 9 yards (B.Underwood; J.Wilcox).	P9
		F9
<u>1-10-DAL 12</u>	(7:34) R.Jennings up the middle to DAL 7 for 5 yards (B.Magee).	
2-5-DAL 7	(6:54) (Shotgun) R.Jennings left guard to DAL 6 for 1 yard (D.Holloman; E.Frampton).	
24 DAL	Timeout #1 by OAK at 06:07.	
3-4-DAL 6 Dallas Cowboys at 5	(6:07) (Shotgun) T.Pryor pass short right intended for B.Butler INTERCEPTED by J.Wilcox at DAL -2. Touchback.	
1-10-DAL 20		
	(5:58) #18 K. Orton in at QB. L.Dunbar up the middle to DAL 23 for 3 yards (Team).	
2-7-DAL 23	(5:25) (Shotgun) K.Orton pass short left to L.Dunbar to DAL 28 for 5 yards (P.Adams).	D5
3-2-DAL 28	(4:49) (Shotgun) K.Orton pass short right to C.Beasley to DAL 39 for 11 yards (J.Hanson).	P5
<u>1-10-DAL 39</u>	(4:11) L.Dunbar left end to OAK 49 for 12 yards (U.Young, P.Adams).	R6
<u>1-10-OAK 49</u>	(3:32) (Shotgun) K.Orton pass short left to L.Dunbar to OAK 44 for 5 yards (O.Gaither).	57
2-5-OAK 44	(2:54) L.Dunbar left end to OAK 38 for 6 yards (U.Young).	R7
<u>1-10-OAK 38</u>	(2:26) P.Tanner right end to OAK 31 for 7 yards (S.Moore).	
Two-Minute Warnin		
2-3-OAK 31	(2:00) K.Orton pass short right to A.Armstrong to OAK 20 for 11 yards (C.Chekwa).	P8
<u>1-10-OAK 20</u>	(1:23) L.Dunbar right end to OAK 20 for no gain.	
1-10-OAK 20	Penalty on DAL-D.Coale, Offensive Holding, offsetting, enforced at OAK 20 - No Play. Penalty on OAK-B.Ross, Personal Foul, offsetting. (1:17) K.Orton pass short right to L.Dunbar to OAK 15 for 5 yards (C.Chekwa; K.Clayton).	
2-5-OAK 15	(:47) (No Huddle, Shotgun) K.Orton pass short left to C.Beasley for 15 yards, TOUCHDOWN.	P9
	D.Bailey extra point is GOOD, Center-L.Ladouceur, Holder-C.Jones.	
	DAL 10 OAK 3, 10 plays, 80 yards, 5:17 drive, 14:19 elapsed	
D.Bailey kicks 70 ya	rds from DAL 35 to OAK -5. T.Jones to OAK 24 for 29 yards (B.Magee).	I
Oakland Raiders at	t 0:41, (1st play from scrimmage 0:36)	
1-10-OAK 24	(:36) (Shotgun) T.Pryor pass deep right to J.Criner to OAK 47 for 23 yards (S.Moore).	P10
<u>1-10-OAK 47</u>	(:29) (Shotgun) T.Pryor pass short left to D.Ausberry to DAL 40 for 13 yards (E.Frampton).	P11
<u>1-10-DAL 40</u>	(:21) (Shotgun) T.Pryor pass short left to A.Holmes to DAL 22 for 18 yards (B.Underwood, E.Frampton).	P12
	Timeout #2 by OAK at 00:15.	
	Timeout #2 by DAL at 00:15.	
1-10-DAL 22	(:15) (Shotgun) T.Pryor pass incomplete deep right to B.Butler.	
	Timeout #3 by DAL at 00:08.	
2-10-DAL 22	(:08) (Shotgun) T.Pryor pass incomplete deep left to A.Holmes.	

Dallas Cowboys vs Oakland Raiders at O.co Coliseum

3-10-DAL 22	(:03) S.Janikowski 40 yard field goal is GOOD, Center-J.Condo, Holder-C.Kluwe.	
-------------	--	--

DAL 10 OAK 6, 6 plays, 54 yards, 0:41 drive, 15:00 elapsed									
END OF QUARTER		Time	F	irst D	owns Efficiencies				
	Score	Poss	R	Р	Х	Т	3 Down	4 Down	
Dallas Cowboys	10	5:39	2	3	0	5	1/2	0/0	
Oakland Raiders	6	9:21	4	4	0	8	3/4	0/0	

## **Third Quarter**

Play By Play

8/9/2013

Flay by Flay		0/9/2013
DAL elects to Rece	ive, and OAK elects to defend the South goal.	
E.Carmona kicks 58	3 yards from OAK 35 to DAL 7. A.Armstrong to DAL 29 for 22 yards (S.Johnson, D.Bass).	
Dallas Cowboys at	15:00, (1st play from scrimmage 14:54)	
1-10-DAL 29	(14:54) #3 N. Stephens in at QB. P.Tanner right tackle to DAL 32 for 3 yards (P.Adams).	
2-7-DAL 32	(14:09) N.Stephens pass deep right intended for T.Benford INTERCEPTED by U.Young at 50. U.Young to DAL 29 for 21 yards (J.Hanna).	
Oakland Raiders a	at 13:58	
1-10-DAL 29	(13:58) #14 M. McGloin in at QB. J.Stewart up the middle to DAL 26 for 3 yards (D.Holloman).	
2-7-DAL 26	(13:14) M.McGloin pass incomplete short left to B.Butler.	
3-7-DAL 26	(13:09) (Shotgun) M.McGloin pass short left to J.Stewart to DAL 24 for 2 yards (B.Webb).	
4-5-DAL 24	(12:28) E.Carmona 42 yard field goal is GOOD, Center-J.Condo, Holder-M.King.	
	DAL 10 OAK 9, 4 plays, 5 yards, 1:35 drive, 2:37 elapsed	
E.Carmona kicks 63	3 yards from OAK 35 to DAL 2. C.Beasley to DAL 30 for 28 yards (M.Rivera; D.Bass).	
Dallas Cowboys at	12:23, (1st play from scrimmage 12:15)	
1-10-DAL 30	(12:15) N.Stephens pass incomplete short left to T.Benford.	
2-10-DAL 30	(12:09) P.Tanner left tackle to DAL 35 for 5 yards (K.Burnett, O.Gaither).	
3-5-DAL 35	(11:30) (Shotgun) N.Stephens pass short right to D.Coale to DAL 36 for 1 yard (C.Chekwa).	
	Penalty on DAL-P.Tanner, Offensive Holding, declined.	
4-4-DAL 36	(11:14) C.Jones punts 49 yards to OAK 15, Center-L.Ladouceur. P.Adams to OAK 19 for 4 yards (P.Tanner; E.Frampton).	
Oakland Raiders a	it 11:00	
1-10-OAK 19	(11:00) M.McGloin pass deep middle to B.Butler to DAL 41 for 40 yards (D.McCray).	P13
	Timeout #1 by OAK at 10:19.	
<u>1-10-DAL 41</u>	(10:14) L.Murray left tackle to DAL 37 for 4 yards (L.Cohen).	
2-6-DAL 37	(9:41) M.McGloin pass incomplete short right to N.Kasa.	
3-6-DAL 37	(9:35) (Shotgun) L.Murray right guard to DAL 30 for 7 yards (B.Magee).	R14
<u>1-10-DAL 30</u>	(9:01) M.McGloin pass deep right to B.Butler for 30 yards, TOUCHDOWN.	P15
	E.Carmona extra point is GOOD, Center-J.Condo, Holder-M.King.	
	DAL 10 OAK 16, 5 plays, 81 yards, 2:06 drive, 6:06 elapsed	
E.Carmona kicks 64	4 yards from OAK 35 to DAL 1. J.Randle to DAL 26 for 25 yards (J.Crawford).	
Dallas Cowboys at	8:54, (1st play from scrimmage 8:45)	
1-10-DAL 26	(8:45) P.Tanner up the middle to DAL 30 for 4 yards (C.Bilukidi).	
2-6-DAL 30	(8:07) P.Tanner left end to DAL 33 for 3 yards (D.Bass).	
3-3-DAL 33	(7:26) (Shotgun) N.Stephens pass short middle to C.Beasley to OAK 44 for 23 yards (M.White).	P10
<u>1-10-OAK 44</u>	(6:42) P.Tanner left tackle to OAK 41 for 3 yards (P.Adams).	
2-7-OAK 41	(6:04) P.Tanner up the middle to OAK 41 for no gain (K.Clayton).	
3-7-OAK 41	(5:20) (Shotgun) N.Stephens pass incomplete short left to J.Green (P.Adams).	
4-7-OAK 41	(5:13) C.Jones punts 27 yards to OAK 14, Center-L.Ladouceur, fair catch by P.Adams.	
	PENALTY on DAL-E.Frampton, Personal Foul, 15 yards, enforced at OAK 14.	
Oakland Raiders a		
1-10-OAK 29	(5:07) L.Murray up the middle to OAK 30 for 1 yard (J.Pendleton).	
2-9-OAK 30	(4:32) M.McGloin pass short left to T.Session to OAK 36 for 6 yards (B.Webb).	
3-3-OAK 36	(3:48) (Shotgun) M.McGloin pass incomplete short middle to M.Rivera.	
4-3-OAK 36	(3:43) C.Kluwe punts 36 yards to DAL 28, Center-J.Condo, downed by OAK-J.Stewart.	
Dallas Cowboys at		
1-10-DAL 28	(3:35) J.Randle right end to DAL 40 for 12 yards (K.Clayton).	R11
<u>1-10-DAL 40</u>	(2:57) J.Randle left end to DAL 45 for 5 yards (R.Smith).	
2-5-DAL 45	(2:15) J.Randle right guard to DAL 45 for no gain (D.Bass).	
3-5-DAL 45	(1:32) (Shotgun) N.Stephens pass short middle to J.Randle to OAK 40 for 15 yards (T.Jones).	P12
	Timeout #1 by DAL at 00:54.	
<u>1-10-OAK 40</u>	(:54) J.Randle right end to OAK 41 for -1 yards (R.Robinson).	
2-11-OAK 41	(:13) (Shotgun) N.Stephens pass incomplete short middle to J.Randle.	

3-11-OAK 41	(:09) (Shotgun) N.Stephens pass short left to J.Green to OAK 29 for 12 yards (P.Adams).	
-------------	---	--

END OF QUARTER			First Downs				Efficiencies		
	Score Poss	Poss	R	Р	Х	Т	3 Down	4 Down	
Dallas Cowboys	10	9:47	1	3	0	4	3/5	0/0	
Oakland Raiders	16	5:13	1	2	0	3	1/3	0/0	

	Dallas Cowboys vs Oakland Raiders at O.co Coliseum	
Play By Play	Fourth Quarter 8	3/9/2013
Dallas Cowboys cor	itinued.	
<u>1-10-OAK 29</u>	(15:00) J.Randle left end to OAK 29 for no gain (K.Clayton).	
2-10-OAK 29	(14:13) (Shotgun) N.Stephens pass incomplete short left to T.Benford.	
3-10-OAK 29	(14:09) (Shotgun) N.Stephens pass short right to T.Benford to OAK 17 for 12 yards (T.Jones).	P14
<u>1-10-OAK 17</u>	(13:32) J.Randle left tackle to OAK 16 for 1 yard (B.Ross).	
2-9-OAK 16	(12:49) (Shotgun) N.Stephens pass short middle to J.Green to OAK 13 for 3 yards (C.Casey).	
3-6-OAK 13	(11:59) (Shotgun) N.Stephens pass short right to A.Amos to OAK 1 for 12 yards (B.Ross). Dallas challenged the runner broke the plane ruling, and the play was Upheld. (Timeout #2 at 11:48.) (11:11) J.Randle left guard for 1 yard, TOUCHDOWN.	P15
<u>1-1-OAK 1</u>		R16
	D.Bailey extra point is GOOD, Center-L.Ladouceur, Holder-C.Jones.	٦
D Bailay Iriaka 65 y	DAL 17 OAK 16, 14 plays, 72 yards, 7:28 drive, 3:53 elapsed	
	ards from DAL 35 to OAK 0. G.Jenkins to DAL 49 for 51 yards (J.Heath).	
	t 11:07, (1st play from scrimmage 10:56)	
1-10-DAL 49	(10:56) #8 T. Wilson in at QB. T.Wilson sacked at OAK 44 for -7 yards (D.Lacey).	
2-17-OAK 44	(10:24) (Shotgun) L.Murray left end to DAL 45 for 11 yards (C.McSurdy).	
	PENALTY on OAK-A.Robiskie, Offensive Holding, 10 yards, enforced at OAK 44 - No Play.	
2-27-OAK 34	(10:04) (Shotgun) T.Wilson pass incomplete short right to T.Session.	
3-27-OAK 34	(9:59) (Shotgun) T.Wilson pass short left to C.Vernon to OAK 41 for 7 yards (X.Brewer).	
4-20-OAK 41 Oakland Raiders a	(9:20) M.King punts 42 yards to DAL 17, Center-J.Condo. B.Webb MUFFS catch, RECOVERED by OAK-E.Harper at DAL 9. E.Harper to DAL 9 for no gain (B.Webb). t 9:09	-
1-9-DAL 9	(9:09) L.Murray up the middle to DAL 5 for 4 yards (J.Fletcher).	
2-5-DAL 5	(8:26) (Shotgun) T.Wilson pass incomplete short middle to T.Session.	
3-5-DAL 5	(8:20) (Shotgun) T.Wilson pass incomplete short middle to L.Murray (S.Moore).	
4-5-DAL 5	(8:16) E.Carmona 23 yard field goal is GOOD, Center-J.Condo, Holder-M.King.	
	DAL 17 OAK 19, 4 plays, 4 yards, 0:58 drive, 6:49 elapsed	7
E.Carmona kicks 67	yards from OAK 35 to DAL -2. J.Randle to DAL 23 for 25 yards (S.McGuffie).	
	8:11, (1st play from scrimmage 8:05)	
1-10-DAL 23	(8:05) #7 A. Tanney in at QB. (Shotgun) A.Tanney pass short right to A.Amos to DAL 31 for 8 yards (T.Jones).	
2-2-DAL 31	(7:26) J.Randle left tackle to DAL 29 for -2 yards (C.Casey, T.Jones).	
3-4-DAL 29	(6:43) (Shotgun) A.Tanney pass incomplete short left to D.Rosario.	
4-4-DAL 29	(6:38) C.Jones punts 50 yards to OAK 21, Center-L.Ladouceur. G.Jenkins to OAK 32 for 11 yards (D.McCray).	
Oakland Raiders a	t 6:25	
1-10-OAK 32	(6:25) D.Williams up the middle to OAK 35 for 3 yards (C.McSurdy).	
2-7-OAK 35	(5:43) T.Wilson pass short left to T.Session to OAK 41 for 6 yards (X.Brewer).	
3-1-OAK 41	(5:08) PENALTY on DAL-L. Cohen, Neutral Zone Infraction, 5 yards, enforced at OAK 41 - No Play.	X16
1-10-OAK 46	(4:54) D.Williams up the middle to OAK 49 for 3 yards (J.Long).	
2-7-OAK 49	(4:11) (Shotgun) L.Murray left tackle to DAL 46 for 5 yards (C.Lawrence).	
3-2-DAL 46	(3:30) (Shotgun) T.Wilson pass short middle to T.Session to DAL 31 for 15 yards (C.Lawrence).	P17
1-10-DAL 31	(2:48) L.Murray right tackle to DAL 29 for 2 yards (C.Lawrence).	
	Timeout #2 by OAK at 02:03.	
2-8-DAL 29	(2:03) L.Murray left guard to DAL 26 for 3 yards (J.Long).	
Two-Minute Warnin	lg	
3-5-DAL 26	(1:57) (Shotgun) PENALTY on OAK-J.Foster, False Start, 5 yards, enforced at DAL 26 - No Play.	
3-10-DAL 31	(1:57) (Shotgun) L.Murray up the middle to DAL 28 for 3 yards (J.Pendleton).	
	Timeout #3 by DAL at 01:53.	
4-7-DAL 28	(1:53) E.Carmona 46 yard field goal is No Good, Wide Left, Center-J.Condo, Holder-M.King.	
Dallas Cowboys at		
1-10-DAL 36	(1:48) (Shotgun) A.Tanney pass incomplete short middle to D.Rosario.	
2-10-DAL 36	(1:43) (Shotgun) A.Tanney pass incomplete deep right to J.Green.	
· · · · ·		

3-10-DAL 36 (1:38) (Shotgun) A.Tanney pass incomplete short right to E.Rogers (T.Jones).

4-10-DAL 36 (1:30) (Shotgun) A.Tanney pass incomplete deep middle to J.Green.

#### Oakland Raiders at 1:24

1-10-DAL 36 (1:24) T.Wilson kneels to DAL 38 for -2 yards.

2-12-DAL 38 (:42) T.Wilson kneels to DAL 40 for -2 yards.

3-14-DAL 40 (:04) T.Wilson kneels to DAL 41 for -1 yards.

END OF QUARTER		Time	First Downs				Efficiencies	
	Score	Poss	R	Р	Х	Т	3 Down	4 Down
Dallas Cowboys	17	6:03	1	2	0	3	2/4	0/1
Oakland Raiders	19	8:57	0	1	1	2	1/5	0/0

## **Miscellaneous Statistics Report**

**Dallas Cowboys vs Oakland Raiders** 

8/9/2013 at O.co Coliseum

## Ten Longest Plays for Dallas Cowboys

Yards	Qtr	Play Start	Play Description
26	1	1-10-DAL 47	(2:09) T.Romo pass short middle to D.Bryant to OAK 27 for 26 yards (M.Jenkins).
23	3	3-3-DAL 33	(7:26) (Shotgun) N.Stephens pass short middle to C.Beasley to OAK 44 for 23 yards (M.White).
15	1	1-15-OAK 32	(1:10) T.Romo pass short middle to D.Bryant to OAK 17 for 15 yards (U.Young).
15	2	2-5-OAK 15	(:47) (No Huddle, Shotgun) K.Orton pass short left to C.Beasley for 15 yards, TOUCHDOWN.
15	3	3-5-DAL 45	(1:32) (Shotgun) N.Stephens pass short middle to J.Randle to OAK 40 for 15 yards (T.Jones).
14	1	1-10-DAL 17	(3:55) (Shotgun) T.Romo pass to D.Bryant to DAL 31 for 14 yards (M.Jenkins).
12	2	1-10-DAL 39	(4:11) L.Dunbar left end to OAK 49 for 12 yards (U.Young, P.Adams).
12	3	1-10-DAL 28	(3:35) J.Randle right end to DAL 40 for 12 yards (K.Clayton).
12	3	3-11-OAK 41	(:09) (Shotgun) N.Stephens pass short left to J.Green to OAK 29 for 12 yards (P.Adams).
12	4	3-10-OAK 29	(14:09) (Shotgun) N.Stephens pass short right to T.Benford to OAK 17 for 12 yards (T.Jones).

#### Ten Longest Plays for Oakland Raiders

Yards	Qtr	Play Start	Play Description
40	3	1-10-OAK 19	(11:00) M.McGloin pass deep middle to B.Butler to DAL 41 for 40 yards (D.McCray).
30	3	1-10-DAL 30	(9:01) M.McGloin pass deep right to B.Butler for 30 yards, TOUCHDOWN.
23	2	1-10-OAK 24	(:36) (Shotgun) T.Pryor pass deep right to J.Criner to OAK 47 for 23 yards (S.Moore).
18	2	1-20-OAK 13	(13:31) T.Pryor pass short middle to J.Olawale to OAK 31 for 18 yards (J.Wilcox).
18	2	1-10-DAL 40	(:21) (Shotgun) T.Pryor pass short left to A.Holmes to DAL 22 for 18 yards (B.Underwood, E.Frampton).
17	1	3-6-OAK 22	(9:31) (Shotgun) M.Flynn pass short left to D.Moore to OAK 39 for 17 yards (B.Church).
17	2	1-10-DAL 40	(9:44) (Shotgun) T.Pryor left end to DAL 23 for 17 yards (J.Wilcox).
16	2	3-1-OAK 44	(10:21) (Shotgun) R.Jennings right tackle to DAL 40 for 16 yards (J.Wilcox).
15	4	3-2-DAL 46	(3:30) (Shotgun) T.Wilson pass short middle to T.Session to DAL 31 for 15 yards (C.Lawrence).
13	2	1-10-OAK 10	(14:38) #6 T. Pryor in at QB. (Shotgun) T.Pryor right guard to OAK 23 for 13 yards (J.Wilcox).

Touchdown S	Scoring Information	Offense	Defense	Special Teams			
VISITOR	Dallas Cowboys	2	0	0			
HOME	Oakland Raiders	1	0	0			
Player Scoring Information							

Flaye	a Scoring Information															
Club	Player	TD	Rush TD	Rec K TD	O TD	Punt In TD	t TD	Fum TD	Misc TD	FG	ХР	2Pt Rush	2Pt Rec	Sfty	Points	
DAL	J.Randle	0	1	0	0	0	0	0	0	0	0	0	0	0	6	
DAL	C.Beasley	0	0	1	0	0	0	0	0	0	0	0	0	0	6	
DAL	D.Bailey	0	0	0	0	0	0	0	0	1	2	0	0	0	5	
OAK	E.Carmona	0	0	0	0	0	0	0	0	2	1	0	0	0	7	
OAK	B.Butler	0	0	1	0	0	0	0	0	0	0	0	0	0	6	
OAK	S.Janikowski	0	0	0	0	0	0	0	0	2	0	0	0	0	6	

Possession Detail	First Ha	alf	Second	Half	Game		
	Visitor	Home	Visitor	Home	Visitor	Home	
Largest Lead	7	0	1	6	7	6	
Drives Leading	0	0	2	3	2	3	
Time of Possession Leading	0:00	0:00	2:25	7:33	2:25	7:33	
Largest Deficit	0	-7	-6	-1	-6	-7	
Drives Trailing	0	2	4	4	4	6	
Time of Possession Trailing	0:00	7:30	13:25	6:37	13:25	14:07	
Times Score Tied Up		1		0		1	
Lead Changes		2		3		5	

## **Playtime Percentage**

Percent of playtime per player on offense, defense and special teams **Oakland Raiders** 

Dallas Cowboys

Dallas Cowdoys						Oakland Raiders									
		Off	ense	Def	ense	Special	Teams			Off	ense	Defe	ense	Special	Teams
T Frederick	С	48	87%			3	12%	W Smith	Т	49	77%			5	21%
P Costa	С	32	58%			4	17%	T Bergstrom	G	35	55%			3	12%
E Coughman	Т	32	58%			1	4%	A Parsons	С	31	48%			4	17%
D Weems	Т	32	58%			1	4%	A Barron	Т	31	48%			3	12%
D Arkin	G	28	51%			3	12%	J Foster	G	29	45%			5	21%
G Escobar	TE	27	49%			4	17%	A Gurode	G	28	44%			3	12%
N Stephens	QB	25	45%					J Criner	WR	27	42%			3	12%
J Hanna	TE	24	44%			3	12%	B Butler	WR	27	42%			1	4%
R Leary	G	23	42%			3	12%	D Ausberry	TE	26	41%			3	12%
T Smith	Т	23	42%			3	12%	M Rivera	TE	23	36%			8	33%
D Free	Т	23	42%			3	12%	L Mady	G	21	33%			5	21%
M Bernadeau	G	23	42%					R Jennings	RB	21	33%			2	8%
J Green	WR	21	38%			2	8%	L Murray	RB	20	31%			2	8%
T Benford	WR	20	36%					T Pryor	QB	20	31%				
D Coale	WR	18	33%					A Robiskie	С	18	28%			3	12%
J Randle	RB	17	31%			2	8%	J Wetzel	т	18	28%			2	8%
D Rosario	TE	16	29%			10	42%	T Wilson	QB	18	28%				
D Harris	WR	15	27%			2	8%	T Session	WR	17	27%			5	21%
P Tanner	RB	12	22%			9	38%	B Leonhardt	TE	15	23%			6	25%
D Bryant	WR	12	22%					S Wisniewski	С	15	23%			1	4%
M Austin	WR	12	22%					J Veldheer	Т	15	23%			1	4%
J Witten	TE	12	22%					M Brisiel	G	15	23%			1	4%
T Romo	QB	12	22%					K Barnes	Т	15	23%			1	4%
D Murray	RB	12	22%					M Flynn	QB	15	23%				
A Armstrong	WR	11				12	50%	, A Holmes	WR	14	22%			7	29%
K Orton	QB	11	20%					D Moore	WR	14	22%				
L Dunbar	RB	10				5	21%	R Streater	WR	14	22%				
E Rogers	WR	10						J Olawale	RB	13	20%			3	12%
A Amos	WR	10						N Kasa	TE		17%			7	29%
C Beasley	WR	8	15%			3	12%	M McGloin	QB		17%			-	
A Tanney	QB		13%					C Vernon	WR	11	17%				
D Godfrey	G		13%					G Jenkins	WR		16%			6	25%
J Nelson	T	4	7%			1	4%	J Stewart	RB	10	16%			6	25%
K Lawrence	RB	4	7%			1	4%	R Gordon	TE	9	14%			4	17%
A Smith	TE	3	5%			5	21%	J Mastrud	TE		11%			5	21%
C Cochart	TE	1	2%	~-		1	4%	J Hoese	RB		11%			4	17%
S Moore	CB			37	58%	4	17%	M Reece	FB		11%			2	8%
K Wilber	LB			33	52%	10	42%	D McFadden	RB		11%			-	0,0
B Webb	DB			32	50%	4	17%	D Williams	RB	6	9%			1	4%
G Selvie	DE			30	47%	3	12%	I Williams	WR	4	6%			2	8%
L Cohen	DT			29 29	45%	4	17%		LB	т	0 /0	43	78%	4	17%
J Wilcox	DB			28	44%	8	33%	D Bass	DE			38	69%	10	42%
B Magee	LB			27		8		K Clayton	LB			36	65%	7	42 <i>%</i>
J Long	DT			27 26	42%	7		B Ross	CB				65%	5	29%
E Frampton	SS			26	41%	10	42%	0 10000	CD			50	0,070	J	2170

J Pendleton	DT	26	41%	3 12	% P Adams	СВ	29	53%	4	17%
N Hayden	DT	24	38%	7 29	% C Bilukidi	NT	27	49%	3	12%
D Holloman	LB	22	34%	12 50	% T Jones	RB	27	49%	3	12%
C Lawrence	LB	22	34%	11 46	% R Robinson	DE	25	45%	3	12%
C McSurdy	LB	22	34%	7 29	% R Smith	SS	24	44%	4	17%
T Jackson	DE	22	34%	3 12	% S McGee	DT	24	44%	3	12%
B Bass	DT	22	34%	2 8	% S Moore	LB	23	42%	6	25%
S Lissemore	DT	19	30%	3 12	% J Crawford	DE	23	42%	5	21%
J Heath	DB	18	28%	8 33	% K Burnett	LB	21	38%	4	17%
X Brewer	DB	18	28%		<sup>%</sup> C Chekwa	СВ	19	35%	3	12%
M Pellerin	DB	18	28%	2 8	<sup>%</sup> R Baker	DT	19	35%	1	4%
T Reed	LB	16	25%	3 12	<sup>%</sup> K Taufa'asau	DT	19	35%	1	4%
D McCray	FS	15	23%	10 42	<sup>%</sup> U Young	SS	18	33%	5	21%
B Church	SS	15	23%	1 4	<sup>%</sup> M White	DB	15	27%	2	8%
S Lee	LB	15	23%	1 4	<sup>%</sup> C Casey	DB	14	25%	7	29%
B Carter	LB	15	23%	1 4	<sup>%</sup> J Hanson	CB	14	25%	1	4%
B Carr	CB	15	23%	1 4	<sup>%</sup> K Burnett	LB	12	22%	2	8%
O Scandrick	CB	15	23%	1 4	<sup>%</sup> T Porter	CB	12	22%	2	8%
W Allen	SS	15	23%	1 4	<sup>%</sup> T Branch	SS	12	22%	2	8%
J Fletcher	DE	15	23%	1 4	% N Roach	LB	12	22%	2	8%
B Underwood	CB	14	22%	9 38	A Carter	DE	12	22%	2	8%
E Sims	LB	13	20%	7 29	% J Hunter	DE	10	18%	2	8%
J Hamilton	DB	11	17%	4 17		СВ	9	16%	1	4%
D Lacey	LB	11	17%	2 8	% S Johnson	DB	7	13%	8	33%
J Durant	LB	8	12%	1 4	% C Nelms	DB	7	13%	7	29%
J Hatcher	DT	4	6%		C Woodson	SS	7	13%	1	4%
D Ware	LB	4	6%		F Harner	DE	6	11%	- 5	21%
D Bailey	К			8 33	% M Wade	DT	4	7%	5	2170
C Jones	Р			7 29	% E Carmona	K	•	,,,,	8	33%
L Ladouceur	LS			7 29	% J Condo	LS			8	33%
					M King	P			5	21%
					S McGuffie	WR			5	21%
					C Kluwe	P			3	12%
					S Janikowski	r K			3	12%
					3 Jahikuwski	N			2	1270

J Cribbs

WR

2

8%

# Game Clips Raiders vs. Cowboys



## **INSIDEBAYAREA.COM**

## Oakland Raiders get off to winning start, down Dallas Cowboys

*Jerry McDonald* August 9, 2013

OAKLAND -- Not great, but not bad, either.

There weren't any absolute truths to be gleaned from the Raiders 19-17 win over the Dallas Cowboys on Friday night in their exhibition opener, but there were signs the team could be an improvement over last season's 4-12 disaster.

No reason to schedule a parade, perhaps, but considering many prognosticators consider the Raiders to be one of the least-talented teams in the NFL, it was at least baby steps in the right direction before 43,013 fans at 0.co Coliseum.

Sebastian Janikowski and Eddy Carmona each kicked a pair of field goals, and Brice Butler caught a 30-yard touchdown pass from Matt McGloin to account for the Raiders' scoring.

Janikowski connected from 51 and 40 yards, with Carmona connecting from 42 and 23 yards.

Dallas (1-1) got a 38-yard field goal by Dan Bailey, a 15-yard scoring pass from Kyle Orton to Cole Beasley and a 1-yard TD run by Joseph Dunbar.

"I'm pleased with the way we played, but you always look to see what you can improve on -- and we've got a lot to improve on," Raiders coach Dennis Allen said.

Starting quarterback Matt Flynn and backup Terrelle Pryor each had a turnover and led the team to a field goal in the first half.

Both also showed their respective strengths and weaknesses. Flynn (4 of 5, 37 yards) played it safe and operated within the framework of his talents, while Pryor (6 of 10, 88 yards and three rushes for 31 yards) showed the explosive athleticism that will be utilized whether he starts or not.

The Raiders went ahead for the last time 19-17 on a 23-yard field goal by Carmona following a B.W. Webb fumble of a Marquette King punt, with Eric Harper recovering at the 13-yard line.

Defensively, the Raiders put 10 new starters on the field with the first team, and that unit kept Dallas out of the end zone following Oakland's first turnover -- a sack-fumble lost by Flynn.

Only Allen knows who did and did not enhance their chances of being a factor in 2013, but one thing is for sure -- Butler bears watching in terms of being the outside playmaker the offense desperately needs.

On the Raiders' second possession of the third quarter, Butler accounted for 70 yards of a fiveplay, 81-yard drive, opening it with a 40-yard completion from McGloin and ending it with a diving catch for the touchdown while being guarded closely by former Raiders' camp cut Sterling Moore.

Butler admitted to tearing up on the ride to the game and was overcome with emotion coming out of the tunnel.

"I'm 23 years old. I waited my whole life for that moment," Butler said.

As for the touchdown, "I just dove, caught it, and after that I didn't know what to do with myself," Butler said.

Flynn, who moved well within the pocket, kept the Raiders in good down-and-distance situations and wasn't downgraded for the turnover, which Allen labeled a "protection error." It came on a blindside sack from linebacker Sean Lee.

After never putting Pryor in a read-option situation last season, the Raiders joined the club, and the Cowboys seemed mystified by it. Pryor's interception, thrown late and over the middle on a right roll to linebacker J.J. Wilcox, came on third-and-4 from the Dallas 6 on a play where he had room to keep running.

Rashad Jennings ran hard in short-yardage and also broke off a 16-yard run, finishing with nine carries for 39 yards and looking like a capable complement for Darren McFadden. McFadden carried three times for 5 yards.

Playing without defensive tackles Vance Walker and Pat Sims, as well as defensive end Lamarr Houston, the Raiders weren't able to mount much of a pass rush and Dallas quarterback Tony Romo at times took advantage.

On one play, Romo had a full seven seconds before throwing an incomplete pass.

Romo was 4 of 5 for 65 yards on a drive that ended with no points when Tyvon Branch blocked a 26-yard field goal attempt by Bailey.

"On their first field goal, Tracy Porter got really close to blocking it so I think the wing tried to overextend to get him and I just shot the gap," Branch said.

Rookie starting linebacker Sio Moore, 6-foot-1, 240 pounds, played a handful of snaps as a defensive end with his hand on the ground.

The third deck east side structure unofficially known as "Mount Daivis" was covered in black tarp with a large Raiders shield. It will remain so all season, and stadium capacity will be approximately 53,000.

Second-year defensive end Jack Crawford, whom Allen cited as a player who needs to step up his performance, batted down a Romo pass to help stall the Cowboys after they opened at the Oakland 16 after Flynn's lost fumble.

With Jacoby Ford out with an unspecified injury, running back-turned cornerback Taiwan Jones lined up as a kick return specialist. He took a kickoff 5 yards deep in the end zone and returned it 29 yards.

Sixth-round draft pick Stacy McGee joined third-round pick Moore as rookies in the starting lineup.

Raiders captains were Charles Woodson and Nick Roach on defense, Flynn and McFadden on offense and Janikowski on special teams. Woodson received the biggest cheer when the defense was introduced before the game. It was his first time at the Coliseum as a Raider since a 30-21 loss to the New York Giants to end the 2005 season.

Former Raiders quarterback Daryle Lamonica lit the Al Davis torch before the game.

## SFGATE.COM

## McGloin and Butler steal show in Raiders win

*Vic Tafur* August 9, 2013

Raiders fans came to the Coliseum or tuned in (tape-delayed of course) Friday night to get a look at new starting quarterback Matt Flynn, root for their favorite in backup Terrelle Pryor and try to put names to faces on the defensive side of the ball.

They walked away, though, talking about the dynamic Matt McGloin-to-Brice Butler connection. The undrafted quarterback from Penn State hit the seventh-round pick from San Diego State twice in one third-quarter drive, once for 40 yards and then for 30 on a pretty diving touchdown catch.

"I am 23 years old and I have been waiting on that moment my whole life," Butler said.

The Raiders went on to win 19-17 over the Cowboys in their preseason opener, which means a tiny notch above nothing, Especially considering that running back Darren McFadden and safety Charles Woodson barely broke a sweat and that top draft picks D.J. Hayden and Menelik Wartson and two thirds of their starting defensive line didn't play.

Flynn and Pryor each led the Raiders to field goals, and while Pryor moved the team a little better, he also threw an ill-advised interception across his body when he was rolling out right.

"I got greedy," Pryor said.

Flynn and Pryor each played a quarter, and then it was time for McGloin and Butler. McGloin showed a strong arm on both throws and just when one thought he led Butler too far on the pass into the endzone, the 6-foot-3, 213-pound Butler dove and extended his arms and hauled it in.

"I knew Matt was going to throw it to me, because he always does at training camp," Butler said. "I was going ... and my legs weren't quite giving me what I needed them to give me, so I dove."

McGloin has surprisingly pulled ahead of fourth-round pick Tyler Wilson in a battle for the team's No. 3 spot. That's not a surprise anymore, and McGloin was 4-of-7 for 78 yards, the TD and a quarterback rating of 135.7.

"Matt did a really nice job," Raiders coach Dennis Allen said.

Wilson struggled on his first two series in the fourth quarter. He threw behind Travionte Session in the endzone and then on third and five, he almost got rookie running back Latavius Murray killed with soft throw across the middle.

"There's still some growing we have to do with him," Allen said of Wilson.

As for Butler's growth, things continue to go according to plan. Not his necessarily, but the big fella's upstairs. A prep All-American in Norcross, Ga., Butler went to USC on top of the world. But he learned a little humility and eventually wound up at San Diego State, where he caught all of 24 passes last season.

"God doesn't make mistakes. He obviously thought I needed to learn a lesson, and I wouldn't change anything ... the chance to represent the shield, the way it's turned out," said Butler, who admitted to getting teary-eyed before Friday's game. "College was a humbling experience."

The Raiders' receivers coach, Ted Gilmore, was with Butler at USC in 2011 and was calling the receiver well before this year's draft.

"He was telling me he was going to fight for me, and that he thought I could make it in the NFL and contribute to the Raiders," Butler said.

Butler took a huge leap over third-year vet Andre Holmes in the battle for a roster sport, and No. 4 receiver Juron Criner should be looking over his shoulder.

"He's a big target, he's fast, he's able to get in and out of breaks," Allen said. "He's really had an impressive camp.

"The thing you have to make sure with all rookies is keep your thumb on him and make sure he doesn't read too many of the good things you're going to write about him. ... Keep him improving."

## **CSNBAYAREA.COM**

### Instant replay: McGloin steals show, Raiders gut out win

*Scott Bair* August 9, 2013

OAKLAND – Raiders quarterback Matt McGloin wasn't supposed to make the 53-man roster. That was the prevailing thought even a week ago, but the undrafted rookie out of Penn State has shown real moxie of late.

That was evident in the third quarter of Friday's 19-17 win over the Dallas Cowboys at O.co Coliseum, when he made the most of playing time afforded.

McGloin's play was impressive, and not just because the bar was set so low. He scored 10 points on his first two drives, including a 30-yard touchdown pass to fellow rookie Brice Butler. He left the game with the Raiders up 16-10, having completed 4-of-7 passes for 78 yards. Granted he played against the Cowboys' third team, but his decision-making, accuracy and poise was a real surprise for someone so young.

Old guys in the secondary played well together, and looked like a cohesive unit of quality. Charles Woodson and Tyvon Branch were strong at safety and Mike Jenkins and Tracy Porter looked good at cornerback.

The first-team defense didn't allow a touchdown, and responded well to middle linebacker Nick Roach's pre-snap adjustments. It was an important step for a unit expected to have nine new starters.

"I'm excited to see what we can be," Roach said. "It's early to tell at lot of things, but the foundation we've been able to set over the past couple weeks was clear. With the start we had on defense, I think this was good for us."

McFadden's quick cameo: Running back Darren McFadden started Friday's exhibition opener, but he didn't play much. He had just five yards on three rushes – the interior line collapsed on each – and had an 8-yard reception before being pulled.

For starters: Quarterback Matt Flynn showed the composure necessary to lead this offense. He lost a fumble after being sacked, but that was due to confusion on the offensive line. He led a field-goal drive on his second and final series, which included two clutch third-down conversions.

Premium reserves: Running back Rashad Jennings showed great vision, patience and physicality in his first game as a Raider. He had 39 yards on nine carries, including a 16-yard romp that was McFadden-esque. He seems a good fit to backup McFadden, but continued solid play might warrant carries, whether McFadden's healthy or not.

Quarterback Terrelle Pryor looked good at times and terrible at others, showing why Flynn is the clear-cut starting quarterback. Pryor made plays with his arm (6-for-10, 88 yards) and his feet

(three rushers, 31 yards) but he threw a pass into heavy traffic that was intercepted in the end zone.

Safety Usama Young continues to play starter-worthy football. He had an interception in the third quarter, and laid a big hit in the first. He looks like a solid backup at both safety positions.

Rookie report: Linebacker Sio Moore needed just three snaps to record his first sack as a Raider. He sacked quarterback Tony Romo with time afforded by excellent pass coverage, but showed vicious power with his tackle. Cornerback D.J. Hayden and offensive lineman Menelik Watson sat out with injury, but quarterback Tyler Wilson played late in the second half. The fourth-round pick was sacked on his first play (not his fault) and couldn't find the end zone with great field position. It's clear the defensive end David Bass is a project with deficiencies against the run.

On the bubble: A tight position battle is being waged at wide receiver, with just a few roster spots remaining. Second-year pro Andre Holmes has a knack for winning balls in the air, while Butler has shown rangy athleticism worthy of consideration. Butler is a solid route runner, so clear on his touchdown reception.

Special start: The Raiders had quick success on special teams. Tyvon Branch blocked a short field-goal attempt and Sebastian Janikowski had two first-half field goals, including one from 51 yards out. The punt coverage team also created a turnover in the fourth quarter. Eric Harper recovered a fumble that set up a field goal for Eddie Carmona.

Not cool: Raiders punt returner Phillip Adams was injured on a trying to make a fair catch. He clearly called for space, but was leveled by Eric Frampton. He was medically treated and limped off the field. Sitting it out: Hayden (hamstring) and Watson (calf) couldn't go, in addition to several others. LG Lucas Nix (knee), DE Lamarr Houston, LBs Miles Burris, Billy Boyko and Kaluka Maiava, WR Jacoby Ford (knee) and DTs Pat Sims (hamstring) and Vance Walker (paternity leave) did not play.

What's next: The Raiders head to New Orleans for their first road game of the season on Aug. 16. They have a full week to recover before a major test for their revamped defense. The starters should increase their snap count and play the entire first half.

# **Raiders Feature Clips**



## **Table of Contents**

## Feature Clips

Dennis Allen	1 - 5
David Ausberry	6
Alex Barron	7 - 8
Kevin Burnett	9-10
Andre Carter	11 - 12
Matt Flynn	13 - 23
Jacoby Ford	24 - 25
DJ Hayden	26 - 28
Lamarr Houston	29
Jason Hunter	30 - 31
Rashad Jennings	32 - 34
Taiwan Jones	35 - 37
Chris Kluwe	38 - 42
Darren McFadden	43 - 45
Reggie McKenzie	46 - 48
Sio Moore	49 - 52
Greg Olson	53 - 54
Terrelle Pryor	55 - 56
Charles Woodson	57 - 62

## **DENNIS ALLEN**

#### **INSIDEBAYAREA.COM**

Oakland Raiders notebook: Coach Dennis Allen says team hit on all cylinders in win over Dallas

Jerry McDonald August 10, 2013

NFL coaches can be difficult to please in the preseason, but there was no mistaking a hint of satisfaction in the voice of Raiders coach Dennis Allen on Saturday as he discussed an exhibition victory over the Dallas Cowboys.

Following a season where games often went sideways or backwards in terms of the best laid plans, the Raiders carried out a plan of attack in all three phases of the game in a 19-17 win Friday night.

"I thought for the first preseason game I was really pleased with the execution of our team," Allen told Bay Area reporters by conference call. "We played the game physical, I thought we were able to control the clock on offense.

"A lot of times these preseason games can get sloppy ... for the first preseason game the execution and attention to detail was pretty good."

The Raiders had just four penalties for 35 yards, caught the ball better than they have through much of training camp and got a solid all-around effort from special teams.

Another plus was the Raiders came out of the game healthy, with only an undisclosed injury to linebacker and special teams player Keenan Clayton. Allen didn't consider the injury serious.

With a difficult test coming Friday night in New Orleans, Allen wants to see more intelligent football, citing an offensive sequence where the Raiders didn't burn enough clock time late in the game with a lead and an end zone interception by quarterback Terrelle Pryor.

"We have to continue to learn how to play in situations ... playing the game smart," Allen said.

Pryor, who it appears will get playing time even if Matt Flynn retains the starting job, was immediately counseled about his error after the interception on a forced pass at the Cowboys 6-yard line on third-and-4.

"That's been one thing we've consistently talked to Terrelle about," Allen said. "In those situations, don't be afraid to use your legs ... not every play has to be a great play, not every play has to be a spectacular play. Sometimes the best play is to make the easy throw, keep yourself on schedule."

•Allen, who complimented third-string quarterback Matt McGloin on his poise, said it was too

early to say whether the Raiders would consider keeping four quarterbacks on the roster.

•Guard Lucas Nix, who returned to practice last week but didn't play against Dallas, has a separate injury that Allen doesn't consider serious. Allen said starter Tony Bergstrom acquitted himself well as a pass blocker but needs to be more stout in the running game.

•Guard Mike Brisiel will likely be rested Sunday after a subpar performance against Dallas, Allen said.

•Ryan Robinson, a 6-foot-4, 255-pound undrafted free agent out of Oklahoma State, will get more of a look after showing some pass rush ability against Dallas. The same goes for undrafted free agent rookie safety Chance Casey, who was cited by Allen for strong play. Casey is from Baylor.

•Cornerback Phillip Adams raised his level of play in the secondary, Allen said. Cornerback Taiwan Jones still needs work at a new position but continues to excel on special teams.

#### **CSNBAYAREA.COM**

#### Allen looking for new Raiders leaders

By Rael Enteen June 3, 2013

ALAMEDA – The second-year regime of general manager Reggie McKenzie and Dennis Allen can only put the Raiders in position to succeed up to a certain point. McKenzie can load the roster with promising players and Allen can teach them how to make the most of their talent, but any franchise needs leaders to step up on the field, in practice and on Sundays.

"We're looking to identify who are those leaders going to be," Allen said after the Raiders started their third OTA session Monday. "Those are things that have got to come out of these OTAs, minicamp, when we get into training camp. On the good football teams the players take over, the locker room takes over."

More often than not, a team's starting quarterback fills that leadership role. Carson Palmer embraced that responsibility, but is now plying his trade with the Arizona Cardinals. Allen is preparing to start the season with Matt Flynn as his starting quarterback, but doesn't expect him to bark orders at teammates right away.

Allen acknowledged that Flynn has "some of those leadership skills," but quickly moved on to single out running back Marcel Reece as a player he's asked to be more vocal.

"That was one of our challenges to [Reece] this year," Allen said. "We've got to identify guys on both sides of the ball that really can take that leadership role on, and it really comes down a lot to, I don't know if I want to use the term peer pressure, but I mean that's really what it is. It's accountability to each other in the locker room, that you don't want to let the guy next to you down."

Running back Darren McFadden echoed Allen's sentiments that Reece is more than qualified for the job.

"I love working with Marcel," McFadden said. "We're like best friends on and off the field. We're just going out there trying to lead our offense and get everybody on the same page."

The Raiders were not often on the same page during a 4-12 season in 2012. With so many new names on the roster this year, it's even more imperative for the team to eliminate mental mistakes, something a team leader is usually responsible for enforcing.

Even though Flynn didn't get an obvious vote of confidence from Allen, he believes he can develop into his own type of Raiders leader over time.

"When you look at guys who are leaders of the team and who are quarterbacks around the league, everybody has a different leadership style," Flynn said. "Some guys are vocal, some guys are laid back, but there's just a different style. If you're going to become a leader, you need to find that niche, how you fit in to the system, fit in to the guys in the locker room, and just kind of go accordingly."

Like Allen before him, Flynn tempered expectations about being able to lead the team in OTAs without ever stepping foot on the field together for a regular season game.

"That's something that's not going to come overnight," Flynn said. "It starts coming when you get live bullets out there and you start getting into the dog days."

Even if Reece embraces Allen's challenge to step up as a leader and Flynn finds his voice as a field general, that's only half the equation. The Raiders also need leadership on defense, something that was sorely lacking when Rolando McClain was still considered an every down middle linebacker.

Allen wouldn't comment on the lack of leadership last year or acknowledge McClain as being part of the problem,

"I'm on to this year; I'm not really concerned with where we were last year," Allen said. "That's behind us. I'm worried about what we're going to do this year and how we're going to respond this year."

McClain's replacement, Nick Roach, is a player Allen has high hopes for.

"Nick's highly intelligent and he's athletic," Allen said. "He's done a nice job of being the quarterback of our defense. He's kind of taken on that role and really has a passion about leading that team."

While Roach is being groomed to run the defense from the middle of the field, the Raiders can also lean on veterans Charles Woodson and Andre Carter to help their younger players improve.

"I just think when you have experience like myself and Charles, the younger guys do listen and they want to have that same experience we have," Carter said. "For vets like ourselves, we want guys to play 6,7,8 years. The average career for an NFL player is three years. For me to play this long, and Charles also, is a testament that the strong will survive. So when we talk to the younger guys, we let them know, 'Hey, you can have this dream for as long as you want it but it's up to you to do the right thing."

Carter, a 13-year veteran out of Cal who has played for the San Francisco 49ers, Washington Redskins and New England Patriots before joining the Raiders last season, understands the

importance of a middle linebacker, or 'Mike,' directing traffic.

"The Mike position is probably one of the key elements to having a good defense," Carter said. "He gets the communication to everyone, the defensive linemen, the cornerbacks, the safeties. If you don't have that you're not going to be successful. The Mike linebacker is definitely the engine of the defense so for [Roach] to be vocal is very vital because we need that on as well as off the field."

As Allen pointed out Monday, the Raiders still have 51 days until they start training camp. The need for an established leader is not dire yet. But as evidenced by McClain's tenure in Oakland, expecting a player to assume that role based solely on their position on the field is not a recipe for success.

## **DAVID AUSBERRY**

#### SILVER AND BLACK PRIDE

#### David Ausberry ready to take over as Raiders top tight end

By Levi Damien Aug 1, 2013

David Ausberry is establishing himself as the starting tight end for the Raiders. He showed himself to be on the verge of breaking out last off-season before disappearing last season. Aside from one very memorable play (sorry, Kevin Burnett), he barely saw the field.

Ausberry took a backseat to fourth year tight end, Brandon Myers. But as a second tight end in an offense which focused on tight ends as much as the Raiders did, one would expect more than his 7 catches for 92 yards.

According to Dennis Allen, Ausberry's issues stem from the mental side of things.

"The concern with David Ausberry has nothing to do with physical ability," said Dennis Allen. "It's really a lot more about the mental aspect of the game, understanding how to play the tight end position. He's worked extremely hard. We always knew that he had receiving talent. Where he's improved the most is No. 1, assignments, he's been a lot better on his assignments. And No. 2 is his ability to block both in the running game and pass protection."

Ausberry has all the abilities necessary to be a very good tight end in this league. He shows it consistently in camp practices. Raiders fans have seen it in small doses in games as well. Now the job is his to lose and his transition from wide receiver, which he played in college, looks to be complete.

"It's much better than when I started playing tight end," said Ausberry. "There's still room for improvement, but the transition was a big one. It's a whole different world in the trenches. My blocking is better, but that's come with experience and a whole lot of reps."

The time is now for Ausberry. The team drafted two tight ends in the sixth round to provide some insurance but they didn't go out and sign a big name free agent to play tight end with the idea that he would be ready to step up and be the man.

## ALEX BARRON

#### SILVER AND BLACK PRIDE

#### Alex Barron blazing a comeback trail with Raiders

Levi Damien August 6, 2013

When the Raiders signed Alex Barron this off-season, most people were thinking he had no chance of making this team. After all, he hasn't played a down in the NFL for two seasons. Those players rarely are able to break back into the league. But thus far in camp, Alex Barron has looked every bit the former first round pick.

Dennis Allen has been pleasantly surprised in Barron's performance.

"I've been impressed with the things Alex Barron has done and that's been a nice surprise for us," said Allen. "He's a guy that's kind of getting that second chance and he's taking advantage of it. . . [He's] had a nice camp so far. I'm really anxious to see what a guy like that does when he gets into the preseason games, and see if what he's been doing out here on the practice field translates into the game."

The Raiders are the perfect team to give Barron that second chance. It has been a while since he had an opportunity like this.

After spending the first five seasons of his career as a fulltime starter with the Rams, things went downhill fast for this former 19th overall pick. In his final season in St Louis in 2009, his ten penalties for 50 yards was the most in the NFL. He spent one season the Cowboys appearing in 11 games with just one start. That was the last time he played in a regular season game.

Then he signed with the Saints in the off-season but suffered a knee injury and was placed on IR for the entire 2011 season. Last year, he tried out for the 49ers and left unsigned before being signed by the Seahawks. He would spend training camp in Seattle but be among the final roster cuts and receive no interest in his services last season.

By the time this off-season rolled around, Alex Barron was now not even an NFL afterthought -- he was not a thought at all.

We've all heard the saying with regard to the NFL; 'What have you done for me lately'. It's one of the more common phrases used to judge a player or coach. That is just as true for players who haven't played at all lately. Once they are away from football for more than a season, they're out of sight, out of mind.

"Once you're away (from the NFL) you kinda just sorta fade away," said Barron. "That's just kind of how the league is. Nothing I could do about it. Only thing I could do was keep working and keep waiting and that's pretty much all that was."

Come this off-season, this 30-year-old former everyday starting left tackle didn't receive a single

invitation to work out for a team. The NFL had clearly moved on from him. If Barron was to get back into the eyes and minds of the NFL, he would have to make it happen.

"It was actually a pro day back at school," said Barron. "I had a little trouble getting workouts because I hadn't been in last season. . . So, I just took it upon myself knowing at my school there were gonna be a lot of coaches, head coaches, scouts, whatever the case was. I had nothing to lose. I was in shape and I had been working so it was like 'well, only thing I can do is show them what I got'."

The Raiders had scouts in attendance at that Florida State pro day. They were there to see the rookies along with right tackle Menelik Watson. But while they were impressed with Watson enough to make him their round two pick, Barron also caught their eye. Now in an odd twist of fate, Watson has been injured all camp and Barron has been taking his place and making a strong case of his own.

The Raiders have had Barron moving from back and forth from right and left tackle. He has been the primary backup on both sides behind Jared Veldheer and Khalif Barnes respectively. So, even when Watson does return to action, there will be a room for both of them.

Watching him dominate edge rushers in blocking drills and earn the respect of the coaches more each day makes one wonder if he can clean up his penalties, just how good he could be. He would certainly offer the team some security in case a starter were to be lost to injury. That's a great value to the rebuild effort in Oakland.

## KEVIN BURNETT

### SILVER AND BLACK PRIDE

#### Kevin Burnett has an enormous chip on his shoulder

By Levi Damien Aug 4, 2013

There are a total of 60 new players on this Raiders team. That's two thirds of the roster. By now we have figured out that there is a common thread among those 60 players Reggie McKenzie and Dennis Allen have added - they are all have something to prove - but I can say without a doubt none of them have a bigger chip on their shoulder than Kevin Burnett.

The former second round pick is entering his ninth season in the NFL and his fourth team. In the first four of those seasons - all in Dallas -- he started a total of 4 games. When he left the Cowboys and joined the Chargers, he saw the most starts he had in his career. He started 7 games in his first season there and all 16 games the following season.

So, by his sixth season in the league, he had finally shown enough to earn his place as the fulltime starter. Then he was not brought back.

He went to the Dolphins and started every game the past two seasons, raising his tackle numbers each the past three seasons including having over 100 tackles each of the past two. Then he was released. The team felt like they had found an upgrade with Raiders former linebacker, Philip Wheeler and Burnett was not in the plans.

So, it seems though he finally had become a fulltime starter, he still wasn't quite good enough. He was still a stopgap until something better came along. All throughout his career, he has struggled. Four years of toiling in obscurity, then four years of not 'he'll do for now' and now at age 30, he must deal with the age question.

These facts have come together to create one enormous chip on his shoulder.

"People say, 'Oh, he got this, he did this, he's sorry, he's this, he's that." Said Burnett. "My numbers have gone up every season, so...what's that a product of? You know, I've been on good football teams, had other people around me so it's not just that I'm on a sorry football team. The guy can play."

"The fact that I can do it all and the ability to play smart," Burnett said of his skill set. "Not a lot of football players play smart. Not a lot of players help themselves before the snap of the play and that's what I love about myself. Given the fact that everybody wants to say, 'He's getting older,' or 'He's this he's that. He sucks.' Whatever. I've had 200-tackle seasons back to back. So, it's all in the eye of the beholder."

Another common thread seems to be versatility. Jason Tarver does a lot of different things with this team's linebacking corps and Burnett can be found lining up at each outside linebacker position as well as inside linebacker at times. The changing alignments aside, the Raiders are severely depleted in camp due to injury. He is considered somewhat of a 'jack of all trades" even if his critics might add 'master of none'.

"In this league, you've got to be able to play every position. You've got to be able to play sam, mike, will, strong safety, free safety, defensive end because on any given play they can say, 'Flip it.' And then, when that happens, you gotta be able to run the defense. So, it helps to know where everybody's going, know what everybody's doing.

"Football is a game of versatility. It's built around how much you can do for your football team to help them win. So, it's not about what position you play because all that is, is a label. . . Football players put themselves in the best position to succeed. So do coaches. Now, it's about: what role am I going to fulfill on this particular play? What role am I going to ask this player to play at this particular point in time."

The unique position this NFL veteran is in compared to some of the other new Raiders is he has been a starter for three plus seasons. Most guys who feel like they have a lot to prove are unknowns or have toiled as a backup throughout their careers.

Burnett clearly needs no added incentive for him to play with a sense of urgency. But he can't speak for any of the other newly signed players on this team. Most of those players are on one-year deals (Burnett is on a two-year deal) and according to him, those deals were made with motivation in mind.

"If you look at the construction of this team, it's not by happenstance a lot of people are here on short-term deals," said Burnett. "See, what you do by doing that is you create a hungry football team. By creating a hungry football team, you're creating a team that plays with a sense of urgency, guys that are not complacent."

I would assume he doesn't include himself among that group which would need a short term deal to keep from being complacent. Disproving those who would slight or disrespect his abilities is clearly all the motivation he needs.

## ANDRE CARTER

#### SACRAMENTO BEE

**Carter hopes to help Raiders pass rush** By Michael Wagaman Aug 3, 2013

NAPA, Calif. -- Andre Carter's training camp routine is a lot different from when the Oakland Raiders' defensive end entered the NFL more than a decade ago.

No more mornings of sleeping in or trotting out to practice without so much as a warm-up stretch. The 34-year-old pass rush specialist is up and on the field working out the kinks long before the day's workouts begin, joining fellow veteran Charles Woodson hours ahead of their teammates.

It's a regimen that has become even more vital to Carter these days.

Almost two years after suffering a ruptured quadriceps tendon in his left leg while with the New England Patriots, Carter is trying to maintain his spot on the Raiders defensive line after joining the team early in the 2012 season.

"It's funny the things you do to prepare for camp the older you get," Carter said. "I'm with Woodson getting warmed up a couple hours before practice. You wake up at 6:40 a.m., take a hot shower, loosen up a little bit, get the hips right. The body, to play for this long, has taken a beating."

Carter is entering his 13th NFL season and has  $78\frac{1}{2}$  sacks, eighth-most among active players. But the seventh overall pick in the 2001 draft is coming off a year in which he had only 19 tackles and  $2\frac{1}{2}$  sacks in 12 games.

Although he has had to take on an increased workload early in training camp while Lamarr Houston sits out practice because of an disclosed injury, Carter will likely be a third-down passrusher in Oakland's defense.

Houston attended practice Saturday but no timetable has been given for his return, leaving Carter to carry the load.

"Any time you have guys like Charles Woodson (and) Andre Carter ... they understand what it takes to be a championship-level football team," Raiders coach Dennis Allen said. "We expect them to go out and make plays for us, but part of their job description is to help some of these young guys not just learn what to do but how to do it and how to play the NFL game."

How much Carter will be a part of the defensive line rotation once Houston returns remains uncertain. Houston is one of only two starters brought back from last year's team.

Oakland signed Jason Hunter in the offseason and drafted David Bass with one of its seventhround draft picks. Hunter has been taking all the reps at left defensive end with the Raiders' firstteam defense during training camp while Carter has been getting the majority of work on the right side.

"We have been on point as far as communication," Carter said. "You have to get the physical reps, that's the only way you're going to get better. But overall we've made great progression despite the changes. We all kind of feed off each other."

Carter is relishing this training camp more than most.

He was out of the NFL at this time a year ago after tearing the quadriceps tendon completely off the bone in his left leg. The injury required surgery and scared away most teams from pursuing Carter once he had recovered.

The Raiders brought him in for a pair of workouts before eventually signing him to a contract in September. He got off to a slow start but had 11 tackles and 1½ sacks over a three-game stretch last December.

Oakland re-signed Carter in April to a one-year deal worth \$1 million in the hopes he can help a pass rush that generated just 25 sacks in 2012.

"Obviously, he can go into the rotation and play first and second down but I see him a little bit more as a third-down type of player," Allen said. "The great thing about Andre is that he's a pro so he's going to prepare himself for all situations."

## MATT FLYNN

## CSNBAYAREA.COM

#### Matt Flynn relishes rare second chance

By Scott Bair August 9, 2013

Matt Flynn understands that opportunities lost are rarely regained. Especially in the NFL. Especially following a failure so public.

The quarterback was a prized free agent in 2012, resting largely on the laurels of two outstanding starts in Green Bay. The game tape was good enough to woo several suitors, whom Flynn considered equally before choosing Seattle and the three-year, \$26 million contract offered.

We know how this story goes. Flynn was the presumptive starter heading into camp, and lost out to an unheralded rookie.

That's the Cliffs Notes version. Additional, pertinent info: Turns out Russell Wilson is pretty darn good. Turns out Flynn had elbow troubles in training camp that hindered his effectiveness, which the team kept quiet. And, it turns out Flynn and Seahawks coach Pete Carroll won't be best friends forever.

All that is prelude to this. The Raiders gave Flynn another chance to start, albeit at a reduced rate with no future risk. There is no guaranteed money in next season's pay structure, so this is Flynn's best, and probably last chance to be a franchise quarterback.

"I came in here excited, feeling blessed to have this opportunity, a second opportunity really, to get a starting job in the NFL," Flynn said. "I came in here with the mentality that I am going to be that guy. You have to walk in with confidence and have a presence about yourself. You have to go in there and act like you're the guy."

There is less confidence he can be. Somehow, after throwing just nine regular-season passes in 2012, Flynn was downgraded from hot commodity to penny stock. Without a polished resume, his ability to be a full-time starter is in doubt. His arm strength has been questioned – and rightfully so – but Flynn throws short and intermediate passes of quality.

That's what he'll be asked to do in coordinator Greg Olson's offense, which is built around running back Darren McFadden. Flynn must be a game manager and team leader in this structure, which he's done well since becoming a Raider this offseason.

"He always seems to make the right play," McFadden said. "He's a great leader out there. He puts us in the right situations, and he hasn't turned the ball over many times in this camp. I'm looking forward to seeing him in a live game situation."

#### **INSIDEBAYAREA.COM**

#### Raiders' Matt Flynn honed thick skin under Aaron Rodgers

By Jerry McDonald Aug 7, 2013

NAPA -- Matt Flynn knows about doubters. When he makes his debut as the Raiders' starting quarterback Friday night, the skeptics will be out in force, both in the press box and the stands.

But before he ever got a chance to feel his own NFL scrutiny, Flynn got to witness a teammate deal with it on a much larger scale in Green Bay. When the rookie seventh-round pick arrived in 2008, Brett Favre was waffling on his decision to retire. That left prospective starter Aaron Rodgers in the middle of a maelstrom.

Favre was a three-time MVP and a franchise icon, and the team's decision to move ahead with Rodgers was unpopular. General manager Ted Thompson had drafted two quarterbacks, Brian Brohm out of Louisville in the second round, and Flynn out LSU in the seventh, to fight for the backup job.

"What Aaron went through was a circus," Flynn recalled. "There were all the questions from the media, people heckling him in the crowd. I don't think anybody else could have handled it any better than he did.

"I spent eight or nine hours a day with him, and you'd never have known what he was going through. There was never any sign of frustration."

Rodgers, who went on to win Super Bowl XLV and win a Most Valuable Player award, is a central figure to Flynn's story. When Flynn gracefully handled losing the starting job to rookie Russell Wilson last season in Seattle, where Flynn had signed as a free agent, it was a maturity learned from watching his close friend and mentor.

"He's handled himself well in some tough situations," Rodgers said in a phone interview from Green Bay. "He was a backup who knew he could play, got better, improved his skill set, learned how to prepare and did really well when he got the opportunity to play in a couple of games.

"It was a tough situation in Seattle, but he's got an opportunity in Oakland to do something great, and I'm really proud of him."

It hasn't taken Flynn long to establish himself as the clear No. 1 in training camp. The current backup, Terrelle Pryor, is still a work in progress. Meanwhile, fourth-round pick Tyler Wilson has struggled mightily.

But the doubters aren't going anywhere soon.

The Raiders' run of 10 consecutive non-winning seasons and Flynn's two-game body of work as an NFL starter led ESPN analyst Ron Jaworski to list Flynn 32nd among NFL quarterbacks.

In his first start, Flynn completed 24 of 37 passes for 251 yards, three touchdowns and an interception in a 31-27 Packers loss to New England in 2010. Then, in the 2011 regular-season finale, he set franchise records by hitting 31 of 44 passes for 480 yards, six touchdowns and one interception in a 45-41 win over Detroit.

Still, Jaworski said film study reveals limitations in arm strength, and noted, "When I think of Flynn, I'm reminded of Bill Walsh and his strong belief that a good coach manipulates the play of his quarterback and his pass concepts and his play calling. That will have to be the case with Flynn in Oakland."

Toward that end, offensive coordinator Greg Olson has Flynn in an offense featuring a power running game and plenty of safe, ball-control throws.

While lacking the big arm of predecessor Carson Palmer, Flynn has shown ability to escape pressure and throw to a secondary receiver or scramble for first-down yardage.

Flynn's job will be to command the huddle, make the correct reads and spread the ball around. He began working with some of his receivers at Laney College shortly after being traded.

"He's got incredible physical and mental toughness," Rodgers said. "He really understands the game and how to use his ability to get the ball to his teammates in good positions. He's a gamer-type, and you've seen that when he's gotten a chance to play."

Flynn has surpassed expectations before. He didn't start at LSU until his senior year, after JaMarcus Russell declared for the draft as a junior. Flynn led the Tigers to the BCS national championship over Ohio State.

In Green Bay, Flynn beat out Brohm to be the backup, with coach Mike McCarthy lauding his instinct, disposition and leadership skills.

Pryor, who is getting a look in some specialty packages to take advantage of his elusiveness, has supporters among the Raiders fan base.

Flynn promises only to be himself, applying what he learned from Rodgers to his own situation. And he won't spend time worrying about the doubters.

"I'm not going to try and be somebody I'm not, and when I get an opportunity, I'll make the most of it," Flynn said.

## **CBS SPORTS**

## Raiders' Matt Flynn: 'I believe I can be a franchise quarterback'

By Clark Judge July 31, 2013

NAPA, Calif. -- When I approached a scout at Oakland's practice, I asked him what he thought of the Raiders' new quarterback, Matt Flynn. He said he was smart and wouldn't take unnecessary risks, both of which he liked. But then he started to dissect Flynn's physical skills, and the conversation went south.

He said he plays it too safe, won't throw outside the numbers, checks down too much and has only adequate arm strength.

"Is he," I interrupted, "anything more than a bridge to the next quarterback?"

"No," he answered.

Uh-oh.

If the Raiders are going to succeed, sooner or later they must settle on a quarterback. They've had 15 starters the past 10 seasons, with none lasting more than two consecutive years.

Flynn is the latest to give it a whirl, taking over for Carson Palmer, and most observers -including our scout -- minimize his chances for success. Part of that is because they're not high on Flynn, and part is that they're not high on the Raiders -- believing they could be one of the worst teams in the NFL.

That doesn't exactly come as news to Flynn. He's heard it before, and he couldn't care less.

"I don't like to look at what's happened in the past," he said, "especially anything negative. I'm a very positive thinker. I like to think positive. I like to speak positively. And I believe that I can be a franchise quarterback.

"That's just me. It's inner confidence, believing what you can do. Other people may not think that, but there's no one that's going to tell me otherwise."

The Raiders support him, though let's be honest: They have no choice. Flynn's backup is Terrelle Pryor, and he's more a threat as a runner than a passer. Then there's fourth-round pick Tyler Wilson, and while he's raw there's a feeling he could emerge as the long-term hope.

So that leaves Flynn ... at least for now. There is no quarterback competition. Matt Flynn is the starter. But he's the starter because the Raiders couldn't work out a contractual settlement with Palmer, forcing them to look elsewhere. What they found was Flynn, and they have their fingers crossed.

"Carson is one of those guys who could throw the ball around," said GM Reggie McKenzie, "but in this offense, I think Matt Flynn will function probably a little better with what we're trying to do - - as far as moving.

"Carson is the prototype pocket passer who can see down the field. Flynn is a little more active with his feet, a guy who hasn't proven yet to be the thrower [Palmer is]. But we're going to see

what he can do."

What the quarterbacks here have done isn't much. There are four in camp with three combined NFL starts -- two by Flynn. That's one reason the Raiders are picked for last again in the AFC West. Another is that when you look down the roster, there aren't a lot of familiar names ... or, let's say, names you can trust.

Safety Charles Woodson is the exception. He's a seven-time All-Pro and former Defensive Player of the Year who returned after seven seasons in Green Bay where, it just so happens, he once was teamed with Matt Flynn. He knows what Flynn can do because he was there when Flynn carved up New England (a loss) and Detroit (a win), so he won't undersell the guy.

But when I asked about Flynn as a "franchise quarterback," Woodson tiptoed around the subject.

"I'm not going to take anything away from his confidence," he said. "That's what he's supposed to have. But what I know about Matt Flynn is that he's a poised quarterback. He's not going to get too rattled. That's the main thing you have to have as a quarterback, and he does.

"When you're 'the guy,' there's a different pressure. You have to have someone with strong nerves, and I believe he has that. He'll have some ups and downs this season, but I believe he'll be a guy who will be able to pull through it. ... and it will only make him better."

The question, of course, is: Will Matt Flynn make the Raiders better? They're thin at wide receiver. Their best tight end is a converted wide receiver. Running back Darren McFadden is special, but he's an injury waiting to happen. Their offensive line is little more than OK. And they're working on their third offensive coordinator in three years.

I think you get the picture: It's not an ideal situation for a young quarterback trying to lock down a future.

"Your general manager, Reggie McKenzie, said he likes being the underdog," I said. "How about you?"

"Yeah, absolutely," Flynn said. "People have doubted me on the football field my entire life. So I have plenty of chips on my shoulder. I look around at this team, and my feeling is you don't want to put too many chips on this team's shoulders ... because we have a lot of talent."

I don't know about that. What I do know is that Flynn and the Raiders believe they can and will surprise skeptics, with coach Dennis Allen vowing to "get this thing turned around." But this is a franchise that hasn't had a winning season since 2002 and now stakes its hopes on a quarterback with two career starts.

It's a gamble. But it's the Raiders.

"We have confidence in Matt Flynn," Allen said. "He understands how to play the game. He won a championship when he was in college. He's been a part of a championship team with the Green Bay Packers. The guy's won everywhere he's been.

"He's always had to come up and meet the challenge, and nobody's ever given him a chance. The chips have always been stacked against him, but somehow, some way he continues to beat the odds."

Somehow, some way, he'll have to do it again. Only this time, the odds against him just went up.

"When I look around this team," Flynn said, "and see these guys work on the field, in the classroom, in the weight room, it gets me excited. Because there are a lot of guys on this team that probably most people have never heard of before. But they will.

"This is a great opportunity, and I have to make the most of it. I've got to keep playing better -play better every day -- and be 'that guy.' Because if I'm not the best quarterback on this team I won't be 'that guy' anymore."

#### LOS ANGELES TIMES

**Raiders ready to give Matt Flynn his 'rare' moment** By Sam Farmer July 26, 2013

NAPA, Calif., — For Matt Flynn, last season was a false start.

Flynn, who had been backup to Green Bay quarterback Aaron Rodgers, signed with Seattle during the 2012 off-season and was on track to start for the Seahawks. But Seattle selected Wisconsin's Russell Wilson in the third round of last year's draft, and the rookie phenom wound up claiming the starting job, making Flynn expendable.

Fast-forward a year, and Flynn again has a chance to be an NFL starter, now with the rebuilding Oakland Raiders. They acquired him in April for a couple of late-round draft picks.

"I've been given a second opportunity to come in and earn a starting job," Flynn said Friday after the first practice of Raiders training camp. "It's pretty rare, and I know that. I'm going to do everything in my power to take advantage of this, to have no regrets. Make it happen and not take it for granted."

Flynn, 28, who has started two games in five seasons as a pro, sat on a bench next to the team's outdoor weight area, and talked about his circuitous path to this point — from backing up future Raiders bust JaMarcus Russell at Louisiana State, to learning at the elbow of Rodgers in Green Bay, to watching Wilson rocket to stardom in Seattle.

By all appearances, the Raiders' starting job is Flynn's to lose, and his \$6.5-million salary is guaranteed. The other quarterbacks on the roster are Terrelle Pryor, fourth-round pick Tyler Wilson — a promising rookie from Arkansas — and rookie free agent Matt McGloin. Flynn is getting most of the reps with the first-string offense, as opposed to last summer when he was anything from first- to third-string depending on the day.

"I can look back to the seventh grade, and I don't think I've had one year where I've had anything given to me, or a time when someone's said, 'Hey, the job's yours. Take it,'" Flynn said. "I've had to fight every year. My goal is to solidify myself somehow so I can take ownership, take

leadership of the team, make the offense my own."

Most people don't expect much from the Raiders this season. They were 4-12 in 2012, and a staggering \$49 million of their salary-cap space is devoted to players no longer on the roster. Neither of their top two draft picks — cornerback D.J. Hayden or tackle Menelik Watson — is healthy enough to practice at full speed.

The Raiders were ranked eighth in passing last season (and 28th in rushing) but that was with Carson Palmer at quarterback, and he's now with the Arizona Cardinals.

Coach Dennis Allen said the Raiders need to develop some consistency in their passing game, but added that Flynn "did some nice things, made some nice reads, made a couple really good throws today."

When Flynn was in Seattle, there was a stark contrast between his laid-back style and the effusive energy of Wilson, whose personality is closer to that of Coach Pete Carroll.

"I had to find a medium ground last year because I knew that Pete was high energy, all over the place in practice, and I knew he probably wanted that out of his quarterbacks a little bit," Flynn said. "But I still didn't want to be someone I wasn't.

"I think Russell and I had two different personalities. But I don't think any of that played a part in the decision. The bottom line was, Russell took ahold of his opportunity and made the most of it."

Flynn's easygoing attitude is sometimes mistaken for apathy, he said, and not everyone responds well to that. Fans at LSU said it looked as if he didn't care, even when he was, say, lining up to go for it on fourth down against Florida in the fourth quarter. He said he simply shows his competitiveness in a different way.

"I feel like if the guys can look at me in the huddle and see a calm and collected face, that they're going to relax a little bit," he said.

"The way I look at it, leadership and being that guy is, don't be someone you're not. Don't be a hoorah guy jumping around and clapping your hands if you're not that guy. Makes you look desperate. Makes you look silly. That's not me."

When he was in Green Bay, Flynn took full advantage of his two starts. In the first, a Sunday night game at New England in 2010, he filled in for an injured Rodgers and threw for 251 yards and three touchdowns in a 31-27 loss. That got some attention.

Flynn notched his second start the next season, when the Packers had already clinched the top seeding in the NFC and a first-round bye in the playoffs. Flynn started the finale against Detroit, on a freezing day at Lambeau Field, and threw a team-record six touchdowns in a 45-41 shootout victory.

Just a week earlier, Rodgers had the first five-touchdown game of his career in a 35-21 victory over Chicago. He didn't get to bask in that glory too long, because his backup — and good friend — was about to eclipse him, if only for a game.

"When I threw five," Flynn recalled, "I come over to the sideline and sit down, and Aaron looks at me through the corner of his eye and shakes his head like, 'You little turd.' I was just laughing.

"The Lions go down the field and score again, and Aaron comes up to me, puts his arm around me and said, 'If you get a chance for six, you've got to take it.' I was like, that's cool."

The locker-room environment in Green Bay was a good one, Flynn said, with everyone giving everyone else a hard time. That was the case during his six-touchdown game too.

"The first half Aaron was on the microphone calling plays," Flynn said. "He was ripping on me. I'm on the field and he's ripping on me out there. He's just like, 'You look stupid out there,' or, 'Your shoe's untied.' There wasn't enough time to be doing that, but that's Aaron."

As the clock continues to tick on Flynn's career, the stakes are higher and the joking is over.

### SACARAMENTO BEE

## So far, Flynn is no flop as starting QB

By Josh Dubow July 31, 2013

NAPA – Matt Flynn is solidifying his role as starting quarterback for the Raiders one year after losing that same job in training camp with the Seattle Seahawks.

Flynn entered camp with the inside track over Terrelle Pryor and rookie Tyler Wilson to replace Carson Palmer in Oakland and has done nothing in the first week to change that equation.

It's a far cry to what happened to Flynn a year ago in Seattle, where he went from coveted offseason free-agent acquisition with a \$26 million contract to backing up a third-round pick in a matter of weeks at training camp.

With Russell Wilson set as starter in Seattle, Flynn was traded to the Raiders in the offseason and has done his best to hold onto this opportunity to start in the NFL.

"I took away a lot of things from Seattle last year," Flynn said Tuesday. "But the thing that I took away the most was that I want this even more now, even more this year.

"I'm blessed to have another opportunity at this, and I'll try to take advantage of it and do as much as I can to not let it get away from me."

Flynn has been the most impressive of the three quarterbacks so far in training camp with the most accurate arm, a good grasp of the offense and strong leadership on the field.

"I'm going in there and trying to be the best quarterback out here, trying to be the best quarterback for this team and help this team win as best I can," Flynn said. "I'm coming in here

every day with my hard hat on, trying to prepare."

Flynn, a backup in college at LSU to former Raiders quarterback JaMarcus Russell, has started just two games in five seasons as a pro. But it's those brief appearances that are so intriguing.

As Aaron Rodgers' understudy in Green Bay, he threw for 251 yards and three touchdowns in a loss at New England late in the 2010 season. He then started the regular-season finale the next season, going 31 for 44 for 480 yards and six touchdown passes in a 45-41 win over Detroit.

That led to the contract from the Seahawks. But Flynn struggled in the second exhibition game last summer and missed the third with an elbow injury. By that point, Wilson passed him on the depth chart and Flynn was relegated to another year as a backup.

"To play quarterback in the NFL, to me, you have to be two things: You have to be smart and you have to be accurate," Flynn said. "Things on the field are going to come and you have to be able to do that as well, and I feel very confident in my ability to do that, but overall you have to be smart and accurate."

Flynn got another chance to prove that when the Raiders dealt a 2014 fifth-round pick and a conditional pick in 2015 to Seattle.

While coach Dennis Allen has stressed an open competition with Pryor and another rookie named Wilson – Tyler – nothing that has been seen so far in the offseason or camp indicates that Flynn won't be the starter when the season opens in Indianapolis.

"It's kind of playing out about like I expected. Matt Flynn has been pretty consistent," Allen said. "Those guys are doing exactly what we want them to do, keep competing and keep playing," he said. "Don't worry about the depth chart, just keep getting better."

## ESPN.COM

#### **Matt Flynn off to impressive start** By Bill Williamson

July 30, 2013

NAPA, Calif. -- Matt Flynn is solidifying his role as starting quarterback for the Oakland Raiders one year after losing that same job in training camp in Seattle.

Flynn entered camp with the inside track over Terrelle Pryor and rookie Tyler Wilson to replace Carson Palmer in Oakland and has done nothing in the first week of camp to change that equation.

It's a far cry to what happened to Flynn a year ago in Seattle where Flynn went from coveted offseason free-agent acquisition with a \$26 million contract to backing up a third-round pick in a matter of weeks at training camp.

With Russell Wilson set as starter in Seattle, Flynn was traded to Oakland in the offseason and has done his best to hold onto this opportunity to start in the NFL.

"I took away a lot of things from Seattle last year," Flynn said Tuesday. "But the thing that I took away the most was that I want this even more now, even more this year. I'm blessed to have another opportunity at this and I'll try to take advantage of it and do as much as I can to not let it get away from me."

Flynn has been the most impressive of the three quarterbacks so far in training camp with the most accurate arm, a good grasp of the offense and strong leadership on the field.

"I'm going in there and trying to be the best quarterback out here, trying to be the best quarterback for this team and help this team win as best I can," Flynn said. "I'm coming in here every day with my hard hat on, trying to prepare."

Flynn, a backup in college at LSU to former Raiders quarterback JaMarcus Russell, has started just two games in five seasons as a pro. But it's those brief appearances that are so intriguing.

He threw for 251 yards and three touchdowns in a loss at New England in place of an injured Aaron Rodgers late in the 2010 season. He then started the regular-season finale the following season, going 31 for 44 for 480 yards and six touchdown passes in a 45-41 win over Detroit.

That led to the \$26 million, three-year contract from the Seahawks. But Flynn struggled in the second exhibition game last summer and missed the third with an elbow injury. By that point Wilson passed him on the depth chart and Flynn was relegated to another year as a backup.

Despite winning a national championship at LSU and the impressive performances in his few chances in the NFL, Flynn still faces many doubters who question whether he has a strong enough arm to succeed in the pro game.

"To play quarterback in the NFL, to me, you have to be two things: You have to be smart and you have to be accurate," he said. "Things on the field are going to come and you have to be able to do that as well, and I feel very confident in my ability to do that, but overall you have to be smart and accurate."

Flynn got another chance to prove that when the Raiders dealt a 2014 fifth-round pick and a conditional pick in 2015 to Seattle.

While coach Dennis Allen has stressed an open competition at quarterback with Pryor and another rookie named Wilson -- Tyler -- nothing that has been seen so far in the offseason or camp indicates that Flynn won't be the starter when the season opens Sept. 8 in Indianapolis.

Flynn has gotten the vast majority of the time with the first-team offense so far and is earning the trust of his teammates.

"It's kind of playing out about like I expected. Matt Flynn has been pretty consistent," Allen said. "Those guys are doing exactly what we want them to do, keep competing and keep playing. Don't worry about the depth chart, just keep getting better."

Part of what has solidified Flynn's hold on the job is that neither Pryor nor Tyler Wilson has seized it the way Russell Wilson did a year ago.

Pryor, who provided a spark when he started the season finale last year, is still far too inconsistent throwing the ball but can be a dual threat as a scrambler or runner. Pryor has worked hard on improving his mechanics, spending the offseason working with former major league pitcher Tom House, who has also coached Tom Brady and Drew Brees.

"I found out that I was leaving my chest open a lot so it was making me late," Pryor said. "So when I was coming down to throw with my left arm, my right arm was saying it's time to go, the timing wasn't right. He kind of helped me with that. It's definitely helping shoot the ball a lot more and better. My thing looking in the mirror last year was I need to be more accurate."

Tyler Wilson is an intriguing prospect who was drafted in the fourth round out of Arkansas. But he is still adjusting to the NFL game as evidenced by one practice early in camp when he threw three interceptions in a stretch of four plays.

## **JACOBY FORD**

### INSIDEBAYAREA.COM

### Oakland Raiders need Jacoby Ford on the field

By Jerry McDonald July 31, 2013

NAPA -- Jacoby Ford, walking quickly and without a limp, was rejecting interview requests with a quick shake of the head when approached by the Raiders public relations staff after practice.

Ford had missed his second straight day with an undisclosed injury Tuesday. Since it's frowned upon by coach Dennis Allen to discuss injuries, and it's a subject that has dominated the last two seasons of Ford's NFL career, his reluctance was understandable.

At one point, Ford did stop to talk with a Sirius NFL radio crew, expressing the hope he would be back at practice soon, with the Raiders taking Wednesday off and returning to practice Thursday at 2:50 p.m.

Ford was one of the Raiders' most explosive playmakers as a rookie out of Clemson in 2010, but his future will be determined by his ability to practice.

"We need Jacoby out here," Allen said after Ford's first missed practice Monday. "He's missed a lot of time, and he's got to get some work."

Ford, like a high-performance sports car that has spent too much time in the garage, knows he needs the reps.

He stopped to talk after a practice the previous weekend, saying, "You can't just jump right back into it. Regardless of how good you are, you just won't be right back to how you were. You definitely have to get back into football shape and get your football legs back in front of you."

Ford's rookie season included a club record three kickoff returns for touchdowns, 10 rushes for 155 yards and two scores and 25 receptions for 470 yards and two touchdowns.

In a 23-20 overtime win over Kansas City, Ford set up the game-tying field goal by stealing a 29yard completion from cornerback Brandon Flowers and then set up the game-winning field goal in overtime with a 47-yard reception.

He returned the second-half kickoff 94 yards for a touchdown and finished the game with six catches for 148 yards and four kickoff returns for 156 yards.

In 2011, Ford added a fourth kickoff return for a touchdown but was slowed by a hamstring injury before finally having his season end after eight games because of a foot injury.

Last season, in the second preseason game, Ford reinjured the same foot. Attempts at rehabilitation failed, and he eventually had surgery to repair a Lisfranc injury, never playing a

down in 2012.

Teammates, including running back Darren McFadden, attempted to boost his spirits.

"I was definitely down and out for a while," Ford said. "I really didn't want to talk to anybody or be around anybody. When I started getting around my teammates, you'd be amazed how much that helps you with the whole process."

McFadden, whose own Lisfranc injury cost him the last nine games of the 2011 season, knew what Ford was going through.

"I'm a guy who can pretty much relate to that," McFadden said. "I told him you can't concern yourself with things you can't control. Go out and play the game when you're on the field."

Other than dealing with a minor hamstring issue, Ford's offseason went well, and he spent a lot of time working with quarterback Matt Flynn and other receivers at Laney College. During the first few practices at camp, Ford looked comfortable and explosive on catch-and-run quick slant routes.

"He's a weapon, when healthy, that we need to utilize whatever way we can, whether it's running routes, handoffs, or whatever," Flynn said. "We have to find a way to utilize that speed and quickness and getting him into the open field."

Ford said his mindset is similar to his rookie season.

"I'm reverting back to that," Ford said. "I'm starting all over again. That's kind of what it feels like."

With five defensive tackles either not practicing or unable to finish practice Wednesday, the Raiders announced the signing of free agent Myles Wade (6-foot-1, 300 pounds). Wade, out of Portland State, has been with Seattle and Tampa Bay without seeing game action.

## DJ HAYDEN

### CSN BAY AREA

#### Hayden puts heart injury in past

By Paul Gutierrez May 11, 2013

ALAMEDA -- The last time D.J. Hayden stepped on a football field? He almost died. A nondescript practice collision at Houston on Nov. 6 ruptured the inferior vena cava, a large vein that pumps blood from the lower part of the body into the heart and Hayden nearly bled out internally.

So forgive Hayden if he got a little reflective this weekend as he took part in his first NFL camp with the Raiders holding their three-day rookie camp at their facility.

"It felt like old times," Hayden said Saturday. "I did my usual routine. I came here, took a knee, said a little prayer then just went out there. It wasn't like it took me extra time to get ready. I just went out there and did what I did."

Drafted No. 12 overall by the Raiders, Hayden has been medically cleared to participate in everything the Raiders will do in camp. Including, it turns out, what Oakland drafted him to do -- break up passes.

Yes, it's early. It's a ridiculously small sample size after two non-contact practices to gauge what Hayden can and cannot do on an NFL field. But the fact that he is here at all is a small victory. To be the game-changing cover cornerback in the mold of such Raiders greats as Willie Brown, Lester Hayes, Mike Haynes, Charles Woodson and Nnamdi Asomugha is the eventual goal.

Big talk? Yes. But there's a reason general manager Reggie McKenzie and coach Dennis Allen would have taken him at No. 3 overall had they not found a suitable trade partner to move down.

So it was heartening, so to speak, to see Hayden flash across the field to break up a pass from Tyler Wilson to an unidentified tryout player on Saturday, Hayden seemingly beaten before stretching out to bat away the ball in stride.

It was as pretty as it was simple.

"It helps put me at ease," he said of the play. "As long as I keep making production, I feel like I can get better. Just make plays. When I made the little play I was happy. I should have caught it but there's always room for improvement.

"Corner's basically the same thing everywhere. The coverages aren't that hard. I think I'm picking it up pretty good. I'm just trying to soak in everything coach (Clayton) Lopez and coach (Johnnie) Lynn are trying to teach me. I'm just trying to soak it all in like a sponge."

Even as he is nursing a hamstring he strained during his Pro Day.

"So he's still not quite 100 percent from there but he's been out there, working through it," Allen said. "He made a nice play on the ball today. So I'm pleased with where D.J.'s at and, again, it's going to be a learning process.

"It's putting one foot in front of the other and I think when it comes time to play games this September, I think he'll be ready to roll."

Before then, though, will come tons of information to process. And intricacies to learn.

"I would just say getting used to not putting your hands on people down the field because in the NFL you have the 5-yard rule, so, just adjusting to that," Hayden said. "In college I used to kind of push people a little bit so I have to adjust to that."

He was not laughing.

He did smile, though, when I asked him if Brown, the Hall of Famer, had given him any pearls yet, though.

Hayden moved his hands in a quick-burst chopping, north-south motion.

"Yeah," Hayden said, "he told me to move my hands out of my break."

So, what kind corner does he profess himself to be -- off the ball or press?

"Probably a mixture of both," he said. "It all depends on the down and distance and the situation. Yeah, when I get up there I'm going to have to be more physical and re-route them, and then again when I'm at '7,' I've got to play off and I can't touch them. I've got to mirror them."

Talks of his injury, though, have been nonexistent thus far.

"I don't even think about it," he said. "The only time I think about is when somebody asks me. But when I'm on the field I don't think about that. I think about the play and I think about the coverage that I'm in. I put it past me."

If at least, for one weekend.

## **LAMARR HOUSTON**

#### ESPN.COM

#### **Lamarr Houston in spotlight for Oakland** By Bill Williamson

July 30, 2013

NAPA, Calif. -- One of the players the Oakland Raiders will count on in this year of transition is defensive end Lamarr Houston.

Houston, a second-round draft pick in 2010, is moving away from being a young player to one of the most vital on the defense.

The versatile Houston will play right defensive end. He is expected to be the anchor of the defensive line. The team moved away from veterans Tommy Kelly and Richard Seymour. Houston will be the leader of the group.

Houston is also expected to help with the team's need for a pass-rush spark. Oakland was weak in that area last season and it did not add a reliable pass-rusher to the roster.

Houston is taking all of his responsibilities in stride. He said he understands a lot more will be expected from him, but he is not putting too much pressure on himself.

"It's a new era on the defensive front," Houston said. "But it's just not me. The line as a unit will work to help find a pass rush. It's a group thing."

Houston said the key for him will be to continue to work on his technique because it is different on the right side.

"It's an ongoing process," Houston said. "But technique is the key for me."

## **JASON HUNTER**

## INSIDEBAYAREA.COM

#### Oakland Raiders' Jason Hunter likes living on the edge

By Jerry McDonald Aug 1, 2013

NAPA -- Living life on the edge as a defensive end isn't the most glamorous job in the NFL, but it suits Jason Hunter just fine.

The Raiders' starting left defensive end loves "setting the edge," a part of the game that doesn't carry with it the kind of fame and glory that comes from rushing the passer.

"Basically setting an edge is getting an extension on that tackle and knocking him back, that way it stops the line of scrimmage so the (running) back can't just get to the edge, and it forces him back inside to where the help is," Hunter said.

Setting edges has been an issue for a Raiders defense that has been run-challenged for the better part of the past decade. Right tackle Khalif Barnes, who has worked against Hunter throughout the offseason and training camp, thinks Hunter is more stout than his 6-foot-4, 270-pound build would suggest.

Offensive tackles blocking Hunter typically outweigh him by at least 30 pounds.

"He's thick, powerful, and he may look smaller, but he's very strong and has good hands," Barnes said.

In most cases, if Hunter has done his job, he hasn't made the tackle himself. Rather, he's set up an interior lineman or linebacker to make the hit.

"He's a guy who just tries to do his part," Barnes said. "If you try and do your part and then half of somebody else's, that takes away what you do by half. Do your part. It's a great mindset and the whole team needs to be like that."

Hunter's willingness to set the edge, as well as his work ethic and demeanor, are what led him back to general manager Reggie McKenzie and coach Dennis Allen.

McKenzie was a personnel executive in Green Bay when Hunter played with the Packers as an undrafted free agent out of Appalachian State from 2006 through 2008. When Allen was defensive coordinator in Denver in 2011, Hunter was a reserve defensive end, having played the season before in a 3-4 defense as an outside linebacker.

On a Raiders defensive line that too often has failed in terms of maintaining gaps and position despite having well-regarded talent, Hunter brings a reputation of carrying out his assignments with enthusiasm.

"Jason loves football, and he enjoys competing," Allen said. "He likes the physical aspect of the game where you're not begging Jason to come out here and want to play. You're not begging Jason to get the pads on."

Hunter was particularly excited to get the pads on this season after spending the 2012 season on injured reserve because of a torn triceps. It happened at a time when Hunter had ascended to a starting position under Jack Del Rio, who replaced Allen as defensive coordinator.

The timing could not have been worse.

"It really hurt me, man," Hunter said. "I thought I was having a real good training camp. It was hard, sitting at home, watching on TV and seeing all my peers from around the league playing games. It made me more focused to take care of my body, do the right things."

## **RASHAD JENNINGS**

### **CSNBAYAREA.COM**

#### Rashad Jennings offers Raiders injury protection

By Scott Bair August 2, 2013

NAPA – Darren McFadden has been hurt in each of his five NFL seasons. That's why backup running backs are so vital to the Raiders offense.

Rashad Jennings was brought in to fill that role, and he certainly looks the part. The 6-foot-1, 231-pound veteran has a powerful rushing style that fits a revamped, Raiders blocking scheme based on gap creation and control.

Jennings has impressed in the early going and will get plenty of reps this preseason, time he'll use to carve out a larger role.

"Rashad's a big back, we want Rashad to play like a big back," Raiders coach Dennis Allen said. "Going into the preseason, we'll see if he can be that big physical presence that we expect him to be."

Positive results might earn him the title of short-yardage back, which will decrease punishment taken by McFadden over the course of the season. Jennings doesn't want to pigeonhole himself just yet.

Jennings hopes the running game is so effective that McFadden can't take all the carries given out. That happened at times in recent seasons, when the Raiders ran extremely well and Michael Bush emerged as a back complementary of McFadden's skill set.

"You act like the starter and you prepare as one," Jennings said. "In the NFL, there aren't any backups. The backups are the guys at home watching TV, because everyone on an NFL roster contributes."

Jennings will have his moments. How he'll fare as a feature back – only if McFadden gets hurt – remains in question.

He had that chance last season in Jacksonville, after Maurice Jones-Drew was lost for an extended period, and didn't capitalize. He averaged a paltry 2.8 yards per carry last season, and fared worse in games with higher carry counts.

Jennings found flaws in that season he believes are corrected for good.

"I put failure on my shoulders and give success to the team," Jennings said. "After looking at film of last season, there were a lot of things I could've done better. It's all in the past now. I'm a Raider this season and that's what I'm out here to capitalize on."

Sixth-round pick Latavius Murray has been out four practices with injuries, leaving Jennings to take reps behind McFadden. The fifth-year veteran used them to outshine the competition and prove he fits the offensive scheme.

"We're going to play downhill, physical football. I like that," Jennings said. "That's the kind I like to play and that's the kind of backfield that I fit. I'm glad to be a part of this group and a part of Raider Nation. I see real opportunity to run the football well here."

#### INSIDEBAYAREA.COM

# Oakland Raiders' Rashad Jennings has a healthy attitude

By Steve Corkran Aug 3, 2013

NAPA -- When Rashad Jennings entered the league, he did what most rookies do when they get their first chunk of money. He indulged in a big-ticket purchase.

Instead of a house for his mother or a fancy car for himself, though, Jennings bought a hyperbaric chamber as a means of helping his body recover quicker and better from the rigors of football.

"I bought one in my rookie year instead of buying a car because I knew this was going to prolong my career," Jennings said.

Sure enough, the day Jennings arrived here for his first training camp with the Raiders, Jennings unloaded the hyperbaric chamber from his car and hauled it up to his hotel room.

The device allows Jennings to sleep in an oxygen-rich environment, which promotes healing of his body. He also is on a gluten-free diet, eats organic foods, stretches every night and delves in yoga, Pilates, acupuncture, whatever has the ability to give him an edge.

The 4-foot-by-9-foot sleeping chamber also tends to make a ton of noise. Hence, Jennings is going solo this year, whereas his teammates share a room with one other player.

In Jennings, the Raiders are confident that they found a back that can make some noise as a replacement for departed veteran Mike Goodson, who served as Darren McFadden's primary backup last season.

The jury is out, for Jennings averaged only 2.8 yards per carry for the Jacksonville Jaguars last season in becoming one of 10 backs since 2000 to average fewer than 3 yards per carry with at least 100 rushes.

Goodson averaged 6.3 last season, though on only 35 carries. He bolted for the New York Jets in free agency. Soon thereafter, the Raiders pounced on Jennings.

Jennings, 6-foot-1 and 231 pounds, views himself as a lead back, though he has spent his entire

NFL career backing up Maurice Jones-Drew. He is competing for the backup spot in Oakland against the likes of Jeremy Stewart and rookie Latavius Murray.

"I see myself just as a complete back, day-in, day-out, getting better," Jennings said. "Never making the same mistakes twice. I'll let the geniuses figure out where to put me on the field."

In a recent practice, Jennings was on the field as a short-yardage back. He showed little difficulty in converting third-and-1 plays during the drill.

"He's done some good things for us," Raiders coach Dennis Allen said. "One of the challenges you have for Rashad is ... Rashad's a big back, we want Rashad to play like a big back. That will be something we're going to look at as we go into the preseason is him being that big physical presence that we expect him to be."

So far, Jennings is looking more like the back that averaged 5.2 yards and 5.5 his first two seasons, respectively.

In a strange way, Jennings and the Raiders are alike in that they can't wait to put last year behind them and recapture past glory.

"These fans don't deserve that," Jennings said of the team's negative perception. "This organization doesn't deserve it. The city doesn't deserve it. Nobody on this team thinks that's going to happen this year, and we're going out every single day, erasing what happened from yesterday and preparing and focusing on turning things around."

## **TAIWAN JONES**

### **CSNBAYAREA.COM**

**Taiwan Jones working through tough position switch** By Scott Bair August 5, 2013

NAPA – Taiwan Jones made an excellent play on a receiver he wasn't even covering. The Raiders cornerback saw Terrelle Pryor's pass directed away from his path, so he stopped in an instant, dove back and rendered the ball incomplete. It was a veteran move, a cagy breakup expected of a lifelong corner. Not bad for a novice.

Jones has been playing cornerback just a few months now, after the Raiders suggested he convert from running back. Jones was stuck down on the depth chart without hope of promotion, so head coach Dennis Allen asked him to man a position he hadn't played since high school. Jones was a quality corner back in his youth, and never considered a switch at the professional level. In order to remain a Raider, Jones was willing to try anything.

"I'm still just happy to be on the roster," Jones said. "Whatever I can do to help the team and if I can help the team on defense then I'm willing to do it. I was kind of upset that I couldn't show everybody what kind of running back I could be, but I think it's a good thing as far as my career."

It's incredibly difficult to learn a position while fighting for a roster spot. He's typically working with the third team, with players likely cut by September. Jones is an excellent special teams player, which could help him carve a niche while he develops as a corner.

"I will say this. It's a tough transition," coach Dennis Allen said. "He's been playing running back, and then all of a sudden we put him on the other side of the ball and start working him at corner, but I think he's doing a nice job. He is still behind, though.

"But the other thing I think you have to understand about Taiwan is, [that] Taiwan is probably one of the better special teams players in the league. I think that's always going to come down and be a factor when we start looking at the roster. I think special teams will be a big factor in that for him."

Allen sees potential in this position switch.

While technical aspects are being learned each day, Jones has the quick reaction time required to be a quality defensive back. His acrobatic pass breakup is proof of that.

"Playing corner feels really natural," Jones said. "But there are things working through. I do have to work on using my leverage to my advantage and getting my eyes in the right places. I need to keep progressing, but I feel like I'm getting there."

## SILVER AND BLACK PRIDE

### Taiwan Jones proving cornerback was his natural position all along

By Levi Damien August 5, 2013

One of the more difficult things to do for any player is to make a position change at the NFL level; especially when switching sides of the ball. Most players are drafted at a particular position and sink or swim at that same position and that's it.

Taiwan Jones was drafted by the Raiders to play running back, was informed that his best chance of making this Raiders team would be with a switch to cornerback. And thus he has been given the rare chance to prove he can do what few others have done. He's not squandering the opportunity.

"I was just excited to still be on a roster," said Jones. "Whatever I can do to help the team. If I can help the team on defense then I'm willing to do it. I was kind of upset I couldn't show everybody what kind of running back I could be but I think it's a good thing as far as my career."

Jones has been written off by most people. His seemingly peculiar position change appears from the outside like writing on the wall for the end of his career with the Raiders. But this is no ordinary position change. This one could actually be a switch to a position Jones was meant to play in the first place.

"A lot of my college coaches, they thought once I made it to the NFL that I would be converted to a corner," said Jones. "So, that's kind of my mindset and what I thought also. So, when I got drafted as a running back, it came to me somewhat as a surprise."

The reason he and his college coaches saw him as a corner is because he played both corner and running back in high school. His speed (4.33 40-yard dash) and physique (6-0, 194 pounds) are also more in line with that of a cornerback as well.

Even so, the third year back is coming off taking a two-year detour as a running back and has had to re-learn and recall his cornerback skills which he hadn't put into full use for quite some time. That transition back from offense to defense at the highest level is a long and difficult one.

Watching Jones in OTA's and minicamp and even the first few days of training camp, he was an afterthought. He wasn't making plays and the only time you saw him is when his man was catching the ball. Then suddenly, in the past few days, he began showing up on the radar. As of Sunday, his penchant for finding the ball and tracking receivers is officially no longer unnoticed.

"On defense it's all about reacting and that's one thing I'm pretty good at," said Jones. "It's coming pretty easy. I still got a lot of work to do though. . . Every day I'm learning something new. Some

stuff I knew before and it's like 'Oh, ok now I get it, now I see what you're talking about'. Actually being out there getting the reps and being out there with the guys, I'm learning something every day."

For proof that Jones speaks the truth, you need only watch him in practice. Four days ago in practice, he had a terrible session in which he gave up three long passes including two in a row to Greg Jenkins for touchdowns.

The very next day he turned things around. He has had two interceptions in two days of practice working with the third team and today, with starters Tracy Porter and Mike Jenkins sitting out with injury, he was given an opportunity to work with the second team and impressed even still. He had a very nice pass defended in which he left his man on the outside to dive full extension in front of a Terrelle Pryor pass inside and knocked it down.

What it adds up to is some fresh competition at cornerback from an unlikely place. There is now some fierce competition for the final spot or two in the cornerback roster. Taiwan is earning the right to be viewed as a legitimate contender for that spot. And when you consider his dual threat as a special teams gunner, he might just be ahead of the pack for that spot. Didn't think you'd be hearing that at any point this camp, did ya?

After writing him off, you should probably go ahead and pencil him back in.

## **CHRIS KLUWE**

#### THEMONDAYMORNINGQUARTERBACK.COM

#### There can be only one

By Chris Kluwe August 9, 2013

NAPA, Calif. — In the NFL, we all begin as rookies. We come in to a team with no idea what to expect, no idea who anyone really is, blind and unsure. The pressure is immense. Ninety men are on that team, and ultimately there's only room for 53. You are fighting for your livelihood, daily, against as many as five other people, depending on position.

That doesn't mean you can't be a human being.

I entered the league in 2005, as an undrafted free agent for the Seattle Seahawks. In minicamps, I was one of three punters. One was the incumbent from 2004 who'd had a shaky year, Donnie Jones. One was a seasoned veteran looking to prolong his career, Leo Araguz. I was the unproven kid with a big leg. We had what I would call an uneasy truce. We didn't try to actively sabotage each other, but we didn't try to help each other out, either. Conversations were slightly stilted, focusing mainly on banal topics like the weather, or what college we had attended. Punt drills were silent affairs of intense effort, the focus solely on ourselves.

Two weeks into minicamp, Donnie was cut. He tweaked his knee golfing, the team decided to drop him then and there, and suddenly it was me and Leo.

The pressure became even more intense. Our special teams coach, Bob Casullo, was loud, brash—a yeller. Mis-hit a punt and you'd hear about it, generally at around 90 decibels. Each day I found myself focusing on the same litany. Don't mess up. Outkick the other guy. Don't mess up. Every time I didn't hit a punt perfectly, I wondered if it would be my last day in Seattle. Will they cut me like they did the incumbent? Am I good enough to play in this league? Will I even make it to preseason? It was a month of fighting down the doubts, convincing myself I belonged, each and every day.

I made it to training camp, and, impossibly, the pressure increased. When you put on full pads, when you do full team sessions, it hits you: This is for real. Every rep counts, and you'll never get as many as you want. Hit a bad ball, and there's no taking it back. You can't ask for one more to try and end on a good note; there's simply not enough time. What you do in that limited practice segment defines who you are, and some days that definition is hard to face.

Leo and I continued our consensual silence. He would punt with the first team, I'd punt with the second, and again it would be us alone with our thoughts. In the NFL there's only space for one punter on a roster. We both knew one of us wasn't making it to the regular season. That knowledge formed the very bedrock of our interactions. How do you get to know someone you're trying to replace? Is it even possible? Obviously you're not going to help each other, right?

I made it to the final day of cuts, 75 down to 53. My roommate, a fullback named Jesse Lumsden,

was cut a week earlier. Strained hip-flexor. He tried to play through it, to show the team he was tough. All it got him was no injury settlement. If you make it to the final cutdown, the day after the fourth preseason game is when they let you know your future. You're on the team, or you're looking for work. Veterans call the player personnel guy the Grim Reaper, and he carries a scythe labeled, "Coach wants to see you, and bring your playbook."

I got a call from the Grim Reaper around 10 a.m.

He told me I had punted well during the preseason, but that they were going with the veteran guy. They thought he would be more consistent. They wanted me to stick around, though. They wanted to put me on the eight-man practice squad, a place for young, raw players to develop and get used to the intensity of the NFL.

I was elated. I still had a chance to win the job. It might take a little longer, but at least I was still in the building. I had shown something that made them think I would be a useful addition to the team at some point. All the pressure of minicamps, OTAs, the preseason—all worth it.

Funny thing about the practice squad, though. They have to cut you first, before putting you on it. You spend 24 hours on the waiver wire, during which any other team can put in a request. The catch is that another team can't claim you to stash on their practice squad; you have to go on the 53-man active roster. As a punter, for all intents and purposes, if someone claims you off the waiver wire, you are their starting punter for that week.

An hour after being cut by Seattle, on my way to put a down payment on an apartment for my wife and me, life changed. I got a phone call informing me I was now the starting punter for the Minnesota Vikings.

I thought I knew what pressure was.

\*\*\*

Now it's eight years later. I'm in training camp with the Oakland Raiders, after the Vikings decided they wanted to go in a different direction last spring. The situation is eerily familiar to my first trial. Only for me it's ... the opposite.

There's a young punter in his second year, very strong leg, lots of potential, immensely talented, looking to earn a starting role for the first time in his career. There's an older veteran, going on his ninth year in the league, may not have quite the same booming leg strength he used to, but he can still kick. Still wants to prove he can play at an NFL level and prolong the dream a while longer.

This time, I'm Leo Araguz. Marquette King, a nice kid from Georgia, is Chris Kluwe.

When I first joined the Raiders, during minicamps and OTAs this year, I wasn't sure how I would handle it. In a lot of ways it's like being a rookie all over again, constantly trying to prove myself, ruing every wasted opportunity, every bad punt. I wasn't sure how I would interact with the young punter with the massive leg. After all, aren't we fighting for the same spot? There's room for one punter on the 53, after all.

The first couple days were awkward. Marquette and I said hello to each other in the locker room, talked about the weather, went outside and punted in silence. How could it not be awkward? We both knew the underlying foundation, the one unavoidable truth. It hung in the air like smog, an elephant staring at us from its perch in the corner. There can be only one.

After the third or fourth day, I did what might have been one of the hardest things I've ever done (outside of changing some particularly foul diapers). Marquette and I were out punting, and he was struggling with his drop. It kept falling to the inside, causing his leg to cross over and make his punts drag short and to the left. It's an easily correctable mistake, but a lot of the time you need someone else to point it out to you, especially if you're still refining your fundamentals. I could see him getting frustrated, hating the fact he was losing those oh-so-precious reps, squandering them on poor punts.

During a break between kicks, I walked over and told him what was happening, and how to fix it. He looked at me somewhat bemusedly, perhaps sensing some sort of mind game. I can't say that I blamed him. Why would a veteran, a guy fighting for the same spot, offer to make his competition better? Surely this had to be a trick, a ploy? (And don't call me Shirley.)

The next rep, he tried the change I had suggested—tuck his elbow in a little to keep the ball from falling inside—and he crushed the ball. And the next one. And the next one. Afterward he thanked me for the help, still not quite believing it. I was glad he trusted me enough to try the technique change, willing to listen to someone he knew might not have his best interests in mind.

Why did I help Marquette? Why did I knowingly lessen my own chances at winning the punting position for the Raiders? Why would I put his interests before my own?

Because I was Marquette, eight years ago, and no one helped me. No one offered to take a little of that pressure off my shoulders, encourage me that I had what it took to make it in the NFL, showed me the little tips and tricks that can be the difference between playing under the lights on Sunday and watching wistfully from home.

Am I upset at the uneasy truce I had with my veteran teammate when I was a rookie? No. I completely understand why things were the way they were. This is a business, after all, and an extremely competitive one. Offering help to a rookie might mean that the rookie takes your job. Far easier to simply take care of yourself, and let others sink or swim on their own. I made it on my own. Shouldn't Marquette do the same? When I see him punt well, it's easy to ask myself what in the hell I'm doing. He has a cannon for a leg, strength that I no longer have. We have evergreen trees here at our camp in Napa, and, depending where you stand on the field, you can see him punt the ball over the trees. When he hits a consistent set, I know I simply can't match him anymore in terms of raw distance or hang time. Time catches up with all of us, eventually.

Time also teaches us lessons.

I may not have the same ceiling as Marquette anymore, but I'm confident in my abilities. I know I can still punt in the NFL, still contribute to this team, and I refuse to watch someone struggle with a problem I know I can fix. Competing for a spot on an NFL roster doesn't have to be a zero-

sum game. You see, there are 31 other teams out there. You're not just competing against each other. You're competing against every other punter out there, and the best 32 will end up playing on Sunday. That's how the NFL works. I think I'm one of the best 32 punters out there, and I also think Marquette can be one of the best 32. Whichever one of us ends up getting cut, I want that player to have the best chance possible at making another team. I want someone to get claimed off waivers, just like I was as a rookie. I want us both to succeed.

That's the other part of the NFL I'm trying to pass along to Marquette. Those other 31 teams? They're always watching. Always. There's a reason I ended up in Minnesota despite not having taken a snap with the Vikings for the entire preseason.

What you do in preseason games, during warmups, during practice, it all plays a part in your chance for success. Coaches and scouts and agents and GMs talk to each other. They know each other. The league is a very small world, and if you can play, everyone will find out. There will be a spot for you somewhere. It may not be the spot you originally envisioned, but the opportunity will come.

So we help each other at practice, offer words of encouragement, try to pick each other up when we're having a bad day. We play Call of Duty, and make jokes about the kickers, and talk about things other than the weather. I try to give Marquette as much of my knowledge as I can, the countless things I've picked up over my eight years. What to focus on in windy days (hold on to the ball a little bit longer to minimize any variation in your drop, and drive it into the wind when you kick it), for instance. The difference between the home run swing and the 95% swing for consistency, and why it's important to know both. The home run swing is great for distance and hang time, but you can't really control where the ball is going to go, and when coaches want you to kick directionally, making sure the ball goes where you want it to is very important. The benefit of taking care of your body while you're still young, so you don't have to deal with so many aches and pains when you're older; now that's something I really wish someone had told me about—ice baths don't feel great, but they're vital for recovering your legs.

Most importantly, we talk about the mental aspect of the game. Punting, just like any other position, is defined not only by your physical attributes, but also by how you apply them. I've been in pressure situations before. Most, I've kicked well in. Some, I haven't.

I try to let Marquette know that you have to be able to bounce back from a bad kick, you have to be able to shake it from your mind and focus on the next one.

If you get a bad snap, whether in practice or a game, you can't let it affect you. Push it out of your memory.

If you get those pre-game jitters, that's natural. Tamp them down and focus on your fundamentals, on looking at the ball, on making sure your drop is consistent and that you're not rushing your kick.

If you hit a good kick, great. Now forget about it, and get ready for the next one. Act like you've been out there before. Excitement is good; you should be proud of doing your job well. But if you're focused on the past, you're not going to do well in the present. Above all, be confident in yourself, no matter what.

What do I get out of being Marquette's confidant? The satisfaction of passing on what I know to someone else who can use it, if he wants to. The satisfaction of hopefully helping someone make it to the very exclusive club of active NFL players. The focus that teaching requires, knowing the fundamentals so well you can explain them to someone else. The focus that naturally makes your own form better because you're forced to consider what you're doing rather than take it for granted.

Is it still awkward sometimes? Yes. Some days that elephant creeps back into the room, especially after a poor practice. The pressure clamps down once more, the doubts resurface. I wonder what he thinks sometimes.

Why does this guy keep talking to me? Just leave me alone!

What if I'm not good enough?

And sometimes I can't help but think: Why am I helping this kid out? I should just focus on me.

This weekend the preseason games start. That will bring a whole new set of challenges, a whole new set of pressures. What you do under the lights is ultimately the only thing that counts, and reps are extremely limited there. What will our game-day demeanor be? Will we still help each other? Or will we retreat back into silence, every man for himself?

I don't know. I don't know if we're friends, if we can ever be friends ... if that's even possible given the harsh realities of the NFL. I don't know which one of us will make the team, or if either of us will. Nothing is guaranteed in the NFL, and I'd be a liar if I said I didn't think about life after football, if I didn't wonder whether this could be my last time stepping onto the field on Sundays. If this is it for me, I'll have other pursuits. I can write, do speaking engagements, get a teaching credential. But those are the late-night thoughts, ones I drive from my mind, because to wallow in them is to accept defeat, and that's one of the most important lessons I want to pass on to Marquette. Never listen to those doubts, because they'll sap every chance you have to succeed.

What do I know? I know that I am ultimately responsible for my actions. I know the type of person I want to be. I know, were the situations reversed, how I would want to be treated, because I was on the other side of the equation. I was the young rookie, competing with everything I had for a place on the 53. I know that I want to win my spot now because I am the best, competing against the best competition I could possibly find, not because I let a guy struggle when I could have easily helped him out. I know that in a violent sport, filled with uncertainty, I will eventually fail, but it will be my choice, my failure, not because I let someone else fail in my place.

Yes, Marquette and I are fighting for a job. Yes, there will be only one of us when the regular season starts.

That doesn't mean we can't act like human beings.

# DARREN MCFADDEN

## **CSNBAYAREA.COM**

**McFadden: 'You haven't seen the best at all'** By Nate Stuhlbarg June 13, 2013

ALAMEDA -- When he's healthy, he's one of the best backs in the league. *When he's healthy.* 

Since Oakland made Darren McFadden the fourth overall pick in the 2008 draft, he has started more than 10 games in a season only twice, never starting more than 13 games. Still, in 57 career NFL games, he boasts a 4.3 yards-per-carry average.

Raider Nation wants to know what the two-time Doak Walker Award winner from Arkansas did this offseason to prepare himself for the gruel of another NFL season.

"I worked out hard to get in the best shape I've ever been in since I got into the league," McFadden said Thursday. "That's my main thing -- being in great health and great shape."

To the naked eye, McFadden looks a bit slighter than his listed weight of 218 pounds.

"I wouldn't say smaller, just more trimmed up," McFadden clarified. "We weighed in and did body fat percentage, and it feels good to get into shape real good.

"I'm looking a lot better this year."

His physical preparedness is one thing, and it will be truly revealed when players don the pads for training camp, but more is being asked of McFadden in his sixth NFL season with the Raiders.

"One thing we have addressed with him a little bit, and it's something we've talked about, is a leadership role on the team, helping that locker room and I've seen him do a nice job in that regard," head coach Dennis Allen said.

It might surprise you that McFadden has only one 1,000-yard rushing season in five attempts. It might also surprise you that McFadden is still just 25 years old.

The young veteran acknowledged that his propensity to make light of situations and smile with teammates could have impacted his effectiveness as a leader in the past, and he's looking to change that.

"I'm trying to be more of a vocal leader, instead of just going out there and leading by example," said McFadden. "Last year, guys would like to talk a lot. It might have been at the wrong time when I was cracking jokes. I'm just being more of a vocal leader and leading for the younger guys."

As a leader, the team will look for McFadden to set the tone and establish a winning feel in the locker room. He's starting early.

"Guys not going to expect us to do anything," said McFadden, who is entering the final season of his six-year contract with Oakland. "But I'm sure we're going to surprise a lot of people this year."

If the Raiders' workhorse can stay healthy, they just might.

"You've seen a lot of glimpses," the running back said, "but I can promise you that you haven't seen the best of Darren McFadden at all."

#### INSIDEBAYAREA.COM

**Oakland Raiders' McFadden happy to be running downhill again** By Jerry McDonald July 26, 2013

NAPA -- Darren McFadden took a handoff from Matt Flynn on Friday and with no hesitation hit a sliver of air between guard Lucas Nix and center Stefen Wisniewski at nearly full speed.

No defender laid a hand on McFadden until he was at least three yards downfield -- which is roughly what he averaged per carry in 2012 in a zone scheme ill-suited to his nature as a runner.

It was a simple running play in a non-padded practice on the first day of training camp, but illustrated nicely what McFadden does best. The zone scheme, which called on McFadden to move laterally before cutting back against the grain, helped drop his yards per carry to a career-low 3.3 yards.

"I love a downhill scheme, so I'm very confident about it," McFadden said. " I'll just be able to get out there and go downhill. That's one of my strong points.

For all the changes on the Oakland roster, the one constant was McFadden. Both coach Dennis Allen and general manager Reggie McKenzie went out of their way to talk him up in the offseason.

Allen's hiring of line coach Tony Sparano and offensive coordinator Greg Olson came in part because both had the right answer in terms of getting McFadden back to the form he displayed in 2010 and 2011 when Hue Jackson designed the offense and called the plays.

It was Jackson who put in McFadden's favorite gap and power runs at the expense of the zone scheme preferred by Tom Cable. McFadden averaged 5.2 and 5.4 yards per carry in 20 games over those two seasons with 11 rushing touchdowns.

Asked what it feels like to have coaches who will cater to his talents, McFadden said, "It feels great. I feel like I'm a downill runner and that's something the coaches see also. By getting us in a gap scheme offense, they feel that suits me a lot more."

Allen liked what he saw of the re-tooled running game on the first day of practice.

"We ran the football well, the offensive line did a nice job, the backs did an excellent job of being able to run the football," Allen said. "That's something we're going to have to be able to do. Darren's one of our most explosive players and we've got to put him in position so that he can have success."

# **REGGIE MCKENZIE**

## SFGATE.COM

**McKenzie has "no doubts" Raiders will be better this season** By Vic Tafur July 26, 2013

You can tell by the smile on Raiders general manager Reggie McKenzie's face that he's heard all the preseason predictions and power rankings.

He was asked his thoughts on his team being picked at, or near, the bottom of the NFL. "I like being an underdog," McKenzie said after the first training camp practice on Friday. "We have expectations here, and I know the thoughts outside of the Raiders wall. I am looking forward to September."

McKenzie won't make any predictions but "I do know we'll play better than last season. I know we'll be better. I have no doubts about that."

The Raiders were 4-12 last season in his and coach Dennis Allen's first year. What bar will McKenzie use to evaluate progress this year if not wins and losses?

"You know it when you see a good football team," McKenzie said.

How close is Oakland to that?

"We'll see," he said. "We're not too far."

McKenzie was asked if he was curious to see how the new talent he's put together — 57 of the 87 guys on the roster today weren't in camp last year — gels in camp and the preseason.

"I'm not curious, I am eager, very eager," McKenzie said. "I am excited to see how the new guys we added mesh and develop. And I want to see how the four new (assistant) coaches do. So far, it's been good. ... I'm excited."

McKenzie was happy to see first-round pick D.J. Hayden on the field Friday, after the cornerback missed the offseason workouts due to abdomen surgery.

"In the NFL, it's all about having guys available," McKenzie said. "You need your better players on the field to have a chance to win."

#### **CSNBAYAREA.COM**

#### Reggie McKenzie thinking about Raiders' future

By CSN.com April 8, 2013

2013 looks gloomy for the Oakland Raiders, but 2014 could be prosperous. They traded their starting quarterback, Carson Palmer. Their seven-time Pro Bowl punter, Shane Lechler, left town. Former first round picks Darrius Heyward-Bey (2009) and Rolando McClain (2010) are no longer with the team. And starters Philip Wheeler, Michael Huff and Desmond Bryant weren't brought back.

But it's all part of general manager Reggie McKenzie's plan, according to a story by Sports Illustrated.

By clearing all of those contracts, the Raiders are setting themselves up to have ample salary cap space next offseason. According to the report, the Raiders could have as much as \$50 million in cap room next year.

McKenzie was asked if all the offseason losses and potential down year in 2013 has him worried about his job.

"I don't think along those lines. I just think of doing what's needed to make this team the best it can be long-term," McKenzie told SI's Peter King. "Mark (Davis) knew the cap part of this was going to be a two-year deal. Mark is not his father. He is allowing me to do this, and we talk about the process all the time. He's allowing me to do the job that needs to be done."

McKenzie had a message for Raiders fans fearful of a dismal 2013 season.

"But as far as taking our bruises now, I do want you to know we're in this to win this year. We will compete. This is not a throw-in-the-towel deal," McKenzie said.

#### McKenzie: 'I like being the underdog'

By Scott Bair July 26, 2013

NAPA – Reggie McKenzie hears all.

The general manager knows his Raiders are ranked among the NFL's worst. He's heard grumblings about a lack of talent and that he's restructuring this franchise at a snail's pace. He's aware this season is supposed to go so poorly that McKenzie might have the first pick in next year's draft.

McKenzie knows what is being said, and respectfully disagrees with all of it.

His message during Friday's meeting with the media was a simple one: Go ahead. Count us down and out.

"I like being the underdog," McKenzie said. "We have our own expectations here, and I believe we'll reach them."

McKenzie didn't set a bar for wins or guaranteed success, yet he believes his Raiders are better in Phase Two of his master plan.

The first step was hiring a new coach in Dennis Allen last year. Since then he's tried to stock this roster with a hand tied behind his back, waiting for the team to escape salary-cap hell. In such a position, slow and steady is the only way to win a race.

McKenize overhauled the roster with low-profile acquisitions, especially on a defense that should have nine new starters, but believes this team is much better than last year's group.

"Without a doubt," McKenzie said. "That's what comes in time. When you get things going the way you want, good things happen. When you get your coach and you start adding the right players, things start to mesh together."

He believes this group will bond together during camp and emerge a more competitive team despite so many new faces.

"I'm not curious about this group, I'm eager," McKenzie said. "I'm eager and excited to see how they play during the regular season."

McKenzie thinks fans will see the improvement he sees, and believes his Raiders are on the verge of being a good football team.

"We'll see," he said. "It's not too far (away).

## **SIO MOORE**

## **Silver and Black Pride**

## Sio Moore fires out the games in Raiders debut

By Levi Damien August 9, 2013

The Raiders preseason opener was a surreal experience for rookie Sio Moore. The young linebacker is a seemingly endless font of energy that began before the first whistle and while most of the other starters had left the game, he was still out there through the entire first half.

The man who changed his Twitter account address the moment he was drafted to @MrOaktown55 has been living the dream since the day he got that phone call from the Raiders. That level of excitement already had Raiders fans feeling better about the number 55.

During training camp he told me he was destined to come to the Raiders. The realization of it all landed shortly before taking the field today.

"I was sitting there talking to Nick Roach before the game and I was like 'I never saw this coming' you know ever in my life and now that I have the opportunity to do it... God is good, man." Said Moore.

He came out before the game for warm-ups and was seen pumping up the crowd every chance he got. Then when the Raiders won the toss and opted to receive, he was on the field with the return team, still running hot, jumping up and down and pumping his arms to amp up the crowd.

"The first play, I was kind of in a surreal moment," said Moore. "After a while you have to play ball."

Once the Raiders got the ball, a lapse in pass coverage resulted in a sack fumble and gave the Cowboy the ball. It meant, Moore's day on defense would begin sooner than expected and he was ready. On the second play from scrimmage, Tony Romo couldn't find anyone open and Moore kept fighting to get the sack.

"Man, it just helped being able to play, to tell you the honest truth," said Moore. "Mike Jenkins came up to me and was like 'Alignment. Know your assignment and the rest will happen as it comes.' I was just excited to be out there with the guys."

Offering some pass rush is exactly what the Raiders want from Sio. Dennis Allen said after the game, he intends to use Moore the same way he utilized Von Miller in Denver. That will have him with his hand in the dirt as much as he is upright and in coverage.

The 245 pound linebacker has to do the job of players that are typically at least 20 pounds heavier and face offensive linemen who outweigh him by over 50 pounds.

"Just really fundamentals and technique, man," said Moore of how he deals with the weight mismatch. "I would say having good hands. Being able to play with strong hands, it really makes a difference. But that's something that a lot of older guys - Dre, Lamarr - a lot of the older guys they've been working on with me day in and day out being able to play with strong hands."

Getting a sack on his second play of his first game is a fitting beginning to Sio's career in Oakland. And if he wasn't already fired up, that sack had him spontaneously combust.

"I just think you gotta hit the game with that same pace and you really gotta keep yourself high. I play with a lot of emotion and I really try to lay it out there on the line when I go out there and play. That's the same thing you're gonna get out of me each play. That's how I play the game."

You can't ask for a better first day in an NFL uniform than Sio Moore had today. In front of the home crowd, getting a sack on the second play, and leaving healthy.

"I just, before I left out the stadium, I played my grandmother's favorite song and it just put me in a really good place and I was just happy to be blessed to be in this situation."

I would say he's gonna sleep well tonight, but he'll have to come down from this high first and I'm not sure he's capable of that.

#### Life lessons have only strengthened Sio Moore

By Marcus Allen Krause July 31, 2013

Sio Moore was given a second chance at life. Not everyone does, just look at yesterdays tragedy for an example of two athletes that weren't granted that luxery. Texas A&M redshirt freshman Polo Manukainiu and Utah incoming freshman recruit Gaius "Keio" Vaenuku lost their lives in a car crash yesterday. Sadly all we can do at moments like this is let them truly remind us of how lucky we are to be alive.

Sio doesn't need the reminder even if some of us do forget how lucky we are from time to time. No, Sio Moore already lives his life knowing how close it was to being taken away. He has used his near death experience as motivation, always remembering how just a shake of his head could have taken his life.

Moore's family is originally from Liberia, a country torn by a Civil War that got so bad that his parents migrated to the US in 1990. Ironically they took him from a true war zone in Liberia, to one that he put himself squarely in the middle of by associating with the wrong crowd.

Sio knows now that the people he was with were not who he belonged around. He was risking himself by being in the wrong places at the wrong times and it took a near death experience to awaken his inner warrior. He was just 14 and at a party that had just been shutdown. It was here where he had his moment of change. It came from a gunman firing at the back of his head as he fled for his life.

"I wasn't hanging around the right people," Moore told New Haven Register columnist Chip Malafronte "I was getting myself into situations I shouldn't have been in. It took a near-death event for me to realize the path I was going down was the wrong one."

"A bullet went right by my right ear and hit a car next to me," Moore said. "That haunted me for a good while. I kept thinking about it. What if I turned around at the wrong time? That bullet would have hit me in the head."

After that day Sio stopped hanging out with that crowd, he realized he must live better, and he uprooted himself on his own to make his desire for a better life a reality. He picked up the phone and he called his sister Tiplah Broadnax who is 19 years his senior and her husband Grady. He asked them if he could live with them, and then Sio promptly moved many miles away from where that speeding bullet almost took his life.

Our own Levi Damien recently interviewed Sio and he asked about that moment. Its easy to see what we all like so much about Moore when you read his response.

"Yeah, man. 100 percent. My life could have been changed multiple times. That was only once. I had Civil War broken out in 1990, I would have never came to the U.S. There are so many things that I'm thankful for, blessings and things around me."

Though the attempt at his life was plenty enough of a life changing event to change Sio deep within his soul, it would still not be all that he would face. Even after he made his way out of the life he was living and onto Connecticut University's fooball roster the fates would still test him more.

The new test would come at the expense of another young man who was cut down mercilessly and unjustly, though this was no accident like what took the lives of Polo and Keio. The test would come at the expense of a teammate, a leader of the Husky defense, and a friend who was succeeding at life in a way few are lucky enough to experience. The test would come at the expense of UConn DB Jasper Howard, who was stabbed to death in a senseless crime that happened on campus in 2009.

Now Sio Moore lives life to the absolute fullest. He carries a reminder of his friend Jasper with him everywhere, he has a tattoo in memory of him across his mid-section in the same area that Howard was stabbed in. Its another reminder of the pain he has gone through that has strengthened his resolve, the same as another tattoo that depicts his life without his father has.

Though those tattoos remind him of the pain he felt, there is also hope and love deeply involved in them. The hope in the tattoo of Jasper is the hope of honoring his lost friend, the hope of living his life in a way that would make Jasper proud. Its a reminder to never again take his life for granted, which is a hope that we could all use instilled in us.

The tattoo about his father has a man and a boy standing next to each other with a space between their reached out hands, which Sio says is to symbolize his non-relationship with his own dad. The hope is there though still because he plans on uniting the hands the day he has a child. The tattoo is there to remind himself to be a better father than the one he had, which is a hope that many people understand more than words can express.

Seeing the strength of Sio's commitment to life is what so many of us are drawn to. We don't know yet if he will be able to play in the NFL, but he gives every reason there is to believe he can. He is the change we need in this franchise and the hope we all have for the Raiders future. Its a lot of pressure but it feels right to put it on Moore's shoulders. After all, his life has shown that he is already a man that refuses to break.

## **GREG OLSON**

#### SILVER AND BLACK PRIDE

#### Raiders OC Greg Olson is a man of his word

Marcus Allen Krause August 10, 2013

The result of the game yesterday against the Dallas Cowboys does not matter, how the players played does. There were a lot of miscues of course since there always are at this time of year but the overall experience was a good one. The thing that was most enjoyable will differ from person to person, but its fair to say that the improved offensive play calling was among the top nominees.

The difference was amazing between new Offensive Coordinator Greg Olson's offense and last year's system under former OC Greg Knapp. There felt like so much more potential for a big play in Olson's offense, especially considering this was just the first preseason game. The first game is always "vanilla" in the play calling and is focused more about the basic parts of the available playbook. It will only get more exciting as we progress to the regular season.

What was really exciting to see was how different the offenses built for QB's Matt Flynn and Terrelle Pryor were from each other. It verifies two things for us: One is that even if Flynn is the starter there will be plays for Pryor, and two is that Olson really does plan his offense around his players.

It proves that Olson really plans around his players because he was willing to make two different playbooks based off Flynn or Pryor playing. Most coaches would've had a fair amount of plays integrated into the playbook for each quarterback but this was beyond that. The offense was completely different when Pryor came in and was absolutely made for him. The bunched WR sets that Matt was using were gone and the Pistol offense was in with exciting results.

Going that drastic with his changes in play calling for Pryor also is what confirms that Terrelle will definitely see the field in 2013 even if its not as the starter or an injury replacement. Greg Olson would not have been willing to spend so much time with such a large amount of plays if he didn't plan on using them for sure this season. He built that offense to utilize his weapons so expect to see Pryor in the regular season without a doubt.

The drastic difference between the first quarter and the 2nd quarter offenses falls directly in line with what Greg Olson told us back in February.

"Those days (holding onto the same players for long periods of time) are somewhat over. So you've got to be able to be flexible and be able to adapt your system to the personnel that you have on that team on any given year. So, our job as a coaching staff will be to identify the skill set of the players, who are our best players, what do they do best, and how can we put them in position to be successful and do the things that they do best."

He said he plans around his players abilities and he backed those words up last night. It was a

night and day difference between the plays for Flynn and Pryor but both were effective. The skillset of players like Marcel Reece, Darren McFadden, and Pryor were ignored last year but they won't be this year. That can only help this team get better.

Olson also said earlier this year that he planned on having plays this preseason specifically for Terrelle and he did. He is backing up his words here too with his actions which is a pleasant surprise to what was the recent norm in Oakland.

"We don't really quite yet know what Terrelle Pryor can do at this level but we have a pretty good feeling for what he is athletically, so there will be packages for both of them (speaking of Carson Palmer at the time) and we'll allow them to compete and we'll just be ready in either direction..."

Yep, he definitely backed that quote up too. We have all heard enough talk and now want to see the actions instead. Olson's grand opening was action packed, hopefully we will be able to say that about his tenure in Oakland in general.

# **Terrelle Pryor**

## LATIMES.COM

## Raiders' Terrelle Pryor rebuilds his image as a quarterback

*Sam Farmer* August 11, 2013

NAPA, Calif. — Terrelle Pryor, the last draft pick made by Oakland Raiders owner Al Davis, can now make a remarkable admission for an NFL quarterback.

Until this year, he didn't really know how to throw a football.

That may be a little extreme. He thought he knew how to throw, and he could pick up a ball and wing it. But his body mechanics were so inefficient and his tosses were so scattershot, he said, he had no future in the pros.

"I look back on last year, and I just knew I wasn't ready," said Pryor, 23, entering his third NFL season and now an intriguing figure in the Raiders' quarterback mix, probably as a change-of-speed option to presumed starter Matt Flynn.

Determined to rebuild his motion, Pryor worked extensively with throwing specialist Tom House at USC this off-season, developing new timing and "unlocking" his upper body to improve his accuracy. House works with an array of NFL players — along with college and Major League Baseball players — among them quarterbacks Tom Brady and Drew Brees.

"I truly believe that after spending a month and a half with Tom, I can now sit back in the pocket and throw the ball," he said.

Pryor played well Friday in a 19-17 exhibition victory against Dallas, completing six of 10 passes for 88 yards, and running three times for 31 yards.

The pass that got away was a cross-body fling into the end zone six yards away that was picked off by Dallas' J.J. Wilcox. There appeared to be room for Pryor to score with his feet, but instead he tried to force a pass.

"I looked at the pictures and I could have easily ran it in, but I got greedy," Pryor said.

He disagreed with the notion that he wanted to throw for the score rather than run for it because he's determined to prove he can win with his arm, that he's not simply a one-dimensional readoption threat.

But Raiders Coach Dennis Allen said the next step in Pryor's maturation process is learning that sometimes he needs to listen to his instincts and make the play that unfolds before him, rather than reaching for that higher degree of difficulty.

"That's been one thing we've consistently talked to Terrelle about is in those situations, don't be afraid to use your legs," Allen said. "Don't be afraid to use your skill set. ... Not every play has to be a great play, not every play has to be a spectacular play."

That Pryor is even a consideration now is a significant achievement for him and means he has made big strides. He was very raw coming out of Ohio State, and many people expected him to switch positions in the NFL, becoming a receiver or tight end.

Pryor was selected by the Raiders in the third round of the 2011 supplemental draft. He chose to skip his senior season at Ohio State in the aftermath of a tattoo-for-memorabilia scandal that cost coach Jim Tressel his job.

Pryor's NFL career began under a dark cloud, with the league taking the unusual step of carrying over the NCAA's penalty and imposing a corresponding five-game suspension of its own. He ran a 40 in under 4.4 seconds for scouts, freakish for a player who stands 6 feet 4 and weighs 233 pounds.

He made his starting debut at the end of last season, taking over for the injured Carson Palmer in a finale against San Diego. Pryor showed flashes of promise in that game, throwing two touchdown passes despite completing only 46% of his passes — 13 of 28 — and running for another score. He proved he could get in and out of the huddle quickly, often a problem for young quarterbacks, and showed elements of leadership, at one point breaking up a fight on the field.

But it was the work he did this off-season, he believes, that will make him a more accurate, more dangerous player this season.

"We're going to continue to give him opportunities to showcase his skills," Allen said. "But right now, he's not there yet."

Pryor, for one, is confident he will be.

"I'm very honest with myself," he said. "Last year, I look back and I just know I wasn't ready. I didn't have the mind-set. I knew I wasn't ready in terms of mechanics. I was so far off.

"This year, I'm very confident. I'm confident in the huddle, getting the calls to the guys, saying the protections. And I truly believe that any time a route or concept is called, I can put the ball where I want."

# **CHARLES WOODSON**

## **INSIDEBAYAREA.COM**

## Oakland Raiders' Charles Woodson likes what he sees

By Jerry McDonald July 26, 2013

NAPA -- Charles Woodson knows a thing or two about defensive football, having played for some extremely poor defenses in his first go-round in Oakland as well as a championship level unit in Green Bay.

After the Raiders first training camp practice Friday, Woodson said he likes what he sees and wonders if all the dire predictions for a poor Raiders season might be off base.

"When I look at the way we move around, I think we're going to be a fast-flowing defense," Woodson said. "I think that if you can have that on any team -- a team that's willing to sell out every play and get to the ball -- you're going to be in ballgames.

"Offensively, that will take care of itself. On our side of the ball I'm anxious for the season to start and get out there and show what we are. I feel really good about that."

After seven years in Green Bay, Woodson said it felt good to be back in Napa.

"It was a familiar feeling having been here a long time the first time around," Woodson said. "I was just anxious to get out and run around on the field here and have a little fun out there on the first day."

Woodson, 36, has no plans to use his veteran's status for days camp days off. To the contrary, he expects it will be the other way around.

"My age is not going to dictate whether I practice," Woodson said. "I'm going to take as many reps as I can . . . to stand on the sideline, that's not what I enjoy. I like being on the field. They're going to have to pull me off the field at times because I love being out there.

"This is a new defensive for me, new calls. I want to be out there getting the calls and the communication down."

Regarding Woodson's amount of practice reps, coach Dennis Allen said, "You've got to take each individual on a case-by-case basis, and Charles has played a lot of football at a really high level. I'm not worried about Charles Woodson. When it comes time to tee it up and play football, he's going to be ready to go."

Woodson, whose fans showed up en masse at the facility when he signed with the Raiders, was pleased to be back in his familiar No. 24.

"I got the jersey back in large part because of the fans," Woodson said. "A big thank you to the fans for that."

Tracy Porter, who wore No. 24 in the offseason while Woodson wore his college No. 2, expressed disappointment on his Twitter account Wednesday regarding having his number changed to No. 31. Porter was unavailable for comment Friday.

"Tracy and I have talked about it," Allen said. "At the end of the day, we're ready to move on and play football. That's the last of our challenges right now."

#### ESPN.COM

**Woodson setting example in Oakland** By Bill Williamson July 30, 2013

NAPA, Calif. -- Charles Woodson is serving multiple roles in his second tenure with the Oakland Raiders.

Woodson, who played in Oakland from 1998-2005, will start at safety and will probably play more with the Raiders than any other team that was interested in him. Some contenders (including Denver) looked at Woodson, who was cut by Green Bay earlier this offseason, as a role player.

Woodson, 36, ultimately chose to return to Oakland. The Raiders were offering more money than the other teams. Less than week into training camp, Oakland coach Dennis Allen is thrilled the Raiders secured Woodson.

'He's what we expected him to be," Allen said. "He's filling a lot of roles. He's a special player and those types of guys bring a swagger to the field. We need that. He still runs around like he's 30."

Allen said he has been fortunate to work with superstar defensive backs in the past few years. He had Darren Sharper in New Orleans as the secondary coach. In 2011, he had Champ Bailey in Denver as the Broncos' defensive coordinator. Now, he has Woodson.

"It's fun to coach those special, type of guys," Allen said.

Allen said Woodson is a living example to the young players in Oakland's secondary.

"One of the reasons why Charles is here is to show the others guys how to work and what it takes," Allen said. "That is one of his most important roles here."

## **CBS SPORTS**

## Raiders Observations: Woodson plans to be factor, not just mentor

*By Clark Judge* July 31, 2013

NAPA, Calif. -- In his 16th NFL season, Raiders defensive back Charles Woodson should have nothing to prove. He's won a Super Bowl. He was the league's Defensive Player of the Year. He's a seven-time All-Pro and an eight-time Pro Bowler.

In short, the guy's circled the bases.

Nevertheless, Woodson is on a mission this season, and that mission is to demonstrate he's something more than a mentor to young players and locker-room leader helping to build a foundation for a struggling team. Basically, it's to demonstrate he can and will be an impact player.

"So, odd as it is to say, you might have something to prove, right?" I asked him.

"I guess a little bit," he said. "But what people have said about me I don't believe. If I felt there was any truth to it I might feel I had to prove it.

"At the heart of me, I'm a football player. If I can't do anything else in life I can play football. Whether it's proving somebody wrong or whatever, I plan on coming out here and being a 'dog' on that football field."

Hiring Woodson was a smart move for a Raiders team in search of an identity. A check of this week's training camp roster revealed nearly 50 players in their first seasons with the club and close to 70 with no more than two years' time with Oakland. Inexperienced teams need veteran leadership, and Woodson is an ideal choice.

Except, he insisted, he's more than that.

"I believe what I'm going to give to the team will be more on the field," he said. "What people are saying that I lack as a player is just not the truth. I'm a heck of a football player, and I have a lot left to give ... and I plan on giving it all on the field."

The opportunity is there. The Raiders' secondary was a mess last season, with injured cornerbacks and safety Michael Huff having to switch positions. But there's a raft of new faces, including rookie D.J. Hayden, veterans Mike Jenkins and Tracy Porter and Woodson.

For that reason, Woodson believes the Raiders can be better -- far better -- than preseason projections that have them ranked at or near the bottom of the NFL.

"I read everything," he said. "So I read what people are saying. I think the important thing coach [Dennis] Allen said the other day is that we have enough on this team to do what we want to do, and I believe that.

"Some of the guys we have you really haven't heard or know about, but we've got some players. A good team can start with the defense, and, defensively I think we're going to be really strong. I believe we'll win games defensively, and that will carry us through the season."

He also believes he's not close to the end of his career. Yes, he missed nine games last season because of injury. Yes, he turns 37 in October. Yes, he went unwanted for months before the Raiders signed him in late May. But, no, retirement is nothing he thinks about.

"How long do you plan on playing?" I asked.

"As long as somebody lets me," he said. "I love it. I told the defense the other night that after 16 years I still love it -- just like the day I came in. My hope is that they love the game as much as I do."

## CSNBAYAREA.COM

## Woodson likes changes in return to Oakland

By Paul Gutierrez May 22, 2013

Charles Woodson caught wind of Raiders fans mobilizing via social media to greet him at the team's compound for his free-agent visit on Tuesday.

No doubt the turnout of about 200 helped sway his decision.

"I tell you, man, it was overwhelming," Woodson said on a conference call with Bay Area reporters Wednesday afternoon. "I think that if at any time I had ever forgotten what the love was like in Oakland, I was definitely reminded yesterday.

"I think it played a big part (in signing). I was actually scared of leaving the facility and not having a deal done," he added with a laugh. "I don't know if I would have made it out of there. But that was a big deal and seeing that kind of welcome, it definitely put me in the mindset it would be a good decision to make it happen."

Woodson, who turns 37 on Oct. 7, was the No. 4 overall draft pick of the Raiders in 1998 as the reigning Heisman Trophy winner. He spent his first eight years in the NFL playing cornerback for Oakland before leaving as a free agent in 2006 for Green Bay and winning a Super Bowl two years ago.

After the Packers released him in a cost-cutting move this offseason, he initially said he wanted to play for a contender, but instead came to choose the rebuilding Raiders over the likes of Denver, which offered him a contract. He also visited the 49ers.

Per reports, Woodson's deal with the Raiders is for one year with a max amount of \$4.3 million and a base salary of \$1.8 million.

"As the process rolled on, I knew I wanted to play football," he said. "If it was a team that wasn't quite there but still is a team that is looking on the up, then I was going to do it. And I feel like the Raiders are a team that's looking on the up."

Woodson said his familiarity with Raiders second-year general manager Reggie McKenzie from their time together in Green Bay and McKenzie's vision for Oakland sold him on the direction the team was heading.

Plus, the last time Woodson was in the Raiders' building, in 2005, was a lifetime ago in terms of regime change. The change in vibe, he said, was palpable.

"Having Reggie in there and having somebody that's really in that decision-making role other than Mr. Al Davis is definitely a different vibe," Woodson said. "It seems like there's more of a control, as far as what they're able to do and what they want to implement, as far as their team is concerned.

"I think it's a good vibe in there."

So what does Woodson, at 36-going-on-37 with a Hall of Fame resume that includes eight Pro Bowl selections, three first-team All Pro nods, an NFL defensive rookie of the year award as well as an NFL defensive player of the year honor bring to the Raiders' table?

"I'm a football player, man, so I'm just going to bring a lot of intensity," he said. "Somebody that's passionate about the game, and a guy that knows how to make plays. That's what I'm going to bring. I mean, I think when guys watch me play...that raises the level of other guys, because of the way I play the game.

"I'm going to bring that mindset, that mentality of the game...and have fun doing it."

Woodson figures to make the move to free safety full-time now, to "roam around and make plays," he said, and if that sounds familiar to Raiders fans, it should. It's what Rod Woodson did when he came to Oakland in 2002 and solidified a secondary that helped the Raiders reach the Super Bowl. It was also the last time the Raiders experienced a winning season.

The elder Woodson had already made the switch from corner to free safety before getting to Oakland but it was in that 2002 season when Rod Woodson had a career-high eight interceptions and returned two for touchdowns, including the memorable 98-yarder to swing the season at Denver on Monday Night Football.

Does C-Wood anticipate having similar success?

"I plan on having it," he said. "I wouldn't be out there trying to continue to play if I didn't think it was going to happen. I would have just retired if I thought I couldn't go out there and be the best player on the field."

Woodson, though, has broken his collarbone twice in the past three years. He said it's healed now, though, after missing nine games last year, saying it's "great."

That could also potentially describe the booty cornerback Tracy Porter stands to collect as he currently owns No. 24, the digits work by Woodson in his halcyon Raiders days. It's a jersey that is still among the most popular rocked by fans on gamedays at the Coliseum.

"We definitely have to have that conversation, though," Woodson said of Porter. "We haven't had it yet. Raider Nation has me back, but I don't know if they'll have me (fully) back without the '24' on my back."

Perhaps some cash and some wine (Woodson is the proprietor of a wine made in Napa) could convince Porter to make the switch? But the proximity to his off-the-field business had little to do with his decision to return to Oakland.

"Zero," Woodson said. "This was all about football. This was all about continuing my football career, and having an opportunity to go out there and help a team win. That was bottom line for me."

And keep in mind, Woodson was not signed to simply retire a Raider or to mentor the younger guys. Though he believes that is part of his role. Owner Mark Davis reiterated as much to CSNCalifornia.com earlier in the day.

"I try not to step on any coaches' toes," he said. "Whatever input I can give those guys, that's definitely what I'm going to do. And if I can be a help to them, and it's going to help us win, ultimately, then I have to do it."

Beyond being greeted by the adoring mass of fans, Woodson saw familiar faces on his tour of his first NFL home. Even if kicker Sebastian Janikowski is the only player remaining from Woodson's first tour with the Raiders. There were also equipment and film staff and who many think is the greatest cornerback in franchise history.

"It had been a while since I had seen Willie Brown and he's one of my favorite people, man, ever," Woodson said. "We always joke about who the real '24' is. So it was good to have that back-and-forth with him and get the deal done and then call him and say, 'Willie Brown, I'm coming back. The real 2-4 is coming back.'

"It felt good to be in that building. It felt good."