

WEEKLY RELEASE

RAIDERS VS SEAHAWKS

SEPTEMBER 1, 2016
7:00 P.M. PT | OAKLAND ALAMEDA COUNTY COLISEUM



OAKLAND RAIDERS

WEEKLY RELEASE

1220 HARBOR BAY PARKWAY | ALAMEDA, CA 94502 | RAIDERS COI

PRESEASON WEEK 4 | SEPTEMBER 1, 2016 | 7:00 P.M. PT | OAKLAND ALAMEDA COUNTY COLISEUM



RAIDERS

1-2

SEAHAWKS

2-1



GAME PREVIEW

The Oakland Raiders will close out their preseason schedule this week as they face the Seattle Seahawks at Oakland Alameda County Coliseum on Thursday, Sept. 1, 2016 at 7:00 p.m. PT. The game will mark the 11th straight season that the Raiders have finished up their preseason schedule against the Seahawks, with three of those 11 games coming in Oakland. Seattle marks the third NFC opponent that Oakland has faced this preseason.

The Raiders played their first home game of the year last week against the Tennessee Titans, a nationally-televised contest on CBS, falling 14-27. **QB Derek Carr** led the offense to two first-half touchdown drives of 58 and 75 yards, culminating in touchdown passes to **RB DeAndré Washington** (6 yards) and **WR Amari Cooper** (29 yards). Carr finished the game with 169 passing yards on 12-of-18 attempts, two touchdowns and a 133.8 quarterback rating. **WR Michael Crabtree** started the game off with a 41-yard reception in the first quarter, leading to the team's first touchdown. Washington added 55 rushing yards on eight carries to pace the rushing attack. **LB Malcolm Smith** led the team with seven tackles on defense.

After Thursday's contest, the Raiders will need to make their final roster reductions to the NFL-mandated 53-man active roster on Sept. 3. The Silver and Black will then turn their focus to their Week 1 opponent, the New Orleans Saints, with the regular season getting underway at 10:00 a.m. PT on Sept. 11.

2016 SCHEDULE

PRESEASON	(1-2)		
Fri., Aug. 12	at Arizona Cardinals	W, 31-10	
Thu., Aug. 18	at Green Bay Packers	L, 12-20	
Sat., Aug. 27	TENNESSEE TITANS	L, 14-27	
Thu., Sept. 1	SEATTLE SEAHAWKS	7:00 p.m. KT\	/U
		-	
REGULAR SEA	SON		
Sun., Sept. 11	at New Orleans Saints	10:00 a.m.	FOX
Sun., Sept. 18	ATLANTA FALCONS	1:25 p.m.	CBS
Sun., Sept. 25	at Tennessee Titans	10:00 a.m.	CBS
Sun., Oct. 2	at Baltimore Ravens	10:00 a.m.	CBS
Sun., Oct. 9	SAN DIEGO CHARGER	RS 1:25 p.m.	CBS
Sun., Oct. 16	KANSAS CITY CHIEFS	1:05 p.m.	CBS
Sun., Oct. 23	at Jacksonville Jaguars	10:00 a.m.	CBS
Sun., Oct. 30	at Tampa Bay Buccaneer	s 10:00 a.m.	CBS
Sun., Nov. 6	DENVER BRONCOS	5:30 p.m.	NBC
	BYE WEEK		
Mon., Nov. 21	HOUSTON TEXANS#	5:30 p.m.	ESPN
Sun., Nov. 27	CAROLINA PANTHERS		CBS
Sun., Dec. 4	BUFFALO BILLS	1:05 p.m.	CBS
Thu., Dec. 8	at Kansas City Chiefs	5:25 p.m.	NBC
Sun., Dec. 18	at San Diego Chargers	1:25 p.m.	CBS
Sat., Dec. 24	INDIANAPOLIS COLTS	5 1:05 p.m.	CBS
Sun., Jan. 1	at Denver Broncos	1:25 p.m.	CBS
# - in Mexico City			

THE SETTING

Date: Thursday, September 1, 2016

Kickoff: 7:00 p.m. PT

Site: Oakland Alameda County Coliseum (1966) Capacity/Surface: 56,055/Overseeded Bermuda

Preseason: Seahawks lead, 10-4 Regular Season: Raiders lead, 28-24 Postseason: Series tied, 1-1



RAIDERS/SEAHAWKS

This week, the Raiders will conclude their preseason slate at home against the Seahawks. The game will mark the 11th straight season that the Raiders have finished up their preseason schedule against the Seahawks, with three of those 11 games coming in Oakland. The last time the Raiders hosted the Seahawks in Oakland in the preseason, rookie **QB Derek Carr** threw for 143 yards on 11-of-13 passing and three first-half touchdowns to lead the Silver and Black to a 41-31 victory in 2014.

BROADCAST INFORMATION

TELEVISION KTVU/KTVU Plus

Play-by-play: Beth Mowins Color Analyst: Matt Millen Sideline: Nicole Zaloumis,

John Tournour "JT The Brick"

Executive Producers: Vittorio DeBartolo,

Brad Phinney
Producer: Mark Shah
Director: Paul Davis

RADIC

Raiders Radio Network (33 stations)

Flagship: 95.7 The GAME Play-by-play: Greg Papa Color Analyst: Tom Flores Sideline: Lincoln Kennedy





NOTABLE CONNECTIONS

Pro Connections

- Raiders defensive coordinator Ken Norton, Jr. coached linebackers with the Seahawks from 2010-14.
- Raiders offensive line coach Mike Tice played 10 seasons as a tight end with the Seahawks from 1981-88 and 1990-91.
- Raiders defensive backs coach Marcus Robertson finished his playing career with Seattle from 2001-02.
- Raiders assistant special teams coach Tracy Smith served as a coaching assistant with Seattle in 2011. He is also the son of Seahawks quarterbacks coach Carl Smith.
- Raiders LB Malcolm Smith was a seventh-round pick of the Seahawks in 2011 and played for the team until 2014, playing in 57 games and earning the Super Bowl XLVIII MVP award in the Seahawks' win.
- Raiders LB Bruce Irvin was the Seahawks first-round pick (15th overall) of the 2012 NFL Draft and spent four seasons with the team, helping Seattle to two NFC Championships and a victory in Super Bowl
- Raiders LB John Lotulelei originally signed with Seattle as an undrafted free agent in 2013 and played in two games with the team.
- Seahawks assistant head coach/offensive line coach Tom Cable served as the Raiders' offensive line coach from 2007-08 and as head coach from 2008-10.
- Seahawks assistant defensive line coach Dwaine Board coached the Raiders' defensive line in 2009.
- Seahawks special teams coordinator Brian Schneider coached special teams for the Raiders from 2007-08. In both seasons, Shane Lechler led the league in punting and was named to the Pro Bowl.
- Raiders General Manager Reggie McKenzie and Seahawks Executive VP/General Manager John Schneider worked together in the Green Bay Packers' front office from 2002-09. Schneider served as a personnel analyst to the general manager and McKenzie was director of pro personnel from 2002-07, until both men were named Director Football Operations in 2008.

College Connections

- Raiders WR Marvin Hall (2012-15), WR Jaydon Mickens (2012-15) and FB Marcel Reece (2006-07) all played at the University of Washing-
- Seahawks' seventh-round pick of the 2016 NFL Draft WR Kenny Lawler was selected out of Cal where he recorded 1,706 yards on 143 catches for 27 touchdowns, finishing his collegiate career tied for second on Cal's all-time list for touchdown receptions.

Hometown Connections

- Seahawks Executive VP of Football Operations/Head Coach Pete Carroll was born in San Francisco, Calif., and played free safety at the University of the Pacific, being inducted into the Pacific Athletic hall of Fame in 1995. His eldest son, Seahawks assistant offensive line coach Brennan Carroll, attended Saratoga (Calif.) High School.
- Seahawks assistant defensive line coach Dwaine Board was an assistant coach at St. Francis High School in Mountain View, Calif. from 2013-14.
- Seahawks tight ends coach Pat McPherson is a native of San Jose, Calif. where he played and later coached linebackers and running backs (1994-97) at Bellarmine College Prep.
- Seahawks TE Cooper Helfet is a native of Kentfield, Calif. and attended Redwood High School.

USC Connections

Between the Raiders and Seahawks, 21 coaches and players have connections with USC. Below is a look at the teams' connections to USC:

---- SEAHAWKS ----

Executive VP of Football Operations/Head Coach Pete Carroll

Head Coach, 2001-09

Defensive coordinator Kris Richard

Defensive back, 1998-2001

Graduate assistant/defensive backs, 2008-09

Wide receivers coach Dave Canales

Offensive administrative assistant, 2009

Head Strength and Conditioning Coach Chris Carlisle

Head strength and conditioning coach, 2001-09

Assistant offensive line coach Brennan Carroll

Offensive assistant, 2002-03

Tight ends, 2004-06

Tight ends/recruiting coordinator, 2007-10

Assistant offensive line coach Pat Ruel

Offensive line, 2005-09

Assistant running backs/assistant special teams coach Chad Morton

Running back, 1996-99

Assistant head coach/defense Rocky Seto

Linebacker, 1997-98

Administrative assistant, 1999-2000

Grad Assistant, 2001-02

Safeties, 2003

Linebackers, 2004-05

Secondary, 2006-08

Defensive coordinator/secondary, 2009

Assistant linebackers coach Lofa Tatupu

Linebacker, 2003-04

Quarterbacks coach Carl Smith

Quarterbacks coach, 2004

Assistant strength and conditioning coach Jamie Yanchar

Assistant strength and conditioning, 1991-2004

Head assistant, strength and conditioning, 2005-09

Special teams coordinator Brian Schneider

Special teams coordinator, 2009

CB George Farmer

Wide receiver, 2011-14

LB Mike Morgan

Linebacker, 2006-09

RB Tre Madden

Linebacker, 2011

Running back, 2012-2015

---- RAIDERS ----

Head Coach Jack Del Rio

Linebacker, 1981-84

Defensive assistant Sam Anno

Tight end, 1984-87

Defensive and special teams graduate assistant, 2005-06

Football systems analyst, 2007

Defensive line coach Jethro Franklin

Defensive line, 2005-06, 2008-10

Defensive coordinator Ken Norton, Jr.

Defensive assistant/linebackers, 2004

Linebackers, 2005-08

Assistant head coach - defense, linebackers, 2009

LB Malcolm Smith

Linebacker, 2007-10

DE Greg Townsend Jr.

Defensive End, 2012-2015



Turnover Ratio

Penalty Yards

Penalties

RAIDERS VS. SEAHAWKS

2015 TEAM RANKINGS

	0	FFENSE				
	SEAH	AWKS				
Category	Stats	Rank	Stats	Rank		
Total Offense	333.5	24	378.6	4		
Rush Offense	91.1	28	141.8	3		
Pass Offense	242.4	16	236.9	20		
Points Per Game	22.4	17	26.4	4t		
Third-Down Off. %	39.1	16	46.5	4		
Fourth-Down Off. %	38.5	27	88.9	1		
Red Zone Off. (TD%) 61.0	9	55.1	16		
	D	EFENSE				
	_		CEALL	A\A/I/C		
Catanami		DERS		AWKS		
Category Total Defense	Stats 363.6	<u>Rank</u> 22	Stats 291.8	Rank 2		
Rush Defense	104.9	13	271.6 81.5			
Pass Defense	258.8	26	210.3	2		
Points Per Game	24.9	22	17.3	1 2 1		
Third-Down Def. %		11	34.4			
Fourth-Down Def. %		19	14.3	1		
Red Zone Def. (TD%		9	42.1	4 1 3		
Red Zone Dei. (1D/	,, 51.7	,	42.1	3		
	TEAM					
RAIDERS			SEAH	AWKS		
Category	<u>Stats</u>	Rank	<u>Stats</u>	Rank		
T D. # .		47	. 7			

WEEKLY SCHEDULE

17

30

28

+7

117

1,007

5t

23t

23t

+1

139

1,102

WEEKLY S	CHEDULE
3:45 p.m. (approx.)	Videography/photography limited Head Coach Jack Del Rio and QB Derek Carr available
Tuesday, Aug. 30 11:05 - 11:35 a.m. (approx.)	Videography/photography limited Head Coach Jack Del Rio available
Wednesday, Aug. 31	No availability
Thursday, Sept. 1 7:00 p.m	Raiders vs. Seattle Seahawks
Friday, Sept. 2	No availability
All times are Pacific and subject to	change.

INDIVIDUAL LEADERS

INDIVIDUAL	LEADERS
RAIDERS	SEAHAWKS
Passing \ Derek Carr3,987	Russell Wilson4,024
•	
Completion Percentage Derek Carr61.1	(Min. 100 Attempts) Russell Wilson 68.1
2 5. 5.1. 5.1.	
Passing Touc Derek Carr32	chdowns Russell Wilson34
Derek Carr52	Russell Wilsoll
Carrie	
Latavius Murray266 Derek Carr33	Thomas Rawls 147 Marshawn Lynch 111
	,
Rushing \Latavius Murray 1,066	Yards Thomas Rawls830
Derek Carr138	Russell Wilson 553
Positive Terr	-L.J
Rushing Touc Latavius Murray6	Thomas Rawls4
Jamize Olawale1	Marshawn Lynch3
Recepti	ons
Michael Crabtree85	Doug Baldwin78
Amari Cooper72	Tyler Lockett51
Latavius Murray41 Two tied32	Jermaine Kearse49 Jimmy Graham48
	•
Receiving Amari Cooper 1,070	Doug Baldwin 1,069
Michael Crabtree922	Jermaine Kearse 685
Seth Roberts480 Clive Walford329	Tyler Lockett 664 Jimmy Graham 605
Clive Walloru329	Jillilly Granalli 603
Receiving Tou	
Michael Crabtree9 Amari Cooper6	Doug Baldwin14 Tyler Lockett6
Seth Roberts5	Jermaine Kearse 5
Andre Holmes4	Two tied2
Sack	S
Khalil Mack15.0	Michael Bennett 10.0
Malcolm Smith 4.0 Aldon Smith 3.5	Cliff Avril9.0 Bruce Irvin5.5
Denico Autry3.0	Frank Clark3.0
Intercept	tions
Charles Woodson5	Earl Thomas5
David Amerson4	Jeremy Lane2 Richard Sherman2
Five tied1	richard Sherman2

2015 AFC WEST STANDINGS

Team						Con. PF			
Denver	<u>12</u>	4	6-2	6-2	4-2	8-4 355	296	W2	3-2
Kansas City	/11	5	6-2	5-3	5-1	10-240	5 287	W10	5-0
Oakland	7	9	3-5	4-4	3-3	7-5 359	399	L1	2-3
San Diego	4	12	3-5	1-7	0-6	3-9 320	398	L2	1-4

2015 NFC WEST STANDINGS

Team	W	L	Home	Road	Div.	Con. PF	PA	Streak	Last 5
Arizona	13	3	6-2	7-1	4-2	10-2489	313	L1	4-1
Seattle	10	6	5-3	5-3	3-3	7-5 423	3 277	W1	4-1
St. Louis	7	9	5-3	2-6	4-2	6-6 280	330	L1	3-2
SF 49ers	5	11	4-4	1-7	1-5	4-8 238	387	W1	2-3



SEAHAWKS SNAPSHOT

Overview: Head Coach Pete Carroll, who is 60-36 (.625) in the regular season with Seattle, has led the Seahawks to a franchise-best four consecutive 10-win seasons, with four straight playoff appearances and trips to back-to-back Super Bowls in 2013 and 2014. Carroll has now led the Seahawks to the Divisional Round in five of his six seasons as head coach.

Offense: The Seahawks' offense, which finished 2015 as the fourth-ranked offense, is led by fifth-year QB Russell Wilson, who set career highs in every major passing category as he threw for 4,024 yards on 329-of-483 passing (68.1 percent) with 34 touchdowns for a 110.1 passer rating. RB Thomas Rawls led the rushing attack with 830 yards on 147 carries (5.6 avg.) with four touchdowns. Sixth-year veteran WR Doug Baldwin led the receiving corps in 2015, setting career highs with 78 passes for 1,069 yards with 14 touchdowns. WR Tyler Lockett earned a Pro Bowl nod in his rookie season after finishing second on the team with 51 catches for 664 yards and six touchdowns.

Defense: Kris Richard enters his seventh season coaching with the Seahawks and his second as defensive coordinator. His unit continued its defensive dominance as it led the NFL in scoring defense for the fourth consecutive year in 2015, becoming the first defense in the Super Bowl era to accomplish the feat. The catalyst of the defense is a strong secondary, led by **S Earl Thomas**, who recorded a team-high five interceptions last season. **CB Richard Sherman** and **S Kam Chancellor** also contributed to one of the league's best passing defenses with two interceptions each. Up front, **DE Michael Bennett** took down opposing passers 10 times in 2015, a team and career high, while **DE Cliff Avril** finished close behind with nine sacks.

LAST GAME VS. SEAHAWKS

November 2, 2014 - Seahawks 30, Raiders 24 CenturyLink Field, Seattle, Washington

Team Statistics Total Net Yards		
Total Offensive Plays		
Net Yards Rushing	37	149
Total Rushing Plays		
Net Yards Passing	189	177
Attempts-Completions-INTs	41-24-2	35-17-0
Total First Downs		
Touchdowns	3	3
Field Goals Made-Attempted		
Third Down Efficiency	5-15-33%	7-18-39%
Fourt Down Efficiency	2-2-100%	0-0-0%
Red Zone Efficiency		
Penalties-Yards	5-69	9-65
Time of Possession	24:54	35:06

	1	2	3	4	Total
Oakland Raiders	3	Ō	1 4	7	24
Seattle Seahawks	14	10	0	6	30

Individual Leaders

RAIDERS SEAHAWKS
Passing Yards
Derek Carr.....194 Russell Wilson.......179

Rushing Yards

Darren McFadden ... 20 Marshawn Lynch......67

Receiving Yards

Darren McFadden 47 Marshawn Lynch...... 76

ALL-TIME SERIES

Oakland Raiders vs. Seattle Seahawks Regular Season: Raiders lead, 28-24

Postseason: Series tied, 1-1 Preseason: Seahawks lead, 10-4

Raiders at Home: 18-9 Raiders on Road: 10-15

Current Streak: Seattle has won one straight game.

ALL-TIME REGULAR SEASON GAMES

ALL-11			
Date	Location	Winner	Score
11/6/77	Oakland	Raiders	44-7
10/22/78	Seattle	Seahawks	27-7
11/26/78	Oakland	Seahawks	17-16
9/16/79	Seattle	Seahawks	27-10
12/16/79	Oakland	Seahawks	29-24
10/26/80	Oakland	Raiders	33-14
11/17/80	Seattle	Raiders	19-17
9/20/81	Oakland	Raiders	20-10
11/29/81	Seattle	Raiders	32-31
12/5/82	Los Angeles	Raiders	28-23
10/16/83	Seattle	Seahawks	38-36
10/30/83	Los Angeles	Seahawks	34-21
10/7/84	Los Angeles	Raiders	28-14
11/12/84	Seattle	Seahawks	17-14
11/3/85	Seattle	Seahawks	33-3
12/15/85	Los Angeles	Raiders	13-3
10/12/86	Los Angeles	Raiders	14-10
10/12/00	Los Angeles	Seahawks	35-13
11/30/87	Seattle	Raiders	37-14
11/28/88	Seattle	Seahawks	35-27
		Seahawks	43-37
12/18/88	Los Angeles	Seahawks	
10/1/89	Los Angeles		24-20
12/17/89	Seattle	Seahawks	23-17
9/16/90	Seattle	Raiders	17-13
10/14/90	Los Angeles	Raiders	24-17
10/13/91	Seattle	Raiders	23-20
11/17/91	Los Angeles	Raiders	31-7
10/18/92	Seattle	Raiders	19-0
11/15/92	Los Angeles	Raiders	20-3
9/12/93	Seattle	Raiders	17-3
12/12/93	Los Angeles	Raiders	27-23
9/11/94	Los Angeles	Seahawks	38-9
12/18/94	Seattle	Raiders	17-16
10/8/95	Oakland	Raiders	34-14
12/17/95	Seattle	Seahawks	44-10
11/24/96	Seattle	Raiders	27-21
12/22/96	Oakland	Seahawks	28-21
10/26/97	Seattle	Seahawks	45-34
12/14/97	Oakland	Seahawks	22-21
11/1/98	Seattle	Raiders	31-18
11/15/98	Oakland	Raiders	20-17
10/3/99	Seattle	Seahawks	22-21
12/5/99	Oakland	Raiders	30-21
10/22/00	Oakland	Raiders	31-3
12/16/00	Seattle	Seahawks	27-24
9/30/01	Oakland	Raiders	38-14
11/11/01	Seattle	Seahawks	34-27
9/8/02	Oakland	Raiders	31-17
11/6/06	Seattle	Seahawks	16-0
10/31/10	Oakland	Raiders	33-3
11/2/14	Seattle	Seahawks	30-24
11/2/17	Jeanie	Jeanaviks	JU-24



WHAT TO WATCH FOR IN 2016

- The Raiders opening their season on the road against the New Orleans Saints, marking the first time the team has opened on the road against an NFC opponent since 1999, Jon Gruden's second year as head coach, when they opened up with the Packers in Green Bay.
- The Raiders earning six victories to reach 450 wins. Oakland's all-time record is 444-397-11.
- The Raiders winning four road games to reach 200 all-time road wins. The Raiders' all-time road record is 196-222-8.
- **CB David Amerson** leading the team in passes defensed in consecutive seasons, becoming the first player to do so since Nnamdi Asomugha in 2005-06.
- **QB Derek Carr** becoming the first Raider QB to throw for at least 3,500 yards in back to back seasons since Rich Gannon in 2001 and 2002.
- **Carr** eclipsing 4,000 passing yards for the first time in his career, and first Raider since Carson Palmer (2012).
- Carr throwing 30-plus passing touchdowns, making him the first player in Raiders history to pass for 30 or more touchdowns in consecutive seasons.
- Carr throwing for 2,743 passing yards, surpassing the 10,000yard mark for his career, making him the ninth player in Raiders history to achieve 10,000 passing yards as a Raider.
- Carr starting 16 games to become the first offensive Raiders player and the eighth NFL quarterback to start 48 games through their first three seasons.
- Carr throwing for 3,000 yards to become the seventh player in NFL history to start their career with three straight 3,000-yard seasons.
- **Carr** connecting for 30 touchdown passes to become the third NFL player with at least 30 passing touchdowns in two of their first three seasons, joining Jeff Garcia and Dan Marino.
- Carr recording 365 completions to pass Andrew Luck (1,062) for the most completions by an NFL player through their first three seasons.
- **WR Amari Cooper** catching for 1,000 yards to become the seventh player since the 1970 AFL-NFL merger to begin his career with back-to-back 1,000-yard receiving campaigns.
- **Cooper** grabbing 70 catches to become the eighth NFL player to begin their career with back-to-back 70-catch seasons.
- **Cooper** hauling in at least five receptions in 11 games to become the third NFL player with 20 five-catch games through their first two seasons.
- WR Michael Crabtree reaching the 1,000-yard mark for the second time in his career, and first time as a Raider.

- **Cooper** and **Crabtree** each totaling 1,000 receiving yards and becoming only the third receiving tandem to do so in Raiders history, joining the likes of Hall of Famers Tim Brown and Jerry Rice (2001), and Fred Biletnikoff and Warren Wells (1968).
- **Cooper** and **Crabtree** reaching at least 70 receptions for the second consecutive season, becoming only the sixth and seventh players to do so in Raiders history, and the third tandem in franchise history to do so in the same season.
- **K Sebastian Janikowski** making one field goal from 50-or-more yards out to set the NFL record for made field goals from 50-plus yards, passing Jason Hanson (52).
- **Janikowski** appearing in one game to set the franchise record for seasons of service with his 17th NFL season (2002-16), passing Tim Brown's 16 seasons (1988-2003).
- **S Karl Joseph** becoming the 13th Raiders rookie to start all 16 games and first to do so since Carr and Mack did so in 2014.
- **P Marquette King** placing 40 punts inside the opponents' 20-yard line and fewer than 90 punts in 2016 to become the first NFL player to do so in back-to-back seasons since the statistic became official in 1976.
- **DE Khalil Mack** recording one five-sack game to join Derrick Thomas as the only NFL players since sacks became an official statistic in 1982 with multiple five-sack games in a career.
- Mack becoming the first player in Raiders history to accumulate 15-plus sacks in consecutive seasons, and also becoming the third NFL player since sacks became an official statistic in 1982 to finish with at least 15 sacks in two of their first three season, joining Richard Dent and Reggie White.
- Mack racking up 10-plus sacks in back to back seasons for the first time since Derrick Burgess finished with 16 and 11 (2005-06).



- **RB Latavius Murray** rushing for 1,000 yards to become the third Raider with back-to-back 1,000-yard rushing seasons and the first Raiders running back to eclipse 1,000 yards in back to back seasons since Hall of Famer Marcus Allen (1984-85).
- **T Donald Penn** extending his streak of 140 consecutive starts, which is the third longest streak among offensive lineman entering 2016.



NOTES FROM LAST WEEK'S GAME VS. TENNESSEE



Oakland Raiders (1-2) vs. Tennessee Titans (2-1) Preseason Week 3 | Saturday, Aug. 27, 2016 | 5:00 p.m. PT Oakland Alameda County Coliseum | Oakland, California

	1	2	3	4	Total
Tennessee Titans	10	10	7	Ō	27
Oakland Raiders	7	7	0	0	14



Captains: Sebastian Janikowski, Lee Smith, Dan Williams

Raiders 14, Titans 27

- The Raiders dropped their first home game of the preseason by a score of 14-27, bringing their preseason record to 1-2.
- The Titans' victory is their third consecutive win over the Raiders in preseason action, the last one coming by a score of 17-16 in 2008.
- The Raiders loss gives the Titans a one game advantage in the preseason series, bringing the Raiders' record against the Tennessee club to 5-6.
- The two teams will meet again in the 2016 regular season, in Week 3 at Tennessee.

Offensive Starters

• The offensive starters for the Raiders put together their best first half as a unit thus far in the preseason, finding the end zone on their opening possession of the game and again in the second quarter. The starters exited quickly into the third quarter with their first half stats shown below.

First Half
14
195
138
57
3-5 (60%)
1-2 (50%)

NFL/Preseason Debuts

- **RB Jalen Richard** made his preseason debut after missing the first two games due to injury. Richard rushed for 35 yards on seven carries, and added a two kick returns for 57 yards, his first being a 38-yard return to open the Raiders' first offensive series.
- TE Jake McGee made his preseason debut with the Raiders, appearing for the first time late in the fourth quarter.

QB Derek Carr

- In the first half of play, **QB Derek Carr** recorded 169 yards on 12-of-18 (66.7 percent) and two touchdowns, with a 133.8 passer rating which also. Carr briefly returned to the action in the second half to add two completions for 23 yards before exiting midway through the third quarter's opening drive.
- Carr's 6-yard touchdown pass to RB DeAndré Washington and 29-yard score to WR Amari Cooper were his first two of the preseason.

WR Amari Cooper

- On sixth play of the Raiders first offensive possession in the second quarter, Raiders **QB Derek Carr** found **WR Amari Cooper** for a 29-yard touchdown pass with 10:21 remaining in the opening half. Cooper's touchdown capped off a 75-yard drive lasting 3:27.
- Cooper finished the night with three receptions and 52 yards receiving (17.3 avg.).

WR Michael Crabtree

• On third-and-3 on the Raiders' opening drive, **WR Michael Crabtree** hauled in a 41-yard reception from QB Derek Carr, the longest pass play of the preseason for the Raiders through three games.

RB DeAndré Washington

- A 6-yard touchdown pass from **QB Derek Carr** to **RB DeAndré Washington** capped the Raiders' opening offensive series, a seven-play, 58-yard drive lasting 4:13. The touchdown marks Washington's first of his 2016 rookie preseason.
- Washington later added a 31-yard rush in the second quarter, a preseason high for him.
- Washington ended his night with eight carries for 55 yards (6.9 yard avg.) on top of his first-quarter touchdown.

WR K.J. Brent

• WR K.J. Brent recorded his first catch of his rookie preseason, an 11-yard reception from QB Matt McGloin resulting in a first down. Brent finished the night with three receptions for 54 yards.

WR Johnny Holton

• WR Johnny Holton hauled in 54 yards receiving on three receptions. Holton's yards were tied for a Raiders' game high with WR K.J. Brent.

P Marquette King

• P Marquette King finished two punts for 135 yards (67.5 yard avg.) Including a 69-yard boot, a preseason long, his fourth 60-plus yard punt thus far in the preseason.



HEAD COACHING MATCHUP

JACK DEL RIO



Jack Del Rio was named the 19th head coach in the 56-year history of the Oakland Raiders franchise on Jan. 15, 2015. The appointment marked a homecoming for Del Rio, who was raised in nearby Hayward, Calif.

In his first season with the Raiders, Del Rio oversaw significant improvements as the Raiders more than doubled the previous year's win total. Oakland

moved up 15 spots in the NFL rankings in turnover ratio, finishing 17th in the league (+1) after ranking 32nd in 2014 (-15). The team improved in five major statistical categories on offense alone, making gains in total offense, rushing, passing, points per game and third-down efficiency. On defense, the Raiders improved in rushing defense, points per game allowed and third-down defense. Six Raiders were selected for the Pro Bowl, matching a franchise record set in 1994.

As defensive coordinator with the Denver Broncos from 2012-14, Del Rio was part of three-straight AFC West titles and helped lead Denver to an AFC Championship and appearance in Super Bowl XLVIII following the 2013 campaign. It marked his second stint under Head Coach John Fox, as the two also spent the 2002 season together in Carolina. In all, he has coached 24 players to a total of 33 Pro Bowl selections.

Prior to joining the Broncos in 2012, Del Rio spent nine seasons at the helm in Jacksonville. During his head coaching tenure (2003 to 2011) with the Jaguars, the club ranked sixth in the NFL in yards per game allowed (317.3) and eighth in points per game allowed (20.3).

Under Del Rio, the Jaguars made two playoff appearances in 2005 and 2007, highlighted by the club's first postseason win in eight seasons with a 31-29 road victory against the Pittsburgh Steelers in a 2007 AFC Wild Card Game.

During his lone season as a defensive coordinator with Carolina in 2002, he inherited the NFL's worst defense statistically (371.4 yards per game allowed) and turned it into the league's second-ranked unit (290.4 yards per game allowed).

As linebackers coach for the Baltimore Ravens from 1999-2001, Del Rio tutored a talented group that included Peter Boulware, Ray Lewis and Jamie Sharper. Baltimore's 2000 team set the NFL 16-game record by allowing only 165 points while recording four shutouts and forcing a league-best 49 turnovers.

A veteran of 11 seasons as an NFL linebacker, he was selected in the third round (68th overall) of the 1985 NFL Draft by New Orleans and went on to make the NFL's All-Rookie Team and earn the Saints' Rookie of the Year award. For his career, he played 160 games in the regular season and totaled 1,078 tackles, 12 sacks and 13 interceptions.

Del Rio was a four-year starter at the University of Southern California, where he earned consensus All-American honors as a senior and was runner-up for the Lombardi Award, given to the nation's best lineman or linebacker. Named co-MVP of the 1985 Rose Bowl, Del Rio recorded 340 career defensive stops, including 58 tackles for a loss. A standout catcher on the USC baseball team, Del Rio was drafted by the Toronto Blue Jays in 1981. He was inducted into the USC Athletic Hall of Fame in May 2015.

Del Rio was a three-sport star in football, baseball and basketball at Hayward High School in Hayward, Calif. He earned a degree in political science from the University of Kansas while playing for the Chiefs.

Born on April 4, 1963, in Castro Valley, Calif., Del Rio and his wife, Linda, have three daughters, Lauren, Hope and Aubrey, and a son, Luke, who is a quarterback at the University of Florida.

COACHING BACKCROUND

ı	COACHING BACKGROUND						
I	Years	College/Pro Team	Position				
I	1997	New Orleans Saints	Assistant Strength Coach				
I	1998	New Orleans Saints	Linebackers				
I	1999-2001	Baltimore Ravens	Linebackers				
I	2002	Carolina Panthers	Defensive Coordinator				
I	2003-11	Jacksonville Jaguars	Head Coach				
I	2012-14	Denver Broncos	Defensive Coordinator				
I	2013 (Wks. 10-13	Denver Broncos	Interim Head Coach				
I	2015-16	Oakland Raiders	Head Coach				

PETE CARROLL



Named head coach on January 11, 2010, Pete Carroll became the eighth head coach in Seahawks history after one of the most successful runs in USC history in the college ranks. He brings 22 years of NFL experience and 19 years of collegiate experience to Seattle. Carroll's overall head coaching record is 93-67 in the regular season and 9-6 in the postseason in his 10 years of NFL

head coaching.

In 2015, he became the eighth active head coach and 43rd coach in NFL history with 100 combined wins (regular season and postseason). In his six seasons as head coach in Seattle, Carroll and General Manager John Schneider constructed the best teams in Seahawks history over the past four seasons with a combined 46-18 record, back-to-back Super Bowl appearances in 2013-14 and 10-plus wins in four consecutive seasons for the first time in franchise history.

Seattle has advanced to the divisional round in five of Carroll's six seasons as coach, winning two NFC Championships and one Super Bowl, while claiming the No. 1 seed in the NFC twice, and third time in franchise history (2005 under Mike Holmgren, 2013-14).

Carroll led Seattle to its first Super Bowl title in franchise history with a 43-8 victory over the Denver Broncos in Super Bowl XLVIII on February 2, 2014, after a franchise-best 13-3 regular season record, and joined Jimmy Johnson and Barry Switzer as the only coaches to win a college football national title and a Super Bowl in their career.

Carroll returned to the NFL after spending nine years (2001-09) as head coach at USC, where he won seven consecutive Pac-10 titles (2002-08), two national championships (2003-04) and led the Trojans to a 97-19 record. He reached a bowl in each of his nine seasons and won seven. His 88 victories from 2001 to 2008 tied Bob Pruett of Marshall for most by a Division I coach in their first eight seasons since 1900 (Penn's George Woodruff - 102). From 2002-08, his teams appeared in an NCAA-record seven consecutive BCS bowls, recorded at least 11 victories seven times (an NCAA record) and finished ranked in the AP Top 4.

He began his NFL career as defensive backs coach for Buffalo (1984) and Minnesota (1985-89) before becoming the New York Jets defensive coordinator (1990-93) and head coach (1994). He spent two years as San Francisco's defensive coordinator (1995-96), leading the league in total defense in 1995, before leading New England to a 27-21 record and two playoff appearances as head coach (1997-99). 979). Carroll was a two-time (1971-72) All-Pacific Coast Conference free safety at Pacific and earned his bachelor's degree in 1973 in business administration.

COACHING BACKGROUND			
Years	College/Pro Team	<u>Position</u>	
1974-78	University of the Pacific	Graduate Assistant	
1977	University of Arkansas	Graduate Assistant	
1978	Iowa State	Secondary	
1979	Ohio State	Secondary	
1980-82	North Carolina State	Def. Coord./Secondary	
1983	University of the Pacific	Asst. Head Coach/	
		Offensive Coordinator	
1984	Buffalo Bills	Defensive Backs	
1985-89	Minnesota Vikings	Defensive Backs	
1990-93	New York Jets	Defensive Coordinator	
1994	New York Jets	Head Coach	
1995-96	San Francisco 49ers	Defensive Coordinator	
1997-99	New England Patriots	Head Coach	
2001-09	USC	Head Coach	
2010-16	Seattle Seahawks	Executive V.P. of Football	
		Operations/Head Coach	



COMMITMENT TO EXCELLENCE

The Raiders — who began play in the American Football League in 1960 — enter their 57th year of professional football competition, including the last 46 as a member of the National Football League.

In five memorable decades — the 1960s, '70s, '80s, '90s and the 2000s — the Raiders have been dominant in professional football since Al Davis first pledged in 1963 to build the finest organization in pro sports.

During these decades of dominance, the Raiders have won an AFL championship, four American Football Conference championships, and three world championships of professional football, participated in five Super Bowls, played in 14 championship games, won or tied for 17 division championships, had 21 playoff seasons, finished 34 seasons at .500 or better and played in 40 postseason games.

Pro football's dynamic organization placed first in the AFC West in 2000, 2001 and 2002 despite playing among the toughest schedules in the NFL in each of those seasons. With their appearance in Super Bowl XXXVII, the Raiders became the first NFL team to have had a season end in the Super Bowl in four different decades.

The Raiders are the only team to have been in Super Bowls in the '60s, the '70s, the '80s and the 2000s.

The Silver and Black are the only AFC team - and one of just two NFL teams (Minnesota) - to have a season that advanced to the conference championship game in the '60s, the '70s, the '80s, the '90s and the 2000s.

The Raiders are one of only three original AFL teams to have captured three world championships of professional football with Super Bowl victories. The Raiders are one of only four AFC teams to have won more than one Super Bowl since 1980.

In their five Super Bowl appearances, the Raiders have been led by four head coaches and started four quarterbacks.

With four postseason victories, the Raiders were the first of the AFC West teams to win multiple postseason contests in the new millennium by six years.

Since 1963, when Al Davis first took over the failing Oakland franchise that had struggled to win only nine of 42 league games in the initial three seasons of the new AFL and pledged to build the finest organization in sports, the Raiders have dominated professional football in terms of consistent victory. During those memorable 56 years in Oakland and Los Angeles, the Raiders have won 444 league games, tied 11 and lost 397.

"Commitment to Excellence" has never been an idle phrase to those who have proudly represented the Raiders organization during the '60s, '70s, '80s, '90s and the new millennium as shown by their domination of pro football.

More than 20 of the great players who proudly wore the Silver and Black, as well as Owner-Leader Al Davis and legendary Head Coach John Madden, have been enshrined in the Pro Football Hall of Fame. The Raiders have also produced five Coaches of the Year.

In addition, 66 Pro Bowl players have made 188 Pro Bowl appearances representing the Silver and Black. In 1970, as the Raiders began their second decade of play, the merger between the AFL and NFL became a reality on the field. In the 1970 through 2012 period of interconference play, the Raiders have compiled a remarkable 92-77-1 record against present National Football Conference rivals.

Another innovation came to professional football in 1970 — "Monday Night Football." The Raiders' domination of this prime-time television series has seen the Silver and Black build an incredible 37-27-1 record in Monday night play. In the 43 years of this series, the Raiders are 15-8-0 in "Monday Night Football" games at home.

Through the decades — the '60s, '70s, '80s, '90s and now the 2000s — the Raiders have had the greatest players, the greatest coaches, the greatest plays and participated in the greatest games in the annals of professional sports.

Challengers to Raider domination of professional football will arise as they have in the '60s, '70s, '80s, '90s and the new millennium. The Raider organization will continue to meet these challenges.











REGGIE McKENZIE

THE GENERAL MANAGER



Reggie McKenzie, a former draft pick by Raiders Owner Al Davis as a player, enters his 30th season in the National Football League and his fourth as General Manager of the Silver and Black. McKenzie was named to the position by Owner Mark Davis on Jan. 10, 2012, becoming the first General Manager of the franchise since Al Davis was hired as Head Coach and General

Manager in 1963. Owner Mark Davis rewarded McKenzie with a four-year contract extension in July 2016.

Entering his fifth season as General Manager, McKenzie has overseen significant changes in the organization's scouting, player personnel and football operations departments, while bringing refined football acumen to the Silver and Black. Adhering to a strategy of building a competitive roster through the draft while making strategic acquisitions via free agency and trades, McKenzie enters his fifth season at the helm having already earned plaudits from some of the most respected voices in football.

UNDRAFTED GEMS

Every preseason, hundreds of undrafted free agents vie for a spot on their team's 53-man roster. **Reggie McKenzie** has brought in numerous players that were not drafted, developing them into significant contributors for the Silver and Black.

- **WR Andre Holmes**, originally an undrafted free agent with the Minnesota Vikings in 2011, has two of the Raiders' top four singlegame receiving totals from 2013-14. He set career highs in 2014 with 47 catches for 693 yards and four touchdowns.
- In 2015, **P Marquette King** set a franchise record by placing 40 punts inside the opponents' 20-yard line. In 2014, King set Raider franchise records in punts (109) and punting yards (4,930). In his first year as the team's punter in 2013, King posted numbers among the NFL's best in both gross average and punting yards. With 4,107 punting yards on the year, King finished sixth in the NFL, and led the league in gross punting with an average of 48.9.
- **QB Matt McGloin** made his mark on the NFL in his rookie season, making his first career start on Nov. 17, 2013 at Houston. In that game, McGloin became the first undrafted rookie to throw for three-or-more touchdown passes in his first NFL start since 1987. He also became just the second quarterback to throw for three touchdowns without an interception in his first NFL start since the NFL-AFL merger in 1970.
- **WR Seth Roberts** posted five touchdowns in 2015, including two game-winning touchdowns (Week 2 vs. Baltimore and Week 12 at Tennessee).

Below are some of the notable current Raiders who entered the NFL as undrafted free agents:

Player	School	Year	Team
DL Denico Autry	Mississippi State	2014	Oakland
LS Jon Condo	Maryland	2005	Dallas
WR Andre Holmes	Hillsdale	2011	Minnesota
G/T Austin Howard	Northern Iowa	2010	Philadelphia
P Marquette King	Fort Valley State	2012	Oakland
QB Matt McGloin	Penn State	2013	Oakland
FB/RB Jamize Olawale	North Texas	2012	Dallas
T Donald Penn	Utah State	2006	Minnesota
FB Marcel Reece	Washington	2008	Miami
WR Seth Roberts	West Alabama	2014	Oakland

LATE-ROUND STEALS

"It definitely helps. When you play on Sunday and a guy goes down and that player that you have running on special teams now can play a position and you're not afraid to put him in, it gives you depth. They may not be the starter. These young guys, you really have to give them a couple of years to figure out what they really are. Some of them, you have to throw them in because of where you are as a team. Let's all hope that not only the guys at the top of the draft but the guys at the bottom, if we can get a couple of those guys to give us some production within the first three years, that would be great." - Raiders GM Regge McKenzie on getting production from lower-level draft picks

GM Reggie McKenzie's philosophy of building his roster through the draft includes standout players from the top of the board like **DE Khalil Mack**, **QB Derek Carr** and **WR Amari Cooper**. But a good drafting team will make all of their picks count, and McKenzie has done that of late. Here is a look at some players that McKenzie has drafted in the fourth round or later since 2013 and have provided solid production:

Player	Year	Round
RB Latavius Murray^	2013	6
TE Mychal Rivera [^]	2013	6
DT Stacy McGee^	2013	6
DT Justin Ellis^	2014	4
CB TJ Carrie^	2014	7
G/C Jon Feliciano^	2015	4
LB Ben Heeney^	2015	5
LB Neiron Ball^	2015	5

^ - has started multiple games over career

THAT'S WHAT THEY SAID...

"My approach is old school. I'm a roll up the sleeves type of guy that wakes up early in the morning like iron workers, and comes prepared to get the job done." - Reggie McKenzie, introductory press conference, Jan. 10, 2012

"He has the courage of his convictions about players that Ron Wolf had, including blunt assessments of their talent. But Reggie also has the patience of Ted Thompson; he adheres to the draft-and-develop model of team-building. The latter means trusting scouts to constantly fill a pipeline of young talent, empowering coaches to play and develop young players, and identifying core players to secure contractually for the future." - Andrew Brandt, Monday Morning Quarterback (MMQB), March 12, 2014

"He is an exceptional evaluator of talent. Just has a great skill for it, especially for guys already in the NFL who might be flying under the radar. He was my right-hand man for all those years, a big reason why the Packers were good all those years." - Ron Wolf, April 24, 2012

"You can see this foundation starting to build there with the things Reggie [McKenzie] has done. He goes and hires Jack Del Rio, and I think that's a pretty good situation. They have a ton of cap space and an opportunity to build. All of a sudden you look at the AFC West, and they're kind of on the rise and you're very familiar with the AFC West so you know. It's very competitive." - Andy Reid, March 24, 2015



McKENZIE - '14 DRAFT

First Round - DE Khalil Mack (No. 5 overall)



Career: Has started all 32 games over his career and totaled 163 tackles (117 solo), 19 sacks, three forced fumbles and eight passes defensed.

2015: Started all 16 games and earned his first career Pro Bowl selection after totaling 79 tackles (58 solo), 15 sacks, two forced fumbles and four passes defensed...His 15 sacks ranked second in the NFL and fell just one short of a franchise record.

Rookie Year: Mack started all 16 games last season and posted 84 tackles (59 solo), four sacks, four passes defensed and one forced fumble.

Honors/Awards: Finished third in Associated Press Defensive Rookie of the Year voting in 2014...Selected to the Pro Football Writers of America, Sports Illustrated and NFL.com All-Rookie Team...Was the only rookie named to the USA Football All-Fundamentals Team, which honors 26 NFL players who exhibit exemplary football techniques for young players to emulate...Selected to the 2016 Pro Bowl... Named AFC Defensive Player of the Week for his five-sack performance in Week 14 of 2015 against the Denver Broncos.

Second Round – QB Derek Carr (No. 36 overall)



Career: Has started all 32 games over his career, passing for 7,257 yards on 698-of-1,172 passing (59.6 pct.) with 53 touchdowns, 25 interceptions and an 83.7 passer rating. **2015:** Started all 16 games for the second straight year, throwing for 3,987 yards on 350-of-573 passing (61.1 percent)

2015: Started all 16 games for the second straight year, throwing for 3,987 yards on 350-of-573 passing (61.1 percent) with 32 touchdowns and 13 interceptions with a 91.1 rating...Earned a Pro Bowl alternate selection...Led the NFL with 13 touchdown passes of 25-plus yards.

Rookie Year: Carr, the 14th NFL rookie quarterback to start all 16 games, is the owner of every franchise-rookie passing record and ranked first among 2014 rookies with 348 completions (second all-time among rookies), 3,270 passing yards (11th among rookies) and 21 touchdowns (T6th among rookies).

Honors/Awards: Named to Sports Illustrated's All-Rookie Team in 2014...Named to his first Pro Bowl in 2015...Named the Castrol Edge Clutch Performer of the Week for his Week 2 game-winning drive against the Baltimore Ravens in 2015...Named the Castrol Edge Clutch Performer of the Week in Week 12 at Tennessee in 2015.

Third Round – G Gabe Jackson (No. 81 overall)



Career: Has become a dominant force on the offensive line and one of the best guards in the NFL, starting 29 games over his career.

2015: Started all 16 games at left guard for the first time in his career.

Rookie Year: Jackson earned the starting left guard job during training camp and went on to play in 13 games with 12 starts. He is the first rookie OL to start at least 10 games for the Riaders since Stefen Wisniewski started 15 in 2011.

Fourth Round - DT Justin Ellis (No. 107 overall)



Career: Has played in 28 games and posted 61 tackles (36 solo) over his career, solidifying the Raiders' interior defensive

2015: Saw action in 12 games with nine starts, posting 22 tackles (15 solo) and two passes defensed.

Rookie Year: Ellis was a surprise force on the defensive line, appearing in all 16 games with 14 starts after stepping into the starting position in Week 3...He finished the season with 39 tackles (21 solo) and one pass broken up.

Honors: Named to Sports Illustrated and Pro Football Writers of America's All-Rookie Team in 2014.

Fourth Round - CB Keith McGill (No. 116 overall)



Career: A key special teams contributor has played in 25 games over his career, making 12 tackles (six solo), including a fumble return for a touchdown.

2015: Played in 13 games, serving primarily on special teams...Finished with three special teams stops and blocked a field goald.

Rookie Year: Despite being plagued by injury through much of the year, McGill contributed on special teams all season long, posting three special teams tackles. He finished the year with 12 tackles (six solo) and four passes defensed.

Seventh Round - CB TJ Carrie (No. 219 overall)



Career: A key defensive starter, has played both cornerback and safety over his career in 28 games...Has 101 tackles (83 solo), two interception, 23 passes defensed, two forced fumbles and one fumble recovery...Has also served as the team's kickoff and punt returner.

2015: Played in 15 games at both cornerback and safety...Recorded 53 tackles (43 solo), one interception, 11 passes defensed and one fumble recovery...Also returned 19 punts for 118 yards (6.2 avg.).

Rookie Year: Carrie made immediate contributions on both defense and special teams, appearing in 13 games and starting four at cornerback...He finished the year with 48 stops (40 solo), one interception, 12 passes defensed, a forced

fumble and two fumble recoveries (one special teams).



McKENZIE - '15 DRAFT

First Round - WR Amari Cooper (No. 4 overall)



2015: Had the most productive season by a rookie receiver in franchise history, recording 72 receptions for 1,070 yards (14.9 avg.) and six touchdowns in 16 games...His 70 receptions and 1,050 yards are both franchise rookie records...Led all NFL rookies in receiving yards, receiving yards per game and tied for the lead in receiving touchdowns.

College: Alabama's all-time leader in every major receiving category, including receptions (228), receiving yards (3,463) and receiving TDs (31)...Finished third in Heisman Trophy voting and won the Fred Biletnikoff Award in 2014 after catching 124 passes for 1,727 yards and 16 TDs...Ranks near the top of the SEC record books in every major category.

Honors/Awards: Named the Pepsi NFL Rookie of the Week for his Week 7 performance at San Diego, totaling 133 receiving yards on five receptions (26.6 avg.) and one touchdown...Named the Pepsi NFL Rookie of the Week for his Week 9 at Pittsburgh after recording seven receptions for 88 yards and one touchdown...Named the Pepsi NFL Rookie of the Week for his effort in Week 12 at Tennessee, finishing with seven receptions for 115 yards...Earned his first trip to the Pro Bowl in 2015.

Second Round - DE Mario Edwards Jr. (No. 35 overall)



2015: Stepped into a starting role and made a big impact before being placed on IR, playing in 14 games and posting 41 tackles (30 solo), two sacks, three forced fumbles and two passes defensed.

College: Three-year starter for the BCS Champion (2013) Florida State Seminoles, starting 26-of-36 games from 2012-14...Media and coaches named him to the All-ACC First Team as a junior, and coaches to the All-ACC Third Team in 2013. **Honors/Awards:** Named the Pepsi NFL Rookie of the Week for his Week 11 performance vs. Minnesota when he posted 11 tackles (eight solo), one sack and one forced fumble.

Third Round - TE Clive Walford (No. 68 overall)



2015: Emerged into a dependable receiving option and blocker as the season went on, recording 28 catches for 329 yards (11.8 avg.) and three touchdowns in 16 games.

College: Started 35-of-49 games on way to becoming the seventh tight end in Miami (Fla.) history to total 1,000 yards... Set all major school tight end receiving records, totaling 121 receptions for 1,753 yards (14.5 avg.) and 14 TDs...Named a finalist for the John Mackey Award in his senior year.

Fourth Round - G/C Jon Feliciano (No. 128 overall)



2015: Played in six games with three starts at right guard in his rookie campaign, earning his first start at right guard in Week 15 vs. Green Bay...Started final three games of season at right guard.

College: Extremely durable lineman, playing in 48 games with 46 starts over his four-year career at Miami (Fla.)...Three-time All-ACC honorable mention from 2012-14.

Fifth Round - LB Ben Heeney (No. 140 overall)



2015: Saw his playing time increase significantly in the second half of the season, playing in 15 games with three starts and totaling 39 tackles (28 solo), 2.5 sacks and one forced fumble...Started three of the team's final four games.

College: Tallied 335 tackles (214 solo) in his career at Kansas, eighth best in school history...Owns two 100-tackle seasons and recorded at least 50 solo tackles in each of his last three seasons, leading the Big 12 in solo tackles as a senior... Earned All-Big 12 First-Team recognition as a senior.

Fifth Round - LB Neiron Ball (No. 161 overall)



2015: Emerged as a starter at outside linebacker before injuring his knee in Week 7, totaling nine tackles (four solo), one sack and one pass defensed in six games with two starts.

College: Played four years at Florida, appearing in 45 games with 16 starts at linebacker... Named finalist for the Uplifting Athletes Rare Disease Champion Award and earned the Florida's Chris Patrick Courage Award in 2012.



JACK DEL RIO

DEL RIO QUICK FACTS

 As a defensive coordinator and head coach, Del Rio's defenses have finished in the top 10 in total defense seven times, and four times in the top five. Of the top seven defensive seasons in Jaguars team history, Del Rio was the head coach for for five of them.

Year	Team	Position	Rank	Yds./Game
2002	Carolina	Def. Coord.	2	290.4
2003	Jacksonville	Head Coach	6	291.1
2005	Jacksonville	Head Coach	6	290.9
2006	Jacksonville	Head Coach	2	283.6
2011	Jacksonville	Head Coach	6	313.0
2012	Denver	Def. Coord.	2	290.8
2014	Denver	Def. Coord.	3	305.2

- Del Rio has coached 24 different players to a total of 33 total Pro Bowls during his 20 seasons as a position coach, coordinator or head coach.
- A veteran of 11 seasons as an NFL linebacker, he was selected in the third round (68th overall) of the 1985 NFL Draft by New Orleans and went on to make the NFL's All-Rookie Team and earn the Saints' Rookie of the Year award. Following two seasons in New Orleans (1985-86), he played for Kansas City (1987-88), Dallas (1989-91) and Minnesota (1992-95). He led the Vikings in tackles for three consecutive years and was selected to participate in the Pro Bowl in 1994. For his career, he played 160 games in the regular season and totaled 1,078 tackles, 12 sacks and 13 interceptions.

DEL RIO VS. '16 OPPONENTS

Raiders **Head Coach Jack Del Rio** enters his second season at the helm in 2016, and brings a 78-81 career record into the season. After spending nearly nine seasons as the head coach of the Jacksonville Jaguars from 2003-11, Del Rio posted a 7-9 record last year in his first season with the Silver and Black. Over his career, Del Rio has posted a .500 record or better against seven of the team's 2016 opponents (not including Jacksonville). Del Rio will be facing some familiar foes this year from the AFC South, as he has gone against the Texas, Colts and Titans at least 17 times each. Below is a look at Del Rio's records:

AFC West

Denver Broncos: 5-2 Kansas City Chiefs: 5-4 San Diego Chargers: 5-2

AFC South

Houston Texans: 8-10 Indianapolis Colts: 6-11 Jacksonville Jaguars: 0-0 Tennessee Titans: 9-9

AFC East
Buffalo Bills: 4-3

AFC North
Baltimore Ravens: 3-2

NFC South

Atlanta Falcons: 1-1 Carolina Panthers: 1-2 New Orleans Saints: 1-2 Tampa Bay Buccaneers: 2-0



DEL RIO BY THE NUMBERS

11 seasons as an NFL linebacker with the New Orleans Saints (1985-86), Kansas City Chiefs (1987-88), Dallas Cowboys (1989-91) and Minnesota Vikings (1992-95).

 $160_{
m games}$ played throughout his NFL playing career with $128_{
m starts}$

1,078 tackles, 12 sacks and 13 interceptions totaled by Del Rio during his NFL career.

.491 regular season winning percentage as a head coach.

.577 winning percentage at home as a head coach with a 45-33 mark.

7 extstyle 9 record as head coach of the Oakland Raiders.

2 times (2005 and 2007) Del Rio took Jacksonville to the play-offs as head coach.

4 times a Del Rio team where he was either the defensive coordinator or head coach has had a top five defense.

5 times a team Del Rio has served on the coaching staff that has at least made the Divisional Round of the playoffs.

51-16 record (.761) as head coach in games when his team scores first. He is 42-25 (.627) when leading at halftime.

3.98 yards per rushing attempt allowed by Del Rio's teams when he is the head coach, including a 4.1 average with the Raiders in 2015.

156 interceptions recorded by Del Rio's teams in his 159 regular season games as head coach for an interception/game ratio of .98.

19 second-half shutouts in his head-coaching career. His teams have allowed just three second-half points an additional 13 times.

5.75 points per game allowed in the postseason for the Super Bowl XXXV Champion Baltimore Ravens, where Del Rio coached the linebackers, including Defensive Player of the Year Ray Lewis.



1 touchdown allowed by the Ravens during the 2000 postseason Super Bowl run.



COACHING STAFF

FROM PLAYERS TO COACHES

The 2016 Oakland Raiders coaching staff certainly has pedigree. Ten of the team's coaches played at the NFL level before getting into coaching. The staff has 102 years of combined playing experience, with 15 Pro Bowl appearances, five All-Pro selections and one induction into the Pro Football Hall of Fame.

Head Coach Jack Del Rio: 11 years as an NFL player

A veteran of 11 seasons as an NFL linebacker, was selected in the third round (68th overall) of the 1985 NFL Draft by New Orleans and went on to make the NFL's All-Rookie Team and earn the Saints' Rookie of the Year award...Following two seasons in New Orleans (1985-86), he played for Kansas City (1987-88), Dallas (1989-91) and Minnesota (1992-95)...Led the Vikings in tackles for three consecutive years and was selected to participate in the Pro Bowl in 1994...For his career, he played 160 games in the regular season and totaled 1,078 tackles, 12 sacks and 13 INTs.

Offensive Coordinator Bill Musgrave: 6 years as an NFL player

Was drafted in the fourth round (106th overall) of the 1991 NFL Draft by the Dallas Cowboys...Played six seasons as a quarterback for the San Francisco 49ers (1991-94) and Denver Broncos (1995-96)...Served as a back up to Joe Montana and Steve Young with the 49ers...Played under offensive coordinators Mike Holmgren and Mike Shanahan...Was a member of the 49ers' Super Bowl XXIX winning team in 1994...Followed Shanahan to Denver to play under offensive coordinator Gary Kubiak and backup John Elway from 1995-96.

Defensive Coordinator Ken Norton, Jr.: 13 years as an NFL player

Played in the NFL for 13 seasons...Was originally drafted by the Dallas Cowboys in the second round (41st overall) of the 1988 NFL Draft...Spent his first six seasons with the Cowboys from 1988-93 and his final seven with the San Francisco 49ers from 1994-2000... Appeared in 191 games with 188 starts, recording 1,274 tackles (897 solo), 12.5 sacks, six forced fumbles, 13 fumble recoveries, five interceptions and 49 passes defensed...Named an Associated Press All-Pro in 1995...Is the only player in NFL history to play on three consecutive Super Bowl-winning teams (Dallas in 1992 and 1993 and San Francisco in 1994)...Earned All-American honors at UCLA in 1987.

Defensive Assistant Sam Anno: 7 seasons as an NFL player

Played seven years in the NFL as a linebacker and long snapper with the Los Angeles Rams (1987), Minnesota Vikings (1987-88), Tampa Bay Buccaneers (1989-91) and San Diego Chargers (1992-93)...Received NFL Special Teams Player of the Year honors in 1989.

Defensive Line Coach Jethro Franklin: 1 season as an NFL player

Drafted by the Houston Oilers in the 11th round (298th overall) of the 1988 NFL Draft...Spent the 1989 season playing defensive line for the Seattle Seahawks...No. 1 overall draft choice of the San Antonio Riders of the World League of American Football in 1991 before opting to begin his coaching career instead.

Wide Receivers Coach Rob Moore: 12 seasons as an NFL player

Played 12 years as a wide receiver in the NFL...Was selected by the New York Jets in the first round of the 1990 Supplemental Draft... Spent five seasons with New York (1990-94) and seven years with the Arizona Cardinals (1995-2001)...Played in 153 games with 146 starts, and totaled 628 receptions for 9,368 yards and 49 touchdowns, earning Pro Bowl berths in 1994 and 1997...Led the NFL in receiving yards in 1997 (1,584), earning All-Pro honors, and an All-Conference selection from Pro Football Weekly.

Running Backs Coach Bernie Parmalee: 9 seasons as an NFL player

Played nine seasons as a running back with the Miami Dolphins (1992-98) and the New York Jets (1999-2000)...Entered the NFL as a rookie free agent with Miami...Played in 134 games (26 starts), recording 567 rushes for 2,179 yards with 17 touchdowns and 168 receptions for 1,485 yards with three scores...Also registered 16 kickoff returns for 289 yards, as well as 123 special teams tackles.

Defensive Backs Coach Marcus Robertson: 12 seasons as an NFL player

Played 12 seasons as a safety with the Houston Oilers/Tennessee Oilers/Tennessee Titans (1991-2000) and the Seattle Seahawks (2001-02)...Selected by Houston in the fourth round (102nd overall) of the 1991 NFL Draft...Played in 162 career games with 144 starts, totaling 24 interceptions, 1.5 sacks, nine forced fumbles and 11 fumble recoveries...Earned All-Pro honors in 1993 after recording a career-high seven interceptions and three fumble recoveries with one touchdown...Also totaled five interceptions with three fumble recoveries and two touchdowns in 1997.

Offensive Line Coach Mike Tice: 14 seasons as an NFL player

Played 14 NFL seasons with the Seattle Seahawks (1981-88, 1990-91), Washington Redskins (1989) and Vikings (1992-93, '95) as a tight end...Played in 177 games (111 starts) with 107 receptions for 894 yards and 11 touchdowns.


Assistant Defensive Backs Coach Rod Woodson: 17 seasons as an NFL player

Played 17 NFL seasons after being drafted 10th overall by the Pittsburgh Steelers in 1987...In 1993, had eight interceptions, 28 passes defensed, two forced fumbles, two sacks, blocked a field goal attempt, recorded a team high 79 solo tackles and was named NFL Defensive Player of the Year...Played 10 years with the Steelers from 1987-96, primarily at cornerback and returning kicks and punts...Spent 1997 with the San Francisco 49ers before switching to safety and joining the Baltimore Ravens from 1999-2001...Played in 26 games, all starts, with the Raiders from 2002-03, totaling 10 interceptions...In his 17 NFL seasons, he recorded 71 interceptions, good for third all-time; a then-NFL-record 1,483 interception return yards; 2,362 punt return yards and 17 touchdowns...Holds NFL record with 12 interception-return touchdowns...Named to the 1990s All-Decade Team...Voted to 11 Pro Bowls, a record for defensive backs...Was inducted to the Pro Football Hall of Fame in 2009.



HALL OF FAMERS

The amount of people to have worn the Silver and Black and be enshrined in the Pro Football Hall of Fame in Canton, Ohio, continues to grow. In 2014, former P Ray Guy became the first punter in NFL history to be enshrined into the Hall of Fame. A year later, WR Tim Brown and personnel executive Ron Wolf joined Guy in Canton, and just this year, QB Ken Stabler was inducted into the Hall. The Raiders now have 24 members in the Hall of Fame.



2014 - RAY GUY

Raiders punter, 1973-86; NFL veteran, 1973-86

Inducted into Pro Football Hall of Fame on Aug. 2, 2014...First pure punter ever elected to the Hall of Fame...Largely revolutionized the position with his booming kicks, introducing the term "hang time" into the modern-day football lexicon and helping pioneer directional punting...Became the first punter selected in the first round of the NFL Draft when the Silver and Black chose him 23rd overall in 1973...Punted 14 seasons for the Raiders...Played in 207 consecutive games, finishing career ranked third on the team's all-time participation list...Punted 1,049 times for 44,493 yards, averaging 42.4 yards per effort...Also placed 209 punts inside the 20-yard line and had only three punts blocked...Averaged more than 40 yards per punt in 13 of 14 seasons... Named as the punter for the NFL's 75th Anniversary Team in 1994 and selected to the NFL's All-Decade Team for the 1970s...Played in seven Pro Bowls (1973-78, 80) and was named first-team All-Pro six times (1973-78)...Also named second-team All-Pro twice (1979-80)...Led the NFL in punting average three times; 1974 (42.2 avg.), 1975 (43.8 avg.) and 1977 (43.3 avg.)... Also finished second in the NFL in punting three times (1973, 78, 81)...Played on three Super Bowl champion Raider teams, helping the Silver and Black win NFL titles in Super Bowls XI, XV and XVIII...Played in 22 postseason games, averaging 42.2 yards on 111 punts...Finished his pro

career with 619 straight punts without a block...Namesake for the Ray Guy Award, presented annually by the Greater Augusta Sports Council to the nation's top collegiate punter.



2015 - TIM BROWN

Raiders wide receiver, 1988-2003; NFL veteran, 1988-2004

Inducted into Pro Football Hall of Fame on Aug. 8, 2015...Played 17 NFL seasons, including first 16 campaigns with the Raiders...Joined Raiders as the sixth player selected in the 1988 NFL Draft after winning the Heisman Trophy at Notre Dame...Finished career as the most decorated receiver in Raiders history, setting franchise records with 1,070 receptions for 14,734 yards and 99 touchdowns...Finished career with most seasons (16) and games played (240) in franchise annals...Also Raiders all-time leader with 3,272 yards and three touchdowns on punt returns and 14,924 total yards from scrimmage...Racked up 19,443 combined net yards as a Raider...Topped 1,000 yards receiving in a season nine straight times from 1993-2001, and posted four of the top five seasons for receiving yardage in franchise history...Career totals include 1,094 catches for 14,934 yards and 100 touchdowns...Reception total ranked third in NFL history and yardage mark was second in league record book at time of his retirement...Punt return yardage total of 3,320 is sixth in league history...Only player in NFL history to record at least 75 receptions in 10 straight seasons (1993-2002)...Posted 11 seasons with 50-or-more receptions and recorded a reception in 179 straight games from 1993-2004...Averaged 87 catches and 1,191 yards per

season from 1993-2002...Also posted more yards after the catch than any other NFL receiver from 1992-2004 with 4,475...Set an NFL record for wide receivers with 176 straight starts...Selected to play in nine Pro Bowls, including five straight from 1994-98...Named All-Pro twice (1988 and 1997)...Garnered first-team All-Pro recognition in 1997 after setting franchise single-season records with 104 catches for 1,408 yards...Six-time recipient of the Raiders' Commitment to Excellence Award...Led Raiders to three-straight AFC West titles from 2000-02.



HALL OF FAMERS




2015 - RON WOLF

Raiders Personnel Executive/Contributor, 1963-74, 1979-89; AFL/NFL veteran, 1963-2001

Inducted into Pro Football Hall of Fame on Aug. 8, 2015...Top NFL personnel executive for nearly four decades...Along with Al Davis, helped build Raiders into a dominant franchise...In 23 seasons over two stints with the Silver and Black, helped Raiders post winning campaigns in all but six years, claiming 10 division titles, playing in eight AFL/AFC Championship Games and three Super Bowls, including victories in Super Bowls XV and XVIII...Part of a scouting process that saw the Raiders draft eight future Hall of Famers, including Gene Upshaw, Fred Biletnikoff, Art Shell, Ray Guy, Dave Casper, Howie Long, Marcus Allen and Tim Brown...First joined Raiders as a scout in 1963...Left team briefly to work in the American Football League office in 1966, but returned just months later when the AFL-NFL merger was announced...Helped build team that won the AFL title and appeared in Super Bowl II in 1967...Became General Manager of the expansion Tampa Bay Buccaneers in 1976, starting a franchise that reached the NFC Championship Game in just its fourth season...Returned to Raiders in 1979 and was part of a team that made five playoff appearances and won two Super Bowl titles in first seven seasons back with franchise...Joined New York Jets as Personnel Director in 1990...Named Executive Vice President/General Manager of

the Green Bay Packers late in the 1991 season...In 1995, helped Packers claim first division title in 23 years...Helped lead the Packers to three straight NFC Central titles and back-to-back appearances in the Super Bowl, including a Super Bowl XXXI victory following the 1996 season.



2016 - KEN STABLER

Raiders quarterback, 1970-79; NFL veteran, 1970-1984

Inducted into Pro Football Hall of Fame on Aug. 6, 2016...Played 15 NFL seasons, including first 10 campaigns with the Raiders...Joined Raiders as a second round draft pick (52nd overall) out of Alabama in 1968...Spent first two seasons on the Raiders' inactive/reserve squad before first seeing game action in 1970...In 10 seasons in Oakland, was named All-Pro twice, All-AFC three times and was selected to play in four Pro Bowls...Remains the franchise's career leader in passing attempts (2,481), yards (19,078) and touchdowns (150)...Named to the NFL's All-Decade Team for the 1970s...Career totals include 184 games played with 146 starts, 2,270 completions on 3,793 attempts, 27,938 passing yards and 194 touchdowns...With the Raiders, racked up 19,078 passing yards on 1,486 completions with 150 touchdowns...Became starting quarterback in 1973 and led Raiders to the first of five straight AFC Championship Game appearances...Also led Raiders to seven straight winning seasons and a 69-26-1 regular season record as a starter...Three-time recipient of the Gorman Award (1973, 1974 and 1976), a precursor to the Commitment to Excellence Award...Named Associated Press NFL Most Valuable Player in 1974 after passing for 2,469 yards and an NFL-best 26 touchdowns...Also tabbed for first-team All-Pro honors...Led the

league in passing in 1976, piloting the Raiders to the team's first-ever Super Bowl title...Completed 194 passes for 2,737 yards and a league-high 27 touchdowns, setting a franchise record with a 103.4 passer rating...Also led the NFL with a 66.7 completion percentage... Was 12-for-19 passing for 180 yards as the Raiders defeated the Minnesota Vikings, 32-14, in Super Bowl XI...Garnered Pro Bowl honors in back to back seasons twice (1973 and 1974, 1976 and 1977)...Played in 13 career playoff games with 12 starts...Started 11 playoff games with the Silver and Black, posting a 7-4 record as a starter...Totaled 2,398 passing yards with 19 touchdowns in playoff contests and set an NFL record by recording a touchdown pass in 10 consecutive postseason games...Traded to Houston in 1980 and spent the final five seasons of his career with the Oilers (1980-81) and the New Orleans Saints (1982-84)...Served as a color commentator on CBS NFL broadcasts.



SCHEDULE NOTES

STADIUM STATS

- The Silver and Black own a 196-222-8 all-time record on the road.
- The Raiders will play in 10 different stadiums during the 2016 regular season, including one game at Azteca Stadium in Mexico City.
- Nine of the 10 stadiums are outdoor stadiums, with the exception being New Orleans' Mercedes-Benz Superdome, where the Silver and Black will open the 2016 slate.
- Only one of the stadiums the Raiders will play in this year have opened since 2000 (Sports Authority Field at Mile High).

REGULAR SEASON RECORDS BY STADIUM

Stadium	Year Opened	Record
Oakland Alameda Coliseum	1966	162-117-3
Azteca Stadium	1966	N/A
Sports Authority Field at Mile High	2001	7-8
Arrowhead Stadium	1972	19-25
Qualcomm Stadium	1967	28-20-1
EverBank Field	1995	0-2
Nissan Stadium	1999	2-4
M&T Bank Stadium	1998	0-4
Mercedes-Benz Superdome	1975	2-3
Raymond James Stadium	1998	1-0

OAKLAND VS. NFC SOUTH

Oakland will face off against the NFC South this season, marking the first time since 2012 that they have played the division. Last season, the NFC South produced the NFC's participant in Super Bowl 50, the Carolina Panthers. The Raiders hold a 20-17-1 combined all-time record against Atlanta, Carolina, New Orleans and Tampa Bay.

RAIDERS VS. NFC SOUTH IN 2012

Date	Opponent	Result
10/14/12	at Atlanta	L, 20-23
11/4/12	vs. Tampa Bay	L, 32-42
11/18/12	vs. New Orleans	L, 17-38
12/23/12	at Carolina	L, 6-17



SILVER AND BLACK IN PRIME TIME

- The Raiders will play three prime-time games in 2016, an NBC Sunday Night Football matchup with the Denver Broncos on Nov. 6, an ESPN Monday Night Football contest on Nov. 21 against the Houston Texans in Mexico City and a Thursday Night Football game at the Kansas City Chiefs on Dec. 8. The Thursday Night Football contest against the Chiefs will be televised on NBC with a simulcast on NFL Network and streamed live on Twitter.
- With the Raiders hosting the Broncos on Sunday Night Football in Week 9, it marks the first time Oakland has been scheduled for a Sunday Night game since 2006. In 2013, the Raiders participated in the latest NFL game ever played when they hosted the San Diego Chargers on Oct. 6. Due to an Oakland Athletics' postseason game at Oakland-Alameda County Coliseum, the Raiders moved their game to an 8:35 p.m. PT start, marking the latest start time in NFL history.
- The Raiders are 17-18 in Sunday night contests since 1978 and 1-3 against Denver. At home, Oakland is 0-1.
- The matchup vs. the Texans on Monday Night Football will mark the first Monday Night Football game ever played outside of the United States.
- This will mark the Raiders' 66th contest on Monday Night Football and first since 2013. It will also be the Raiders' first matchup with the Texans on Monday Night Football. The only Monday Night Football game the Raiders have played against one of the four current AFC South franchises was a contest against the Houston Oilers on Oct. 9, 1972 in Houston. The Raiders won that game, 34-0.
- Oakland holds a 37-27-1 all-time record in Monday Night Football contests. The Silver and Black last played on Monday Night Football on September 23, 2013 at the Denver Broncos. The Raiders lost that contest, 21-37.
- On Thursdays, the Raiders are 9-9 all-time, including a 3-4 record on Thanksgiving Days. In 11 Thursday games vs. the AFC West, Oakland is 8-3 and 2-1 against the Chiefs.
- The Raiders have won two straight games on Thursday Night Football, including 2014's 24-20 win at home over Kansas City.
- Last season, the Raiders hosted the San Diego Chargers on Thursday Night Football, beating the Chargers 23-20 in overtime. The Christmas Eve game served as Raiders S Charles Woodson's final home game and marked a season sweep over the team's AFC West rivals. P Marquette King was spectacular in the contest, earning AFC Special Teams Player of the Week honors after booting eight punts for 400 yards (50.0 gross average; 49.8 net average) with a long of 65 and six punts downed inside the opponent's 20-yard line. It marked the second straight year that a Raider had won a Player of the Week Award for a performance on Thursday Night Football, as Woodson won AFC Defensive Player of the Week for his play in Week 12 of 2014.







MILES AND MILES

Factoring in three trips to the Eastern Time Zone and three more to the Central Time Zone, the Raiders will travel the second most miles in the NFL this season. According to CBS Sports, Oakland travels 31,580 miles in 2016, with four trips over 2,000 miles, not including a November trip to Mexico City. The Raiders trail only the Los Angeles Rams in terms of miles traveled in 2016. Here is a look at the teams that travel the most in 2016:

2016 TRAVELING BREAKDOWN

Team	2016 Traveling Miles	2,000+ Mile Trips
Los Angeles Rams	37,072	5
Oakland Raiders	31,580	4
Seattle Seahawks	27,724	4
Miami Dolphins	25,516	3
San Francisco 49ers	25,330	4
Jacksonville Jaguars	23,652	2
San Diego Chargers	23,354	2
Arizona Cardinals	21,160	1
Carolina Panthers	19,456	2
New England Patriots	19,262	2

RAIDERS QUICK FACTS

First Season: 1960 (American Football League)

Founding Co-owners and Directors: Y. Charles Soda, F. Wayne Valley, Robert L. Osborne, Don Blessing, Charles L. Harney, Roger D. Lapham, Jr., Wallace A. Marsh, William J. Hayes, Edward W. McGah

All-Time Record: Regular season: 444-397-11 (.528)

Postseason: 25-18 (.581)

AFL Championships: 1 - 1967

Super Bowl Championships: 3 - 1976, 1980, 1983

Division Titles: 17 - 1967-70, 1972-76, 1980, 1982-83, 1985,

1990, 2000-02

Conference: American Football Conference

Division: AFC West

Stadium: Oakland Alameda Coliseum

Capacity: 56,063

Surface: Overseeded Bermuda

Year opened: 1966

League games: 299 (including 17 postseason)

Team Colors: Silver and Black

Radio: Flagship KGMZ (95.7 The Game) and nation-wide Raiders

Radio Network (33 stations)

Preseason TV: KTVU-TV (Ch. 2) and KICU-TV (Ch. 36) in Bay

Area

RAIDERS MEDIA WEBSITE

Two seasons ago, the Oakland Raiders introduced a media website, open to all members of the media, updated with content and publications from the Raiders media relations staff, including media guides, weekly releases, transcripts, post-game notes, flip cards and other information. In an effort to help media members with their coverage of the Raiders, the content will be updated on a daily basis. For any further questions, please contact a member of the Raiders media relations staff.

http://media.raiders.com/

EXPLOSIVE OFFENSE

Oakland's offense was able to get the ball down the field in 2015, producing 39 plays that gain at least 25 yards. **RB Latavius Murray** had five rushes of 25-or-more yards and **QB Derek Carr** has completed 34 passes of that distance. The 39 plays ranked tied for 10th in the NFL this season. Additionally, the offense was able to get the ball into the end zone on long plays, posting 13 passing touchdowns of at least 25 yards, tied for the best in the NFL last year.

PLAYS OF 25+ YARDS

Rank	Team	25+ Yard Plays
1.	Pittsburgh	50
2.	Green Bay	47
3.	Buffalo	46
4t.	Jacksonville	44
4t.	Arizona	44
6.	New Orleans	42
7t.	San Francisco	41
7t.	New England	41
9.	Kansas City	40
10t.	Oakland	39
10t.	Washington	39
10t.	NY Giants	39
10t.	Carolina	39

TOUCHDOWN PASSES OF 25+ YARDS

Rank	Team	25+ Yard TD Passes
1t.	Oakland	13
1t.	NY Giants	13
3.	Seattle	12
4t.	Buffalo	11
4t.	Green Bay	11

A TALE OF TWO DEFENSES

Over the final seven weeks of last year, the Raiders' defense was among the best in the league, providing a strong foundation heading into next year. Getting significant contribution from every area of the unit, Oakland ranked seventh in the NFL from Weeks 11-17 in total defense. Over that time frame, **DE Khalil Mack** led the NFL with 10 sacks, two more than the next closest player. **CB David Amerson**, who led the NFL over the season in passes defensed, also led the NFL over the final seven weeks with 17 passes defensed.

TOTAL DEFENSE (WEEKS 11-17)

Rank	Team	Yards Allowed/Game
1.	Houston	271.4
2.	Seattle	276.9
3.	Denver	290.6
4.	Baltimore	295.9
5.	Carolina	303.6
6.	Detroit	305.1
7.	Oakland	305.9
8.	Kansas City	313.7
9.	Green Bay	314.7
10.	NY Jets	318.9



'COOP' AND 'CRAB'

In the Raiders' Week 2 win against the Baltimore Ravens last season, **WR Amari Cooper** (seven receptions, 109 yards and one touchdown) and **WR Michael Crabtree** (nine receptions, 111 yards and one touchdown) paced an offense that totaled 448 total yards. The duo became the first pair of Raiders receivers to each post 100 receiving yards in a game since Jan. 1, 2012. This also marked the first time since Dec. 31, 2005 that the Raiders had two receivers with 100 receiving yards and one touchdown each. Oakland also had two receivers go over 100 yards in a game in Week 12 vs. Tennessee when Cooper teamed with **WR Seth Roberts** to accomplish the feat.

Together, "Coop" and "Crab" averaged 9.8 receptions per game and combined for 15 touchdowns last year. Here is a look at their combined 2015 statistics:

COOPER AND CRABTREE COMBINED 2015 STATISTICS

Date	Орр.	Result	Rec.	Yards	Avg.	TDs
09/13	Cin.	L	10	84	8.4	0
09/20	Bal.	W	16	220	13.8	2
09/27	at Cle.	W	12	170	14.2	0
10/04	at Chi.	L	9	129	14.3	1
10/11	Den.	L	8	101	12.6	0
10/25	at SD	W	11	196	17.8	2
11/1	vs. NYJ	W	12	148	12.3	1
11/8	at Pit.	L	14	196	14.0	3
11/15	vs. Min	L	9	134	14.9	0
11/22	at Det.	L	7	54	7.7	0
11/29	at Ten.	W	11	134	12.2	1
12/6	vs. KC	L	9	114	12.6	1
12/13	at Den.	W	4	19	4.8	0
12/20	vs. GB	L	12	190	15.8	2
12/24	vs. SD	W	8	49	6.1	1
1/3/16	at KC	L	5	54	10.8	1
Totals		7-9	157	1,992	12.7	15

Season Notes

- Between the two of them, they had eight 100-yard receiving games (Cooper had five and Crabtree had three).
- Both Cooper and Crabtree caught over 70 passes and recorded over 900 receiving yards this season.
- Both players caught at least four passes in 12 of the team's 16 games. The Raiders were 5-3 when they combined for at least 10 receptions in a game.



BLOCKING KICKS

In 2015, the Raiders blocked five field goals or extra points, which is the most the team has blocked since at least 1995. Not only is that figure a single-season Raider mark, it ties for the most in a season in the entire NFL since 1995. Below is a breakdown of the kicks that Oakland has blocked last year and how it stacked up with the rest of the NFL since 1995. Amazingly, **DL Denico Autry** blocked three FGs/PATs this season, the most by any player since 2011.

2015 RAIDERS BLOCKED FGs/PATs

Game	Type	Player
Week 1 vs. Cin.	PAT	Justin Tuck
Week 4 at Chi.	PAT	Denico Autry
Week 10 vs. Min.	FG	Keith McGill
Week 12 at Ten.	PAT	Denico Autry
Week 15 vs. GB	FG	Denico Autry

SINGLE-SEASON FG/PAT BLOCKS (SINCE 1995)

Team	Year	Blocks
Oakland	2015	5
Buffalo	2012	5
Arizona	2011	5
Chicago	2007	5
Buffalo	1996	5
Arizona	1995	5



STUFFING THE RUN

Since the Raiders returned to Oakland in 1995, the team has limited the opposition to less than two yards per carry in a game 14 times, including the Week 14 game at Denver last season. The 1.6 yards per carry allowed at Denver was the eighth time since 2012 that the Silver and Black have allowed an average of less than two yards per carry. Here is a look at the games:

Date	Opponent	Rushing Yards	Attempts	Avg.
12/16/12	Kansas City	10	10	1.0
12/21/14	Buffalo	13	13	1.0
12/13/15	at Denver	34	21	1.6
10/26/14	at Cleveland	39	25	1.6
09/10/12	San Diego	32	20	1.6
09/15/13	Jacksonville	34	19	1.8
10/27/13	Pittsburgh	35	19	1.8
10/06/13	San Diego	36	19	1.9



SPREADING IT AROUND

Last year, 14 different receivers caught a pass from either QBs Derek Carr or Matt McGloin. Oakland had at least eight different receivers in 12 of 16 games, nine different receivers eight times and 10 different receivers four times. Those who caught passes for the Silver and Black last year include WR Amari Cooper, WR Michael Crabtree, RB Roy Helu, Jr., WR Andre Holmes, RB Taiwan Jones, RB Latavius Murray, FB/RB Jamize Olawale, T Donald Penn, FB Marcel Reece, TE Mychal Rivera, WR Seth Roberts, TE Lee Smith, WR Rod Streater and TE Clive Walford.

2015 RAIDERS RECEIVERS

Date	Орр.	Different Receivers
9/13	vs. Cin.	10
9/20	vs. Bal.	10
9/27	at Cle.	8
10/4	at Chi.	7
10/11	vs. Den.	8
10/25	vs. SD	9
11/1	vs. NYJ	9
11/8	at Pit.	8
11/15	vs. Min.	10
11/22	at Det.	6
11/29	at Ten.	9
12/6	vs. KC	11
12/13	at Den.	4
12/20	vs. GB	7
12/24	vs. SD	9
1/3/16	at KC	8

- The Raiders completed touchdown passes to 10 different receivers in 2015, tying a franchise record shared by the 1983
 Raiders and the inaugural 1960 Raiders squad.
- This season, the Raiders had three different undrafted players (Andre Holmes, 4, Seth Roberts, 5 and Marcel Reece, 3) that ranked in the top eight in the league in touchdown receptions among all undrafted players, which was the most in the league.

300/100/100 CLUB

In Week 3's victory over the Cleveland Browns last year, **QB Derek Carr** (314 passing yards), **WR Amari Cooper** (134 receiving yards) and R**B Latavius Murray** (139 rushing yards) made some history. According to the NFL, no trio of players 25 years old or younger have produced more passing/rushing/receiving yards, respectively, as Carr, Murray and Cooper did in Week 3. Additionally, they are also just the 11th trio of teammates age 25 or younger to join the 300/100/100 club. Here is the list of teammates 25-years old or younger in the 300/100/100 club:

Year	Quarterback	Running Back	Wide Receiver
1975	Steve Grogan	Sam Cunningham	Russ Francis
1978	Jim Zorn	David Sims	Steve Largent
1986	Bernie Kosar	Kevin Mack	Webster Slaughter
1987	Don Majkowski	Kenneth Davis	Walter Stanley
1996	Tony Banks	Lawrence Phillips	Eddie Kennison
2003	Kyle Boller	Jamal Lewis	Travis Taylor
2006	J.P. Losman	Willis McGahee	Lee Evans
2008	Aaron Rodgers	DeShawn Wynn	Greg Jennings
2013	Geno Smith	Bilal Powell	Stephen Hill
2014	Teddy Bridgewater	Jerick McKinnon	Jarius Wright
2015	Derek Carr	Latavius Murray	Amari Cooper

WINNING WAYS

The Raiders are among the elite teams in NFL history, ranking among the top teams from 1963-2015 in winning percentage of teams playing at least 500 games. The Raiders rank ninth with a .544 percentage since Al Davis was named head coach and general manager in 1963.

NFL WINNING PERCENTAGE 1963-2015 (MIN. 500 GAMES)


Rank	<u>Team</u>	W	Ŀ	Ţ	Pct.
1.	Dallas Cowboys	471	336	3	.584
2.	Pittsburgh Steelers	459	343	8	.572
3.	Miami Dolphins	429	335	4	.561
4.	Minnesota Vikings	444	357	9	.554
5.	Denver Broncos	442	359	9	.552
6.	Green Bay Packers	440	356	14	.552
7.	NE Patriots	439	364	7	.547
8.	San Francisco 49ers	437	363	11	.546
9.	Oakland Raiders	435	364	11	.544

ROAD WARRIORS

The Raiders are among the top-performing road teams in NFL history. The Silver and Black rank fourth since 1963 with a .484 winning percentage in games away from home.

TOP ROAD RECORDS 1963-2015 (MIN. 300 GAMES)

Rank	<u>Team</u>	W	<u>L</u>	Ţ	Pct.
1.	Dallas Cowboys	208	196	1	.515
2.	Indianapolis Colts	201	201	2	.500
3.	San Francisco 49ers	195	207	3	.485
4.	Oakland Raiders	192	205	8	.484
5.	Miami Dolphins	186	198	1	.484
6.	Pittsburgh Steelers	189	212	4	.471
7.	New England Patriots	190	214	2	.470
8t.	Green Bay Packers	183	215	7	.460
8t.	Minnesota Vikings	183	215	6	.460
10.	Philadelphia Eagles	181	215	8	.458





RAIDERS OFF THE FIELD/INTERESTING FACTS

- General Manager Reggie McKenzie has an identical twin brother, Raleigh, who is a college scout for the team. He also has a son, Kahlil, who is a sophomore defensive lineman at Tennessee, his father's alma mater.
- Head Coach Jack Del Rio, who grew up in nearby Hayward, Calif., was a standout catcher on USC's baseball team, where he was teammates with Mark McGwire and Randy Johnson, and was drafted by the Toronto Blue Jays in 1981.
- Assistant linebackers coach Brent Vieselmeyer coached Jack Del Rio's son, Luke, when he was the head coach at Valor Christian High School in Highlands Ranch, Colo., when Luke was the team's starting quarterback. Vieselmeyer also coached current Raiders WR Max McCaffrey when he attended the school.
- QB Derek Carr is the brother of former No. 1 overall pick of the Houston Texans, David. The two brothers started a training facility for all athletes in Southern California called Carr Elite.
- DE Mario Edwards Jr.'s father played in the NFL for five seasons from 2000-04. He also currently works at Florida State, where Mario Jr. went to school.
- CB DJ Hayden suffered a scary injury in a practice during his final year at Houston. Hayden, who collided with a teammate, tore his inferior vena cava, the major vein that flows blood from the lower body to the heart. The injury is mostly associated with high-speed vehicle accidents.
- WR Andre Holmes' brother, Jason, is a member of St. Kilda Football Club of the Australian Football League.

- K Sebastian Janikowski is a former member of the Polish national under-17 soccer team and turned down various pro soccer offers to enroll at Florida State.
- T Donald Penn was a Raider fan growing up in Inglewood, Calif., going to Raiders games as a kid in Los Angeles.
- TE Mychal Rivera's sister, Naya, was an actress on the hit TV show "Glee."
- **DE Greg Townsend Jr.**'s father, Greg, played 12 seasons for the Raiders (1983-93, 97) and is the Raiders all-time leader with 107.5 career sacks.
- T Menelik Watson was born in Manchester, England and was raised there before attending Marist College to play basketball.



RAIDERS WIN/LOSS BREAKDOWN

	2015 Season				Jack Del Rio Career			
	Overall	vs. AFCW	Home	Road	Overall	vs. AFCW	Home	Road
Overall	7-9	3-3	3-5	4-4	78-81	18-8	45-33	33-48
On grass	7-8	3-3	3-5	4-3	71-60	18-8	45-33	26-27
On artificial surfaces	0-1	0-0	0-0	0-1	7-21	0-0	0-0	7-21
When scoring first	3-2	1-1	1-1	2-1	51-16	11-1	31-6	20-10
When opponent scores first	4-7	2-2	2-4	2-3	26-66	7-7	14-27	12-39
In overtime	1-0	1-0	1-0	0-0	6-2	1-0	4-1	2-1
When leading after first quarter	4-1	1-0	1-0	3-1	43-11	9-0	25-4	18-7
When leading at halftime	4-2	1-2	1-2	3-0	42-25	11-3	25-9	17-16
When leading after third quarter	5-3	1-1	2-1	3-2	47-22	12-2	23-11	24-11
When trailing after first quarter	1-6	1-1	0-3	1-3	19-54	5-5	8-22	11-32
When trailing at halftime	2-7	2-1	1-3	1-4	23-41	5-4	13-17	10-24
When trailing after third quarter	2-5	2-2	1-4	1-1	14-41	3-5	10-14	4-27
When tied at halftime	1-0	0-0	1-0	0-0	13-15	2-1	7-7	6-8
On Sunday	6-9	2-3	2-5	4-4	73-76	17-8	41-29	32-47
On Monday	0-0	0-0	0-0	0-0	3-3	0-0	3-2	0-1
On Thursday	1-0	1-0	1-0	0-0	1-2	1-2	1-2	0-0
On Saturday	0-0	0-0	0-0	0-0	1-0	0-0	0-0	1-0
Day games (before 5 p.m. PT)	6-9	2-3	2-5	4-4	71-73	16-8	38-27	33-46
Night games (after 5 p.m. PT)	1-0	1-0	1-0	0-0	7-8	2-0	7-6	0-2
When team had 100-yard rusher	2-0	0-0	1-0	1-0	40-16	5-0	23-3	17-13
When team had 100-yard receiver	5-2	1-0	2-1	3-1	22-19	6-4	13-9	9-10
When team had 300-yard passer	4-2	0-0	2-1	2-1	12-9	4-1	7-4	5-5
When opponent had 100-yard rushe		0-0	0-1	0-1	7-23	4-4	3-6	4-17
When opponent had 100-yard received	ver3-3	0-1	2-2	1-1	25-26	5-2	14-12	11-14
When opponent had 300-yard passe		2-0	1-0	3-1	17-12	5-1	9-6	8-4



KHALIL MACK

SILVER AND MACK



As the Raiders' first-round pick in the 2014 NFL Draft, **DE Khalil Mack** had lofty expectations in his rookie season and he met them all and more. Mack finished third in Associated Press Defensive Rookie of the Year voting, falling to St. Louis' DT Aaron Donald. Proving to be one of the NFL's best run defenders and generating pressure on

quarterbacks that didn't always show up on the stat sheet, Mack was selected to the Pro Football Writers of America, Sports Illustrated and NFL.com All-Rookie Teams.

In 2015, Mack significantly surpassed the totals from his rookle year. After setting a new career high with his fifth sack in Week 10, he more than tripled his career high in sacks.

KHALIL MACK CAREER STATS

Year	GP	GS	Total	Solo	Asst.	Sacks	Yds.	INTs	PD	FF
2014	16	16	84	59	25	4.0	29.0	0	4	1
2015	16	16	79	58	21	15.0	85.0	0	4	2
Totals	32	32	163	117	46	19.0	114.0	0	8	3 N

FIVE SACK GAME

Mack tied a franchise record set more than 32 years ago and set a career high with five sacks in Week 14 at Denver last year. His incredible performance matched Howie Long's five sacks on Oct. 2, 1983. Below is a look at the top single-game sack performances in franchise history:

Player	Sacks	Date
Khalil Mack	5.0	12/13/15
Howie Long	5.0	10/2/83
Kamerion Wimbley	4.0	11/10/11
Anthony Smith	4.0	9/12/93
Anthony Smith	4.0	10/18/92

Mack became the first player with five sacks in a game in which his team won by three points or fewer since sacks became and official stat in 1982. All of Mack's five sacks came in the second half against Denver, tying for the most sacks in a half since 1991. Here is a look at the most sacks in a half since 1991:

Player	Sacks	Date
Khalil Mack (Oak.)	5.0	12/13/15
Vonnie Holliday (GB)	5.0	12/22/02
10 Tied	4.0	-

Since sacks became and official stat in 1982, only six other players have recorded more than five sacks in a game in NFL history. Mack is the sixth player to record five sacks and one forced fumble in a game. The last player to do so was Aldon Smith for the San Francisco 49ers in 2012. Below is a look at the six players to record five sacks and one forced fumble in game:

Player	Date	Sacks	FF
Chuck Smith (Atl.)	10/12/97	5.0	3
Derrick Thomas (KC)	9/6/98	6.0	1
Vonnie Holliday (GB)	12/22/02	5.0	3
Osi Umenyiora (NYG)	9/30/07	6.0	2
Aldon Smith (SF)	11/19/12	5.5	2
Khalil Mack (Oak.)	12/13/15	5.0	1

SACK ATTACK

In Week 14 at Denver last year, Mack posted five sacks, the most in an NFL game this season, improving his season total to 14 sacks. With that performance, Mack jumped to the top of the NFL leaderboard in 2015 sacks. Mack added one more sack in Week 15 to finish the season with 15 sacks, good for second in the league.

2015 NFL SACK LEADERS

Player	Sacks
J.J. Watt (Hou.)	17.5
Mack (Oak.)	15.0
Ezekiel Ansah (Det.)	14.5
Carlos Dunlap (Cin.)	13.5
Chandler Jones (NE)	12.5

Mack is the 14th different Raider with 10 sacks in a season and the first to do so since 2006 (Derrick Burgess and Warren Sapp). His 15 sacks this season are the most by a Raider since 2005 and the third most in franchise history.

FRANCHISE SINGLE-SEASON SACK LEADERS

Player	Sacks	Year
Derrick Burgess	16.0	2005
Sean Jones	15.5	1986
Khalil Mack	15.0	2015

Most of Mack's production has come in the second half of the season, totaling 53 tackles (39 solo) with 11 sacks since Nov. 15, including three multi-sack games in Weeks 12-14.

Mack had a sack in four straight games from Week 12-15, tying the second longest streak by a Raider since 2001. The last Raider with a sack in four straight games was Desmond Bryant in 2012.

MULTI-SACK MACK

Mack notched at least two sacks in three straight games, making him the only NFL player to do so last season. His streak tied the second longest streak in the NFL since 2001.

MACK'S CAREER MULTI-SACK GAMES

Date	Opp.	Tackles	Solo	Asst.	Sacks	Yards
12/7/14	SF	4	2	2	2.0	14.0
09/27/15	at Cle.	3	2	1	2.0	11.0
11/29/15	at Ten.	5	3	2	2.0	13.0
12/6/15	KC	8	5	3	2.0	10.0
12/13/15	at Den.	7	6	1	5.0	32.0

Mack's five multi-sack games tie Anthony Smith (1991-92) for the most by a Raider through his first two seasons. He is also the first Raider with two sacks in three straight games since Derrick Burgess in 2006.

CLASS RANKINGS

After totaling just four sacks in his rookie year, Mack propelled himself near the top of his class in his sophomore campaign and is second among his 2014 draft class with 19.0 career sacks.

2014 NFL DRAFT CLASS SACK RANKINGS

Player	Sacks
Aaron Donald (StL.)	20.0
Khalil Mack (Oak.)	19.0
Aaron Lynch (SF)	12.5
Kony Ealy (Car.)	9.0



DEREK CARR

CARR AT THE HELM



QB Derek Carr was named the Raiders' starting quarterback heading into the 2014 season, becoming the first rookie QB in team history to start in Week 1. He has since become one the first Raiders offensive player to start 32 games over his first two seasons. Praised for his poise and maturity as a young signal caller, Carr has already shown growth in a number of key areas. Here is a

look at his career statistics:

DEREK CARR CAREER STATISTICS

Year	GP/GS.	W-L	Cmp.	Att.	%	Yards	TDs	INTs	Rtg.
2014	16/16	3-13	348	599	58.1	3,270	21	12	76.6
2015	16/16	7-9	350	573	61.1	3,987	32	13	91.1
Career	32/32	10-22	698	1,172	59.6	7,257	53	25	83.7

Carr has orchestrated five fourth-quarter/overtime comebacks and game-winning drives in his career, including four in 2015:

- 17-play, 80-yard TD drive (7:21) vs. Kansas City on Nov. 20, 2014 (9-yard TD to James Jones).
- 9-play, 80-yard TD drive (1:44) vs. Baltimore on Sept. 20, 2015 (12-yard TD to Seth Roberts).
- 9-play, 90-yard TD drive (3:20) at Tennessee on Nov. 29, 2015 (12-yard TD to Seth Roberts).
- 3-play, 11-yard drive (0:16) at Denver on Dec. 13, 2015 (16-yard TD to Mychal Rivera).
- 15-play, 67-yard drive (6:55) in overtime vs. San Diego on Dec. 24, 2015 (31-yard Sebastian Janikowski FG).

RISING TO THE TOP

In only his second NFL season, **QB Derek Carr**'s statistics put him near the top of many of the NFL's passings lists. Here is where he stands in several major passing categories:

Category	Carr	2015 Rank
Passing TDs	32	T-7th
25+ Yard Completions	34	7th
TD/Attempt %	5.58	7th
Attempts	573	9th
Completions	350	10th
Passing Yards	3,987	13th
TD:INT Ratio	2.46	14th

TOUCHDOWN LEADER

Carr threw a career-high 32 TD passes last season, averaging two TDs per start. He threw TDs on 5.58 percent of his 573 attempts on the year, which was the seventh best TD percentage in the league in 2015. Carr finished the year just two TDs shy of the Raiders franchise record, currently held by Daryle Lamonica (34 in 1969). Here is where Carr ranked in TD passes in 2015:

2015 TOUCHDOWN PASSES

Rank	Player	Team	TDs
1.	Tom Brady	New England	36
T-2.	Blake Bortles	Jacksonville	35
T-2.	Eli Manning	N.Y. Giants	35
T-2.	Cam Newton	Carolina	35
T-2.	Carson Palmer	Arizona	35
6.	Russell Wilson	Seattle	34
T-7.	Derek Carr	Oakland	32
T-7.	Drew Brees	New Orleans	32
T-7.	Matthew Stafford	Detroit	32

MOST IMPROVED RATING

The success of a young signal caller is often measured by his improvements from Year 1 to Year 2. After posting one of the most prolific rookie campaigns in NFL history, Carr has made the fifth biggest year-to-year improvement among quarterbacks who have started at least 10 games in each of the last two seasons.

MOST IMPROVED PASSER RATING FROM 2014 TO 2015

Player	Team	2015 Rtg.	2014 Rtg.	Difference
Andy Dalton	Cin.	106.3	83.5	+22.8
Blake Bortles	Jac.	88.2	69.5	+18.7
Cam Newton	Car.	99.4	82.1	+17.3
Russell Wilson	Sea.	110.1	95.0	+15.1
Derek Carr	Oak.	91.1	76.6	+14.5

THROWING FOR SIX

Carr has enjoyed one of the most prolific starts to a career in NFL history, especially when it comes to finding the end zone. His 53 TDs are the second most by any NFL player through his first wo seasons, trailing only Dan Marino (68). His 53 TDs are also tied for the ninth most in the NFL since 2014.

TOUCHDOWN PASSES THROUGH FIRST TWO NFL SEASONS

Rank	Player	Years	TDs
1.	Dan Marino (Mia.)	1983-84	68
2.	Derek Carr (Oak.)	2014-15	53
T-3.	Peyton Manning (Ind.)	1998-99	52
T-3.	Russell Wilson (Sea.)	2012-13	52
5.	Carson Palmer (Cin.)	2004-05	50

- Carr is the fourth QB with 20 TD passes and 3,200 passing yards in back-to-back seasons to begin a career, joining Andy Dalton, Andrew Luck and Peyton Manning.
- He is one of seven players in NFL history with 30 passing TDs and 3,500 passing yards in either of his first two NFL seasons.
 Before Carr, no Raider had accomplished the feat in any year of his career.

Multi-TD Master

- Carr's 17 multi-TD games are tied with Carson Palmer for the second most by a player through his first two seasons.
- Carr's seven three-TD games are tied for fourth most by a player through his first two seasons (Daunte Culpeper, Peyton Manning and Fran Tarkenton).
- Carr's three four-TD games are tied for the third most by a player through his first two NFL seasons (Jeff Garcia and Mark Rypien).

AIR ATTACK

Carr fell short of the 4,000-yard milestone by just 13 yards, throwing for a career-high 3,987 passing yards in 2015. That total ranks Carr third in franchise history behind only Rich Gannon (4,689 in 2002) and Carson Palmer (4,018 in 2012).

Rank	Player	Year	Passing Yards
1.	Rich Gannon	2002	4,689
2.	Carson Palmer	2012	4,018
3.	Derek Carr	2015	3,793
4.	Jeff George	1997	3,917
5.	Rich Gannon	1999	3,840
6.	Rich Gannon	2001	3,828
7.	Kerry Collins	2005	3,759



DEREK CARR

SEVEN 300-YARD GAMES

Carr has eclipsed the 300-yard mark seven times, more than any other Raider through his first two seasons and tied for fifth most through a player's first two NFL seasons. The Raiders were 4-2 last season when Carr reaches the 300-yard milestone.

CARR'S 300-YARD PASSING GAMES

Date	Орр.	Yards	Att./Cmp.	TDs	Passer Rtg.	Result
9/20/15	Bal.	351	30/46	3	100.9	W, 37-33
11/1/15	NYJ	333	23/36	4	130.9	W, 34-20
11/29/1	5 at Ten.	330	24/37	3	120.3	W, 24-21
10/26/1	4 at Cle.	328	34/54	1	86.0	L, 13-23
9/27/15	at Cle.	314	20/32	2	115.9	W, 27-20
11/15/1	5 Min.	302	29/43	2	83.7	L, 14-30,00
11/8/15	at Pit.	301	24/44	4	96.9	L, 35-38

- Carr's six 300-yard games are tied for seventh in the NFL in 2015 and tied for the second most in a season in team history.
- From Weeks 8-10, threw for 300 yards in three straight games, tying the second longest streak in team history. He also became the third Raiders QB with 300 yards and two TDs in three straight games.
- Carr became the first Raiders rookie to throw for 300 yards in a game on Oct. 26, 2014 at Cleveland (328 yards).

KEEPING IT 100

Carr has posted passer ratings of at least 100 points in seven games (6-1 record; 5-0 in 2015). He has posted ratings of at least 130 points in three games, the most of any Raider through two seasons.

CARR'S 100-PLUS PASSER RATING GAMES

Date Opp.	Passer Rtg.	Yards	TDs	INTs	Result
12/07/14* SF	140.2	254	3	0	W, 24-13
10/25/15 [^] at SD	137.7	289	3	0	W, 37-29
11/01/15 NYJ	130.9	333	4	0	W, 34-20
11/29/15 at Ten.	120.3	330	3	0	W, 24-21
09/27/15 at Cle.	115.9	314	2	0	W, 27-20
10/12/14 SD	107.7	282	4	1	L, 28-31
09/20/15 Bal.	100.9	351	3	1	W, 37-33

- * 7th highest rating in franchise history
- * 4th highest by first-year player since 1970 AFL-NFL merger
- ^ 7th highest road rating in franchise history
- In Weeks 8 (at SD) and 9 (vs. NYJ), Carr became the first Raider since 1980 to post ratings of 130 points in back-to-back starts.

LEADING THE CLASS

As a rookie in 2014, Carr led his draft class in completions (348), passing yards (3,270) and touchdowns (21). His prolific rookie campaign ranks among the best in NFL annals. In his second season, he continued to excel compared to both the 2014 draft class and the NFL in general.

Category	Carr	2014 Class Rank	Carr (2014)	All-time Rookie Rank
Completions	698	1st	348	2nd
Passing Yards	7,257	2nd	3,270	11th
Passing TDs	53	1st	21	T-6th
QB Rating	83.7	2nd*	76.6	9th^

*Minimum five QB starts ^Minimum 400 attempts

GOING DEEP

In 2015, Carr led the NFL with 13 TD passes of 25-or more yards. His 34 completions of 25-plus yards ranked seventh in the league this year. Two of Carr's receivers, WR Michael Crabtree (six TDs, T-1st) and WR Amari Cooper (four TDs, T-7th) rank near the top of the league in 25-yard TDs.

TOUCHDOWN PASSES OF 25+ YARDS

Player	Team	TDs	Comp.	Yds.
Derek Carr	Oakland	13	34	1,233
Russell Wilson	Seattle	12	32	1,143
Eli Manning	N.Y. Giants	12	33	1,399
Aaron Rodgers	Green Bay	11	39	1,298
Tyrod Taylor	Buffalo	10	30	1,124
Drew Brees	New Orleans	10	36	1,390
Cam Newton	Carolina	10	31	1,152

SCORING IN BUNCHES

Carr increased his scoring productivity in his second season, throwing 32 TD passes in 16 starts. Here is a brief look at how Carr stacked up to the rest of the league in terms of multi-scoring games in 2015:

Two-TD Passing Games	11	T-3rd
Three-TD Passing Games	5	T-4th
Four-TD Passing Games	2	T-6th

HIGHLY RATED

In 2015, Carr emerged as one of the league's leading passers. His passer rating improved by 14.5 points from his rookie season, helping him post the seventh best rating in franchise history in 2015*. Here is how Carr's 2015 season ranks among the best passing campaings in Raiders team history:

RAIDERS SINGLE-SEASON PASSER RATING

Rank	Player	Year	TD/INT	Rating
1.	Ken Stabler	1976	27/17	103.4
2.	Rich Gannon	2002	26/10	97.3
3.	Rich Gannon	2001	27/9	95.5
4.	Ken Stabler	1974	26/12	94.9
5.	Rich Gannon	2000	28/11	92.4
6.	Jeff George	1997	29/9	91.2
7.	Derek Carr	2015	32/13	91.1

*Note: Min. 14 attempts/team game.

FRANCHISE ELITE

Carr threw 32 TD passes in 2015, giving him the second most TD passes in a season in franchise history behind Daryle Lamonica's 34 TDs in 1969. Lamonica also threw 30 TDs in 1967, making he and Carr the only Raiders to throw 30-plus TD passes in a season.

RAIDERS 30+ TD PASSING SEASONS

	TO TIDE LITE OF THE TAX TO SELECT TO					
Rank	Player	Year	TDs			
1.	Daryle Lamonica	1969	34			
2.	Derek Carr	2015	32			
3.	Daryle Lamonica	1967	30			



AMARI COOPER

FIRST-ROUNDER



WR Amari Cooper was tabbed as the Raiders' firstround draft pick in the 2015 NFL Draft and the fourth-overall selection. He was the highest wide receiver taken in the draft and the first receiver taken by Oakland in the first round since 2009. After enjoying one of the most dominant careers a wide receiver has ever had at the college level, Cooper

saw that success translate to the NFL, as he became the first Raiders rookie to ever reach 1,000 receiving yards. Cooper also holds the franchise records for receptions and 100-yard games (five) by a rookie.

AMARI COOPER 2015 STATISTICS

 GP
 GS
 Rec.
 Yds.
 Avg.
 Lg.
 TD
 YAC

 16
 15
 72
 1,070
 14.9
 68t
 6
 386

AMARI COOPER 2015 ROOKIE RANKINGS

Rec. 1st Yds. Avg. TD YAC (WRs) 2nd T-1st 1st

2015 NFL RANKINGS

Rec. 7ds. 22nd T-28th 12th

Age Not a Factor

- In Week 2, Cooper became the youngest Raiders wide receiver and second youngest player in franchise history to catch a TD pass.

FIVE 100-YARD GAMES

Cooper posted five 100-yard outings, a franchise rookie record and tied with Keenan Allen (2013) for the most by any player 21-years-old or younger.

His five 100-yard games are tied for the second most by a rookie since the 1970 AFL-NFL merger (leader: Odell Beckham Jr., seven in 2014).

Cooper is the third rookie since 1970 with four 100-yard games through his team's first 11 contests.

Cooper became the first NFL rookie since 1961 (Mike Ditka) with three 100-yard receiving games in his team's first six games.

Cooper joins DeSean Jackson (2008) as the only NFL rookies in the past 30 years with two 100-yard receiving games in their team's first three games.

In Week 3 at Cleveland (8 rec., 134 yds), Cooper became the first Raiders rookie with 100 receiving yards in back-to-back games since James Jett (Nov. 21-28, 1993).

EXPLOSIVE AFTER CATCH

In 2015, Cooper ranked 12th among NFL WRs in yards after catch (YAC) with 386 and ranks 18th among WRs in yards after contact with 112, according to TruMedia.

- Cooper had the most yards after catch (386) and second most yards after contact (112) of any rookie wide receiver in 2015.
- Cooper is tied for the sixth most yards after catch by a rookie WR since 2001.

21 OR YOUNGER

Cooper was 21 years old for the duration of his rookie season, making him one of the most electric receivers his age to play in the NFL. He holds the all-time record for receptions by a wide receiver 21 or younger.

- Cooper's 72 receptions are the most ever by a wide receiver 21 or younger. Only RB Reggie Bush (88) and TE Aaron Hernandez (74) posted more.

Cooper's 1,070 receiving yards are the second most by any NFL player 21 or younger, trailing Randy Moss' 1,313 yards in 1998.
Cooper's six receiving touchdowns are tied for the eighth most by an NFL player 21-or-younger (record: Randy Moss, 17, 1998).

RECORD RECEPTION PACE

Cooper caught a pass in each of his first 12 games and set the franchise record for rookie receptions in just eight games, passing Zach Miller's mark of 44 in 2007 (16 games). Cooper's 70 receptions ranks tied for 14th among NFL rookies since the 1970 merger:

RECEPTIONS BY ROOKIE SINCE 1970

	Rank	Player	Team	Year	Receptions
L	12th	Kelvin Benjamin	Car.	2014	73
	√13th	Keenan Allen	SD	2013	71
	T-14th	Amari Cooper	Oak.	2015	70
	T-14th	Dwayne Bowe	KC	2007	70
	T-14th	Marques Colston	NO	2006	70

- Cooper is the only NFL rookie WR with at least four receptions in each of his team's first nine games, and 11 of his team's first 12 games.
- Cooper went nine straight games with at least four receptions, tied for the third longest streak by a rookie since 2001.
- Cooper is the second rookie since 1960 with eight five-reception games through his team's first 11 contests.
- Cooper has four seven-reception games, tied for third most by a rookie through 11 games since 1960.

ALL-TIME PRODUCTION

Cooper needed only 11 games to break the franchise rookie receiving record, previously held by James Jett (771) in 1993. In Week 15, he became the first rookie in team history to eclipse 1,000 receiving yards, and the first Raider since Randy Moss in 2005.

RECEIVING YARDS BY ROOKIE SINCE 1970 AFL-NFL MERGER

Rank	Player	Team	Year	Rec. Yds	Rec.
1st	Anguan Boldin	Ari.	2003	1,377	101
2nd	Randy Moss	Min.	1998	1,313	69
3rd	Odell Beckham Jr.	NYG	2014	1,305	91
4th	Michael Clayton	TB	2004	1,193	80
5th	Terry Glenn	NE	1996	1,132	90
6th	Bill Brooks	Ind.	1986	1,131	65
7th	Amari Cooper	Oak.	2015	1,070	72

- Cooper led all 2015 rookies with six 40-yard receptions, 16 20yard receptions and is tied for the lead with four 20-yard TDs.
- Cooper totaled 75 receiving yards seven times, tied for fifth most by a rookie since the 1970 merger.



MICHAEL CRABTREE

'CRAB' CROSSES THE BAY



When the Raiders signed **WR Michael Crabtree** in April 2015, they immediately upgraded their offense with a proven performer. After being selected by the San Francisco 49ers in the first round (10th overall) of the 2009 NFL Draft, Crabtree has caught at least one pass in each of his 94 games played. Before joining the NFL ranks,

"Crab" turned in one of the most prolific receiving careers in college football history, winning the Biletnikoff Award - given to the nation's most outstanding wide receiver - in each of his two seasons at Texas Tech. He was the first and only player to win the coveted award twice.

Career Highlights

- Became the first 49ers player since WR Terrell Owens in 2003 to post a 1,000-yard receiving season, tallying a career year in 2012 with 85 receptions for 1,105 yards and nine touchdowns.
- Registered two 100-yard receiving games in the 2012 postseason with three touchdown receptions.
- Has registered at least three receptions in 81 of his 94 career games, and at least four recpetions in 65 of his 94 career games.

Awards and Honors

Named to USA Today's All-Joe Team in 2012.

Career Statistics

Cuicci	Julijuics							
Year	Team	GP	GS	Rec.	Yds.	Avg.	Lg.	TD
2009	SF	11	11	48	625	13.0	50	2
2010	SF	16	15	55	741	13.5	60t	6
2011	SF	15	14	72	874	12.1	52t	4
2012	SF	16	16	85	1,105	13.0	49t	9
2013	SF	5	5	19	284	14.9	60	1
2014	SF	16	16	68	698	10.3	51	4
2015	Oak.	16	15	85	922	10.8	38t	9
Totals		95	92	432	5,249	12.2	60t	35

'CRAB' STACKS UP

Crabtree finished 2015 as the Raiders' leader in receptions (85) and receiving TDs (nine) last season, and those figures have him ranked near the top of the NFL in several receiving categories. Here is how Crabtree stacked up against the rest of the league in 2015.

2015 RECEPTION LEADERS

Rank	Player	Team	Receptions
T-12th	Jeremy Maclin	KC	87
T-12th	Jordan Reed	Was.	87
14th	A.J. Green	Cin.	86
T-15th	Michael Crabtree	Oak.	85
T-15th	Jordan Matthews	Phi.	85

2015 RECEIVING TOUCHDOWN LEADERS

Rank	Player	<u>Team</u>	Rec. TDs
T-14th	Michael Crabtree	Oak.	9
T-14th	Gary Barnidge	Cle.	9
T-14th	Brandin Cooks	NO	9
T-14th	Larry Fitzgerald	Ari.	9
T-14th	Calvin Johnson	Det.	9
T-14th	Sammy Watkins	Buf.	9

'CRAB' IN 2015

2015 Highlights

- In Week 2, Crabtree (nine rec., 111 yards) and **WR Amari Cooper** (seven rec., 109 yards) became the first pair of Raiders receivers to each post 100 receiving yards and a touchdown in a game since 2005.
- In Week 8 (seven rec., 102 yards, 1 TD) and Week 9 (seven rec., 108 yards, two TDs), Crabtree recorded back-to-back100-yard games within the same regular season for the first time in his career.
- From Weeks 7-9, caught four TD passes, with at least one TD reception in three straight games for the second time in his career.

85 Receptions

- His 85 receptions rank tied for 15th in the NFL and ninth in the AFC.
- He is the fifth different player and the third different wide receiver with 85 receptions in a season for the Raiders, and the first since 2002 (Jerry Rice and Charlie Garner).

Nine TDs; Six TDs of 25-Plus Yards

- Crabtree is the first Raiders player with nine receiving TDs in a season since Tim Brown (nine) in 2001.
- His six TD catches of 25-plus yards tied with Odell Beckham Jr. (NYG) and Brandin Cooks (NO) for the most in the NFL in 2015.

3 Receptions in Every Game; 4 in 15 Straight

- One of only two NFL players with at least three receptions in all 16 games in 2015. The other player is Julio Jones (Atl.).
- Is the first Raider with four catches in at least 15 games in a season. He did so in each of the team's first 15 games.
- In Week 13, Crabtree became the first Raiders player with at least four receptions in 12 straight games to begin a season.

4 Receptions in 16 Straight

- Crabtree had hauled in at least four passes in 16 straight games from Dec. 28, 2014 - Dec. 24, 2015, which was the third longest active streak in the NFL when it was snapped in Week 17 at Kansas City.

4 Receptions and 50 Yards in 7 Straight

- From Week 4 (at Chicago) to Week 11 (at Detroit), Crabtree posted four receptions and 50 receiving yards in seven straight games.
- The streak was the second longest in team history (Tim Brown).
 Brown did his over two seasons, making Crabtree's streak the longest within a season in team history.

50 Yards in 7 Straight

- From Week 4 (at Chicago) to Week 11 (at Detroit), Crabtree became the eighth Raider with 50 receiving yards and seven straight games. He was the first Raider to do so since Jerry Rice (nine straight) from 2001-02.
- His streak was the longest by a Raider within a single season since 1985 (Dokie Williams, eight).



SEBASTIAN JANIKOWSKI

ALL-TIME RAIDER

In Week 5 last year vs. Denver, **K Sebastian Janikowski** passed Hall of Famer and former Raiders WR Tim Brown and moved into first place on the Raiders' all-time games played list. Janikowski, who has played in 252 games, was originally drafted by the team in the first round (17th overall) of the 2000 NFL Draft. Since 2000, Janikowski has missed only four games over his career (two in 2000, one in 2001 and one in 2011). Including postseason play, Janikowski has played in 258 games in Silver and Black for his career.

In Week 15, Janikowski became the ninth NFL player and the only active player to reach 250 regular season games played with a single team.

Moving up the all-time games played list for a franchise as historic as the Raiders takes longevity, and Janikowski has it. Here is the top four Raiders on the all-time games played list heading into this week's game:

Rank	Player	Years	Games
1.	Sebastian Janikowski	2000-15	252
2.	Tim Brown	1988-2003	240
3.	Gene Upshaw	1967-81	217
4.	Jim Otto	1960-74	210

HITTING FROM A DISTANCE

Known for his booming leg, **K Sebastian Janikowski** is in historic company when it comes to long-distance field goals. He finishes 2015 with 52 field goals from 50-plus yards out, tied with Jason Hanson for the NFL's all-time record.

In Week 11 of 2015 at Detroit, Janikowski connected on a 56-yard field goal for his third 50-yarder of the season. He has now connected on at least three field goals of 50-plus yards in an NFL-record 10 straight seasons (2006-15).

In his 16 NFL seasons, Janikowski has made at least two field goals of 50-or-more yards 12 times. His career percentage from 50-plus yards is 56.5 percent (52-of-92), including connecting on 4-of-5 (80.0 percent) from distance in 2015.

Player	NFL Seasons	50+ FGs
Sebastian Janikowsk	i 16	52
Jason Hanson	21	52
John Kasay	20	42
Morten Andersen	25	40
Jason Elam	17	39
	Sebastian Janikowsk Jason Hanson John Kasay Morten Andersen	Sebastian Janikowski16Jason Hanson21John Kasay20Morten Andersen25



GAME-WINNERS

In Week 16 of last year, Janikowski kicked his first game-winning field goal since 2012. His 31-yard field goal in overtime on Dec. 24, 2015 marked his 14th career game-winning field goal, and his sixth in overtime. Below are Janikowski's career game-winning field goals:

Date	Opp.	Dist.	Time Left	Final
10/15/00	at KC	43	0:25	20-17
10/29/00	at SD	24	0:13	15-13
09/09/01	at KC	31	0:15	27-24
09/14/03	Cin.	39	0:09	23-20
09/28/03	SD	46	*5:01	34-31
11/07/04	at Car.	19	0:06	27-24
11/20/05	at Was.	19	1:08	16-13
10/19/08	NYJ	57	*2:30	16-13
11/22/09	Cin.	33	0:15	20-17
11/07/10	KC	33	*12:07	20-20
12/24/11	at KC	36	*12:47	16-13
09/23/12	Pit.	43	0:00	34-31
10/21/12	Jac.	40	*12:54	26-23
12/24/15	SD	31	*8:05	23-20
737	*Den	otes overt	ime	

RACKING UP THE POINTS

K Sebastian Janikowski is the Raiders' all-time scoring leader with 1,675 career points, which ranks 15th on the NFL's all-time scoring list.

Janikowski has posted nine seasons of 100-or-more points in his career, including a personal- and franchise-high 142 in 2010. He has never totaled less than 70 points in any campaign.

He has scored in at least 80 consecutive games twice in his career, tallying at least one point in 93 straight games from 2000-05 and 83 straight games from 2009-14.

As a rookie in 2000, Janikowski set the franchise's rookie scoring record with 112 points.

PINPOINT ACCURACY

K Sebastian Janikowski has been nearly automatic throughout his career, connecting on 80.2 percent of his career field goal attempts, which is the 12th best field goal percentage of any kicker with at least 400 career field goal attempts.

Including 2015, Janikowski's career boasts 10 seasons with at least an 80 percent field goal conversion rate, including a high of 91.2 percent in 2012, when he was named a first alternate for the Pro Bowl.

Janikowski connected on 225 straight extra point attempts from Dec. 14, 2008 - Dec. 6, 2015, including his last year at the new extra point attempt distance. He finished 2015 with a 38-of-39 mark (97.4 percent) on extra points.







ROSTERS



DEPTH CHART

0	F	F	E	N	S	E
---	---	---	---	---	---	---

I	WR	15	Michael Crabtree	10	Seth Roberts	80	K.J. Brent		
I	LT	72	Donald Penn	73	Matt McCants				
I	LG	70	Kelechi Osemele	76	Jon Feliciano				
I	С	61	Rodney Hudson	67	Oni Omoile				
I	RG	66	Gabe Jackson	74	Vadal Alexander	65	Mitch Bell		
I	RT	71	Menelik Watson	77	Austin Howard	79	Denver Kirkland		
I	TE	86	Lee Smith	88	Clive Walford	81	Mychal Rivera	85	Ryan O'Malley
I								84	Jake McGee
I	WR	89	Amari Cooper	18	Andre Holmes	16	Johnny Holton	19	Jaydon Mickens
I								17	Marvin Hall
I	QB	4	Derek Carr	14	Matt McGloin	8	Connor Cook		
I	RB	28	Latavius Murray	22	Taiwan Jones	33	DeAndré Washington	46	Jalen Richard
l								34	George Atkinson III
I	FB	49	Jamize Olawale	45	Marcel Reece				

DEFENSE

DE	97 Mario Edwards Jr.	96 Denico Autry		
DT	95 Jihad Ward	92 Stacy McGee	69 Drew Iddings	
NT	78 Justin Ellis	90 Dan Williams	75 Darius Latham	60 Derrick Lott
DE	52 Khalil Mack	47 James Cowser	63 Branden Jackson	94 Greg Townsend Jr.
SLB	51 Bruce Irvin	91 Shilique Calhoun	54 Korey Toomer	
MLB	50 Ben Heeney	57 Cory James	55 John Lotulelei	44 Kyrie Wilson
WLB	53 Malcolm Smith	58 Neiron Ball	56 Daren Bates	
LCB	29 David Amerson	25 DJ Hayden	31 Neiko Thorpe	32 Antonio Hamilton
RCB	21 Sean Smith	38 TJ Carrie	23 Dexter McDonald	40 Kenneth Durden
FS	27 Reggie Nelson	20 Nate Allen	41 Brynden Trawick	
SS	42 Karl Joseph	35 Dewey McDonald	39 Keith McGill	

SPECIAL TEAMS

ı	Р	/	Marqueπe King						
l	K	11	Sebastian Janikowski						
l	Н	7	Marquette King						
l	LS	59	Jon Condo						
l	KR	22	Taiwan Jones	33	DeAndré Washington	46	Jalen Richard	34	George Atkinson III
	PR	38	TJ Carrie	33	DeAndré Washington	19	Jaydon Mickens		-

<u>Underline</u>: Rookie [Brackets]: Injured

PRONUNCIATION GUIDE



NUMERICAL ROSTER

	<u> </u>			100						
<u>No.</u>	Name Derek Carr	Pos.	Ht. 6-3	Wt. 215	Birthdate	Age 25	Exp. 3	School Fresno State	Hometown	Acq. D2-'14
7	Marguette King	QB P	6-3 6-0	195	03/28/91 10/26/88	25 27	5 5	Fort Valley State	Bakersfield, Calif. Macon, Ga.	FA-'12
8	Connor Cook	QВ	6-4	217	01/29/93	23	Ř	Michigan State	Hinckley, Ohio	D4-'16
10	Seth Roberts	ŴR	6-2	195	02/22/91	25	2	West Alabama	Moultrie, Ga.	FA-'14
11	Sebastian Janikowski	K	6-1	265	03/02/78	38	17	Florida State	Daytona Beach, Fla.	D1-'00
14	Matt McGloin	QB	6-1	210	12/02/89	26	4 8	Penn State	Scranton, Pa.	FA-'13
15 16	Michael Crabtree Johnny Holton	WR WR	6-1 6-1	215 188	09/14/87 08/22/91	28 25	8 R	Texas Tech Cincinnati	Dallas, Texas Miami, Fla.	UFA-'15 (SF) FA-'16
17	Marvin Hall	WR	5-10	190	04/10/93	23	R	Washington	Los Angeles, Calif.	FA-16
18	Andre Holmes	WR	6-4	210	06/16/88	28	5	Hillsdale	Elk Grove, III.	W-'13 (NE)
19	Jaydon Mickens	WR	5-10	174	04/21/94	22	R	Washington	Los Angeles, Calif.	FA-'16
20	Nate Allen	S	6-0	210	11/30/87	28	7	South Florida	Cape Coral, Fla.	UFA-'15 (Phi.)
21 22	Sean Smith Taiwan Jones	CB RB	6-3 6-0	220 195	07/14/87 07/26/88	29 28	8 6	Utah Eastern Washington	Pasadena, Calif. Antioch, Calif.	UFA-'16 (KC) D4b-'11
23	Dexter McDonald	CB	6-1	200	11/30/91	24	2	Kansas	Kansas City, Mo.	D7c-'15
25	DJ Hayden	CB	5-11	190	06/27/90	26	4	Houston	Houston, Texas	D1-'13
27	Reggie Nelson	S	5-11	210	09/21/83	32	10	Florida	Melbourne, Fla.	UFA-'16 (Cin.)
28	Latavius Murray	RB	6-3	230	01/18/90	26	4	UCF	Nedrow, N.Y.	D6b-'13
29 31	David Amerson Neiko Thorpe	CB CB	6-1 6-1	205 200	12/08/91 02/01/90	24 26	4 4	North Carolina State Auburn	Greensboro, N.C. Tucker. Ga.	W-'15 (Was.) FA-'14
32	Antonio Hamilton	CB	6-0	188	01/24/93	23	R	South Carolina State	Johnston, S.C.	FA-14 FA-116
33	DeAndré Washington	RB	5-8	204	02/22/93	23	Ŕ	Texas Tech	Missouri City, Texas	D5-'16
34	George Atkinson III	RB	6-1	220	11/29/92	23	1	Notre Dame	Stockton, Calif.	FA-'15
35	Dewey McDonald	S	6-0	220	06/10/90	26	2	California (Pa.)	Ranson, W.Va.	FA-'15
38 39	TJ Carrie Keith McGill	CB DB	6-0 6-3	205 210	07/28/90 03/09/89	26 27	3 3	Ohio Utah	Antioch, Calif.	D7a-'14 D4b-'14
39 40	Kenneth Durden	CB	6-3 6-1	182	05/16/92	24	R R	Youngstown State	La Mirada, Calif. Valdosta, Ga.	FA-'16
41	Brynden Trawick	S	6-2	225	10/23/89	26	4	Troy	Marietta, Ga.	FA-'16
42	Karl Joseph	Š	5-10	207	09/08/93	22	Ŕ	West Virginia	Orlando, Fla.	D1-'16
44	Kyrie Wilson	LB	6-2	228	11/05/92	23	R	Fresno State	Bakersfield, Calif.	FA-'16
45	Marcel Reece	FB	6-1	250	06/23/85	31	7	Washington	Inglewood, Calif.	FA-'08
46 47	Jalen Richard James Cowser	RB LB/DE	5-8 6-3	207 247	10/15/93 09/13/90	22 25	R R	Southern Mississippi Southern Utah	Alexandria, La. Fruit Heights. Utah	FA-'16 FA-'16
49	Jamize Olawale	FB/RB	6-1	240	04/17/89	27 27	4	North Texas	Long Beach, Calif.	FA-'12
50	Ben Heeney	LB	6-0	230	05/13/92	24	2	Kansas	Hutchinson, Kan.	D5a-'15
51	Bruce Irvin	LB	6-3	250	11/01/87	28	5	West Virginia	Atlanta, Ga.	UFA-'16 (Sea.)
52	Khalil Mack	DE	6-3	250	02/22/91	25	3	Buffalo	Fort Pierce, Fla.	D1-'14
53 54	Malcolm Smith Korey Toomer	LB LB	6-0 6-2	225 235	07/05/89 12/09/88	27 27	6 3	USC Idaho	Northridge, Calif.	UFA-'15 (Sea.) FA-'15
55	John Lotulelei	LB	5-11	235	12/04/91	24	4	UNLV	Las Vegas, Nev. Kihei. Hawaii	FA-15 FA-'15
56	Daren Bates	LB	5-11	225	11/27/90	25	4	Auburn	Olive Branch, Miss.	FA-'16
57	Cory James	LB	6-1	229	05/22/93	23	R	Colorado State	Del Rio, Texas	D6-'16
58	Neiron Ball	LB	6-3	235	08/20/92	24	2	Florida	Jackson, Ga.	D5b-'15
59	Jon Condo	LS	6-3	240	08/26/81	35	10	Maryland	Philipsburg, Pa.	FA-'06
60 61	Derrick Lott Rodney Hudson	DT C	6-4 6-2	315 300	06/18/90 07/12/89	26 27	1 6	Tennessee-Chattanooga Florida State	Kennesaw, Ga. Mobile, Ala.	FA-'16 UFA-'15 (KC)
63	Branden Jackson	DL	6-4	268	11/11/92	23	Ř	Texas Tech	McKeesport, Pa.	FA-'16
65	Mitch Bell	G	6-3	345	09/12/92	23	1	Louisiana Tech	Houston, Texas	FA-'15
66	Gabe Jackson	G	6-3	335	07/12/91	25	3	Mississippi State	Liberty, Miss.	D3-'14
67 69	Oni Omoile	G	6-2 6-5	310	06/24/93	23 23	R R	Iowa State	Coppell, Texas	FA-'16 FA-'16
70	Drew Iddings Kelechi Osemele	DL G/T	6-5	290 330	03/16/93 06/24/89	23 27	5	South Dakota Iowa State	Rapid City, S.D. Houston. Texas	UFA-'16 (Bal.)
70 71	Menelik Watson	T	6-5	315	12/22/88	27	4	Florida State	Manchester, England	D2-'13
72	Donald Penn	Ť	6-4	315	04/27/83	33	11	Utah State	Inglewood, Calif.	FA-'14
73	Matt McCants	Ţ	6-6	310	08/18/89	27	4	UAB	Mobile, Ala.	FA-'13
74 75	Vadal Alexander	G	6-5	326	03/23/94	22	R	LSU Indiana	Buford, Ga.	D7-'16 FA-'16
75 76	Darius Latham Jon Feliciano	DT G/C	6-4 6-4	306 325	11/09/94 02/10/92	21 24	R 2	Miami (Fla.)	Indianapolis, Ind. Davie, Fla.	D4-'15
77	Austin Howard	T	6-7	330	03/22/87	29	7	Northern Iowa	Davenport, Iowa	UFA-'14 (NYJ)
78	Justin Ellis	DT	6-2	335	12/27/90	25	3	Louisiana Tech	Monroe, La.	D4a-'14
79	Denver Kirkland	G	6-4	335	03/06/94	22	R	Arkansas	Miami, Fla.	FA-'16
80	K.J. Brent	WR	6-3	202	08/06/93	23	R	Wake Forest	Waxhaw, N.C.	FA-'16
81 84	Mychal Rivera Jake McGee	TE TE	6-3 6-6	245 250	09/08/90 09/19/91	25 24	4 R	Tennessee Florida	Valencia, Calif. Richmond, Va.	D6c-'13 FA-'16
85	Ryan O'Malley	ΤĒ	6-6	258	07/24/93	23	R	Pennsylvania	Summit, N.J.	FA-'16
86	Lee Smith	TE	6-6	265	11/21/87	28	6	Marshall	Powell, Tenn.	UFA-'15 (Buf.)
88	Clive Walford	TE	6-4	250	10/01/91	24	2	Miami (Fla.)	Belle Glade, Fla.	D3-'15
89	Amari Cooper	WR	6-1	210	06/17/94	22	2	Alabama	Miami, Fla.	D1-'15
90 91	Dan Williams Shiligue Calhoun	DT LB	6-2 6-4	330 251	06/01/87 03/20/92	29 24	7 R	Tennessee Michigan State	Memphis, Tenn. Middletown, N.J.	UFA-'15 (Ari.) D3-'16
92	Stacy McGee	DT	6-3	310	01/17/90	26	4	Oklahoma	Muskogee, Okla.	D6d-'13
94	Greg Townsend Jr.	DE	6-2	258	12/11/92	23	Ŕ	USC	Beverly Hills, Calif.	FA-'16
95	Jihad Ward	DL	6-5	297	05/11/94	22	R	Illinois	Philadelphia, Pa.	D2-'16
96	Denico Autry	DL	6-5	270	07/15/90	26	3	Mississippi State	Albemarle, N.C.	FA-'14
97	Mario Edwards Jr.	DE	6-3	280	01/25/94	22	2	Florida State	Gautier, Miss.	D2-'15
Rese	rve/Suspended Aldon Smith	LB	6-4	265	09/25/89	26	6	Missouri	Raytown, Mo.	FA-'15
		בט	J 1	203	57, 25/07	20	J	. 11330411	,	17 13
30	rve/Injured SaQwan Edwards	СВ	6-0	200	05/13/92	24	1	New Mexico	Houston, Texas	FA-'15
82	Gabe Holmes	TE	6-5	255	03/29/91	25	2	Purdue	Miramar, Fla.	FA-'15



ALPHABETICAL ROSTER

No	Name	Pos.	LI4	Wt.	Birthdate	Λσο	Eve	School	Hometown	Aca
<u>No.</u> 74	<u>Name</u> Alexander, Vadal	G Pos.	Ht. 6-5	326	03/23/94	Age 22	Exp. R	LSU School	Buford, Ga.	Acq. D7-'16
20	Allen, Nate	S	6-0	210	11/30/87	28	7	South Florida	Cape Coral, Fla.	UFA-'15 (Phi.)
29 34	Amerson, David Atkinson III, George	CB RB	6-1 6-1	205 220	12/08/91 11/29/92	24 23	4 1	North Carolina State Notre Dame	Greensboro, N.C. Stockton, Calif.	W-'15 (Was.) FA-'15
96	Autry, Denico	DL	6-5	270	07/15/90	26	3	Mississippi State	Albemarle, N.C.	FA-13 FA-'14
58	Ball, Neiron	LB	6-3	235	08/20/92	24	2	Florida	Jackson, Ga.	D5b-'15
56	Bates, Daren	LB	5-11	225	11/27/90	25	4	Auburn	Olive Branch, Miss.	FA-'16
65 80	Bell, Mitch Brent, K.J.	G WR	6-3 6-3	345 202	09/12/92 08/06/93	23 23	1 R	Louisiana Tech Wake Forest	Houston, Texas Waxhaw, N.C.	FA-'15 FA-'16
91	Calhoun, Shiligue	LB	6-4	251	03/20/92	24	R	Michigan State	Middletown, N.J.	D3-'16
4	Carr, Derek	QB	6-3	215	03/28/91	25	3	Fresno State	Bakersfield, Calif.	D2-'14
38 59	Carrie, TJ Condo. Jon	CB LS	6-0 6-3	205 240	07/28/90 08/26/81	26 35	3 10	Ohio Marvland	Antioch, Calif. Philipsburg, Pa.	D7a-'14 FA-'06
8	Cook, Connor	QB	6-4	217	01/29/93	23	R	Michigan State	Hinckley, Ohio	D4-'16
89	Cooper, Amari	ŴR	6-1	210	06/17/94	22	2	Alabama	Miami, Fla.	D1-'15
47 15	Cowser, James	LB/DE WR	6-3	247	09/13/90	25	R 8	Southern Utah	Fruit Heights, Utah	FA-'16
15 40	Crabtree, Michael Durden, Kenneth	CB	6-1 6-1	215 182	09/14/87 05/16/92	28 24	R	Texas Tech Youngstown State	Dallas, Texas Valdosta, Ga.	UFA-'15 (SF) FA-'16
97	Edwards Jr., Mario	DE	6-3	280	01/25/94	22	2	Florida State	Gautier, Miss.	D2-'15
78	Ellis, Justin	DT	6-2	335	12/27/90	25	3	Louisiana Tech	Monroe, La.	D4a-'14
76 17	Feliciano, Jon Hall, Marvin	G/C WR	6-4 5-10	325 190	02/10/92 04/10/93	24 23	2 R	Miami (Fla.) Washington	Davie, Fla. Los Angeles, Calif.	D4-'15 FA-'16
32	Hamilton, Antonio	CB	6-0	188	01/24/93	23	R	South Carolina State	Johnston, S.C.	FA-'16
25	Hayden, DJ	CB	5-11	190	06/27/90	26	4	Houston	Houston, Texas	D1-'13
50 18	Heeney, Ben Holmes, Andre	LB WR	6-0 6-4	230 210	05/13/92 06/16/88	24 28	2 5	Kansas Hillsdale	Hutchinson, Kan. Elk Grove, Ill.	D5a-'15 W-'13 (NE)
16	Holton, Johnny	WR	6-1	188	08/22/91	25	R	Cincinnati	Miami, Fla.	VV- 13 (NE) FA-'16
77	Howard, Austin	Τ	6-7	330	03/22/87	29	7	Northern Iowa	Davenport, Iowa	UFA-'14 (NYJ)
61	Hudson, Rodney	С	6-2	300	07/12/89	27	6	Florida State	Mobile, Ala.	UFA-'15 (KC)
69 51	Iddings, Drew Irvin, Bruce	DL LB	6-5 6-3	290 250	03/16/93 11/01/87	23 28	R 5	South Dakota West Virginia	Rapid City, S.D. Atlanta, Ga.	FA-'16 UFA-'16 (Sea.)
63	Jackson, Branden	DL	6-4	268	11/11/92	23	Ř	Texas Tech	McKeesport, Pa.	FA-'16
66	Jackson, Gabe	G	6-3	335	07/12/91	25	3	Mississippi State	Liberty, Miss.	D3-'14
57	James, Cory	LB K	6-1 6-1	229 265	05/22/93	23 38	R 17	Colorado State	Del Rio, Texas	D6-'16 D1-'00
11 22	Janikowski, Sebastian Jones, Taiwan	RB	6-0	265 195	03/02/78 07/26/88	28	6	Florida State Eastern Washington	Daytona Beach, Fla. Antioch, Calif.	D1-00 D4b-'11
42	Joseph, Karl	S	5-10	207	09/08/93	22	R	West Virginia	Orlando, Fla.	D1-'16
7	King, Marquette	P	6-0	195	10/26/88	27	5	Fort Valley State	Macon, Ga.	FA-'12
79 75	Kirkland, Denver Latham, Darius	G DT	6-4 6-4	335 306	03/06/94 11/09/94	22 21	R R	Arkansas Indiana	Miami, Fla. Indianapolis, Ind.	FA-'16 FA-'16
60	Lott, Derrick	DT	6-4	315	06/18/90	26	1	Tennessee-Chattanooga	Kennesaw, Ga.	FA-'16
55	Lotulelei, John	LB	5-11	235	12/04/91	24	4	UNLV	Kihei, Hawaii	FA-'15
52 73	Mack, Khalil McCants, Matt	DE T	6-3 6-6	250 310	02/22/91 08/18/89	25 27	3 4	Buffalo UAB	Fort Pierce, Fla. Mobile, Ala.	D1-'14 FA-'13
35	McDonald, Dewey	Š	6-0	220	06/10/90	26	2	California (Pa.)	Ranson, W.Va.	FA-13 FA-'15
23	McDonald, Dexter	CB	6-1	200	11/30/91	24	2	Kansas	Kansas City, Mo.	D7c-'15
84	McGee, Jake	TE	6-6	250	09/19/91 01/17/90	24	R	Florida	Richmond, Va.	FA-'16
92 39	McGee, Stacy McGill, Keith	DT DB	6-3 6-3	310 210	03/09/89	26 27	4 3	Oklahoma Utah	Muskogee, Okla. La Mirada, Calif.	D6d-'13 D4b-'14
14	McGloin, Matt	QB	6-1	210	12/02/89	26	4	Penn State	Scranton, Pa.	FA-'13
19	Mickens, Jaydon	WR	5-10	174	04/21/94	22	R	Washington	Los Angeles, Calif.	FA-'16
28 27	Murray, Latavius Nelson, Reggie	RB S	6-3 5-11	230 210	01/18/90 09/21/83	26 32	4 10	UCF Florida	Nedrow, N.Y. Melbourne. Fla.	D6b-'13 UFA-'16 (Cin.)
49	Olawale, Jamize	FB/RB	6-1	240	04/17/89	27	4	North Texas	Long Beach, Calif.	FA-'12
85	O'Malley, Ryan	TE	6-6	258	07/24/93	23	R	Pennsylvania	Summit, N.J.	FA-'16
67 70	Omoile, Oni Osemele, Kelechi	G G/T	6-2 6-5	310 330	06/24/93	23 27	R 5	Iowa State Iowa State	Coppell, Texas Houston, Texas	FA-'16 UFA-'16 (Bal.)
70 72	Penn, Donald	T	6-4	315	06/24/89 04/27/83	33	11	Utah State	Inglewood, Calif.	FA-'14
45	Reece, Marcel	FB	6-1	250	06/23/85	31	7	Washington	Inglewood, Calif.	FA-'08
46	Richard, Jalen	RB	5-8	207	10/15/93	22	R	Southern Mississippi Tennessee	Alexandria, La.	FA-'16
81 10	Rivera, Mychal Roberts, Seth	TE WR	6-3 6-2	245 195	09/08/90 02/22/91	25 25	4 2	West Alabama	Valencia, Calif. Moultrie, Ga.	D6c-'13 FA-'14
86	Smith, Lee	TE	6-6	265	11/21/87	28	6	Marshall	Powell, Tenn.	UFA-'15 (Buf.)
53	Smith, Malcolm	LB	6-0	225	07/05/89	27	6	USC	Northridge, Calif.	UFA-'15 (Sea.)
21 31	Smith, Sean Thorpe, Neiko	CB CB	6-3 6-1	220 200	07/14/87 02/01/90	29 26	8 4	Utah Auburn	Pasadena, Calif. Tucker, Ga.	UFA-'16 (KC) FA-'14
54	Toomer, Korey	LB	6-2	235	12/09/88	27	3	Idaho	Las Vegas, Nev.	FA-'15
94	Townsend Jr., Greg	DE	6-2	258	12/11/92	23	Ŗ	USC	Beverly Hills, Calif.	FA-'16
41	Trawick, Brynden Walford, Clive	S TE	6-2 6-4	225 250	10/23/89 10/01/91	26 24	4 2	Troy Miami (Fla.)	Marietta, Ga. Belle Glade, Fla.	FA-'16 D3-'15
88 95	Ward, Jihad	DL	6-4 6-5	297	05/11/94	22	R R	Illinois	Philadelphia, Pa.	D3- 15 D2-'16
33	Washington, DeAndré	RB	5-8	204	02/22/93	23	R	Texas Tech	Missouri City, Texas	D5-'16
71	Watson, Menelik	Ţ	6-5	315	12/22/88	27	4	Florida State	Manchester, England	D2-'13
90 44	Williams, Dan Wilson, Kyrie	DT LB	6-2 6-2	330 228	06/01/87 11/05/92	29 23	7 R	Tennessee Fresno State	Memphis, Tenn. Bakersfield, Calif.	UFA-'15 (Ari.) FA-'16
		20	J 2		11,00/12	20			zancioneia, cam.	17 10
Rese	rve/Suspended Aldon Smith	LB	6-4	265	09/25/89	26	6	Missouri	Raytown, Mo.	FA-'15
		LD	U- 4	203	07/23/07	20	U	ı+iissuuri	Naytowii, Mo.	LW- 13
Rese	rve/Injured Edwards, SaQwan	СВ	6-0	200	05/13/92	24	1	New Mexico	Houston, Texas	FA-'15
82	Holmes, Gabe	TE	6-5	255	03/13/92	25	2	Purdue	Miramar, Fla.	FA- 15 FA-'15
	*				• •				•	_



POSITIONAL ROSTER

OFFENSE

OFFENSIVE LINE 61 Rodney Hudson......C 65 Mitch Bell......G 66 Gabe Jackson G 67 Oni Omoile......G 70 Kelechi OsemeleG/T 71 Menelik Watson.....T 72 Donald PennT 73 Matt McCants.....T 74 Vadal Alexander..... G 76 Jon FelicianoG/C 77 Austin Howard.....T 79 Denver KirklandG **QUARTERBACKS** 4 Derek Carr.....QB 8 Connor Cook......QB 14 Matt McGloin.....QB **RUNNING BACKS** 22 Taiwan Jones RB 28 Latavius Murray.....RB 33 DeAndré Washington RB 34 George Atkinson III......... RB 45 Marcel ReeceFB 46 Jalen Richard.....RB 49 Jamize Olawale.....FB/RB **TIGHT ENDS** 81 Mychal Rivera.....TE 84 Jake McGee.....TE 85 Ryan O'Malley.....TE 86 Lee SmithTE 88 Clive WalfordTE WIDE RECEIVERS 10 Seth RobertsWR 15 Michael Crabtree WR 16 Johnny HoltonWR 17 Marvin Hall.....WR 18 Andre Holmes......WR 19 Jaydon Mickens.....WR 80 K.J. Brent......WR 89 Amari Cooper......WR **RESERVE/INJURED** 30 SaQwan Edwards.....CB 82 Gabe HolmesTE

DEFENSE

DEFENSIVE LINE 52 Khalil Mack
LINEBACKERS 44 Kyrie WilsonLB 47 James CowserLB/DE 50 Ben HeeneyLB 51 Bruce IrvinLB 53 Malcolm SmithLB 54 Korey ToomerLB 55 John LotuleleiLB 56 Daren BatesLB 57 Cory JamesLB 58 Neiron BallLB 91 Shilique CalhounLB
SECONDARY 20 Nate Allen S 21 Sean Smith CB 23 Dexter McDonald CB 25 DJ Hayden CB 27 Reggie Nelson S 29 David Amerson CB 31 Neiko Thorpe CB 32 Antonio Hamilton CB 35 Dewey McDonald S 38 TJ Carrie CB 39 Keith McGill DB 40 Kenneth Durden CB 41 Brynden Trawick S 42 Karl Joseph S
SPECIALISTS 7 Marquette King



ROSTER BY EXPERIENCE

17th Year (1) 11 Janikowski, Sebastian	К	6-1	265	03/02/78	38	17	Florida State	Daytona Beach, Fla.	D1-'00
11th Year (1) 72 Penn, Donald	Т	6-4	315	04/27/83	33	11	Utah State	Inglewood, Calif.	FA-'14
10th Year (2) 59 Condo, Jon 27 Nelson, Reggie	LS S	6-3 5-11	240 210	08/26/81 09/21/83	34 32	10 10	Maryland Florida	Philipsburg, Pa. Melbourne, Fla.	FA-'06 UFA-'16 (Cin.)
8th Year (2) 15 Crabtree, Michael 21 Smith, Sean	WR CB	6-1 6-3	215 220	09/14/87 07/14/87	28 29	8	Texas Tech Utah	Dallas, Texas Pasadena, Calif.	UFA-'15 (SF) UFA-'16 (KC)
7th Year (4) 20 Allen, Nate 77 Howard, Austin 45 Reece, Marcel 90 Williams, Dan	S T FB DT	6-0 6-7 6-1 6-2	210 330 250 330	11/30/87 03/22/87 06/23/85 06/01/87	28 29 31 29	7 7 7 7	South Florida Northern Iowa Washington Tennessee	Cape Coral, Fla. Davenport, Iowa Inglewood, Calif. Memphis, Tenn.	UFA-'15 (Phi.) UFA-'14 (NYI) FA-'08 UFA-'15 (Ari.)
6th Year (4) 61 Hudson, Rodney 22 Jones, Taiwan 86 Smith, Lee 53 Smith, Malcolm	C RB TE LB	6-2 6-0 6-6 6-0	300 195 265 225	07/12/89 07/26/88 11/21/87 07/05/89	27 28 28 27	6 6 6	Florida State Eastern Washington Marshall USC	Mobile, Ala. Antioch, Calif. Powell, Tenn. Northridge, Calif.	UFA-'15 (KC) D4b-'11 UFA-'15 (Buf.) UFA-'15 (Sea.)
5th Year (4) 18 Holmes, Andre 7 King, Marquette 51 Irvin, Bruce 70 Osemele, Kelechi	WR P LB G/T	6-4 6-0 6-3 6-5	210 195 250 330	06/16/88 10/26/88 11/01/87 06/24/89	28 27 28 27	5 5 5 5	Hillsdale Fort Valley State West Virginia Iowa State	Elk Grove, III. Macon, Ga. Atlanta, Ga. Houston, Texas	W-'13 (NE) FA-'12 UFA-'16 (Sea.) UFA-'16 (Bal.)
4th Year (13) 29 Amerson, David 56 Bates, Daren 25 Hayden, DJ 55 Lotulelei, John 73 McCants, Matt 92 McGee, Stacy 14 McGloin, Matt 28 Murray, Latavius 49 Olawale, Jamize 81 Rivera, Mychal 31 Thorpe, Neiko 41 Trawick, Brynden 71 Watson, Menelik	CB LB CB LB T DT QB RB FB/RB TE CB S	6-1 5-11 5-11 5-11 6-6 6-3 6-1 6-3 6-1 6-3 6-1 6-2 6-5	205 225 190 235 310 310 210 230 240 245 200 225 315	12/08/91 11/27/90 06/27/90 12/04/91 08/18/89 01/17/90 12/02/89 01/18/90 04/17/89 09/08/90 02/01/90 10/23/89 12/12/88	24 25 26 24 27 26 26 26 27 25 26 26 27	4 4 4 4 4 4 4 4 4 4 4 4 4 4 4 4	North Carolina State Auburn Houston UNLV UAB Oklahoma Penn State UCF North Texas Tennessee Auburn Troy Florida State	Greensboro, N.C. Olive Branch, Miss. Houston, Texas Kihei, Hawaii Mobile, Ala. Muskogee, Okla. Scranton, Pa. Nedrow, N.Y. Long Beach, Calif. Valencia, Calif. Tucker, Ga. Marietta, Ga. Manchester, England	W-'15 (Was.) FA-'16 D1-'13 FA-'15 FA-'13 D6d-'13 FA-'13 D6b-'13 FA-'12 D6c-'13 FA-'14 FA-'16 D2-'13
3rd Year (8) 96 Autry, Denico 4 Carr, Derek 38 Carrie, TJ 78 Ellis, Justin 66 Jackson, Gabe 52 Mack, Khalil 39 McGill, Keith 54 Toomer, Korey	DL QB CB DT G DE DB LB	6-5 6-3 6-0 6-2 6-3 6-3 6-3 6-2	270 215 205 335 335 250 210 235	07/15/90 03/28/91 07/28/90 12/27/90 07/12/91 02/22/91 03/09/89 12/09/88	26 25 26 25 25 25 27 27	3 3 3 3 3 3 3	Mississippi State Fresno State Ohio Louisiana Tech Mississippi State Buffalo Utah Idaho	Albemarie, N.C. Bakersfield, Calif. Antioch, Calif. Monroe, La. Liberty, Miss. Fort Pierce, Fla. La Mirada, Calif. Las Vegas, Nev.	FA-'14 D2-'14 D7a-'14 D4a-'14 D3-'14 D1-'14 D4b-'14 FA-'15
2nd Year (9) 58 Ball, Neiron 89 Cooper, Amari 97 Edwards Jr., Mario 76 Feliciano, Jon 50 Heeney, Ben 35 McDonald, Dewey 23 McDonald, Dexter 10 Roberts, Seth 88 Walford, Clive	LB WR DE G/C LB S CB WR TE	6-3 6-1 6-3 6-4 6-0 6-0 6-1 6-2 6-4	235 210 280 325 230 220 200 195 250	08/20/92 06/17/94 01/25/94 02/10/92 05/13/92 06/10/90 11/30/91 02/22/91 10/01/91	23 22 22 24 24 26 24 25 24	2 2 2 2 2 2 2 2 2 2 2 2 2 2 2 2 2 2 2	Florida Alabama Florida State Miami (Fla.) Kansas California (Pa.) Kansas West Alabama Miami (Fla.)	Jackson, Ga. Miami, Fla. Gautier, Miss. Davie, Fla. Hutchinson, Kan. Ranson, WVa. Kansas City, Mo. Moultrie, Ga. Belle Glade, Fla.	D5b-'15 D1-'15 D2-'15 D4-'15 D5a-'15 FA-'15 D7c-'15 FA-'14 D3-'15
1st Year (3) 34 Atkinson III, George 65 Bell, Mitch 60 Lott, Derrick	RB G DT	6-1 6-3 6-4	220 345 315	11/29/92 09/12/92 06/18/90	23 23 26	1 1 1	Notre Dame Louisiana Tech Tennessee-Chattanooga	Stockton, Calif. Houston, Texas Kennesaw, Ga.	FA-'15 FA-'15 FA-'16
Rookie (24) 74 Alexander, Vadal 80 Brent, K.J. 91 Calhoun, Shilique 8 Cook, Connor 47 Cowser, James 40 Durden, Kenneth 17 Hall, Marvin 32 Hamilton, Antonio 16 Holton, Johnny 69 Iddings, Drew 63 Jackson, Branden 57 James, Cory 42 Joseph, Karl 79 Kirkland, Denver 75 Latham, Darius 84 McGee, Jake 19 Mickens, Jaydon 85 O'Malley, Ryan 67 Omoile, Oni 46 Richard, Jalen 94 Townsend Jr., Greg 95 Ward, Jihad 33 Washington, DeAndré 44 Wilson, Kyrie	G WR LB QB LB/DE CB WR CB DL DL LB S G DT TE WR TE G RB DE LB RB DE LB	6-5 6-3 6-4 6-3 6-1 5-10 6-0 6-1 6-5 6-4 6-4 6-6 5-10 6-6 5-8 6-2 6-5 8-6-2	326 202 251 217 247 182 190 188 188 290 268 229 207 335 306 250 174 258 310 207 257 204 228	03/23/94 08/06/93 03/20/92 01/29/93 09/13/90 05/16/92 04/10/93 01/24/93 03/16/93 11/11/92 05/22/93 09/08/93 03/06/94 11/09/94 09/19/91 04/21/94 07/24/93 10/15/93 12/11/92 05/11/94 02/22/93 11/05/92	22 22 24 23 25 24 23 23 23 24 23 22 22 21 24 22 23 23 22 22 23 23 23 23 23 23 23 23	*************************	LSU Wake Forest Michigan State Michigan State Southern Utah Youngstown State Washington South Carolina State Cincinnati South Dakota Texas Tech Colorado State West Virginia Arkansas Indiana Florida Washington Pennsylvania Iowa State Southern Mississippi USC Illinois Texas Tech Fresno State	Buford, Ga. Waxhaw, N.C. Middletown, N.J. Hinckley, Ohio Fruit Heights, Utah Valdosta, Ga. Los Angeles, Calif. Johnston, S.C. Miami, Fla. Rapid City, S.D. McKeesport, Pa. Del Rio, Texas Orlando, Fla. Miami, Fla. Indianapolis, Ind. Richmond, Va. Los Angeles, Calif. Summit, N.J. Coppell, Texas Alexandria, La. Beverly Hills, Calif. Philadelphia, Pa. Missouri City, Texas Bakersfield, Calif.	D7-'16 FA-'16 D3-'16 D4-'16 FA-'16



2015 PARTICIPATION CHART

	9/13		9/27	10/4		10/25	11/1	11/8			11/29	12/6	12/13	12/20	12/24	1/3/16			
Player	Cin.	Bal.	at Cle.	at Chi.	Den.	at SD	NYJ	at Pit.	Min.	at Det.	at Ten.	KC	at Den.	GB	SD	at KC	GP	GS	DNP INA
Alexander, Lorenzo Allen, Nate	X S	X DFR	X DFR	X DFR	X DFR	X DFR	X DFR	X DFR	S	X	S	X	X INA	X INA	X INA	IR	16 5	3	0 0
Amerson, David	NOR	NOR	X	CB	CB	CB	CB	CB	X	CB	CB	CB	CB	CB	CB	CB	14	12	0 0
Armstrong, Ray-Ray		OLB	X	X	X	X	Χ	X	X	X	NOR	NOR	NOR	NOR	NOR	NOR	10	2	0 0
Asante, Larry Atkinson III. George	X PS	PS PS	X NOR	X	X NOR	X NOR	S	S	X	X PS	X PS	X PS	PS PS	PS PS	X PS	X PS	16 0	0	0 0
Autry, Denico	X X	X	X	NOR X	INA	INA	NOR X	NOR DT	NOR X	DL	DE	DE	DE	DE	DE	DE	14	8	0 0
Ball, Neiron	X	X	X	X	OLB	OLB	ĪNA	INA	INA	INA	INA	INA	IR	IR	IR	IR	6	2	0 6
Barnes, Khalif	X	X	X	X	X	OL	X	X	X	X	INA	INA	X	X	X	X	14	1	0 2
Bell, Mitch	PS	PS	PS	PS	PS	PS	PS	PS	PS	PS	PS	PS	PS	PS	PS	PS	0	0	0 0
Bergstrom, Tony Butler, Brice	X INA	X NOR	X NOR	X NOR	X NOR	X NOR	X NOR	X NOR	C NOR	X NOR	C NOR	C NOR	X NOR	X NOR	X NOR	X NOR	16 0	3	0 0
Carr, Derek	OB	OB	QB	QB	OB	QB	QB	QB	OB	QB	OB	QB	QB	QB	QB	OB	16	16	0 0
Carrie, TJ	CB	CB	S	S	S	S	X	ĪÑA	CB	CB	CB	CB	CB	СВ	S	CB	15	14	0 1
Carter, DeAndre	NOR	PS	PS	PS	PS	PS	PS	PS	PS	PS	PS	NOR	NOR	NOR	NOR	NOR	0	0	0 0
Chekwa, Chimdi Condo, Jon	IR V	IR X	IR X	NOR X	NOR X	NOR	NOR X	NOR	NOR X	NOR	NOR X	NOR X	NOR X	NOR IR	NOR IR	NOR IR	0 13	0	0 0
Cooper, Amari	X WR	WR	WR	WR	WR	X	WR	X WR	WR	X WR	WR	WR	WR	WR	WR	WR	16	15	0 0
Crabtree, Michael	WR	WR	WR	WR	WR	X	WR	WR	WR	WR	WR	WR	WR	WR	WR	WR	16	15	0 0
Debose, Andre	IR	IR	IR	IR	IR	IR	IR	IR	IR	IR	IR	IR	IR	IR	IR	IR	0	0	0 0
Edwards, SaQwan	PS	PS	PS	PS	PS	PS	PS	PS	PS	PS	PS	PS	PS	PS	PS	INA	0	0	0 1
Edwards Jr., Mario Ellis. Justin	X NT	X INA	X INA	X	NT INA	DE INA	DE X	DE X	DE NT	DE NT	DE NT	DE NT	DE NT	DE NT	IR NT	IR NT	14 12	10 9	0 0
Feliciano, Jon	INA	INA	INA	ĪNA	INA	INA	ĪNA	ĪNA	DNP	X	X	X	INA	RG	RG	RG	6	3	1 9
Gafford, Thomas	NOR	NOR	NOR	NOR	NOR	NOR	NOR	NOR	NOR	NOR	NOR	NOR	NOR	Χ	X	Χ	3	0	0 0
Gettis, Adam	NOR	NOR	NOR	NOR	NOR	NOR	NOR	NOR	NOR	PS	PS	NOR	NOR	NOR	NOR	NOR	0	0	0 0
Gilbert, Garrett	PS NOR	PS	PS	PS NOP	PS	PS	PS	PS	PS	PS	PS NOP	PS	PS	PS	PS NOP	PS PS	0	0	$\frac{0}{0}$
Hackett, Chris Hall, Jimmy	IR	NOR IR	NOR IR	NOR IR	NOR IR	NOR IR	NOR IR	NOR IR	NOR IR	NOR IR	NOR IR	NOR IR	NOR IR	NOR IR	NOR IR	IR	0	0	0 0
Harris, Shelby	PS	PS	PS	PS	PS	X	NOR	PS	PS	X	X	X	INA	X	X	X	7	0	0 1
Hayden, DJ	CB	CB	CB	CB	CB	CB	CB	CB	CB	CB	Χ	CB	Χ	CB	CB	Χ	16	13	0 0
Heeney, Ben	X	X	X	INA	X	X	X	X	X	X	X	OLB	X	MLB	MLB	X	15	3	0 1
Helu, Jr., Roy Holmes, Andre	INA X	X	X	X	X	X	X	INA X	INA WR	INA X	X	X	INA X	INA X	INA X	X	9 16	0	0 7
Holmes, Gabe	ÎNA	PS	PS	PS	PS	PS	PS	PS	INA	ÎNA	ĪNA	ÎNA	ĪNA	ĪNA	ĪNA	ĪNA	0	0	0 9
Howard, Austin	RT	RT	RT	RT	RT	RT	RT	RT	RT	RT	RT	RT	RT	IR	IR	IR	13	13	0 0
Hudson, Rodney	С	С	С	С	С	С	С	С	INA	С	INA	INA	С	С	С	С	13	13	0 3
Jackson, Gabe	LG	LG	LG	LG	LG	LG	LG	LG	LG	LG	LG	LG	LG	LG	LG	LG	16	16	0 0
Janikowski, S. Jones, Taiwan	X	X	X	X INA	X INA	X	X	X	X	X	X INA	X INA	X	X	X	X	16 12	0	0 0
King, Marquette	X	X	X	X	X	X	X	X	X	X	X	X	X	X	X	X	16	0	0 0
Kistler, Dan	PS		NOR	NOR	NOR	NOR	NOR	NOR	NOR	NOR	NOR	NOR	NOR	NOR	NOR	NOR	0	0	0 0
Lambert, Keenan	X	X	X	X	X	PS	PSI	PSI	PSI	PSI	PSI	PSI	PSI	PSI	PSI	PSI	5	0	0 0
Lofton, Curtis Lotulelei, John	MLB NOR	MLB NOR	MLB NOR	MLB NOR	X NOR	X NOR	MLB NOR	X NOR	MLB NOR	X NOR	MLB PS	X PS	MLB PS	X PS	X INA	MLB INA	16 0	9	0 0
Mack, Khalil	DE	DE	DE	DE	DE	DE	DE	DE	DE	DE	OLB	OLB	OLB	OLB	OLB	OLB	16	16	0 0
Manhart, Cole	NOR	NOR	NOR	NOR	NOR	NOR	NOR	NOR	NOR	NOR	NOR	NOR	NOR	NOR	NOR	PS	0	0	0 0
Mayowa, Benson	INA	INA	INA	INA	X	X	X	X	X	X	X	X	X	X	DE	DE	12	2	0 4
Mays, Taylor McCants, Matt	NOR INA	S INA	X INA	X INA	NOR INA	X INA	X INA	S INA	X INA	S INA	X	X	S INA	X INA	X INA	S INA	14 2	<u>5</u>	0 0
	NOR	NOR	NOR	NOR	NOR	NOR	NOR	NOR	NOR	NOR	NOR	PS	PS	PS	PS	X	1	0	0 0
McDonald, Dexter	INA	INA	INA	X	INA	INA	INA	INA	INA	INA	X	X	X	X	X	INA	6	0	0 10
McDonald, Tevin	PS	DNP	PS	PS	X	NOR	PS	X	PS	PS	PS	PS	PS	X	X	INA	4	0	1 1
McGee, Stacy	X	X	NT	NT	X	NT	NT	X	X	X	X	X	X	X	X	X	16	4	0 0
	X	X DNP	X DNP	INA DNP	X DNP	X DNP	X DNP	X DNP	X DNP	X DNP	INA X	INA DNP	X DNP	X DNP	X DNP	X DNP	13	0	0 3 13 0
Morris, Anthony	IR .	IR .	IR I	NOR	NOR	NOR	NOR	NOR	NOR	NOR	NOR	NOR	NOR	NOR	NOR	NOR	0	0	0 0
Murray, Latavius	RB	RB	RB	RB	RB	RB	RB	RB	RB	RB	RB	RB	RB	RB	RB	RB	16	16	0 0
Neal, Rajion	NOR	NOR	PS	PS	PS	PS	PS	PS	PS	NOR	NOR	NOR	NOR	NOR	NOR	NOR	0	0	0 0
Olawale, Jamize Orr. Leon	X PS	INA PS	INA PS	X PS	X PS	FB PS	X PS	X PS	X PS	FB PS	PS PS	PS PS	X	X INA	X	FB X	14 3	3	0 2 0 1
Penn, Donald	LT	LT	LT	LT	LT	LT	LT	LT	LT	LT	LT	LT	ÎT	LT	<u>î</u>	ÎT	16	16	0 0
Pinkard, Larry	NOR		NOR	NOR	NOR	NOR	NOR	NOR	NOR	NOR	NOR	NOR	NOR	PS	PS	PS	0	0	0 0
	NOR		NOR	NOR		INA	INA	NOR		NOR	NOR	NOR	NOR	NOR	NOR	NOR	0	0	0 2
	FB	FB	FB	FB		X	X	X		X	X	FB	X	X	FB	SUS	15	7	0 0
	X	X	X	X	X	X	X	X WR	X	X WR	X WR	X	X WR	X WR	X	X	16 16	5	0 0
Ross, Brandian	IR		NOR	NOR	NOR	NOR	NOR	NOR	NOR	NOR	NOR	NOR	NOR	NOR	NOR	NOR	0	0	0 0
Ross, Jeremy	NOR	NOR	NOR	NOR	NOR	NOR	NOR	NOR	NOR	PS	Χ	Χ	Χ	Χ	Χ	Χ	6	0	0 0
Shirley, Josh	PS	NOR	NOR	NOR	NOR	NOR	NOR	NOR	NOR	NOR	NOR	NOR	NOR	PS	PS	PS	0	0	0 0
Smith, Aldon	X TE	X	OLB	OLB	OLB	OLB	OLB	OLB	OLB	SUS	SUS TE	SUS	SUS	SUS	SUS TE	SUS TE	9	7	0 0 0
Smith, Lee Smith, Malcolm	OLB	TE OLB	TE OLB	TE OLB	TE MLB	TE MLB	TE OLB	TE MLB	TE OLB	INA MLB	OLB	TE MLB	TE OLB	TE OLB	OLB	OLB	15 16	15 16	0 1
	X	INA	INA	DNP	INA	INA	INA	INA		INA	INA	INA	INA	INA	INA	INA	1	0	1 14
Thigpen, Marcus	NOR	NOR	NOR	NOR	NOR	NOR	NOR	Χ	NOR	NOR	NOR	NOR	NOR	NOR	NOR	NOR	1	0	0 0
	X	X	CB	X		X	X	СВ		X	X	X	X	INA	INA	X	14	2	0 2
Toomer, Korey	NOR		NOR	NOR		NOR	X	X		X	X	X	X	X	X	X	10	<u>0</u>	0 0
Tuck, Justin Underwood, Colton	DE NOR	DE NOR	DE NOR	DE NOR	DE NOR	IR NOR	IR NOR	IR NOR		IR NOR	IR NOR	IR PS	IR PS	IR PS	IR PS	IR PS	5 0	0	0 0
Valles, Max	PS	PS	PS	PS	PS	PS	PS	PS	PS	PS	PS	PS	PS	NOR	NOR	NOR	0	0	0 0
Walford, Clive	Χ	X	Χ	Χ	Χ	TE	TE	Χ	Χ	Χ	Χ	Χ	Χ	Χ	Χ	Χ	16	2	0 0
Watson, Menelik	IR	IR	IR	IR	IR	IR	IR DC	IR		IR	IR DC	IR DC	IR DC	IR	IR	IR DT	0	0	0 0
Webb, J'Marcus Williams, Dan	RG DT	RG DT	RG DT	RG DT	RG DT	RG DT	RG DT	RG v	RG DT	RG DT	RG DT	RG DT	RG DT	RT DT	RT DT	RT DT	16	16 15	0 0
Wilson, C.J.	NOR	NT	X	INA		X	INA	X NOR		NOR	NOR	NOR	NOR	NOR	NOR	NOR	16 4	15	0 0
	S	S	S	S	S	S	S	S	S	S	S	S	S	S	S	S	16	16	0 0

X=substituted; IR=reserve/injured list; DFR=reserve/injured - designated for return list; PUP=reserve/physically unable to perform list; NOR=not on roster; PS=practice squad; SUS=reserve/suspended list; PSI=practice squad/injured



HOW THE RAIDERS WERE BUILT

Vear	Decord	Draft Dicks (27)	Free Agents (146)	Trades (Maisors (2)
<u>Year</u> 2016	Record N/A	Draft Picks (27) Karl Joseph (1) Jihad Ward (2) Shilique Calhoun (3) Connor Cook (4) DeAndré Washington (5) Cory James (6) Vadal Alexander (7)	Free Agents (46) LB Daren Bates WR K.J. Brent LB/DE James Cowser CB Kenneth Durden WR Marvin Hall CB Antonio Hamilton WR Johnny Holton DL Drew Iddings DL Branden Jackson G Denver Kirkland DT Darius Latham DT Derrick Lott TE Jake McGee WR Jaydon Mickens LB Bruce Irvin (UFA - Sea.) S Reggie Nelson (UFA - Cin.) TE Ryan O'Malley G Oni Omoile G/T Kelechi Osemele (UFA - Bal.) RB Jalen Richard CB Sean Smith (UFA - KC) DE Greg Townsend Jr. S Brynden Trawick LB Kyrie Wilson	Trades/Waivers (2)
2015	7-9	WR Amari Cooper (1) DE Mario Edwards Jr. (2) TE Clive Walford (3) G/C Jon Feliciano (4) LB Ben Heeney (5a) LB Neiron Ball (5b) CB Dexter McDonald (7c)	S Nate Allen (UFA - Phi.) RB George Atkinson III G Mitch Bell WR Michael Crabtree (UFA - SF) C Rodney Hudson (UFA - KC) LB John Lotulelei CB Dewey McDonald TE Lee Smith (UFA - Buf.) LB Malcolm Smith (UFA - Sea.) LB Korey Toomer DT Dan Williams (UFA - Ari.)	CB David Amerson (W - Was.)
2014	3-13	DE Khalil Mack (1) QB Derek Carr (2) G Gabe Jackson (3) DT Justin Ellis (4a) DB Keith McGill (4b) CB TJ Carrie (7a)	DL Denico Autry T Austin Howard (UFA - NYJ) T Donald Penn WR Seth Roberts CB Neiko Thorpe	
2013	4-12	CB DJ Hayden (1) T Menelik Watson (2) RB Latavius Murray (6b) TE Mychal Rivera (6c) DT Stacy McGee (6d)	T/G Matt McCants QB Matt McGloin	WR Andre Holmes (W - NE)
2012	4-12		P Marquette King FB/RB Jamize Olawale	
2011	8-8	RB Taiwan Jones (4b)		
2008	5-11		FB Marcel Reece	
2006	2-14		LS Jon Condo	
2000	12-4	K Sebastian Janikowski (1)		

As of August 29, 2016



2016 TRANSACTIONS

Date	Player	Transaction	Date	Player	Transaction
1/4	RB George Atkinson III	Signed as Reserve/Future FA	5/26	WR Robert Herron	Waived
1/4	G Mitch Bell	Signed as Reserve/Future FA	$\frac{3/20}{6/3}$	WR Andre Debose	Waived
1/4	DB Chris Hackett	Signed as Reserve/Future FA	6/6	WR Marvin Hall	Signed as FA
1/4	TE Colton Underwood	Signed as Reserve/Future FA	6/17	LB Shilique Calhoun	Signed Rookie Contract
1/5	QB Garrett Gilbert	Signed as Reserve/Future FA	7/25	G Vadal Alexander	Placed on Active/NFI
1/5	K Giorgio Tavecchio	Signed as Reserve/Future FA	7/25	RB Roy Helu, Jr.	Placed on Active/PUP
2/9	S Nate Allen	Released	7/25	DE Greg Townsend Jr.	Placed on Active/PUP
2/11	S Nate Allen	Re-signed as FA	7/29	DT Derrick Lott	Signed as FA
3/10	CB Sean Smith	Signed as Unrestricted FA (KC)	7/29	RB Roy Helu, Jr.	Placed on Reserve/Injured List
3/10	LB Bruce Irvin	Signed as Unrestricted FA (Sea.)	7/29	DL Denico Autry	Placed on Active/PUP
3/10	G/T Kelechi Osemele	Signed as Unrestricted FA (Bal.)	$\frac{7/29}{9/2}$	G Vadal Alexander	Passed Physical
3/11 3/14	LB Curtis Lofton LB Daren Bates	Released Signed as FA	8/2 8/3	RB Roy Helu, Jr. DE Greg Townsend Jr.	Released Passed Physical
3/14	WR Andre Holmes	Re-signed as Unrestricted FA	8/5	DB Tramain Jacobs	Claimed via Waivers (NYG)
3/16	S Brynden Trawick	Signed as FA	8/5	LB Lenny Jones	Claimed via Waivers (SF)
3/17	T Donald Penn	Re-signed as Unrestricted FA	8/5	CB SaQwan Edwards	Waived/Injured
4/4	LB Aldon Smith	Re-signed as Unrestricted FA	8/5	DE Damontre Moore	Waived
4/5	LS Andrew East	Signed as FA	8/5	DL Denico Autry	Passed Physical
4/7	S Reggie Nelson	Signed as Unrestricted FA (Cin.)	8/6	CB SaQwan Edwards	Placed on Reserve/Injured List
4/18	T/G Matt McCants	Re-signed as Restricted FA	8/15	OL Torian White	Waived
4/18	QB Matt McGloin	Re-signed as Restricted FA	8/16	TE Jake McGee	Signed as FA
4/18	CB Neiko Thorpe	Re-signed as Restricted FA	8/29	C Ross Burbank	Waived
4/18	DL Denico Autry	Re-signed as Exclusive Rights FA	8/29	LS Andrew East	Waived
4/18	DE Shelby Harris	Re-signed as Exclusive Rights FA	8/29	S Chris Edwards	Waived
4/18	TE Gabe Holmes	Re-signed as Exclusive Rights FA	8/29	S Chris Hackett	Waived
4/18	S Tevin McDonald	Re-signed as Exclusive Rights FA	8/29	S Jimmy Hall	Waived
4/18	WR Seth Roberts	Re-signed as Exclusive Rights FA	8/29	WR Joe Hansley	Waived
4/18 5/9	LB Korey Toomer DE Damontre Moore	Re-signed as Exclusive Rights FA Signed as FA	8/29 8/29	DB Tramain Jacobs LB Lenny Jones	Waived Waived
5/9	S Karl Joseph	Signed Rookie Contract	8/29	WR Max McCaffrey	Waived
5/9	QB Connor Cook	Signed Rookie Contract	8/29	DT Leon Orr	Waived
5/9	G Vadal Alexander	Signed Rookie Contract	8/29	WR Nathan Palmer	Waived
5/10		Signed Rookie Contract	8/29	K Giorgio Tavecchio	Waived
5/10	WR K.J. Brent	Signed as FA	8/29	TE Colton Underwood	Waived
5/10	C Ross Burbank	Signed as FA	8/29	G/C Terran Vaughn	Waived
5/10	LB/DE James Cowser	Signed as FA	8/29	TE Gabe Holmes	Placed on Reserve/Injured List
5/10	CB Kenneth Durden	Signed as FA			
5/10	CB Antonio Hamilton	Signed as FA			
5/10	WR Johnny Holton	Signed as FA	By Player		
5/10	DL Drew Iddings	Signed as FA	Allen, Nate		
5/10 5/10	DT Darius Latham	Signed as FA	ı	sed (2/9)	
5/10	WR Max McCaffrey CB Tony McRae	Signed as FA Signed as FA	• Re-sig Alexander,	ned as FA (2/11)	
5/10	TE Ryan O'Malley	Signed as FA	• Signed	d Rookie Contract (5/9)	
5/10	G Oni Omoile	Signed as FA		d on Active/Non-Football	Injury List (7/25)
5/10	LB Kyrie Wilson	Signed as FA		d Physical (7/29)	mgar y 2100 (7 / 20 /
5/11	DE Greg Townsend Jr.	Signed as FA		II, George - RB	
5/12	G Denver Kirkland	Signed as FA	 Signed 	d as Reserve/Future FA (1	./4)
5/12	WR Jaydon Mickens	Signed as FA	Autry, Den		
5/12	G/C Terran Vaughn	Signed as FA	 Re-sig 	ned as Exclusive Rights F	A (4/18)
5/16	DB Chris Edwards	Signed as FA			able to Perform List (7/29)
5/16	WR Joe Hansley	Signed as FA		d Physical (8/5)	
5/16	DL Branden Jackson	Signed as FA	Bates, Dar		
5/16	RB Jalen Richard	Signed as FA		d as FA (3/14)	
5/16	OL Torian White	Signed as FA	Bell, Mitch		(4)
5/16	DE Shelby Harris	Waived		d as Reserve/Future FA (1	./4)
5/16 5/16	S Tevin McDonald	Waived Waived	Brent, K.J.	- vvk d as FA (5/10)	
5/18	CB Tony McRae DL Jihad Ward	Signed Rookie Contract	Burbank, R		
5/20	LB Cory James	Signed Rookie Contract		d as FA (5/10)	
5/24	WR Robert Herron	Signed as FA		ed (8/29)	
5/24	WR Nathan Palmer	Signed as FA		Shilique - LB	
5/24	WR Andre Debose	Waived/Injured		d Rookie Contract (6/17)	
5/24	QB Garrett Gilbert	Waived	Cook, Con		
5/25	WR Andre Debose	Placed on Reserve/Injured List		d Rookie Contract (5/9)	
		•	l	• •	



2016 TRANSACTIONS

Cowser, James - LB/DE

Signed as FA (5/10)

Debose, Andre - WR

- Waived/Injured (5/24)
- Placed on Reserve/Injured List (5/25)
- Waived (6/3)

Durden, Kenneth - CB

Signed as FA (5/10)

East, Andrew - LS

- Signed as FA (4/5)
- Waived (8/29)

Edwards, Chris - DB

- Signed as FA (5/16)
- Waived (8/29)

Edwards, SaQwan - CB

- Waived/Injured (8/5)
- Placed on Reserve/Injured List (8/6)

Gilbert, Garrett - QB

- Signed as Reserve/Future FA (1/5)
- Waived (5/24)

Hackett, Chris - DB

- Signed as Reserve/Future FA (1/4)
- Waived (8/29)

Hall, Jimmy - S

Waived (8/29)

Hall, Marvin - WR

Signed as FA (6/6)

Hamilton, Antonio - CB

Signed as FA (5/10)

Hansley, Joe - WR

- Signed as FA (5/16)
- Waived (8/29)

Harris, Shelby - DE

- Re-signed as Exclusive Rights FA (4/18)
- Waived (5/16)

Helu, Jr., Roy - RB

- Placed on Active/Physically Unable to Perform List (7/25)
- Placed on Reserve/Injured List (7/29)
- Released (8/2)

Herron, Robert - WR

- Signed as FA (5/24)
- Waived (5/26)

Holmes, Andre - WR

Re-signed as Unrestricted FA (3/15)

Holmes, Gabe - TE

- Re-signed as Exclusive Rights FA (4/18)
- Placed on Reserve/Injured List (8/29)

Holton, Johnny - WR

Signed as FA (5/10)

Iddings, Drew - DL

Signed as FA (5/10)

Irvin, Bruce - LB

Signed as Unrestricted FA (Sea.) (3/10)

Jackson, Branden - DL

Signed as FA (5/16)

Jacobs, Tramain - DB

- Claimed via Waivers (NYG) (8/5)
- Waived (8/29)

James, Cory - LB

• Signed Rookie Contract (5/20)

Jones, Lenny - LB

- Claimed via Waivers (SF) (8/5)
- Waived (8/29)

Joseph, Karl - S

Signed Rookie Contract (5/9)

Kirkland, Denver - G

• Signed as FA (5/12)

Latham, Darius - DT

Signed as FA (5/10)

Lofton, Curtis - LB

Released (3/11)

Lott, Derrick - DT

Signed as FA (7/29)

McCaffrey, Max - WR

- Signed as FA (5/10)
- Waived (8/29)

McCants, Matt - T/G

Re-signed as Restricted FA (4/18)

McDonald, Tevin - S

- Re-signed as Exclusive Rights FA (4/18)
- Waived (5/16)

McGee, Jake - TE

Signed as FA (8/16)

McGloin, Matt - QB

• Re-signed as Restricted FA (4/18)

McRae, Tony - CB

- Signed as FA (5/10)
- Waived (5/16)

Mickens, Jaydon - WR

Signed as FA (5/12)

Moore, Damontre - DE

- Signed as FA (5/9)
- Waived (8/5)

Nelson, Reggie - S

• Signed as Unrestricted FA (Cin.) (4/7)

O'Malley, Ryan - TE

Signed as FA (5/10)

Omoile, Oni - G

• Signed as FA (5/10)

Orr, Leon - DT

Waived (8/29)

Osemele, Kelechi - G/T

Signed as Unrestricted FA (Bal.) (3/10)

Palmer, Nathan - WR

- Signed as FA (5/24)
- Waived (8/29)

Penn, Donald - T

Re-signed as Unrestricted FA (3/17)

Richard, Jalen - RB

Signed as FA (5/16)

Roberts, Seth - WR

Re-signed as Exclusive Rights FA (4/18)

Smith, Aldon - LB

Re-signed as Unrestricted FA (4/4)

Smith, Sean - CB

Signed as Unrestricted FA (KC) (3/10)

Tavecchio, Giorgio - K

- Signed as Reserve/Future FA (1/5)
- Waived (8/29)

Thorpe, Neiko - CB

Re-signed as Restricted FA (4/18)

Toomer, Korey - LB

Re-signed as Exclusive Rights FA (4/18)

Townsend Jr., Greg - DE

- Signed as FA (5/11)
- Placed on Active/Physically Unable to Perform List (7/25)
- Passed Physical (8/3)

Trawick, Brynden - S

Signed as FA (3/16)



2016 TRANSACTIONS

Underwood, Colton - TE

- Signed as Reserve/Future FA (1/4)
- Waived (8/29)

Vaughn, Terran - G/C

- Signed as FA (5/12)
- Waived (8/29)

Ward, Jihad - DL

• Signed Rookie Contract (5/18)

Washington, DeAndré - RB

Signed Rookie Contract (5/10)

White, Torian - OL

- Signed as FA (5/16)
- Waived (8/15)

Wilson, Kyrie - LB

Signed as FA (5/10)



COACHES/MISC. INFO

2016 COACHES

Jack Del Rio, Head Coach

Bill Musgrave, Offensive Coordinator **Ken Norton**, **Jr.**, Defensive Coordinator **Brad Seely**, Special Teams Coordinator

Sam Anno, Defensive Assistant **Todd Downing**, Quarterbacks

Darryl Eto, Assistant Strength and Conditioning

Jethro Franklin, Defensive Line

Joe Gomes, Head Strength and Conditioning

Tim Holt, Assistant Offensive Line **Nick Holz**, Quality Control - Offense

Bobby Johnson, Tight Ends

Kevin Kijowski, Strength and Conditioning Assistant **Wes Miller**, Strength and Conditioning Assistant

Rob Moore, Wide Receivers Bernie Parmalee, Running Backs Jake Peetz, Assistant Quarterbacks Marcus Robertson, Defensive Backs Tracy Smith, Assistant Special Teams Travis Smith, Quality Control - Defense

Sal Sunseri, Linebackers **Mike Tice**, Offensive Line

Brent Vieselmeyer, Assistant Linebackers **Rod Woodson**, Assistant Defensive Backs

COACHING BREAKDOWN

Coach	NFL seasons	Raiders seasons
Jack Del Rio	20	2
Bill Musgrave	<u>1</u> 8	3 2 2 2 2 2 2 2 2 2 2 2 2 2 2 2 2 2 2 2
Ken Norton, Jr.	7	2
Brad Seely	28	2
Sam Anno	2	2
Todd Downing	16	2
Darryl Eto	2	2
Jethro Franklin	11	2
Joe Gomes	2	2
Tim Holt	6 5 7	2
Nick Holz	<u>5</u>	5
Bobby Johnson		2
Kevin Kijowski	2 2 3 8	2
Wesley Miller	2	2
Rob Moore	3	2
Bernie Parmalee		2
Jake Peetz	8	2
Marcus Robertson	10	3
Tracy Smith	8	2
Travis Smith	5	5
Sal Sunseri	9	2
Mike Tice	20	2
Brent Vieselmeyer	2	2 3
Rod Woodson	3	3
Totals	204	57

PLAYING BREAKDOWN

Coach	NFL playing seasons
Jack Del Rio	11
Bill Musgrave	6
Ken Norton, Jr.	13
Sam Anno	7
Jethro Franklin	1
Rob Moore	12
Bernie Parmalee	9
Marcus Robertson	12
Mike Tice	14
Rod Woodson	17
Totals	102

ROSTER BREAKDOWN

Oldest Raider: Sebastian Janikowski, 38 (born 3/2/78)

Youngest Raider: Darius Latham, 21 (born 11/9/94)

Most Seasons as a Raider: Sebastian Janikowski, 17

Most NFL Seasons: Sebastian Janikowski, 17

Tallest Raider: Austin Howard at 6-foot-7

Shortest Raider: Jalen Richard and DeAndré Washington at

5-foot-8

Former First-Round Draft Picks: 9

- Amari Cooper (Oak., 2015)
- Michael Crabtree (SF, 2009)
- DJ Hayden (Oak., 2013)
- Bruce Irvin (Sea., 2012)
- Sebastian Janikowski (Oak., 2000)
- Karl Joseph (Oak., 2016)
- Khalil Mack (Oak., 2014)
- Reggie Nelson (Jac., 2007)
- Dan Williams (Ari., 2010)

Pro Bowlers: 10

- Derek Carr (2015)
- Jon Condo (2009)
- Amari Cooper (2015)
- Sebastian Janikowski (2011)
- Khalil Mack (2015)
- Latavius Murray (2015)
- Reggie Nelson (2015)
- Donald Penn (2010)
- Marcel Reece (2012-15)
- Aldon Smith (2012)

100 and **Up:** K Sebastian Janikowski is the senior member on the Raiders roster and is the Raiders' all-time leader in games played with 252. Here is a look at the Raiders with at least 100 regular season games played in the NFL:

- Sebastian Janikowski 252
- Jon Condo 144
- Donald Penn 144
- Reggie Nelson 138
- Sean Smith 108



RAIDERS STATISTICS



2016 PRESEASON STATISTICS

Oak. Opp. J.Richard	7 35 5.0 13 0
Total First Downs 39 59 J.Olawale	7 21 3.0 8 0 3 17 5.7 17 0 1 14 14.0 14 0 2 3 1.5 2 0 1 -2 -2.0 -2 0 66 369 5.6 53t 2 107 449 4.2 35 5 No. Yds Avg Long TD 6 79 13.2 29t 1 6 74 12.3 3 0 5 78 15.6 22 0 5 29 5.8 32 1 4 83 20.8 41 0 4 55 13.8 22 0 4 35 8.8 18 0 3 54 18.0 23 0 3 15 5.0 12 0 2 14 7.0 9 0 2 11 5.5 8 0 2 10 5.0 8 0 2 14 7.0 9 0 2 11 5.5 8 0 2 10 5.0 8 0 2 14 7.0 9 0 2 11 5.5 8 0 2 10 5.0 8 0 2 14 7.0 9 0 2 11 5.5 8 0 2 10 5.0 8 0 2 14 7.0 9 0 2 17 5.5 6 0 2 15 25 6 0 1 19 19.0 19t 1 1 7 7.0 7 0 1 5 5.0 5 0 55 588 10.7 41 4 42 554 13.2 60 0 No. Yds Avg Long TD 1 27 27.0 27 0 1 20 20.0 20 0 2 47 23.5 27 0 4 59 14.8 47 0 7 0 7 0 7 0 1 5 5.0 5 0 6 4 59 14.8 47 0 7 0 7 0 7 0 1 5 5 14.8 47 0 7 0 7 0 7 0 1 1 1 1 1 0 1 0 1 1 1 1 0 1 0 1 1 1 1
Fumbles Lost: A.Holmes 1, Opponent Fumble Recovering Passing Att Cmp Yds Cmp% Yds/Att TD TD% Int Int% D.Carr 38 24 251 63.2% 6.6 2 5.3% 1 2.6% C.Cook 26 16 223 61.5% 8.6 0 0.0% 2 7.7% M.McGloin 29 15 114 51.7% 3.9 2 6.9% 1 3.4% Team 93 55 588 59.1% 6.3 4 4.3% 4 4.3% Opponents 85 42 554 49.4% 6.5 0 0.0% 2 2.4%	D.Washington 1 Total: 2 ies: J.Holton 1 Total: 1 Long Sack Lost Rating 41 1/ 8 88.8 33 0/ 0 57.0 22 0/ 0 70.2 41 1/ 8 74.1 60 5/ 27 60.6



2015 STATISTICS

~			
WON 7, LOST 9		* RUSHING	No. Yds Avg Long TD
09/13 L 13-33 Cincinnati 5	54,500	Murray	266 1066 4.0 54 6
09/20 W 37-33 Baltimore 5	53,500	Carr	33 138 4.2 24 0
09/27 W 27-20 at Cleveland	67,431	Olawale	24 110 4.6 19t 1
10/04 L 20-22 at Chicago 6	62,409	Jones	16 74 4.6 19 0
10/11 L 10-16 Denver 5	55,013	Helu	17 39 2.3 12 0
10/25 W 37-29 at San Diego 6	67,542	Reece	10 36 3.6 12 0
11/01 W 34-20 New York Jets 5	54,700	J. Ross LG	1 2 2.0 2 0
	65,520	Cooper	3 -3 -1.0 2 0
	54,700	Woodson	1 -3 -3.0 -3 0
5.	60,202	TEAM	370 1457 3.9 54 7
7.	58,075	OPPONENTS	406 1678 4.1 80t 12
· · · · · · · · · · · · · · · · · · ·	55,010	* RECEIVING	No. Yds Avg Long TD
• • • • • • • • • • • • • • • • • • • •	76,824	Crabtree	85 922 10.8 38t 9
7.	55,087	Cooper	72 1070 14.9 68t 6
		Murray	41 232 5.7 23 0
		Roberts	32 480 15.0 43 5
Oak. Opp.		Rivera	32 280 8.8 29 1
		Reece	30 269 9.0 55 3
		Walford	28 329 11.8 33 3
3			
		A. Holmes	14 201 14.4 49t 4
		L. Smith	12 70 5.8 17 1
3rd Down: Made/Att 86/220 84/22		J. Ross LG	9 88 9.8 18 0
	37.5	Olawale	9 84 9.3 15 0
4th Down: Made/Att 5/13 9/1		Helu	9 75 8.3 15 1
	52.9	Jones	7 106 15.1 59t 1
POSSESSION AVG. 29:19 30:4		Streater	1 8 8.0 8 0
TOTAL NET YARDS 5336 581	18	Penn	1 3 3.0 3 0
Avg. Per Game 333.5 36	63.6	TEAM	373 4129 11.1 68t 34
Total Plays 1008 108	85	OPPONENTS	404 4351 10.8 59 25
Avg. Per Play 5.3	5.4	* INTERCEPTIONS	No. Yds Avg Long TD
NET YARDS RUSHING 1457 167	78	Woodson	5 22 4.4 11 0
Avg. Per Game 91.1 10	04.9	Amerson LG	4 28 7.0 24t 1
Total Rushes 370 40	06	Amerson TM	4 28 7.0 24t 1
NET YARDS PASSING 3879 414	40	M. Smith	1 27 27.0 27 0
Avg. Per Game 242.4 25	58.8	Allen	1 5 5.0 5 0
Sacked/Yards Lost 33/250 38/21	11	Carrie	1 2 2.0 2 0
Gross Yards 4129 435	51	Hayden	1 1 1.0 1 0
Att./Completions 605/373 641/40		Thorpe	1 -12 -12.0 -12 0
· · · · · · · · · · · · · · · · · · ·	63.0	TEAM	14 73 5.2 27 1
-	14	OPPONENTS	14 381 27.2 74t 3
		OTTORIZATIO	
PIINTS / AVERAGE 84/44 0 71/4	45 2	* PIINTING NO	Vds Ava Net TB In La B
PUNTS/AVERAGE 84/44.0 71/4			Yds Avg Net TB In Lg B
NET PUNTING AVG. 84/40.7 71/4	40.3	King 83	3697 44.5 40.7 4 40 70 1
NET PUNTING AVG. 84/40.7 71/4 PENALTIES/YARDS 139/1102 104/94	40.3 43	King 83 TEAM 84	3697 44.5 40.7 4 40 70 1 3697 44.0 40.7 4 40 70 1
NET PUNTING AVG. 84/40.7 71/4 PENALTIES/YARDS 139/1102 104/94 FUMBLES/BALL LOST 27/10 18/1	40.3 43 11	King 83 TEAM 84 OPPONENTS 71	3697 44.5 40.7 4 40 70 1 3697 44.0 40.7 4 40 70 1 3210 45.2 40.3 4 19 67 0
NET PUNTING AVG. 84/40.7 71/4 PENALTIES/YARDS 139/1102 104/94 FUMBLES/BALL LOST 27/10 18/1 TOUCHDOWNS 42 42	40.3 43 11 41	King 83 TEAM 84 OPPONENTS 71 * PUNT RETURNS	3697 44.5 40.7 4 40 70 1 3697 44.0 40.7 4 40 70 1 3210 45.2 40.3 4 19 67 0 Ret FC Yds Avg Long TD
NET PUNTING AVG. 84/40.7 71/4 PENALTIES/YARDS 139/1102 104/94 FUMBLES/BALL LOST 27/10 18/1 TOUCHDOWNS 42 4 Rushing 7 1	40.3 43 11 41 12	King 83 TEAM 84 OPPONENTS 71 * PUNT RETURNS J. Ross LG	3697 44.5 40.7 4 40 70 1 3697 44.0 40.7 4 40 70 1 3210 45.2 40.3 4 19 67 0 Ret FC Yds Avg Long TD 24 14 214 8.9 42 0
NET PUNTING AVG. 84/40.7 71/4 PENALITES/YARDS 139/1102 104/94 FUMBLES/BALL LOST 27/10 18/3 TOUCHDOWNS 42 42 Rushing 7 1 Passing 34 2	40.3 43 11 41 12 25	King 83 TEAM 84 OPPONENTS 71 * PUNT RETURNS J. Ross LG J. Ross TM	3697 44.5 40.7 4 40 70 1 3697 44.0 40.7 4 40 70 1 3210 45.2 40.3 4 19 67 0 Ret FC Yds Avg Long TD 24 14 214 8.9 42 0 14 9 105 7.5 22 0
NET PUNTING AVG. 84/40.7 71/4 PENALTIES/YARDS 139/1102 104/94 FUMBLES/BALL LOST 27/10 18/3 TOUCHDOWNS 42 4 Rushing 7 1 Passing 34 2 Returns 1	40.3 43 11 41 12 25 4	King 83 TEAM 84 OPPONENTS 71 * PUNT RETURNS J. Ross LG J. Ross TM Carrie	3697 44.5 40.7 4 40 70 1 3697 44.0 40.7 4 40 70 1 3210 45.2 40.3 4 19 67 0 Ret FC Yds Avg Long TD 24 14 214 8.9 42 0 14 9 105 7.5 22 0 19 2 118 6.2 22 0
NET PUNTING AVG. 84/40.7 71/4	40.3 43 11 41 12 25 4 OT PTS	King 83 TEAM 84 OPPONENTS 71 FUNT RETURNS J. Ross LG J. Ross TM Carrie Cooper	3697 44.5 40.7 4 40 70 1 3697 44.0 40.7 4 40 70 1 3210 45.2 40.3 4 19 67 0 Ret FC Yds Avg Long TD 24 14 214 8.9 42 0 14 9 105 7.5 22 0 19 2 118 6.2 22 0 8 0 41 5.1 18 0
NET PUNTING AVG. 84/40.7 71/4	40.3 43 41 41 41 22 4 OT PTS 3 359	King 83 TEAM 84 OPPONENTS 71 * PUNT RETURNS J. Ross LG J. Ross TM Carrie Cooper Thigpen TM	3697 44.5 40.7 4 40 70 1 3697 44.0 40.7 4 40 70 1 3210 45.2 40.3 4 19 67 0 Ret FC Yds Avg Long TD 24 14 214 8.9 42 0 14 9 105 7.5 22 0 19 2 118 6.2 22 0 8 0 41 5.1 18 0 1 2 1 1.0 1 0
NET PUNTING AVG. 84/40.7 71/4	40.3 43 11 41 12 25 4 0T PTS 3 359 0 399	Ring	3697 44.5 40.7 4 40 70 1 3697 44.0 40.7 4 40 70 1 3210 45.2 40.3 4 19 67 0 Ret FC Yds Avg Long TD 24 14 214 8.9 42 0 14 9 105 7.5 22 0 19 2 118 6.2 22 0 8 0 41 5.1 18 0 1 2 1 1.0 1 0 0 0 7 7 0
NET PUNTING AVG. 84/40.7 71/4	40.3 43 11 41 12 25 4 OT PTS 3 359 0 399 S PTS	King 83 TEAM 84 OPPONENTS 71 * PUNT RETURNS J. Ross LG J. Ross TM Carrie Cooper Thigpen TM Alexander TEAM	3697 44.5 40.7 4 40 70 1 3697 44.0 40.7 4 40 70 1 3210 45.2 40.3 4 19 67 0 Ret FC Yds Avg Long TD 24 14 214 8.9 42 0 14 9 105 7.5 22 0 19 2 118 6.2 22 0 8 0 41 5.1 18 0 1 2 1 1.0 1 0 0 0 7 7 0 42 13 272 6.5 25 0
NET PUNTING AVG. 84/40.7 71/4	40.3 43 11 41 12 25 4 OT PTS 3 359 0 399 5 PTS 0 101	King 83 TEAM 84 OPPONENTS 71 FPUNT RETURNS J. Ross LG J. Ross TM Carrie Cooper Thigpen TM Alexander TEAM OPPONENTS	3697 44.5 40.7 4 40 70 1 3697 44.0 40.7 4 40 70 1 3210 45.2 40.3 4 19 67 0 Ret FC Yds Avg Long TD 24 14 214 8.9 42 0 14 9 105 7.5 22 0 19 2 118 6.2 22 0 8 0 41 5.1 18 0 1 2 1 1.0 1 0 0 0 7 7 0 42 13 272 6.5 25 0 30 19 201 6.7 29 0
NET PUNTING AVG. 84/40.7 71/4	40.3 43 11 41 12 25 4 OT PTS 3 359 0 399 S PTS 0 101 0 54	King 83 TEAM 84 OPPONENTS 71 * PUNT RETURNS J. Ross LG J. Ross TM Carrie Cooper Thigpen TM Alexander TEAM OPPONENTS * KICKOFF RETURNS	3697 44.5 40.7 4 40 70 1 3697 44.0 40.7 4 40 70 1 3210 45.2 40.3 4 19 67 0 Ret FC Yds Avg Long TD 24 14 214 8.9 42 0 14 9 105 7.5 22 0 19 2 118 6.2 22 0 8 0 41 5.1 18 0 1 2 1 1.0 1 0 0 0 7 7 0 42 13 272 6.5 25 0 30 19 201 6.7 29 0 No. Yds Avg Long TD
NET PUNTING AVG. 84/40.7 71/4	40.3 43 11 41 12 25 4 0T PTS 3 359 0 399 S PTS 0 101 0 54 0 36	King 83 TEAM 84 OPPONENTS 71 * PUNT RETURNS J. Ross LG J. Ross TM Carrie Cooper Thigpen TM Alexander TEAM OPPONENTS * KICKOFF RETURNS Jones	3697 44.5 40.7 4 40 70 1 3697 44.0 40.7 4 40 70 1 3210 45.2 40.3 4 19 67 0 Ret FC Yds Avg Long TD 24 14 214 8.9 42 0 14 9 105 7.5 22 0 19 2 118 6.2 22 0 8 0 41 5.1 18 0 1 2 1 1.0 1 0 0 0 7 7 0 42 13 272 6.5 25 0 30 19 201 6.7 29 0 No. Yds Avg Long TD 31 829 26.7 70 0
NET PUNTING AVG. 84/40.7 71/4	40.3 43 11 41 12 25 4 OT PTS 3 359 0 399 S PTS 0 101 0 54 0 36 0 36	King 83 TEAM 84 OPPONENTS 71 * PUNT RETURNS J. Ross LG J. Ross TM Carrie Cooper Thigpen TM Alexander TEAM OPPONENTS * KICKOFF RETURNS JONES J. Ross LG	3697 44.5 40.7 4 40 70 1 3697 44.0 40.7 4 40 70 1 3210 45.2 40.3 4 19 67 0 Ret FC Yds Avg Long TD 24 14 214 8.9 42 0 14 9 105 7.5 22 0 19 2 118 6.2 22 0 8 0 41 5.1 18 0 1 2 1 1.0 1 0 0 0 7 7 0 42 13 272 6.5 25 0 30 19 201 6.7 29 0 No. Yds Avg Long TD 31 829 26.7 70 0 19 470 24.7 46 0
NET PUNTING AVG. 84/40.7 71/4	40.3 43 11 41 12 25 4 OT PTS 3 359 0 399 S PTS 0 101 0 54 0 36 0 36 0 32	King 83 TEAM 84 OPPONENTS 71 * PUNT RETURNS J. Ross LG J. Ross TM Carrie Cooper Thigpen TM Alexander TEAM OPPONENTS * KICKOFF RETURNS J. Ross LG J. Ross LG	3697 44.5 40.7 4 40 70 1 3697 44.0 40.7 4 40 70 1 3210 45.2 40.3 4 19 67 0 Ret FC Yds Avg Long TD 24 14 214 8.9 42 0 14 9 105 7.5 22 0 19 2 118 6.2 22 0 8 0 41 5.1 18 0 1 2 1 1.0 1 0 0 0 7 7 0 42 13 272 6.5 25 0 30 19 201 6.7 29 0 No. Yds Avg Long TD 31 829 26.7 70 0 19 470 24.7 46 0 12 265 22.1 32 0
NET PUNTING AVG. 84/40.7 71/4	40.3 43 11 41 12 25 4 OT PTS 3 359 0 399 S PTS 0 101 0 54 0 36 0 36 0 36 0 36 0 32 0 24	King 83 TEAM 84 OPPONENTS 71 * PUNT RETURNS J. Ross LG J. Ross TM Carrie Cooper Thigpen TM Alexander TEAM OPPONENTS * KICKOFF RETURNS Jones J. Ross LG J. Ross TM Helu	3697 44.5 40.7 4 40 70 1 3697 44.0 40.7 4 40 70 1 3210 45.2 40.3 4 19 67 0 Ret FC Yds Avg Long TD 24 14 214 8.9 42 0 14 9 105 7.5 22 0 19 2 118 6.2 22 0 8 0 41 5.1 18 0 1 2 1 1.0 1 0 0 0 7 7 0 42 13 272 6.5 25 0 30 19 201 6.7 29 0 No. Yds Avg Long TD 31 829 26.7 70 0 19 470 24.7 46 0 12 265 22.1 32 0 4 85 21.3 37 0
NET PUNTING AVG. 84/40.7 71/4	40.3 43 11 41 12 25 4 0T PTS 3 359 0 399 S PTS 0 101 0 54 0 36 0 36 0 32 0 24 0 18	King 83 TEAM 84 OPPONENTS 71 * PUNT RETURNS J. Ross LG J. Ross TM Carrie Cooper Thigpen TM Alexander TEAM OPPONENTS * KICKOFF RETURNS Jones J. Ross LG J. Ross TM Helu Reece	3697 44.5 40.7 4 40 70 1 3697 44.0 40.7 4 40 70 1 3210 45.2 40.3 4 19 67 0 Ret FC Yds Avg Long TD 24 14 214 8.9 42 0 14 9 105 7.5 22 0 19 2 118 6.2 22 0 8 0 41 5.1 18 0 1 2 1 1.0 1 0 0 0 7 7 0 42 13 272 6.5 25 0 30 19 201 6.7 29 0 No. Yds Avg Long TD 31 829 26.7 70 0 19 470 24.7 46 0 12 265 22.1 32 0 4 85 21.3 37 0 2 32 16.0 18 0
NET PUNTING AVG. 84/40.7 71/4	40.3 43 11 41 12 25 4 OT PTS 3 359 0 399 S PTS 0 101 0 54 0 36 0 36 0 32 0 24 0 18	King 83 TEAM 84 OPPONENTS 71 PUNT RETURNS J. Ross LG J. Ross TM Carrie Cooper Thigpen TM Alexander TEAM OPPONENTS KICKOFF RETURNS JONES J. Ross LG J. Ross LG J. Ross TM Helu Reece Roberts	3697 44.5 40.7 4 40 70 1 3697 44.0 40.7 4 40 70 1 3210 45.2 40.3 4 19 67 0 Ret FC Yds Avg Long TD 24 14 214 8.9 42 0 14 9 105 7.5 22 0 19 2 118 6.2 22 0 8 0 41 5.1 18 0 1 2 1 1.0 1 0 0 0 7 7 0 42 13 272 6.5 25 0 30 19 201 6.7 29 0 No. Yds Avg Long TD 31 829 26.7 70 0 19 470 24.7 46 0 12 265 22.1 32 0 4 85 21.3 37 0 2 32 16.0 18 0 2 47 23.5 24 0
NET PUNTING AVG. 84/40.7 71/4	40.3 43 11 41 12 25 4 OT PTS 3 359 0 399 S PTS 0 101 0 54 0 36 0 36 0 32 0 24 0 18 0 18 0 6	King 83 TEAM 84 OPPONENTS 71 FPUNT RETURNS J. Ross LG J. Ross TM Carrie Cooper Thigpen TM Alexander TEAM OPPONENTS KICKOFF RETURNS Jones J. Ross LG J. Ross TM Helu Reece Roberts L. Smith	3697 44.5 40.7 4 40 70 1 3697 44.0 40.7 4 40 70 1 3210 45.2 40.3 4 19 67 0 Ret FC Yds Avg Long TD 24 14 214 8.9 42 0 14 9 105 7.5 22 0 19 2 118 6.2 22 0 8 0 41 5.1 18 0 1 2 1 1.0 1 0 0 0 7 7 0 42 13 272 6.5 25 0 30 19 201 6.7 29 0 No. Yds Avg Long TD 31 829 26.7 70 0 19 470 24.7 46 0 12 265 22.1 32 0 4 85 21.3 37 0 2 32 16.0 18 0 2 47 23.5 24 0 1 8 8.0 8 0
NET PUNTING AVG. 84/40.7 71/4	40.3 43 11 41 12 25 4 OT PTS 3 359 0 399 S PTS 0 101 0 54 0 36 0 36 0 36 0 36 0 32 0 24 0 18 0 18 0 6 0 6	King 83 TEAM 84 OPPONENTS 71 * PUNT RETURNS J. Ross LG J. Ross TM Carrie Cooper Thigpen TM Alexander TEAM OPPONENTS * KICKOFF RETURNS Jones J. Ross LG J. Ross TM Helu Reece Roberts L. Smith Thigpen TM	3697 44.5 40.7 4 40 70 1 3697 44.0 40.7 4 40 70 1 3210 45.2 40.3 4 19 67 0 Ret FC Yds Avg Long TD 24 14 214 8.9 42 0 14 9 105 7.5 22 0 19 2 118 6.2 22 0 8 0 41 5.1 18 0 1 2 1 1.0 1 0 0 0 7 7 0 42 13 272 6.5 25 0 30 19 201 6.7 29 0 No. Yds Avg Long TD 31 829 26.7 70 0 19 470 24.7 46 0 12 265 22.1 32 0 4 85 21.3 37 0 2 32 16.0 18 0 2 47 23.5 24 0 1 8 8.0 8 0 1 2 2.0 2 0
NET PUNTING AVG. 84/40.7 71/4	40.3 43 11 41 12 25 4 OT PTS 3 359 0 399 S PTS 0 101 0 54 0 36 0 36 0 36 0 36 0 32 0 24 0 18 0 18 0 18 0 6 0 6	King 83 TEAM 84 OPPONENTS 71 FUNT RETURNS J. Ross LG J. Ross TM Carrie Cooper Thigpen TM Alexander TEAM OPPONENTS KICKOFF RETURNS JONES J. Ross LG J. Ross TM Helu Reece Roberts L. Smith Thigpen TM TEAM	3697 44.5 40.7 4 40 70 1 3697 44.0 40.7 4 40 70 1 3210 45.2 40.3 4 19 67 0 Ret FC Yds Avg Long TD 24 14 214 8.9 42 0 14 9 105 7.5 22 0 19 2 118 6.2 22 0 8 0 41 5.1 18 0 1 2 1 1.0 1 0 0 0 7 7 0 42 13 272 6.5 25 0 30 19 201 6.7 29 0 No. Yds Avg Long TD 31 829 26.7 70 0 19 470 24.7 46 0 12 265 22.1 32 0 4 85 21.3 37 0 2 32 16.0 18 0 2 47 23.5 24 0 1 8 8.0 8 0 1 2 2.0 2 0 53 1268 23.9 70 0
NET PUNTING AVG. 84/40.7 71/4	40.3 43 11 41 12 25 4 OT PTS 3 359 0 399 S PTS 0 101 0 54 0 36 0 36 0 36 0 32 0 24 0 18 0 18 0 6 0 6 0 6	King 83 TEAM 84 OPPONENTS 71 FUNT RETURNS J. Ross LG J. Ross TM Carrie Cooper Thigpen TM Alexander TEAM OPPONENTS KICKOFF RETURNS Jones J. Ross LG J. Ross LG J. Ross TM Helu Reece Roberts L. Smith Thigpen TM TEAM OPPONENTS	3697 44.5 40.7 4 40 70 1 3697 44.0 40.7 4 40 70 1 3210 45.2 40.3 4 19 67 0 Ret FC Yds Avg Long TD 24 14 214 8.9 42 0 14 9 105 7.5 22 0 19 2 118 6.2 22 0 8 0 41 5.1 18 0 1 2 1 1.0 1 0 0 0 7 7 0 42 13 272 6.5 25 0 30 19 201 6.7 29 0 No. Yds Avg Long TD 31 829 26.7 70 0 19 470 24.7 46 0 12 265 22.1 32 0 4 85 21.3 37 0 2 32 16.0 18 0 2 47 23.5 24 0 1 8 8.0 8 0 1 2 2.0 2 0 53 1268 23.9 70 0 35 795 22.7 93t 1
NET PUNTING AVG. 84/40.7 71/4	40.3 43 11 41 12 25 4 OT PTS 3 359 0 399 S PTS 0 101 0 54 0 36 0 36 0 32 0 24 0 18 0 18 0 6 0 6 0 6 0 6	King 83 TEAM 84 OPPONENTS 71 * PUNT RETURNS J. Ross LG J. Ross TM Carrie Cooper Thigpen TM Alexander TEAM OPPONENTS * KICKOFF RETURNS Jones J. Ross LG J. Ross TM Helu Reece Roberts L. Smith Thigpen TM TEAM OPPONENTS * FIELD GOALS 1	3697 44.5 40.7 4 40 70 1 3697 44.0 40.7 4 40 70 1 3210 45.2 40.3 4 19 67 0 Ret FC Yds Avg Long TD 24 14 214 8.9 42 0 14 9 105 7.5 22 0 19 2 118 6.2 22 0 8 0 41 5.1 18 0 1 2 1 1.0 1 0 0 0 7 7 0 42 13 272 6.5 25 0 30 19 201 6.7 29 0 No. Yds Avg Long TD 31 829 26.7 70 0 19 470 24.7 46 0 12 265 22.1 32 0 4 85 21.3 37 0 2 32 16.0 18 0 2 47 23.5 24 0 1 8 8.0 8 0 1 2 2.0 2 0 53 1268 23.9 70 0 35 795 22.7 93t 1 -19 20-29 30-39 40-49 50+
NET PUNTING AVG. 84/40.7 71/4	40.3 43 11 41 12 25 4 OT PTS 3 359 0 399 S PTS 0 101 0 54 0 36 0 36 0 36 0 36 0 32 0 24 0 18 0 18 0 18 0 6 0 6 0 6 0 6 0 6	King 83 TEAM 84 OPPONENTS 71 * PUNT RETURNS J. Ross LG J. Ross TM Carrie Cooper Thigpen TM Alexander TEAM OPPONENTS * KICKOFF RETURNS Jones J. Ross LG J. Ross TM Helu Reece Roberts L. Smith Thigpen TM TEAM OPPONENTS * FIELD GOALS 1 Janikowski 0	3697 44.5 40.7 4 40 70 1 3697 44.0 40.7 4 40 70 1 3210 45.2 40.3 4 19 67 0 Ret FC Yds Avg Long TD 24 14 214 8.9 42 0 14 9 105 7.5 22 0 19 2 118 6.2 22 0 8 0 41 5.1 18 0 1 2 1 1.0 1 0 0 0 7 7 0 42 13 272 6.5 25 0 30 19 201 6.7 29 0 No. Yds Avg Long TD 31 829 26.7 70 0 19 470 24.7 46 0 12 265 22.1 32 0 4 85 21.3 37 0 2 32 16.0 18 0 2 47 23.5 24 0 1 8 8.0 8 0 1 2 2.0 2 0 53 1268 23.9 70 0 35 795 22.7 93t 1 -19 20-29 30-39 40-49 50+
NET PUNTING AVG. 84/40.7 71/4	40.3 43 11 41 12 25 4 OT PTS 3 359 0 399 S PTS 0 101 0 54 0 36 0 36 0 36 0 32 0 24 0 18 0 18 0 18 0 6 0 6 0 6 0 6 0 6 0 6 0 6	King	3697 44.5 40.7 4 40 70 1 3697 44.0 40.7 4 40 70 1 3697 44.0 40.7 4 40 70 1 3210 45.2 40.3 4 19 67 0 Ret FC Yds Avg Long TD 24 14 214 8.9 42 0 14 9 105 7.5 22 0 19 2 118 6.2 22 0 8 0 41 5.1 18 0 1 2 1 1.0 1 0 0 0 7 7 0 42 13 272 6.5 25 0 30 19 201 6.7 29 0 No. Yds Avg Long TD 31 829 26.7 70 0 19 470 24.7 46 0 12 265 22.1 32 0 4 85 21.3 37 0 2 32 16.0 18 0 2 47 23.5 24 0 1 8 8.0 8 0 2 47 23.5 24 0 1 8 8.0 8 0 1 2 2.0 2 0 53 1268 23.9 70 0 35 795 22.7 93t 1 -19 20-29 30-39 40-49 50+ / 0 7/ 7 5/ 6 5/ 8 4/5
NET PUNTING AVG. 84/40.7 71/4	40.3 43 11 41 12 25 4 OT PTS 3 359 0 399 S PTS 0 101 0 54 0 36 0 36 0 32 0 24 0 18 0 18 0 6 0 6 0 6 0 6 0 6 0 6 0 6 1 2	King 83 TEAM 84 OPPONENTS 71 F PUNT RETURNS J. Ross LG J. Ross TM Carrie Cooper Thigpen TM Alexander TEAM OPPONENTS KICKOFF RETURNS JONES J. Ross LG J. Ross LG J. Ross TM Helu Reece Roberts L. Smith Thigpen TM TEAM OPPONENTS FIELD GOALS Janikowski 0 OPPONENTS 2	3697 44.5 40.7 4 40 70 1 3697 44.0 40.7 4 40 70 1 3210 45.2 40.3 4 19 67 0 Ret FC Yds Avg Long TD 24 14 214 8.9 42 0 14 9 105 7.5 22 0 19 2 118 6.2 22 0 8 0 41 5.1 18 0 1 2 1 1.0 1 0 0 0 7 7 0 42 13 272 6.5 25 0 30 19 201 6.7 29 0 No. Yds Avg Long TD 31 829 26.7 70 0 12 265 22.1 32 0 4 85 21.3 37 0 2 32 16.0 18 0 2 47 23.5 24 0 1 8 8.0 8 0 1 2 2.0 2 0 53 1268 23.9 70 0 35 795 22.7 93t 1 -19 20-29 30-39 40-49 50+ / 0 7/ 7 5/ 6 5/ 8 4/5 / 0 7/ 7 5/ 6 5/ 8 4/5 / 2 11/11 11/12 9/13 3/4
NET PUNTING AVG. 84/40.7 71/4	40.3 43 11 41 12 25 4 OT PTS 3 359 0 399 S PTS 0 101 0 54 0 36 0 36 0 32 0 24 0 18 0 18 0 6 0 6 0 6 0 6 0 6 0 6 0 6 1 2 1 2	King 83 TEAM 84 OPPONENTS 71 PUNT RETURNS J. Ross LG J. Ross TM Carrie Cooper Thigpen TM Alexander TEAM OPPONENTS KICKOFF RETURNS Jones J. Ross LG J. Ross TM Helu Reece Roberts L. Smith Thigpen TM TEAM OPPONENTS FIELD GOALS Janikowski 0 OPPONENTS Janikowski: () (23G,46G	3697 44.5 40.7 4 40 70 1 3697 44.0 40.7 4 40 70 1 3210 45.2 40.3 4 19 67 0 Ret FC Yds Avg Long TD 24 14 214 8.9 42 0 14 9 105 7.5 22 0 19 2 118 6.2 22 0 8 0 41 5.1 18 0 1 2 1 1.0 1 0 0 0 7 7 0 42 13 272 6.5 25 0 30 19 201 6.7 29 0 No. Yds Avg Long TD 31 829 26.7 70 0 19 470 24.7 46 0 12 265 22.1 32 0 4 85 21.3 37 0 2 32 16.0 18 0 2 47 23.5 24 0 1 8 8.0 8 0 1 2 2.0 2 0 35 795 22.7 93t 1 -19 20-29 30-39 40-49 50+ / 0 7/ 7 5/ 6 5/ 8 4/5 / 0 7/ 7 5/ 6 5/ 8 4/5 / 0 7/ 7 5/ 6 5/ 8 4/5 / 2 11/11 11/12 9/13 3/4 ,48G) (23G,35G) (29G,41G)
NET PUNTING AVG. 84/40.7 71/4	40.3 43 11 41 12 25 4 OT PTS 3 359 0 399 S PTS 0 101 0 54 0 36 0 36 0 32 0 24 0 18 0 18 0 6 0 6 0 6 0 6 0 6 0 6 0 6 1 2 1 2	King 83 TEAM 84 OPPONENTS 71 FUNT RETURNS J. Ross LG J. Ross TM Carrie Cooper Thigpen TM Alexander TEAM OPPONENTS KICKOFF RETURNS JONES J. Ross LG J. Ross LG J. Ross TM Helu Reece Roberts L. Smith Thigpen TM TEAM OPPONENTS FIELD GOALS Janikowski 0 OPPONENTS 2 Janikowski: () (23G,46G (38B,40N,50G) (29G,32G,	3697 44.5 40.7 4 40 70 1 3697 44.0 40.7 4 40 70 1 3697 44.0 40.3 4 19 67 0 Ret FC Yds Avg Long TD 24 14 214 8.9 42 0 14 9 105 7.5 22 0 19 2 118 6.2 22 0 8 0 41 5.1 18 0 1 2 1 1.0 1 0 0 0 7 7 0 42 13 272 6.5 25 0 30 19 201 6.7 29 0 No. Yds Avg Long TD 31 829 26.7 70 0 19 470 24.7 46 0 12 265 22.1 32 0 4 85 21.3 37 0 2 32 16.0 18 0 2 47 23.5 24 0 1 8 8.0 8 0 1 2 2.0 2 0 53 1268 23.9 70 0 35 795 22.7 93t 1 -19 20-29 30-39 40-49 50+ / 0 7/ 7 5/ 6 5/ 8 4/5 / 2 11/11 11/12 9/13 3/4 / 486) (236,356) (296,416) 316) (52N,52G,476) () () (486,
NET PUNTING AVG. 84/40.7 71/4	40.3 43 11 41 12 25 4 OT PTS 3 359 0 399 S PTS 0 101 0 54 0 36 0 36 0 36 0 36 0 32 0 24 0 18 0 18 0 6 0 6 0 6 0 6 0 6 0 6 0 6 0 6 0 6 0 6	King 83 TEAM 84 OPPONENTS 71 FUNT RETURNS J. Ross LG J. Ross TM Carrie Cooper Thigpen TM Alexander TEAM OPPONENTS FICHORY TEAM OPPONENTS KICKOFF RETURNS Jones J. Ross LG J. Ross TM Helu Reece Roberts L. Smith Thigpen TM TEAM OPPONENTS FIELD GOALS Janikowski 0 OPPONENTS Janikowski: () (23G,46G (38B,40N,50G) (29G,42G,56G) (24G) (49N) (43N) (236	3697 44.5 40.7 4 40 70 1 3697 44.0 40.7 4 40 70 1 3210 45.2 40.3 4 19 67 0 Ret FC Yds Avg Long TD 24 14 214 8.9 42 0 14 9 105 7.5 22 0 19 2 118 6.2 22 0 8 0 41 5.1 18 0 1 2 1 1.0 1 0 0 0 7 7 0 42 13 272 6.5 25 0 30 19 201 6.7 29 0 No. Yds Avg Long TD 31 829 26.7 70 0 12 265 22.1 32 0 4 85 21.3 37 0 2 32 16.0 18 0 2 47 23.5 24 0 1 8 8.0 8 0 1 2 2.0 2 0 53 1268 23.9 70 0 35 795 22.7 93t 1 -19 20-29 30-39 40-49 50+ / 0 7/ 7 5/ 6 5/ 8 4/5 / 2 11/11 11/12 9/13 3/4 ,486) (23G,35G) (29G,41G) 31,910 2096
NET PUNTING AVG. 84/40.7 71/4 PENALTIES/YARDS 139/1102 104/94 FUMBLES/BALL LOST 27/10 18/15 TOUCHDOWNS 42 42 42 Rushing 7 12 Passing 34 22 Returns 1 * SCORE BY PERIODS Q1 Q2 Q3 Q4 07 TEAM 58 136 84 78 OPPONENTS 102 96 63 138 * SCORING TD-Ru-Pa-Rt K-PAT FG Janikowski 0 0 0 0 38/39 21/26 Crabtree 9 0 9 0 Cooper 6 0 6 0 0 Roberts 5 0 5 0 A. Holmes 4 0 4 0 Reece 3 0 3 0 Walford 3 0 3 0 Walford 3 0 3 0 Amerson LG 1 0 0 1 Amerson TM 1 0 0 1 Helu 1 0 1 0 Jones 1 0 1 0 Clawale 1 1 0 0 Rivera 1 0 1 0 L. Smith 1 0 1 0 L. Smith 1 0 1 0 Autry 0 0 0 0 Mayowa 0 0 0 0 Mayowa 0 0 0 0 TEAM 42 7 34 1 38/39 21/26 OPPONENTS 41 12 25 4 31/35 36/42 2-Pt Conv: Roberts, TM 1-3, OPP 5-6	40.3 43 11 41 12 25 4 OT PTS 3 359 0 399 S PTS 0 101 0 54 0 36 0 36 0 32 0 24 0 18 0 6 0 6 0 6 0 6 0 6 0 6 0 6 0 6 0 6 0 6	King 83 TEAM 84 OPPONENTS 71 FPUNT RETURNS J. Ross LG J. Ross TM Carrie Cooper Thigpen TM Alexander TEAM OPPONENTS KICKOFF RETURNS Jones J. Ross LG J. Ross LG J. Ross TM Helu Reece Roberts L. Smith Thigpen TM TEAM OPPONENTS FIELD GOALS Janikowski 0 OPPONENTS Janikowski: () (23G,46G (38B,40N,50G) (29G,32G, 56G) (24G) (49N) (43N) (23 OPP: (32G,35G) (22G,21G	3697 44.5 40.7 4 40 70 1 3697 44.0 40.7 4 40 70 1 3210 45.2 40.3 4 19 67 0 Ret FC Yds Avg Long TD 24 14 214 8.9 42 0 14 9 105 7.5 22 0 19 2 118 6.2 22 0 8 0 41 5.1 18 0 1 2 1 1.0 1 0 0 0 7 7 0 42 13 272 6.5 25 0 30 19 201 6.7 29 0 No. Yds Avg Long TD 31 829 26.7 70 0 12 265 22.1 32 0 4 85 21.3 37 0 2 32 16.0 18 0 2 47 23.5 24 0 1 8 8.0 8 0 1 2 2.0 2 0 53 1268 23.9 70 0 35 795 22.7 93t 1 -19 20-29 30-39 40-49 50+ / 0 7/ 7 5/ 6 5/ 8 4/5 / 2 11/11 11/12 9/13 3/4 ,486) (23G,35G) (29G,41G) 31G) (52N,52G,47G) () () (48G,63) (50G,31G) (29G) ,37G,31G) (24G,41G) (19G,
NET PUNTING AVG. 84/40.7 71/4 PENALTIES/YARDS 139/1102 104/94 FUMBLES/BALL LOST 27/10 18/1 TOUCHDOWNS 42 Rushing 7 1 Passing 34 2 Returns 1 * SCORE BY PERIODS 01 Q2 Q3 Q4 0 TEAM 58 136 84 78 OPPONENTS 102 96 63 138 * SCORING TD-Ru-Pa-Rt K-PAT FG Janikowski 0 0 0 0 38/39 21/26 Crabtree 9 0 9 0 Cooper 6 0 6 0 0 Murray 6 6 0 0 Ruberts 5 0 5 0 A. Holmes 4 0 4 0 Reece 3 0 3 0 Walford 3 0 3 0 Amerson LG 1 0 0 1 Amerson TM 1 0 0 1 Helu 1 0 1 0 Jones 1 0 1 0 Olawale 1 1 0 0 Rivera 1 0 1 0 L. Smith 1 0 1 0 Autry 0 0 0 0 Mayowa 0 0 0 0 TEAM 42 7 34 1 38/39 21/26 OPPONENTS 41 12 25 4 31/35 36/42 C-Pt Conv: Roberts, TM 1-3, OPP 5-6 SACKS: Mack 15, M. Smith 4, A. Smith 3	40.3 43 11 41 12 25 4 OT PTS 3 359 0 399 S PTS 0 101 0 54 0 36 0 36 0 32 0 24 0 18 0 6 0 6 0 6 0 6 0 6 0 6 0 6 0 6 0 6 0 6	King 83 TEAM 84 OPPONENTS 71 * PUNT RETURNS J. Ross LG J. Ross TM Carrie Cooper Thigpen TM Alexander TEAM OPPONENTS * KICKOFF RETURNS Jones J. Ross LG J. Ross TM Helu Reece Roberts L. Smith Thigpen TM TEAM OPPONENTS * FIELD GOALS Janikowski 0 OPPONENTS * FIELD GOALS Janikowski () (23G, 46G (38B, 40N, 50G) (29G, 32G, 56G) (24G) (49N) (43N) (23G, 56G) (24G, 49G) (25G, 20G, 52G) (54G, 49G) (25G, 20G, 55G) (22G, 21G, 54G, 49G) (25G, 20G, 52G) (3697 44.5 40.7 4 40 70 1 3697 44.0 40.7 4 40 70 1 3210 45.2 40.3 4 19 67 0 Ret FC Yds Avg Long TD 24 14 214 8.9 42 0 14 9 105 7.5 22 0 19 2 118 6.2 22 0 8 0 41 5.1 18 0 1 2 1 1.0 1 0 0 0 7 7 0 42 13 272 6.5 25 0 30 19 201 6.7 29 0 No. Yds Avg Long TD 31 829 26.7 70 0 19 470 24.7 46 0 12 265 22.1 32 0 4 85 21.3 37 0 2 32 16.0 18 0 2 47 23.5 24 0 1 8 8.0 8 0 1 2 2.0 2 0 53 1268 23.9 70 0 35 795 22.7 93t 1 -19 20-29 30-39 40-49 50+ / 0 7/ 7 5/ 6 5/ 8 4/5 / 0 7/ 7 5/ 6 5/ 8 4/5 / 2 11/11 11/12 9/13 3/4 ,48G) (23G,35G) (29G,41G) 31G) (52N,52G,47G) () () (48G,G,30G) (50G,31G) (29G,41G) 37G,31G) (24G,41G) (19G,40G,44G) (40G,44G) (40G,48G) (34G,38G,
NET PUNTING AVG. 84/40.7 71/4 PENALTIES/YARDS 139/1102 104/94 FUMBLES/BALL LOST 27/10 18/1 TOUCHDOWNS 42 42 42 Rushing 7 1 Passing 34 2 Returns 1 * SCORE BY PERIODS Q1 Q2 Q3 Q4 0 TEAM 58 136 84 78 OPPONENTS 102 96 63 138 * SCORING TD-RU-Pa-Rt K-PAT FG Janikowski 0 0 0 0 38/39 21/26 Crabtree 9 0 9 0 Cooper 6 0 6 0 0 Murray 6 6 0 0 Roberts 5 0 5 0 A. Holmes 4 0 4 0 Reece 3 0 3 0 Walford 1 0 0 1 Amerson IG 1 0 0 1 Amerson TM 1 0 0 1 Helu 1 0 1 0 Jones 1 0 1 0 Clawale 1 1 0 0 Rivera 1 0 1 0 L. Smith 1 0 1 0 Autry 0 0 0 0 0 Mayowa 0 0 0 0 Mayowa 0 0 0 0 TEAM 42 7 34 1 38/39 21/26 OPPONENTS 41 12 25 4 31/35 36/42 2-Pt Conv: Roberts, TM 1-3, OPP 5-6 SACKS: Mack 15, M. Smith 4, A. Smith 3. Autry 3, Heeney 2.5, M. Edwards 2,	40.3 43 11 41 12 25 4 OT PTS 3 359 0 399 S PTS 0 101 0 54 0 36 0 36 0 32 0 24 0 18 0 18 0 18 0 6 0 6 0 6 0 6 0 6 0 6 0 6 0 6 0 6 1 2 2 359 2 399	King 83 TEAM 84 OPPONENTS 71 FUNT RETURNS J. Ross LG J. Ross TM Carrie Cooper Thigpen TM Alexander TEAM OPPONENTS FIELD GOALS L. Smith Thigpen TM TEAM OPPONENTS FIELD GOALS Janikowski 0 TEAM 0 OPPONENTS Janikowski () (23G,466 (38B,40N,50G) (29G,32G,56G) (24G) (49N) (43N) (23) OPF: (32G,35G) (22G,21G S4G,49G) (25G,20G,52G) (41N,18G) (20G,38G,53N,3	3697 44.5 40.7 4 40 70 1 3697 44.0 40.7 4 40 70 1 3697 44.0 40.7 4 40 70 1 3210 45.2 40.3 4 19 67 0 Ret FC Yds Avg Long TD 24 14 214 8.9 42 0 14 9 105 7.5 22 0 19 2 118 6.2 22 0 8 0 41 5.1 18 0 1 2 1 1.0 1 0 0 0 7 7 0 42 13 272 6.5 25 0 30 19 201 6.7 29 0 No. Yds Avg Long TD 31 829 26.7 70 0 12 265 22.1 32 0 4 85 21.3 37 0 2 32 16.0 18 0 2 47 23.5 24 0 1 8 8.0 8 0 2 47 23.5 24 0 1 8 8.0 8 0 2 47 23.5 24 0 1 8 8.0 8 0 2 47 23.5 24 0 1 8 8.0 8 0 1 2 2.0 2 0 53 1268 23.9 70 0 35 795 22.7 93t 1
NET PUNTING AVG. 84/40.7 71/4 PENALTIES/YARDS 139/1102 104/94 FUMBLES/BALL LOST 27/10 18/1 TOUCHDOWNS 42 Rushing 7 1 Passing 34 2 Returns 1 * SCORE BY PERIODS 01 Q2 Q3 Q4 0 TEAM 58 136 84 78 OPPONENTS 102 96 63 138 * SCORING TD-Ru-Pa-Rt K-PAT FG Janikowski 0 0 0 0 38/39 21/26 Crabtree 9 0 9 0 Cooper 6 0 6 0 0 Murray 6 6 0 0 Ruberts 5 0 5 0 A. Holmes 4 0 4 0 Reece 3 0 3 0 Walford 3 0 3 0 Amerson LG 1 0 0 1 Amerson TM 1 0 0 1 Helu 1 0 1 0 Jones 1 0 1 0 Olawale 1 1 0 0 Rivera 1 0 1 0 L. Smith 1 0 1 0 Autry 0 0 0 0 Mayowa 0 0 0 0 TEAM 42 7 34 1 38/39 21/26 OPPONENTS 41 12 25 4 31/35 36/42 C-Pt Conv: Roberts, TM 1-3, OPP 5-6 SACKS: Mack 15, M. Smith 4, A. Smith 3	40.3 43 11 41 12 25 4 OT PTS 3 359 0 399 S PTS 0 101 0 54 0 36 0 36 0 32 0 24 0 18 0 18 0 18 0 6 0 6 0 6 0 6 0 6 0 6 0 6 0 6 0 6 1 2 2 359 2 399	King 83 TEAM 84 OPPONENTS 71 FUNT RETURNS J. Ross LG J. Ross TM Carrie Cooper Thigpen TM Alexander TEAM OPPONENTS FIELD GOALS L. Smith Thigpen TM TEAM OPPONENTS FIELD GOALS Janikowski 0 TEAM 0 OPPONENTS Janikowski () (23G,466 (38B,40N,50G) (29G,32G,56G) (24G) (49N) (43N) (23) OPF: (32G,35G) (22G,21G S4G,49G) (25G,20G,52G) (41N,18G) (20G,38G,53N,3	3697 44.5 40.7 4 40 70 1 3697 44.0 40.7 4 40 70 1 3210 45.2 40.3 4 19 67 0 Ret FC Yds Avg Long TD 24 14 214 8.9 42 0 14 9 105 7.5 22 0 19 2 118 6.2 22 0 8 0 41 5.1 18 0 1 2 1 1.0 1 0 0 0 7 7 0 42 13 272 6.5 25 0 30 19 201 6.7 29 0 No. Yds Avg Long TD 31 829 26.7 70 0 19 470 24.7 46 0 12 265 22.1 32 0 4 85 21.3 37 0 2 32 16.0 18 0 2 47 23.5 24 0 1 8 8.0 8 0 1 2 2.0 2 0 53 1268 23.9 70 0 35 795 22.7 93t 1 -19 20-29 30-39 40-49 50+ / 0 7/ 7 5/ 6 5/ 8 4/5 / 0 7/ 7 5/ 6 5/ 8 4/5 / 2 11/11 11/12 9/13 3/4 ,48G) (23G,35G) (29G,41G) 31G) (52N,52G,47G) () () (48G,G,30G) (50G,31G) (29G,41G) 37G,31G) (24G,41G) (19G,40G,44G) (40G,44G) (40G,48G) (34G,38G,
NET PUNTING AVG. 84/40.7 71/4 PENALTIES/YARDS 139/1102 104/94 FUMBLES/BALL LOST 27/10 18/1 TOUCHDOWNS 42 Rushing 7 1 Passing 34 2 Returns 1 **SCORE BY PERIODS Q1 Q2 Q3 Q4 0 TEAM 58 136 84 78 OPPONENTS 102 96 63 138 **SCORING TD-Ru-Pa-Rt K-PAT FG Janikowski 0 0 0 0 38/39 21/26 Crabtree 9 0 9 0 Cooper 6 0 6 0 0 Murray 6 6 0 0 Rubray 7 0 0 0 1 Rubray 1 0 1 0 Rubray 1 1 1 1 0 Rubray 1 1 1 1 0 Rubray 1 1 1 1 1 0 Rubray 1 1 1 2 5 4 31/35 36/42 P-Pt Conv: Roberts, TM 1-3, OPP 5-6 SACKS: Mack 15, M. Smith 4, A. Smith 3 Rubray 3, Heeney 2.5, M. Edwards 2,	40.3 43 11 41 12 25 4 OT PTS 3 359 0 399 S PTS 0 101 0 54 0 36 0 36 0 36 0 32 0 24 0 18 0 18 0 6 0 6 0 6 0 6 0 6 0 6 0 6 0 6 0 6 0 6	King 83 TEAM 84 OPPONENTS 71 FUNT RETURNS J. Ross LG J. Ross TM Carrie Cooper Thigpen TM Alexander TEAM OPPONENTS FIELD GOALS L. Smith Thigpen TM TEAM OPPONENTS FIELD GOALS Janikowski 0 TEAM 0 OPPONENTS Janikowski () (23G,466 (38B,40N,50G) (29G,32G,56G) (24G) (49N) (43N) (23) OPF: (32G,35G) (22G,21G S4G,49G) (25G,20G,52G) (41N,18G) (20G,38G,53N,3	3697 44.5 40.7 4 40 70 1 3697 44.0 40.7 4 40 70 1 3697 44.0 40.7 4 40 70 1 3210 45.2 40.3 4 19 67 0 Ret FC Yds Avg Long TD 24 14 214 8.9 42 0 14 9 105 7.5 22 0 19 2 118 6.2 22 0 8 0 41 5.1 18 0 1 2 1 1.0 1 0 0 0 7 7 0 42 13 272 6.5 25 0 30 19 201 6.7 29 0 No. Yds Avg Long TD 31 829 26.7 70 0 12 265 22.1 32 0 4 85 21.3 37 0 2 32 16.0 18 0 2 47 23.5 24 0 1 8 8.0 8 0 2 47 23.5 24 0 1 8 8.0 8 0 2 47 23.5 24 0 1 8 8.0 8 0 2 47 23.5 24 0 1 8 8.0 8 0 1 2 2.0 2 0 53 1268 23.9 70 0 35 795 22.7 93t 1
NET PUNTING AVG. 84/40.7 71/4 PENALTIES/YARDS 139/1102 104/94 FUMBLES/BALL LOST 27/10 18/1 TOUCHDOWNS 42 Rushing 7 1 Passing 34 2 Returns 1 * SCORE BY PERIODS Q1 Q2 Q3 Q4 0 TEAM 58 136 84 78 OPPONENTS 102 96 63 138 * SCORING TD-Ru-Pa-Rt K-PAT FG Janikowski 0 0 0 0 38/39 21/26 Crabtree 9 0 9 0 Cooper 6 0 6 0 Murray 6 6 0 0 Roberts 5 0 5 0 A. Holmes 4 0 4 0 Reece 3 0 3 0 Walford 1 0 0 1 Helu 1 0 1 0 Jones 1 0 1 0 Olawale 1 1 0 0 Rivera 1 0 1 0 Rivera 1 0 1 0 L. Smith 1 0 1 0 Autry 0 0 0 0 Mayowa 0 0 0 0 TEAM 42 7 34 1 38/39 21/26 OPPONENTS 41 12 25 4 31/35 36/42 2-Pt Conv: Roberts, TM 1-3, OPP 5-6 SACKS: Mack 15, M. Smith 4, A. Smith 3 Autry 3, Heeney 2.5, M. Edwards 2, Armstrong TM 1, Ball 1, Harris 1, Hayde Lofton 1, Mayowa 1, Tuck 1, Williams 1, TM 38, OPP 33	40.3 43 11 41 12 25 4 OT PTS 3 359 0 399 S PTS 0 101 0 54 0 36 0 36 0 36 0 32 0 24 0 18 0 18 0 6 0 6 0 6 0 6 0 6 0 6 0 6 0 6 0 6 0 6	King 83 TEAM 84 OPPONENTS 71 FUNT RETURNS J. Ross LG J. Ross TM Carrie Cooper Thigpen TM Alexander TEAM OPPONENTS FICHORY ALEXAM OPPONENTS KICKOFF RETURNS JONES J. Ross LG J. Ross TM Helu Reece Roberts L. Smith Thigpen TM TEAM OPPONENTS FIELD GOALS Janikowski 0 OPPONENTS FIELD GOALS Janikowski () (23G,46G (38B,40N,50G) (29G,32G,56G) (24G) (49N) (43N) (23) OPP: (32G,35G) (22G,21G 54G,49G) (25G,20G,52G) (41N,18G) (25G,20G,38G,53N,3 (41G,35G,29G,20G,49N) (3697 44.5 40.7 4 40 70 1 3697 44.0 40.7 4 40 70 1 3697 44.0 40.7 4 40 70 1 3210 45.2 40.3 4 19 67 0 Ret FC Yds Avg Long TD 24 14 214 8.9 42 0 14 9 105 7.5 22 0 19 2 118 6.2 22 0 8 0 41 5.1 18 0 1 2 1 1.0 1 0 0 0 7 7 0 42 13 272 6.5 25 0 30 19 201 6.7 29 0 No. Yds Avg Long TD 31 829 26.7 70 0 12 265 22.1 32 0 4 85 21.3 37 0 2 32 16.0 18 0 2 47 23.5 24 0 1 8 8.0 8 0 2 47 23.5 24 0 1 8 8.0 8 0 2 47 23.5 24 0 1 8 8.0 8 0 2 47 23.5 24 0 1 8 8.0 8 0 1 2 2.0 2 0 53 1268 23.9 70 0 35 795 22.7 93t 1
NET PUNTING AVG. 84/40.7 71/4 PENALTIES/YARDS 139/1102 104/94 FUMBLES/BALL LOST 27/10 18/1 TOUCHDOWNS 42 Rushing 7 1 Passing 34 2 Returns 1 * SCORE BY PERIODS Q1 Q2 Q3 Q4 0 TEAM 58 136 84 78 OPPONENTS 102 96 63 138 * SCORING TD-RU-PA-Rt K-PAT FG Janikowski 0 0 0 0 38/39 21/26 Crabtree 9 0 9 0 Cooper 6 0 6 0 0 Rurray 6 6 0 0 Rurray 6 6 0 0 Roberts 5 0 5 0 A. Holmes 4 0 4 0 Reece 3 0 3 0 Walford 3 0 3 0 Walford 3 0 3 0 Walford 3 0 3 0 Amerson LG 1 0 0 1 Amerson TM 1 0 0 1 Helu 1 0 1 0 Jones 1 0 1 0 Clawale 1 1 0 0 Rivera 1 0 1 0 L. Smith 1 0 1 0 Autry 0 0 0 0 0 Mayowa 0 0 0 0 TEAM 42 7 34 1 38/39 21/26 OPPONENTS 41 12 25 4 31/35 36/42 2-Pt Conv: Roberts, TM 1-3, OPP 5-6 SACKS: Mack 15, M. Smith 4, A. Smith 3 Autry 3, Heeney 2.5, M. Edwards 2, Armstrong TM 1, Ball 1, Harris 1, Hayde Lofton 1, Mayowa 1, Tuck 1, Williams 1, TM 38, OPP 33 FUM/LOST: Carr 10/3, Murray 4/1,	40.3 43 11 41 12 25 4 OT PTS 3 359 0 399 S PTS 0 101 0 54 0 36 0 36 0 32 0 24 0 18 0 18 0 18 0 6 0 6 0 6 0 6 0 6 0 6 0 6 0 6 0 6 1 2 1 2 2 359 2 399 .5,	King 83 TEAM 84 OPPONENTS 71 FUNT RETURNS J. Ross LG J. Ross TM Carrie Cooper Thigpen TM Alexander TEAM OPPONENTS FICHORY ALEXAM OPPONENTS KICKOFF RETURNS JONES J. Ross LG J. Ross TM Helu Reece Roberts L. Smith Thigpen TM TEAM OPPONENTS FIELD GOALS Janikowski 0 OPPONENTS FIELD GOALS Janikowski () (23G,46G (38B,40N,50G) (29G,32G,56G) (24G) (49N) (43N) (23) OPP: (32G,35G) (22G,21G 54G,49G) (25G,20G,52G) (41N,18G) (25G,20G,38G,53N,3 (41G,35G,29G,20G,49N) (3697 44.5 40.7 4 40 70 1 3697 44.0 40.7 4 40 70 1 3697 44.0 40.7 4 40 70 1 3210 45.2 40.3 4 19 67 0 Ret FC Yds Avg Long TD 24 14 214 8.9 42 0 14 9 105 7.5 22 0 19 2 118 6.2 22 0 8 0 41 5.1 18 0 1 2 1 1.0 1 0 0 0 7 7 0 42 13 272 6.5 25 0 30 19 201 6.7 29 0 No. Yds Avg Long TD 31 829 26.7 70 0 12 265 22.1 32 0 4 85 21.3 37 0 2 32 16.0 18 0 2 47 23.5 24 0 1 8 8.0 8 0 2 47 23.5 24 0 1 8 8.0 8 0 2 47 23.5 24 0 1 8 8.0 8 0 2 47 23.5 24 0 1 8 8.0 8 0 1 2 2.0 2 0 53 1268 23.9 70 0 35 795 22.7 93t 1
NET PUNTING AVG. 84/40.7 71/4 PENALTIES/YARDS 139/1102 104/94 FUMBLES/BALL LOST 27/10 18/1 TOUCHDOWNS 42 Rushing 7 1 Passing 34 2 Returns 1 * SCORE BY PERIODS Q1 Q2 Q3 Q4 Q1 TEAM 58 136 84 78 OPPONENTS 102 96 63 138 * SCORING TD-Ru-Pa-Rt K-PAT FG Janikowski 0 0 0 0 38/39 21/26 Crabtree 9 0 9 0 Cooper 6 0 6 0 0 Murray 6 6 0 0 Roberts 5 0 5 0 A. Holmes 4 0 4 0 Reece 3 0 3 0 Walford 3 0 3 0 Walford 3 0 3 0 Walford 3 0 3 0 Amerson LG 1 0 0 1 Amerson TM 1 0 0 1 Helu 1 0 1 0 Jones 1 0 1 0 Olawale 1 1 0 0 Rivera 1 0 1 0 L. Smith 1 0 1 0 Autry 0 0 0 0 Mayowa 0 0 0 0 TEAM 42 7 34 1 38/39 21/26 CPPONENTS 41 12 25 4 31/35 36/42 2-Pt Conv: Roberts, TM 1-3, OPP 5-6 SACKS: Mack 15, M. Smith 4, A. Smith 3. Autry 3, Heeney 2.5, M. Edwards 2, Armstrong TM 1, Ball 1, Harris 1, Hayde Lofton 1, Mayowa 1, Tuck 1, Williams 1, TM 38, OPP 33 FUM/LOST: Carr 10/3, Murray 4/1, J. Ross(LG) 4/3, Jones 2/1, Rivera 2/0,	40.3 43 11 41 12 25 4 OT PTS 3 359 0 399 S PTS 0 101 0 54 0 36 0 36 0 32 0 24 0 18 0 18 0 6 0 6 0 6 0 6 0 6 0 6 0 6 0 6 0 6 0 6	King 83 TEAM 84 OPPONENTS 71 FUNT RETURNS J. Ross LG J. Ross TM Carrie Cooper Thigpen TM Alexander TEAM OPPONENTS FICHORY ALEXAM OPPONENTS KICKOFF RETURNS JONES J. Ross LG J. Ross TM Helu Reece Roberts L. Smith Thigpen TM TEAM OPPONENTS FIELD GOALS Janikowski 0 OPPONENTS FIELD GOALS Janikowski () (23G,46G (38B,40N,50G) (29G,32G,56G) (24G) (49N) (43N) (23) OPP: (32G,35G) (22G,21G 54G,49G) (25G,20G,52G) (41N,18G) (25G,20G,38G,53N,3 (41G,35G,29G,20G,49N) (3697 44.5 40.7 4 40 70 1 3697 44.0 40.7 4 40 70 1 3697 44.0 40.7 4 40 70 1 3210 45.2 40.3 4 19 67 0 Ret FC Yds Avg Long TD 24 14 214 8.9 42 0 14 9 105 7.5 22 0 19 2 118 6.2 22 0 8 0 41 5.1 18 0 1 2 1 1.0 1 0 0 0 7 7 0 42 13 272 6.5 25 0 30 19 201 6.7 29 0 No. Yds Avg Long TD 31 829 26.7 70 0 12 265 22.1 32 0 4 85 21.3 37 0 2 32 16.0 18 0 2 47 23.5 24 0 1 8 8.0 8 0 2 47 23.5 24 0 1 8 8.0 8 0 2 47 23.5 24 0 1 8 8.0 8 0 2 47 23.5 24 0 1 8 8.0 8 0 1 2 2.0 2 0 53 1268 23.9 70 0 35 795 22.7 93t 1
NET PUNTING AVG. 84/40.7 71/4 PENALTIES/YARDS 139/1102 104/94 FUMBLES/BALL LOST 27/10 18/1 TOUCHDOWNS 42 Rushing 7 1 Passing 34 2 Returns 1 * SCORE BY PERIODS Q1 Q2 Q3 Q4 0 TEAM 58 136 84 78 OPPONENTS 102 96 63 138 * SCORING TD-Ru-Pa-Rt K-PAT FG Janikowski 0 0 0 0 38/39 21/26 Crabtree 9 0 9 0 Cooper 6 0 6 0 0 Murray 6 6 0 0 Roberts 5 0 5 0 5 A. Holmes 4 0 4 0 Reece 3 0 3 0 Walford 1 0 0 1 Amerson IG 1 0 0 1 Amerson IG 1 0 0 1 Amerson IG 1 0 0 1 Helu 1 0 1 0 Jones 1 0 1 0 Clawale 1 1 0 0 Rivera 1 0 1 0 L. Smith 1 0 1 0 Autry 0 0 0 0 0 Rivera 1 0 1 0 Autry 0 0 0 0 0 TEAM 42 7 34 1 38/39 21/26 OPPONENTS 41 12 25 4 31/35 36/42 2-Pt Conv: Roberts, TM 1-3, OPP 5-6 SACKS: Mack 15, M. Smith 4, A. Smith 3 Autry 3, Heeney 2.5, M. Edwards 2, Armstrong TM 1, Ball 1, Harris 1, Hayde Lofton 1, Mayowa 1, Tuck 1, Williams 1, TM 38, OPP 33 FUM/LOST: Carr 10/3, Murray 4/1,	40.3 43 11 41 12 25 4 OT PTS 3 359 0 399 S PTS 0 101 0 54 0 36 0 36 0 32 0 24 0 18 0 18 0 6 0 6 0 6 0 6 0 6 0 6 0 6 0 6 0 6 0 6	King 83 TEAM 84 OPPONENTS 71 FUNT RETURNS J. Ross LG J. Ross TM Carrie Cooper Thigpen TM Alexander TEAM OPPONENTS FICHORY ALEXAM OPPONENTS KICKOFF RETURNS JONES J. Ross LG J. Ross TM Helu Reece Roberts L. Smith Thigpen TM TEAM OPPONENTS FIELD GOALS Janikowski 0 OPPONENTS FIELD GOALS Janikowski () (23G,46G (38B,40N,50G) (29G,32G,56G) (24G) (49N) (43N) (23) OPP: (32G,35G) (22G,21G 54G,49G) (25G,20G,52G) (41N,18G) (25G,20G,38G,53N,3 (41G,35G,29G,20G,49N) (3697 44.5 40.7 4 40 70 1 3697 44.0 40.7 4 40 70 1 3697 44.0 40.7 4 40 70 1 3210 45.2 40.3 4 19 67 0 Ret FC Yds Avg Long TD 24 14 214 8.9 42 0 14 9 105 7.5 22 0 19 2 118 6.2 22 0 8 0 41 5.1 18 0 1 2 1 1.0 1 0 0 0 7 7 0 42 13 272 6.5 25 0 30 19 201 6.7 29 0 No. Yds Avg Long TD 31 829 26.7 70 0 12 265 22.1 32 0 4 85 21.3 37 0 2 32 16.0 18 0 2 47 23.5 24 0 1 8 8.0 8 0 2 47 23.5 24 0 1 8 8.0 8 0 2 47 23.5 24 0 1 8 8.0 8 0 2 47 23.5 24 0 1 8 8.0 8 0 1 2 2.0 2 0 53 1268 23.9 70 0 35 795 22.7 93t 1
NET PUNTING AVG. 84/40.7 71/4 PENALTIES/YARDS 139/1102 104/94 FUMBLES/BALL LOST 27/10 18/1 TOUCHDOWNS 42 Rushing 7 1 Passing 34 2 Returns 1 SCORE BY PERIODS Q1 Q2 Q3 Q4 0 TEAM 58 136 84 78 OPPONENTS 102 96 63 138 SCORING TD-Ru-Pa-Rt K-PAT FG Janikowski 0 0 0 0 38/39 21/26 Crabtree 9 0 9 0 Cooper 6 0 6 0 0 Murray 6 6 6 0 0 Roberts 5 0 5 0 A. Holmes 4 0 4 0 Reece 3 0 3 0 Walford 3 0 3 0 Walford 3 0 3 0 Amerson LG 1 0 0 1 Amerson TM 1 0 0 1 Helu 1 0 1 0 Jones 1 0 1 0 Clawale 1 1 0 0 Rivera 1 0 1 0 Clawale 1 1 0 0 Rivera 1 0 1 0 L. Smith 1 0 1 0 Autry 0 0 0 0 Mayowa 0 0 0 0 TEAM 42 7 34 1 38/39 21/26 CPPONENTS 41 12 25 4 31/35 36/42 2-Pt Conv: Roberts, TM 1-3, OPP 5-6 SACKS: Mack 15, M. Smith 4, A. Smith 3. Autry 3, Heeney 2.5, M. Edwards 2, Armstrong TM 1, Ball 1, Harris 1, Hayde Lofton 1, Mayowa 1, Tuck 1, Williams 1, TM 38, OPP 33 FUM/LOST: Carr 10/3, Murray 4/1, J. Ross(LG) 4/3, Jones 2/1, Rivera 2/0,	40.3 43 11 41 12 25 4 OT PTS 3 359 0 399 S PTS 0 101 0 54 0 36 0 36 0 32 0 24 0 18 0 18 0 6 0 6 0 6 0 6 0 6 0 6 0 6 0 6 0 6 0 6	King 83 TEAM 84 OPPONENTS 71 FUNT RETURNS J. Ross LG J. Ross TM Carrie Cooper Thigpen TM Alexander TEAM OPPONENTS FICHORY ALEXAM OPPONENTS KICKOFF RETURNS JONES J. Ross LG J. Ross TM Helu Reece Roberts L. Smith Thigpen TM TEAM OPPONENTS FIELD GOALS Janikowski 0 OPPONENTS FIELD GOALS Janikowski () (23G,46G (38B,40N,50G) (29G,32G,56G) (24G) (49N) (43N) (23) OPP: (32G,35G) (22G,21G 54G,49G) (25G,20G,52G) (41N,18G) (25G,20G,38G,53N,3 (41G,35G,29G,20G,49N) (3697 44.5 40.7 4 40 70 1 3697 44.0 40.7 4 40 70 1 3697 44.0 40.7 4 40 70 1 3210 45.2 40.3 4 19 67 0 Ret FC Yds Avg Long TD 24 14 214 8.9 42 0 14 9 105 7.5 22 0 19 2 118 6.2 22 0 8 0 41 5.1 18 0 1 2 1 1.0 1 0 0 0 7 7 0 42 13 272 6.5 25 0 30 19 201 6.7 29 0 No. Yds Avg Long TD 31 829 26.7 70 0 12 265 22.1 32 0 4 85 21.3 37 0 2 32 16.0 18 0 2 47 23.5 24 0 1 8 8.0 8 0 2 47 23.5 24 0 1 8 8.0 8 0 2 47 23.5 24 0 1 8 8.0 8 0 2 47 23.5 24 0 1 8 8.0 8 0 1 2 2.0 2 0 53 1268 23.9 70 0 35 795 22.7 93t 1
NET PUNTING AVG. 84/40.7 71/4 PENALTIES/YARDS 139/1102 104/94 FUMBLES/BALL LOST 27/10 18/15 TOUCHDOWNS 42 Rushing 7 1 Passing 34 2 Returns 1 * SCORE BY PERIODS 01 02 03 04 05 TEAM 58 136 84 78 OPPONENTS 102 96 63 138 * SCORING TD-Ru-Pa-Rt K-PAT FG Janikowski 0 0 0 0 38/39 21/26 Crabtree 9 0 9 0 Cooper 6 0 6 0 0 Rurray 6 6 0 0 0 Roberts 5 0 5 0 A. Holmes 4 0 4 0 Reece 3 0 3 0 Walford 3 0 3 0 Walford 3 0 3 0 Amerson LG 1 0 0 1 Amerson TM 1 0 0 1 Helu 1 0 1 0 Jones 1 0 1 0 Olawale 1 1 0 0 Rivera 1 0 1 0 L. Smith 1 0 1 0 L. Smith 1 0 1 0 Autry 0 0 0 0 Mayowa 0 0 0 0 TEAM 42 7 34 1 38/39 21/26 CPPONENTS 41 12 25 4 31/35 36/42 2-Pt Conv: Roberts, TM 1-3, OPP 5-6 SACKS: Mack 15, M. Smith 4, A. Smith 3 Autry 3, Heeney 2.5, M. Edwards 2, Armstrong TM 1, Ball 1, Harris 1, Hayde Lofton 1, Mayowa 1, Tuck 1, Williams 1, TM 38, OPP 33 FUM/LOST: Carr 10/3, Murray 4/1, J. Ross(LG) 4/3, Jones 2/1, Rivera 2/0, J. Ross(TM) 2/1, Alexander 1/1, Cooper	40.3 43 11 41 12 25 4 OT PTS 3 359 0 399 S PTS 0 101 0 54 0 36 0 36 0 32 0 24 0 18 0 18 0 6 0 6 0 6 0 6 0 6 0 6 0 6 0 6 0 6 0 6	King 83 TEAM 84 OPPONENTS 71 FUNT RETURNS J. Ross LG J. Ross TM Carrie Cooper Thigpen TM Alexander TEAM OPPONENTS FICHORY ALEXAM OPPONENTS KICKOFF RETURNS JONES J. Ross LG J. Ross TM Helu Reece Roberts L. Smith Thigpen TM TEAM OPPONENTS FIELD GOALS Janikowski 0 OPPONENTS FIELD GOALS Janikowski () (23G,46G (38B,40N,50G) (29G,32G,56G) (24G) (49N) (43N) (23) OPP: (32G,35G) (22G,21G 54G,49G) (25G,20G,52G) (41N,18G) (25G,20G,38G,53N,3 (41G,35G,29G,20G,49N) (3697 44.5 40.7 4 40 70 1 3697 44.0 40.7 4 40 70 1 3697 44.0 40.7 4 40 70 1 3210 45.2 40.3 4 19 67 0 Ret FC Yds Avg Long TD 24 14 214 8.9 42 0 14 9 105 7.5 22 0 19 2 118 6.2 22 0 8 0 41 5.1 18 0 1 2 1 1.0 1 0 0 0 7 7 0 42 13 272 6.5 25 0 30 19 201 6.7 29 0 No. Yds Avg Long TD 31 829 26.7 70 0 12 265 22.1 32 0 4 85 21.3 37 0 2 32 16.0 18 0 2 47 23.5 24 0 1 8 8.0 8 0 2 47 23.5 24 0 1 8 8.0 8 0 2 47 23.5 24 0 1 8 8.0 8 0 2 47 23.5 24 0 1 8 8.0 8 0 1 2 2.0 2 0 53 1268 23.9 70 0 35 795 22.7 93t 1

* PASSING	Att	Cmp	Yds	Cmp%	Yds/Att	TD	TD % 1	Int	Int%	Long	Sack/Lost	Rating
Carr	573	350	3987	61.1	6.96	32	5.6	13	2.3	68t	31/ 230	91.1
McGloin	32	23	142	71.9	4.44	2	6.3	1	3.1	14	2/ 20	88.3
TEAM	605	373	4129	61.7	6.82	34	5.6	14	2.3	68t	33/ 250	91.0
OPPONENTS	641	404	4351	63.0	6.79	25	3.9 1	14	2.2	59	38/ 211	86.8



DEFENSE/SPECIAL TEAMS STATS

				DEFE	NSE								
		T	CKL	FS		INT	ERC	FPT	101	JS	FI	IMR	LES
Player	Total			Sk.	Yds.								
Malcolm Smith	143	98	45	4.0	22.0	1	27	_	0	7	2	0	0
Charles Woodson		68	28	0.0	0.0	5	22	11	0	10	1	3	36
Curtis Lofton	80	53	27	1.0	0.0	0	0	0	0	0	0	1	0
Khalil Mack	79	58	21	15.0	89.0	0	0	0	0	4	2	0	0
DJ Hayden	70	64	6	1.0	5.0	1	1	1	0	7	1	0	0
David Amerson	60	55	5	0.0	0.0	4	28	24t	1	26	1	0	0
Dan Williams	59	34	25	1.0	3.5	0	0	0	0	3	0	1	0
TJ Carrie	53	43	10	0.0	0.0	1	2	2	0	11	1	0	0
Mario Edwards	41	31	10	2.0	10.0	0	0	0	0	2	3	0	0
Ben Heeney	39	28	11	2.5	17.5	0	0	0	0	0	1	0	0
Neiko Thorpe	36	33	3	0.0	0.0	1	-12	-12	0	6	0	0	0
Larry Asante	33	20	13	0.0	0.0	0	0	0	0	3	0	0	0
Denico Autry	29	19	10	3.0	17.0	0	0	0	0	4	0	0	0
Aldon Smith	29	17	12	3.5	24.0	0	0	0	0	3	0	0	0
Stacy McGee	27	16	11	0.0	0.0	0	0	0	0	1	0	1	0
Taylor Mays	25	13	12	0.0	0.0	0	0	0	0	6	0	0	0
Justin Ellis	22	15	7	0.0	0.0	0	0	0	0	2	0	0	0
Ray-Ray Armstro	ng 17	15	2	1.0	3.0	0	0	0	0	0	0	0	0
Justin Tuck	17	12	5	1.0	2.0	0	0	0	0	3	0	0	0
Benson Mayowa	17	11	6	1.0	3.0	0	0	0	0	1	1	2	40
Shelby Harris	16	11	5	1.0	9.0	0	0	0	0	0	0	0	0
Nate Allen	14	11	3	0.0	0.0	1	5	5	0	2	0	0	0
Neiron Ball	9	4	5	1.0	6.0	0	0	0	0	1	0	0	0
Lorenzo Alexande		5	1	0.0	0.0	0	0	0	0	0	0	0	0
C.J. Wilson	5	3	2	0.0	0.0	0	0	0	0	0	0	0	0
Leon Orr	5	2	3	0.0	0.0	0	0	0	0	1	0	0	0
Dexter McDonald		4	0	0.0	0.0	0	0	0	0	0	0	0	0
SaQwan Edwards		0	0	0.0	0.0	0	0	0	0	0	0	0	0
Keenan Lambert	0	0	0	0.0	0.0	0	0	0	0	0	0	0	0
Dewey McDonald		0	0	0.0	0.0	0	0	0	0	0	0	0	0
Tevin McDonald	0	0	0	0.0	0.0	0	0	0	0	0	0	0	0
Keith McGill	0	0	0	0.0	0.0	0	0	0	0	0	0	0	0
Korey Toomer	0	0	0	0.0	0.0	0	0	0	0	0	0	0	0
Totals	1,031	743	288	38.0	211.0	14	73	27	1	104	13	8	76

	DE	FENSIVE	SCORIN	G
Player	TD	Int TD	Fum Ret	Safeties
David Amerson	1	1	0	0
Denico Autry	0	0	0	1
Benson Mayowa	0	0	0	1
Totals	1	1	0	2

DEFENSIVE TOUCHDOWNS

David Amerson 24-yard interception return

SF	PECIA	AL TEA	MS			
,	otal	Solo	Asst.	FF	FR	Blk
Jamize Olawale	10	10	0	0	0	0
Lorenzo Alexander	7	6	1	0	0	0
Andre Holmes	7	5	2	1	0	0
Taiwan Jones	7	5	2	0	0	0
Ray-Ray Armstrong	5	4	1	0	1	0
Larry Asante	5	4	1	0	0	0
Ben Heeney	5	4	1	0	0	0
Korey Toomer	4	4	0	0	0	0
Neiko Thorpe	4	4	0	0	0	0
Neiron Ball	4	3	1	0	1	0
Keith McGill	3	3	0	0	0	1
Taylor Mays	3	3	0	0	0	0
Jon Condo	2	2	0	0	1	0
Marcel Reece	2	2	0	0	0	0
David Amerson	1	1	0	0	0	0
Dexter McDonald	1	1	0	0	0	0
Tevin McDonald	1	0	1	0	0	0
Jeremy Ross	0	0	0	0	1	0
Denico Autry	0	0	0	0	0	3
Justin Tuck	0	0	0	0	0	1
Totals	71	61	10	1	4	5

MISCELL	ANEOUS T	ACKLES	
Player	Tkl	FF	FR
Latavius Murray	2	0	1
Gabe Jackson	2	0	0
J'Marcus Webb	2	0	0
Derek Carr	1	0	2
Mychal Rivera	1	0	1
Michael Crabtree	1	0	1
Roy Helu, Jr.	1	0	1
Donald Penn	1	0	0
Rodney Hudson	1	0	0
Amari Cooper	1	0	0
Seth Roberts	1	0	0
Clive Walford	1	0	0
Taiwan Jones	0	0	1
Marquette King	0	0	1
Austin Howard	0	0	1
Jon Feliciano	0	0	1
Totals	15	0	10



GAME-BY-GAME STARTERS/INACTIVES

	3WR/2TE OTHER		1	1	1			Walford Barnes Walford -					ш			Walford Barnes Walford - Roberts - Roberts - Roberts - Roberts - Roberts -	
	띰	Reece	Reece	Reece	Reece	Reece	Olawale	Olawale -	Olawale -	Olawale - -	Olawale - - Olawale	Olawale - Olawale	Olawale - Olawale Reece	Olawale - Olawale - Reece	Olawale - Olawale - Reece -	Olawale Olawale Reece Reece	Olawale Olawale Recce Recce Canada
	RB	Murray	Murray	Murray	Murray	Murray	Murray	Murray Murray	Murray Murray Murray	Murray Murray Murray Murray	Murray Murray Murray Murray Murray	Murray Murray Murray Murray Murray	Murray Murray Murray Murray Murray Murray	Murray Murray Murray Murray Murray Murray	Murray Murray Murray Murray Murray Murray Murray	Murray Murray Murray Murray Murray Murray Murray Murray	Murray Murray Murray Murray Murray Murray Murray Murray
	OB B	Carr	Carr	Carr	Carr	Carr	Carr	Carr	Carr	Carr Carr Carr	Carr Carr Carr	Carr Carr Carr Carr	Carr Carr Carr Carr Carr			Carr Carr Carr Carr Carr Carr	Carr Carr Carr Carr Carr Carr
	WR	Cooper	Cooper	Cooper	Cooper	Cooper	1	Cooper	Cooper	Cooper	Cooper	Cooper Cooper Cooper Cooper Cooper	Cooper Cooper Cooper Cooper Cooper	Cooper Cooper Cooper Cooper Cooper Cooper Cooper	Cooper Cooper Cooper Cooper Cooper Cooper Cooper Cooper Cooper Cooper	Cooper Cooper Cooper Cooper Cooper Cooper Cooper Cooper Cooper Cooper	Cooper Co
	삠	L.Smith	L.Smith	L.Smith	L.Smith	L.Smith	L.Smith	L.Smith L.Smith	L.Smith L.Smith L.Smith	L.Smith L.Smith L.Smith L.Smith	L.Smith L.Smith L.Smith L.Smith	L.Smith L.Smith L.Smith L.Smith L.Smith	L.Smith L.Smith L.Smith L.Smith L.Smith L.Smith	L.Smith L.Smith L.Smith L.Smith L.Smith L.Smith	L.Smith L.Smith L.Smith L.Smith L.Smith L.Smith	L.Smith L.Smith L.Smith L.Smith L.Smith L.Smith L.Smith	L.Smith
	RT	Howard	Howard	Howard	Howard	Howard	Howard	Howard	Howard Howard	Howard Howard Howard	Howard Howard Howard Howard	Howard Howard Howard Howard Howard	Howard Howard Howard Howard Howard	Howard Howard Howard Howard Howard Howard Howard	Howard Howard Howard Howard Howard Howard Webb	Howard Howard Howard Howard Howard Howard Howard Webb	Howard Howard Howard Howard Howard Howard Howard Webb Webb
	RG	Webb	Webb	Webb	Webb	Webb	Webb	Webb	Webb Webb	Webb Webb Webb	Webb Webb Webb Webb	Webb Webb Webb Webb Webb	Webb Webb Webb Webb Webb	Webb Webb Webb Webb Webb Webb	Webb Webb Webb Webb Webb Webb Webb	Webb Webb Webb Webb Webb Webb Webb Feliciano	Webb Webb Webb Webb Webb Webb Webb Webb
	O	Hudson	Hudson	Hudson	Hudson	Hudson	Hudson	Hudson	Hudson Hudson Hudson	Hudson Hudson Hudson Bergstrom	Hudson Hudson Bergstrom Hudson	Hudson Hudson Hudson Bergstrom Hudson Bergstrom	Hudson Hudson Hudson Bergstrom Hudson Bergstrom	Hudson Hudson Bergstrom Hudson Bergstrom Bergstrom Hudson	Hudson Hudson Bergstrom Hudson Bergstrom Bergstrom Hudson Hudson	Hudson Hudson Bergstrom Hudson Bergstrom Bergstrom Hudson Hudson Hudson	Hudson Hudson Bergstrom Hudson Bergstrom Bergstrom Hudson Hudson Hudson
	9	Jackson	Jackson	Jackson	Jackson	Jackson	Jackson	Jackson Jackson	Jackson Jackson Jackson	Jackson Jackson Jackson	Jackson Jackson Jackson Jackson	Jackson Jackson Jackson Jackson Jackson	Jackson Jackson Jackson Jackson Jackson Jackson	Jackson Jackson Jackson Jackson Jackson Jackson	Jackson Jackson Jackson Jackson Jackson Jackson Jackson	Jackson Jackson Jackson Jackson Jackson Jackson Jackson	Jackson Jackson Jackson Jackson Jackson Jackson Jackson Jackson
	늬	Penn	Penn	Penn	Penn	Penn	Penn										
	WR	Crabtree	Crabtree	Crabtree	Crabtree	Crabtree	1	- Crabtree	- Crabtree Crabtree	Crabtree Crabtree Crabtree	Crabtree Crabtree Crabtree Crabtree	Crabtree Crabtree Crabtree Crabtree	Crabtree Crabtree Crabtree Crabtree Crabtree	Crabtree Crabtree Crabtree Crabtree Crabtree Crabtree	Crabtree Crabtree Crabtree Crabtree Crabtree Crabtree Crabtree	Cabtree Cabtre	Crabtree Crabtree Crabtree Crabtree Crabtree Crabtree
OFFENSE		9/13 vs. Cin.	9/20 vs. Bal.	9/27 at Cle.	10/4 at Chi.	10/11 vs. Den.	10/25 at SD	10/25 at SD 11/1 vs. NYJ	10/25 at SD 11/1 vs. NYJ 11/8 at Pit.	10/25 at SD 11/1 vs. NYJ 11/8 at Pit. 11/15 vs. Min.	10/25 at SD 11/1 vs. NYJ 11/8 at Pit. 11/15 vs. Min. 11/22 at Det.	10/25 at SD 11/1 vs. NYJ 11/8 at Pit. 11/15 vs. Min. 11/22 at Det. 11/29 at Ten.	10/25 at SD 11/1 vs. NYJ 11/8 at Pit. 11/15 vs. Min. 11/22 at Det. 11/29 at Ten. 12/6 vs. KC	10/25 at SD 11/1 vs. NYJ 11/8 at Pit. 11/15 vs. Min. 11/22 at Det. 11/29 at Ten. 12/6 vs. KC	10/25 at SD 11/1 vs. NYJ 11/8 at Pit. 11/15 vs. Min. 11/22 at Det. 11/29 at Ten. 12/6 vs. KC 12/13 at Den. 12/20 vs. GB	10/25 at SD 11/1 vs. NYJ 11/8 at Pit. 11/15 vs. Min. 11/22 at Det. 11/29 at Ten. 12/6 vs. KC 12/13 at Den. 12/20 vs. GB	10/25 at SD 11/1 vs. NYJ 11/8 at Pit. 11/15 vs. Min. 11/22 at Det. 11/29 at Ten. 12/6 vs. KC 12/13 at Den. 12/20 vs. GB 12/24 vs. SD

L	ı	j	
Ē	ſ)	
7	-		
ì	i	•	
Ī	Ī	i	
C	=	1	
_	_	_	

	핌	DI	Z	DE	OLB 0	MLB	OLB	CB	CB	ဟ	S
9/13 vs. Cin.	Tuck	Williams	Ellis	Mack	Armstrong	Lofton	M.Smith	Hayden	Carrie	Woodson	Allen
9/20 vs. Bal.	Tuck	Williams	Wilson	Mack	Armstrong	Lofton	M.Smith	Hayden	Carrie	Woodson	Mays
9/27 at Cle.	Tuck	Williams	McGee	Mack	A.Smith	Lofton	M.Smith	Hayden	Thorpe	Woodson	Carrie
10/4 at Chi.	Tuck	Williams	McGee	Mack	A.Smith	Lofton	M.Smith	Hayden	Amerson	Woodson	Carrie
10/11 vs. Den.	Tuck	Williams	Edwards	Mack	A.Smith	M.Smith	N.Ball	Hayden	Amerson	Woodson	Carrie
10/25 at SD	Edwards Jr.	Williams	McGee	Mack	A.Smith	M.Smith	N.Ball	Hayden	Amerson	Woodson	Carrie
11/1 vs. NYJ	Edwards Jr.	Williams	McGee	Mack	A.Smith	Lofton	M.Smith	Hayden	Amerson	Woodson	Asante
11/8 at Pit.	Edwards Jr.	Autry	1	Mack	A.Smith	M.Smith	Mays*	Hayden	Amerson	Woodson	Asante
11/15 vs. Min. Edwards Jr. Williams Ellis	Edwards Jr.	Williams	Ellis	Mack	A.Smith	Lofton	M.Smith	Hayden	Carrie	Woodson	Allen
11/22 at Det.	Edwards Jr.	Williams	Ellis	Mack	Autry^	M.Smith	1	Hayden	Carrie	Woodson	Mays
11/29 at Ten.	Edwards Jr.	Williams	Ellis	Autry	Mack	Lofton	M.Smith	Amerson	Carrie	Woodson	Allén
12/6 vs. KC	Edwards Jr.	Williams	Ellis	Autry	Mack	Heeney	M.Smith	Amerson	Carrie	Woodson	1
12/13 at Den.	Edwards Jr.	Williams	Ellis	Autry	Mack	Lofton	M.Smith	Amerson	Carrie	Woodson	Mays
12/20 vs. GB	Edwards Jr.	Williams	Ellis	Autry	Mack	Heeney	M.Smith	Amerson	Carrie	Woodson	1
12/24 vs. SD	Mayowa	Williams	Ellis	Autry	Mack	Heeney	M.Smith	Amerson	Hayden	Woodson	Carrie
1/3/16 at KC	Mayowa	Williams	Ellis	Autry	Mack	Lofton	M.Smith	Amerson	Carrie	Woodson	Mays
* On 11/0 at Dit Ta	. Marce ctartod	the team'e th	ind cafety	•							•

Thorpe -Amerson -Hayden Hayden

ı

ı

CB

INACTIVES

9/13 vs. Cin.: Butler, D. McDonald, Helu, Jr., Feliciano, McCants, G.Holmes, Mayowa 9/20 vs. Bal.: D. McDonald, Olawale, Feliciano, McCants, Ellis, Streater, Mayowa 9/27 at Cle.: D. McDonald, Olawale, Feliciano, McCants, Ellis, Streater, Mayowa 10/4 at Chi.: Jones, McGill, Heeney, Feliciano, McCants, Mayowa, Wilson 10/11 vs. Den.: D. McDonald, Jones, Feliciano, McCants, Ellis, Streater, Autry 10/25 at SD: Powell, D. McDonald, Feliciano, McCants, Ellis, Streater, Autry 11/1 vs. NYJ: Powell, D. McDonald, Ball, Feliciano, McCants, Streater, Wilson 11/8 at Pit.: D. McDonald, Helu, Jr., Carrie, Ball, Feliciano, McCants, Streater

11/15 vs. Min.: D.McDonald, Helu, Jr., Ball, Hudson, McCants, Streater, G.Holmes 11/22 at Det.: D.McDonald, Helu, Jr., Ball, McCants, Streater, G.Holmes, L.Smith 11/29 at Ten.: T.Jones, McGill, Ball, Hudson, Barnes, Streater, G.Holmes 12/6 vs. KC: T.Jones, McGill, Ball, Hudson, Barnes, Streater, G.Holmes 12/13 at Den.: Allen, Helu, Jr., Feliciano, McCants, Harris, Streater, G.Holmes 12/20 vs. GB: Allen, Helu, Jr., Thorpe, McCants, Streater, G.Holmes 12/24 vs. SD: Allen, Helu, Jr., Thorpe, Lotulelei, McCants, Streater, G.Holmes 1/3/16 at KC: D. McDonald, S. Edwards, T. McDonald, Lotulelei, McCants, Streater, G. Holmes

^{* -} On 11/8 at Pit. Taylor Mays started as the team's third safety. ^ - On 11/22 at Det. Denico Autry started at DL.



TEAM STATS - RAIDERS

Score by dtr. 1st Qtr. 2nd Qtr. 3nd Qtr. 4th Qtr. OT Trist Downs	000																	
st utr. 2nd Qtr. 3rd Qtr. 4th Qtr. 0T First Downs	000			((,	t		(((•				
and Qtr. Srd Qtr. Ath Qtr. DT First Downs Total	0 0	10	m	0	0	01.		_	-	0			0	0				0
ind Ott. tth Ott. Trist Downs Total	0	10	14	14	7	20	14	7	14	0	3	7	0	13	က			10
ith Qtr. DT First Downs Total	,	10	က	က	0	7	10	7	0	13	7	9	6	7	2			0
Trist Downs Total Rush	13	7	7	c	c		c	174	<u> </u>		7	C	7		00			7
First Downs Total Rush	2 C		. c) () C) C	0 0) C) C	. c	o C	o C) C	, c			
Fotal Rush		>	0					>		o			o	o				
Rush	1,4	27	19	1,4	20	19	21	7/2	70	73	22	7.7	α	20	17		_	17,
(USII	<u> </u>	j `	- `	2 () c	<u> </u>	- 1	, ,	у п	2 >	77	, `	, () c	<u> </u>		- `	ţ c
(_	4	9	n	n	00	_	9	ဂ	4	9	9	_	00	4			7
Pass	13	17	11	12	13	10	13	17	15	7	15	17	9	10	∞			6
Penalties	2	9	2	_	4	_	_	_	0	2	_	7	_	2	2			က
Third Downs															ı			
Conversions	c	6	9	9	7	2	7	9	7	7	80	9	8	2	7			n
Attempte	12	17,	17,	13	. 14	12	. 10	17.	17.	. 11	, <u>r</u>	17.	٦, د	17	. T			1,7
Fourth Downs	71	<u>†</u>	<u> </u>	2	2	71	2	<u> </u>	<u> </u>		2	<u> </u>	2		2			<u>†</u>
roun un Downis	C	c	C	C	•	C	C	C	C	c	C	C	C	,	C			•
Conversions	7	o (o (0 (- (O (D (o (ο ()	ο,	О (O (_ 、	n (_ ,
Attempts	37	o	0	n	2	o	o	o	o	o	-	2	o	4	٥	- 1		-
Total Offense																		
Plays	61	99	62	22	89	28	61	69	799	47	69	76	22	75	99			
Yards	246	877	694	243	288	412	451	440	371	216	407	361	126	372	281		20	205
Average	4.0	6.8	7.6	4.3	4.2	7.1	7.4	6.4	5.8	4.6	5.9	4.8	2.3	5.0	4.3		3.	3.7
Net Rushing																		
Attempts	16	19	30	22	25	26	25	25	19	21	30	22	23	25	24		1	16
Yards	63	44	155	70	99	130	118	139	84	52	84	88	27	120	106		4	87
Touchdowns	0	_	_	0	0	_	0	_	0	_	0	_	0	0	_			0
Not Passing															l			
	· ·	**	c	CC	CC	50	ò		,	HC.	oc	0,	CC	CC	c		Ċ	CC
Attempts	43	94	32	33	39	 	36	44	43	97	88	48	67	73	38		מ"	33
Completions	30	30	30	20	26	24	23	24	29	13	24	31	12	47	23		2	21
Yards	183	351	314	173	223	282	333	301	287	165	330	262	66	252	281		15	157
Touchdowns	2	က	2	2	_	c	7	7	2	0	က	2	2	2	_			_
Intercentions	-	-	_	-	-	_	_	,	0	_	C	~	_	0	-			-
linei ceptionis	- (0 0	- (- \	, c	0 0	- 0	7 (, c	o •) ~	o (۷ (- (- `
Sacked	2		n	7	7		0	0	2	-			3	n	m			9
Punts																		
Number	9	2	7	ວ	7	7	က	7	9	2	4	7	10	2	∞			9
Gross Average	43.3	59.0	39.3	78.7	51.8	38.0	45.0	39.6	42.8	43.4	42.3	39.5	0.94	43.4	50.0		45.	45.2
Net Average	36.2	0.67	37.0	45.0	50.8	28.0	41.7	39.3	40.3	39.0	41.0	32.3	44.3	38.6	8.67		35.	35.6
Penalties																		
Number	гс	16	12	rc.	9	14	9	m	00	9	11	7	10	10	16			7
Varde	32	106	. K	2'/	, 7,1	136	61	21	82	3, 0	76	21	02	9 · 0	121		- 10	70
Fumbles	3	2	3	+	7	2		-	10	-		1		2				S
Nimber	0	C	-	-	٣	C	C	Ľ	-	c	ď	٣	ď	C				C
	7 7	0 0			o (0 0	0 (o (- (o (o (o (o (0 (0 (7 (
Lost	-	0	-	-	2	0	0	က	0	0	2	0	0	0	0			0
Two-Point Conv.																		
Conversions	0	0	0	0	0	0	0	0	0	0	0	0	0	0	_			0
Attempts	_	0	0	0	0	0	0	0	0	0	0	0	_	0	_			0
Time of Dococcion	27.28	20.33	32.20	26.38	3700	30.49	30.38	27.56	24.50	23.58	37.155	37.78	2702	30.31	33.21		25.0	25.05



TEAM STATS - OPPONENTS

	9/13 vs. Cin. 9	9/20 vs. Bal. 9/27 at Cle.	27 at Cle.	10/4 at Chi. 10/11 vs. Den. 10/25 at SD 11/1 vs. NYJ	11 vs. Den.	10/25 at SD	11/1 vs. NYJ	11/8 at Pit. 11/15 vs. Min. 11/22 at Det. 11/29 at Ten.	/15 vs. Min.	1/22 at Det. 1	1/29 at Ten.	12/6 vs. KC 12/13 at Den. 12/20 vs. GB	/13 at Den. 12		12/24 vs. SD	1/3/16 at KC	Totals
Score by Otr.			•		•	•								;		;	
1st Qtr.	7	10	0	9	0	က	က	က	0	9	9	7	9	14	7	14	102
2nd Qtr.	17	10	က	10	က	က	က	18	14	က	0	0	9	0	10	0	96
3rd Qtr.	6	0	7	0	9	0	7	0	0	0	8	7	0	10	0	6	63
4th Otr.	0	13	10	9	7	23	7	17	0	6	7	20	0	9	m	0	138
TO			_		_												
First Downs																	
Total	22	29	21	23	7	28	22	27	21	22	19	15	20	ξ.	19	23	377
Duch	77	, ,	- (2 ~	2 0	3 0	77	ý o	1.2	7 4	<u>:</u> "	2 4	g c	<u> </u>	` '	13	6
lieby.	· (, [7 /	,	7 -	, L	, 1	, ,	2 >	ο ή	. ć	1 C) <u>;</u>	, <u>,</u>	4 (<u> </u>	, ç
rass 	<u>n</u>	<u> </u>	<u>o</u> (_ (= 4	<u>.</u>	0 (0 (0 (<u> </u>	⊇ `	\	4 (= `	<u>5</u>	٠ (700
Penalties	2	2	က	2	2	7	2	2	2	_	9	2	က	4	2	2	777
Third Downs																	
Conversions	7	7	∞	10	2	∞	7	9	4	9	က	က	4	7	5	9	84
Attempts	13	11	16	17	13	16	16	17	11	14	12	∞	18	13	16	13	224
Fourth Downs																	
Conversions	-	2	_	-	0	0	_	_	C	C	C	C	_		C		6
Attempts		1 0			o c) C	- m	- 0	0 C) C) (o c	- m	o) -	- ^	17
Total Offence		7	1	١	0		ס	7			١	Þ	ס	Þ	1	7	
Total Offerise	Ļ	C	,	L	L	(Ĭ.	č	L	C	į	(Î	(į	Ļ	r C
Plays	69	07.	89	6/	22	ng S			69	OV.	2/3	84		69	9/2	69	C80'I
Yards	396	7493	355	371	297	417	399	265	382	375	249	232	310	293	343	339	5,818
Average	6.1	7.0	5.2	4.9	5.4	5.2	5.2	7.4	6.5	5.4	4.4	4.8	4.0	4.2	4.6	5.2	5.4
Net Rushing																	
Attempts	31	25	14	29	18	21	21	30	33	31	18	22	21	28	25	39	409
Yards	127	109	39	86	43	06	74	195	263	109	77	88	34	103	72	189	1,678
Touchdowns	2	_	0	0	0	0	0	2	_	_	0	2	0	_	_	_	12
Net Passing					ı	ı	ı		ı	ı		ı	ı	ı		ı	
Attemnts	34	32	67	43	35	228	47	50	22	35	37	22	51	39	67	25	641
Completions	25	72	. %	0.00	22	388		28	14	22	17	1,0	33.	22	: 5:	15	707
	0,0	200	2 6	0 10	71	200	- 7	24 ,	7 - 7	11 0	, LOC		200	1 00	20 0	- 1	1 7
Yards	697	384	316	5/7	727	37/	ر ا	413	771	787	cn7	791	9/7	190	1/7	neı	4, 140
Touchdowns	2	2	2	2	0	m	2	2	2	0	က	2	0	-	~	2	25
Interceptions	0	_	<u></u>	_	2	2	—	—	0	0	2	0	0	_	0	2	14
Sacked	0	0	5	က	2	_	က	_	7	7	2	4	2	2	-	<u></u>	38
Punts																	
Number	5	2	7	က	9	വ	7	2	က	വ	9	2	7	7	2	2	71
Gross Average	43.8	46.0	52.8	45.3	42.0	42.2	45.5	41.6	47.7	47.6	47.8	20.0	44.5	52.8	42.8	35.6	45.2
Net Average	38.4	43.5	51.3	35.7	31.2	32.2	44.0	41.4	40.3	74.4	39.7	45.8	37.3	48.5	41.0	35.6	40.3
Penalties																	
Number	9	10	9	7	9	6	9	2	က	7	7	11	7	9	6	വ	104
Yards	20	109	20	48	103	98	07	42	15	52	25	88	27	75	75	22	943
Fumbles																	
Number	0	_	2	က	0	_	0	_	0	0	0	က	7	_	_	0	18
Lost	0	_	_	2	0	0	0	_	0	0	0	2	2	_	—	0	1
Two-Point Conv.																	
Conversions	0	0	0	0	0	2	0	- ,	0	0	ς,	← (0 (0	0	0 (ر ک
Attempts		0	0 :	0	0	7	0		D ;	0		2	0	0	O ;	0 1	9
Time of Posession	32:32	30:27	27:31	33:22	25:51	29:11	29:22	32:04	33:01	36:02	25:05	25:32	35:58	29:29	35:04	34:52	30:41



RAIDERS SEASON HIGHS

TEAM

Points in a half 30 (first) 10/25 Offensive plays 76 12/6 v Yards per play 7.6 9/27 c First downs 27; two times 12/6 v Third down % 64 9/20 v Total net yards 469 9/27 c Net rushing yards 155 9/27 c Rushing attempts 30; two times last; Rushing average 5.6 11/8 c Net passing yards 351 9/20 v Completions 31 12/6 v Passing attempts 48 12/6 v Completion % 77.4 10/25	5 at SD 5 at SD vs. KC at Cle. vs. Bal. at Cle. at Cle. 11/29 at Ten. at Pit. vs. Bal. vs. KC vs. KC
Time of possession 34:55 11/29 Gross punting 59.0 9/20 v	5 at SD 9 at Ten. vs. Bal. 1 vs. Den.

INDIVIDUAL

<u>Statistic</u>	<u>High</u>	<u>Player</u>	Date/Opp.
Points	13	Sebastian Janikowski	9/20 vs. Bal.
Touchdowns	2; five times	last; Amari Cooper	12/20 vs. GB
Field goals	3; two times	last; Sebastian Janikowski	10/25 at SD
Field goal attempts	3; four times	last; Sebastian Janikowski	11/1 vs. NYJ
Longest field goal	56	Sebastian Janikowski	11/22 at Det.
Longest FG attempt	56	Sebastian Janikowski	11/22 at Det.
Rushing attempts	26	Latavius Murray	9/27 at Cle.
Rushing yards	139	Latavius Murray	9/27 at Cle.
Rushing average	19.0	Jamize Olawale	11/8 at Pit.
Rushing long	54	Latavius Murray	9/27 at Cle.
Rushing touchdowns	1; seven times	last; Latavius Murray	12/24 vs. SD
Completions	31	Derek Carr	12/6 vs. KC
Attempts	48	Derek Carr	12/6 vs. KC
Completion %	77.4	Derek Carr	10/25 at SD
Passing yards	351	Derek Carr	9/20 vs. Bal.
Passing touchdowns	4; two times	last; Derek Carr	11/8 at Pit.
Passing long	68t	Derek Carr	9/20 vs. Bal.
Yards per attempt	9.8	Derek Carr	9/27 at Cle.
Receptions	9	Michael Crabtree	9/20 vs. Bal.
Receiving yards	134	Amari Cooper	9/27 at Cle.
Receiving long	68	Amari Cooper	9/20 vs. Bal.
Rec. touchdowns	2; five times	last; Amari Cooper	12/20 vs. GB
Tackles	13; two times	last; DJ Hayden	11/8 at Pit.
Sacks	5	Khalil Mack	12/13 at Den.
Interceptions	2	Charles Woodson	10/11 vs. Den.
Int. return yards	27	Malcolm Smith	10/25 at SD
Kickoff returns	6	Taiwan Jones	11/15 vs. Min.
Kickoff return yards	145	Taiwan Jones	11/15 vs. Min.
Punt returns	5	TJ Carrie	10/25 at SD
Punt return yards	50	TJ Carrie	10/25 at SD
Longest punt	70	Marquette King	9/20 vs. Bal.
Punts inside 20	6	Marquette King	12/24 vs. SD



OPPONENT SEASON HIGHS

TEAM

Statistic Points Points in a quarter Points in a half Offensive plays Yards per play First downs Third down % Total net yards Net rushing yards Rushing attempts Rushing average Net passing yards Completions Passing attempts Completion % Time of passession	High 38 23 (fourth) 27 (second) 81 7.4 29 59 597 263 39 8.0 402 38 58 73.5	Date/Opp. 11/8 at Pit. 10/25 at SD 12/6 vs. KC 11/8 at Pit. 11/8 at Pit. 11/8 at Pit. 9/20 vs. Bal. 10/4 at Chi. 11/8 at Pit. 11/15 vs. Min. 1/3/16 at KC 11/15 vs. Min. 11/8 at Pit. 10/25 at SD 10/25 at SD 9/13 vs. Cin.

INDIVIDUAL

Statistic	<u>High</u>	<u>Player</u>	Date/Opp.
Points	15	Justin Tucker	9/20 vs. Bal.
Touchdowns	2; six times	last; Jeremy Maclin	12/6 vs. KC
Field goals	4; two times	last; Brandon McManus	12/13 at Den.
Field goal attempts	5; two times	last; Brandon McManus	12/13 at Den.
Longest field goal	54	Robbie Gould	10/4 at Chi.
Longest FG attempt	54	Robbie Gould	10/4 at Chi.
Rushing attempts	27	DeAngelo Williams	11/8 at Pit.
Rushing yards	203	Adrian Peterson	11/15 vs. Min.
Rushing average	18.0	Jeremy Maclin	1/3/16 at KC
Rushing long	80t	Adrian Peterson	11/15 vs. Min.
Rushing touchdowns	2; two times	last; DeAngelo Williams	11/8 at Pit.
Completions	38	Philip Rivers	10/25 at SD
Attempts	58	Philip Rivers	10/25 at SD
Completion %	73.5	Andy Dalton	9/13 vs. Cin.
Passing yards	384	Joe Flacco	9/20 vs. Bal.
Passing touchdowns	3; two times	last; Marcus Mariota	11/29 at Ten.
Passing long	59	Ben Roethlisberger	11/8 at Pit.
Yards per attempt	13.2	Landry Jones	11/8 at Pit.
Receptions	17	Antonio Brown	11/8 at Pit.
Receiving yards	284	Antonio Brown	11/8 at Pit.
Receiving long	59	Antonio Brown	11/8 at Pit.
Rec. touchdowns	2; four times	last; Jeremy Maclin	12/6 vs. KC
Tackles	14	Derrick Johnson	12/6 vs. KC
Sacks	2.5	Julius Peppers	12/20 vs. GB
Interceptions	2	Terence Newman	11/15 vs. Min.
Int. return yards	74	Chris Harris	10/11 vs. Den.
Kickoff returns	4; three times	last; Jeff Janis	12/20 vs. GB
Kickoff return yards	108	Jeff Janis	12/20 vs. GB
Punt returns	3; three times	last; Emmanuel Sanders	12/13 at Den.
Punt return yards	24	Micah Hyde	12/20 vs. GB
Longest punt	67	Andy Lee	9/27 at Cle.
Punts inside 20	4	Dustin Colquitt	1/3/16 at KC



BIG PLAYS - RAIDERS

Set	<u>Yards</u>	Description	Date/Opp.	<u>Outcome</u>
1991 Taiwan Jones touchdown reception from Derek Carr 11/1 vs. NYJ W. 34-20				
52t Latavius Murray rush 9/27 at Cle. W, 27-29 49t Andre Holmes touchdown reception from Derek Carr 11/1 vs. NYJ W, 37-29 44t Andre Holmes touchdown reception from Derek Carr 11/18 at Pit. 1, 35-38 44d Amari Cooper reception from Derek Carr 11/25 at SD W, 37-29 43 Sebt Roberts reception from Derek Carr 11/25 at 15 W, 37-29 41 Amari Cooper reception from Derek Carr 11/29 at 1en. V, 24-21 40 Amari Cooper reception from Derek Carr 11/29 at 1en. V, 24-21 38t Michael Crabtree touchdown reception from Derek Carr 11/29 at 1en. W, 24-21 39 Seth Roberts reception from Derek Carr 11/29 at 1en. W, 24-21 30 Michael Crabtree touchdown reception from Derek Carr 11/15 vs. Min. 11/3 vs. W. 30 Seth Roberts reception from Derek Carr 11/18 at Pit. L, 35-38 31 Latavius Murray rush 11/2 vs. Ko L, 20-34 34 Seth Roberts reception from Derek Carr 11/3 vs. W. 3/22 vs. SD W, 23-20 33	59t	Taiwan Jones touchdown reception from Derek Carr		
52t Amari Cooper touchdown reception from Derek Carr 11/1 vs. NYJ 3,3-29 44t Latavius Murray rush 11/8 at Pit. L, 35-38 44 Amari Cooper reception from Derek Carr 11/22 at Bet. L, 35-38 41 Amari Cooper reception from Derek Carr 11/22 at Bet. L, 13-18 41 Amari Cooper reception from Derek Carr 11/29 at Ten. W, 22-20 38t Michael Crabtree reception from Derek Carr 11/29 at Ten. W, 22-21 38 Seth Roberts reception from Derek Carr 11/8 at Pit. L, 35-38 38 Seth Roberts reception from Derek Carr 11/15 vs. Min. L, 14-30 37 Michael Crabtree reception from Derek Carr 11/15 vs. Min. L, 14-30 36t Seth Roberts reception from Derek Carr 11/18 at Pit. L, 35-38 36 Seth Roberts reception from Derek Carr 11/18 at Pit. L, 35-38 36 Seth Roberts reception from Derek Carr 11/18 at Pit. L, 35-38 36 Seth Roberts reception from Derek Carr 11/18 at Pit. L, 35-38 36 Seth Roberts reception fro	55	Marcel Reece reception from Derek Carr	9/27 at Cle.	W, 27-20
441 Andre Holmes touchdown reception from Derek Carr 11/8 at Pit. 1,35-38 44 Amari Cooper reception from Derek Carr 11/25 at SD W,37-29 43 Seth Roberts reception from Derek Carr 11/22 at Det. 1,13-18 41 Amari Cooper reception from Derek Carr 11/29 at Ten. V,24-21 40 Amari Cooper reception from Derek Carr 11/29 at Ten. V,24-21 40 Amari Cooper reception from Derek Carr 11/8 at Pit. 1,55-38 38 Seth Roberts reception from Derek Carr 11/15 vs. Min. V,24-21 38 Amari Cooper reception from Derek Carr 11/15 vs. Min. V,24-21 36 Seth Roberts reception from Derek Carr 11/15 vs. Min. V,24-21 36 Seth Roberts reception from Derek Carr 9/27 at Cle. V,27-20 35 Latavius Murray rush 11/16 vs. Min. V,27-20 36 Seth Roberts reception from Derek Carr 11/2 vs. Sp. V,27-20 35 Latavius Murray rush 11/15 vs. Min. V,27-20 36 Seth Roberts reception from Derek Carr 11/15 vs.	54	Latavius Murray rush	9/27 at Cle.	W, 27-20
44 Latavius Murray rush 11/8 at Pit. L, 35-38 44 Amari Cooper reception from Derek Carr 11/22 at Det. L, 13-18 41 Amari Cooper reception from Derek Carr 11/29 vs. 6B L, 20-30 41 Amari Cooper reception from Derek Carr 11/29 at Ten. W, 24-21 40 Amari Cooper reception from Derek Carr 11/29 at Ten. W, 24-21 38 Selt Roberts reception from Derek Carr 11/8 at Pit. L, 35-38 38 Selt Roberts reception from Derek Carr 11/15 vs. Min. L, 14-30 37 Michael Crabtree reception from Derek Carr 11/15 vs. Min. L, 14-30 36 Seth Roberts reception from Derek Carr 11/4 vs. NY W, 32-20 36 Seth Roberts reception from Derek Carr 11/8 at Pit. L, 35-38 36 Seth Roberts reception from Derek Carr 11/8 vs. Min. L, 14-30 37 Amari Cooper reception from Derek Carr 11/8 vs. Min. L, 12-34 38 Seth Roberts reception from Derek Carr 11/5 vs. Min. L, 12-34 38 Seth Roberts reception from Derek Carr		Amari Cooper touchdown reception from Derek Carr	10/25 at SD	W, 37-29
44 Amari Cooper reception from Derek Carr 11/22 at Det. 1,13-18 41 Amari Cooper reception from Derek Carr 11/29 at Ten. 1,2-0-30 41 Amari Cooper reception from Derek Carr 11/29 at Ten. 2,2-2-1 40 Amari Cooper reception from Derek Carr 11/29 at Ten. 2,2-2-1 38 Michael Crabtree touchdown reception from Derek Carr 11/5 vs. Min. 2,2-2-1 38 Seth Roberts reception from Derek Carr 11/5 vs. Min. 2,2-2-1 38 Amari Cooper reception from Derek Carr 11/5 vs. Min. 2,2-2-1 36 Seth Roberts reception from Derek Carr 11/5 vs. Min. 3,3-3-3 36 Seth Roberts reception from Derek Carr 9/27 at Cle. 2,7-3-3 36 Seth Roberts reception from Derek Carr 11/5 vs. Min. 2,7-2-0 35 Latavius Murray rush 11/5 vs. Min. 2,7-2-0 34 Andre Holmes touchdown reception from Derek Carr 11/5 vs. Min. 1,0-1 vs. 33 Seth Roberts reception from Derek Carr 11/5 vs. Min. 1,0-1 vs. 31 Seth Roberts reception from De	49t	Andre Holmes touchdown reception from Derek Carr		
43 Seth Roberts reception from Derek Carr 11/22 ov. GB L. 20-30 41 Amari Cooper reception from Derek Carr 11/29 at Ten. W. 22-21 381 Michael Crabtree touchdown reception from Derek Carr 9/27 at Cle. W. 27-20 381 Michael Crabtree reception from Derek Carr 11/8 at Pit. 1, 35-38 38 Seth Roberts reception from Derek Carr 11/15 vs. Min. L. 14-30 37 Michael Crabtree reception from Derek Carr 9/20 vs. Bal. W. 37-33 361 Michael Crabtree reception from Derek Carr 9/20 vs. Bal. W. 37-33 362 Seth Roberts reception from Derek Carr 9/20 vs. Bal. W. 37-33 363 Seth Roberts reception from Derek Carr 9/27 vs. KC L. 20-34 364 Andre Holmes touchdown reception from Derek Carr 11/18 vs. Min. L. 14-30 375 Latavius Murray rush 11/18 vs. Sp. V. 27-20 381 Andre Holmes touchdown reception from Derek Carr 11/24 vs. SD W. 23-20 391 Seth Roberts reception from Derek Carr 11/24 vs. SD W. 23-20 31	44			
41 Amari Cooper reception from Derek Carr 11/29 at Ten. W, 24-21 40 Amari Cooper reception from Derek Carr 11/29 at Ten. W, 24-21 38t Michael Crabtree touchdown reception from Derek Carr 11/18 at Pit. L, 35-38 38 Seth Roberts reception from Derek Carr 11/18 at Pit. L, 35-38 38 Seth Roberts reception from Derek Carr 11/15 vs. Min. L, 14-30 37 Michael Crabtree reception from Derek Carr 11/15 vs. Min. L, 14-30 36 Seth Roberts reception from Derek Carr 17/2 vs. SD W, 37-33 36 Seth Roberts reception from Derek Carr 17/2 vs. SD W, 27-20 36 Seth Roberts reception from Derek Carr 17/2 vs. SD W, 27-20 36 Seth Roberts reception from Derek Carr 17/2 vs. SD W, 27-20 37 Marcel Roberts reception from Derek Carr 17/2 vs. SD W, 27-20 38 Seth Roberts reception from Derek Carr 17/2 vs. SD W, 23-20 31 Set Roberts reception from Derek Carr 17/2 vs. SC W, 23-20 31 Seth Roberts recept		Amari Cooper reception from Derek Carr		
Amari Cooper reception from Derek Carr 11/29 at Ten. W, 27-20	43			
40 Amari Cooper reception from Derek Carr 9/27 at Cle. W, 27-20 38 Michael Crabtree touchdown reception from Derek Carr 11/29 at Ten. W, 24-21 38 Seth Roberts reception from Derek Carr 11/15 vs. Min. L 14-30 37 Michael Crabtree touchdown reception from Derek Carr 11/15 vs. Min. L 14-30 36 Seth Roberts reception from Derek Carr 11/18 at Pit. L 35-38 36 Seth Roberts reception from Derek Carr 11/8 at Pit. L 35-38 36 Seth Roberts reception from Derek Carr 11/8 at Pit. L 35-38 31 Seth Roberts reception from Derek Carr 11/16 vs. KC L 20-34 33 Seth Roberts reception from Derek Carr 12/24 vs. SD W, 23-20 31 Seth Roberts reception from Derek Carr 11/15 vs. Min. L 14-30 31 Seth Roberts reception from Derek Carr 11/15 vs. Min. L 14-30 31 Seth Roberts reception from Derek Carr 11/17 vs. NJ L 20-32 31 Seth Roberts reception from Derek Carr 11/29 vs. GR L 17-23 11/17 vs. NJ 31				
Michael Crabtree touchdown reception from Derek Carr 11/8 at Pit. 1,35-38				
Seth Roberts reception from Derek Carr 11/29 at Ten. W, 24-21				
38 Amari Cooper reception from Derek Carr 11/15 vs. Min. L 14-30 37 Michael Crabtree reception from Derek Carr 9/20 vs. Bal. W 37-33 361 Michael Crabtree touchdown reception from Derek Carr 11/8 at Pit. L, 35-38 36 Seth Roberts reception from Derek Carr 11/8 at Pit. L, 35-38 36 Seth Roberts reception from Derek Carr 11/5 vs. KC L, 20-34 34 Andre Holmes touchdown reception from Derek Carr 12/6 vs. KC L, 20-34 34 Andre Holmes touchdown reception from Derek Carr 11/15 vs. Min. L, 14-30 33 Seth Roberts reception from Derek Carr 10/11 vs. Den. L, 10-16 311 Michael Crabtree touchdown reception from Derek Carr 11/29 at Ten. W, 24-21 31 Seth Roberts reception from Derek Carr 11/29 at Ten. W, 24-21 31 Amari Cooper reception from Derek Carr 11/29 at Ten. W, 24-21 31 Amari Cooper reception from Derek Carr 11/29 at Ten. W, 24-21 32 Michael Crabtree reception from Derek Carr 12/20 vs. Bal. W, 37-33				
Michael Crabtree reception from Derek Carr Michael Crabtree touchdown reception from Derek Carr 11/1 vs. NYJ W. 34-20				
36t Michael Crabtree touchdown reception from Derek Carr 11/8 at Pit. L. 35-38 36 Seth Roberts reception from Derek Carr 9/27 at Cle. W. 27-20 35 Latavius Murray rush 12/6 vs. KC L. 20-34 34t Andre Holmes touchdown reception from Derek Carr 11/15 vs. Min. L. 20-34 33 Seth Roberts reception from Derek Carr 12/26 vs. SD W. 23-20 31 Seth Roberts reception from Derek Carr 10/11 vs. Den. L. 10-16 31 Seth Roberts reception from Derek Carr 11/279 at Ten. L. 10-16 31 Seth Roberts reception from Derek Carr 11/29 at Ten. W. 24-21 30 Amari Cooper reception from Derek Carr 11/29 at Ten. W. 24-21 31 Seth Roberts reception from Derek Carr 11/29 at Ten. W. 24-21 32 Michael Crabtree touchdown reception from Derek Carr 11/29 vs. GB L. 20-30 31 Michael Crabtree touchdown reception from Derek Carr 12/20 vs. GB L. 20-30 26t Amari Cooper touchdown reception from Derek Carr 10/4 at Chi. L. 20-32 26t Amari Cooper reception from Derek Carr 10/4 at Chi. L. 20-34				
36 Seth Roberts reception from Derek Carr 11/8 at Pit. L, 35-38 36 Seth Roberts reception from Derek Carr 9/27 at Cle. W, 27-20 35 Latavius Murray rush 12/6 vs. KC L, 20-34 34t Andre Holmes touchdown reception from Derek Carr 11/15 vs. Min. L, 14-30 33 Clive Walford reception from Derek Carr 10/11 vs. Den. L, 10-16 31t Michael Crabtree touchdown reception from Derek Carr 11/29 at Ten. L, 10-16 30 Amari Cooper reception from Derek Carr 11/29 at Ten. W, 24-21 29t Michael Crabtree touchdown reception from Derek Carr 19/20 vs. Bal. W, 37-33 29 Marcel Reece reception from Derek Carr 19/20 vs. GB L, 20-30 29 Marcel Reece reception from Derek Carr 19/20 vs. GB L, 20-30 26t Amari Cooper touchdown reception from Derek Carr 12/20 vs. GB L, 20-30 26t Amari Cooper reception from Derek Carr 11/14 vs. NYJ W, 34-20 25t Michael Crabtree touchdown reception from Derek Carr 11/26 vs. KC L, 20-34 2			_	
36 Seth Roberts reception from Derek Carr 9/27 at Cle. W, 27-20 35 Latavius Murray rush 12/6 vs. KC L, 20-34 34 Andre Holmes touchdown reception from Derek Carr 11/15 vs. Min. L, 14-30 33 Seth Roberts reception from Derek Carr 10/11 vs. Den. L, 10-16 31 Michael Crabtree touchdown reception from Derek Carr 10/11 vs. Den. L, 10-16 31 Seth Roberts reception from Derek Carr 11/29 at Ten. V, 24-21 30 Amari Cooper reception from Derek Carr 11/29 at Ten. W, 24-21 29 Michael Crabtree touchdown reception from Derek Carr 12/20 vs. GB L, 20-30 29 Mychal Rivera reception from Derek Carr 12/20 vs. GB L, 20-30 26t Amari Cooper touchdown reception from Derek Carr 12/20 vs. GB L, 20-30 26t Amari Cooper touchdown reception from Derek Carr 10/4 at Chi. L, 20-22 26t Amari Cooper touchdown reception from Derek Carr 10/4 at Chi. L, 20-32 25t Michael Crabtree touchdown reception from Derek Carr 10/25 at SD 11/29 vs. GB				
Second S				
34t Andre Holmes fouchdown reception from Derek Carr 12/24 vs. SD W. 23-20 33 Clive Walford reception from Derek Carr 10/11 vs. Den. L. 10-16 31t Michael Crabtree touchdown reception from Derek Carr 11/316 at KC L. 17-23 31 Seth Roberts reception from Derek Carr 11/29 at Ten. W. 24-21 30 Amari Cooper reception from Derek Carr 11/29 at Ten. W. 24-21 30 Amari Cooper reception from Derek Carr 11/29 at Ten. W. 24-21 30 Michael Crabtree touchdown reception from Derek Carr 11/29 at Ten. W. 24-21 31 Mychal Rivera reception from Derek Carr 11/29 at Ten. W. 24-21 31 Mychal Rivera reception from Derek Carr 12/20 vs. 6B L. 20-30 32 Marcel Reece reception from Derek Carr 12/20 vs. 6B L. 20-30 32 Marcion Cooper touchdown reception from Derek Carr 12/20 vs. 6B L. 20-30 32 Marcion Cooper touchdown reception from Derek Carr 12/20 vs. 6B L. 20-30 32 Marcion Cooper touchdown reception from Derek Carr 12/20 vs. 6B L. 20-30 32 Marcion Cooper touchdown reception from Derek Carr 12/20 vs. 6B L. 20-30 32 Michael Crabtree touchdown reception from Derek Carr 12/20 vs. 6B L. 20-30 32 Michael Crabtree touchdown reception from Derek Carr 12/20 vs. 6B L. 20-30 32 Michael Crabtree reception from Derek Carr 12/20 vs. 6B L. 20-30 32 Michael Crabtree reception from Derek Carr 10/4 at Chi. L. 20-34 32 Michael Crabtree reception from Derek Carr 10/4 at Chi. L. 20-22 34 Michael Crabtree reception from Derek Carr 10/4 at Chi. L. 20-22 34 Michael Crabtree reception from Derek Carr 10/4 at Chi. L. 20-22 34 Michael Crabtree reception from Derek Carr 10/4 at Chi. L. 20-22 34 Michael Crabtree reception from Derek Carr 10/4 at Chi. L. 20-22 34 Michael Crabtree reception from Derek Carr 11/20 vs. 6B L. 20-30 32 Michael Crabtree reception from Derek Carr 11/20 vs. 6B L. 20-30 32 Marai Cooper reception from Derek Carr 11/20 vs. 6B L. 20-30 32 Marai Cooper reception from Derek Carr 11/20 vs. 6B L. 20-30 32 Marai Cooper reception from Derek Carr 11/20 vs. 6B L. 20-30 32 Marai Cooper reception from Derek Carr 11/20 vs. 6B L. 20-30 32 Michael Crabtree receptio				
Seth Roberts reception from Derek Carr 12/24 vs. SD W. 23-20				
Clive Walford reception from Derek Carr 10/11 vs. Den. L. 10-16				
31t Michael Crabtree fouchdown reception from Derek Carr 1/3/16 at KC L, 17-23 31 Seth Roberts reception from Derek Carr 11/29 at Ten. W, 24-21 30 Amari Cooper reception from Derek Carr 11/29 at Ten. W, 24-21 29t Michael Crabtree touchdown reception from Derek Carr 12/20 vs. GB L, 20-30 29 Mychal Rivera reception from Derek Carr 12/13 at Den. W, 15-12 26t Amari Cooper touchdown reception from Derek Carr 12/20 vs. GB L, 20-30 26t Amari Cooper touchdown reception from Derek Carr 11/2 vs. GB L, 20-30 26t Amari Cooper reception from Derek Carr 11/2 vs. GB L, 20-30 26 Amari Cooper reception from Derek Carr 11/2 vs. GB L, 20-30 25t Michael Crabtree touchdown reception from Derek Carr 11/2 vs. KC L, 20-30 25t Michael Crabtree touchdown reception from Derek Carr 10/25 vs. KC L, 20-32 25t Michael Crabtree reception Derek Carr 11/1 vs. NYJ W, 34-20 25 Michael Crabtree reception from Derek Carr 11/1 vs. NYJ W, 34-20				
Seth Roberts reception from Derek Carr				
Amari Cooper reception from Derek Carr 11/29 at Ten. W, 24-21				
29t Michael Crabtree touchdown reception from Derek Carr 9/20 vs. Bal. W, 37-33 29 Marcel Reece reception from Derek Carr 12/20 vs. 6B L, 20-30 29 Mychal Rivera reception from Derek Carr 12/13 at Den. W, 15-12 26t Amari Cooper touchdown reception from Derek Carr 10/4 at Chi. L, 20-30 26t Amari Cooper touchdown reception from Derek Carr 10/4 at Chi. L, 20-32 26 Amari Cooper reception from Derek Carr 11/1 vs. NYJ W, 34-20 25t Michael Crabtree touchdown reception from Derek Carr 10/25 vs. KC L, 20-34 25t Michael Crabtree touchdown reception from Derek Carr 10/25 vs. KC L, 20-34 25 Cliwe Walford reception from Derek Carr 10/25 at SD W, 37-29 25 Cliwe Walford reception from Derek Carr 10/11 vs. NYJ W, 34-20 25 Michael Crabtree reception from Derek Carr 10/11 vs. NYJ W, 34-20 25 Michael Crabtree reception from Derek Carr 10/11 vs. NYJ W, 34-20 24 Derek Carr rush 10/25 at SD W, 37-29 24				
29 Marcel Reece reception from Derek Carr 12/20 vs. GB L, 20-30 29 Mychal Rivera reception from Derek Carr 12/13 at Den. W, 15-12 26t Amari Cooper touchdown reception from Derek Carr 12/20 vs. GB L, 20-30 26t Amari Cooper touchdown reception from Derek Carr 10/4 at Chi. L, 20-32 26 Amari Cooper reception from Derek Carr 12/20 vs. GB L, 20-30 26 Latavius Murray rush 11/1 vs. NYJ W, 34-20 25t Michael Crabtree touchdown reception from Derek Carr 12/6 vs. KC L, 20-34 25t Michael Crabtree touchdown reception from Derek Carr 10/25 at SD W, 37-29 25 Clive Walford reception from Derek Carr 10/11 vs. Den. L, 10-16 25 Latavius Murray rush 11/1 vs. Den. L, 10-16 25 Michael Crabtree reception from Derek Carr 10/4 at Chi. L, 20-22 24 Michael Crabtree reception from Derek Carr 10/4 at Chi. L, 20-30 25 Michael Crabtree reception from Derek Carr 11/1 vs. NYJ W, 34-20 24 Derek Ca				
29 Mychal Rivera reception from Derek Carr 12/13 at Den. W, 15-12 26t Amari Cooper touchdown reception from Derek Carr 12/20 vs. GB L, 20-30 26t Amari Cooper touchdown reception from Derek Carr 10/4 at Chi. L, 20-30 26 Amari Cooper reception from Derek Carr 12/20 vs. GB L, 20-30 25t Michael Crabtree touchdown reception from Derek Carr 11/1 vs. NVJ W, 34-20 25t Michael Crabtree touchdown reception from Derek Carr 10/25 at SD W, 37-29 25 Clive Walford reception from Derek Carr 11/1 vs. NVJ W, 34-20 25 Latavius Murray rush 11/1 vs. Den. L, 10-16 25 Michael Crabtree reception from Derek Carr 10/11 vs. Den. L, 10-16 25 Michael Crabtree reception from Derek Carr 10/11 vs. NVJ W, 34-20 24 Michael Crabtree reception from Derek Carr 11/1 vs. NVJ W, 34-20 24 Latavius Murray rush 10/25 at SD W, 37-29 23 Michael Crabtree reception from Derek Carr 10/25 at SD W, 37-29 23 Mich			12/20 vs. Dat.	
26t Amari Cooper touchdown reception from Derek Carr 12/20 vs. 6B L, 20-30 26t Amari Cooper touchdown reception from Derek Carr 10/4 at Chi. L, 20-22 26 Amari Cooper reception from Derek Carr 12/20 vs. 6B L, 20-30 26 Latavius Murray rush 11/1 vs. NYJ W, 34-20 25t Michael Crabtree touchdown reception from Derek Carr 12/6 vs. KC L, 20-34 25t Michael Crabtree touchdown reception from Derek Carr 12/6 vs. KC L, 20-34 25t Clive Walford reception from Derek Carr 12/6 vs. KC L, 20-34 25t Clive Walford reception from Derek Carr 12/13 at Den. W, 15-12 25 Latavius Murray rush 11/1 vs. NYJ W, 34-20 25t Michael Crabtree reception from Derek Carr 10/11 vs. Den. L, 10-16 25 Michael Crabtree reception from Derek Carr 10/14 at Chi. L, 20-22 24 Michael Crabtree reception from Derek Carr 10/4 at Chi. L, 20-22 24 Michael Crabtree reception from Derek Carr 11/1 vs. NYJ W, 34-20 24 Latavius Murray rush 9/20 vs. Bal. W, 37-29 24 Derek Carr rush 9/20 vs. Bal. W, 37-29 24 Derek Carr rush 9/20 vs. Bal. W, 37-29 23 Michael Crabtree reception from Derek Carr 10/25 at SD W, 37-29 23 Michael Crabtree reception from Derek Carr 12/20 vs. 6B L, 20-30 23 Amari Cooper reception from Derek Carr 12/20 vs. 6B L, 20-30 23 Amari Cooper reception from Derek Carr 12/20 vs. 6B L, 20-30 25 Latavius Murray touchdown rush 12/24 vs. SD W, 23-20 22t Latavius Murray touchdown reception from Derek Carr 11/29 at Ten. W, 24-21 21 Michael Crabtree touchdown reception from Derek Carr 11/29 at Ten. W, 23-20 22 Michael Crabtree reception from Derek Carr 11/20 vs. 6B L, 20-30 22 Latavius Murray rush 12/20 vs. 6B L, 20-30 21 Latavius Murray rush 12/20 vs. 6B L, 20-30 21 Michael Crabtree reception from Derek Carr 11/15 vs. Min. L, 14-30 21 Latavius Murray rush 12/20 vs. 6B L, 20-30 21 Mychael Crabtree reception from Derek Carr 11/12 at Den. L, 10-16 21 Amari Cooper reception from Derek Carr 11/12 vs. NYJ W, 34-20 31 Amari Cooper reception from Derek Carr 11/12 vs. Den. L, 10-16 31 Andre Holmes reception from Derek Carr 10/11 vs. Den. L, 10-16 31 Andre Holmes reception				L, 20-30 W 15-12
26t Amari Cooper touchdown reception from Derek Carr 12/20 vs. 6B L, 20-30 26 Latavius Murray rush 11/1 vs. NYJ W, 34-20 25t Michael Crabtree touchdown reception from Derek Carr 12/6 vs. KC L, 20-34 25t Michael Crabtree touchdown reception from Derek Carr 10/25 at SD W, 37-29 25 Clive Walford reception from Derek Carr 11/1 vs. NYJ W, 34-20 25t Michael Crabtree reception from Derek Carr 11/1 vs. NYJ W, 34-20 25t Latavius Murray rush 11/1 vs. NYJ W, 34-20 25t Michael Crabtree reception from Derek Carr 11/1 vs. NYJ W, 34-20 25t Michael Crabtree reception from Derek Carr 10/11 vs. Den. L, 10-16 25t Michael Crabtree reception from Derek Carr 10/11 vs. Den. L, 10-16 25t Michael Crabtree reception from Derek Carr 10/11 vs. NYJ W, 34-20 24t Michael Crabtree reception from Derek Carr 11/1 vs. NYJ W, 34-20 24t Latavius Murray rush 10/25 at SD W, 37-29 24t Derek Carr rush 9/20 vs. Bal. W, 37-33 25t Clive Walford touchdown reception from Derek Carr 10/25 at SD W, 37-29 25t Michael Crabtree reception from Derek Carr 12/20 vs. 6B L, 20-30 23t Amari Cooper reception from Derek Carr 12/20 vs. 6B L, 20-30 23t Amari Cooper reception from Derek Carr 12/20 vs. 6B L, 20-30 25t Latavius Murray rush 12/24 vs. SD W, 23-20 25t Latavius Murray rush 12/24 vs. SD W, 23-20 25t Latavius Murray rush 12/24 vs. SD W, 23-20 25t Michael Crabtree reception from Derek Carr 11/29 at Ten. W, 24-21 25t Latavius Murray rush 12/24 vs. SD W, 23-20 25t Michael Crabtree reception from Derek Carr 11/29 vs. 6B L, 20-30 25t Michael Crabtree reception from Derek Carr 11/24 vs. SD W, 23-20 25t Michael Crabtree reception from Derek Carr 11/29 vs. 6B L, 20-30 25t Michael Crabtree reception from Derek Carr 11/24 vs. SD W, 23-20 25t Michael Crabtree reception from Derek Carr 11/24 vs. SD W, 23-20 26t Michael Crabtree reception from Derek Carr 11/24 vs. SD W, 23-20 26t Michael Crabtree reception from Derek Carr 11/20 vs. 6B L, 20-30 27 28t Michael Crabtree reception from Derek Carr 11/20 vs. 6B L, 20-30 27 28t Michael Crabtree reception from Derek Carr 11/20 vs. 6B				
26 Amari Cooper reception from Derek Carr 12/20 vs. GB L, 20-30 25 Latavius Murray rush 11/1 vs. NYJ W, 34-20 25 Michael Crabtree touchdown reception from Derek Carr 12/6 vs. KC L, 20-34 25 Michael Crabtree touchdown reception from Derek Carr 10/25 at SD W, 37-29 25 Clive Walford reception from Derek Carr 11/1 vs. NYJ W, 34-20 25 Michael Crabtree reception from Derek Carr 10/11 vs. NYJ W, 34-20 25 Michael Crabtree reception from Derek Carr 10/11 vs. Den. L, 10-16 25 Michael Crabtree reception from Derek Carr 10/14 at Chi. L, 20-22 24 Michael Crabtree reception from Derek Carr 11/1 vs. NYJ W, 34-20 24 Latavius Murray rush 10/25 at SD W, 37-29 24 Derek Carr rush 9/20 vs. Bal. W, 37-33 23 Clive Walford touchdown reception from Derek Carr 10/25 at SD W, 37-29 23 Michael Crabtree reception from Derek Carr 10/25 at SD W, 37-29 23 Michael Crabtree reception from Derek Carr 12/20 vs. GB L, 20-30 23 Amari Cooper reception from Derek Carr 12/6 vs. KC L, 20-34 23 Latavius Murray reception from Derek Carr 12/6 vs. KC L, 20-34 23 Latavius Murray reception from Derek Carr 11/9 at Ten. W, 24-21 23 Amari Cooper reception from Derek Carr 11/29 at Ten. W, 24-21 23 Amari Cooper reception from Derek Carr 11/29 at Ten. W, 24-21 24 4 Michael Crabtree touchdown reception from Derek Carr 11/8 at Pit. L, 35-38 22 Clive Walford reception from Derek Carr 11/15 vs. Min. L, 14-30 22 Latavius Murray rush 12/20 vs. GB L, 20-30 21 Michael Crabtree reception from Derek Carr 11/15 vs. Min. L, 14-30 21 Amari Cooper reception from Derek Carr 11/15 vs. Min. L, 14-30 22 Latavius Murray rush 12/20 vs. GB L, 20-30 21 Mychal Rivera reception from Derek Carr 11/18 at Pit. L, 35-38 21 Amari Cooper reception from Derek Carr 11/18 at Pit. L, 35-38 21 Amari Cooper reception from Derek Carr 11/19 at Pit. L, 35-38 21 Amari Cooper reception from Derek Carr 11/19 at Pit. L, 35-38 21 Amari Cooper reception from Derek Carr 11/19 at Pit. L, 35-38 21 Amari Cooper reception from Derek Carr 11/19 at Pit. L, 35-38 21 Amari Cooper reception from Derek Carr 10/11 vs. D				
26 Latavius Murray rush Michael Crabtree touchdown reception from Derek Carr 25 Michael Crabtree touchdown reception from Derek Carr 26 Clive Walford reception from Derek Carr 27 Clive Walford reception from Derek Carr 28 Michael Crabtree reception from Derek Carr 29 Michael Crabtree reception from Derek Carr 20 Michael Crabtree reception from Derek Carr 20 Michael Crabtree reception from Derek Carr 21 Michael Crabtree reception from Derek Carr 22 Michael Crabtree reception from Derek Carr 24 Latavius Murray rush 26 Derek Carr rush 27 Derek Carr rush 28 Michael Crabtree reception from Derek Carr 30 Derek Carr rush 31 Di/25 at SD 32 Michael Crabtree reception from Derek Carr 31 Di/25 at SD 32 W, 37-29 33 Michael Crabtree reception from Derek Carr 32 Michael Crabtree reception from Derek Carr 33 Amari Cooper reception from Derek Carr 34 Latavius Murray reception from Derek Carr 35 Latavius Murray reception from Derek Carr 36 Amari Cooper reception from Derek Carr 37 Amari Cooper reception from Derek Carr 38 Latavius Murray touchdown reception from Derek Carr 39 Michael Crabtree touchdown reception from Derek Carr 40 Latavius Murray touchdown reception from Derek Carr 41 Michael Crabtree touchdown reception from Derek Carr 42 Michael Crabtree reception from Derek Carr 42 Mychal Rivera reception from Derek Carr 42 Mychal Rivera reception from Derek Carr 42 Mychal Rivera reception from Derek Carr 43 Amari Cooper reception from Derek Carr 44 Michael Crabtree reception from Derek Carr 45 Mychael Rivera reception from Derek Carr 46 Mychael Crabtree reception from Derek Carr 47 Mychael Rivera Reception from Derek Carr 47 Mychael				
25t Michael Crabtree touchdown reception from Derek Carr 12/6 vs. KC 1, 20-34 25t Michael Crabtree touchdown reception from Derek Carr 10/25 at SD W, 37-29 25 Clive Walford reception from Derek Carr 12/13 at Den. W, 15-12 25 Latavius Murray rush 11/1 vs. NYJ W, 34-20 25 Michael Crabtree reception from Derek Carr 10/11 vs. Den. L, 10-16 25 Michael Crabtree reception from Derek Carr 10/4 at Chi. L, 20-22 24 Michael Crabtree reception from Derek Carr 11/1 vs. NYJ W, 34-20 24 Latavius Murray rush 10/25 at SD W, 37-29 24 Derek Carr rush 9/20 vs. Bal. W, 37-33 23t Clive Walford touchdown reception from Derek Carr 12/20 vs. GB L, 20-30 23 Amari Cooper reception from Derek Carr 12/20 vs. GB L, 20-34 23 Latavius Murray reception from Derek Carr 12/20 vs. GB L, 20-34 23 Latavius Murray reception from Derek Carr 12/20 vs. GB L, 20-34 23 Latavius Murray reception from Derek Carr 11/29 at Ten. W, 24-21 24 Amari Cooper reception from Derek Carr 11/29 at Ten. W, 24-21 25 Latavius Murray reception from Derek Carr 11/24 vs. SD W, 23-20 26 Latavius Murray touchdown reception from Derek Carr 11/8 at Pit. L, 35-38 27 Clive Walford reception from Derek Carr 11/18 vs. Min. L, 14-30 28 Latavius Murray rush 12/20 vs. GB L, 20-30 29 Michael Crabtree reception from Derek Carr 11/15 vs. Min. L, 14-30 20 Latavius Murray rush 12/20 vs. GB L, 20-30 21 Clive Walford reception from Derek Carr 11/15 vs. Min. L, 14-30 21 Clive Walford reception from Derek Carr 11/20 at Det. L, 13-18 21 Amari Cooper reception from Derek Carr 11/14 at Pit. L, 35-38 21 Seth Roberts reception from Derek Carr 11/14 at Pit. L, 35-38 21 Seth Roberts reception from Derek Carr 11/14 at Pit. L, 35-38 21 Seth Roberts reception from Derek Carr 11/14 vs. NYJ W, 34-20 22 Amari Cooper reception from Derek Carr 11/14 vs. NYJ W, 34-20 23 Amari Cooper reception from Derek Carr 11/14 vs. NYJ W, 34-20 24 Amari Cooper reception from Derek Carr 11/14 vs. Den. L, 10-16 25 Andre Holmes reception from Derek Carr 10/11 vs. Den. L, 10-16 26 Andre Holmes reception from Derek Carr 10/20 vs				
25t Michael Crabtree touchdown reception from Derek Carr 10/25 at SD W, 37-29 25 Clive Walford reception from Derek Carr 12/13 at Den. W, 15-12 25 Latavius Murray rush 11/1 vs. NYJ W, 34-20 25 Michael Crabtree reception from Derek Carr 10/11 vs. Den. L, 10-16 25 Michael Crabtree reception from Derek Carr 10/4 at Chi. L, 20-22 24 Michael Crabtree reception from Derek Carr 11/1 vs. NYJ W, 34-20 24 Latavius Murray rush 10/25 at SD W, 37-29 24 Derek Carr rush 9/20 vs. Bal. W, 37-33 23t Clive Walford touchdown reception from Derek Carr 10/25 at SD W, 37-29 23 Michael Crabtree reception from Derek Carr 12/20 vs. GB L, 20-30 23 Amari Cooper reception from Derek Carr 12/6 vs. KC L, 20-34 23 Latavius Murray reception from Derek Carr 12/6 vs. KC L, 20-34 23 Latavius Murray rouchdown rush 12/24 vs. SD W, 27-20 22t Latavius Murray touchdown reception from Derek Carr 11/8 at Pit. L, 35-38 22 Clive Walford reception from Derek Carr 12/24 vs. SD W, 23-20 22t Michael Crabtree touchdown reception from Derek Carr 12/24 vs. SD W, 23-20 22 Michael Crabtree reception from Derek Carr 11/15 vs. Min. L, 14-30 22 Latavius Murray rush 12/20 vs. GB L, 20-30 21 Clive Walford reception from Derek Carr 11/15 vs. Min. L, 14-30 21 Clive Walford reception from Derek Carr 11/120 at Det. L, 13-18 21 Amari Cooper reception from Derek Carr 11/10 vs. Min. L, 14-30 21 Clive Walford reception from Derek Carr 11/10 vs. Min. L, 14-30 21 Clive Walford reception from Derek Carr 11/10 vs. Min. L, 14-30 21 Clive Walford reception from Derek Carr 11/10 vs. Den. L, 10-16 21 Amari Cooper reception from Derek Carr 10/11 vs. Den. L, 10-16 21 Amari Cooper reception from Derek Carr 10/11 vs. Den. L, 10-16 21 Andre Holmes reception from Derek Carr 9/20 vs. Bal. W, 37-33 21 Andre Holmes reception from Derek Carr 9/20 vs. Bal. W, 37-33 21 Andre Holmes reception from Derek Carr 9/20 vs. Bal. W, 37-33 21 Andre Holmes reception from Derek Carr 9/20 vs. Bal. W, 37-33 21 Andre Holmes reception from Derek Carr 9/20 vs. Bal. W, 37-33 21 21 25 25 25 25 25 25 25 25 25 25 25				
Clive Walford reception from Derek Carr Latavius Murray rush Michael Crabtree reception from Derek Carr Michael Crabtree fouchdown reception from Derek Carr Michael Crabtree reception from Derek Carr Mychal Rivera Riveral Mychal Rivera Riveral Mychal Rivera Riveral Mychal Rivera Riveral Myc				
25 Latavius Murray rush 26 Michael Crabtree reception from Derek Carr 27 10/11 vs. Den. 28 L, 10-16 29 Michael Crabtree reception from Derek Carr 29 Michael Crabtree reception from Derek Carr 20 Michael Crabtree reception from Derek Carr 20 Michael Crabtree reception from Derek Carr 21 11/1 vs. NYJ 22 Latavius Murray rush 23 Derek Carr rush 25 Michael Crabtree reception from Derek Carr 26 Michael Crabtree reception from Derek Carr 27 Michael Crabtree reception from Derek Carr 28 Michael Crabtree reception from Derek Carr 29 Michael Crabtree reception from Derek Carr 20 Michael Crabtree reception from Derek Carr 21 Latavius Murray reception from Derek Carr 22 Latavius Murray reception from Derek Carr 23 Amari Cooper reception from Derek Carr 24 Latavius Murray touchdown rush 25 Latavius Murray touchdown reception from Derek Carr 26 Live Walford reception from Derek Carr 27 Michael Crabtree touchdown reception from Derek Carr 28 Clive Walford reception from Derek Carr 29 Michael Crabtree reception from Derek Carr 20 Michael Crabtree reception from Derek Carr 20 Michael Crabtree reception from Derek Carr 21 Mychal Rivera reception from Derek Carr 22 Seth Roberts reception from Derek Carr 23 Amari Cooper reception from Derek Carr 24 Michael Crabtree reception from Derek Carr 25 Seth Roberts reception from Derek Carr 26 Seth Roberts reception from Derek Carr 27 Michael Crabtree reception from Derek Carr 28 Seth Roberts reception from Derek Carr 29 Michael Crabtree reception from Derek Carr 30 Michael Crabtree reception from Derek Carr 31 Michael Crabtree reception from Dere				
Michael Crabtree reception from Derek Carr Michael Crabtree fouchdown rush Michael Crabtree touchdown reception from Derek Carr Michael Crabtree fouchdown reception from Derek Carr Michael Crabtree reception from Derek Carr Mychal Rivera Roberts reception from Derek Carr Mychal Rivera Roberts reception from Derek Carr Mychal Rivera Roberts Rober				
Michael Crabtree reception from Derek Carr Michael Crabtree reception from Derek Carr Michael Crabtree reception from Derek Carr Latavius Murray rush Derek Carr rush Michael Crabtree reception from Derek Carr Clive Walford touchdown reception from Derek Carr Michael Crabtree touchdown rush Michael Crabtree touchdown reception from Derek Carr Michael Crabtree touchdown reception from Derek Carr Michael Crabtree reception from Derek Carr Mychal Rivera reception from Derek Carr Mychal Crabtree reception from Derek Carr Mychal Rivera reception from Derek Carr Michael Crabtree reception from Derek Carr Mychal Rivera Rivera Rate Rate. My 37-33 Andre Holmes reception from Derek Carr Mychal Rivera Rivera Rate Rate. My 37-33 Andre Holmes reception from Derek Carr	25		10/11 vs. Den.	L, 10-16
Latavius Murray rush Derek Carr rush Qolves. Bal. W, 37-29 Wichael Crabtree reception from Derek Carr Michael Crabtree touchdown rush Michael Crabtree touchdown rush Michael Crabtree touchdown reception from Derek Carr Michael Crabtree touchdown reception from Derek Carr Michael Crabtree reception from Derek Carr Michael Crabtree touchdown rush Michael Crabtree touchdown rush Michael Crabtree touchdown rush Michael Crabtree touchdown rush Michael Crabtree reception from Derek Carr Mychal Rivera reception from Derek Carr Michael Crabtree reception from Derek Carr Mychael Crabtree Tuber Carr Mychael Crabtree			10/4 at Chi.	L, 20-22
Derek Carr rush 23t Clive Walford touchdown reception from Derek Carr 23 Michael Crabtree reception from Derek Carr 24 Latavius Murray reception from Derek Carr 25 Amari Cooper reception from Derek Carr 26 Latavius Murray reception from Derek Carr 27 Amari Cooper reception from Derek Carr 28 Latavius Murray reception from Derek Carr 29 Latavius Murray touchdown rush 20 Latavius Murray touchdown reception from Derek Carr 20 Michael Crabtree touchdown reception from Derek Carr 21 Michael Crabtree touchdown reception from Derek Carr 22 Clive Walford reception from Derek Carr 23 Michael Crabtree reception from Derek Carr 24 Michael Crabtree touchdown reception from Derek Carr 25 Latavius Murray rush 26 Clive Walford reception from Derek Carr 27 Michael Crabtree reception from Derek Carr 28 Latavius Murray rush 29 Latavius Murray rush 20 Clive Walford reception from Derek Carr 21 Latavius Murray rush 22 Latavius Murray rush 23 Latavius Murray rush 24 Clive Walford reception from Derek Carr 25 Latavius Murray rush 26 Latavius Murray rush 27 Latavius Murray rush 28 Latavius Murray rush 29 Latavius Murray rush 20 Latavius Murray rush 21 Amari Cooper reception from Derek Carr 22 Latavius Murray reception from Derek Carr 23 Latavius Murray rush 24 Latavius Murray rush 25 Latavius Murray rush 26 Latavius Murray rush 27 Latavius Murray rush 28 Latavius Murray rush 29 Latavius Murray rush 20 Latavius Murray rush 21 Latavius Murray rush 22 Latavius Murray rush 23 Latavius Murray rush 24 Latavius Murray rush 25 Latavius Murray rush 26 Latavius Murray rush 27 Latavius Murray rush 28 Latavius Murray rush 29 Latavius Murray rush 20 Latavius Murray rush 21 Latavius Murray rush 21 Latavius Murray rush 21 Latavius Murray rush 22 Latavius Murray rush 23 Latavius Murray rush 24 Latavius Murray rush 25 Latavius Murray rush 26 Latavius Murray rush 27 Latavius Murray rush 28 Latavius Murray rush 29 Latavius Murray rush 20 Latavius Murray rush 21 Latavius Murray rush 21 Lata		Michael Crabtree reception from Derek Carr		
23t Clive Walford touchdown reception from Derek Carr 10/25 at SD W, 37-29 23 Michael Crabtree reception from Derek Carr 12/20 vs. GB L, 20-30 23 Amari Cooper reception from Derek Carr 12/6 vs. KC L, 20-34 23 Latavius Murray reception from Derek Carr 11/29 at Ten. W, 24-21 23 Amari Cooper reception from Derek Carr 9/27 at Cle. W, 27-20 22t Latavius Murray touchdown rush 12/24 vs. SD W, 23-20 22t Michael Crabtree touchdown reception from Derek Carr 11/8 at Pit. L, 35-38 22 Clive Walford reception from Derek Carr 12/24 vs. SD W, 23-20 22 Michael Crabtree reception from Derek Carr 11/15 vs. Min. L, 14-30 22 Latavius Murray rush 12/20 vs. GB L, 20-30 21 Clive Walford reception from Derek Carr 12/13 at Den. W, 15-12 21 Mychal Rivera reception from Derek Carr 11/22 at Det. L, 13-18 21 Amari Cooper reception from Derek Carr 11/18 at Pit. L, 35-38 21 Seth Roberts reception from Derek Carr 11/1 vs. NYJ W, 34-20 21 Amari Cooper reception from Derek Carr 11/1 vs. Den. L, 10-16 21 Michael Crabtree reception from Derek Carr 9/20 vs. Bal. W, 37-33 21 Andre Holmes reception from Derek Carr 9/20 vs. Bal. W, 37-33		Latavius Murray rush		
Michael Crabtree reception from Derek Carr Amari Cooper reception from Derek Carr Latavius Murray reception from Derek Carr Amari Cooper reception from Derek Carr Latavius Murray reception from Derek Carr Amari Cooper reception from Derek Carr Amari Cooper reception from Derek Carr Latavius Murray touchdown rush Latavius Murray touchdown reception from Derek Carr Latavius Murray touchdown reception from Derek Carr Latavius Murray touchdown reception from Derek Carr Lilya at Pit. Latavius Murray touchdown reception from Derek Carr Lilya at Pit. Latavius SD Wardinal Crabtree reception from Derek Carr Lilya at Pit. Latavius Murray rush Latavius Murray rush Latavius Murray rush Lilya at Den. Latavius Murray rush Lilya at Den. Mychal Rivera reception from Derek Carr Lilya at Den. Mychal Rivera reception from Derek Carr Lilya at Det. Latavius Murray rush Latavius Rush Latavius Rush Latavius Rush Latavius Rush Latavius Rush La				
Amari Cooper reception from Derek Carr Latavius Murray reception from Derek Carr Amari Cooper reception from Derek Carr Amari Cooper reception from Derek Carr Amari Cooper reception from Derek Carr Latavius Murray touchdown rush Latavius Murray touchdown rush Latavius Murray touchdown reception from Derek Carr Latavius Murray touchdown reception from Derek Carr Live Walford reception from Derek Carr Ly20 vs. GB L, 20-30 Live Walford reception from Derek Carr Live Walford reception from Derek Carr Ly21 Amari Cooper reception from Derek Carr Ly22 at Det. Ly35-38 Ly35-38 Ly35-38 Ly35-38 Ly35-38 Ly35-38 Ly35-38 Ly36-39 Ly36-30 Ly36-				
Latavius Murray reception from Derek Carr Amari Cooper reception from Derek Carr Latavius Murray touchdown rush Latavius Murray touchdown reception from Derek Carr Latavius Murray touchdown reception from Derek Carr Live Walford reception from Derek Carr Clive Walford reception from Derek Carr Clive Walford reception from Derek Carr Latavius Murray rush Latavius Murray rush Clive Walford reception from Derek Carr Live Walford reception from Derek Carr Clive Walford reception from Derek Carr Latavius Murray rush Clive Walford reception from Derek Carr Latavius Murray rush Latavius Murray rus				
Amari Cooper reception from Derek Carr Latavius Murray touchdown rush 12/24 vs. SD W, 23-20 Wichael Crabtree touchdown reception from Derek Carr Clive Walford reception from Derek Carr Clive Walford reception from Derek Carr Michael Crabtree reception from Derek Carr Michael Crabtree reception from Derek Carr Latavius Murray rush Clive Walford reception from Derek Carr Latavius Murray rush Clive Walford reception from Derek Carr Mychal Rivera Rivera Rivera NyJ W, 34-20 Mychal Rivera Rivera Rivera NyJ Mychal Rivera Rivera Rivera NyJ Mychal Rivera Rivera NyJ Mychal Rivera Rivera NyJ Mychal Rivera Rivera Rivera NyJ Mychal Rivera			12/6 vs. KC	
22tLatavius Murray touchdown rush12/24 vs. SDW, 23-2022tMichael Crabtree touchdown reception from Derek Carr11/8 at Pit.L, 35-3822Clive Walford reception from Derek Carr12/24 vs. SDW, 23-2022Michael Crabtree reception from Derek Carr11/15 vs. Min.L, 14-3022Latavius Murray rush12/20 vs. GBL, 20-3021Clive Walford reception from Derek Carr12/13 at Den.W, 15-1221Mychal Rivera reception from Derek Carr11/22 at Det.L, 13-1821Amari Cooper reception from Derek Carr11/8 at Pit.L, 35-3821Seth Roberts reception from Derek Carr11/1 vs. NYJW, 34-2021Amari Cooper reception from Derek Carr10/11 vs. Den.L, 10-1621Andre Holmes reception from Derek Carr10/11 vs. Den.L, 10-1621Andre Holmes reception from Derek Carr9/20 vs. Bal.W, 37-3321Andre Holmes reception from Derek Carr9/20 vs. Bal.W, 37-33				
22tMichael Crabtree touchdown reception from Derek Carr11/8 at Pit.L, 35-3822Clive Walford reception from Derek Carr12/24 vs. SDW, 23-2022Michael Crabtree reception from Derek Carr11/15 vs. Min.L, 14-3022Latavius Murray rush12/20 vs. GBL, 20-3021Clive Walford reception from Derek Carr12/13 at Den.W, 15-1221Mychal Rivera reception from Derek Carr11/22 at Det.L, 13-1821Amari Cooper reception from Derek Carr11/8 at Pit.L, 35-3821Seth Roberts reception from Derek Carr11/1 vs. NYJW, 34-2021Amari Cooper reception from Derek Carr10/11 vs. Den.L, 10-1621Andre Holmes reception from Derek Carr10/11 vs. Den.L, 10-1621Andre Holmes reception from Derek Carr9/20 vs. Bal.W, 37-3321Andre Holmes reception from Derek Carr9/20 vs. Bal.W, 37-33				
Clive Walford reception from Derek Carr Michael Crabtree reception from Derek Carr Latavius Murray rush Clive Walford reception from Derek Carr Clive Walford reception from Derek Carr Mychal Rivera reception from Derek Carr Maari Cooper reception from Derek Carr Mehael Crabtree reception from Derek Carr Michael Crabtree reception from Derek Carr Michael Crabtree reception from Derek Carr Andre Holmes reception from Derek Carr Andre Holmes reception from Derek Carr Michael Crabtree reception from Derek Carr Mychael Crabtree reception from Derek Carr My 37-33				
Michael Crabtree reception from Derek Carr Latavius Murray rush 12/20 vs. GB L, 20-30 Clive Walford reception from Derek Carr Mychal Rivera reception from Derek Carr 11/22 at Det. L, 13-18 Amari Cooper reception from Derek Carr 11/8 at Pit. L, 35-38 Seth Roberts reception from Derek Carr 11/1 vs. NYJ Mychal Rivera reception from Derek Carr 11/8 at Pit. L, 35-38 L, 20-30 Mychal Rivera reception from Derek Carr 11/1 vs. NYJ Mychal Rivera reception from Derek Carr 11/8 at Pit. L, 35-38 Mychal Rivera reception from Derek Carr 10/11 vs. NYJ Mychal Rivera reception from Derek Carr 10/11 vs. Den. L, 10-16 Michael Crabtree reception from Derek Carr Michael Crabtree reception from Derek Carr Andre Holmes reception from Derek Carr Mychal Rivera reception from Derek Carr Mychal Rivera reception from Derek Carr 10/11 vs. Den. L, 10-16 Mychal Rivera reception from Derek Carr Mychal Rivera				
Latavius Murray rush Clive Walford reception from Derek Carr Mychal Rivera reception from Derek Carr Amari Cooper reception from Derek Carr Seth Roberts reception from Derek Carr Amari Cooper reception from Derek Carr Michael Crabtree reception from Derek Carr Michael Crabtree reception from Derek Carr Andre Holmes reception from Derek Carr Mychael Crabtree reception from Derek Carr Mychael Den. My, 15-12 L, 10-18 My, 34-20 L, 10-16 Mychael Crabtree reception from Derek Carr Mychael Det. L, 13-18 L, 13-				
Clive Walford reception from Derek Carr 12/13 at Den. W, 15-12 Mychal Rivera reception from Derek Carr 11/22 at Det. L, 13-18 Amari Cooper reception from Derek Carr 11/8 at Pit. L, 35-38 Seth Roberts reception from Derek Carr 11/1 vs. NYJ W, 34-20 Amari Cooper reception from Derek Carr 10/11 vs. Den. L, 10-16 Michael Crabtree reception from Derek Carr 10/11 vs. Den. L, 10-16 Andre Holmes reception from Derek Carr 9/20 vs. Bal. W, 37-33 Andre Holmes reception from Derek Carr 9/20 vs. Bal. W, 37-33				
Mychal Rivera reception from Derek Carr 11/22 at Det. L, 13-18 Amari Cooper reception from Derek Carr 11/8 at Pit. L, 35-38 Seth Roberts reception from Derek Carr 11/1 vs. NYJ W, 34-20 Amari Cooper reception from Derek Carr 10/11 vs. Den. L, 10-16 Michael Crabtree reception from Derek Carr 10/11 vs. Den. L, 10-16 Andre Holmes reception from Derek Carr 9/20 vs. Bal. W, 37-33 Andre Holmes reception from Derek Carr 9/20 vs. Bal. W, 37-33				
Amari Cooper reception from Derek Carr 11/8 at Pit. L, 35-38 Seth Roberts reception from Derek Carr 11/1 vs. NYJ W, 34-20 Amari Cooper reception from Derek Carr 10/11 vs. Den. L, 10-16 Michael Crabtree reception from Derek Carr 10/11 vs. Den. L, 10-16 Andre Holmes reception from Derek Carr 9/20 vs. Bal. W, 37-33 Andre Holmes reception from Derek Carr 9/20 vs. Bal. W, 37-33				
21 Seth Roberts reception from Derek Carr 11/1 vs. NYJ W, 34-20 21 Amari Cooper reception from Derek Carr 10/11 vs. Den. L, 10-16 21 Michael Crabtree reception from Derek Carr 10/11 vs. Den. L, 10-16 21 Andre Holmes reception from Derek Carr 9/20 vs. Bal. W, 37-33 21 Andre Holmes reception from Derek Carr 9/20 vs. Bal. W, 37-33				
Amari Cooper reception from Derek Carr 10/11 vs. Den. L, 10-16 Michael Crabtree reception from Derek Carr 10/11 vs. Den. L, 10-16 Andre Holmes reception from Derek Carr 9/20 vs. Bal. W, 37-33 Andre Holmes reception from Derek Carr 9/20 vs. Bal. W, 37-33				
21 Michael Crabtree reception from Derek Carr 10/11 vs. Den. L, 10-16 21 Andre Holmes reception from Derek Carr 9/20 vs. Bal. W, 37-33 21 Andre Holmes reception from Derek Carr 9/20 vs. Bal. W, 37-33				
21 Andre Holmes reception from Derek Carr 9/20 vs. Bal. W, 37-33 21 Andre Holmes reception from Derek Carr 9/20 vs. Bal. W, 37-33				
21 Andre Holmes reception from Derek Carr 9/20 vs. Bal. W, 37-33				
·				



BIG PLAYS - OPPONENTS

Yards	Description	Date/Opp.	Outcome
80t	Adrian Peterson rush	11/15 vs. Min.	L, 14-30
59	Antonio Brown reception from Ben Roethlisberger	11/8 at Pit.	L, 35-38
57	Antonio Brown reception from Landry Jones	11/8 at Pit.	L, 35-38
53	DeAngelo Williams rush	11/8 at Pit.	L, 35-38
45	Emmanuel Sanders reception from Peyton Manning	10/11 vs. Den.	L, 10-16
41	Antonio Brown reception from Ben Roethlisberger	11/8 at Pit.	L, 35-38
41	Bennie Fowler reception from Peyton Manning	10/11 vs. Den.	L, 10-16
41	Brian Hartline reception from Josh McCown	9/27 at Cle.	W, 27-20
40	Gary Barnidge reception from Josh McCown	9/27 at Cle.	W, 27-20
38	Matt Forte reception from Jay Cutler	10/4 at Chi.	L, 20-22
38	Crockett Gillmore reception from Joe Flacco	9/20 vs. Bal.	W, 37-33
38 37	Kamar Aiken reception from Joe Flacco	9/20 vs. Bal. 9/20 vs. Bal.	W, 37-33 W, 37-33
37	Steve Smith reception from Joe Flacco Stefon Diggs reception from Teddy Bridgewater	11/15 vs. Min.	L, 14-30
36	Delanie Walker reception from Marcus Mariota	11/29 at Ten.	W, 24-21
36	Calvin Johnson reception from Matthew Stafford	11/22 at Det.	L, 13-18
35	Marquess Wilson reception from Jay Cutler	10/4 at Chi.	L, 20-22
33	DeAngelo Williams reception from Ben Roethlisberger	11/8 at Pit.	L, 35-38
32	Owen Daniels reception from Brock Osweiler	12/13 at Den.	W, 15-12
31t	Ladarius Green touchdown reception from Philip Rivers	10/25 at SD	W. 37-29
31	Tyler Eifert reception from Andy Dalton	9/13 vs. Cin.	L, 13-33
30t	James Jones touchdown reception from Aaron Rodgers	12/20 vs. GB	L, 20-30
30	A.J. Green reception from Andy Dalton	9/13 vs. Cin.	L, 13-33
29	Geno Smith rush	11/1 vs. NYJ	W, 34-20
28t	Gary Barnidge touchdown reception from Josh McCown	9/27 at Cle.	W, 27-20
28	Brandon Marshall reception from Geno Smith	11/1 vs. NYJ	W, 34-20
28	Mohamed Sanu reception from Andy Dalton	9/13 vs. Cin.	L, 13-33
28	Giovani Bernard rush	9/13 vs. Cin.	L, 13-33
27	Danny Woodhead rush	12/24 vs. SD	W, 23-20
27	Delanie Walker reception from Marcus Mariota	11/29 at Ten.	W, 24-21
26t 26	Crockett Gillmore touchdown reception from Joe Falcco	9/20 vs. Bal. 12/6 vs. KC	W, 37-33
26	Travis Kelce reception from Alex Smith	9/20 vs. Bal.	L, 20-34 W, 37-33
25t	Kamar Aiken reception from Joe Flacco Jeremy Maclin touchdown reception from Alex Smith	1/3/16 at KC	L, 17-23
25	James Starks rush	12/20 vs. GB	L, 20-30
24	Rex Burkhead reception from Andy Dalton	9/13 vs. Cin.	L, 13-33
24	Martellus Bennett reception from Jay Cutler	10/4 at Chi.	L, 20-22
23	Donald Brown reception from Philip Rivers	12/24 vs. SD	W, 23-20
23	Malcom Floyd reception from Philip Rivers	12/24 vs. SD	W, 23-20
23	Randall Cobb reception from Aaron Rodgers	12/20 vs. GB	L, 20-30
23	Vernon Davis reception from Brock Osweiler	12/13 at Den.	W, 15-12
23	Jeremy Kerley reception from Geno Smith	11/1 vs. NYJ	W, 34-20
23	Stevie Johnson reception from Philip Rivers	10/25 at SD	W, 37-29
23	Steve Smith reception from Joe Flacco	9/20 vs. Bal.	W, 37-33
22	Alex Smith rush	1/3/16 at KC	L, 17-23
22	Dorial Green-Beckham reception from Marcus Mariota	11/29 at Ten.	W, 24-21
22 22	Mike Wallace reception from Teddy Bridgewater	11/15 vs. Min.	L, 14-30
22	Heath Miller reception from Ben Roethlisberger DeAngelo Williams reception from Ben Roethlisberger	11/8 at Pit. 11/8 at Pit.	L, 35-38 L, 35-38
22	DeAngelo Williams rush	11/8 at Pit.	L, 35-38
22	Emmanuel Sanders reception from Peyton Manning	10/11 vs. Den.	L, 10-16
22	Steve Smith reception from Joe Flacco	9/20 vs. Bal.	W, 37-33
21	Danny Woodhead reception from Philip Rivers	12/24 vs. SD	W, 23-20
21	Lance Moore reception from Matthew Stafford	11/22 at Det.	L, 13-18
21	Golden Tate reception from Matthew Stafford	11/22 at Det.	L, 13-18
21	Theo Riddick reception from Matthew Stafford	11/22 at Det.	L, 13-18
21	Eric Decker reception from Geno Smith	11/1 vs. NYJ	W, 34-20
21	Eddie Royal reception from Jay Cutler	10/4 at Chi.	L, 20-22
20t	Craig Stevens touchdown reception from Marcus Mariota	11/29 at Ten.	W, 24-21
20	Dontrelle Inman reception from Philip Rivers	12/24 vs. SD	W, 23-20
20	Calvin Johnson reception from Matthew Stafford	11/22 at Det.	L, 13-18
20	Stevie Johnson reception from Philip Rivers	10/25 at SD	W, 37-29
20	Steve Smith reception from Joe Flacco	9/20 vs. Bal.	W, 37-33



LONGEST RETURNS

			RAIDERS	
Date, Opp.	<u>Type</u>	<u>Yards</u>	<u>Player</u>	Result of ensuing possession
1/3/16 at KC	Kickoff	70	Taiwan Jones	Field Goal
11/1 vs. NYJ	Kickoff	41	Taiwan Jones	Field Goal
11/15 vs. Min.	Kickoff	37	Taiwan Jones	Punt
10/4 at Chi.	Kickoff	37	<u>R</u> oy Helu, Jr.	End of game
12/24 vs. SD	Kickoff	36	Taiwan Jones	End of half
11/29 at Ten.	Kickoff	35	Jeremy Ross	Touchdown
9/27 at Cle.	Kickoff	35	<u>T</u> aiwan Jones	Touchdown
12/20 vs. GB	Kickoff	33	<u>T</u> aiwan Jones	_ Interception
9/13 vs. Cin.	Kickoff	33	<u>T</u> aiwan Jones	Turn <u>o</u> ver on downs
12/24 vs. SD	Kickoff	32	Taiwan Jones	Tou <u>c</u> hdown
12/13 at Den.	Kickoff	32	Jeremy Ross	_ Punt
10/25 at SD	Kickoff	32	<u>T</u> aiwan Jones	_ Touchdown
12/24 vs. SD	Kickoff	31	<u>T</u> aiwan Jones	End of regulation
11/15 vs. Min.	Kickoff	30	<u>T</u> aiwan Jones	Punt
1/3/16 at KC	Kickoff	29	<u>T</u> aiwan Jones	_ Punt
11/15 vs. Min.	Kickoff	28	<u>T</u> aiwan Jones	Touchdown
9/13 vs. Cin.	Kickoff	28	<u>T</u> aiwan Jones	Punt
11/8 at Pit.	Kickoff	27	Taiwan Jones	Punt
10/11 vs. Den.	Kickoff	27	Roy Helu, Jr.	Punt
12/6 vs. KC	Kickoff	26	Jeremy Ross	Missed Field Goal
11/8 at Pit.	Kickoff	26	<u>T</u> aiwan Jones	Punt
1/3/16 at KC	Kickoff	25	Taiwan Jones	_ Punt
11/29 at Ten.	Kickoff	25	Jeremy Ross	<u>T</u> ouchdown
11/29 at Ten.	Kickoff	25 25 25 25	Jeremy Ross	<u>Touchdown</u>
9/27 at Cle.	Kickoff	25	Taiwan Jones	Field goal
11/22 at Det.	Kickoff	24 23	Seth Roberts	Punt
1/3/16 at KC	Kickoff	23	Jeremy Ross	Punt
11/22 at Det.	Kickoff	23	Seth Roberts	Punt
11/15 vs. Min.	Kickoff	23	Taiwan Jones	Punt
11/8 at. Pit.	Kickoff	23	Taiwan Jones	Punt
12/24 vs. SD	Kickoff	22	Taiwan Jones	Interception
Number of 20-plu Number of 40-plu				

		OF	PONENTS	
Date, Opp.	Туре	<u>Yards</u>	Player	Result of ensuing possession
11/15 vs. Min.	Kickoff	93t	Cordarrelle Patterson	Touchdown
12/20 vs. GB	Kickoff	47	Jeff Janis	Touchdown
12/6 vs. KC	Kickoff	33	Knile Davis	Touchdown
11/29 at Ten.	Kickoff	31	Tre McBride	Turnover on downs
10/11 vs. Den.	Kickoff	31	Omar Bolden	Punt
12/6 vs. KC	Punt	29	Frankie Hammond	Fumble
11/22 at Det.	Kickoff	29	Ameer Abdullah	Field Goal
9/20 vs. Bal.	Kickoff	29	Michael Campanaro	Field Goal
12/24 vs. SD	Kickoff	27	Javontee Herndon	Punt
11/22 at Det.	Punt	26	Golden Tate	End of Game
10/4 at Chi.	Kickoff	26	Marc Mariani	Fumble
11/22 at Det.	Kickoff	25	Ameer Abdullah	Punt
11/8 at Pit.	Kickoff	24	Jacoby Jones	Touchdown
11/8 at Pit.	Kickoff	23	Jacoby Jones	Punt
10/11 vs. Den.	Kickoff	23	Omar Bolden	Punt
12/20 vs. GB	Kickoff	22	Jeff Janis	Punt
12/20 vs. GB	Kickoff	22	Jeff Janis	Punt
10/25 at SD	Kickoff	22	Jacoby Jones	Punt
11/1 vs. NYJ	Kickoff	21	Zac Stacy	Field Goal
10/25 at SD	Kickoff	21	Jacoby Jones	Punt
10/25 at SD	Kickoff	21	Jacoby Jones	Interception
11/8 at Pit.	Kickoff	20	Jacoby Jones	Interception
Number of 20-plus Number of 40-plus	s-yard returns: s-yard returns:	23 2		



TAKEAWAYS

			RAIDERS TAKEAWAYS	
Date/Opp.	Qtr.	Score	<u>Turnover</u> Resu	lt of ensuing possession
9/20 vs. Bal.	1	7-0, 0ak.	TJ Carrie forced fumble, recovery by Curtis Lofton (Kamar Aiken fumble)	Field Goal
<u>9/20 vs. Bal.</u>	4	37-33, Oak.	Neiko Thorpe interception (Joe Flacco pass)	End of game
9/27 at Cle.	4	27-20, Oak.	Muffed punt recovery by Neiron Ball (Travis Benjamin muff)	Punt
<u>9/27 at Cle.</u>	4	27-20, Oak.	Charles Woodson interception (Josh McCown pass)	End of game
10/4 at Chi.	2	7-6, Oak.	Dan Williams recovery (Matt Slauson fumble)	Touchdown
10/4 at Chi.	3	16-14, Chi.	David Amerson forced fumble, recovery by Stacy McGee (Matt Forte fumble)	Field Goal
10/4 at Chi.	4	19-17, Chi.	Charles Woodson interception (Jay Cutler pass)	Field Goal
10/11 vs. Den.	2	7-3, Oak.	Charles Woodson interception (Peyton Manning pass)	End of half
<u>10/11 vs. Den.</u>	3	9-7, Den.	Charles Woodson interception (Peyton Manning pass)	Missed field goal
10/25 at SD	1	0-0	Malcolm Smith interception (Philip Rivers pass)	Touchdown
10/25 at SD	2	17-3, Oak.	DJ Hayden interception (Philip Rivers pass)	Field Goal
11/1 vs. NYJ	2	21-3, Oak.	Charles Woodson interception (Geno Smith pass)	Missed field goal
11/8 at Pit.	3	21-21	David Amerson interception (Ben Roethlisberger pass)	Fumble
11/8 at Pit.	4	35-28, Pit.	Andre Holmes forced fumble, recovery by Ray-Ray Armstrong (Antonio Brown fum	ble) Interception
11/29 at Ten.	3	17-14, Oak.	David Amerson interception (Marcus Mariota pass)	Punt
11/29 at Ten.	4	24-21, Oak.	Nate Allen interception (Marcus Mariota pass)	End of game
12/6 vs. KC	2	7-7	Malcolm Smith forced fumble, recovery by Charles Woodson (Jeremy Maclin fum	ble) Punt
12/6 vs. KC	2	7-7	Charles Woodson forced fumble and recovery (Travis Kelce fumble)	Touchdown
12/13 at Den.	3	12-7, Den.	Ben Heeney forced fumble, Charles Woodson recovery (Demaryius Thomas)	Punt
<u>12/13 at Den.</u>	4	12-9, Den.	Jon Condo recovery (Emmanuel Sanders muff catch)	Touchdown
12/20 vs. GB	2	14-6, GB	Benson Mayowa forced fumble and recovery (James Starks fumble)	Touchdown
12/20 vs. GB	4	30-20, GB	David Amerson interception (Aaron Rodgers pass)	Turnover on downs
12/24 vs. SD	4	17-12, SD	Malcolm Smith forced fumble, recovery by Benson Mayowa (David Johnson fumble	e) Touchdown
1/3/16 at KC	2	14-3, KC	TJ Carrie interception (Alex Smith pass)	Interception
1/3/16 at KC	2	14-3, KC	David Amerson interception (Alex Smith pass)	Toudown
Notes 25 tales		reculting in 4	1 mainta	

Notes: 25 takeaways resulting in 61 points.

			OPPONENT TAKEAWAYS	
Date/Opp.	Qtr.	Score	<u>Turnover</u> Result of	of ensuing possession
9/13 vs. Cin.	3	24-0, Cin.	Reggie Nelson interception (Matt McGloin pass)	Punt
9/13 vs. Cin.	3	30-0, Cin.	Geno Atkins forced fumble, recovery by Michael Johnson (Matt McGloin fumble)	Field Goal
9/20 vs. Bal.	4	30-30	Will Hill interception (Derek Carr pass)	Field Goal
9/27 at Cle.	4	27-13, Oak.	C. Kirksey forced fumble, recovery by John Hughes (Amari Cooper fumble)	Touchdown
10/4 at Chi.	2	14-13, Oak.	Pernell McPhee interception (Derek Carr pass)	Field Goal
10/4 at Chi.	4	19-17, Chi.	Sam Acho recovery (Latavius Murray fumble)	Interception
10/11 vs. Den.	3	7-3, Oak.	Von Miller forced fumble and recovery (Derek Carr fumble)	Field Goal
10/11 vs. Den.	4	9-7, Den.	Chris Harris interception (Derek Carr pass)	Touchdown
10/11 vs. Den.	4	16-10, Den.	Shaquil Barrett forced fumble, recovery by David Burton (Lorenzo Alexander fumble)	End of game
11/8 at Pit.	3	21-21	Mike Mitchell forced fumble, recovery by Jarvis Jones (Latavius Murray fumble)	Missed field goal
11/8 at Pit.	4	28-21, Pit.	Roosevelt Nix forced fumble, recovery by Anthony Chickillo (Taiwan Jones fumb	e) Touchdown
11/8 at Pit.	4	35-28, Pit.	Ross Cockrell interception (Derek Carr pass)	Punt
11/8 at Pit.	4	38-35, Pit.	Vince Williams recovery (Marcus Thigpen fumble)	End of game
11/15 vs. Min.	1	7-0, Min.	Terence Newman interception (Derek Carr pass)	Field Goal
11/15 vs. Min.		23-14, Min.	Terence Newman interception (Derek Carr pass)	Touchdown
11/29 at Ten.	3	17-14, Oak.	Tre McBride forced fumble, recovery by Daimion Stafford (Jeremy Ross fumbl	e) Interception
<u>11/29 at Ten.</u>	4	17-14, Oak.	DaQaun Jones recovery (Derek Carr fumble)	Touchdown
12/6 vs. KC	4	20-14, Oak.	Josh Mauga interception (Derek Carr pass)	Touchdown
12/6 vs. KC	4	20-20	Marcus Peters interception (Derek Carr pass)	Touchdown
12/6 vs. KC	4	26-20, KC	Tyvon Branch interception (Derek Carr pass)	Touchdown
12/20 vs. GB	1	0-0	Micah Hyde interception (Derek Carr pass)	Punt
12/20 vs. GB	1	0-0	Damarious Randall interception (Derek Carr pass)	Touchdown
12/24 vs. SD	1	0-0	Kendall Reyes interception (Derek Carr pass)	Touchdown
1/3/16 at KC	2	14-3, KC	Ron Parker interception (Derek Carr pass)	Interception

Notes: 24 takeaways resulting in 84 points.



TURNOVER BREAKDOWN

RAID	ERS GAM	E-BY-GA/	NE TURNOVE	R BREAK	DOWN
Date/Opp.	<u>Takeaways</u>	Giveaways	Game Differential	Result	Season Differential
9/13 vs. Cin.	0	2	-2	L, 13-33	-2
9/20 vs. Bal.	2	1	+1	W, 37-33	-1
9/27 at Cle.	2	1	+1	W, 27-20	0
10/4 at Chi.	3	2	+1	L, 20-22	+1
10/11 vs. Den.	2	3	-1	L, 10-16	0
10/25 at SD	2	0	+2	W, 37-29	+2
11/1 vs. NYJ	1	0	+1	W, 34-20	+3
11/8 at Pit.	2	4	-2	L, 35-38	+1
11/15 vs. Min.	0	2	-2	L, 14-30	-1
11/22 at Det.	0	0	0	L, 13-18	-1
11/29 at Ten.	2	2	0	W, 24-21	-1
12/6 vs. KC	2	3	-1	L, 20-34	-2
12/13 at Den.	2	0	+2	W, 15-12	0
12/20 vs. GB	2	2	0	L, 20-30	0
12/24 vs. SD	1	1	0	W, 23-20	0
1/3/16 at KC	2	1	+1	L, 17-23	+1
Totals	25	24		7-9	+1





RED ZONE EFFICIENCY

			RAIDER	25		
Date/Opp.	Possessions	Scores	Touchdowns	Field Goals	Touchdown %	Red Zone Points
9/13 vs. Cin.	2	2	2	0	100.0	13
9/20 vs. Bal.	3	3	2	1	66.7	17
9/27 at Cle.	5	5	3	2	60.0	27
10/4 at Chi.	2	2	1	1	50.0	10
10/11 vs. Den.	2	1	1	0	50.0	7
10/25 at SD	4	4	1	3	25.0	16
11/1 vs. NYJ	1	1	1	0	100.0	7
11/8 at Pit.	4	3	3	0	75.0	21
11/15 vs. Min.	3	1	1	0	33.3	7
11/22 at Det.	1	1	1	0	100.0	7
11/29 at Ten.	4	4	3	1	75.0	24
12/6 vs. KC	2	2	2	0	100.0	13
12/13 at Den.	2	2	2	0	100.0	13
12/20 vs. GB	3	3	1	2	33.3	13
12/24 vs. SD	2	2	1	1	50.0	11
1/3/16 at KC	1	1	0	1	0.0	3
Totals	41	37	25	12	61.0	210

			OPPONE	NTS		
Date/Opp.	Possessions	Scores	<u>Touchdowns</u>	Field Goals	Touchdown %	Red Zone Points
9/13 vs. Cin.	6	6	4	2	66.7	33
9/20 vs. Bal.	6	6	2	4	33.3	26
9/27 at Cle.	3	3	1	2	33.3	13
10/4 at Chi.	3	3	2	1	66.7	16
10/11 vs. Den.	3	2	0	2	00.0	6
10/25 at SD	2	2	2	0	100.0	16
11/1 vs. NYJ	2	2	2	0	100.0	14
11/8 at Pit.	6	6	4	2	66.7	35
11/15 vs. Min.	3	3	1	2	33.3	13
11/22 at Det.	4	3	1	2	25.0	15
11/29 at Ten.	3	2	2	0	66.7	15
12/6 vs. KC	4	4	4	0	100.0	34
12/13 at Den.	3	3	0	3	0.0	9
12/20 vs. GB	5	4	1	3	20.0	16
12/24 vs. SD	2	2	2	0	100.0	14
1/3/16 at KC	3	2	2	0	66.7	14
Totals	58	53	30	23	51.7	289



ONSIDE KICKS

			RAIDERS		
Date/Opp.	Quarter	Score	<u>Kicker</u>	Recovered by	Yard line recovered at
9/13 vs. Cin.					
9/20 vs. Bal.					
9/27 at Cle.					
10/4 at Chi.					
10/11 vs. Den.	4	16-10, Den.	Sebastian Janikowski	Demaryius Thomas	Oakland 49
10/25 at SD					
11/1 vs. NYJ					
11/8 at Pit.					
11/15 vs. Min.					
11/22 at Det.					
11/29 at Ten.					
12/6 vs. KC					
12/13 at Den.					
12/20 vs. GB					
12/24 vs. SD					
1/3/16 at KC	4	23-17, KC	Sebastian Janikowski	Tyvon Branch	Oakland 49
				-	

Notes: Raiders are 0-for-2 this season.

Date/Opp.	<u>Quarter</u>	<u>Score</u>	<u>Kicker</u>	Recovered by	Yard line recovered at
9/13 vs. Cin.					
9/20 vs. Bal.					
9/27 at Cle.					
10/4 at Chi.					
10/11 vs. Den.					
10/25 at SD	4	37-13, Oak.	Josh Lambo	Larry Asante	San Diego 47
	4	37-21, Oak.	Josh Lambo	Mychal Rivera	San Diego 48
11/1 vs. NYJ					
11/8 at Pit.					
11/15 vs. Min.					
11/22 at Det.					
11/29 at Ten.					
12/6 vs. KC					
12/13 at Den.					
12/20 vs. GB					
12/24 vs. SD					
1/3/16 at KC					



BLOCKED KICKS

			RAIDERS	5	
Date/Opp.	Quarter	Score	<u>Type</u>	Blocked by	Recovered by
9/13 vs. Cin.	3	30-0, Cin.	PAT	Justin Tuck	
9/20 vs. Bal.					
9/27 at Cle.					
10/4 at Chi.	1	6-0, Chi.	PAT	Denico Autry	
10/11 vs. Den.					
10/25 at SD					
11/1 vs. NYJ					
11/8 at Pit.					
11/15 vs. Min.	4	20-14, Min.	Field Goal	Keith McGill	
11/22 at Det.					
11/29 at Ten.	1	6-0, Ten.	PAT	Denico Autry	Denico Autry
12/6 vs. KC					
12/13 at Den.					
12/20 vs. GB	4	30-20, GB	Field Goal	Denico Autry	Curtis Lofton
12/24 vs. SD					
1/3/16 at KC					

Notes: Raiders have blocked three PATs and two field goals this season.

			OPPONEN	TS	
Date/Opp.	<u>Quarter</u>	Score	<u>Type</u>	Blocked by	Recovered by
9/13 vs. Cin.					
9/20 vs. Bal.					
9/27 at Cle.					
10/4 at Chi.					
10/11 vs. Den.	1	0-0	Field Goal	Sylvester Williams	
10/25 at SD					
11/1 vs. NYJ					
11/8 at Pit.					
11/15 vs. Min.					
11/22 at Det.					
11/29 at Ten.					
12/6 vs. KC					
12/13 at Den.					
12/20 vs. GB					
12/24 vs. SD					
1/3/16 at KC	3	14-10, KC	Punt	D.J. Alexander	
		· ,			

Notes: Opponents have blocked one field goal and one punt this season.



TWO-POINT CONVERSIONS

			RAIDERS	
Date/Opp.	Quarter	Score before try	Result	Play
9/13 vs. Cin.	4	33-13, Cin.	Failed	Matt McGloin pass to Rod Streater incomplete
9/20 vs. Bal.				
9/27 at Cle.				
10/4 at Chi.				
10/11 vs. Den.				
10/25 at SD				
11/1 vs. NYJ				
11/8 at Pit.				
11/15 vs. Min.				
11/22 at Det.				
11/29 at Ten.				
12/6 vs. KC				
12/13 at Den.	4	15-12, Oak.	Failed	Derek Carr pass to Clive Walford incomplete
12/20 vs. GB				
12/24 vs. SD	4	18-17, Oak.	Converted	Derek Carr pass to Seth Roberts
1/3/16 at KC				
Notes: Raiders ar	e 1-for-3 this	s season.		

Date/Opp.	<u>Quarter</u>	Score before try	<u>Result</u>	Play
9/13 vs. Cin.				
9/20 vs. Bal.				
9/27 at Cle.				
10/4 at Chi.				
10/11 vs. Den.				
10/25 at SD	4	37-19, Oak.	Converted	Philip Rivers pass to Ladarius Green
	4	37-27, Oak.	Converted	Philip Rivers pass to Ladarius Green
11/1 vs. NYJ				
11/8 at Pit.	2	9-7, Pit.	Converted	Ben Roethlisberger pass to DeAngelo Williams
11/15 vs. Min.				
11/22 at Det.				
11/29 at Ten.	3	17-12, Oak.	Converted	Marcus Mariota pass to Dorial Green-Beckham
12/6 vs. KC	4	20-20	Failed	Dustin Colquitt pass to Anthony Sherman incomplete
	4	32-20	Converted	Alex Smith pass to Travis Kelce
12/13 at Den.				
12/20 vs. GB				
12/24 vs. SD				
1/3/16 at KC				



POINTS BREAKDOWN

			RAID	ERS			
Date/Opp.	First Quarter	Second Quarter	First Half	Third Quarter	Fourth Quarter/OT	Second Half/OT	Total
9/13 vs. Cin.	0	0	0	0	13	13	13
9/20 vs. Bal.	10	10	20	10	7	17	37
9/27 at Cle.	3	14	17	3	7	10	27
10/4 at Chi.	0	14	14	3	3	6	20
10/11 vs. Den.	. 0	7	7	0	3	3	10
10/25 at SD	10	20	30	7	0	7	37
11/1 vs. NYJ	7	14	21	10	3	13	34
11/8 at Pit.	7	7	14	7	14	21	35
11/15 vs. Min.	0	14	14	0	0	0	14
11/22 at Det.	0	0	0	13	0	13	13
11/29 at Ten.	7	3	10	7	7	14	24
12/6 vs. KC	7	7	14	6	0	6	20
12/13 at Den.	0	0	0	9	6	15	15
12/20 vs. GB	0	13	13	7	0	7	20
12/24 vs. SD	7	3	10	2	11	13	23
1/3/16 at KC	0	10	10	0	7	7	17
Totals	5	136	194	84	78	165	359

			OPPON	IENTS			
Date/Opp.	First Quarter	Second Quarter	First Half	Third Quarter	Fourth Quarter/OT	Second Half/OT	<u>Total</u>
9/13 vs. Cin.	7	17	24	9	0	9	33
9/20 vs. Bal.	10	10	20	0	13	13	33
9/27 at Cle.	0	3	3	7	10	17	20
10/4 at Chi.	6	10	16	0	6	6	22
10/11 vs. Den.	. 0	3	3	6	7	13	16
10/25 at SD	3	3	6	0	23	23	29
11/1 vs. NYJ	3	3	6	7	7	14	20
11/8 at Pit.	3	18	21	0	17	17	38
11/15 vs. Min.	10	10	20	0	10	10	30
11/22 at Det.	6	3	9	0	9	9	18
11/29 at Ten.	6	0	6	8	7	15	21
12/6 vs. KC	7	0	7	7	20	27	34
12/13 at Den.	6	6	12	0	0	0	12
12/20 vs. GB	14	0	14	10	6	16	30
12/24 vs. SD	7	10	17	0	3	3	20
1/3/16 at KC	14	0	14	9	0	9	23
Totals	102	96	198	63	138	201	399



REPLAY CHALLENGES

	RAIDERS							
Date/Opp.	Quarter	Score	Initial Ruling	Final Ruling				
10/4 at Chi.	2	6-0, Chi.	Derek Carr incomplete pass to Amari Cooper	Reversed				
11/1 vs. NYJ	4	34-20, Oak.	Geno Smith pass incomplete to Brandon Marshall (fumble)	Upheld				
12/6 vs. KC	1	0-0	Latavius Murray rush to KC 1 for 1 yard	Reversed				
12/24 vs. SD	3	17-10, SD	John Phillips reception from Philip Rivers	Upheld				
Notes: Raid	ers are 2-	for-4.						

<u>Final Ruling</u> Upheld
Upheld
Upheld
Reversed
Reversed
Upheld

			REPLAY OFFICIAL	
** Last two	minutes d	of the half an	d overtime, scoring plays and turnovers	
Date/Opp.	<u>Quarter</u>	<u>Score</u>	Initial Ruling	<u>Final Ruling</u>
9/20 vs. Bal.	2	20-17, Oak.	Joe Flacco incomplete pass to Steve Smith	Reversed
9/27 at Cle.	2	17-3, Oak.	Taylor Mays forced fumble, recovery by Andre Holmes	Reversed
10/11 vs. Den.	. 4	16-7, Oak.	David Bruton forced fumble and recovery	Reversed
11/8 at Pit.	2	14-11, Oak.	DeAngelo Williams touchdown rush	Upheld
11/8 at Pit.	2	18-14, Pit.	Antonio Brown reception to Oak. 20	Upheld
11/8 at Pit.	3	21-14, Pit.	Mike Mitchell fumble recovery and return for touchdown	Reversed
11/15 vs. Min.	2	20-14, Min.	Stefon Diggs reception to Oak. 43	Upheld
12/6 vs. KC	2	7-7	Malcolm Smith forced fumble, recovery by Charles Woodson	Upheld
12/13 at Den.	3	12-7, Den.	Seth Roberts touchdown reception from Derek Carr	Upheld
12/20 vs. GB	2	14-6, GB	Benson Mayowa forced fumble and recovery	Upheld
12/24 vs. SD	4	17-12, SD	Ladarius Green touchdown reception from Philip Rivers	Reversed
12/24 vs. SD	OT	20-20	Andre Holmes reception from Derek Carr	Upheld
1/3/16 at KC	2	14-10, KC	Michael Crabtree reception from Derek Carr	Reversed
Notes: Repla	ay official	is 6-for-13.		



RUSHING

200 Yards Rushing, Individual

By Raiders Napoleon Kaufman, Oct. 19, 1997, vs. Den. (227 yards)

By Opponent Adrian Peterson, Nov. 15, 2015, vs. Min. (203 yards)

100 Yards Rushing, Individual

By Raiders Latavius Murray, Nov. 1, 2015, vs. NYJ (113 yards) By Opponent Adrian Peterson, Nov. 15, 2015, vs. Min. (203 yards)

100 Yards Rushing, Individual, One half

By Raiders Latavius Murray, Nov. 20, 2014, vs. KC (112 yards, first half)

By Opponent Adrian Peterson, Nov. 15, 2015, vs. Min. (154yards, second half)

100 Yards Rushing and Receiving, Individual

By Raiders
By Opponent
Marcus Allen, Sept. 7, 1986, at Den. (102 yards rushing, 102 receiving)
Priest Holmes, Dec. 9, 2001, vs. KC (168 yards rushing, 109 receiving)

Two 100-yard Rushers

By Raiders Napoleon Kaufman (122 yards) and Tyrone Wheatley (111 yards) Dec. 19, 1999, vs. TB

Bý Opponent Willis McGahee (163 yards) and Tim Tebow (118 yards) Nov. 6, 2011, vs. Den.

Four Touchdowns Rushing, Individual

By Raiders Never

By Opponent Doug Martin, Nov. 4, 2012, vs. TB

Three Touchdowns Rushing, Individual

By Raiders Darren McFadden, Oct. 24, 2010, at Den. By Opponent C.J. Anderson, Dec. 28, 2014, at Den.

Two Touchdowns Rushing, Individual

By Raiders Latavius Murray, Nov. 20, 2014, vs. KC By Opponent DeAngelo Williams, Nov. 8, 2015, at Pit.

300 Rushing Yards, Team

By Raiders Oct. 24, 2010, at Den. (328 yards) Oct. 25, 2009, vs. NYJ (316 yards)

200 Rushing Yards, Team

By Raiders Nov. 3, 2013, vs. Phi. (210 yards) **By Opponent** Nov. 15, 2015, vs. Min. (263 yards)

50 Rushing Attempts, Team

By Raiders Dec. 5, 2010, at SD (52 att.)
By Opponent Oct. 25, 2009, vs. NYJ (54 att.)

40 Rushing Attempts, Team

By Raiders Dec. 16, 2012, vs. KC (45 att.) By Opponent Sept. 14, 2014, vs. Hou. (46 att.)

30 Rushing Attempts, Individual

By Raiders Darren McFadden, Dec. 16, 2012, vs. KC (30 att.)
By Opponent Andre Brown, Nov. 10, 2013, vs. NYG (30 att.)

70-Yard Rush, Individual

By Raiders Latavius Murray, Nov. 20, 2014, vs. KC (90 yards)

By Opponent Adrian Peterson, Nov. 15, 2015, vs. Min. (80 yards)

60-Yard Rush, Individual

By Raiders Marcel Reece, Dec. 8, 2013, at NYJ (63 yards)

By Opponent Adrian Peterson, Nov. 15, 2015, vs. Min. (80 yards)

50-Yard Rush, Individual

By Raiders Latavius Murray, Sept. 27, 2015, at Cle. (54 yards) By Opponent Adrian Peterson, Nov. 15, 2015, vs. Min. (80 yards)



40-Yard Rush, Individual

By Raiders Latavius Murray, Nov. 8, 2015, at Pit. (44 yards)
By Opponent Adrian Peterson, Nov. 15, 2015, vs. Min. (80 yards)

PASSING

500 Yards Passing, Individual

By Raiders Never

Bý Opponent Elvis Grbac, Dec. 5, 2000, vs. KC (504 yards)

400 Yards Passing, Individual

By Raiders
By Opponent
Carson Palmer, Nov. 4, 2012, vs. TB (414 yards)
Nick Foles, Nov. 3, 2013, vs. Phi. (406 yards)

300 Yards Passing, Individual

By Raiders Derek Carr, Nov. 29, 2015, at Ten. (330 yards)
By Opponent Brock Osweiler, Dec. 13, 2015, at Den. (308 yards)

Seven Touchdown Passes, Individual

By Raiders Never

By Opponent Nick Foles, Nov. 3, 2013, vs. Phi.

Six Touchdown Passes, Individual

By Raiders Daryle Lamonica, Dec. 21, 1969, vs. Hou0.

By Opponent Dan Fouts, Nov. 22, 1981, vs. SD

Five Touchdown Passes, Individual

By Raiders Kerry Collins, Dec. 19, 2004, vs. Ten. By Opponent Peyton Manning, Nov. 9, 2014, vs. Den.

Four Touchdown Passes. Individual

By Raiders Derek Carr, Nov. 8, 2015, at Pit.

By Opponent Peyton Manning, Dec. 29, 2013, vs. Den.

Three Touchdown Passes, Individual

By Raiders Derek Carr, Nov. 29, 2015, at Ten.
By Opponent Marcus Mariota, Nov. 29, 2015, at Ten.

Seven Interceptions Thrown, Individual

By Raiders Ken Stabler, Oct. 16, 1977, vs. Den.

By Opponent Never

Six Interceptions Thrown, Individual

By Raiders Donald Hollas, Dec. 6, 1998, vs. Mia.

By Opponent Never

Five Interceptions Thrown, Individual

By Raiders Rich Gannon, Jan. 26, 2003, vs. TB Steve Pelluer, Nov. 9, 1986, at Dal.

Four Interceptions Thrown, Individual

By Raiders Matt McGloin, Dec. 15, 2013, vs. KC By Opponent Jake Delhomme, Nov. 9, 2008, vs. Car.

100 Passer Rating (min. 20 attempts)

50 Passing Attempts, Individual

By Raiders Derek Carr, Dec. 14, 2014, at KC (56 att.)

By Opponent Brock Osweiler, Dec. 13, 2015, at Den. (51 att.)

40 Passing Attempts, Individual

By Raiders Derek Carr, Dec. 20, 2015, vs. GB (47 att.)
By Opponent Philip Rivers, Dec. 24, 2015, vs. SD (49 att.)



30 Pass Completions, Individual

By Raider's Derek Carr, Dec. 6, 2015, vs. KC (31 cmp.)
By Opponent Philip Rivers, Dec. 24, 2015, vs. SD (31 cmp.)

25 Pass Completions, Individual

By Raiders Derek Carr, Nov. 15, 2015, vs. Min. (29 cmp.)
By Opponent Geno Smith, Nov. 1, 2015, vs. NYJ (27 cmp.)

RECEIVING

10-or-more Receptions, Individual

By Raiders Brandon Myers, Dec. 2, 2012, vs. Cle. (14 receptions)

By Opponent Demaryius Thomas, Dec. 13, 2015, at Den. (10 receptions)

200 Yards Receiving, Individual

By Raiders Art Powell, Oct. 8, 1965, at BosP. (206 yards)

By Opponent Antonio Brown, Nov. 8, 2015, at Pit. (284 yards)

100 Yards Receiving, Individual

By Raiders Amari Cooper, Dec. 20, 2015, vs. GB (120 yards) By Opponent Antonio Brown, Nov. 8, 2015, at Pit. (284 yards)

100 Yards Receiving, One Half, Individual

By Raiders Amari Cooper, Oct. 25, 2015, at Cle. (117 yards, first half)
By Opponent Antonio Brown, Nov. 8, 2015, at Pit. (104 yards, second half)

Two 100-yard Receivers

By Raiders
By Opponent

Amari Cooper (115 yards) and Seth Roberts (113 yards), Nov. 29, 2015, at Ten.

Justin Hunter (109 yards) and Kendall Wright (103 yards), Nov. 24, 2013, vs. Ten.

Five Touchdown Receptions, Individual

By Raiders Never

Bý Opponent Kellen Winslow, Nov. 22, 1981, vs. SD

Four Touchdown Receptions, Individual

By Raiders Art Powell, Dec. 22, 1963, vs. Hou0. By Opponent Jamaal Charles, Dec. 15, 2013, vs. KC

Three Touchdown Receptions, Individual

By Raiders
By Opponent

Jerry Porter, Dec. 19, 2004, vs. Ten.
Riley Cooper, Nov. 3, 2013, vs. Phi.

Two Touchdown Receptions, Individual

By Raiders Amari Cooper, Dec. 20, 2015, vs. GB By Opponent Jeremy Maclin, Dec. 6, 2015, vs. KC

Two 100-yard Rushers and Two 100-yard Receivers

By Raiders/Opp. Never

70-Yard Reception, Individual

By Raiders Andre Holmes, Oct. 12, 2014, vs. SD (77 yards) By Opponent Knile Davis, Dec. 14, 2014, at KC (70 yards)

60-Yard Reception, Individual

By Raiders
By Opponent

Amari Cooper, Sept. 20, 2015, vs. Bal. (68 yards)
Demaryius Thomas, Dec. 29, 2013, vs. Den. (63 yards)

50-Yard Reception, Individual

By Raiders Taiwan Jones, Nov. 1, 2015, vs. NYJ (59 yards)
By Opponent Antonio Brown, Nov. 8, 2015, at Pit. (57 yards)

40-Yard Reception, Individual

By Raider's Amari Cooper, Dec. 20, 2015, vs. GB (41 yards) By Opponent Antonio Brown, Nov. 8, 2015, at Pit. (41 yards)



TERCEPTIONS

Four Interceptions, Individual

By Raiders/Opp. Never

Three Interceptions, Individual

Rod Woodson, Sept. 29, 2002, vs. Ten. By Raiders Walt Harris, Oct. 8, 2006, at SF By Opponent

Two Interceptions, Individual

Charles Woodson, Oct. 11, 2015, vs. Den. Terence Newman, Nov. 15, 2015, vs. Min. **Bv Raiders** By Opponent

Interception Returned for Touchdown

By Raiders David Amerson, Jan. 3, 2016, at KC (24 yards) By Opponent Damarious Randall, Dec. 20, 2015, vs. GB (43 yards)

TOUCHDOWNS

Five Touchdowns, Individual

By Raiders Never

By Opponent Jamaal Charles, Dec. 15, 2013, vs. KC (49-, 39-, 16-, 71-yard receptions; 1-yard run)

Four Touchdowns, Individual

By Raiders Darren McFadden, Oct. 24, 2010, at Den. (4-, 4-, 57-yard runs; 19-yard reception)

By Opponent Doug Martin, Nov. 4, 2012, vs. TB (45-, 67-, 70-, 1-yard runs)

Three Touchdowns, Individual

Darren McFadden, Dec. 12, 2010, at Jac. (51-, 36-yard runs; 67-yard reception) C.J. Anderson, Dec. 28, 2014, at Den. (11-, 1-, 25-yard runs) By Raiders

By Opponent

FIELD GOALS/PATs

Six Field Goals Made, Individual

By Raiders Sebastian Janikowski, Nov. 27, 2011, vs. Chi. (40, 47, 42, 19, 37, 44 yards)

Greq Davis, Oct. 5, 1997, vs. SD (30, 22, 38, 43, 33, 33 yards) By Opponent

Five Field Goals Made. Individual

Sebastian Janikowski, Dec. 16, 2012, vs. KC (20, 50, 57, 30, 41 yards) By Raiders

By Opponent Nate Kaeding, Sept. 10, 2012, vs. SD (23, 28, 19, 41, 45 yards)

Four Field Goals Made, Individual

By Raiders Sebastian Janikowski, Nov. 21, 2014, vs. Buf. (45, 36, 38, 49) By Opponent Brandon McManus, Dec. 13, 2015, at Den. (41, 35, 29, 20)

60-yard Field Goal

By Raiders Sebastian Janikowski, Sept. 12, 2011, at Den. (63 yards)

By Opponent Never

Blocked Field-Goal Attempt

Denico Autry, Dec. 20, 2015, vs. GB (49-yard Mason Crosby attempt) By Raiders

Sylvester Williams, Oct. 11, 2015, vs. Den. (38-yard Sebastian Janikowski attempt) By Opponent

Two-Point Conversion

Seth Roberts, Dec. 24, 2015, vs. SD (pass from Derek Carr) **Bv Raiders** By Opponent Travis Kelce, Dec. 6, 2015, vs. KC (pass from Alex Smith)

PAT Missed

Bv Raiders Sebastian Janikowski, Dec. 6, 2015, vs. KC (hit left upright)

By Opponent Cairo Santos, Dec. 6, 2015, vs. KC (wide right)

Blocked PAT

Denico Autry, Nov. 29, 2015, at Ten. (Ryan Succop, first attempt) By Raiders

By Opponent Vince Wilfork, Dec. 14, 2008, vs. NE (Sebastian Janikowski, third attempt)



PUNTING

80-yard Punt

By Raiders Shane Lechler, Nov. 27, 2011, vs. Chi. (80 yards)

By Opponent Never

70-yard Punt

By Raiders Marquette King, Sept. 20, 2015, vs. Bal. (70 yards)

By Opponent Dustin Colquitt, Dec. 16, 2012, vs. KC (71 yards)

60-yard Punt

By Raiders Marquette King, Dec. 24, 2015, vs. SD (65 yards)
By Opponent Brett Kern, Nov. 29, 2015, at Ten. (60 yards)

Blocked Punt

By Raiders
By Opponent
Denico Autry, Nov. 2, 2014, at Sea. (Jon Ryan, punter)
Antonio Allen, Dec. 8, 2013, at NYJ (Marquette King, punter)

10 Punts, Individual

By Raiders
By Opponent

Marquette King, Dec. 13, 2015, at Den. (10 punts, 460 yards)
Darren Bennett, Dec. 28, 2003, at SD (10 punts, 392 yards)

No Punts

By Raiders Dec. 5, 1999 vs. Sea. Sept. 30, 2012, at Den.

OTHER SPECIAL TEAMS

Kickoff Returned for Touchdown

By Raiders Jacoby Ford, Oct. 16, 2011, vs. Cle. (101 yards)

By Opponent Cordarrelle Patterson, Nov. 15, 2015, vs. Min. (93 yards)

Punt Returned for Touchdown

By Raiders Johnnie Lee Higgins, Dec. 21, 2008, vs. Hou. (80 yards) By Opponent De'Anthony Thomas, Dec. 14, 2014, at KC (81 yards)

Blocked Field Goal Returned for Touchdown

By Raiders Never

By Opponent Ray Mickens, Sept. 21, 1997, at NYJ (72 yards; Cole Ford, kicker)

Blocked Punt Returned for Touchdown

By Raiders Brice Butler, Nov. 2, 2014, at Sea. (0 yards; Jon Ryan, punter)
By Opponent Antonio Allen, Dec. 8, 2013, at NYJ (0 yards; Marquette King, punter)

40-Yard Kickoff Return

By Raiders Taiwan Jones, Jan. 3, 2016, at KC (70 yards)
By Opponent Jeff Janis, Dec. 20, 2015, vs. GB (47 yards)

20-Yard Punt Return

By Raiders Jeremy Ross, Dec. 13, 2015, at Den. (22 yards)
By Opponent Frankie Hammond, Dec. 6, 2015, vs. KC (29 yards)

Successful Onside Kick

By Raiders Sebastian Janikowski, Dec. 21, 2008, vs. Hou. (Recovered by Rashad Baker)

By Opponent Josh Scobee, Oct. 21, 2012, vs. Jax. (Recovered by Antwon Blake)

Failed Onside Kick

By Raiders Sebastian Janikowski, Jan. 3, 2016, at KC

By Opponent Josh Lambo, Oct. 25, 2015, at SD



OTHER DEFENSE

Shutout Posted

By Raiders Dec. 16, 2012, vs. KC (15-0) By Opponent Nov. 30, 2014, at StL. (52-0)

Fumble Returned for Touchdown

By Raiders Keith McGill, Dec. 28, 2014, at Den. (18 yards)

By Opponent Cortland Finnegan, Sept. 28, 2014, vs. Mia. (50 yards)

Safety Scored

By Raiders Denico Autry sack, Dec. 24, 2015, vs. SD (Philip Rivers sacked)

By Opponent D.J. Alexander blocked punt, Jan. 3, 2016, at KC (Marquette King punt)

Six Sacks, Individual

By Raiders Never

By Opponent Derrick Thomas, Sept. 6, 1998, at KC

Five Sacks, Individual

By Raiders
By Opponent
Gary Jeter, Sept. 18, 1988, vs. LARm.

Four Sacks, Individual

By RaidersBy Opponent

Khalil Mack, Dec. 13, 2015, at Den.
Brian Orakpo, Dec. 13, 2009, vs. Was.

Three Sacks, Individual

By Raiders
By Opponent
Robert Quinn, Nov. 30, 2014, at StL.

Under 200 Total Yards Allowed

By Raiders Dec. 16, 2012, vs. KC (119 yards)

By Opponent Dec. 13, 2015, at Den. (126 yards)

Under 50 Rushing Yards Allowed

By Raiders Dec. 13, 2015, at Den. (27 yards) By Opponent Jan. 3, 2016, at KC (48 yards)

Passer Rating Under 50 (min. 20 att.)

By Raiders Matt Cassel, Oct. 23, 2011, vs. KC (38.3) By Opponent Terrelle Pryor, Nov. 10, 2013, at NYG (40.9)

Completion Percentage Under 50% (min. 20 att.)

By Raiders Russell Wilson, Nov. 2, 2014, at Sea. (35-17-0) *By Opponent Derek Carr, Dec. 20, 2015, vs. GB (47-23-2)*

MISCELLANEOUS

No Penalties

By Raiders Dec. 4, 2005, at SD Dec. 8, 1974, at KC

No Turnovers

By Raiders Nov. 22, 2015, at Det. By Opponent Nov. 22, 2015, at Det.

No Sacks Allowed

By Raiders Nov. 8, 2015, at Pit. By Opponent Sept. 20, 2015, vs. Bal.

Game without Touchdown

By Raiders Nov. 16, 2014, at SD **By Opponent Dec. 13, 2015, at Den.**



50 Points, Game

By Raiders Oct. 24, 2010, at Den. (59) By Opponent Nov. 30, 2014, at St.L (52)

40 Points, Game

By Raiders Dec. 19, 2004, vs. Ten. (40) By Opponent Dec. 28, 2014, at Den. (47

500 Yards Total Offense

By Raiders Nov. 3, 2013, vs. Phi. (560) **By Opponent** Nov. 8, 2015, at Pit. (597)

Tie Game

By Raiders Oakland 23, at Denver 23, Oct. 22, 1973



SUPPLEMENTAL BIOS



SUPPLEMENTAL BIOS



DERRIGK LOTT

DEFENSIVE TACKLE | TENNESSEE-CHATTANOOGA | 6-4 | 315 ACQUIRED: FA-'16 | NFL EXP.: 1 | RAIDERS EXP.: 1 HOMETOWN: KENNESAW, GA. | BORN: 06/18/90



TRANSACTIONS: Signed by Tennessee Titans as an undrafted free agent, May 11, 2015...Waived by Titans, Aug. 30, 2015...Signed by Tampa Bay Buccaneers to practice squad, Sept. 16, 2015...Practice squad contract terminated by Buccaneers, Sept. 22, 2015...Re-signed by Buccaneers to practice squad, Sept. 29, 2015...Practice squad contract terminated by Buccaneers, Oct. 20, 2015...Re-signed by Buccaneers to practice squad, Oct. 28, 2015...Signed by Buccaneers as a reserve/future free agent, Jan. 5, 2016...Waived by Buccaneers, April 29, 2016...Signed by Philadelphia Eagles as a free agent, May 23, 2016...Waived by Eagles, July 14, 2016...Signed by Oakland Raiders as a free agent, July 29, 2016.

CAREER: Originally signed by the Tennessee Titans as an undrafted free agent in May 2015 and spent the majority of the season on and off of the Tampa Bay Buccaneers' practice squad...Waived by the Buccaneers and briefly joined the Philadelphia Eagles, where he spent part of the offseason program...Joined the Raiders in July 2016 for the start of training camp.

COLLEGE: Played three seasons at the University of Tennessee at Chattanooga following his transfer from Georgia, where he appeared in five total games...With UTC, played in 29 games, totaled 14 starts and 114 tackles, eight sacks, 20 tackles for loss, one forced fumble, two fumble recoveries and 15 quarterback hurries...Played in the East-West Shrine Game...As a sixth-year senior (2014), named first-team All-Southern Conference after finishing fourth in the conference with six sacks...Ranked third in the Southern Conference with 13.5 tackles for loss...As a senior (2013), recorded 17 tackles, 2.5 tackles for loss and three quarterback hurries before being sidelined by an injury at Georgia Southern...Subsequently granted a sixth year of eligibility by the NCAA...During his junior season (2012), named second-team All-Southern Conference by the league's media and coaches...Ranked fourth on the team with 57 tackles and recorded two sacks...Tied for the team lead with six quarterback hurries...In his sophomore outing (2011), played two games at Georgia...As a redshirt freshman (2010), played in three games at Georgia and redshirted in 2009...Majored in integrated studies.

PERSONAL: Attended North Cobb (Kennesaw, Ga.) High School...Named to the 2008 SuperPrep All-Dixie Team, PrepStar All-Southeast Region Team, Atlanta Journal-Constitution Georgia 150, Class AAAAA All-State first team, Georgia Sports Writers Association Class AAAAA All-State team...Ranked as ESPNU's #42 defensive tackle...Selected to the 2008 Georgia Athletic Coaches Association North-South All-Star Football Classic...Recorded 111 tackles, including 19 tackles for loss and 15 sacks as a senior...Tallied 63 tackles, including 10 sacks, helping North Cobb to an undefeated regular season during his junior year.



SUPPLEMENTAL BIOS



JAKE MGGEE

TIGHT END | FLORIDA | 6-6 | 250 ACQUIRED: FA-'16 | NFL EXP.: R | RAIDERS EXP.: R HOMETOWN: RICHMOND, VA. | BORN: 09/19/91

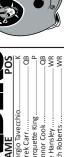


Signed by Carolina Panthers as an undrafted free agent, May 13, 2016... Waived by Panthers, May 24, 2016... Signed by Oakland Raiders, August 16, 2016...Over five seasons at Virginia and Florida, appeared in 50 games and totaled 112 receptions for 1.150 yards and 11 TDs... Spent three seasons at Virginia before transferring to Florida for the 2014 season...Totaled 381 receiving yards on 41 catches with four TDs in 14 games at Florida...Started the first 13 games at tight end in 2015 and tied for the team lead with four receiving TDs...Was an Elite 90 recipient, an NCAA award given to the student-athlete with the highest cumulative GPA at each bowl game...Named one of eight John Mackey Award semifinalists and earned a spot on the Associated Press All-SEC Second Team...Transferred to Florida in the summer of 2014 after graduating from Virginia...Received a medical waiver and redshirted in 2014 after sustaining a season-ending injury in the first half of the season opener...Played for three seasons at Virginia, appearing in 36 games and totaling 769 yards on 71 catches (10.8 avg.) with seven TDs...Appeared in 11 of 12 games with three starts in 2013...Led the Cavaliers with 43 receptions and 395 receiving yards...Caught at least one pass in all 11 games in which he appeared...Appeared in all 12 games with three starts in 2012...Had five TD receptions, which tied for No. 5 all-time at UVA by a tight end...Appeared in all 13 of Virginia's games as a redshirt freshman...Had eight tackles on special teams... Redshirted as a true freshman in 2010, moving from quarterback to tight end during preseason camp...Attended Collegiate School in Richmond, Va. ...Named VIS first-team All-State quarterback/defensive back, Richmond Times-Dispatch first-team All-Metro quarterback and first-team All-Prep League...Led Collegiate to back-to-back VIS Division I state titles (2008 & 2009)...Also played safety...Threw for 3,007 yards and 34 TDs on 212-of-348 passing as a senior...Rushed for 576 yards and 11 scores as a senior...Made 60 solo tackles at free safety in 2009...Also played basketball at Collegiate.



LAST WEEK'S GAME





Marquette King.. don Mickens indre Holmes.



OAKLAND RAIDERS (1-1) TENNESSEE TITANS (1-1)



Saturday, Aug. 27, 2016 - 5:00 p.m. - Oakland Alameda Coliseum

ISE		93 Leon Orr	69 Drew Iddings	75 Darius Latham	60 Derrick Lott	63 Branden Jackson	98 Lenny Jones	54 Korey Toomer	55 John Lotulelei	44 Kyrie Wilson	56 Daren Bates	31 Neiko Thorpe	32 Antonio Hamilton	23 Dexter McDonald	26 Tramain Jacobs	41 Brynden Trawick	36 Chris Hackett	39 Keith McGill	37 Chris Edwards
RAIDERS DEFENSE	96 Denico Autry	92 Stacy McGee		90 Dan Williams		47 James Cowser	94 Greg Townsend Jr.	91 Shiligue Calhoun	57 Cory James		58 Neiron Ball	25 DJ Hayden		38 TJ Carrie	40 Kenneth Durden	20 Nate Allen		35 Dewey McDonald	43 Jimmy Hall
RAIDE	97 Mario Edwards Jr.	95 Jihad Ward		78 Justin Ellis		52 Khalil Mack		51 Bruce Irvin	50 Ben Heeney		53 Malcolm Smith	29 David Amerson		21 Sean Smith		27 Reggie Nelson		42 Karl Joseph	

SLB

and ra

Ę E WLB LCB

RCB

S

SB RB

enneth Durden brynden Trawick

keith McGill ...

DeAndré Washington.

ewey McDonald

nris Hackett.... nris Edwards ..

			•	Salondal, Acc. 21, 2010		
		RAIDE	2	RAIDERS OFFENSE	Ŋ	ш
~	15	15 Michael Crabtree	10	10 Seth Roberts	8	80 K.J. Brent
			6	9 Joe Hansley	13	13 Nathan Palm
					83	83 Max McCaffr
	72	Donald Penn	73	73 Matt McCants		
	70	Kelechi Osemele	9/	76 Jon Feliciano	89	68 Terran Vaugh
	61	Rodney Hudson	62	Ross Burbank	29	67 Oni Omoile
	99	Gabe Jackson	74	74 Vadal Alexander	65	65 Mitch Bell
	71	71 Menelik Watson	77	77 Austin Howard	79	79 Denver Kirkla
	98	Lee Smith	88	88 Clive Walford	81	81 Mychal River
			82	Gabe Holmes	85	85 Ryan O'Malle
			87	Colton Underwood	84	84 Jake McGee
~	89	89 Amari Cooper	18	Andre Holmes	16	16 Johnny Holtc
			19	19 Jaydon Mickens	17	17 Marvin Hall
	4	4 Derek Carr	14	14 Matt McGloin	∞	8 Connor Cook
	28	Latavius Murray	22	22 Taiwan Jones	33	DeAndré Was
			46	46 Jalen Richard	34	34 George Atkin
	49	49 Jamize Olawale	45	45 Marcel Reece		

aiwan Jones......

2,00	42 Karl Jo			18 Rishard	
)	SS			WR	
33 DeAndré Washington	34 George Atkinson III		NSE	n 92 Ropati Pitoitua	68 Mehdi Abdesmad
22 Taiwan Jones	46 Jalen Richard	45 Marcel Reece	IS DEFENSE	95 Angelo Blackson	
22	46	45	Ų.	95	

Deiontrez Mount

53

Kevin Dodd

Derrick Morgan

Jurrell Casey

Al Woods

96 66 91 29

DaQuan Jones

.LB/DELS .FB/RB

ize Olawale

Aaron Wallace

94 Austin Johnson

75 Mike Smith

71 Antwaun Woods 97 Karl Klug

56 Amarlo Herrera

58 Curtis Grant

Nate Palmer

20

David Bass

Brian Orakpo

98

24

1.B 0.B

Perrish Cox

den Jackson

be Jackson ...

38 B.W. Webb 32 Kalan Reed

41 J.R. Tavai

57 Justin Staples

Sean Spence

55

Wesley Woodyard Avery Williamson

S OFFER	. Andre Johnson
<u> </u>	81
TITAN	18 Rishard Matthews

			10	10 Tre McBride	1	12 Ren Roherts
			P	ווכ ואוכחוומכ	77	חבוו ויסטבו נז
					82	85 Donte Foster
핃	82	82 Delanie Walker	80	80 Anthony Fasano	89	89 Phillip Supernaw
			84	Jerome Cunningham 49 Alex Ellis	49	Alex Ellis
5	77	77 Taylor Lewan	71	Dennis Kelly	89	68 Tyler Marz
9	29	Quinton Spain	79	79 Sebastian Tretola	69	69 Andy Gallik
U	9	Ben Jones	62	62 Brian Schwenke	72	72 Ronald Patrick
RG	20	Chance Warmack	73	73 Jeremiah Poutasi	61	61 Nick Ritcher
R	78	78 Jack Conklin	75	75 Will Poehls	64	64 William Campbell
쁘	88	88 Craig Stevens	45	45 Jalston Fowler (FB)	40	40 Sam Bergen (FB)
ΝR	19	19 Tajae Sharpe	13	13 Kendall Wright	15	15 Justin Hunter
			98	86 Andrew Turzilli	87	87 Reece Horn
					14	14 Jarrod West
QB	∞	8 Marcus Mariota	16	16 Matt Cassel	11	11 Alex Tanney
RB	59	DeMarco Murray	7	2 Derrick Henry	22	22 Dexter McCluster
			23	23 David Cobb	56	26 Antonio Andrews
			32	32 David Fluellen	20	20 Bishop Sankey

83 Harry Douglas S)

FITANS SPECIALISTS

Blidi Wreh-Wilson

Tyler Patmon

RAIDERS SPECIALISTS

3 Giorgio Tavecchio

Sebastian Janikowski

Marquette King Marquette King

... Howard ...

ver Kirkland

Aychal Rivera

42 Lamarcus Brutus

20 Kevin Byard

Marqueston Huff

Daimion Stafford

39

Da'Norris Searcy

Rashad Johnson

21 49

SS

LeShaun Sims

36 51 33

Brice McCain

Curtis Riley

35

47 Antwon Blake

Jason McCourty

30

CB

elechi Osemele lenelik Watson

37 Cody Riggs

×	4	4 Ryan Succop	m	3 Aldrick Rosas	9	6 Brett Kerr
조	0 4	Ryan Succop	m	3 Aldrick Rosas	9	6 Brett Kerr
Δ.	9	Brett Kern	4	4 Ryan Succop		
Ι	9	6 Brett Kern	16	16 Matt Cassel		
PR		22 Dexter McCluster	83	83 Harry Douglas	19	19 Tajae Sha
<u>×</u>	KOR 10	10 Tre McBride	22	22 Dexter McCluster	19	19 Tajae Sha
27	48	48 Beau Brinkley	89	89 Phillip Supernaw	09	60 Ben Jones

34 George Atkinson III

46 Jalen Richard

33 DeAndré Washington 33 DeAndré Washington

Taiwan Jones

TJ Carrie

38

Colton Underwood.

wan O'Malley.

Dan Williams...... Shilique Calhoun.

Stacy McGee.

Amari Cooper.

Jon Condo

48 Andrew East

19 Jaydon Mickens

[Brackets]: Injured

9 Joe Hansley

<u>rrpe</u>

[Brackets]: Injured Underline: Rookie

TIVES	5.	•
INAC		

3reg Townsend Jr.

REFEREE - Ron Torbert (62)	HEAD LINESMAN - Jim Howey (37)	FIELD JUDGE - Aaron Santi (50)	BACK JUDGE - Greg Yette (38)
Æ	罡	표	BA

OFFICIALS

LINE JUDGE - Mike Spanier (90) SIDE JUDGE - Greg Gautreaux (80) REPLAY OFFICIAL - Bill Spyksma **UMPIRE** - Paul King (121)

	VAIME POS	Idrick Rosas	rett KernP	Aarcus MariotaQE	vlex TanneyQE	endall Wright	arrod westwr ustin Hunter	// natt Cassel Lishard Matthews	ajae Sharpe	ishop SankeyRE	Ja'Norris Searcy	avid CobbRE	'errish CoxCE Iidi Wreh-Wilson	intonio AndrewsRE	narqueston hun	ason McCourtyCB	alan ReedCE	rice McCainCB	eShaun SimsCE	ody Riggs	Daimion Stafford	.R. Tavai	amarcus BrutusS	alston FowlerFB	intwon BlakeCB leau BrinkleyLS	vlex Ellistle tashad JohnsonS	Jate PalmerLB	varon WallaceOLE	oeiontrez Mount OLE	ean SpenceLB	ustin StaplesLB	.urtis Grant	ien Jones	rian Schwenke	Villiam CampbellG/l Quinton SpainG	/Jehdi AbdesmadDE Vler Marz	kndy GallikC/G	Jennis KellyG/T	tonald PatrickG/C	eremian Poutasi	/like Smith	ack Conklin	unthony FasanoTE	ondre Johnson	tarry DouglasWF erome CunninghamTE	Sonte Foster	teece Horn	hillip SupernawTE	Derrick MorganOLE	evin Dodd OLE	kustin JohnsonDl kngelo Blackson DE	arl KlugDI	urrell Casey DI	
2	NO NAN	3 Aldric	6 Brett	20 Marcu	11 AlexT	13 Kenda	14 Jarroo 15 Justin	16 Matt (18 Rishar	19 Tajae	200 Bishop	21 Da'No	23 David	24 Perris	26 Anton	29 DeMa	30 Jason	320 David 32d Kalan	33 Brice	36 LeSha	37 Cody 38 B.W. V	39 Daimi	40 Same 41 J.R. Ta	42 Lamar 44 Tyler i	45 Jalsto	47 Antwo	490 Alex E 49d Rasha	50 Nate I	52 Aaron	53 Deion 54 Avery	55 Sean S	57 Justin	58 Curtis 59 Wesle	60 Ben Jo 61 Nick B	62 Brian	64 Willia 67 Quint	68d Mehd 68o Tyler I	69 Andy	710 Denni	72 Ronal	/3 Jerem 750 Will P	75d Mike:	78 Jack C	80 Antho	81 Andre 82 Delan	83 Harry 84 Jerom	85 Donte 86 Andre	87 Reece	89 Phillip	91 Derric	93 Kevin	95 Angel	95 Al Wo	98 Brian 99 Jurrell	



|--|

П
4
4
4

			1 2			7	
9	NAME	POS	노	¥	AGE	EXP	COLLEGE
e 4	Giorgio Tavecchio	× 5	5-10	180	26	₩.	California
- 4	Marquette King	g a	0-9	195	27	n Lo	Fort Valley State
∞ σ	Connor Cook Joe Hansley	QB WR	6-4	217	23	ac ac	Michigan State Colorado State
10	Seth Roberts	WR	6-2	195	725	. 7	West Alabama
13	Sebastian Janikowski Nathan Palmer	× W	5-1	200	38	2	Northern Illinois
14	Matt McGloin	QB	6-1	210	26	4 0	Penn State
16	Johnny Holton	W.	6-1	188	25	o ec	Cincinnati
17	Marvin Hall Andre Holmes	W W W	5-10 6-4	190 210	23	∝ ഹ	Washington
19	Jaydon Mickens	WR	5-10	174	22	<u>د</u> ا	Washington
20	Nate Allen Sean Smith	s S	0-9	210	28	⊳ ∞	South Florida Utah
22	Taiwan Jones	RB	0-9	195	28	9	Eastern Washington
23	Dexter McDonald DI Havden	8 8	6-1 5-11	200	24	2 4	Kansas
26	Tramain Jacobs	90 80	5-11	190	24	· 60	Texas A&M
27	Reggie Nelson	s a	5-11	210	32	10	Florida
29	David Amerson	CB 29	6-1	205	24	4 4	North Carolina State
31	Neiko Thorpe	CB	6-1	200	56	4	Auburn
33	Antonio Hamilton De André Washington	S S	0 %	188	23	ac aa	South Carolina State Texas Tech
34	George Atkinson III	R B	6-1	220	23		Notre Dame
32	Dewey McDonald	s o	0-9	220	26	2	California (Pa.)
37	Chris Edwards	n un	6-1	218	23	- ac	Idaho
38	TJ Carrie	CB	0-9	205	56	· m	Ohio
39	Keith McGill Kenneth Durden	8 8	6-3	210	27	m œ	Utah Youngstown State
41	Brynden Trawick	S	6-2	225	26	4	Troy
42	Karl Joseph	s o	5-10	207	22	<u>د</u> د	West Virginia
t 4 4	Kyrie Wilson	r B	6-2	228	23	۷ ۷	
45	Marcel Reece	æ	6-1	250	31	7	Washington
46	Jalen Richard James Cowser	RB LB/DE	0 0- 0-3	207	22	× ×	Southern Mississippi Southern Utah
48	Andrew East	S	6-2	220	24		Vanderbilt
49	Jamize Olawale	FB/RB	6-1	240	27	4 c	North Texas
51	Bruce Irvin	9 9	6-3	250	28	7 12	West Virginia
25	Khalil Mack	DE	6-3	250	25	en u	Buffalo
54	Korev Toomer	9 9	0-0	235	27	o m	Idaho
22	John Lotulelei	1 9	5-11	235	24	4	UNEV
22	Daren Bates Cory James	9 9	5-11	225	25	4 ¤	Auburn Colorado State
28	Neiron Ball	9	6-3	235	24	2	Florida
29	Jon Condo	S F	6-3	240	35	10	Maryland Tennessee-Chattanooga
61	Rodney Hudson	5 U	6-2	300	27	9	Florida State
63	Ross Burbank Branden Jackson	υ <u>-</u>	6-4	294	23	ec e	Virginia Texas Tech
65	Mitch Bell	g 0	6-3	345	23	. 4	Louisiana Tech
99	Gabe Jackson Oni Omoile	o c	6-3	335	25	m ¤	Mississippi State
68	Terran Vaughn	9/0	6-3	306	22	: œ	Stephen F. Austin
69	Drew Iddings	김	6-5	290	23	oc u	South Dakota
7.7	Menelik Watson	- ⊢	6-5	315	27	0.4	Florida State
72	Donald Penn	⊢ ⊦	6-4	315	33	11	Utah State
74	Vadal Alexander	- ₍	6-5	326	22	· «	nsn rsn
75	Darius Latham Jon Feliciano	D7 0/C	6-4	306	21	w ~	Indiana Miami (Fla.)
7.	Austin Howard	- H	2-9	330	53		Northern lowa
8 6	Justin Ellis Denver Kirkland	TO 5	6-4	335	25	m ee	Louisiana Tech Arkansas
80	K.J. Brent	WR	6-3	202	23	~ •	Wake Forest
82	Mychal Rivera Gabe Holmes	<u> </u>	6-5	245 255	25	4 2	lennessee Purdue
83	Max McCaffrey	W.F	6-2	196	22	<u>د</u> د	Duke
82	Ryan O'Malley	2 22	9-9	258	23	ح مد	Pennsylvania
86	Lee Smith	<u> </u>	9-9	265	28	9 +	Marshall Illinois State
8	Clive Walford	<u>"</u> "	6-4	250	24	2	Miami (Fla.)
68	Amari Cooper Dan Williams	W _R	6-1	330	22	7 2	Alabama
91	Shilique Calhoun	: B :	6-4	251	24	· æ •	Michigan State
92	Stacy McGee Leon Orr	DT DT	6-3	310 320	26 24	7 4	Oklahoma Florida
94	Greg Townsend Jr.	ے ا	6-2	258	23	ec ee	USC
96	Denico Autry	占	6-5	270	56	: m	Mississippi State
76 86	Mario Edwards Jr. Lenny Jones	DE LB	6-3	280 270	22 25	N 2	Florida State Nevada

OAKLAND RAIDERS COACHING STAFF

Jack Del Rio (Head Coach)

coordinator), Ken Norton, Jr. (defensive coordinator), Brad Seely (special teams coordinator), Sam Anno (defensive assistant), Todd Downing (assistant strength and conditioning), Jethro Franklin (defensive line), Joe Gomes (head strength and conditioning), Tim Holt (assistant offensive rol - offense), Bobby Johnson (tight ends), Kevin Kijowski (strength and conditioning assistant), Wes Miller (strength and conditioning assistant), Bernie Parmaker (turning backs), Lewe Petez (assistant quarterbacks), Marcus Roberson (defense backs), Tanky Systems special teams), defensel, Sal Sunser (linebackers), Mike Tiec (offenselveline), Berni Veselmeyer (assistant inebackers), Rod Woodson (assistant defenselve backs). Nick Holz

VZ KEL

	*) NAME	- []	<		Blackson, Angelo		Brinkley, Beau			Casey, Jurrell						Douglas, Harry		_					Herrera, Amarlo				Johnson, Austin		Jones, Ben		_						McCluster Dexter			Mount, Deiontrez			Patmon, Tyler			Poutasi, Jeremiah		Rilgs, Cody	_	Roberts, Ben	Sankev. Bishop			Sims, LeShaun		Spence. Sean		S	Succon Ryan	0,	Tanney, Alex	Tretola		Walker, Delanie	Warmac	Webb, B.W.	Williamson, Avery	Woods, Al	Woods, Antwaun	Wreh-Wilson, Blidi	Wright, Kendall		_
		2	2 89	26	51	95	47	48	20d	64	66	16	78	24	84	6 6	490	8	320	82	45	0 10	2	26	87	15	81	94	49d	3 8	710	9	97	` ~	689	18	10	22	30	91	23	98	20.	44	92	750	73	32d	35.	61	12	200	62	21	36	75d	25 0	39	57	8 4	89	11	79	98	52	200	38	24 5	96	710	25	13		
	COLLEGE	Alabama	Southern Oregon	Toledo	Oregon	William & Mary	Montana	Baylor	Syracuse	Iennessee Southern California	Nevada	Massachusetts	Middle Tennessee State	Washington North Carolina	Mississippi	Minnesota	Oklahoma State	Connecticut	Western Kentucky	Wyoming	Oklanoma	Toledo	Southern Mississippi	Utah	Fresno State	Notre Dame	William & Mary	Nebraska	Rutgers	Southern California	Oklahoma State	Alabama	Texas El-Paso	Missouri	Alabama	Illinois State	Missouri Western State	UCLA	Kentucky	Miami (Fla.)	Georgia	Illinois	Ohio State	Georgia	Richmond	California	Michigan	west virginia Boston College	Wisconsin	Boston College	Alabama	Southern California	South Carolina	Montana	Southern Mississippi	Michigan	Arkansas	Notre Dame	Miami (Fla.)	Central Missouri	Southern Connecticut State	Ohio	Indianapolis	California	Ouachita Baptist	Georgia Tech	Washington State	Clemson	Aubum	Louisiana State	lowa	Southern California	COACHING STAFE	てこり クミニヒノゼ
1	EXP	<u>د</u> ا	o≤ o:	0 6	2	7 7	4 02	: 10		4 6	2 2	œ	œ (ന്	۸ ۵	. 7	9	4	m	mı	۰ «	ı L I	æ	00 f	7 0	2	4	4	∝ .	П	m	2	2	ın a	r oo	0 4	4	<u>د</u> ر	7 6	υ	1	m +	п о	n LO	~	4	7 5	7 8	· œ	2	4 r.	o ec		7 [· œ	m a	< 0<	11	14	Ισ	2	₩.	v 02	6	m n) /	7	<u>د</u> ه	7 2	7	.o oc	9 9		
	AGE	22	21	30	22	23	23	26	24	37	26	21	23	23	78	23	53	26	24	24	87	24	22	29	24	24	56	25	24	77	25	26	56	26	30	56	25	23	24	55	24	26	30	27	23	25	25	25 24	23	24	24	23	24	24	23	25	24	32	35	37	25	25	23	31	26	27	31	24	23	29	30	26	TITABIC	
	M	247	195	214	222	210	215	191	203	203	217	194	212	209	170	229	190	198	225	196	193	224	192	190	190	187	190	218	250	249	188	254	198	260	203	248	256	242	249	231	249	245	240	308	300	318	311	284	316	306	323	318	310	334	285	309	314	255	229	183	250	199	215	263	248	322 261	298	277	318	307	278	305	TEMMECCEE	
7	노	6-3	6-2	6-2	6-4	9 9	6 4	5-10	6-2	4 4	0-9	6-2	5-11	5-10	2-8	5-11	0-9	6-1	5-10	5-11	I-9	5-11	5-11	6-5	9 9	9 6	5-11	6-1	9 6	7-9	5-10	5-11	5-9	9 9	4 1	6-2	6-4	6-2	0-1-9	5-11	6-1	6-4	7-9 9-7	9-9	9-2	6-3	6-4	9-9	6-7	6-2	7-9	6-1	6-1	0 0	6-4	6-7	6-4	6-4	6-3	7-9	6-3	6-1	6-9	6-3	5-5	6 4	8-9	6-5	6-4	6-4	6-4 E-4	6-1		
ii Z	POS	RB :	~ ~	۵.	QB	W. W.	X X	WR	WR	W C	W.S.	WR	S	RB o	RB 3	RB RB	CB	CB	RB 1	DB	X C	RB	CB	8 8	8 0	8 8	CB	S	æ 5	OLB	CB C	8	CB	2 1	<u>"</u>	r B	OLB	OLB	B B	9 9	LB	9 9	8 8) U	-	ر ا	L/9	5 H	¦ ⊢	٥/٥	ځ و	N (9/C	5 ⊢	DE	⊢ ⊦	- თ	, <u>H</u>	WR	W.B	2	WR	× ×	TE	ᆮ	S E	DE	OIB	2 2	占	占 B	3 5		
	NAME	Derrick Henry	Aldrick Rosas Ryan Succon	Brett Kern	Marcus Mariota	Tre McBride	Ben Roberts	Kendall Wright	Jarrod West	Justin Hunter Matt Cassol	Rishard Matthews	Tajae Sharpe	Kevin Byard	Bishop Sankey	Dexter McCluster	David Cobb	Perrish Cox	Blidi Wreh-Wilson	Antonio Andrews	Marqueston Huff	Jason McCourty	David Fluellen	Kalan Reed	Brice McCain	Curtis Riley	Cody Riggs	B.W. Webb	Daimion Stafford	Sam Bergen	J.K. Tavai	Tyler Patmon	Jaiston Fowler	Antwon Blake	Beau Brinkley	Rashad Johnson	Nate Palmer	David Bass	Aaron Wallace	Avery Williamson	Sean Spence	Amarlo Herrera	Justin Staples	Curtis Grant	Ben Jones	Nick Ritcher	Brian Schwenke	William Campbell	Quinton spain Mehdi Abdesmad	Tyler Marz	Andy Gallik	Chance Warmack Dennis Kelly	Antwaun Woods	Ronald Patrick	Will Poehls	Mike Smith	Taylor Lewan	Sebastian Tretola	Anthony Fasano	Andre Johnson	Delanie Walker Harry Douglas	Jerome Cunningham	Donte Foster	Reece Horn	Craig Stevens	Phillip Supernaw	Derrick Morgan	Ropati Pitoitua	Kevin Dodd	Angelo Blackson	Al Woods	Karl Klug Brian Orakno	Jurrell Casey		
	9	2	m v	9	∞ ;	10	12	13	14	15	18	19	20d	200	22	23	24	25	26	28	30	320	32d	33	32	37	38	39	40	41	4	45	47	48	490	20	51	25	54	22	26	57	85 G	6 9	61	62	64	/9 9	680	69	710	71d	72	750	75d	77	79	80	81	83	84	82	87	88	68	91	92	93	92	96	97	3 66	L	_

..... 10... 10...

IENNESSEE HIANS COACHING STAFF

...TE ...GBGB ...GB ...GB ...GB ...GB ...GB ...GB ...GBGB ...GB ...G

Mike Mularkey (Head Coach)
Dick Lebeal Jessistrant head coach/defensive coordinator), Terry Robiskie (offensive coordinator), Bobby April (special teams coordinator), Brandon Blaney (defensive mesebael Jessistrant head coach/defensive coordinator), Brandon Blaney (defensive mesistrant), Bob Bratkowski (wide receivers), Sylvester Croom (running backs), Nick Eason (defensive line), Russ Grimm (offensive line), Steve Hoffman (special teams assistrant), Steve Jessistrant secondary), Jason Michael (quarterbacks), Arthur Smith (fight ends), Lou Spanos (linebackers), Liue Steckel (offensive assistant), Mike Sustiant offensive line).
Sullivan (assistant offensive line).

PRE-SEASON WEEK 4, GAME 3

National Football League Game Summary

NFL Copyright © 2016 by The National Football League. All rights reserved. This summary and play-by-play is for the express purpose of assisting media in their coverage of the game; any other use of this material is prohibited without the written permission of the National Football League. Updated: 8/28/2016

Date: Saturday, 8/27/2016 **Tennessee Titans at Oakland Raiders**

at Oakland Alameda County Coliseum, Oakland, CA

Game Day Weather –

Game Weather: Sunny Temp: 69° F (20.6° C) Humidity: 62%, Wind: WSW 16 mph Played Outdoor on Turf: Grass

Outdoor Weather: Sunny Skies,

Start Time: 5:06 PM PDT

Officials

Referee: Torbert, Ronald (62) Umpire: King, Paul (121) Head Linesman: Howey, Jim (37) Side Judge: Gautreaux, Greg (80) Field Judge: Santi, Aaron (50) Line Judge: Spanier, Mike (90)

Back Judge: Yette, Greg (38) Replay Official: Spyksma, Bill ()

Lineups

		Tennessee Titans			Oakland Raiders							
	Offense			Defense			Offense			Defense		
WR	80 A.Fasano	DE	38	B.Webb	WR	15	M.Crabtree	DE	95	J.Ward		
TE	82 D.Walker	NT	96	A.Woods	LT	72	D.Penn	DT	90	D.Williams		
LT	77 T.Lewan	DT	99	J.Casey	LG	70	K.Osemele	NT	78	J.Ellis		
LG	67 Q.Spain	OLB	91	D.Morgan	С	61	R.Hudson	DE	52	K.Mack		
С	60 B.Jones	ILB	59	W.Woodyard	RG	66	G.Jackson	SLB	51	B. Irvin		
RG	70 C.Warmack	ILB	54	A.Williamson	RT	71	M.Watson	MLB	50	B.Heeney		
RT	78 J.Conklin	OLB	98	B.Orakpo	TE	86	L.Smith	WLB	53	M.Smith		
TE	89 P.Supernaw	СВ	33	B.McCain	WR	89	A.Cooper	LCB	29	D.Amerson		
WR	19 T.Sharpe	SS	21	D.Searcy	QB	4	D.Carr	RCB	21	S.Smith		
QB	8 M.Mariota	FS	49	R.Johnson	RB	28	L.Murray	FS	20	N.Allen		
RB	29 D.Murray	СВ	30	J.McCourty	FB	49	J.Olawale	SS	42	K.Joseph		

Substitutions Substitutions

RB 2 D.Henry, K 3 A.Rosas, K 4 R.Succop, P 6 B.Kern, WR 10 T.McBride, QB 11 A.Tanney, WR 12 B.Roberts, WR 14 J.West, WR 15 J.Hunter, QB 16 M.Cassel, WR 18 R.Matthews, S 20 K.Byard, RB 20 B.Sankey, RB 22 D.McCluster, RB 23 D.Cobb, CB 25 B.Wreh-Wilson, RB 26 A.Andrews, DB 28 M.Huff, CB 32 K.Reed, RB 32 D.Fluellen, DB 35 C.Riley, CB 36 L.Sims, CB 37 C.Riggs, S 39 D.Stafford, FB 40 S.Bergen, LB 41 J.Tavai, DB 44 T.Patmon, FB 45 J.Fowler, CB 47 A.Blake, LS 48 B.Brinkley, TE 49 A.Ellis, LB 50 N.Palmer, OLB 51 D.Bass, OLB 52 A.Wallace, OLB 53 D.Mount, LB 55 S.Spence, LB 56 A.Herrera, LB 57 J.Staples, LB 58 C.Grant, C 62 B.Schwenke, G/T 64 W.Campbell, DE 68 M.Abdesmad, T 68 T.Marz, NT 71 An.Woods, G/T 71 D.Kelly, G/C 72 R.Patrick, G/T 73 J.Poutasi, DE 75 M.Smith, T 75 W.Poehls, G 79 S.Tretola, WR 81 A.Johnson, WR 83 H.Douglas, TE 84 J.Cunningham, WR 86 A.Turzilli, WR 87 R.Horn, DL 90 D.Jones, OLB 93 K.Dodd, DL 94 Au. Johnson, DE 95 A. Blackson, DL 97 K. Klug

P 7 M.King, QB 8 C.Cook, WR 10 S.Roberts, K 11 S.Janikowski, QB 14 M.McGloin, WR 16 J.Holton, WR 17 M.Hall, WR 18 A.Holmes, WR 19 J.Mickens, RB 22 T.Jones, CB 23 D.McDonald, CB 25 D.Hayden, DB 26 T.Jacobs, CB 30 S.Edwards, CB 31 N.Thorpe, CB 32 A.Hamilton, RB 33 D.Washington, RB 34 G.Atkinson, S 35 De.McDonald, CB 38 T.Carrie, DB 39 K.McGill, S 41 B.Trawick, S 43 J.Hall, LB 44 K.Wilson, RB 46 J.Richard, LB/DE 47 J.Cowser, LB 54 K.Toomer, LB 55 J.Lotulelei, LB 56 D.Bates, LB 57 C.James, LS 59 J.Condo, DL 63 B.Jackson, T 73 M.McCants, G 74 V.Alexander, DT 75 D.Latham, G/C 76 J.Feliciano, T 77 A.Howard, G 79 D.Kirkland, WR 80 K.Brent, TE 81 M.Rivera, TE 84 J.McGee, TE 85 R.O'Malley, TE 88 C.Walford, LB 91 S.Calhoun, DT 92 S.McGee, DE 94 G.Townsend, DL 96 D.Autry

Did Not Play -

WR 13 K.Wright, CB 24 P.Cox, S 42 L.Brutus, T 61 N.Ritcher, C/G 69 A.Gallik, WR 85 D.Foster, DE 92 R.Pitoitua

Did Not Play

K 3 G.Tavecchio, WR 9 J.Hansley, WR 13 N.Palmer, S 27 R.Nelson, S 36 C.Hackett, S 37 C.Edwards, CB 40 K.Durden, FB 45 M.Reece, LS 48 A.East, LB 58 N.Ball, DT 60 D.Lott, C 62 R.Burbank, G 65 M.Bell, G 67 O.Omoile, G/C 68 T.Vaughn, DL 69 D.Iddings, TE 82 G.Holmes, WR 83 M.McCaffrey, TE 87 C.Underwood, DT 93 L.Orr, DE 97 M.Edwards, LB 98 L.Jones

Not Active Not Active -

Field Goals	(made ()	& missed)
-------------	-----------	-----------

R.Succop	(34) (30)						
		1	2	3	4	ОТ	Total
VISITOR:	Tennessee Titans	10	10	7	0	0	27
HOME:	Oakland Raiders	7	7	0	0	0	14

Scoring Plays

Otr

PRE-SEASON WEEK 4, GAME 3

National Football League Game Summary

NFL Copyright © 2016 by The National Football League. All rights reserved. This summary and play-by-play is for the express purpose of assisting media in their coverage of the game; any other use of this material is prohibited without the written permission of the National Football League.

Updated: 8/28/2016

Titans	1	12:45	D.Murray 1 yd. run (R.Succop kick) (6-81, 2:15)	7	0
Raiders	1	8:32	D.Washington 6 yd. pass from D.Carr (S.Janikowski kick) (7-58, 4:13)	7	7
Titans	1	3:35	R.Succop 34 yd. Field Goal (9-70, 4:57)	10	7
Titans	2	13:40	R.Succop 30 yd. Field Goal (9-59, 3:11)	13	7
Raiders	2	10:13	A.Cooper 29 yd. pass from D.Carr (S.Janikowski kick) (6-75, 3:27)	13	14
Titans	2	1:52	D.Henry 3 yd. run (R.Succop kick) (14-85, 8:21)	20	14
Titans	3	8:45	D.Bass 47 yd. fumble return (A.Rosas kick)	27	14
Paid Attenda	nce: 53.30	00		Tim	e: 2:53

Final Individual Statistics

No. Pattern Pattern	Tennessee Titans Oakland Raiders																	
Marieta	RUSHING					AV	3	LG	TD	RUSHING					AVG	ì	LG	TD
Maintening	D.Henry			12	49	4.	1	12	1	D.Washington			8	55	6.9)	31	0
Mathematic	D.Murray			8	40	5.	0	17	1	J.Richard			7	35	5.0)	13	0
Mathematic	M.Mariota			3	20	6.	7	13	0	G.Atkinson			4	35	8.8	3	23	0
Marche	A.Andrews			4	9	2.	3	8	0	D.Carr			2	18	9.0)	17	0
Production	H.Douglas			0	8	2.	3	8	0	J.Holton			1	14	14.0)	14	0
Passing Pas	D.McCluster			2	3	1.	5	4	0	L.Murray			2	0	0.0)	0	0
Total AT CMP CMP SEA SEA Tot 10	J.Fowler			1	2	2.	0	2	0	J.Olawale			2	0	0.0)	2	0
Mariota	D.Cobb			2	1	0.	5	2	0									
Mideriola 16	Total			32	132	4.	1	17	2	Total			26	157	6.0)	31	0
Martian	PASSING	ATT	СМР	YDS	SK/YD	TD	LG	IN	RT	PASSING	ATT	СМР	YDS	SK/YD	TD	LG	IN	RT
A Tanney 2 2 19 11 0 12 0 16-22 Clook 6 3 51 00 0 2 10 89-26 10 10-20 10-20 21 10 20-20 20-20 10-20 20-20 10-20 10-20 20-20 10-20 10-20 All more part part part part part part part part	M.Mariota	16	9	170	0/0	0	60	0	93.2	D.Carr	18	12	169	1/8	2	41	0	133.8
RASS RECEIVING TAR REC YSS AVG LUG TAS AVG LUG TAS AVG LUG TAS AVG LUG AVG AVG LUG AVG	M.Cassel	3	2	16	0/0	0	10	0	79.9	M.McGloin	13	8	71	0/0	0	22	1	44.1
Pass received Table Tabl	A.Tanney	2	2	19	1/1	0	12	0	106.2	C.Cook	6	3	51	0/0	0	23	1	39.6
A_Dinnson	Total	21	13	205	1/1	0	60	0	94.3	Total	37	23	291	1/8	2	41	2	82.2
AEIIIS 2 2 22 11.0 12.2 0.0 1.0 1.0 1.0 1.0 1.0 2.0 3 3 5 1.7 2.9 1 T.Sharpe 4 1 0 60 60 60 3 3 3 40 13 22 1 <td>PASS RECEIVING</td> <td></td> <td>TAR</td> <td>REC</td> <td>YDS</td> <td>AV</td> <td>3</td> <td>LG</td> <td>TD</td> <td>PASS RECEIVING</td> <td></td> <td>TAR</td> <td>REC</td> <td>YDS</td> <td>AVG</td> <td>ì</td> <td>LG</td> <td>TD</td>	PASS RECEIVING		TAR	REC	YDS	AV	3	LG	TD	PASS RECEIVING		TAR	REC	YDS	AVG	ì	LG	TD
DMCCluster	A.Johnson		4	3	65	21.	7	38	0	K.Brent		6	3	54	18.0)	23	0
T.Sharpe	A.Ellis		2	2	22	11.	0	12	0	J.Holton		5	3	54	18.0)	22	0
R-Matthews 2	D.McCluster		2	2	5	2.	5	7	0	A.Cooper		3	3	52	17.3	3	29	1
R-Matthews 2	T.Sharpe		4	1	60			60	0	G.Atkinson		3	3	40	13.3	3		0
A-Fasano	R.Matthews		2	1	19	19.	0	19	0	D.Washington		3			-0.7	,	6	1
Differing 1	A.Fasano			1	13			13	0	J		3			9.5		12	
P.Supernaw			1	1						=								
National Parison	3																	
	•											-						
ROMAILEY												1						
Calcinomia												1						
C.Smith 1 0 0 0 0 0 0 0 0 0										•								
Alloimes 1 0 0 0 0 0 0 0 0 0												1						
Main												-						
Michael Mich												-						
Total 21 13 205 15.8 60 0 Total 37 23 291 12.7 41 2 2 2 3 4 5 5 5 5 5 5 5 5 5																		
C.Riggs	Total		21	13	205	15.	8	60	0									
No No No No No No No No	INTERCEPTIONS			NO	YDS	AV	3	LG	TD	INTERCEPTIONS			NO	YDS	AVG	ì	LG	TD
PUNTING NO YDS AVG NET TB IN20 LG PUNTING NO YDS AVG NET TB IN20 LG PUNTING NO YDS AVG NET TB IN20 LG B.Kern 4 158 39.5 37.3 0 1 50 M.King 2 135 67.5 51.0 1 0 69 Total 4 158 39.5 37.3 0 1 50 Total 2 135 67.5 51.0 1 0 69 PUNT RETURNS NO YDS AVG FC LG TD PUNT RETURNS NO YDS AVG FC LG TD J.Mickens 1 9 9.0 0 9 0 0 A.Hamilton 1 9 9.0 0 0 0 0 0 0 0 0 0 0 0 0 0	C.Riggs			1	12	12.	0	12	0									
PUNTING NO YDS AVG NET TB IN20 LG PUNTING NO YDS AVG NET TB IN20 LG	K.Reed			1	0	0.	0	0	0									
B.Kern	Total			2	12	6.	0	12	0	Total			0	0	C)	0	0
Total 4 158 39.5 37.3 0 1 50 Total 2 135 67.5 51.0 1 0 69	PUNTING	NO	YDS	AVG	NET	TI	в І	N20	LG	PUNTING	NO	YDS	AVG	NET	TB	I I	120	LG
PUNT RETURNS NO YDS AVG FC LG TD PUNT RETURNS NO YDS AVG FC LG TD D.McCluster 1 1 13 13.0 0 13 0 J.Mickens 1 9 9.0 0 9 0 [TOUCHBACK] 1 0 0.0 0	B.Kern	4	158	39.5	37.3		0	1	50	M.King	2	135	67.5	51.0	1		0	69
D.McCluster	Total	4	158	39.5	37.3		0	1	50	Total	2	135	67.5	51.0	1		0	69
TOUCHBACK 1 0 0.0 0 0 0 0 0 0 0 0 0 0 0 0 0 0 0 0	PUNT RETURNS		NO	YDS	AVG	F	С	LG	TD	PUNT RETURNS		NO	YDS	AVG	FC	:	LG	TD
D.Washington D.Wa	D.McCluster		1	13	13.0		0	13	0	J.Mickens		1	9	9.0	C)	9	0
Total 1 13 13.0 0 13 0 Total 1 0 0.0 0 0 0 0	[TOUCHBACK]		1	0	0.0		0	0	0	A.Hamilton		1	0	0.0	C)	0	0
Total 1 13 13.0 0 13 0 Total 2 9 4.5 1 9 0 KICKOFF RETURNS NO YDS AVG FC LG TD KICKOFF RETURNS NO YDS AVG FC LG TD										D.Washington		0	0	0.0	1		0	0
KICKOFF RETURNS NO YDS AVG FC LG TD KICKOFF RETURNS NO YDS AVG FC LG TD										[DOWNED]		1	0	0.0	C)	0	0
	Total		1	13	13.0		0	13	0	Total		2	9	4.5	1		9	0
	KICKOFF RETURNS		NO	YDS	AVG	F	0	LG	TD	KICKOFF RETURNS		NO	YDS	AVG	FC	:	LG	TD
A.Andrews 3 33 11.0 0 17 0 J.Richard 2 57 28.5 0 38 0	A.Andrews	_	3	33	11.0		0	17	0	J.Richard	_	2	57	28.5	C)	38	0
J.Holton 1 23 23.0 0 23 0										J.Holton		1	23	23.0	C)	23	0
D.Washington 1 21 21.0 0 21 0										D.Washington		1	21	21.0	C)	21	0
[TOUCHBACK] 2 0 0.0 0 0										[TOUCHBACK]		2	0	0.0	C)	0	0
Total 3 33 11.0 0 17 0 Total 4 101 25.3 0 38 0	Total		3	33	11.0		0	17	0	Total		4	101	25.3	C)	38	0

Final Individual Statistics

Tennessee	Titans
-----------	--------

FUMBLES	FUM	LOST	OWN-REC	YDS	TD	FORCED	OPP-REC	YDS	TD	OUT-BDS
A.Andrews	1	0	1	0	0	0	0	0	0	0
S.Spence	0	0	0	0	0	1	0	0	0	0
D.Bass	0	0	0	0	0	0	1	47	1	0
Total Oakland Raiders	1	0	1	0	0	1	1	47	1	0
FUMBLES	FUM	LOST	OWN-REC	YDS	TD	FORCED	OPP-REC	YDS	TD	OUT-BDS
D.Washington	1	1	0	0	0	0	0	0	0	0
T.Jones	0	0	0	0	0	1	0	0	0	0
Total	1	1	0	0	0	1	0	0	0	0

Final Team Statistics

	Visitor Titans	Home Raiders
TOTAL FIRST DOWNS	19	22
By Rushing	11	8
By Passing	7	13
By Penalty	1	1
THIRD DOWN EFFICIENCY	2-9-22%	7-12-58%
FOURTH DOWN EFFICIENCY	1-1-100%	0-2-0%
TOTAL NET YARDS	336	440
Total Offensive Plays (inc. times thrown passing)	54	64
Average gain per offensive play	6.2	6.9
NET YARDS RUSHING	132	157
Total Rushing Plays	32	26
Average gain per rushing play	4.1	6.0
Tackles for a loss-number and yards	5-8	2-5
NET YARDS PASSING	204	283
Times thrown - yards lost attempting to pass	1-1	1-8
Gross yards passing	205	291
PASS ATTEMPTS-COMPLETIONS-HAD INTERCEPTED	21-13-0	37-23-2
Avg gain per pass play (inc.# thrown passing)	9.3	7.4
KICKOFFS Number-In End Zone-Touchbacks	6-4-2	3-0-0
PUNTS Number and Average	4-39.5	2-67.5
Had Blocked	0	0
FGs - PATs Had Blocked	0-0	0-0
Net Punting Average	37.3	51.0
TOTAL RETURN YARDAGE (Not Including Kickoffs)	25	9
No. and Yards Punt Returns	1-13	2-9
No. and Yards Kickoff Returns	3-33	4-101
No. and Yards Interception Returns	2-12	0-0
PENALTIES Number and Yards	4-19	11-88
FUMBLES Number and Lost	1-0	1-1
TOUCHDOWNS	3	2
Rushing	2	0
Passing	0	2
Fumbles	1	0
EXTRA POINTS Made-Attempts	3-3	2-2
Kicking Made-Attempts	3-3	2-2
FIELD GOALS Made-Attempts	2-2	0-0
RED ZONE EFFICIENCY	2-4-50%	1-2-50%
GOAL TO GO EFFICIENCY	2-2-100%	1-1-100%
SAFETIES	0	0
FINAL SCORE	27	14
TIME OF POSSESSION	31:01	28:59

Ball Possession And Drive Chart

	es			

#	Time Recd	Time Lost		How Ball Obtained	Drive Began	# Play	Yds Gain	Yds Pen	Net Yds	1st Down	Last Scrm	How Given Up
1	15:00	12:45	2:15	Kickoff	TEN 19	6	81	0	81	3	* OAK 1	Touchdown
2	8:32	3:35		Kickoff	TEN 14	9	70	0	70	3	* OAK 16	Field Goal
3	1:51	13:40	3:11		TEN 29	9	59	0	59	3	* OAK 12	Field Goal
4	10:13	1:52	8:21	Kickoff	TEN 15	14	67	18	85	7	* OAK 3	Touchdown
5	0:06	0:00	0:06	Downs	TEN 8	1	-1	0	-1	0	TEN 8	End of Half
6	7:06	3:06	4:00		TEN 20	6	29	5	34	2	OAK 46	Punt
7	12:43	10:32		Interception	TEN 19	3	6	-5	1	0	TEN 20	Punt
8	8:23	4:29	3:54	Downs	TEN 40	5	25	-10	15	1	OAK 45	Punt
9	3:09	1:03	2:06	Interception	TEN 29	3	0	0	0	0	TEN 29	Punt

(193) Average TEN 21

Oakland Raiders

#	Time Recd	Time Lost		How Ball Obtained	Drive Began	# Play	Yds Gain	Yds Pen	Net Yds	1st Down	Last Scrm	How Given Up
1	12:45	8:32	4:13	Kickoff	OAK 42	7	59	-1	58	3	* TEN 6	Touchdown
2	3:35	1:51	1:44	Kickoff	OAK 21	3	-6	0	-6	0	OAK 15	Punt
3	13:40	10:13	3:27	Kickoff	OAK 25	6	75	0	75	3	TEN 29	Touchdown
4	1:52	0:06	1:46	Kickoff	OAK 25	11	67	0	67	4	* TEN 8	Downs
5	15:00	8:45	6:15	Kickoff	OAK 18	10	39	-10	29	3	TEN 40	Fumble
6	8:45	7:06	1:39	Kickoff	OAK 27	3	7	0	7	0	OAK 34	Punt
7	3:06	12:43	5:23	Punt	OAK 12	10	76	-30	46	4	TEN 42	Interception
8	10:32	8:23	2:09	Punt	OAK 31	5	34	-5	29	1	TEN 43	Downs
9	4:29	3:09	1:20	Punt	OAK 10	7	63	-5	58	3	TEN 32	Interception
10	1:03	0:00	1:03	Punt	OAK 30	2	26	0	26	1	TEN 47	End of Game

(241) Average OAK 24

^{*} inside opponent's 20

Time of	Possession by Quarter	1st	2nd	3rd	4th	ОТ	Total
Visitor	Tennessee Titans	9:03	9:47	4:00	8:11		31:01
Home	Oakland Raiders	5:57	5:13	11:00	6:49		28:59

Titans: 3 - TEN 16

Raiders: 6 - OAK 26

Kickoff Drive No.-Start Average

Final Defensive Statistics

Tennessee Titans			R	egular	Defens	ive Pl	ays					S	pecial 1	Геаm	S			Misc		
	TKL	AST	СОМВ	SK	/ YDS	TFL	Q	IN	PD	FF	FR	TKL	AST	FF	FR	BL	TKL	AST	FF	FR
C.Grant	3	1	4	0	0	1	0	0	0	0	0	0	0	0	0	0	0	0	0	0
N.Palmer	2	2	4	0	0	0	1	0	1	0	0	0	0	0	0	0	0	0	0	0
J.Staples	2	2	4	0	0	0	0	0	1	0	0	0	0	0	0	0	0	0	0	0
S.Spence	2	2	4	0	0	0	0	0	0	1	0	0	0	0	0	0	0	0	0	0
J.Casey	3	0	3	1	8	1	1	0	0	0	0	0	0	0	0	0	0	0	0	0
C.Riggs	3	0	3	0	0	0	0	1	1	0	0	0	0	0	0	0	0	0	0	0
J.McCourty	3	0	3	0	0	0	0	0	0	0	0	0	0	0	0	0	0	0	0	0
Au.Johnson	2	1	3	0	0	0	0	0	0	0	0	0	0	0	0	0	0	0	0	0
A.Blake	2	0	2	0	0	0	0	0	0	0	0	0	0	0	0	0	0	0	0	0
W.Woodyard	2	0	2	0	0	1	0	0	0	0	0	0	0	0	0	0	0	0	0	0
D.Morgan	2	0	2	0	0	0	0	0	0	0	0	0	0	0	0	0	0	0	0	0
A.Williamson	1	1	2	0	0	0	0	0	0	0	0	0	0	0	0	0	0	0	0	0
D.Jones	1	1	2	0	0	0	0	0	0	0	0	0	0	0	0	0	0	0	0	0
R.Johnson	1	1	2	0	0	0	0	0	0	0	0	0	0	0	0	0	0	0	0	0
K.Klug	1	1	2	0	0	0	0	0	0	0	0	0	0	0	0	0	0	0	0	0
M.Abdesmad	1	1	2	0	0	0	0	0	0	0	0	0	0	0	0	0	0	0	0	0
C.Riley	0	2	2	0	0	0	0	0	0	0	0	1	0	0	0	0	0	0	0	0
J.Tavai	1	0	1	0	0	0	1	0	0	0	0	0	0	0	0	0	0	0	0	0
K.Reed	1	0	1	0	0	0	0	1	2	0	0	0	0	0	0	0	0	0	0	0
L.Sims	1	0	1	0	0	0	0	0	1	0	0	0	0	0	0	0	0	0	0	0
M.Huff	1	0	1	0	0	0	0	0	0	0	0	1	0	0	0	0	0	0	0	0
B.Orakpo	1	0	1	0	0	0	0	0	0	0	0	0	0	0	0	0	0	0	0	0
K.Dodd	1	0	1	0	0	0	0	0	0	0	0	0	0	0	0	0	0	0	0	0
B.McCain	1	0	1	0	0	0	0	0	0	0	0	0	0	0	0	0	0	0	0	0
An.Woods	1	0	1	0	0	0	0	0	0	0	0	0	0	0	0	0	0	0	0	0
K.Byard	1	0	1	0	0	0	0	0	0	0	0	0	0	0	0	0	0	0	0	0
B.Wreh-Wilson	1	0	1	0	0	0	0	0	0	0	0	0	0	0	0	0	0	0	0	0
D.Mount	1	0	1	0	0	0	0	0	0	0	0	0	0	0	0	0	0	0	0	0
D.Bass	0	1	1	0	0	0	1	0	0	0	1	0	0	0	0	0	0	0	0	0
A.Wallace	0	0	0	0	0	0	1	0	0	0	0	0	0	0	0	0	0	0	0	0
D.Fluellen	0	0	0	0	0	0	0	0	0	0	0	1	1	0	0	0	0	0	0	0
R.Succop	0	0	0	0	0	0	0	0	0	0	0	1	0	0	0	0	0	0	0	0
D.Cobb	0	0	0	0	0	0	0	0	0	0	0	1	0	0	0	0	0	0	0	0
A.Herrera	0	0	0	0	0	0	0	0	0	0	0	0	1	0	0	0	0	0	0	0
A.Andrews	0	0	0	0	0	0	0	0	0	0	0	0	0	0	1	0	0	0	0	0
Total	42	16	58	1	8	3	5	2	6	1	1	5	2	0	1	0	0	0	0	0

TKL = Tackle AST = Assist COMB = Combined QH=QB Hit IN = Interception PD = Pass Defense FF = Forced Fumble FR = Fumble Recovery

Final Defensive Statistics

Oakland Raiders			R	egular	Defens	ive Pla	ays					9	Special '	Team	ıs			Misc		
	TKL	AST	СОМВ	SK	/ YDS	TFL	QН	IN	PD	FF	FR	TKL	AST	FF	FR	BL	TKL	AST	FF	FR
M.Smith	4	3	7	0	0	0	0	0	0	0	0	0	0	0	0	0	0	0	0	0
D.Amerson	4	2	6	0	0	1	0	0	1	0	0	0	0	0	0	0	0	0	0	0
N.Allen	3	2	5	0	0	0	0	0	0	0	0	1	0	0	0	0	0	0	0	0
S.McGee	3	1	4	0	0	1	0	0	0	0	0	0	0	0	0	0	0	0	0	0
B.Jackson	3	0	3	1	1	1	1	0	0	0	0	0	0	0	0	0	0	0	0	0
D.Hayden	3	0	3	0	0	0	0	0	0	0	0	0	0	0	0	0	0	0	0	0
S.Smith	3	0	3	0	0	1	0	0	0	0	0	0	0	0	0	0	0	0	0	0
B.Irvin	2	1	3	0	0	1	1	0	0	0	0	0	0	0	0	0	0	0	0	0
B.Heeney	0	3	3	0	0	0	1	0	0	0	0	0	0	0	0	0	0	0	0	0
C.James	0	3	3	0	0	0	0	0	0	0	0	0	1	0	0	0	0	0	0	0
K.McGill	2	0	2	0	0	0	0	0	0	0	0	1	0	0	0	0	0	0	0	0
D.Autry	2	0	2	0	0	1	0	0	0	0	0	0	0	0	0	0	0	0	0	0
De.McDonald	2	0	2	0	0	0	0	0	0	0	0	0	0	0	0	0	0	0	0	0
D.Williams	1	1	2	0	0	0	0	0	0	0	0	0	0	0	0	0	0	0	0	0
J.Ward	0	2	2	0	0	0	0	0	0	0	0	0	0	0	0	0	0	0	0	0
J.Ellis	0	2	2	0	0	0	0	0	0	0	0	0	0	0	0	0	0	0	0	0
K.Mack	1	0	1	0	0	0	1	0	0	0	0	0	0	0	0	0	0	0	0	0
K.Joseph	1	0	1	0	0	0	0	0	0	0	0	0	0	0	0	0	0	0	0	0
T.Carrie	1	0	1	0	0	0	0	0	0	0	0	0	0	0	0	0	0	0	0	0
J.Lotulelei	1	0	1	0	0	1	0	0	0	0	0	0	0	0	0	0	0	0	0	0
D.Latham	0	1	1	0	0	0	0	0	0	0	0	0	0	0	0	0	0	0	0	0
A.Hamilton	0	1	1	0	0	0	0	0	0	0	0	0	0	0	0	0	0	0	0	0
B.Trawick	0	0	0	0	0	0	0	0	0	0	0	1	1	0	0	0	0	0	0	0
T.Jones	0	0	0	0	0	0	0	0	0	0	0	1	0	1	0	0	0	0	0	0
K.Brent	0	0	0	0	0	0	0	0	0	0	0	0	0	0	0	0	1	0	0	0
G.Atkinson	0	0	0	0	0	0	0	0	0	0	0	0	0	0	0	0	1	0	0	0
Total	36	22	58	1	1	7	4	0	1	0	0	4	2	1	0	0	2	0	0	0

First Half Summary

 PERIOD SCORES
 TIME OF POSSESSION

 10 10 = 20
 Titans
 18:50

 Titans
 10 10 = 20
 Titans
 18:50

 Raiders
 7 7 = 14
 Raiders
 11:10

 Scoring Plays

Team	Qtr	Time	Play Description (Extra Point) (Drive Info)	Visitor	Home
Titans	1	12:45	D.Murray 1 yd. run (R.Succop kick) (6-81, 2:15)	7	0
Raiders	1	8:32	D.Washington 6 yd. pass from D.Carr (S.Janikowski kick) (7-58, 4:13)	7	7
Titans	1	3:35	R.Succop 34 yd. Field Goal (9-70, 4:57)	10	7
Titans	2	13:40	R.Succop 30 yd. Field Goal (9-59, 3:11)	13	7
Raiders	2	10:13	A.Cooper 29 yd. pass from D.Carr (S.Janikowski kick) (6-75, 3:27)	13	14
Titans	2	1:52	D.Henry 3 yd. run (R.Succop kick) (14-85, 8:21)	20	14

	Tennessee Titans	Oakland Raiders
TOTAL FIRST DOWNS	16	10
First Downs Rushing-Passing-by Penalty	9 - 6 - 1	3 - 6 - 1
THIRD DOWN EFFICIENCY	2-5-40%	3-5-60%
TOTAL NET YARDS	276	195
Total Offensive Plays	37	27
NET YARDS RUSHING	106	57
NET YARDS PASSING	170	138
Gross Yards Passing	170	146
Times thrown-yards lost attempting to pass	0-0	1-8
Pass Attempts-Completions-Had Intercepted	16 - 9 - 0	15 - 10 - 0
Punts-Number and Average	0 - 0	1 - 69
Penalties-Number and Yards	1 - 4	3 - 23
Fumbles-Number and Lost	1 - 0	0 - 0
Red Zone Efficiency	2-4-50%	1-2-50%
Average Drive Start	TEN 17	OAK 28

	Te	ennesse	ee Tita	ns						Oa	kland	Raider	s				
RUSHING			ATT	YDS	AV	G	LG	TD	RUSHING			ATT	YDS	AVG	3	LG	TD
D.Murray			8	40	5.	0	17	1	D.Washington			3	35	11.3	7	31	0
D.Henry			9	36	4.	0	10	1	D.Carr			2	18	9.0	0	17	0
M.Mariota			3	20	6.	7	13	0	J.Richard			2	4	2.0	0	2	0
H.Douglas			0	8	6.	7	8	0	L.Murray			2	0	0.0	0	0	0
J.Fowler			1	2	2.	0	2	0	J.Olawale			2	0	0.0	0	2	0
Total			21	106	5.	0	17	2	Total			11	57	5.2	2	31	0
PASSING	ATT	СМР	YDS	SK/YD	TD	LG	IN	RT	PASSING	ATT	СМР	YDS	SK/YD	TD	LG	IN	RT
M.Mariota	16	9	170	0/0	0	60	0	93.2	D.Carr	15	10	146	1/8	2	41	0	137.8
Total	16	9	170	0/0	0	60	0	93.2	Total	15	10	146	1/8	2	41	0	137.8
PASS RECEIVING		TAR	REC	YDS	AV	G	LG	TD	PASS RECEIVING		TAR	REC	YDS	AVG	3	LG	TD
A.Johnson		4	3	65	21.	7	38	0	A.Cooper		3	3	52	17.3	3	29	1
D.McCluster		2	2	5	2.	5	7	0	L.Murray		3	2	19	9.5	5	12	0
T.Sharpe		4	1	60	60.	0	60	0	D.Washington		2	2	11	5.5	5	6	1
R.Matthews		2	1	19	19.	0	19	0	M.Crabtree		4	1	41	41.0)	41	0
A.Fasano		1	1	13	13.	0	13	0	S.Roberts		1	1	15	15.0)	15	0
D.Henry		1	1	8	8.	0	8	0	J.Olawale		1	1	8	8.0)	8	0
P.Supernaw		2	0	0	0.	0	0	0	C.Walford		1	0	0	0.0)	0	0
Total		16	9	170	18.	9	60	0	Total		15	10	146	14.6	6	41	2

Tennessee Titans Regular Defensive Plays Special Teams Misc

First Half Summary

	TKL	AST	COMB	SK	/ YDS	TFL	Q	IN	PD	FF	FR	TKL	AST	FF	FR	BL	TKL	AST	FF	FR
J.Casey	3	0	3	1	8	1	1	0	0	0	0	0	0	0	0	0	0	0	0	0
J.McCourty	3	0	3	0	0	0	0	0	0	0	0	0	0	0	0	0	0	0	0	0
A.Blake	2	0	2	0	0	0	0	0	0	0	0	0	0	0	0	0	0	0	0	0
D.Morgan	2	0	2	0	0	0	0	0	0	0	0	0	0	0	0	0	0	0	0	0
Total	10	0	10	1	8	1	1	0	0	0	0	0	0	0	0	0	0	0	0	0

Oakland Raiders			R	egular	Defens	ive Pl	ays					S	pecial '	Team	ıs			Misc		
	TKL	AST	СОМВ	SK	/ YDS	TFL	QH	IN	PD	FF	FR	TKL	AST	FF	FR	BL	TKL	AST	FF	FR
D.Amerson	4	2	6	0	0	1	0	0	1	0	0	0	0	0	0	0	0	0	0	0
M.Smith	4	1	5	0	0	0	0	0	0	0	0	0	0	0	0	0	0	0	0	0
N.Allen	2	2	4	0	0	0	0	0	0	0	0	1	0	0	0	0	0	0	0	0
S.Smith	3	0	3	0	0	1	0	0	0	0	0	0	0	0	0	0	0	0	0	0
Total	13	5	18	0	0	2	0	0	1	0	0	1	0	0	0	0	0	0	0	0

First Quarter Play By Play 8/27/2016

TEN wins toss, elects to Receive, and OAK elects to defend the South goal.

Raiders Captains: #11 S.Janikowski, #86 L.Smith, #90 D.Williams

Titans Captains: #6 B.Kern, #30 J.McCourty, #60 B.Jones S.Janikowski kicks 63 yards from OAK 35 to TEN 2. A.Andrews to TEN 19 for 17 yards (B.Trawick).

Tennessee Titans at 15:00, (1st play from scrimmage 14:56	Tennessee	Titans at	15:00,	(1st play	y from	scrimmage	14:56
---	-----------	-----------	--------	-----------	--------	-----------	-------

1-10-TEN 19	(14:56) M.Mariota pass incomplete short right to P.Supernaw.	
2-10-TEN 19	(14:51) D.Murray up the middle to TEN 36 for 17 yards (M.Smith).	R1
1-10-TEN 36	(14:15) (No Huddle, Shotgun) M.Mariota pass incomplete short middle to T.Sharpe [K.Mack].	
2-10-TEN 36	(14:10) (No Huddle, Shotgun) M.Mariota pass short middle to T.Sharpe to OAK 4 for 60 yards (D.Hayden, D.Amerson).	P2
<u>1-4-OAK 4</u>	(13:29) (No Huddle, Shotgun) D.Murray up the middle to OAK 1 for 3 yards (M.Smith).	
2-1-OAK 1	(12:49) D.Murray up the middle for 1 yard, TOUCHDOWN.	R3
	R.Succop extra point is GOOD, Center-B.Brinkley, Holder-B.Kern.	

TEN 7 OAK 0, 6 plays, 81 yards, 2:15 drive, 2:15 elapsed

R.Succop kicks 61 yards from TEN 35 to OAK 4. J.Richard to OAK 42 for 38 yards (R.Succop).

S.Janikowski extra point is GOOD, Center-J.Condo, Holder-M.King.

Oakland Raiders at 12:45, (1st play from scrimmage 12:39)

3-6-TEN 6	(8:35) (Shotgun) D.Carr pass short middle to D.Washington for 6 yards, TOUCHDOWN.	P3
2-11-TEN 11	(9:20) (Shotgun) D.Carr pass short right to D.Washington to TEN 6 for 5 yards (J.Casey).	
2-6-TEN 6	(9:36) (Shotgun) PENALTY on OAK-K.Osemele, False Start, 5 yards, enforced at TEN 6 - No Play.	
<u>1-4-TEN 4</u>	(10:19) J.Olawale up the middle to TEN 6 for -2 yards (W.Woodyard, A.Williamson).	
	PENALTY on TEN-W.Woodyard, Face Mask (15 Yards), 4 yards, enforced at TEN 8.	X2
<u>1-10-TEN 10</u>	(10:45) J.Olawale left tackle to TEN 8 for 2 yards (W.Woodyard).	
3-3-OAK 49	(11:30) (Shotgun) D.Carr pass deep right to M.Crabtree to TEN 10 for 41 yards (A.Blake).	P1
2-3-OAK 49	(12:07) L.Murray up the middle to OAK 49 for no gain (J.Casey).	
1-10-OAK 42	(12:39) D.Carr pass short left to L.Murray to OAK 49 for 7 yards (J.McCourty).	

TEN 7 OAK 7, 7 plays, 58 yards, 1 penalty, 4:13 drive, 6:28 elapsed

S.Janikowski kicks 54 yards from OAK 35 to TEN 11. A.Andrews to TEN 11 for no gain (T.Jones). FUMBLES (T.Jones), and recovers at TEN 13. A.Andrews to TEN 14 for 1 yard (B.Trawick; C.James).

Tennessee Titans at 8:32, (1st play from scrimmage 8:28)

4-6-OAK 16	(3:39) R.Succop 34 yard field goal is GOOD, Center-B.Brinkley, Holder-B.Kern.	
3-13-OAK 23	(4:22) (Shotgun) M.Mariota pass short middle to D.McCluster to OAK 16 for 7 yards (M.Smith).	
2-10-OAK 20	(5:05) (No Huddle) D.Murray left end to OAK 23 for -3 yards (S.Smith).	
<u>1-10-OAK 20</u>	(5:09) (No Huddle, Shotgun) M.Mariota pass incomplete short right to T.Sharpe (D.Amerson).	
<u>1-10-OAK 34</u>	(5:42) (No Huddle, Shotgun) M.Mariota pass short left to A.Johnson to OAK 20 for 14 yards (S.Smith, N.Allen).	P6
<u>1-10-TEN 28</u>	(6:16) (Shotgun) M.Mariota pass deep left to A.Johnson to OAK 34 for 38 yards (S.Smith).	P5
	Timeout #1 by TEN at 06:16.	
3-9-TEN 15	(7:05) (Shotgun) M.Mariota pass short left to A.Johnson to TEN 28 for 13 yards (D.Amerson) [B.Heeney].	P4
2-7-TEN 17	(7:47) (Shotgun) M.Mariota pass short right to D.McCluster to TEN 15 for -2 yards (D.Amerson).	
1-10-TEN 14	(8:28) D.Murray up the middle to TEN 17 for 3 yards (J.Ward; B.Irvin).	

TEN 10 OAK 7, 9 plays, 70 yards, 4:57 drive, 11:25 elapsed

R.Succop kicks 65 yards from TEN 35 to OAK 0. D.Washington to OAK 21 for 21 yards (C.Riley).

Oakland Raiders at 3:35, (1st play from scrimmage 3:30)

1-10-OAK 21	(3:30) (Shotgun) J.Richard up the middle to OAK 23 for 2 yards (D.Morgan, D.Jones).
2-8-OAK 23	(2:51) (Shotgun) D.Carr pass incomplete deep middle to M.Crabtree.
3-8-OAK 23	(2:46) (Shotgun) D.Carr sacked at OAK 15 for -8 yards (J.Casey).
4-16-OAK 15	(2:03) M.King punts 69 yards to TEN 16, Center-J.Condo. D.McCluster to TEN 29 for 13 yards (N.Allen).

Tennessee Titans at 1:51

cincsec mans at	1.51
1-10-TEN 29	(1:51) D.Murray left tackle to TEN 29 for no gain (M.Smith).
2-10-TEN 29	(1:11) M.Mariota pass incomplete deep right to T.Sharpe. Flea-Flicker: Handoff to #29 D.Murray and then lateraled back to #8 M.Mariota.
3-10-TEN 29	(1:03) (Shotgun) M.Mariota pass deep middle to R.Matthews to TEN 48 for 19 yards (D.Amerson; C.James).
1-10-TEN 48	(:22) (No Huddle) M.Mariota right end to OAK 39 for 13 yards. Lateral to H.Douglas to OAK 31 for 8 yards (D.Amerson).

P7 R8

END OF QUARTER		Time	First Downs				Efficiencies		
	Score	Poss	R	P	\mathbf{X}	T	3 Down	4 Down	
Tennessee Titans	10	9:03	3	5	0	8	2/3	0/0	
Oakland Raiders	7	5:57	0	2	1	3	2/3	0/0	

Second Quarter Play By Play 8/27/2016 Tennessee Titans continued. 1-10-OAK 31 (15:00) (Shotgun) D.Murray right tackle to OAK 14 for 17 yards (N.Allen). **R9** 1-10-OAK 14 (14:21) (No Huddle, Shotgun) D.Murray up the middle to OAK 12 for 2 yards (D.Autry, D.Latham). 2-8-OAK 12 (13:51) (No Huddle) M.Mariota pass incomplete short right to R.Matthews. 3-8-OAK 12 (13:46) (Shotgun) M.Mariota pass incomplete short left to P.Supernaw. 4-8-OAK 12 (13:43) R.Succop 30 yard field goal is GOOD, Center-B.Brinkley, Holder-B.Kern. TEN 13 OAK 7, 9 plays, 59 yards, 3:11 drive, 1:20 elapsed R.Succop kicks 65 yards from TEN 35 to end zone, Touchback. Oakland Raiders at 13:40, (1st play from scrimmage 13:38) 1-10-OAK 25 (13:38) D.Carr pass short right to A.Cooper to OAK 34 for 9 yards (A.Williamson). 2-1-OAK 34 (13:02) J.Richard left guard to OAK 36 for 2 yards (B.Orakpo). R4 1-10-OAK 36 (12:21) D. Washington left guard to OAK 39 for 3 yards (D. Jones). 2-7-OAK 39 (11:45) D. Washington left tackle to TEN 30 for 31 yards (R.Johnson). R5 1-10-TEN 30 (11:03) D. Washington right tackle to TEN 29 for 1 yard (D.Morgan). 2-9-TEN 29 (10:21) (Shotgun) D.Carr pass deep left to A.Cooper for 29 yards, TOUCHDOWN. Р6 The Replay Official reviewed the pass completion ruling, and the play was Upheld. The ruling on the field stands. S.Janikowski extra point is GOOD, Center-J.Condo, Holder-M.King. TEN 13 OAK 14, 6 plays, 75 yards, 3:27 drive, 4:47 elapsed S.Janikowski kicks 63 yards from OAK 35 to TEN 2. A.Andrews to TEN 15 for 13 yards (K.McGill). Tennessee Titans at 10:13, (1st play from scrimmage 10:06) 1-10-TEN 15 (10:06) M.Mariota pass short right to A.Fasano to TEN 28 for 13 yards (D.Hayden). P10 1-10-TEN 28 (9:25) PENALTY on OAK-J.Ellis, Neutral Zone Infraction, 5 yards, enforced at TEN 28 - No Play. 1-5-TEN 33 (9:08) D.Henry right guard to TEN 37 for 4 yards (D.Williams; J.Ellis). 2-1-TEN 37 (8:23) (Shotgun) M.Mariota pass incomplete deep right to A.Johnson. PENALTY on OAK-D.Amerson, Defensive Pass Interference, 13 yards, enforced at TEN 37 - No Play. X11 1-10-50 (8:17) D.Henry left tackle to OAK 49 for 1 yard (J.Ellis; M.Smith). 2-9-OAK 49 (7:37) D.Henry up the middle to OAK 39 for 10 yards (K.McGill). R12 (6:54) M.Mariota pass short left to D.Henry to OAK 31 for 8 yards (K.McGill). 1-10-OAK 39 R13 2-2-OAK 31 (6:19) D.Henry right tackle to OAK 24 for 7 yards (D.Amerson, N.Allen). 1-10-OAK 24 (5:39) D.Henry up the middle to OAK 18 for 6 yards (B.Irvin). 2-4-OAK 18 (5:04) D.Henry up the middle to OAK 15 for 3 yards (S.McGee). 3-1-OAK 15 (4:19) D.Kelly reported in as eligible. D.Henry up the middle to OAK 15 for no gain (B.Heeney; S.McGee). 4-1-OAK 15 (3:35) J.Fowler up the middle to OAK 13 for 2 yards (K.Mack). R14 (2:57) M.Mariota right end to OAK 5 for 8 yards (N.Allen). 1-10-OAK 13 2-2-OAK 5 (2:16) D.Henry up the middle to OAK 3 for 2 yards (D.Williams). R15 Two-Minute Warning 1-3-OAK 3 (2:00) M.Mariota pass incomplete short right to A.Johnson. 2-3-OAK 3 (1:56) D.Henry right guard for 3 yards, TOUCHDOWN. R16 R.Succop extra point is GOOD, Center-B.Brinkley, Holder-B.Kern. TEN 20 OAK 14, 14 plays, 85 yards, 2 penalties, 8:21 drive, 13:08 elapsed R.Succop kicks 65 yards from TEN 35 to end zone, Touchback. Oakland Raiders at 1:52 P7 1-10-OAK 25 (1:52) (Shotgun) D.Carr pass short middle to L.Murray to OAK 37 for 12 yards (A.Blake). (1:45) (Shotgun) L.Murray up the middle to OAK 37 for no gain (K.Klug; D.Bass). 1-10-OAK 37 2-10-OAK 37 (1:19) (No Huddle, Shotgun) D.Carr scrambles right end ran ob at OAK 38 for 1 yard (K.Dodd). Timeout #1 by OAK at 01:13. 3-9-OAK 38 (1:12) (Shotgun) D.Carr scrambles left end ran ob at TEN 45 for 17 yards (J.McCourty). R8 (1:04) (Shotgun) D.Carr pass incomplete short middle to L.Murray [D.Bass]. 1-10-TEN 45 2-10-TEN 45 (:59) (Shotgun) D.Carr pass short middle to S.Roberts to TEN 30 for 15 yards (B.McCain). P9 (:37) (No Huddle, Shotgun) D.Carr pass short left to A.Cooper to TEN 16 for 14 yards (J.McCourty). P10 1-10-TEN 30 1-10-TEN 16 (:30) (Shotgun) D.Carr pass short middle to J.Olawale to TEN 8 for 8 yards (N.Palmer; R.Johnson).

Timeout #2 by OAK at 00:19.

2-2-TEN 8	(:19) (Shotgun) D.Carr pass incomplete short middle to M.Crabtree.
3-2-TEN 8	(:14) (Shotgun) D.Carr pass incomplete short middle to C.Walford.
4-2-TEN 8	(:10) (Shotgun) D.Carr pass incomplete short right to M.Crabtree.

Tennessee Titans at 0:06

1-10-TEN 8 (:06) M.Mariota kneels to TEN 7 for -1 yards.

END OF QUARTER	ND OF QUARTER		First Downs				Efficiencies		
	Score	Poss	R	P	X	T	3 Down	4 Down	
Tennessee Titans	20	9:47	6	1	1	8	0/2	1/1	
Oakland Raiders	14	5:13	3	4	0	7	1/2	0/1	

Third Quarter **Play By Play** 8/27/2016

OAK elects to Receive, and TEN elects to defend the South goal.

A.Rosas kicks 66 yards from TEN 35 to OAK -1. J.Richard to OAK 18 for 19 yards (D.Fluellen).

Oakland Raiders at	15:00, (1st play f	rom scrimmage 14:55)

1-10-OAK 18	(14:55) D.Washington right tackle to OAK 21 for 3 yards (An.Woods).	
2-7-OAK 21	(14:13) J.Richard up the middle to OAK 27 for 6 yards (C.Riggs).	
3-1-OAK 27	(13:38) J.Richard up the middle to OAK 35 for 8 yards (S.Spence).	R11
<u>1-10-OAK 35</u>	(13:03) D.Carr pass short middle to J.Richard to OAK 41 for 6 yards (N.Palmer).	
2-4-OAK 41	(12:23) J.Richard right tackle to OAK 43 for 2 yards (C.Riley; S.Spence).	
3-2-OAK 43	(11:38) D.Washington left end to OAK 48 for 5 yards (K.Klug).	R12
1-10-OAK 48	(10:53) (Shotgun) D.Carr pass incomplete short middle to L.Smith (N.Palmer).	
2-10-OAK 48	(10:49) (Shotgun) D.Carr pass short left to J.Holton to TEN 35 for 17 yards (S.Spence; C.Riley).	P13
1-10-TEN 35	(10:01) #14 M.McGloin in at QB. D.Washington right tackle to TEN 35 for no gain (L.Sims).	
	PENALTY on OAK-M. Watson. Offensive Holding. 10 yards. enforced at TEN 35 - No Play.	

PENALTY on OAK-M. Watson, Offensive Holding, 10 yards, enforced at TEN 35 - No Play.

1-20-TEN 45 (9:34) (Shotgun) D. Washington left guard to TEN 40 for 5 yards (J. Tavai).

2-15-TEN 40 (8:58) (Shotgun) M.McGloin pass short right to D.Washington to TEN 45 for -5 yards (S.Spence). FUMBLES (S.Spence), RECOVERED

by TEN-D.Bass at OAK 47. D.Bass for 47 yards, TOUCHDOWN.

The Replay Official reviewed the pass completion ruling, and the play was Upheld. The ruling on the field stands.

Tennessee Titans at 8:45

A.Rosas extra point is GOOD, Center-B.Brinkley, Holder-B.Kern.

TEN 27 OAK 14, $\,0$ plays, 47 yards, 0:00 drive , $\,6:15$ elapsed

A.Rosas kicks 61 yards from TEN 35 to OAK 4. J.Holton to OAK 27 for 23 yards (D.Fluellen; A.Herrera).

Oakland Raiders at 8:45, (1st play from scrimmage 8:38)

1-10-OAK 27	(8:38) D.Washington up the middle to OAK 31 for 4 yards (N.Palmer).
2-6-OAK 31	(7:57) D.Washington right end to OAK 34 for 3 yards (Au.Johnson).
3-3-OAK 34	(7:18) (Shotgun) M.McGloin pass incomplete deep left to A.Holmes.
4-3-OAK 34	(7:13) M.King punts 66 yards to end zone, Center-J.Condo, Touchback.

Tennessee Titans at 7:06

1-10-TEN 20

N 32 (6:32) D.Henry up the middle to TEN 32 for no gain.	
PENALTY on OAK-K.Mack, Defensive Offside, 5 yards, enforced at TEN 32 - No Play.	
(6:09) D.Henry up the middle to TEN 35 for -2 yards (B.Irvin, M.Smith).	
(5:29) M.Cassel pass short right to A.Ellis to TEN 45 for 10 yards (K.Joseph) [B.Irvin].	P18
N 45 (4:45) D.Henry right tackle to TEN 48 for 3 yards (M.Smith; B.Heeney).	
48 (4:03) M.Cassel pass incomplete deep right to J.Hunter.	
(3:59) (Shotgun) M.Cassel pass short middle to J.Hunter to OAK 46 for 6 yards (D.Hayden, B.Heeney).	

R17

(7:06) #16 M.Cassel in at QB. D.Henry up the middle to TEN 32 for 12 yards (N.Allen, J.Ward).

4-1-OAK 46 (3:14) B.Kern punts 24 yards to OAK 22, Center-B.Brinkley, downed by TEN-K.Byard.

PENALTY on OAK-K. Joseph, Offensive Holding, 10 yards, enforced at OAK 22.

Oakland Raiders at 3:06

END OF OUADTED	Time First Downs Efficiencies	
<u>1-10-TEN 40</u>	(:33) J.Holton left end to TEN 26 for 14 yards (N.Palmer; Au.Johnson).	R17
3-10-OAK 40	(1:06) (Shotgun) M.McGloin pass deep left to K.Brent to TEN 40 for 20 yards (C.Riggs) [N.Palmer].	P16
	Penalty on OAK-J.Feliciano, Ineligible Downfield Pass, declined.	
2-10-OAK 40	(1:12) (Shotgun) M.McGloin pass incomplete short middle to K.Brent (L.Sims).	
<u>1-10-OAK 40</u>	(1:18) M.McGloin pass incomplete deep left to M.Rivera.	
2-8-OAK 25	(1:52) (Shotgun) M.McGloin pass short right to J.Holton to OAK 40 for 15 yards (K.Byard).	P15
<u>1-10-OAK 23</u>	(2:39) J.Richard up the middle to OAK 25 for 2 yards (Au.Johnson).	
1-10-OAK 12	(3:06) M.McGloin pass short right to K.Brent to OAK 23 for 11 yards (L.Sims).	P14
Oakialiu Kaluers at 3	400	

END OF QUARTER		1 ime			owns		Efficiencies		
	Score	Poss	R	P	X	T	3 Down	4 Down	
Tennessee Titans	27	4:00	1	1	0	2	0/1	0/0	
Oakland Raiders	14	11:00	3	4	0	7	3/4	0/0	

Play By Play Fourth Quarter 8/27/2016

Play By Play	rourth Quarter	3/27/2016
Oakland Raiders co	ntinued.	
<u>1-10-TEN 26</u>	(15:00) PENALTY on OAK, Unsportsmanlike Conduct, 15 yards, enforced at TEN 26 - No Play. Penalty occurred at the end of the Play in the 3 Qtr.	rd
1-25-TEN 41	(15:00) (Shotgun) M.McGloin pass short left to J.Richard to TEN 40 for 1 yard (M.Abdesmad; J.Staples).	
2-24-TEN 40	(14:24) (Shotgun) J.Richard left guard to TEN 27 for 13 yards (C.Grant).	
3-11-TEN 27	(13:35) (Shotgun) PENALTY on OAK-D.Kirkland, False Start, 5 yards, enforced at TEN 27 - No Play.	
3-16-TEN 32	(13:20) (Shotgun) M.McGloin pass short right to J.Holton to TEN 23 for 9 yards (C.Riley; M.Huff).	
	PENALTY on OAK-J.Mickens, Offensive Pass Interference, 10 yards, enforced at TEN 32 - No Play.	
3-26-TEN 42	(12:50) (Shotgun) M.McGloin pass deep right intended for K.Brent INTERCEPTED by K.Reed at TEN 19. K.Reed to TEN 19 for no gain (K.Brent).	
Tennessee Titans a		
1-10-TEN 19	(12:43) #11 A.Tanney in at QB.	
1.15 (20)	PENALTY on TEN-J. Cunningham, False Start, 5 yards, enforced at TEN 19 - No Play.	
1-15-TEN 14	(12:43) A.Andrews up the middle to TEN 13 for -1 yards (D.Autry).	
2-16-TEN 13	(12:00) (Shotgun) A.Andrews right guard to TEN 13 for no gain (B.Jackson).	
3-16-TEN 13	(11:21) (Shotgun) A.Tanney pass short middle to P.Supernaw to TEN 20 for 7 yards (A.Hamilton; C.James).	
4-9-TEN 20	(10:40) B.Kern punts 49 yards to OAK 31, Center-B.Brinkley, fair catch by D.Washington.	
Oakland Raiders a		
1-10-OAK 31	(10:32) M.McGloin pass short left to G.Atkinson to TEN 47 for 22 yards (M.Huff).	P18
<u>1-10-TEN 47</u>	(9:59) (Shotgun) G.Atkinson right end to 50 for -3 yards (C.Grant).	
2-13-50	(9:15) (Shotgun) M.McGloin pass incomplete short right to J.Holton [A.Wallace].	
3-13-50	(9:08) (Shotgun) PENALTY on OAK-M.Hall, False Start, 5 yards, enforced at 50 - No Play.	
3-18-OAK 45	(9:08) (Shotgun) M.McGloin pass short middle to G.Atkinson to TEN 43 for 12 yards (C.Grant).	
4-6-TEN 43	(8:30) (Shotgun) M.McGloin pass short right to R.O'Malley to TEN 40 for 3 yards (B.Wreh-Wilson, J.Staples) [J.Tavai].	
Tennessee Titans a	t 8:23	
1-10-TEN 40	(8:23) D.McCluster left end to TEN 44 for 4 yards (De.McDonald).	
2-6-TEN 44	(7:45) A.Andrews left end to OAK 48 for 8 yards (T.Carrie).	R19
<u>1-10-OAK 48</u>	(7:14) A.Andrews left guard to OAK 46 for 2 yards (B.Jackson).	
2-8-OAK 46	(6:30) A.Tanney sacked at OAK 47 for -1 yards (B.Jackson).	
3-9-OAK 47	(5:46) (Shotgun) PENALTY on TEN-P.Supernaw, False Start, 5 yards, enforced at OAK 47 - No Play.	
3-14-TEN 48	(5:30) (Shotgun) A.Tanney pass short middle to A.Ellis to OAK 40 for 12 yards (De.McDonald, C.James).	
4-2-OAK 40	(4:40) (Punt formation) PENALTY on TEN-A.Tanney, Delay of Game, 5 yards, enforced at OAK 40 - No Play.	
4-7-OAK 45	(4:40) B.Kern punts 35 yards to OAK 10, Center-B.Brinkley. A.Hamilton to OAK 10 for no gain (M.Huff).	
Oakland Raiders a	t 4:29	
1-10-OAK 10	(4:29) #8 Connor Cook in at QB G.Atkinson up the middle to OAK 22 for 12 yards (C.Riggs, C.Grant).	R19
1-10-OAK 22	(3:49) PENALTY on OAK-J.Feliciano, False Start, 5 yards, enforced at OAK 22 - No Play.	
1-15-OAK 17	(3:48) (Shotgun) C.Cook pass short left to G.Atkinson ran ob at OAK 23 for 6 yards (J.Staples).	
2-9-OAK 23	(3:44) (Shotgun) C.Cook pass incomplete short middle to J.Holton (J.Staples).	
3-9-OAK 23	(3:39) (Shotgun) C.Cook pass deep right to J.Holton to OAK 45 for 22 yards (K.Reed).	P20
	Penalty on TEN-[32d], Defensive Pass Interference, declined.	
1-10-OAK 45	(3:33) (Shotgun) C.Cook pass incomplete short right to M.Hall (K.Reed).	
2-10-OAK 45	(3:28) (Shotgun) C.Cook pass short left to K.Brent to TEN 32 for 23 yards (J.Staples).	P21
1-10-TEN 32	(3:20) (No Huddle, Shotgun) C.Cook pass short left intended for K.Brent INTERCEPTED by C.Riggs at TEN 17. C.Riggs to TEN 29 for 12 yas (G.Atkinson).	rds
Tennessee Titans a	The Replay Official reviewed the runner was out of bounds ruling, and the play was Upheld. The ruling on the field stands. t 3:09	
1-10-TEN 29	(3:09) D.Cobb up the middle to TEN 28 for -1 yards (S.McGee).	
2-11-TEN 28	(2:34) D.Cobb left guard to TEN 30 for 2 yards (S.McGee).	
Two-Minute Warnin		
3-9-TEN 30	(2:00) (Shotgun) D.McCluster up the middle to TEN 29 for -1 yards (J.Lotulelei).	
4-10-TEN 29	(1:16) B.Kern punts 50 yards to OAK 21, Center-B.Brinkley. J.Mickens to OAK 30 for 9 yards (D.Cobb).	
	Penalty on OAK-J.Lotulelei, Running Into the Kicker, declined.	

1-10-OAK 30 (1:03) G.Atkinson left guard to TEN 47 for 23 yards (D.Mount).

1-10-TEN 47 (:26) G.Atkinson left end to TEN 44 for 3 yards (M.Abdesmad).

END OF QUARTER		Time	First Downs				Efficiencies	
	Score	Poss	R	P	X	T	3 Down	4 Down
Tennessee Titans	27	8:11	1	0	0	1	0/3	0/0
Oakland Raiders	14	6:49	2	3	0	5	1/3	0/1

R22

Miscellaneous Statistics Report

Tennessee Titans vs Oakland Raiders 8/27/2016 at Oakland Alameda County Coliseum

Ten Longest Plays for Tennessee Titans

Yards	Qtr	Play Start	Play Description
60	1	2-10-TEN 36	(14:10) (No Huddle, Shotgun) M.Mariota pass short middle to T.Sharpe to OAK 4 for 60 yards (D.Hayden, D.Amerson).
38	1	1-10-TEN 28	(6:16) (Shotgun) M.Mariota pass deep left to A.Johnson to OAK 34 for 38 yards (S.Smith).
21	1	1-10-TEN 48	(:22) (No Huddle) M.Mariota right end to OAK 39 for 13 yards. Lateral to H.Douglas to OAK 31 for 8 yards (D.Amerson).
19	1	3-10-TEN 29	(1:03) (Shotgun) M.Mariota pass deep middle to R.Matthews to TEN 48 for 19 yards (D.Amerson; C.James).
17	1	2-10-TEN 19	(14:51) D.Murray up the middle to TEN 36 for 17 yards (M.Smith).
17	2	1-10-OAK 31	(15:00) (Shotgun) D.Murray right tackle to OAK 14 for 17 yards (N.Allen).
14	1	1-10-OAK 34	(5:42) (No Huddle, Shotgun) M.Mariota pass short left to A.Johnson to OAK 20 for 14 yards (S.Smith, N.Allen).
13	1	3-9-TEN 15	(7:05) (Shotgun) M.Mariota pass short left to A.Johnson to TEN 28 for 13 yards (D.Amerson) [B.Heeney].
13	2	1-10-TEN 15	(10:06) M.Mariota pass short right to A.Fasano to TEN 28 for 13 yards (D.Hayden).
12	3	1-10-TEN 20	(7:06) #16 M.Cassel in at QB. D.Henry up the middle to TEN 32 for 12 yards (N.Allen, J.Ward).

Ten Longest Plays for Oakland Raiders

Touchdown Scoring Information

OAK S.Janikowski

Yards	Qtr	Play Start	Play Description
41	1	3-3-OAK 49	(11:30) (Shotgun) D.Carr pass deep right to M.Crabtree to TEN 10 for 41 yards (A.Blake).
31	2	2-7-OAK 39	(11:45) D.Washington left tackle to TEN 30 for 31 yards (R.Johnson).
29	2	2-9-TEN 29	(10:21) (Shotgun) D.Carr pass deep left to A.Cooper for 29 yards, TOUCHDOWN.
23	4	2-10-OAK 45	(3:28) (Shotgun) C.Cook pass short left to K.Brent to TEN 32 for 23 yards (J.Staples).
23	4	1-10-OAK 30	(1:03) G.Atkinson left guard to TEN 47 for 23 yards (D.Mount).
22	4	1-10-OAK 31	(10:32) M.McGloin pass short left to G.Atkinson to TEN 47 for 22 yards (M.Huff).
22	4	3-9-OAK 23	(3:39) (Shotgun) C.Cook pass deep right to J.Holton to OAK 45 for 22 yards (K.Reed).
20	3	3-10-OAK 40	(1:06) (Shotgun) M.McGloin pass deep left to K.Brent to TEN 40 for 20 yards (C.Riggs) [N.Palmer].
17	2	3-9-OAK 38	(1:12) (Shotgun) D.Carr scrambles left end ran ob at TEN 45 for 17 yards (J.McCourty).
17	3	2-10-OAK 48	(10:49) (Shotgun) D.Carr pass short left to J.Holton to TEN 35 for 17 yards (S.Spence; C.Riley).

VISI	ГOR	Tennessee Titans					2		1		0						
HOM	E	Oakland Raiders					2		0		0						
Playe	er Scoring Ir	nformation															
Club	Player		TD	Rush TD	Rec Ko	OTD	Punt In TD	t TD	Fum TD	Misc TD	FG	ХP	2Pt Rush	2Pt Rec	Sfty	Points	
TEN	R.Succop		0	0	0	0	0	0	0	0	2	2	0	0	0	8	
TEN	D.Murray		0	1	0	0	0	0	0	0	0	0	0	0	0	6	
TEN	D.Henry		0	1	0	0	0	0	0	0	0	0	0	0	0	6	
TEN	A.Rosas		0	0	0	0	0	0	0	0	0	1	0	0	0	1	
OAK	D.Washingt	on	0	0	1	0	0	0	0	0	0	0	0	0	0	6	
OAK	A.Cooper		0	0	1	0	0	0	0	0	0	0	0	0	0	6	

0

0

0

0

0

0

Offense

Defense Special Teams

Possession Detail	First H	alf	Second I	lalf	Game			
	Visitor	Home	Visitor	Home	Visitor	Home		
Largest Lead	7	1	13	0	13	1		
Drives Leading	2	0	4	0	6	0		
Time of Possession Leading	3:17	0:00	12:11	0:00	15:28	0:00		
Largest Deficit	-1	-7	0	-13	-1	-13		
Drives Trailing	1	4	0	6	1	10		
Time of Possession Trailing	8:21	11:10	0:00	17:49	8:21	28:59		
Times Score Tied Up		1		0		1		
Lead Changes		4		0		4		

Playtime Percentage

Percent of playtime per player on offense, defense and special teams

	Ter	nes	<i>Perc</i> o see Tita		ytime per j	olayer on	offense, defense and	defense and special teams Oakland Raiders								
	Offense			Defens	e Specia	al Teams	i	Offense					Defense Special Teams			
Q Spain	G	46	78%		- 4		A Howard	Т	39	55%			2	9%		
J Conklin	T	39	66%		4		K Osemele	G	39	55%			2	9%		
T Lewan	Т	39	66%		4	17%	G Jackson	G	39	55%			2	9%		
C Warmack	G	39	66%		4		J Holton	WR	38	54%			1	4%		
B Jones	С	39	66%				D Penn	Т	38	54%						
M Mariota	QB	39	66%				R Hudson	C	37	52%						
A Fasano	TE	33	56%		2	9%		QB	36	51%						
P Supernaw	TE	32	54%		9	39%		G	33	46%			4	17%		
T Sharpe	WR	28	47%				K Brent	WR	33	46%			·	.,,,		
D Henry	RB	23	39%		2	9%		T	32	45%						
A Johnson	WR	23	39%				M Watson	T	31	44%			2	9%		
J Poutasi	Т	20	34%		1	4%		G	31	44%			_	770		
D Murray	RB	20	34%				D Kirkland	G	31	44%						
A Ellis	TE	18	31%		3	13%		WR	29	41%			1	4%		
D Kelly	Т	18	31%		1	4%		WR	28	39%				470		
B Schwenke	С	17	29%		4	17%	•	TE	25	35%			6	26%		
S Tretola	G	17	29%		1	4%		TE	25	35%			O	20 /6		
T McBride	WR	16	27%		2	9%		QB	24	34%						
J Fowler	FB	15	25%				M Crabtree	WR	23	32%						
J Hunter	WR	14	24%											24.04		
H Douglas	WR	14	24%				J Richard G Atkinson	RB RB	19	27% 27%			6	26%		
J Cunningham	TE	13	22%		4	17%			19				6	26% 4%		
T Marz	T	13	22%		1	4%	J Mickens	WR	19	27% 25%			1			
A Tanney	QB	13	22%				D Washington	RB	18				6	26%		
R Matthews	WR	12	20%				M Rivera	TE	17	24%			3	13%		
A Andrews	RB	10	17%		9	39%		TE	15	21%			6	26%		
M Cassel	QB	7	12%				A Holmes	WR	14	20%			8	35%		
D McCluster	RB	6	10%		1	4%		FB	10	14%			8	35%		
D Walker	TE	6	10%				C Cook	QB	10	14%						
A Turzilli	WR	4	7%				M Hall	WR		10%						
W Poehls	T	3	5%		1	4%		RB	7	10%						
R Patrick	С	3	5%				J McGee	TE	4	6%	.,	770/	-	2004		
W Campbell	G	3	5%				N Allen	SS			46	77%	7	30%		
S Bergen	FB	3	5%				K Mack	DE			46	77%	4	17%		
D Cobb	RB	2	3%		8	35%		LB			46	77%	4	17%		
B Roberts	WR	1	2%				M Smith	LB			46	77%				
R Horn	WR	1	2%				S Smith	СВ			44	73%				
L Sims	DB			39 56	% 9	39%		СВ			44	73%				
A Johnson	NT			37 53	%		D Williams	DT			36	60%	4	17%		
C Riggs	CB			31 44	% 5	22%		DE			34	57%	4	17%		
J Staples	LB			28 40	% 5	22%		LB			29	48%	10	43%		
R Johnson	FS			28 40	% 5	22%		LB			29	48%	1	4%		
B McCain	СВ			28 40	% 5			NT			28	47%	1	4%		
J McCourty	СВ			28 40	% 3			NT			25	42%	4	17%		
C Riley	СВ			26 37	% 9	39%	K Joseph	DB			22	37%	6	26%		

J Tavai	LB	26	37%	4	17%	D Autry	DE	22	37%	4	17%
K Dodd	DE	26	37%	4	17%	D Latham	DT	20	33%	4	17%
M Abdesmad	DE	26	37%			K McGill	СВ	19	32%	10	43%
N Palmer	LB	25	36%	8	35%	D Hayden	СВ	18	30%	4	17%
A Williamson	LB	25	36%	1	4%	S Calhoun	LB	13	22%	13	57%
S Spence	LB	23	33%	7	30%	D McDonald	DB	13	22%	8	35%
D Bass	LB	22	31%	12	52%	D McDonald	СВ	13	22%	5	22%
K Byard	DB	21	30%	5	22%	T Carrie	СВ	13	22%	4	17%
B Webb	СВ	21	30%	4	17%	B Jackson	DE	13	22%		
M Huff	FS	21	30%	3	13%	K Toomer	LB	10	17%	5	22%
C Grant	LB	21	30%			B Trawick	SS	9	15%	9	39%
K Reed	DB	21	30%			A Hamilton	DB	5	8%	2	9%
A Blake	СВ	20	29%	8	35%	D Bates	LB	3	5%	12	52%
K Klug	DT	19	27%	6	26%	J Lotulelei	LB	3	5%	7	30%
W Woodyard	LB	19	27%	2	9%	N Thorpe	СВ			9	39%
D Jones	DE	17	24%	6	26%	K Wilson	LB			6	26%
A Blackson	DE	17	24%	4	17%	J Cowser	DE			6	26%
B Orakpo	LB	17	24%	2	9%	S Janikowski	K			5	22%
J Casey	DT	17	24%	2	9%	J Condo	LS			4	17%
D Morgan	LB	17	24%	2	9%	T Jones	RB			4	17%
B Wreh-Wilson	СВ	16	23%	2	9%	M King	Р			4	17%
D Mount	LB	16	23%	1	4%	J Hall	SS			4	17%
A Wallace	LB	15	21%	4	17%	G Townsend	DE			2	9%
D Searcy	SS	14	20%	8	35%	D Iddings	DE			1	4%
D Stafford	SS	14	20%	3	13%	C Hackett	S			1	4%
A Woods	NT	11	16%				_			-	
A Woods	NT	9	13%	2	9%						
M Smith	DE	7	10%								
T Patmon	СВ	2	3%								
B Kern	Р			9	39%						
B Brinkley	LS			9	39%						
R Succop	K			8	35%						
D Fluellen	RB			5	22%						
A Rosas	K			3	13%						
A Herrera	LB			2	9%						

BAY AREA NEWS GROUP

Raiders lose, have plenty of work to do

By Jimmy Durkin August 27, 2016

OAKLAND -- The Raiders' dress rehearsal for the regular season showed their defense still has plenty of work to do.

Oakland fell 27-14 to the Tennessee Titans at the Coliseum on Saturday night as the offense got rolling but the defense was gashed again. The Raiders gave up 276 yards in the first half to the Titans starters, including 106 on the ground, and allowed points on Tennessee's first four possessions.

"We really haven't stopped the run the way we expect to this year," coach Jack Del Rio said. "Misfits continue to cause problems. We've got to get that cleaned up with the season approaching."

Del Rio played his starters into the third quarter for the first and only time of the preseason and was pleased by the offense that racked up 440 yards.

Quarterback Derek Carr completed 12 of 18 passes for 169 yards and two touchdowns before exiting. Those were the first two touchdown drives of the preseason for the starting offense.

Here's what we learned from the Raiders (1-2) preseason loss to the Titans (2-1):

THREE TAKEAWAYS

Defense needs work: Vanilla game plans or not, the Raiders were gashed on the ground and never pressured Tennessee quarterback Marcus Mariota, who completed 9 of 16 passes for 170 yards.

The Raiders are leaning on an improved defense to take them to the next level this season, and it hasn't shown up often enough in these exhibitions.

"It definitely bothers you," defensive end Khalil Mack said. "At the same time, it's a great learning experience right now. It's going to get us ready."

The Carr is rolling: Carr hadn't thrown a preseason touchdown pass since 2014 when he hit DeAndre Washington on a 6-yard pass. A big 41-yard connection with Michael Crabtree set that up.

He followed with a 29-yard strike in the back of the end zone to Amari Cooper, who had three catches for 52 yards. There was a chance for a third, but Carr was high to an open Clive Walford.

Still it was a terrific day for the third-year quarterback, not that the Raiders had been concerned about his previous preseason performances.

"Maybe other people can relax about him, maybe that helps, but for us, we know what we have, and he's had a tremendous offseason," Del Rio said.

It's preseason: It's easy to overreact to anything good or bad in the exhibition games. But in reality, limited stock should be taking from any of these games, and this one in particular.

With the Raiders facing Tennessee again in Week 3 of the regular season, the game plan was even more dumbed down than normal. There may have been a lot of work for the starters, but much of that was getting them in condition to play deep into games when they count.

THREE WHO HELPED THEMSELVES

DeAndre Washington: The Raiders' fifth-round pick, Washington had eight carries for 55 yards that included a huge burst on a 31-yard run. He also caught the touchdown pass from Carr. He's making a good case to cut into Latavius Murray's carries.

Jalen Richard: The undrafted back made his debut after missing two weeks with a knee injury and impressed with a 38-yard kick return on his first touch. He also finished with seven carries for 35 yards and showed some nice burst and potential.

Seth Roberts: After Del Rio said this week that Roberts was "being pushed," the No. 3 receiver had a terrific downfield block on a 17-yard Carr scramble. Carr went to him two plays later for a 15-yard completion. He answered the call.

THREE WHO HURT THEMSELVES

Nate Allen: He started at safety in place of injured Reggie Nelson and had a big error. He thought Sean Smith had jumped a route and had an interception (in fairness, he probably should have), and Allen celebrated too early as Tajae Sharpe caught the pass and picked up 60 yards.

Del Rio joked after the game that Smith would be catching 100 passes at the Raiders next practice to make up for it.

Latavius Murray: The Raiders didn't want to expose their starting running back, who had no yards on two carries. That's not necessarily the problem. The issue is that Washington and Richard looked so good that a time-sharing role could be in play for the Raiders' fourth-year back.

Ben Heeney: Eyes were going to be locked on the starting middle linebacker after he struggled last week against Green Bay. He had three tackles and a huge hit on Mariota after the Titans' quarterback released a pass, but was also replaced by Cory James for large chunks of the first half. It's hard to inspire confidence from the sideline.

SAN FRANCISCO CHRONICLE

Raiders' Carr sharp in preseason loss

By Vic Tafur August 27, 2015

Derek Carr was geeked out when Saturday night's preseason game started. He jumped in the air when he ran out when his name was called for pregame introductions, as the fans at the Coliseum roared.

And then Carr treated it just as though it was a real game, throwing two first-half touchdown passes, the first-team offense's first scores of the preseason, in what became a 27-14 loss to the Titans. He dropped in two deep passes to Michael Crabtree and Amari Cooper, the latter for a 29-yard touchdown.

Carr finished the third preseason game 12-of-18 for 169 yards and even did his best Marcus Mariota impersonation with a 17-yard run. He came out mid-drive five minutes into the third quarter, and that should be a wrap for his preseason, as there is no reason for him to play in the finale Thursday against Seattle.

"I thought Derek was sharp and made some really nice throws," head coach Jack Del Rio said. "He's had a tremendous offseason and training camp. I feel really good about where he is."

The Raiders also got the running game going, as DeAndre Washington had eight carries for 55 yards and Jalen Richard added 35 on seven carries. Del Rio wanted to get the two rookies some action behind the first-team offensive line, as starter Latavius Murray was pretty much a bystander, running twice for zero yards.

Oakland Raiders quarterback Derek Carr throws the ball during the first half of an NFL preseason football game against the Tennessee Titans Saturday, Aug. 27, 2016, in Oakland, Calif. Photo: Tony Avelar, AP / FR155217 AP

"They both ran hard, ran with vision," Del Rio said. "They make people miss, so I was pleased. Going into the offseason, we were hoping we could develop a running back that could be a really good backup for us, and it looks like we have a shot at having one of those guys help us, potentially both. We'll see."

And no, don't read anything into Murray getting only two carries.

"We saw him last year," Del Rio said of the Pro Bowl running back. "We have a body of work under Latavius. The bigger question was to find out who would be the backup for us."

Defensively, Oakland must be saving up some good stuff for when the two teams meet for real on Sept. 25, because it didn't show much call-wise and didn't get any pressure on Mariota, who led Tennessee to four first-half scores and a 20-14 lead.

The Raiders had a chance to take the lead at the end of the half, but Carr missed an open Clive Walford in the end zone. Then, with 10 seconds left on 4th-and-2, Carr was under pressure and couldn't get a pass close to Crabtree.

"That will be keep me up tonight," Carr said. "Drives me nuts."

The Raiders' coaches then took Carr out mid-drive in the third quarter because they wanted to surprise backup Matt McGloin.

"We wanted to put some pressure on Matt, Matt not understanding what was coming," Del Rio said. "We wanted Matt to be uncomfortable, with Matt like, 'What the heck, I'm in?' It was a learning opportunity for him there."

McGloin didn't ace the test — far from it. On his third play, he left Washington out to dry on a short pass, and linebacker Sean Spence laid out the running back. Washington lost the ball, and David Bass scooped up the fumble and ran it back 47 yards for a touchdown.

"The hard part is coming out," Carr said. "You're so conditioned to just keep playing and you feel good, and then ... 'Stop, You're out.' Man. 'I'm good, guys. I can keep playing if you want.'

"I can't wait for the season opener in New Orleans."

Vic Tafur is a San Francisco Chronicle staff writer. Email: vtafur@sfchronicle.com Twitter: @VicTafur

3 notables

Derek Carr: QB is ready for the season to start. He dropped in deep passes to Michael Crabtree and Amari Cooper, the latter for a touchdown, and finished 12-of-18 for 169 yards in a little more than a half of action.

Kelechi Osemele and Gabe Jackson: The former left (and current right) guard Jackson pulled and worked in tandem with new left guard Osemele to open up a huge hole on DeAndre Washington's second-quarter 31-yard run.

Bruce Irvin: The former Seahawk and the coaching staff must be saving it up for the regular season, as the outside linebacker wasn't very active on the Titans' four first-half scoring drives.

CSN BAY AREA

Instant Replay: Raiders busted up by run in loss to Titans

By Scott Bair August 27, 2015

OAKLAND —The Raiders first-unit offense had scored six points in seven series heading into Saturday's exhibition against Tennessee. Quarterback Derek Carr had made some nice plays, but hadn't put a complete drive together this preseason.

All that changed against the Titans, when the offense was as explosive as expected over four complete series in a 27-14 loss at Oakland-Alameda Coliseum.

The starting unit scored two touchdowns and would've added a field goal following a two-minute drive where the Raiders went for it on fourth down because, well, it's the preseason.

Carr was 12-for-18 for 169 yards and two touchdowns, a line that included a pair of well-placed deep shots to Amari Cooper and Michael Crabtree. He got help from diminutive rookie running backs DeAndre Washington and Jalen Richard, who accounted for 95 combined yards of total offense.

Special teams units also stood out, with big plays from punter Marquette King, and cover men Taiwan Jones and Brynden Trawick.

The starting defense, however, wasn't so snappy. The Raiders allowed 276 yards, including 106 on the ground, in the first half. The Titans never punted, scoring three touchdowns and a field goal over two quarters.

Raiders starters gave up chunk plays in the passing game and had a difficult time with Tennessee rushers DeMarco Murray and Derrick Henry. The first unit finally forced a punt in the third quarter, its final drive of the game.

Carr and the first-unit offense began a fifth series to open the third quarter, but Carr was subbed out midway through. Washington took a big hit from Titans linebacker Sean Spence three plays later, one that dislodged the ball allowed Tennesee to scoop and score a touchdown in the third quarter.

This exhibition marks the last extended game stretch for Raiders starters, who will barely in Thursday's exhibition finale against Seattle.

Richard returns: The Raiders took a long look at hyped undrafted rookie Jalen Richard, making his preseason debut after missing two games with a knee injury.

He was the team's first option returning kickoffs, and received work with the first-team offense. The Southern Mississippi alum was productive in both endeavors, strengthening prevailing thought that he'll make the 53-man roster even after missing two exhibitions with a knee injury.

Richard had seven carries for 35 yards, and had two kickoff returns for 57 yards, including a long of 38 yards.

This n that:

- -- The battle to start at right tackle continued on Saturday, with Austin Howard working a drive with the first team. Menelik Watson, believed to be the frontrunner of this race, took most of the snaps with the first unit.
- -- Linebacker Cory James rotated in for Ben Heeney on a few first-unit drives. That swap has also occurred at times in practice.
- -- Keith McGill worked in with the first team alongside Nate Allen at times over Karl Joseph.
- -- The Raiders made a quarterback switch in the middle of a drive, exchanging Matt McGloin for Carr on the opening series of the third quarter.
- -- Undrafted rookie Johnny Holton, fighting to make the 53-man roster, got involved on offense and recorded three catches for 54 yards. He also had a kickoff return for 23 yards.

Sitting it out: Linebacker Neiron Ball was an unexpected omission from Saturday's list of available players. The second-year pro was held out with an undisclosed injury, joining Mario Edwards Jr., Gabe Holmes and Reggie Nelson on the shelf.

Fullback Marcel Reece wasn't declared out, but did not dress for this game. He has practiced every day, though he must serve a three-game suspension to start the year due to a PED violation.

What's next: The Raiders have reached the preseason's home stretch, with just one exhibition game remaining Thursday against Seattle. They'll take Sunday off, and are expected to practice Monday and Tuesday leading up to the Seahawks contest. Some Raiders won't make it that far, with roster limit shrinking to 75 on Tuesday.

THE ASSOCIATED PRESS

Mariota, Carr both sharp in Titans' 27-14 win over Raiders

By Josh Dubow Aug 28, 2015

OAKLAND, Calif. (AP) — Marcus Mariota and Derek Carr look ready for the season to start after a successful preseason dress rehearsal.

Mariota led Tennessee to scores on all four drives he played and Carr threw two touchdown passes for Oakland and the Titans beat the Raiders 27-14 on Saturday night.

"All in all, guys have put in the work," Mariota said. "We've built a pretty solid offseason in the preseason. Now it's just putting it all together once the season starts."

With the starters getting their most playing time in the third week of the preseason, the offenses looked in midseason form while both first-team defenses struggled mightily.

That left Raiders coach Jack Del Rio frustrated, especially about a first-team run defense that couldn't slow down DeMarco Murray or Derrick Henry on the ground.

"I take it real personal," Del Rio said. "I don't know what to tell you. I don't have a good alibi for it. It bothers me. You can't be a great defense doing that."

Mariota had the Raiders scrambling all night, faking out DJ Hayden on an option run and beating Oakland's top cornerback Sean Smith on a couple of plays.

Smith nearly intercepted a pass to Tajae Sharpe on the opening drive and safety Nate Allen jumped in apparent celebration. But Sharpe caught the ball and got by the unsuspecting Allen for a 60-yard gain that set up Murray's 1-yard TD run.

Mariota survived a big hit from Ben Heeney to convert a third down to Andre Johnson on the next drive that led to the first of two field goals.

"It was good to get a hit like that and get the cobwebs out a little bit," Mariota said. "But I was glad we got the first down and kept moving the ball."

Mariota then led one more TD drive late in the half before calling it a night. He finished 9 for 16 for 170 yards.

Carr was just as sharp, completing 10 of 15 passes for 146 yards. He was able to hit a couple of deep passes, including a 41-yarder to Michael Crabtree on the opening drive and a perfectly placed 29-yarder to Amari Cooper in the end zone for his second TD pass.

"You see the hard work paying off," Carr said. "We hit some today. It's good to see. Hitting those are just reps."

Carr capped the opening drive with a 6-yard TD pass to rookie DeAndre Washington. He nearly had a third TD, but missed an open Clive Walford in the end zone late in the first half.

ROOKIE WATCH

Titans: Henry used his size to overpower Raiders defenders at times and rushed for 49 yards on 12 carries with a 3-yard TD run.

Raiders: Rookies Washington and Jalen Richard provided sparks as they make a case to become the primary backup running back to Latavius Murray. Washington ran for 55 yards on eight carries to go with his TD catch and Richard had 35 yards on seven runs. Washington lost a fumble when he was drilled by Sean Spence after catching a short pass from Matt McGloin. David Bass returned it 47 yards for a score.

INJURY UPDATE

Titans: TE Delanie Walker left in the second quarter after losing his breath briefly.

Raiders: S Reggie Nelson and LB Neiron Ball sat out with undisclosed injuries.

POSITION BATTLES

Titans: Quinton Spain, competing with Sebastian Tretola for the starting left guard spot, played the entire first half and helped Tennessee run for 106 yards and kept pressure off Mariota.

Raiders: Rookie MLB Cory James got some time with the first-team defense in place of starter Ben Heeney.

QUOTABLE

Titans: "Great play, great hit, great timing of it. Those are the plays that we need to make. Those are the plays that we're capable of making," coach Mike Mularkey on Spence's forced fumble.

Raiders: "When you're playing a running team like that, you have to play gap-sound defense, you have to set edges, you have to play gaps or they'll make you pay. They made us pay tonight," linebacker Bruce Irvin said after Oakland allowed 106 yards rushing in the first half.



FEATURE CLIPS

TABLE OF CONTENTS

LB Neiron Ball	2-3
LB Shilique Calhoun	4-5
LB Ben Heeney	6-7
WR Johnny Holton	8-10
LB Bruce Irvin	11-13
K Sebastian Janikowski	14-20
P Marquette King	21-26
DT Darius Latham	27-28
DE Khalil Mack	29-30
RB Jalen Richard	31-32
CB Sean Smith	33-38
DE Jihad Ward	39-45
WRs Marvin Hall and Javdon Mickens	46-47

LB Neiron Ball

BAY AREA NEWS GROUP

Raiders' Neiron Ball on comeback trail again

By Jimmy Durkin August 2, 2016

NAPA -- Neiron Ball is back feeling 100 percent, finally getting to experience what he considers normal football soreness from training camp.

The Raiders' second-year linebacker has spent plenty of time dealing with other pain, including a knee injury last year that required two surgeries and stripped away a large chunk of his rookie season.

"It's definitely a relief," Ball said Monday of his return to action. "Now I'm just going hard each and every day, trying to build it stronger and stronger, keep it strong."

Ball knows all about bouncing back from pain. He lost both parents by the time he was 10. He had brain surgery at 18 following his freshman year at Florida when he was diagnosed with arteriovenous malformation, an abnormal connection between arteries and veins that can lead to bleeding. He has dealt with knee issues before, with a senior season injury requiring microfracture surgery.

But it was a rapid recovery from that procedure -- five months later he showed speed and quickness during Florida's pro day -- that enabled him to become a fifth-round pick of the Raiders in 2015.

When Ball suffered his latest knee injury -- in a Week 7 win in San Diego -- there wasn't a huge concern. He was expected to miss 4-6 weeks.

As it reached that timeline, Ball briefly returned to the practice field for some work on the side. That didn't last long and the Raiders eventually placed him on season-ending injured reserve.

Ball revealed the reason Monday when he met the media for the first time since his October 2015 injury.

"I was expecting to be back and it ended up I had to get another surgery," Ball said. "It was definitely tough, but it was the cards I was dealt."

The toughest part of those cards Ball was dealt was the progress he was making just as he suffered the injury.

The game in San Diego marked his second straight start. He dazzled the week before in a home loss to the eventual Super Bowl champion Denver Broncos, playing a large role in holding tight end Owen Daniels to no catches on five targets. (Opposing tight ends had averaged eight catches and 97 yards through the first four games.) He also had a crucial fumble recovery and sack in the fourth quarter of a Week 3 win in Cleveland that snapped an 11-game road losing streak.

But he was injured in the first quarter against the Chargers and all that progress was stalled.

"That was definitely one of the most difficult parts about it," Ball said. "(But) I look at it as that was last year. I've got to start over again."

Ben Heeney, another linebacker the Raiders took in the fifth round of the 2015 draft, has been close with Ball since meeting him at last year's combine. He has seen what Ball has endured to make it back.

"I can imagine it's hard for him, missing last year after he started off having a good year," Heeney said. "I think he's just ready to be out here and be back out there with the guys."

Ball said he started feeling 100 percent around the time of organized team activities in May, but the team kept him out until he reported for pre-training camp July 24 with rookies, quarterbacks and other returning injured players.

"I had two surgeries and there's no need for me to be in a rush," he said.

Ball is being integrated back slowly, working with the reserve units.

"I think my reps are down right now, just to ease me back into things," Ball said.

His coverage skills should lend themselves well to work in nickel packages and he's confident he can build back to where he was. Now it's just about getting back into the flow of football after such a long break.

"One thing you can't simulate is football," Ball said. "The different movements and the different plays, you can't simulate on the side training with trainers. You got to actually be out there."

After nine months out, Ball is finally back out there.

LB Shilique Calhoun

CSN BAY AREA

Calhoun cross training to be Raiders' super-sub edge rusher

By Scott Bair August 7, 2016

NAPA – Shilique Calhoun is used to attack mode. He spent most every snap at Michigan State with the opposing backfield in mind, where he was a regular in college.

He had 27 sacks as a Spartan, including 18.5 in his last two seasons. He was a traditional defensive end then, a pretty good one at that. The three-time second-team All-American has been asked to step back occasionally as a strongside linebacker. That's a hybrid position generally rushing off the edge, but Calhoun must be ready for anything at that spot.

The third-round pick is excited about a role being learned during his first NFL training camp.

"I don't believe that what they have me doing is outside my reach," Calhoun said. "I've covered in college, although not as much as I'm being asked to do now, and I think it's well within my athletic abilities. There are new responsibilities, and I haven't been put in a situation where I felt uncomfortable."

The Raiders want Calhoun ready for anything, as the primary backup rushing off the edge. He'll be used on a rotational basis at least, and will likely play a key role in moments this season.

"We try and cross train them to do multiple roles so that we have flexibility when the fall gets here," Del Rio said. "Shilique's done a nice job of being able to be a guy that can play when they're behind Khalil [Mack] or he can play in there behind Bruce [Irvin]. They're going to do both. We like them coming forward a lot, but they do have coverage responsibilities from time to time and so Shilique is learning, much like they're learning how to do both."

Calhoun left college a relatively polished pass rusher, with plenty of tools on the utility belt that help him get to the quarterback. The Raiders are adding more, but ultimately want to highlight his athleticism off the edge.

"You have to advance your skills at this level, but it was so great to hear them say they want me to be myself," Calhoun said. "They drafted me for a reason, because they like my style of play. We're trying to expand my repertoire a little more to counter what people have planned for you."

Calhoun has flashed threatening agility working with the second unit. He squared off against veteran Austin Howard earlier this week, and used great quickness to sneak underneath the big tackle and make a beeline for the quarterback. He earned a simulated sack then, one of several plays that indicate he's adjusting well to professional football.

"I have a long way to go, but I'm working through the process," Calhoun said. "I believe I have a great understanding of my role and what I'm being asked to do in terms of concepts of the defense. I've matured mentally, and I've gained some good weight. I'm right where I should be, knowing I have tons of work left to do. I have high expectations, and I want to exceed those."

Calhoun doesn't like simulated sacks, but knows real deals only come in games. His first game kicks off Friday at Arizona, where he hopes to bear fruit from this training camp's labor.

"We have some really good tackles, but I do try to get home a lot," Calhoun said. "I'm not sure how much I'm doing that. We'll have to see how efficient I am in the regular season, when it really counts. If I can't finish, a good rush doesn't mean a thing.

"This first preseason game is a great opportunity for the young players to showcase their talents in a game situation. I'm excited and ready to go. I'm counting the days down now."

LB Ben Heeney

BAY AREA NEWS GROUP

Raiders' Heeney counts blessings after difficult off-season

By Jerry McDonald July 31, 2016

NAPA -- The ensuing months since the end of the 2015 season have taught linebacker Ben Heeney about both life and death.

Heeney, his fiancee Taylor and 6-month old son, Tate, were en route to church on Easter Sunday in his home state of Kansas when something random and remarkable happened.

"I hit a patch of ice, the car spun out and the oncoming traffic was coming right at me," Heeney said. "The whole right side of the car was demolished."

Heeney and Taylor walked away from the accident. Tate was taken to the hospital, checked out and given a clean bill of health.

"God had a plan for me that day," Heeney said.

A few days later, Heeney got word that Brandon Bourbon, a college teammate at Kansas, had dropped out of sight. Bourbon's body was eventually found in his van in Maries County, Kansas, his death listed as suicide.

"He was my best friend from college," Heeney said. "It was a difficult offseason, I count my blessings every day."

Heeney may have a heightened sense of perspective at age 23, but it would be inaccurate to say he's more motivated. A projected starter and defensive signal caller at middle linebacker, Heeney has long been known for nonstop effort.

As the Raiders completed their first padded practice of training camp Friday, linebacker Bruce Irvin, who signed as a free agent, sized up his new teammate.

"It's only practice, so I can only imagine what he's like in a game," Irvin said. "He's not the biggest guy, but he plays bigger than he is."

When the 2015 season ended, most checklists had the Raiders in the market for a classic middle linebacker, a thumper who would help stop the run.

Heeney, at 6-foot, 230 pounds, doesn't fit the mold in that way, but his style of play could well be a better fit for the way Ken Norton Jr. wants to play defense.

"He's smart, he's fast and he's relentless," Norton said. "He has a nose for the ball, very instinctive. He's always getting better. You can't get him out of the film room."

The Raiders released Curtis Lofton, a nine-game starter in 2015, and never made a move to get a middle linebacker in free agency or the draft. When training camp convened, Heeney was given the helmet with a green dot, meaning he'll be entrusted as the defensive signal caller, getting radio instructions from Norton.

Heeney's dilemma is a constant balancing act between the first instinct to be a heat-seeking missile and the voice in his head telling him to be patient and not overrun the play.

"There's a lot of times where I was overaggressive last year," Heeney said. "You definitely want the game to slow down as far as seeing your reads, but I like to play fast, go get the ball and make plays.

"You definitely want the game to slow down as far as seeing your reads, but I like to play fast, go get the ball and make plays," Heeney said.

The Easter crash was the second time Heeney escaped a potentially deadly situation. In high school, a propeller sliced his leg inches from an artery in a boating accident. Heeney recovered in six weeks, but still has numbness in his left leg in the thigh area.

Given all he's been through, Heeney realizes he's a lucky man.

"I've got a son, my beautiful fiancee and a baby girl on the way -- she's supposed to be here in about two weeks," Heeney said. "I've got a lot in my life. Hopefully I'll just keep moving forward."

WR Johnny Holton

SAN FRANCISCO CHRONICLE

Amari Cooper's friend, Johnny Holton, may surprise at Raiders' camp

By Vic Tafur August 4, 2016

Amari Cooper called it a "once-in-a-lifetime story. I never heard of anything like that until he did it."

The Raiders' receiver was talking about a childhood friend who didn't play high school football and was discovered by a junior college when he was playing in the park.

That same friend who was walking off the practice field in Napa.

Undrafted free-agent Johnny Holton.

Holton turned some heads with back-to-back deep catches in Monday's practice, just as he did in that Miami park five years ago.

"I was starting to think it was over for me and football, but I kept my faith," Holton said. "I still dreamed about playing in the NFL one day."

Holton is one of 11 kids, and because he didn't take high school seriously, anyway, he got a job working at a grocery store to help his mom make ends meet.

He loved football; he and his brother had played in the park with Cooper since they were 11, and he still played in a 7-on-7 flag-football league on weekends. "Our team was called ESPN," Holton said, smiling. "Lot of highlight plays."

A coach from the College of DuPage in Glen Ellyn, Ill., saw Holton in the park when he was in town to see another player. He liked the highlight plays.

With the door opened, Holton quickly took and passed the GED and scored 15 touchdowns for the Chaparrals in two seasons.

He transferred to Cincinnati and showed his big-play potential, averaging 19.4 yards per catch (46 for 892) and scoring 10 touchdowns in two seasons. Holton missed seven games last year with a hamstring injury and wasn't a coveted participant at the NFL combine.

Many teams flagged him as too skinny or too raw. The Chiefs even made him work out as a defensive back.

After the draft, Holton had offers from two teams — the Raiders and Lions — when he used a lifeline and phoned a friend.

"Of course, I gave him some advice," Cooper said. "I want him to be successful, so I pointed him in this direction."

Holton, who is two years older than Cooper, was leaning toward Oakland, anyway.

"I thought it would be good to team up with a friend," Holton said. "We were never on the same team growing up."

Cooper made the Pro Bowl in his rookie season last year, and Holton said that even at 11 years old, Cooper was a star.

"He was the real deal growing up, too," Holton said.

Cooper said Holton wasn't too shabby himself, and his friend already has shown the coaches his ability to beat defensive backs deep.

"He's made some great catches here," Cooper said. "He has qualities you look for in a receiver. No one can jam him at the line, and he's fast. He's developing nicely."

Holton followed up his nice breakout with a leaping catch Wednesday that got some oohs and aahs from the fans in attendance.

Raiders head coach Jack Del Rio said he heard the cheers for Holton, but added, "We'll learn more as we go." That's coach-speak for, "Don't ask me about a guy we may try to sneak onto the practice squad."

Making the 53-man roster will be tough, as Oakland is set at the first four receiver spots with Cooper, Michael Crabtree, Seth Roberts and Andre Holmes. Holton's chances would improve if he returned punts well, and he got his first look there Thursday.

He will keep grinding and honor the biggest piece of advice that Cooper gave him: "Never take a day off."

That won't be a problem for Holton.

"I am so blessed to be wearing the Silver and Black," Holton said. "I used to go to high school football games and just watch after I got off work. And now I am here."

RAIDERS.COM

Amari Johnny Holton, From Flag Football Talent To NFL Prospect

By Kyle Martin August 11, 2016

Oakland Raiders wide receiver Johnny Holton grew up in Miami, Florida, along with friend and fellow Raiders wide receiver Amari Cooper. Holton attended Coconut Grove High School as a teenager, but wasn't focused on playing football. His priorities were elsewhere. As one of 11 children in his family, he focused on helping around the house, "By me working, I was just trying to make money to support my family," said Holton.

Holton put his family first, above his own personal desires, and felt obligated to contribute to his household. Although Holton was preoccupied with being a quality family member, he did enjoy playing flag football recreationally at a local park.

Holton's potential stood out to a college scout who happened to witness him play and offered him a chance to develop his talent at the College of DuPage in Glen Ellyn, III. Recently, Cooper talked about watching Holton

play at the park and their relationship on 95.7 The Game and watching him play. "The park is right across the street from his house and there would always be flag football tournaments," said Cooper, "I would go out there and watch sometimes...there was a junior college coach watching him play and he was impressed."

During his time in Junior College, Holton helped his team get to eighth overall in the NJCAA rankings. He was also named to the First Team All-Midwest Football Conference back in 2012 and had 23 catches for 548 yards including eight touchdowns. From one stage to the next Holton continued to progress as a player.

Holton credits that part of what made him successful in college was his ability to make plays after the catch. "The games I played in I had a big impression, I was leading the nation with 27.1 yards per catch," Holton said. After playing College of DuPage for two years, he was swooped up by the University of Cincinnati. In both of his years spent with the Bearcats, he had five receiving touchdowns and could've had a 99-yard kick return touchdown had it not been called back due to a penalty.

Coming out of college as an undrafted free agent, Holton reached out to Cooper and asked for his advice on what he should do. "He just told me I'm good enough to play anywhere in the NFL, just look at my options," said Holton, "I decided I wanted to be close to him and thought I had an opportunity here [with the Raiders]."

So far through training camp, Holton has opened the eyes of his coaches and peers. He's flashed a lot of athleticism and speed, while making impressive plays. Holton is putting his best foot forward to try to join his friend Cooper in the receiving corps. With the Raiders first preseason game scheduled for tomorrow night against the Arizona Cardinals, Holton will have plenty of opportunities to show what he's capable of.

With the next chapter in Holton's story set to begin, he'll be an interesting player to watch going forward.

LB Bruce Irvin

SAN FRANCISCO CHRONICLE

Q&A: Bruce Irvin trying to take on Raiders' 'bully mentality'
By Vic Tafur

August 15, 2016

The number shines down on him just like the Napa sun.

"Fifteen sacks," Bruce Irvin said.

That's the number that Khalil Mack, Irvin's new teammate and opposite-end pass rusher, had for the Raiders last season.

"I hope they put three or four people on him and just let me run free," Irvin said, smiling.

Irvin is reunited with defensive coordinator Ken Norton Jr. after the Seahawks didn't pick up the fifth-year veteran's contract option. "I couldn't have been put in a better situation," Irvin said.

He sat down for a one-on-one interview after a recent training-camp practice. Among other things, he touched on leadership, being feared, Raiders tradition, Mack, his biggest surprise since joining the team and fights at training camp:

There has been a transfusion of new blood here with you, Sean Smith and Reggie Nelson on defense. What do you bring to the mix?

Irvin: Leadership. And not just talking about it, but leading by example. You have to get guys believing in one thing, and that's playing for each other. That, and try and get better every day.

When you guys take the field in the season opener against (New Orleans quarterback) Drew Brees, what do you want to be going through his mind when he looks across the field?

Irvin: Fear. We want to be feared. Not just on defense but as a team. We want to be physical and punish people. That's the biggest thing. We want people to look at the Raiders, and say, "That's a tough, nasty physical team. ... They're going to run the ball and they're going to play great defense."

Teams can take on the personalities of their coaches. Did you just describe Jack Del Rio and Ken a little bit?

Irvin: Definitely. They're a couple of bullies, and we're taking on that bully mentality. But that's just the Raiders, period. You look at the old teams here, and they would do a little extra after the play. It is what it is. That's the appearance you want to have, like you will do anything to win.

Did the young core of Mack, Derek Carr and Amari Cooper clinch it for you when you decided to sign here?

Irvin: It's a young team on the rise. And they added a lot of key pieces in the offseason. I looked at that, too. And playing in a familiar defense with one of the best players in the league in Khalil Mack.

What makes Mack special?

Irvin: Regardless of the success he's had his first two years in the league, he's always willing to learn, always willing to see it from my perspective or somebody else's. He is a very humble person who is going to continue to get better each and every year.

You mentioned the known things coming in. Anything surprise you about your teammates in the offseason workouts and camp?

Irvin: (Middle linebacker) Ben Heeney. I really like Ben. High-motor guy who's not very big but plays bigger than he is. One thing about Ben is he's going to leave it out there for you every play. I have a genuine appreciation for that.

A lot has been written about you and Ken. But you're also reunited with (linebacker) Malcolm Smith, who was the MVP of the Super Bowl you won in Seattle. Have you seen any changes in Malcolm?

Irvin: It's a new Malcolm, because he is getting an opportunity. He didn't get a lot of opportunities in Seattle. He's been given a chance to be a leader and big-time playmaker for us, and he is doing a great job at that.

Do you have a chip on your shoulder about how it ended in Seattle?

Irvin: That's water under the bridge. I could never thank (coach) Pete (Carroll) and (general manager) John (Schneider) enough for putting me in a great situation and helping me grow as a player and as a man. But it's time to move on. I feel like I didn't reach my full potential in Seattle, and I am going to take full advantage of that opportunity here.

You tweeted out that you didn't want teammates to read the clippings and believe the hype. But ... you peek a little, right?

Irvin: Yeah. ... It is always good to be talked about. You get tired of hearing about the other 31 teams. It's good to get loved on sometimes. But it doesn't mean anything. So remember that.

What's the secret to not losing it at training camp? Meetings all day, practices, having a roommate. ... How do you ease the grind?

Irvin: You have to go out of your way to make it fun, otherwise you'll be miserable. It's draining. So you have to crack a lot of jokes at each other's expense, shoot hoops ...

Who's the guy to beat in hoops?

Irvin: The defensive backs have a lot of shooters. We have shooting contests, 30 seconds for each guy to make as many as he can, each position group. The last three days, the defensive line has won. Me and Khalil, and Shilique Calhoun and Darius Latham can both shoot.

There have also been some boxing contests between some of your defensive teammates and guard Kelechi Osemele. Is that just part of the camp grind?

Irvin: That's just who he is. He's a physical, tough-nosed guy. We just have to get him to understand that we're all on the same team. You can't try and hurt your own guy. But he is on a new team. They may have practiced

differently in Baltimore	He's a good guy.	Going to be a	great player for u	is. Can't wait to see	e him out there in
the opener. Just another	Raiders bully.				

K Sebastian Janikowski

SPORTS ILLUSTRATED

Still standing: Sebastian Janikowski's unlikely path to Raiders royalty By Don Banks

June 22, 2016

OAKLAND — You hear him coming down the hall before you see him, and by the time he breezes into the room and slowly slides himself into a chair, you're already starting to get why everybody here in Raiders country seems to adore Sebastian Janikowski.

He wears a perpetual bemused smile and a cap turned backwards in his trademark fashion, the look of a guy who hasn't had a real worry in years. At 38, and entering his 17th season as an NFL kicker, there are, to be sure, a few lines on his round, jowly face these days. But he laughs easily and often, and appears quite comfortable in his weathered skin. With more than a hint of his thick Polish accent still present, a playful manner that never goes out of style, and that Hall of Fame nickname, the man they affectionately call "Seabass" is regarded as royalty around the Raiders' complex. He's a walking, talking (and kicking) Oakland institution.

"He's one of my favorite teammates I've ever had, he really is," Raiders third-year quarterback Derek Carr says. "He's got such a good heart. I talk to him every morning, and he sits behind me at every team meeting. He means the world to me."

"He's the guy around here," says Oakland fullback Marcel Reece, a teammate of Janikowski's since 2008. "We treat him like he's one of one. An original. A living legend. He's been here so long he's like a statue in front of the building. But he's one of the greatest people I've met in football, and he's a warrior."

Adds veteran Raiders offensive tackle Donald Penn: "Who doesn't love Seabass? He's like a fixture here. I would love to give him a fairy tale ending, to see him go out with the Raiders on top. But knowing Seabass, he's probably still got at least three more years in him."

The mind boggles at the thought, but it's been 16-plus years since strong-willed Raiders owner Al Davis stunned the NFL world and elicited howls of derision by taking Janikowski 17th overall out of Florida State in the 2000 draft, the first kicker selected in the first round of a non-supplemental draft since the Saints' failed Russell Erxleben experiment in 1979. But who's laughing now, with the colorful and cannon-legged Janikowski about to give Oakland a 17th season of production in return for that gutsy No. 17 pick? How many clubs ever realize that rich of a return on a draft investment?

"I think it's a hell of a return," says Janikowski, as blunt as ever. "I'm still going strong. I don't know how many guys are even still playing from the Class of 2000 draft. I think I'm the only one." (Well, there is that Tom Brady character, too, along with Janikowski's old teammate Shane Lechler.) "Everybody was like, 'What's Al Davis doing?' But hey, 17 years later and I'm still kicking, so they did something right."

Not only is he still kicking, but for the majority of his first 16 seasons as a Raider, Janikowski was arguably Oakland's best player and only real star attraction, a beacon of steady production amid the franchise's long, painful stretch of ineptitude. And yet after all these years, how is it that we hear so little about Janikowski,

maybe the most underappreciated great player in recent NFL history? Chalk it up perhaps to Oakland's desultory decade-plus of putrid play.

After reaching the playoffs in each of Janikowski's first three seasons, capped by that Super Bowl trip at the end of the 2002 season, the Raiders are mired in a 13-year postseason drought that trails only Buffalo's 16-year odyssey of frustration. In 10 of those seasons, Oakland mustered five or fewer wins, topping out at 8–8 in both '10 and '11. Unless No. 11 was taking the field to bang home another long-distance kick, the Silver and Black have rarely been worth watching.

"We've lost some games, that's true," Janikowski says. "After my first three years, when we went to the playoffs and the Super Bowl, in my mind, it was like, that's how it works. Every year, playoffs. Then 13 years later, still no playoffs, and suddenly you're in the desert. You're at home watching the damn playoffs and everybody else is playing in them. You're like, 'Man, we should be in it. We should be out there.' But I think that's going to change soon."

There is finally legitimate hope in Oakland after last season's four-game improvement to 7–9, and Janikowski is dying to kick for a winner again. His 252 career games are more than any other Raider has ever appeared in, and his powerful left leg is the stuff of legend, responsible for 385 field goals in 480 career tries (80.2%) and NFL records like longest overtime field goal (57 yards in 2008), most 50-yard-plus field goals in a game (three in '11), and most 60-yard-plus field goals in a career (two, tying him with Morten Andersen).

All that he lacks at this point is that amplifying blast of late-career glory that would come with team success, giving even greater meaning to his impressive statistical accomplishment and his revered status as the Raiders' long-time survivor, the sole remaining link to Oakland's last Super Bowl team.

It's easy to forget from the vantage point of 2016, now that he's a solid citizen and beloved member of the organization and Oakland community, but there were times early on when Janikowski's career seemed to be going off the rails, destined to end almost before it began.

"No way he was going to make it this long"

Back in 2000 and '01, Janikowski's catchy nickname was more likely to elicit eye rolls than smiles, especially for then Raiders coach Jon Gruden, who grew exasperated with his kicker's inconsistency and his insatiable love of the party scene.

With that gaudy first-round target on his back, Janikowski was supposed to come in and immediately shore up Oakland's bedeviled kicking game, which in 1999 saw free-agent signee Michael Husted struggle mightily before being released after 13 games. Davis is said to have pinpointed a half-dozen games in '99 that were lost in part due to kicking failures (Oakland finished 8–8), and thus decided to go big and bold in the 2000 draft, selecting both Janikowski and Lechler, the big-legged Texas A&M punter who went in the fifth round.

But the pressure of kicking in the NFL nearly broke Janikowski, a two-time All-America selection at Florida State. He was just 22 of 32 in field goals that season (68.8%), and struggles with injuries (a case of cellulitis cost him two games) and his shaky transition to the longer pro season made his debut an endurance test he nearly flunked. He missed seven of his first 13 field goal tries in 2000.

"It was rough, the whole season," Janikowski says. "I was nervous as hell. I didn't know what to expect. And because I was a first-round pick, the spotlight is on you. You want to show the guys you were worth that pick, but you've got to be perfect. I was a young guy coming out and dealing with a lot of problems. I had off-field

issues in college and all that stuff, and there's so much pressure on you that sometimes you think maybe I should have just gone in the fourth round."

Those "off-field issues" at FSU, including a pair of bar fights, followed Janikowski to the NFL, where a string of incidents highlighted his immaturity and obvious issues with drugs and alcohol. Early in his Raiders career, Janikowski's behavior was erratic enough to pose a serious public relations problem for the organization, the type rarely caused by kickers. Two months after being drafted, he was arrested on suspicion of felony possession of the date-rape drug GHB (he was later found not guilty), and in October 2001 he needed to be taken to the hospital to close a cut on his face after passing out in a San Francisco nightclub where some witnesses had said they saw him take the drug. In June 2002, he was charged with reckless driving in Tallahassee, and he was arrested in October of that year on a drunken driving charge, serving three years of probation after pleading no contest.

Still months shy of his 25th birthday, Janikowski was already at a crossroads in his career, which was beginning to be defined by his off-field problems. He has credited that drunk driving arrest in 2002 as being the impetus he needed to make real changes in his behavior, and his career began to flourish after he got his drinking under control.

"I definitely went through some stuff," Janikowski says. "I stuck with the Raiders and they stuck with me. My life now is not what it used to be back in the day. I mellowed a long time ago. I've got family, my kids [twin girls], they're going to be four in September. You grow up, you move on. I still have fun, but now it's with my kids. Back in the day, I'd be out somewhere on the street."

Back in the day, Raiders Hall of Fame receiver Tim Brown didn't give Janikowski much of a chance of making it to year seven in the NFL, let alone year 17. He marvels at Janikowski's ability to re-write the narrative of his career.

"I'm shocked that he's made it this far, because I thought there was no way he was going to make it this long in the league," says Brown, who played with the kicker from 2000 to '03. "It's always amazing when I see Seabass now and see how much of a gentleman he is and how he talks about his wife and kids. My first reaction was, 'Oh, my God, his poor wife.' But I realize he's a different man, he's a changed man. He had a lot of pressure on him when he first got to Oakland, and I don't think he was handling it very well. And his way of handling things was to go out and do more of what he had been doing the night before. That was the big issue."

Because his teammates were well aware of his partying lifestyle, Janikowski often didn't receive the benefit of the doubt if he missed a kick or struggled through an off day.

"When mistakes happen, and everybody knows you've been out partying all night and you've been out doing all this crazy stuff, then people are not going to believe you're taking this thing seriously," Brown says. "I know there were several times when he missed field goals in games, and you heard guys wondering on the sideline, 'Well, yeah, he shouldn't have been out last night or Friday night, whatever.'

"I just think he was so talented as a kicker, he always felt like he was going to be O.K. He didn't believe in that karma thing. For a few years he just had a reputation that he just didn't care much about what was going on. Now, he would tell you he cared, and it's not like he didn't work hard in practice. But at the same time, he was working just as hard off the field on all that other stuff."

Lechler, now entering his fourth season with the Texans, was Janikowski's running partner early on, and he has seen the full arc of his friend and ex-teammate's journey from near calamity to respectability. To be young

with too much disposable income and time on your hands in the NFL has long been a recipe for trouble, and Janikowski consistently found it.

"Bass came a long way, and everybody knows the Florida State stories, how [coach Bobby Bowden] treated him and gave him a long leash down there," says Lechler, who held for Janikowski at the 2000 NFL scouting combine and then throughout their 13 seasons together in Oakland. "But once we got to the NFL, and I even lived with him my first two years, I mean, we had some moments where you'd wake up the next morning like, 'Man, we've gotta quit this, you know? We've got to start focusing just on football.' Thank God there wasn't a whole lot of social media at the time and stuff like that."

In those days, Janikowski the partier was every bit as adept as Janikowski the kicker, Lechler recalls. Not that it was a sustainable career trajectory.

"It wasn't like we were out raising hell every night, but we had our times," Lechler says. "I get asked the question all the time: 'I bet that was crazy running with Seabass,' and I'm always like, 'Yeah, it was crazy, maybe like three nights a month. The rest of the time he was fine, just normal stuff. But we had a good time, and Bass of all people, he can have just as good a time as anybody you can find in this world. He can be a blast."

Janikowski has almost started to look like the old pirate in the Raiders' logo over the years—sans eye patch—but he's a 6' 1", 265-pound softie at heart, according to Lechler.

"He's a guy I would say that 90% of NFL fans would love to hang out with," Lechler says. "And I wish they all could, because for one it would get the bad reputation out of people's heads. He'll go and have a few beers with you, and he'll maybe miss a curfew now and then. But if you get to know deep down what the guy's like, he's a guy you'll want to be your friend, I promise you."

"There was nobody in the game better, and we knew it"

About the nickname: Janikowski came into the league with several monikers, but Seabass is the one that endured. He can tell you the wonderfully straightforward story behind it.

"Seabass is the best nickname, and it's stuck since [former FSU star receiver] Peter Warrick back in college," Janikowski says. "He said Sebastian was so long for him that he didn't want to say it. So he started calling me Seabass at Florida State and it stuck with me. That's all I'm ever called. I should [trademark] it."

If Janikowski does have a trademark of sorts, it's for playing with the psyche of the opposing team in pregame warmups. His booming left leg was always his trump card.

"This is how we approached every pregame warmup: No matter what, wherever their kicker kicked a field goal from, we went five yards further than them and kicked," Lechler says. "If we were in Denver, with that light air, we'd get back in the 68-69-70-yard range just to kind of get the upper edge in the mind games. I never even had to ask him, 'Where do you want to kick the next one from?' I just went five yards further than where the opposing kicker just kicked from, and that's where we lined up."

When it calls for classic Seabass stories, the ones that show him at his most colorful and quirkiest, Lechler is a human Wikipedia page. They didn't just live together those first two years in the NFL, they were practically inseparable as friends and fellow elite kickers. They were very, very good for a team that was usually very, very bad, and they shared that bond proudly.

"There was a stretch of four or five years there where there was nobody in the game better, and we knew it," says Lechler, who went to seven Pro Bowls in his Oakland tenure. "We kind of had the same, I guess you'd say, attitude about toward the game. There was just a chemistry and approach to football that we shared. And we are both competitive as hell."

Not that there weren't annoying little differences between them that cropped up at regular intervals. Like on their rides together to Raiders home games, when Janikowski always insisted upon driving.

"I rode with Bass in his car to every home game we ever played together, and his music that he likes is way different than mine," Lechler says. "He's a big techno guy and I'm straight country. When we were riding, I'd get at least one of my songs in, but he'd never listen to one of mine as we were actually pulling into the stadium parking lot. Never once. It had to be his music."

Kickers can be somewhat eccentric by nature, of course, and Janikowski developed more than a few idiosyncrasies, some of which drove his punter a little nuts.

"He had two things that bothered me," Lechler says. "One, he wrote his number, No. 11, on his hat 11 times. It made every hat look awful. It just ruined every hat. I'd be like, 'They just gave you that thing.' I don't why, but I like hats and that bugged me that he did that same thing every time. And it was No. 11, so it looked just like tally marks all over the hat. I'd be like, 'What are you doing, man?'

"Then the other thing was no matter what kind of shape the kicking balls were in that day, he yelled at the ballboys. I actually told the ballboys, 'Hey, listen, this is part of his routine. Those balls are probably the best balls I've kicked in five years, but he's going to yell at you. I don't care what you throw out there.' It's just what he does."

As it turns out, Janikowski and Lechler don't even agree when it comes to picking the biggest or best kick of Seabass's storied career. Janikowski goes with his 57-yard game-winner in overtime to beat Brett Favre and the visiting Jets in October 2008, the longest OT field goal in NFL history.

"[Raiders coach Tom Cable] looked at me and said 'Go win it,' like he really believed in me," Janikowski says.
"But if I don't make that field goal, they were in such good field position that they could have made one play and they win it."

Lechler has a different perspective. He's convinced the 61-yarder that Janikowski somehow nailed in terrible conditions in Cleveland in December 2009 was his finest moment, even if it came in a 23–9 Raiders loss.

"The Jets kick was a big-time kick, but the 61-yarder in Cleveland in the snow, that was the best kick of his NFL career," Lechler says. "I mean, the wind's blowing and it's kind of snowy mix, and it cold and miserable, just typical Cleveland in December. It's one of the only times I ever jogged out there and thought, 'He ain't got a chance to make this one.' But I put it down and he split the uprights, and I'm like, 'Holy s---.'"

Going unselected by both, curiously, was the league-record-tying 63-yarder Janikowski converted at the end of the first half on a Monday night in Denver in September 2011, a mark since broken by the Broncos' Matt Prater, who hit a 64-yarder in '13.

"He couldn't pick that one, because he mishit the 63-yarder in Denver," Lechler said. "He didn't even get it good."

Adds Janikowski: "I didn't even really hit it hard, because in Denver with the elevation, you don't have to. I can't even imagine what the record might be if I got to play my whole career in Denver. Seventy yards? I think so, I mean, I've got to say it."

But perhaps the quintessential Janikowski highlight, the one that captures him in all his one-of-a-kind glory, took place in Kansas City's Arrowhead Stadium on Christmas Eve 2011. The Chiefs and Raiders were tied 13–13 in overtime, but Oakland was driving for the game-winning field goal try. Then a Chiefs fan unwisely tried to get into Janikowski's head. Or thereabouts.

"We're warming up on the sideline, and in Kansas City the stands are like right on top of the visiting sideline, and there's really no room to warm up," Lechler says. "All of a sudden this big dude throws like a chili cheese nacho and hits Seabass pretty much right in the numbers. And we're in our white road jerseys. It's like right on his stomach. Now, he's not a fat guy, but to have chili and cheese on you in a white uniform, when you're built like that, it's not a good look.

"So now he stopped warming up because he was pissed off at the guy, and I'm like, 'Great, now he's mad at this guy and distracted, we're not going to make this kick.' He's got the trainers trying to get all that s--- off him and they're spraying water on it. So now we go out there, and it's not a deep kick [36 yards], and boom, he kicked it, gives me a quick high five, and then sprints right back to the warmup spot, right to that guy. I don't know what he said over there but I can imagine what he said. I didn't see him again until the locker room. That was a great moment right there. That was a fun one."

"I wouldn't want to be the next first-round kicker"

Sixteen years after the Raiders rolled the dice on Janikowski in the first round, there was an echo of their bold pick when the Buccaneers chose another Florida State kicker, Roberto Aguayo, in the second round with pick No. 59. That's the highest selection used on a kicker since the Jets took Ohio State's Mike Nugent in the second round in 2005 at No. 47. In the selection of Aguayo, the Bucs seemingly gave a vindicating nod to Seabass's long and prolific career.

"Yeah, I'm still doing it, and if the Bucs get what the Raiders got out of me, that's a great pick," Janikowski says. "I still watch Florida State a lot, and he's going to turn out to be one of the greatest kickers. I think he's going to have a hell of a career, but I know how much pressure he's under."

Though Oakland once again has Italian-born kicker Giorgio Tavecchio on the roster and slated to compete with Janikowski in camp, there's no sense that Seabass is in any real roster jeopardy, even with his pricey-for-a-kicker \$3.96 million salary cap number and two years left on his contract. Janikowski seems energized by the Raiders' return to competitiveness, and for the past two years he has taken part in Oakland's off-season program at coach Jack Del Rio's behest, rather than stay home in Florida until training camp, as was his custom.

He paces himself now, and tries to be smarter about his conditioning and kicking load, but he talks openly about his desire to kick into his mid-40s, as legendary kickers such as Jan Stenerud, Morten Andersen, Gary Anderson and Adam Vinatieri have done.

"I'm not even close to being done, the way I feel," Janikowski said. "I have always believed I have the potential to kick as long as I want to kick. I still feel good, and I still love running out there on the field and being under pressure, hearing the fans. Whether they're booing you or screaming for you, I just love it."

Just ahead on his career radar screen is the NFL record for most 50-yard-plus field goals, which he currently holds along with longtime Lions kicker Jason Hanson. Janikowski has made 52 such kicks, on a whopping 92 attempts, and he did it without ever playing in a climate-controlled dome, as Hanson did for his entire career in Detroit. Remember that when his Hall of Fame candidacy is being bantered about.

"Keep in mind, he's been kicking for 16 years outdoors in a stadium that's below sea level, and playing up to four home games a year on a field that still has infield dirt with the A's playing there," says Lechler, who is still punting as he approaches 40 in August. "And he's still top five in the game. He's done it at a high level in a place where it's not groomed for success. To hold on for all that time in Oakland, my hat's off to him. Could anybody else have done that? I don't know."

Those who know him best say Janikowski is fiercely proud, still driven by any slight, both real and imagined, and after being burned by friends as far back as his college days, he has always had difficulty trusting others. He may still be wary, but he's not wearied. And toward the end of his long, sometimes strange trip in the NFL, Seabass has become both a mainstay and an unlikely icon in Oakland, as admired for his perseverance as he is for his production as a Raider.

He revels in being Seabass, and it's not hard to notice that just being in his company puts the people around him in a good mood. If there's a gravitational center in the Oakland locker room, it's wherever No. 11 happens to be standing. In uniform, he's as relaxed and comfortable as an old shoe. Providing it's on his left foot, and laced up tight for kicking.

"We love the guy around here," Penn says. "And I know this, I wouldn't want to be the next first-round kicker to come into this league. Because that guy's got a lot to live up to after Seabass."

P Marquette King

THE NEW YORKER

Marquette King Is the N.F.L.'s Only Black Punter. How Come? By Carvell Wallace February 5, 2016

Marquette King remembers being astonished the first time he stepped onto an N.F.L. field. Even though it was only preseason, there seemed to be about a million more people in the stands than he had ever seen at his tiny alma mater, Fort Valley State University, in Georgia. Trying to remain calm, he kept his head down, and cast his eyes safely on the grass at his feet.

He jogged to the line of scrimmage, hoping to look like he belonged. He wasn't just playing football, he was competing for a job. And even though he had experienced success at every stage of his career, had excelled at tryouts, had dominated pro-days, and impressed scouts who appraised him quietly from behind visors and sunglasses, he knew how merciless N.F.L. camps were for unproven rookies. You could have been the best at every place you played. You could sweat, and bleed, and run yourself ragged, giving every ounce and pushing far beyond your own limitations, and still, at the end of the day, an assistant might greet you at your locker with a sombre look and the words no hopeful wants to hear: "Come with me. And bring your playbook."

King knew that if he failed to execute the next fifteen to twenty seconds of his life with absolute perfection, this could be his last chance to play professional football. As he had done countless times before, he lined up at his spot and prepared to yell out the snap count. But before he could open his mouth, a player on the opposing team, the Dallas Cowboys, took one look at him and shouted.

"A black punter?! It's a fake! It's a fake!"

The opposing players, equally eager to impress their coaches by seeming on top of every nuance of the game, scrambled into new positions, King told me, guarding against the possibility that this black guy, inexplicably lined up at the whitest of N.F.L. positions, was really some backup quarterback or receiver—a speedster who would fake a kick and instead run for the first down, catching their whole defense unaware. Clearly some trickery was afoot.

For King, it was a gift. He actually laughed out loud. Even black players didn't believe that he was a punter. It wasn't the first time he had been viewed with suspicion, and the comedy of the situation calmed his nerves.

He called for the snap, took three precise steps, and dropped the ball perfectly toward his rising right leg. The ball, as it did nearly every time, rocketed into the air, nearly disappearing in the late afternoon sun. He was knocked to the ground as he finished his kick, but when he got back up, the ball was still in the air and his teammates were pounding him on the back.

Ask anyone who knows the N.F.L. well and they will tell you that the twenty-seven-year-old Oakland Raider Marquette King is one of the most impressive punters in professional football. Videos of his performances at kicking camps have almost mythic status among special-teams devotees. And he has increased his consistency each of the three seasons he's played, gradually mastering a precision with his kicking to match his tremendous power.

"Marquette King has one of the purest, strongest legs in the league," John Middlekauff, an Oakland sportsradio host and former N.F.L. scout, told me. Much of the positive reaction to King has centered on his obvious strength.

The performance of punters is judged by two principal measurements: distance and hang time. Hang time is crucial, because the longer a ball stays in the air, the more time the defending team has to get down field to guard against a return. While a typical N.F.L. punt will last about four and a half seconds in the air, King, in workouts, has reached the unthinkable mark of 5.85 seconds. He does well with distance, too: his longest punt in a game is seventy yards, managed against the Ravens, and footage exists of him kicking as far as eighty-seven yards in practices.

King spends considerable time in the weight room, a place not necessarily frequented by members of the kicking squad, and his collegiate forty-yard dash time was less than two-tenths of a second behind that of his team's fastest runner, the wide receiver Amari Cooper.

The joke about punters is that they usually look like someone from the accounting department who accidentally ended up on the team—in other words, like a pasty white guy who improbably found himself in the company of football men. King has the opposite effect: he is an athletic black man in a spot usually reserved for pasty white guys. It would probably be uncomfortable, if he weren't so used to being different.

King grew up in Macon, Georgia, and like a lot of kids his initial attraction to football was visual. He now lives an hour's drive away from where he plays and practices with his team—a distance he chose so that he can decompress before he gets home—and he told me the story of his childhood as we sat on the sofa in his underfurnished Bay Area apartment.

In middle school, he would watch one of his mom's friend's sons play football and admire the uniforms and the shiny helmets. His mother, concerned about injuries and academics, would not yet let him play, but King began training on his own, doing two-mile runs around his neighborhood with dreams of being a receiver.

Two years later, he made his high-school team—and quickly decided that after-school practices and position-specific training were not enough to fill his insistent appetite for improvement. Weekend days were spent walking around his neighborhood with a football and a set of cones that he could use to practice receiving routes. He tried to get quarterbacks, receivers, and other teammates to join him for these extra sessions, but he found that most kids, even the athletes, preferred to spend their free time watching TV or playing video games.

When he got bored, he would kick, and he soon became fond of watching the ball rocket off of his foot and into the air. He began to challenge himself. Could he kick it over this ditch? Could he kick it over this tree? He got his parents to measure how long he could keep the ball in the air. He didn't know yet about hang time and drop technique. He wasn't thinking of it as a potential career. He just liked being really good at it, and getting better.

He experimented with different techniques. One day, he said, not long after he began kicking, he was playing football with friends and a pass was thrown way out of bounds. King went to retrieve it, but instead of throwing it back, he kicked it. "Damn!" came the response. "Do that shit again!" Eventually the game devolved into neighborhood kids just trying to field King's explosive punts.

A new coach took over his team during junior year, and King told him about his kicking. The coach made him the team's kicker, though King continued to play receiver as well. During his senior year, a friend mentioned offhandedly that he could get paid to kick. King says he legitimately thought the guy was making fun of him.

After high school, he went to Fort Valley State, a small historically black college thirty miles from home. He didn't play at all in his freshman year, and had trouble finding time for himself at receiver, competing against more skilled players at the position. Eventually he was told flat out by the coaching staff that if he wanted to keep his scholarship, he had to kick.

Punters don't run as fast or lift as many weights as other football players do. They don't tackle or block. They can't make big hits or game-winning plays. In a football culture that prizes strength, speed, toughness, and, to some degree, violence, a guy whom you can't even touch in a game without being penalized ordinarily commands little respect in the locker room.

He may as well be a professional darts player hanging at the gym with a bunch of M.M.A. fighters. But King either didn't notice this or didn't care; the same internal mechanisms that had him out alone on Saturday afternoons with a football and a bunch of cones while most other kids his age were playing Madden now induced him to throw himself completely into kicking with little regard for ego or social standing. He was simply enamored of the feeling of success when he booted a big one.

When he had bad games, he was known to stay in the stadium long after his friends and family had gone home, putting on a pair of headphones and kicking ball after ball well into the night. Assistant coaches eventually forbade him from staying late, not so much to protect his leg, but because his obsessive work kept them from getting on with their own lives. As King recalls, he responded by surreptitiously finding out where the light box to the stadium was and learning how to break into the weight room after hours.

Before his junior year, he received an invite to Kohl's National Elite kicking camp, a proving ground and showcase for the most promising collegiate kickers, punters, and long snappers in the country. So he got on an airplane for the first time in his life and travelled to Wisconsin, which is where the Legend of Marquette King was born.

His final kicks of the weekend are immortalized in a YouTube video; screams of shock and amazement can be heard as soon as the ball comes off his foot. Word began to spread among the tightly knit kicking community and eventually among N.F.L. executives.

After graduating, he was invited to Raiders camp, where he impressed coaches so much that, despite injuring his foot during the preseason, he was given an unlikely roster spot, and placed on injured reserve for the 2012 season. The next year, he beat out veteran Chris Kluwe in camp, and was given the team's starting job. He became the only black punter in the league, and just the fifth black man in the history of the N.F.L. to be a specialist at the position.

It is difficult to explain why African-American punters are practically unheard of in a league that at any given moment is roughly two-thirds black. It seems possible that many scouts haven't even considered the question.

"Honestly," John Middlekauff said when I asked him about the subject, "I hadn't ever thought of it in those terms. I just think most guys, most talented players, when you grow up wanting to play football, obviously kicker and punter are the last two things you want to do ... and if you are the kicker or punter, and you're the best player on the team, then that means you're also quarterback or running back. You're just also athletic, and you don't necessarily want to do that as you try to get a scholarship to go to college."

What's implied in this, of course, is that punter is not a position you choose, but one you get stuck with because you are not fast enough or strong enough to play elsewhere on the field. The other assumption here is that black football players always have better speed and strength than their white counterparts.

Greg Coleman has a slightly different theory. Coleman was the first black man to play exclusively at punter in the N.F.L. He retired in 1988, and is now a sideline reporter for the Minnesota Vikings. Few punters, Coleman told me over the phone, make N.F.L. teams in their first year after college. They have to keep honing their craft and take another shot at it the following season, and maybe the season after that.

"So if they don't have the support, the financial support, from family to keep training, to maintain that lifestyle, to sustain them for a year, or maybe even two, it's going to be difficult for them to continue."

Perhaps more than all other players, kickers are technical specialists. They have to train early and exclusively at their craft to have a shot at a professional team. Camps can cost as much as four thousand dollars for a week of private lessons and film studies, and even with such training, an N.F.L. career will remain a statistical improbability.

There are thirty-two teams in the league, and they each typically employ one player at placekicker and one at punter. There are, then, about sixty-four jobs to be divided among thousands of kids who train for this one thing. Kickers commonly earn more than two million dollars per year, and they rarely suffer the kind of high-speed collisions endured by those at other positions. At any given time, the oldest player in the league is almost always a kicker. (Currently it's Adam Vinatieri, the forty-three-year old placekicker for the Indianapolis Colts. Morton Andersen, a placekicker for multiple teams, had a career that lasted twenty-five years, an astonishing number when you consider that the average career, according to the N.F.L. Players Association, lasts a little over three years.)

All of this helps explain why a lucrative cottage industry has sprung up catering to parents looking for a way to help their kids pursue N.F.L. dreams by becoming kickers. The Web site for Kohl's Kicking lists more than a hundred and fifty camps scheduled for 2016, and a quick Google search will point you to similar camps that make tremendous promises for the futures of young kickers.

For such an experience, families and loved ones can expect to pay anywhere between three hundred and twenty-five dollars and six hundred dollars per day for attendance, a price tag that does not include travel, merchandise, instructional DVDs, equipment, or other extras. And yet this is a typical path for a young N.F.L. kicker. Which makes King even more of an outlier.

He taught himself, and was invited to his first camp free of charge in his senior year of college. But for those not possessed of his astounding drive and talent, the very possibility of a career in kicking or punting is tied to the financial means of your family. In other words, if you want to play this position, with its low physical impact, you have to be able to afford it.

Greg Coleman came along before the rise of specialized kicking camps. He was drafted in 1976, by the Cincinnati Bengals, and though he exclusively punted in college, he was expected, at the Bengals camp, to try out for receiver and running back spots before kicking. He balked at this, but, being an unsigned rookie, he had little leverage. As he describes it, when he finally got around to taking kicking reps in front of coaches, he was winded and consequently underperformed, thus losing his chance. He was cut before the season began.

He took a job teaching high-school history, in Florida, but maintained a practice routine, learning more about both the craft of kicking and the business of the N.F.L. He got another shot the next year, signing with the Cleveland Browns on January 1, 1977. Cleveland coach Forrest Gregg, like the Bengals coaches before him,

wanted to use Coleman as a running back, but the young kicker, now a year wiser, took a stand: he told his coach to either let him kick exclusively or cut him from the team. Gregg gave him his chance.

The next year, though, Gregg was fired, and Coleman was let go, replaced by a younger, white draft pick. By week nine of the ensuing season, Coleman was still living in Cleveland, out of work, and his wife was pregnant. Then he got a call from the Minnesota Vikings. He spent the next nine years punting in Minneapolis, racking up impressive numbers in his career as a precision punter.

Not everyone was happy to see him on the field.

"For a long time," he told me, "I kept my helmet on, hoping folks would think I was a dark-skinned white boy. You got stuff thrown at you. The adjectives that were hurled ... monkey. The N-word."

It's remarkable to hear stories that evoke Jackie Robinson integrating baseball in the fifties from a football player who's talking about 1978. Some of the same fans shouting racial epithets at Greg Coleman were cheering for the black running backs and receivers on their own teams. It wasn't a question of integration in football; it was merely the sight of a black man taking space where a white man should be.

"It's something that I have not talked about a whole lot," Coleman said, "even after all of these years."

Coleman is from a generation that was largely taught to handle racism with a quiet dignity. Keep your chin up, and your mouth shut. Do better than they expect you to and silence them with your greatness.

But when he does open up, as he did in a short video he recorded for the Vikings, the pain is very much on the surface. In the video, he talks about the time his black Pee Wee football team won the city championship—the team, remarkably, featured four future N.F.L. players—and was nonetheless denied the chance to compete in the state's Gator Bowl. Even as a man who prides himself on inner strength, it is clear that being excluded as a nine-year-old because he was born black is a pain that is simply too severe to get over.

Whether or not anyone wants to talk about it, there are races attached to some positions in sports. Running backs and cornerbacks are typically black. Punter, kicker, and quarterback tend to be seen as white positions. Like many aspects of race in 2016, this is changing, but in uneven ways.

When Super Bowl 50 begins, Cam Newton will become just the sixth black quarterback to start in the N.F.L. Championship Game. What explains this? Is it a lack of ability to read defenses and study playbooks on the part of African-Americans? Or is it because the preparation, training, and cultural markers associated with the quarterback position have historically been inaccessible to aspiring black athletes? If the latter is true, then the six men that have achieved this have done so by walking a path that defies probability.

The same may be said of black punters. If being an N.F.L. punter can be a lonely proposition, then being a black N.F.L. punter can be a downright desolate one. This may be one reason why, despite the relative longevity and safety of the position, so few African-American players have taken up the mantle. Even in a league that prizes mental toughness, the feat requires a whole other degree of it, one that enables you not only to compete with others but with yourself, with systems, and with isolation. You have to be, as John Middlekauff puts it, "A different type of guy."

It is, in some respects, a familiar story. As racism becomes more difficult to explicitly identify, it becomes more impossible to challenge. How can anyone complain that racism is connected to the dearth of black punters in the N.F.L. when there are black coaches and general managers? When no one has thrown cups of beer at Marquette King or called him the N-word as he took the field?

Still, the story of his journey to the position is one of a man overcoming remarkable odds through sheer force of will. And while it would be difficult to argue that those odds had nothing to do with his race, the fact that he did overcome them lends an ironic credence, for some, to the idea that race no longer need hinder anyone's success; that all anyone needs to do is what Marquette King and Greg Coleman did—which is to say, the near impossible. This narrative holds particular sway in professional sports, which rely so heavily on extreme discipline and the mythology of the self-made warrior.

Marquette King, meanwhile, is entering a contract year. He made a little over one and a half million dollars in 2015, which places him squarely in the middle of the pack of punter salaries. Still, it is quite a come-up for a kid from Macon, who, as he tells it, had not really heard of the Oakland Raiders before they contacted him.

Despite his stalwart performance and reputation, at the time of this writing, no word has come from the Raiders front office on a long-term deal. It is not unusual for teams to finish managing the heftier contracts of position players against the salary cap before getting around to the punters; most observers seem convinced that he'll be well taken care of.

He may be on the verge of becoming a wealthy man, and, if he can remain healthy, a long, perhaps even legendary career is not out of the question. But no matter what happens, it's difficult to imagine him changing much. He has been single-minded for most of his life. He does not live extravagantly, and his studio apartment looks like it could belong to any twenty-seven-year-old guy with a decent job. There's a TV, some football mementos, a couple of places to sit. The only things on the walls are a few pictures of himself, in games; a handful of jerseys held up with thumbtacks; and a dry-erase board, on which he has written, in careful print, every single one of his goals for the 2016 season.

DL Darius Latham

BAY AREA NEWS GROUP

Latham taking advantage of his undrafted opportunity

By Jimmy Durkin August 22, 2016

ALAMEDA — Darius Latham never imagined not hearing his name called when he declared for the NFL draft following his junior season at Indiana.

"I probably would've stayed in school," Latham, the Raiders' rookie defensive tackle, said of the idea of him not being among the 253 draftees.

Latham was a projected late-round pick after a three-year Indiana career saw him accumulate 81 tackles and 7.5 sacks. But he didn't help his draft stock with a March arrest for operating a vehicle while intoxicated.

After being passed over, the 6-foot-5, 305-pound Latham had interest from several teams.

"I got a lot of calls, but I pretty much had my mind made up where I was going to go," Latham said.

The Raiders love versatile players on their defensive line, guys who can line up as a 5 technique (on the outside shoulder of the offensive tackle), 3 technique (in between the offensive guard and tackle) and nose (head up on the center). That fits Latham's game.

"I don't like being a one-dimensional player," he said. "I like being able to play on edges, get down and dirty in the trenches like 3 technique and nose, taking on combos and double teams. It's just a good look to be able to put those type of plays on film."

Latham played a team-high 37 snaps in last week's exhibition loss to the Green Bay Packers. Through two weeks of the preseason, the website Pro Football Focus has graded Latham as the top rookie defensive/nose tackle in the league — ahead of all 21 defensive tackles that were drafted.

"He's strong," Raiders defensive line coach Jethro Franklin said of Latham. "He plays with good pad level. He's got a little pass rush. He's still got work to do. Just take it day by day, continue to work the fundamentals and be disciplined in everything we do and see where it takes him from there."

Latham got valuable experience against the Packers when he rotated in with the starting defense during the first half. That allowed him to not only play alongside Raiders starters such as Khalil Mack, but go up against Green Bay's first-string offensive line.

"That's always good for him," Franklin said. "It's just part of the process. Guys periodically will have that opportunity. He's definitely earned it. He's just got to continue to build from that and get better."

The Raiders have an opening and need for some defensive line help with Mario Edwards Jr. sidelined for a few weeks with a hip injury. Latham said that hasn't changed his approach.

"I pretty much had the same mindset always from the start," he said. "Just making plays when I'm in. Take advantage of every snap."

As the snaps keep increasing, Latham's chances of going from undrafted to the opening 53-man roster look pretty good. Latham isn't blind to that fact, but is trying to clear the positive chatter about his play from his mind.

"Nothing's guaranteed," Latham said. "You've got to still go out and work every day. Zone those type of talks out and just keep doing what I'm doing — getting better every day."

Joining Latham in the rotation with the starters last week was fellow tackle Dan Williams. The 15-game starter from last year got heavy over the offseason and had been relegated to second-team work until the Packers game.

Williams has slowly worked himself into better shape and Franklin is starting to see more of the player the Raiders had last year.

"He's getting back," Franklin said. "It's a process. As time moves along, we've just got to make sure we stay ahead of the curve. That's what we're doing.

"Dan's obviously concerned about what he needs to get done to be where he needs to be. And we've got a strong eye on him to make sure we're doing what we can to make sure that he returns to where he needs to be as well."

DE Khalil Mack

SAN FRANCISCO CHRONICLE

Khalil Mack leads Raiders' sack attack

By Vic Tafur July 27, 2016

When Khalil Mack gets in his car Thursday and drives to the Napa Valley Marriott for the Raiders' training camp, the defensive end is packing light.

Just some clothes and maybe his guitar to help him relax at night. Rookie roommate Greg Townsend Jr. has been given the list of mandatory snacks.

Most important, Mack's not bringing any mental baggage, none of the accolades from last season or any of the expectations or hype for both him and the team this year.

"I'm still learning, just trying to get better" Mack said, taking a break from his workout at San Francisco's Empower Gym on Monday. "That's the key to all of this."

Running back Latavius Murray now calls Mack "Slash," after Mack became the first player in NFL history to earn first-team All-Pro honors at two positions in the same season (defensive end and outside linebacker). Mack, 25, finished with 15 sacks, one shy of the franchise record, and led all edge rushers in the NFL with 82 quarterback pressures and 54 run stops.

The "Slash" nickname is also appropriate because Mack thinks he was two players last season, and the one wearing No. 52 the first half of the season wasn't all that great.

"I am very critical of myself," Mack said. "Watching the tape of myself last year, it looked like two different players the first half of the season and the second half. This year, I want to start fast and finish strong."

Mack thinks he overloaded himself the first eight games. He had only four sacks in that span, and would roll off 11 over the next six games.

"I switched it up too much the first part of the season, trying to show everything I worked on in the offseason," Mack said. "All these moves and counters. ... So mentally and physically, I made it simple. Just use speed and power and focus on two moves that I was having success with throughout the year. I was able to play faster and longer."

To look at the sculpted physical specimen that Mack (6-foot-3, 255 pounds) is, one would miss what separates him and the league's other great pass rushers: His motor doesn't stop.

"Getting sacks is all effort," Mack said. "Justin Tuck used to tell me that pass rushing is one of the luckiest things in the world. The quarterback can fall in your lap sometimes, and sometimes no matter what you do, you can't quite get to them. But they all count."

It's seemingly rare in sports when a team's best player is also the one grinding the most before, during and after practice. Defensive tackle Dan Williams says the Raiders are blessed.

"Khalil is such a hard worker," Williams said. "You can't put a ceiling on what he can do. ... Khalil is going to be Khalil, and we all expect him to get more sacks this year. That's kind of crazy when you think he had 15 last year. But he's ready to take over the league."

Mack tunes out compliments, whether it's from a teammate or a talking head on TV saying the Raiders are going to go from 7-9 to winning the AFC West.

"You hear all different kind of things," Mack said. "I like to focus on the negatives. Negative things tend to help me grind a lot harder. I don't like positive stuff too much. ... Not even in my relationships. Man, I don't want to hear how great things are going from anybody."

That wasn't a problem with Mack's mentor, Tuck. He is retired now, as is safety Charles Woodson, but they groomed Mack to take over the leadership role on the defense, if not the whole team, this season.

Said Mack: "It's just about being a team player right now, getting everybody on the same page so we can accomplish what we want to. We have the talent, and with a positive mind-set and hard work, anything is possible."

It's one of the reasons that he is looking forward to training camp — because of how the team clicked last year and how well the new players have fit in. Big free-agent signings Kelechi Osemele, Bruce Irvin and Sean Smith haven't needed a transition period.

"What excites me the most is that we've put together a great group of guys," Mack said. "Not only the players, but the coaches. I am excited to work with all the new cats."

Mack knows he will be a marked man this season, with opposing coaches spending the week before games against Oakland scheming to double-team and erase him.

"You have to welcome the challenge," Mack said. "But at the same time, being a leader on the team, you have to let the other guys know, 'Hey it's not just me on this side of the ball.' We got big Bruce, I got Rio (Mario Edwards), I got Big Dan, Big Jelly (Justin Ellis) ... We got 27 (Reggie Nelson), DA (David Amerson) and Big Sean on the back end ...

"We got some playmakers and heavy hitters. We're going to make some noise. ... They say you can't win them all, but we're gonna try."

RB Jalen Richard

SAN FRANCISCO CHRONICLE

Raiders rookie RB Richard, veteran TE Smith hit it off in camp

By Vic Tafur August 6, 2016

A football team is a brotherhood. That goes for the 53 men on the roster when the season starts, not necessarily the other 37 players who are at training camp currently wearing jerseys.

But Jalen Richard, an undrafted running back out of Southern Mississippi, has found an ally, someone who comes up to him after a nice run at practice and congratulates him. What makes it especially unusual is that it's not another running back but starting tight end Lee Smith.

"It's been really cool," Richard said. "Lee talks to me all the time, tells me I am doing a good job and to keep pushing."

The 5-foot-8 Richard and 6-foot-6 Smith are both from the South, Smith growing up in Powell, Tenn. Richard said teammates were giving them a hard time about their accents and they formed a bond.

"It is kind of crazy," Richard said, smiling. "We were messing around one day, and then he pulled me over for a real conversation."

Smith offered Richard tips on how to be a pro, mixed in with stories about life on his ranch with his wife and kids.

"All the players know everybody's not going to be able to be here the whole time," Richard said. "So some people tend not to build relationships because of that. But then you have the ones that don't worry about that at all, and treat you like you're going to be here forever. Lee is one of those guys."

Here's a secret: Smith, a sixth-year veteran, wasn't drawn to Richard because of his accent.

The tight end, after practice one day last week, pointed to the rookie catching tennis balls from a machine.

"There are a lot of rookies in there right now who have never played a down in this league taking a shower," Smith said. "And this kid's out here working. You know what I mean? You kind of gravitate toward certain kids, you respect them and their work ethic. He's special."

During practices, Richard has shown some wiggle and a nose for the hole, and has been lining up with the third-team offense, behind starter Latavius Murray and fifth-round pick DeAndre Washington.

Richard has even gotten to line up with starting quarterback Derek Carr a few times. It's a long way from coming to the team's rookie camp in May on a tryout, and getting a contract after it.

"I am just trying to take advantage of every opportunity I am given, and hopefully more opportunities come," Richard said. "

Raiders head coach Jack Del Rio has been impressed.

"We have a lot of reps in camp. A lot of different guys get opportunities. Yeah, I would say he's done a nice job with the looks he's gotten so far."

Richard ran for 1,098 yards and 14 touchdowns on 185 carries (5.9 per carry) his senior year, and also had 284 yards and two touchdowns receiving. He thinks catching the ball is his strength.

Richard didn't think he did well in the Raiders' offseason workouts, "because I wasn't comfortable with the offense, but I am now." He also did well for himself returning kickoffs Saturday, which improves his chances of making the roster.

Richard, at 207 pounds, is three pounds heavier than Washington. Otherwise the rookies are carbon copies of each other. Both say being a smaller player works in their favor against defenses.

"It's definitely an advantage if you know how to use it," Richard said. "It's crazy how identical DeAndre and I are as far as size, weight and skill set. We use our size to our advantage, because guys can't really see us behind the (offensive) line. We are very precise in our cuts and we have great vision."

While Washington was drafted, Richard wasn't, and only two teams offered him tryouts (the Raiders and Bucs) because of his size.

"I am just happy for the opportunity," Richard said. "It's definitely cool to be out here now with Derek Carr and Khalil Mack."

And it's nerve-racking as well.

"It's just football all over again, that's what I tell myself to calm myself down before practice," Richard said. "I tell myself, 'I've been doing this since I was 5 years old."

And if that doesn't do the trick, Richard will hear a deep voice yelling encouragement after a play.

"I really appreciate Lee's words," Richard said. "He's like my big brother now."

CB Sean Smith

ESPN.COM

Sons of Pasadena Sean Smith, Marcus Robertson reunite with Raiders

By Paul Gutierrez August 22, 2016

ALAMEDA, Calif. -- The memories are more feelings now than actual stories.

"Competing," Sean Smith recalls. "Just competing. He always pushes the kids to go out there and compete. And you always want to do well in your community, because everybody talks and you definitely want to be one of the most talked-about guys around the neighborhood."

Smith was talking about being a youngster growing up in Pasadena, California, and taking to the tutelage of another native son of the 'Dena, All-Pro defensive back Marcus Robertson, as part of Robertson's football camps at the Jackie Robinson Community Center in the late 1990's.

So Smith reuniting with Robertson in Oakland all these years later -- the cornerback was one of the Raiders' most prized free-agent signings this offseason and Robertson is Oakland's defensive backs coach -- has a hint of serendipity.

"Not saying it was easy, but I just picked up the phone and said, 'Hey, Sean, I want to put you in this silver and black. What you gonna do?" Robertson recalled his recruiting pitch being to Smith this spring.

"The relationship with Sean is a very simple one, because we're like, home team."

Indeed, the Muir High School grad leaned on his Pasadena roots to pitch the Raiders to the Blair High School alum.

And it worked. Because after four seasons with the Miami Dolphins, who drafted him in the second round in 2009 out of Utah, and three more seasons with the Kansas City Chiefs, Smith is in Oakland with a four-year, \$40 million contract with \$20 million guaranteed.

Smith is part of a rebuilt Oakland Raiders secondary, opposite fellow cornerback David Amerson. The unit also includes veteran free safety Reggie Nelson, who came over as a free agent from the Cincinnati Bengals, and first-round draft pick Karl Joseph at strong safety.

Smith remembered talking with Robertson when he was with the Dolphins, and Robertson was coaching with the Tennessee Titans.

"After the game, we chopped it up, man, I was like, It would be 'love' playing for you," Smith said. "All Pasadena guys are kind of alike -- we think alike, we act alike -- so it would be great to play for a coach who's from your area, knows everything about you and you're on the same page mentally."

Smith has 10 interceptions in seven seasons. But it is his physicality, more than his ball skills, which give quarterbacks, receivers and offensive coordinators fitful nights.

At 6-feet-3, 218 pounds, Smith is huge for a cornerback and looks like a skinny outside linebacker draped all over wideouts.

"Sean is a, he's a student of the game," said Robertson, who had 24 interceptions as a free safety during a 12-year career with the Houston Oilers, Tennessee Titans and Seattle Seahawks from 1991 through 2002.

"He's got a very high football IQ. The things that he possesses in his size and his length, I think make up for a little bit of the short areas of quickness and things of that nature, because he's so difficult to get around, he's so difficult to throw over. And then you put in the football IQ of it, he understands football. So when you talk about pattern-matching and things like that, he's got it."

The normally talkative Smith was at a loss for words when told of Robertson's praises, especially about the high football IQ.

"I was always told that talent will only take you so far and eventually it will fade away," Smith finally said. "The game is played from the neck up, and when you're young, you don't really understand that because you're just used to using your athleticism and just reacting out there and making plays.

"But as you get older, you can see the game from a different angle; you can slow it down and I try to tell guys all the time, 'You guys are way more athletic than I ever was. But mentally, I'm able to slow the game down and see things that kind of help me out to where I can make a play faster than you guys would, because you guys don't see it as fast as I do,' if that makes sense."

Makes perfect sense. Almost as if Smith was now a camp counselor for Robertson at the Jackie Robinson Community Center.

CSN BAY AREA

Raiders CB Smith 'wouldn't be here today' without WR background

By Scott Bair August 22, 2016

Raiders cornerback Sean Smith was a pretty good receiver way back when. One heck of a running back, too. That's how he earned a scholarship to Utah, as an All-American scoring machine for Pasadena's Blair High.

The Utes recruited Smith as a running back but eventually focused him on receiver to capitalize on an athletic 6-foot-3, 220-pound frame. The shuffle didn't produce much and, after a falling out with a coach, Smith was moved across the line of scrimmage for good.

That's a major move with just three years college eligibility and NFL dreams, a last resort that changed his career for good.

After just two years at cornerback he was a third-team All-American, entering the workforce as Miami's second-round pick. Smith had seven years gainful employment in Miami and Kansas City, before joining the Raiders this offseason on a four-year, \$38 million contract. His playing background brought him to this point.

"I wouldn't be here today if I didn't play offense," Smith told CSNBayArea.com last week. "Switching from receiver to corner, it's crazy how much that can help you."

Thinking like a receiver has made him an excellent cover corner. He picked up the position's mental aspects in a snap, which allowed him to flourish quickly. Smith offered some insight into his pre-snap routine and how he hones in on what the receiver might do based on his experience playing offense.

Smith said he quickly eliminates possibilities on the route tree based on formation and the receiver's positioning.

"You start breaking things down, and then analyze them through the defense we're running and where my help is going to be," Smith said. "I've now crossed a bunch of options off the list and, before the snap, I'm confident he'll run one of a small number of routes. I'll focus on defending those and react to anything else. The majority of the time, it ends up being the routes you expect."

Smith takes pride in his football acumen. Predicting routes comes easier than most, but Smith still spends significant time in the film room identifying tendencies of specific opponents and how to best defend them with his size and skill set.

Smith's size and athleticism offers a solid baseline, but a cornerback's technique, an effort refined over time in college and the pros. That's when he believes the position switch was truly complete.

"I played boundary corner and in college, you only get maybe three routes," Smith said. "I'm a big guy, and I could press and take things away. When I got to the NFL and the boss tells you to play in the middle, you really have to learn the nuances of playing cornerback."

Smith played safe early in his NFL days, often worried about getting beat. He gained confidence from experience and detail work, and started playing more aggressive.

It hasn't produced a high interception count – he has just 10 in seven seasons – but has developed an excellent cover man. Smith's completion percentage allowed now hovers in the low 50s and the passer rating against him hasn't been above 86 since 2011. Getting over on Smith is hard work. He's become a reliable player who can defend all receiver types.

The Raiders aggressively sought his services this offseason, considering him an excellent scheme fit. They were also hoping to add a leader to the position group, and got one who sets a solid example for a young corps.

"I'm just trying to get the guys to trust what they see, and don't be afraid to get beat," Smith said. "If you believe in yourself and your reads, you'll play well."

SAN FRANCISCO CHRONICLE

Cornerback Sean Smith a big part of Raiders' optimism By Vic Tafur August 24, 2016

He can't hide, so he's not going to try.

At 6-foot-3, 220 pounds, the Raiders' Sean Smith stands out among NFL cornerbacks. He knows some of the weight of the team's lofty expectations falls on his shoulders, and he welcomes that.

Smith can't hide, especially when the big free-agent signee walks in and sits down in Oakland's quarterbacks meetings. Derek Carr did a double-take the first time.

"He'll come in the quarterback room when he doesn't have a meeting and sit in," Carr said. "He'll ask questions, and we'll bounce ideas off each other. It's the first time I've ever had a defensive back do that.

"He's by far one of the smartest defensive players I have ever gone against or been around."

Carr's no dummy himself, evidenced by his not being goaded by the then-Chief's trash-talking the past two years.

Sean Smith's interception totals don't stand out — no more than two in a season — but that's a reflection of opposing quarterbacks opting not to throw in his direction.

Smith, 29, has taken to yelling at quarterbacks because most receivers don't engage in trash-talking — maybe Smith's saddest discovery about the NFL.

"It's crazy, I thought there would be much more trash-talking than there is," Smith said. "But it's quiet out there. Guys show up, do their jobs and go home. In college, you used to go back and forth....

"So I talk to the quarterbacks. They have the ball anyway. I used to always talk to D.C. Between plays, yelling at him, 'Come at me! Let's do this!' We used to go back and forth."

As Smith would tell the receivers, it's not easy looking this good. Never has been.

Smith didn't even have a position to look good at his first two years in college at Utah.

It wasn't until he was moved to cornerback that Smith started to emulate a famous Raider and thought about a future in the NFL.

"At that time, Nnamdi Asomugha was hot," Smith said. "He was the big corner. There weren't a lot of big cornerbacks at that time; everyone wanted that next Nnamdi, a corner over 6-feet tall. ... I used to always watch Nnamdi, seeing how he played and trying to imitate that on the field."

Smith has an inch and 10 pounds on the since-retired Asomugha, and with the move of Brandon Browner to safety in Seattle, he is the biggest starting cornerback in the NFL. He is a big reason that Raiders teammates, coaches and fans are talking playoffs.

"I love his competitiveness," head coach Jack Del Rio said. "Sean's a long athlete. He is a veteran with an understanding of who he is and where he fits in this league. He brings that knowledge of playing that position at a high level for a long time in this league."

Some point to Smith's size and aggressiveness, but his quick feet have paved this road for him.

"I always had good feet. I was a running back in high school, 'offensive weapon' I believe was the term we used," Smith said, smiling.

Smith was one of 18 players on the Blair-Pasadena football team, and had 2,500 all-purpose yards his senior season.

"I never had any intention of playing running back at Utah. That just wasn't the position for me," Smith said. "I begged and pleaded if I could move to receiver."

The Utes' staff moved Smith during his redshirt freshman year, but he got into a heated argument with his position coach.

"The situation carried on, and I said, you know what, I am done with offense," Smith said. "I went to my coach and said, 'I am a big guy, let me play safety."

Roll credits?

Nah.

"I wasn't a good tackler," Smith said. "So they said, 'Let's try corner.' I was like, 'Corner?! I don't know if I can do that.' But it ended up working out. I picked up the technique pretty fast, and having played receiver, I understood the splits and what routes a guy might run, so I was ahead of the curve on that."

Smith had four interceptions his sophomore season, and five interceptions and nine passes broken up the next year in Utah's 13-0 2008 season.

Smith was drafted by the Dolphins in the second round in 2009, and it was with Miami that he learned again that being a very good football player doesn't come easy. Another former Raider, 2014 interim coach Tony Sparano, played the starring role.

Sparano was the head coach and current Jets coach Todd Bowles the secondary coach, and neither loved Smith's attitude.

"I smiled at everything, good and bad," Smith said. "Just having the time of my life."

A benching his second year awakened Smith to the extra work needed in the NFL.

"They were patient with me, and worked with me to become the player I am today," Smith said. "They would call plays out before they happened, and taught me how to watch film."

Smith watches so much film now, he can see the future.

"Have to, dealing with the smaller, shiftier receivers," Smith said. "Those guys come out of their breaks so well, it forced me to watch more film and try to understand tendencies and formations. What routes do guys run 2-by-2 versus 3-by-1, so I can anticipate when to stop (running) versus just reacting.

"Bigger guys take longer to stop, so you can just use athleticism to cover those guys."

Smith is able to get his hands on a receiver right away and control him, as opposed to letting the receiver get a clean break on his route.

As far as trying to throw the ball over him, forget about it.

"It's really hard," Carr said. "If you want to throw a go-route, especially in the NFL, 90 percent of the time it has to be before 40 yards. Because the safeties are so fast, anything past that they are going to kill your receiver.

"With Sean, you can't really throw that ball on a line because he is so tall. If you want to drop one in on him, you have to bring it from the sky ... and that just gives the safety more time. It's just really hard playing against him."

Smith will pull the chair out, too, backing off and not pressing so that he can jump the route and go for the interception.

"If you already know where the guy is going to be," Smith said, "you might as well play off and keep your eyes on the quarterback and try to beat your man to the spot."

So, don't tell Smith that he's a good fit for Ken Norton's in-your-face defense.

"I fit any defense," Smith said. "Is that a compliment or are people trying to say I can only play a certain way because I am big? I am a very smart individual that works on my technique every day....

"This is a good defense. It allows you to press. We have great edge rushers, so as long as I give those guys a few seconds, we're good."

DE Jihad Ward

SPORTS ILLUSTRATED – MMQB.COM

It Was The Journey

By Robert Mays March 29, 2016

Joe's Brewery, known simply as Joe's around the University of Illinois, sits at 706 South Fifth Street in Champaign, at the eastern edge of the college-bar hub that lines the town's main thoroughfare. A faded orange canopy shields the beer garden just outside the door. Inside, a list of 21 burgers makes up a bulk of the dining options. It's a place packed for \$3 U-Call-Its on a weekend and barren at noon on Monday, but on this afternoon in early March, it's what Jihad Ward wants for lunch.

Champaign-Urbana sits about 140 miles south of Chicago. Outside of the university's small sphere of population, it's beset by farmland on all sides. The campus is spacious but not sprawling, bustling in a few areas but quiet in most. In choosing his Division-I home, Ward sought calm, and he knew he'd found it here.

Before coming to play defensive end for the Illini, the north Philadelphia native spent two years at Globe Institute of Technology, a junior college whose campus is situated in New York City's Garment District only a short stroll from Times Square. His first semester in Champaign, Ward's walk to practice consisted of the seven-block stretch between Bromley Hall and Memorial Stadium. That's the same distance from the 28th Street stop on the 1 Train to the Manhattan Mini Storage on the borough's west side that housed Globe Tech's practice equipment between sessions. At Illinois, the jaunt from Bromley was the entirety of his daily commute. In New York, snagging his pads from a storage locker was just one leg of an 11.5-mile trip from his school-provided townhouse on Staten Island to practice at the Chelsea Ballfields, which were occasionally unavailable because of a youth soccer practice. Getting there meant a short bus ride, a trip across the Upper Bay aboard the Staten Island Ferry, a quick shot on the 1 through Manhattan, and finally, that relative breeze of a seven-block walk.

When practice ended, Ward and the Knights lugged their gear back to storage before trudging nearly a mile down 29th Street to a Bally's Total Fitness near Penn Station for a lift and a shower. Clean but exhausted, they stumbled to classes at Globe, which often ended around 9 p.m. From there, it was a short walk to the 42nd Street station, a subway ride to the ferry, and finally, the slow float back to Staten Island. In all, it was a 24.5-mile round-trip commute—nearly three of those miles on foot—and around 200 minutes in transit over a five-day week.

"That's why people quit," Ward says. "They didn't quit because the team sucks, or this or that. They quit because of the grind." After two years of that grind, wide-open, slow-paced Champaign felt like a haven. "Here," Ward says, "there was nothing but quiet."

As he finishes the thought, Ward—an honest 6-foot-5 and a trim but sturdy 300 pounds, cloaked entirely in charcoal Illinois athletic gear—lifts his burger from its plastic red basket. Ranch and barbecue sauce spill out the sides of the bun. In junior college, players aren't provided meals. Many of the players at Globe were broke, and finding a next meal wasn't always certain. Bubba Burgers were the unaffordable item Ward craved enough to pilfer from the nearby grocery store.

Opinions of Ward as a player cover an expanse. His standout week at the Senior Bowl led Mel Kiper to project him as a first-round pick in February. Others see an inexperienced, position-less project that doesn't deserve a

thought in the first two rounds. Ward hasn't paid much mind to any of the noise. Barely 22, with a patchy beard that betrays a soft but rumbling tenor, his past has purged him of self-doubt. Whatever concerns skeptics have voiced, none of them can touch the ones he's already faced.

"Somebody complain about food, I've been through it," Ward says. "Somebody complain about traveling, I've been through that. Somebody complain about not having a father, I've been through that. Somebody complain about violence or shooting, I've been through that too. I ain't afraid of nothing. I've been through everything."

* * *

52 Bus to St. George Ferry Terminal // Staten Island Ferry to Whitehall Terminal // 1 Train to 28th St.

Globe Tech's players were scattered around the boroughs and New Jersey, but for two years, Ward lived with 19 teammates in neighboring two-story townhouses at 104 and 106 Townsend Avenue on Staten Island. A modest \$3,000 rent was the appeal of each cream-colored, green-roofed building, where six players inhabited the upstairs with another four on the first floor.

The bus stop was only a few steps down the street, and with two lines running they never waited long. Rides cost \$2.75, which many of them simply didn't have every day. To ensure passage, they deployed an array of tactics. The simplest, because non-college students rode for free, was flashing an old high school ID. As Ward filled out his 6-5 frame, suspicion grew, and when the MTA issued specialized passes for high schoolers, the plan was scrapped. Some mornings, he'd grab a fistful of pennies and toss them in the change slot.

Free ferry rides provided a brief respite, but the real problem waited for them across the water. "We get off the ferry, and now, we have to worry about the train," Ward says, before pausing. "That's gonna be tricky." Subway stations around Whitehall were lined with police, both MTA and NYPD. Initially, says Tyruiq Gordon, a fellow Philly native who was a year ahead of Ward at Globe, they would try to reason with workers, explaining they were willing to give what they had, even if what they had wasn't enough. "For the most part, they were lenient toward us because of the situation," Gordon says. "We weren't just hanging around." On days when that failed, players would get creative. Even at 280 pounds, Ward would slip into a turnstile with a teammate, conjuring two Metro Card swipes out of one. Like attacking a double team, the key to squeezing onto the subway was getting skinny. "It's a technique going through them things," Ward says. In times of desperation, the Knights were left with one final, undesirable option. "If you had to hop, then you hopped," Gordon says of a move that could come with a \$100 fine. "When it came down to it, you couldn't miss practice or class."

"You know the movie Warriors?" Ward asks. "We did the same thing."

Empty pockets hindered travel, but the hardest days were the ones that led to empty stomachs. Groceries came from a now-defunct Waldbaum's around the corner. On his most desperate days, Ward would haul a duffel bag to the store and collect the cheap essentials—pancake mix, milk, bread—before paying, sneaking back inside, and snagging luxuries like hot dogs and french fries. "He [wouldn't] eat for two days and not say anything to me," says Cameron Chadwick, Globe's head coach. "He was one of those kids, he wouldn't ask you. He'd just go without."

During Ward's first season living at 104 Townsend there were three other players from Philadelphia and six from Hampton Roads, Va. Those shared roots created the earliest bonds, but it was hunger—both for food and a future—that ultimately fused them. Gordon and others showed Ward the way that year, and when they were gone, the mantle was his. "It's not really teaching someone," Ward says. "You just see it. We've got each other's back."

For Chadwick, Ward became another set of eyes when he couldn't be around. If the house wasn't clean or neighbors complained about noise, he knew to call his Pied Piper, the guy who rounded up players, got them fed and to practice every day. That year, fellow Philadelphian Tyrin Stone-Davis was 3,000 miles away at Pierce College in Los Angeles, but when he joined Ward at Illinois, he felt the same pull. "Just his presence, period," Stone-Davis said of Ward's influence. "He just leads by action, and people rally behind him." Stone-Davis is nearly a year older than the man he now describes as his brother, but that never mattered. There was comfort to be found in Ward's quiet ambition, and Stone-Davis clung to it. He still does. "I just feel safe around him," Stone-Davis says. "He never lied to me. He's never done me harm. I trust him. I love him. He wants the best for me.

* * *

Walk from 28th St. to Manhattan Mini Storage (29th St. and 11th Ave.) to Chelsea Ballfields (28th and 10th)

The Chelsea Ballfields are a fenced-in artificial surface near the High Line, outfitted with a track, backstop, and soccer fields. And during Ward's first season at Globe, in the fall of 2012, it's where the team held most of its practices. Compared to the arduous walk from the storage unit to De Witt Clinton Park on 52nd Street in Hell's Kitchen, home to spring practices that year, the two blocks felt like nothing to veterans like Gordon. When Chadwick ran into scheduling conflicts, he'd sometimes audible to Pier 40, at a field that adjoins a trapeze school, but that season Globe Tech football called two main locations home: practices in Chelsea, games at Union City High School in New Jersey, on a roof surrounded by a net to keep balls from plummeting off the side.

Next to the turf patch at the Ballfields sit a trio of basketball courts, much like the ones where Ward spent most of his childhood. Kareema Ward is a single mother with five children. "Jihad" was the name of a childhood classmate, and it would become the name of her first child. There was no religious connection at the time—Kareema didn't convert to Islam until 11 years ago, long after Jihad was born—but her education as a Muslim has brought new meaning to his name. In her purse, she carries a piece of lined notebook paper with 17 highlighted Islamic phrases, a constant resource for lessons she's still learning. She knows what most will think. They hear "Jihad," all they imagine is decrees of holy war and violence. But jihad can also mean to strain, to strive, to persevere. Now, when Kareema hears her son's name, she thinks of all he's done in his own struggle.

Until age 14, he'd never played a down of organized football. Before his sophomore year at since-closed Edward Bok Technical High School, the basketball coach approached Frank Natale, then in his first-year as Bok's head football coach, about a tall, muscular basketball player he thought would fit with Natale's plans. That summer, a 6-foot-3, 240-pound Jihad Ward was getting snaps for the Wildcats at wide receiver and safety. "He was 6-4 at D-back wearing no. 84," laughs Gordon, who played running back for nearby University that year. "He looked out of place."

Apocryphal tales have emerged about Ward's positional history, in the way they do about players who've spent time on the outskirts of college sports before ending up at a major program. He's only played defensive line for three years is a tempting way to inflate Ward's potential. It's also not true. He spent his second season as a standup end in Natale's 5-2 defense, and with an eye on getting Ward's hand in the dirt, Bok transitioned to a 4-3 when he was a senior.

Ward was second-team All-City as a junior, but Division I interest ended before it could start when coaches learned about his grades. Natale ensures that Ward was a fixture in class, but still, his GPA hung just below 2.0. Chadwick, who'd been named Globe's head coach the previous year, had history recruiting in Philadelphia, and eventually he and Natale got in touch. He made the trip to see Ward play at an all-star game at Lincoln

Financial Field, but he'd been sold long before. Players built like that don't land in junior college. A defensive end from the start at Globe Tech, Ward played well enough for his teammates to elect him a captain the spring following his freshman season.

Eight hundred fifty miles away, Bill Cubit was one of several members of the Illinois coaching staff scouring JUCO tape for defensive linemen. Poring through his Hudl account, Cubit, a Philadelphia native, came across a tape from a school he'd never heard of. He might have kept going if not for seeing his hometown next to the player's name. A few plays on the grainy tape were all Cubit needed.

Cubit reached out to Ward through Illinois's Twitter account and passed along his number. His first question after Ward called was a crucial one: American cheese or Cheez Whiz? Silence followed.

"On your cheese steak," Cubit said.

A short pause.

"American cheese."

Cubit was satisfied.

* * *

Until Ward came to Illinois that fall for his official visit, the only proof Cubit had that he even existed was shoddily recorded game footage and a voice on the other end of the phone. There was more evidence that the Loch Ness monster is real. The day before Illinois' game against Wisconsin, a hulking figure walked into a banquet room at Champaign Country Club for the team's Friday meal. "When he walked through the door, I was as relieved as anybody," Cubit says. "And I turned to somebody and said, 'Now that's what they're supposed to look like."

A handful of schools pursued, but Illinois is where he felt wanted most. Along with a reprieve from life in New York, Ward yearned for people who cared. He didn't always have them growing up in Philadelphia. When he was 17, a paternity test revealed that the imprisoned man he thought to be his father was not. Jihad eventually did get in touch with his dad, and when his family threw a party to celebrate his acceptance to Globe, he extended an invitation. The man arrived with the smell of beer lingering on his breath and handed his son a congratulatory \$20 bill. Ward hasn't seen him since.

In Philadelphia, distrust and dismissal seeped into all of life's cracks. With Cubit at Illinois, there was support, a shared vision. "He told me the other day, 'You can't feel money,'" Kareema says. "But you can feel when someone loves you."

Ward's first padded practice in Champaign was the second day of the team's fall camp. He knew how established, pedigreed Division I might view a JUCO castoff, and from the start, he wanted to announce his presence. A broader goal came with it, though. "When I do a rep against people, when I get off the ball, people feel me," Ward says. "I don't say much, but people feel me. "You're going to feel how I felt for those two years, through my whole life."

Practice started with an inside run drill, the linemen, linebackers, and backs gathered on one side of the field. On the first snap, Ward knifed into the backfield and buried running back Donovonn Young into the turf. Stone-Davis was across the indoor facility with the rest of the wide receivers. "All I heard was Wooooo! Woooo!" Stone-Davis says. "Everybody just turned their head and looked." What they saw was Ward, letting

out an out-of-character roar in Young's face as he was peeled off the ground. "He felt like he'd arrived," Stone-Davis says.

Illinois was thin on the defensive line, and co-defensive coordinator Tim Banks says the staff did all they could to get Ward ready to play early that season. "I think we knew after the first practice," Banks says. "This kid was freakish, in terms of his movements. And he went hard." By the fourth game of the season, an injury made Ward one of the Illini's starting defensive ends.

He remained there all year, earning Honorable Mention All-Big Ten along the way, but when new defensive line coach Mike Phair arrived the following spring, he quickly developed grander plans. Like many who'd only seen him on film, Phair was jarred by Ward's size in person.

He saw a player that even at 6-foot-5 had the flexibility to maintain pad level and keep leverage. Throughout the spring, he experimented with Ward inside, where the quickness and length that allowed him to survive on the edge became an even more significant advantage against interior offensive linemen. "He's dangerous there," Phair says. "I thought he could really cause some problems for an offense. And I thought he did a really good job learning how to play those spots inside." A bump to tackle was just another course in Ward's rapid defensive line education. Those practices would be his only spring football experience in major college football, and that lack of background is what has teams intrigue about his room for growth. "I'm just now learning techniques and schemes," Ward says. "Getting off the ball, getting vertical, those types of things."

By the time Illinois played Iowa in its sixth game of the season, Ward was playing a considerable portion of his snaps at defensive tackle, and that week is when Phair saw it all coalesce. Ward finished that game with 11 tackles, including nine solo. In years past, players that appeared to fall between the cracks of positional designations were downgraded for it. Now, with stars like Muhammad Wilkerson, Calais Campbell, and Jurrell Casey blurring lines and erasing ballcarriers, versatility is en vogue. Phair spent five years as an NFL defensive line coach before arriving in Champaign, and when looks at Ward, he sees an instant pro. "It won't surprise me when he plays right away for whoever drafts him," Phair says.

* * *

Walk from Bally's Total Fitness to Globe Institute of Technology (38th St. and 7th Ave.)

Globe's entrance is on 38th Street. Wedged between two stores specializing in rhinestones and beads, "Garment Center Capitol" is carved into the stone above the door. When Cubit visited, following Illinois's 2013 season, he thought he was lost. Ward's thoughts were even blunter: "I was like, 'This is the school?"

The school is three floors of beige walls, with a few rows of computer paper reading "Welcome to Globe Institute of Technology" taped behind a receptionist's desk acting as a banner. The rounded letters are filled in with black marker. It's a tough sell for head coach Cameron Chadwick, and he knows it.

Chadwick is from Union, N.J. A high school star, poor grades made junior college his only outlet after graduation. He landed at Nassau Community College, and from his housing in Hempstead, the trudge to the Garden City campus was more than 3.5 miles. After two seasons, he transferred to Rutgers, where he played defensive back under head coach Terry Shea. Three years with NFL Europe's Prague Panthers followed, and after a short stint in real estate, Chadwick felt the pull of coaching. He was hired as Globe's defensive coordinator in 2008 before finally taking the head job in 2011. "I feel like this is where I belong," Chadwick says. "I was [these players] 20 something years ago."

The main sales pitch for Globe Tech is two-prong. Prong 1 starts—and ends—with the chance to attend school in New York City. Prong 2 is about how much it costs. Last season, Globe's opponents included Stevenson

College, Dean College, and Albright College. The average yearly tuition for those three schools is \$33,000 a year. Lackawanna and Albright are considerably more affordable, but neither gets to Globe's annual asking price: \$11,000.

Getting players to campus is a start, but keeping them is far from a certainty. In those days, with the trek to and from Manhattan, Chadwick estimates that he lost about the half the players he'd recruited before the season. "You take an 18-year-old kid straight out of high school, stick him in the heart of New York and say, 'OK, now you have to do everything yourself," Gordon says. "It was definitely a shock." The travel was a deterrent for some of Ward's teammates, but what sent many of them scurrying was learning that a portion of their credits wouldn't pass NCAA compliance. Following his freshman year, Washington, Tennessee, Kentucky and Illinois all showed interest in Ward, but some balked at Globe's accreditation.

Chadwick ensured that all they needed was additional course materials, and the concerns would be alleviated, but Ward saw it as another rejection. He was devastated. All those hungry nights, all the cunning work to make his way onto the train, all his success on the field, it had been in vain. "It really hurt me because I busted my ass to be where I was," Ward says. "I was so excited that I had a full scholarship somewhere." Chadwick did what he could to calm the unrest, and in time, Illinois was able to accept enough of Ward's credits to accept him. After coming to Globe Tech with a 1.8 GPA, he left with a 3.4, and he's on track to finish his degree at Illinois in sports management this spring.

Conference room 409, where Ward signed his letter of intent, has been unchanged since. An old Dell desktop sits in one corner, a black file cabinet in another. Two posters—an eagle for "Leadership" and group of cyclists for "Perseverance"—hang on adjacent walls. A blue Globe Tech banner fills out another, behind the long table where Ward put pen to paper. Documenting it all was Chadwick with a cell phone, the signing day cameras a world away. "After we signed him, [Jihad] must have thanked me for five, six weeks, for giving him the opportunity," Cubit says.

Even now, as Ward spends more time with former college stars entrenched in the same stretch of their lives, he can't believe what he hears. He never says anything, content to keep his head down and his mouth closed as he plugs away. Quietly, he's incredulous. "It's a regular day to them," Ward says. "It's not a regular day to me. I'd never had a practice on no college football field, in a big stadium." He says the moment he arrived at Illinois, he knew this was the future. The hardest days were behind him. But even now, short clips will land in Cubit's text messages, of Ward alone in the practice facility. "He could be a \$100 million man, and he'd still feel like he's worth a penny," says Stone-Davis. "That's Jihad."

* * *

Walk from Globe Tech to 42nd Street/Times Square // 1 Train to Whitehall Terminal // Staten Island Ferry to St. George Ferry Terminal

Tourists lingered in Times Square long after the 9 p.m. let-out time for Globe's classes, but the worst of the noise was long past. After another adventure to secure a seat on the train, Ward arrived at Whitehall Terminal and waited for the next ferry back to Staten Island. Sitting on the hard plastic seats of the ferry, he'd pass the Statue of Liberty, softly lit from below as a few straggling tourists gathered near the window to snap a picture.

"Like I tell everybody," Ward says, "I just want peace at the end of the day."

He found it at the end of every night in New York, but at Illinois, he discovered it in every aspect of his day. He knows football has changed has life, but he doesn't deny he's the one that allowed it to.

"There was so much stuff happening in my life. There's always something trying to break you down," he says. "But I made it through."

The only sound on the ferry was the low hum of the engine. It was a calming churn. Staring out the window, he saw the soft light on the Lady to which so many began anew. When he looked into the sky, he saw hope.

WRs Marvin Hall and Jaydon Mickens

RAIDERS.COM

Marvin Hall, Jaydon Mickens Continue Football Journey As Members Of The Oakland Raiders By Eddie Paskal August 10, 2016

Two friends sat in front of a TV playing a game of NCAA Football 2012, and the stakes were simple; granted they were a little higher than you would expect from a pair of high school buddies spending some time together during a holiday break.

They weren't playing for money, or even bragging rights; they were playing for a college commitment.

Marvin Hall and Jaydon Mickens went to high school together at Dorsey High School in Los Angeles, and after Hall committed to the University of Washington and to head to Seattle to play college football, he wanted his friend from home to join him.

Mickens was on the fence.

He had narrowed his college choices down to the University of Oregon, Oklahoma State, and the University of Washington, so Hall came up with a simple solution, why not just play a video game to decide?

"I was Washington; he [Mickens] was Oregon, because he had narrowed it down to a couple of schools," Hall recounted. "I told him, 'if I beat you, you have to commit now.' I ended up beating him and he committed right on the spot, and we went from there."

Mickens was true to his word, and as soon as the game ended, he called then-coach Steve Sarkisian to tell him he was going to be a Husky, and would be re-joining his high school teammate in the Pacific Northwest.

Over the next four years, the pair of wideouts enjoyed a plethora of success at Washington, and after their careers as Huskies ended, their friendship quickly began another chapter, as they were both signed by the Oakland Raiders as undrafted free agents within several weeks of each other.

Now, the high school teammates, who became college teammates, have become professional teammates, and as they go through their first training camp as NFL players, the chance to continue their football careers together is something that both Hall and Mickens appreciate.

"You always talk with your friends, 'man, we're on the same college team. We're about to go away from each other for a long time probably. It won't be the same again, but what if we all played for the same NFL team? That would be crazy," Mickens said. "Having that happen, it was surreal. I couldn't believe it at first, but it was something that I put in the back of my mind."

Training camp is a time of highs and lows – particularly for a undrafted rookies trying to make an impression – and having a teammate and close friend to act as a support system has a made of world of difference for the each of the receivers as they've gone through the most strenuous job interviews of their careers.

"It's real big," said Hall. "We push each other, so when we have down days, when we have up days, we're there to talk to each other, and get each other through this, and just letting each other know, 'I'm here for you if you need me,' and vice versa. It's a blessing."

"I would call it a blessing as well," added Mickens. "Because there are some days where you're just like, 'I don't know this and that,' even though you're never supposed to second guess yourself, but with this business, it gets hard on you."

Friday night both Hall and Mickens will put on the pads and play in their first game as Oakland Raiders, and as they walk onto the field at University of Phoenix Stadium, the pair will fulfill a dream they had as high schoolers in Los Angeles.

"I thought about me and him in the same jersey at Dorsey, and me and him in the same jersey at Washington, now in the same NFL uniform, it's going to be surreal," said Mickens. "It might make me cry, but at that time I know I have to be thinking about football, but down the road, we're going to look back at it, and be like, 'man, that's incredible."

"Like they say, God works in mysterious ways," added Hall. "He put us here for a reason. We've been in each other's lives for a reason. We're going to push each other to make sure we both make this squad."