

## 2019 CHICAGO BEARS SCHEDULE/RESULTS

## (3-1, T-1st NFC North)

DAY	DATE	OPPONENT	TIME/RESULT	TV
THURSDAY	SEPT. 5	<b>GREEN BAY PACKERS</b>	L, 3-10	NBC
Sunday	Sept. 15	at Denver Broncos	W, 16-14	FOX
Monday	Sept. Z3	at Washington Redskins	W, 31-15	ESPN
SUNDAY	SEPT. 29	MINNESOTA VIKINGS	W, 16-6	CBS
Sunday	Oct. 6	at Oakland Raiders (London)^	Noon	FOX
Sunday	Oct. 13	BYE WEEK		
SUNDAY	ОСТ. 20	<b>NEW ORLEANS SAINTS</b>	3:25 P.M.*	FOX
SUNDAY	ОСТ, 27	LOS ANGELES CHARGERS	NOON*	FOX
/Sunday /	Nøv. 3	at Philadelphia Eagles	Noon*	FOX
SUNDAY	NOV. 10	DETROIT LIONS	NOON*	CBS
Sunday	Nov. 17	at Los Angeles Rams	7:20 p.m.*	NBC
SUNDAY	NOV. 24	<b>NEW YORK GIANTS</b>	NOON*	FOX
Thursday	Nov. 28	at Detroit Lions	11:30 a.m.	FOX
THURSDAY	DEC. 5	DALLAS COWBOYS	7:20 P.M.	FOX**
Sunday	Dec. 15	at Green Bay Packers	Noon*	FOX
SUNDAY	DEC. 22	<b>KANSAS CITY CHIEFS</b>	7:20 P.M.*	NBC
Sunday	Dec. 29	at Minnesota Vikings	Noon*	FOX

^London, England; Tottenham Hotspur Stadium
 \*Game times tentative and subject to flexible scheduling
 \*\*NFLN & Amazon simulcast subject to change
 Home Game in **BOLD CAPS**



## **NFC NORTH STANDINGS**

TEAM	W	L	Т	PCT.	PF	PA	Home	Away	Conf.	Div.	<u>Streak</u>
BEARS	3	1	0	.750	66	45	1-1	2-0	2-1	1-1	W3
Packers	3	1	0	.750	85	69	2-1	1-0	2-1	2-0	L1
Lions	2	1	1	.625	97	95	1-1	1-0-1	1-0-1	0-0	L1
Vikings	2	2	0	.500	84	63	2-0	0-2	1-2	0-2	L1







THE BROADCASTS

TV: FOX Dick Stockton (play-by-play) Mark Schlereth (analyst) Jen Hale (sideline)

FOX NFL

RADIO: WBBM 780AM, 105.9 FM Jeff Joniak (play-by-play) Tom Thayer (analyst) Mark Grote (sideline)

NATIONAL RADIO: Sirius/XM: 211 SXM Streaming: 805



(((SiriusXM)))

#### TEAM COMPARISON





Record 3-1 (T-1st NFCN)				
Pts/Gm16.5				
Pts/Gm allowed 11.3				
Rush Yds/Gm90.3				
Pass Yds/Gm 183.3				
Total Off/Gm 273.5				
Total Def/Gm290.8				

Record ......2-2 (2nd AFCW)

## INDIVIDUAL LEADERS

**PASSING** #10 Mitchell Trubisky 69-106, 588 yds 3 TD, 2 INT, 81.0 QBR

RUSHING #32 David Montgomery 58-200 yds, 1 TD, 3.4 ypc

#### **RECEIVING** #12 Allen Robinson II

#12 Allen Robinson II 24-280 yds, 0 TD, 11.7 ypc

**DEFENSE** #52 Khalil Mack 12 tkls, 4.5 sacks, 4 FF **PASSING** #4 Derek Carr 93-129, 888 yds 6 TD, 3 INT, 96.7 QBR

## RUSHING

#28 Josh Jacobs 62-307 yds, 2 TD, 5.0 ypc

RECEIVING #83 Darren Waller 33-320 yds, 0 TD, 9.7 ypc

**DEFENSE** #91 Benson Mayowa 7 tkls, 3.3 sacks. 3 FF

#### SERIES HISTORY

The Bears and Raiders are meeting for the 15th time and for the first time since 2015, a 22-20 Chicago win at Soldier Field when the Bears kicked a game-winning FG in the final seconds for the win. The series is tied at 7-7, with the Bears winning three of the last four overall.

(full series info on pages 4-5)

### FIRST AND 10

- Sunday's game between the Bears and the Raiders will be the first NFL game to be played at the new Tottenham Hotspur Stadium (62,062) which opened in April.
- The game will mark the second time in franchise history playing a game in London and the third regular-season game played outside the United States.
- The last time Chicago traveled to London the Bears defeated the Buccaneers 24-18 on Oct. 23, 2011 before a crowd of 76,981 at Wembley Stadium.
- The Bears played their first regular-season game outside the U.S. in 2010, defeating the Bills 22-19 in Toronto.
- A win Sunday would give the Bears their best season start (4-1) since the team started 7-1 during the 2012 season.
- The Bears are currently riding a four-game road winning streak, their longest since 2015. The Bears also have won six of their last seven road games overall dating to Week 9 of 2018.
- Defensively, the Bears are tied for first in the NFL in TO margin (+6), second in fewest ppg (11.3), tied for second in sacks (17) and third in fewest rushing yards (61.5 ypg).
- The Bears have only allowed a touchdown in five of 16 quarters of play this season.
- LB **KHALIL MACK** has 4.5 sacks this season and 53.5 since the start of 2015, the second most in the NFL behind Arizona's Chandler Jones (56.5).
- Mack's four forced fumbles on the season is tied for the league lead with Houston's Whitney Mercilus. Mack's 18 forced fumbles since the start of 2015 is also a league best.

#### BEARS MEDIA SCHEDULE

WEDNESDAY (10/2) \*\*Subject to Change 6:30am CT: Halas Hall open to the media 7:00am CT: Raiders head coach Jon Gruden conference call 11:45am CT: Coach Matt Nagy available at the podium Noon: QB Mitchell Trubisky available; open locker room 1:40pm CT: Practice; select periods open for photo and video

THURSDAY (10/3) \*\*Subject to Change 10:00am CT: Halas Hall open to the media

11:45am CT: Coach Matt Nagy available

**Noon CT:** OC Mark Helfrich, DC Chuck Pagano, STC Chris Tabor available at the podium; open locker room (45 minutes)

1:40pm CT: Practice; select periods open for photo and video

#### FRIDAY (10/4)

9:30am GMT: Team arrives at London Heathrow Airport

\*\*There will be no interviews upon arrival, but please contact Heathrow Airport press office if interested in filming/photographing. Airport credentials are not controlled by the NFL or the Bears.

**4:15pm GMT:** Practice at Allianz Park (Greenlands Ln, Hendon, London NW4 1RL, UK); Select periods open for photo and video HC Matt Nagy and players available on the field post-practice

SATURDAY (10/5): No availability

SUNDAY (10/6): 6:00pm GMT: Bears vs. Raiders (Noon CT/FOX/WBBM)

MONDAY (10/7): 9:00am GMT: HC Matt Nagy available at JW Marriott Grosvenor House Hotel (86-90 Park Ln, Mayfair, London W1K 7TN, UK)







Matt Nagy	Coach	Jon Gruden
	Alma Mater	
15-5 (2nd)	Record with Team	(6th) 44-40
15-5 (2nd)	Career Record	(13th) 101-95
	er Record vs. Oppon	
	areer Record vs. Coad	
D-1 C	areer Playoff Record	<b>1</b>

#### FOOTBALL STAFF

Head Coach: Matt Nagy (named 1						
Record at Chicago: 15-5 (2nd Season)						
Career Record: 15-5 (2nd Season)						
Record vs. NFC North: 6-2						
Defensive Coordinator	Chuck Pagano					
Offensive Coordinator	Mark Helfrich					
Special Teams Coordinator	Chris Tabor					
Quarterbacks///	Dave Ragone					
Rupping Backs//	Charles London					
Offensive Line //	Harry Hiestand					
Quarterbacks Running Backs Offensive Line Wide Receivers Tight Ends	Mike Furrey					
Tight Ends ,	Kevin Gilbride					
Assistant Offensive Line	Donovan Raiola					
Offensive Quality Control						
Offensive Assistant	Shane Toub					
Linebackers						
Defensive Line	Jay Rodgers					
Defensive Quality Control	Ronell Williams					
/Safeties						
Secondary						
Outside Linebackers						
Øefensive Assistant	•					
Assistant Special Teams						
Senior Offensive Assistant						
Coaching Assistant						
Strength and Conditioning						
Asst. Strength and Conditioning.						
Asst. Strength and Conditioning.	Casey Kramer					

#### **MEDIA RELATIONS STAFF**

VP of Communications: Brandon Faber Director of Media Relations: Adam Widman Media Relations Coordinator: Aaron Clark Media Relations Assistant: Ben Schmitz Public Relations Specialist: Meghan Bower Media Relations Seasonal: Eric Szczepinski SVP Marketing & Communications: Scott Hagel Email: First Name.Last Name@Bears.NFL.Net

#### LAST TIME OUT



## 2019 • Week 4 Bears 16, Vikings 6 Soldier Field (62,131)

Sunday, Sep. 29, 2019

TEAM	1	2	3	4	F
VIKINGS	0	0	0	6	6
BEARS	7	3	6	0	16

#### **FIRST QUARTER**

Bears 7:44 T.Cohen 10 yd. pass from C.Daniel

#### **SECOND QUARTER**

Bears 0:00 E. Piñeiro 25 yd. Field Goal

#### THIRD QUARTER

Bears12:47E. Piñeiro 38 yd. Field GoalBears3:04E. Piñeiro 30 yd. Field Goal

#### FOURTH QUARTER

Vikings 2:58 D.Cook 2 yd. run (pass failed)

	VIKINGS	BEARS
First Downs		
3rd Down	5-13	5-16
Total Net Yards	222	269
Off Plays		67
Avg Gain		4.0
Rushing Net		
Passing Net		197
Penalties (Yds)	7 (55)	7 (50)
Turnovers		0
Punts (Avg)	5 (47.0)	5 (48.2)
TDs	1	1
FGs	0-0	3-3
TO Remain	0	01
Time of Poss		

#### **PASSING LEADERS**

VIKINGS – Cousins 27/36, 226 yds. BEARS – Daniel 22/30, 195 yds, TD.

#### **RUSHING LEADERS**

VIKINGS – Cook 14-35, TD. BEARS – Montgomery 21-53 yds.

#### **RECEIVING LEADERS**

VIKINGS – Diggs 7-108 yds, Cook 6-35 yds. BEARS – Robinson II 7-77 yds; Wims 4-56; Cohen 2-7 yds, TD.



## **TEAM COMPARISON**

### TEAM COMPARISON

#### BEARS RAIDERS

Record		2-2
Division Standing	T-1st (NFCN) . T-2nd (A	AFCW)
Turnover Margin	6 (T-1st)1 (1	Г-18th)

#### **OFFENSE (NFL RANK)**

٠	Net Yards Per Game273.5 (30th) 335.8 (21st)
	Yards Per Play 4.45 (30th) 5.69 (15th)
	Points Per Game
•	Possession Avg
	Net Rushing YPG
	Net Passsing YPG183.3 (29th) 210.0 (26th)
	Had Intercepted/Yds 2/2
٠	Sacks Allowed/Yds 9/50 8/48
	Fumbles/Lost
	3rd Down Pct 34.55 (24th) 47.06 (8th)
	Red Zone TD Pct 44.4 (26th) 58.33 (15th)
	Giveaways

#### **DEFENSE (NFL RANK)**

*	Net Yards	290.8 (5th)	385.5 (22nd)
	Yards Per Play	4.49 (4th)	6.09 (22nd)
	Points Per Game	11.3 (2nd)	25.5 (T-24th)
	Net Rushing YPG	61.5 (3rd)1	04.5 (T-16th)
÷	Net Passing YPG	. 229.3 (12th)	. 281.0 (26th)
	Intercepted By/Yards		1/30
	Sacks For/Yards	17/143	5/26
*	Opp. Fumbles/Lost	7/4	5/2
	3rd Down Pct	27.08 (3rd)	48.08 (27th)
	Red Zone TD Pct	45.45 (6th)	. 53.85 (13th)
	Takeaways	8 (T-4th)	3 (T-27th)

#### **SPECIAL TEAMS**

Punts-Avg. Yds (Gross)	.48.0.	
Punts-Avg. Yds (Net)	44.1.	41.3
Punt Returns-Avg. Per	8.9.	3.3
Punt Returns-Avg. Per Allowed.	5.7 .	8.7
KO Returns-Avg. Per	.26.0.	32.8
KO Returns-Avg. Per Allowed	.34.0.	
FG Made/Attempted	8/9.	3/4

#### **PENALTIES**

Penalties Against/Yards	33/281	
Opp. Penalties Against/Yds	36/268	27/252

#### INDIVIDUAL COMPARISON

BEARS		
	PASSING	YA
Trubisky		Са

#### RAIDERS

PASSING YARDS			
Trubisky	588	Carr	888

#### **RUSHING YARDS**

Montgomery200	Jacobs 307
Patterson66	Davis74
Cohen 27	Washington 57

#### **RECEIVING YARDS**

Robinson II280	Waller320
Gabriel 110	Williams216
Cohen89	Renfrow89

#### POINTS SCORED

Piñeiro 30	Williams 24
Gabriel18	Carlson 19
Three tied 6	Jacobs12

#### **INTERCEPTIONS**

Fuller 2	Harris1
Clinton-Dix2	

#### SACKS

Mack 4.5	5 Mayowa3.!	5
Williams4.0	0 Ferrell 1.0	C
Robertson-Harris 2.5	5	

#### **DEFENSIVE TACKLES (PRESS BOX TOTALS)**

Trevathan	Whitehead24
Fuller 25	Joseph22
Smith24	Joyner20

#### KICKOFF RETURNS (AVG.)

#### PUNT RETURNS (AVG.)

#### FIELD GOALS (AVG.)

#### PUNTS (GROSS/NET AVG.)

O'Donnell ... 21 (48.0/44.1) Cole.....18 (48.2/41.3)

	<b>Y</b>		$\bigcirc$			
						TIME
			2015 •	- W/o		
RAIL	PERS	Dee				20
OX_			rs 22,			
12			oldier F			
1-6	1-1	S	unday,	Oct. 4	4, 2015	
TEAM		1 2	3	4	F	
	25	0 14	3	3	20	
BEARS		6 10	0	6	22	
22/110		T	0	0		
FIRST Q		////				
Bears	10:57	E.Royal 7	'yd. pas	ss fror	n J.Cut	ler
SECOND		.ED				
Raiders	<b>UDARI</b> 11:10	A.Cooper	26 vd	nass f	rom D	Carr
Raiders	7:12	R.Helu 4				
Bears	3:30	M.Benne				
Bears	1:26	R.Gould				
> /						
THIRDO		/	1.1.20			
Raiders FOURTH	10:53	S.Janikov	VSKI 29	ya. Fi	ela 60a	1
Bears	13:01	R.Gould	54 vd. F	ield G	oal	
Raiders	2:05	S.Janikov				1
Bears /	0:02	R.Gould				
	/					
			RAIDE			BEARS
First Dov 3rd Dowi	/ /					
/	/ /					10-17 771
/	/					
Avg Gain	//		4	.3		4.9
/ / ]	/					
/	/			-		
Turnover						
/						
PASSING						
		20/33, 196 20/33, 196				
BEAK2 -	· cutier .	28/43, 281	yas, 2 I	US, 1	INT.	

#### **RUSHING LEADERS**

**RAIDERS –** Murray 15-49 yds. **BEARS –** Forte 25-91 yds.

#### **RECEIVING LEADERS**

**RAIDERS –** Crabtree 5-80 yds; Cooper 4-49 yds, TD. **BEARS –** Bennett 11-83 yds, TD; Royal 7-54 yds, TD.

#### LAST TIME VS. OAKLAND

In a seesaw game that featured six lead changes, including three in the fi nal 13:01, K Robbie Gould hit a 49-yard field goal with two seconds remaining in the contest to give the Bears a 22-20 victory over the Oakland Raiders at Soldier Field.

After K Sebastian Janikowski's 41-yard field goal gave the Raiders a 20-19 edge with 2:05 to play, QB Jay Cutler engineered a 12-play, 48-yard drive marching the Bears from their own 20 down to the Oakland 32, setting up Gould's game winner. Cutler completed 5 of 8 passes for 41 yards to four different receivers (TE Martellus Bennett, WR Eddie Royal, WR Marquess Wilson and RB Matt Forte) on the drive.

The Bears erased deficits of 14-6, 17-16 and 20-19 during the contest.

Cutler returned after missing the previous game due to a hamstring injury, completing 28 of 43 passes for 281 yards with two touchdowns and one interception. With the Bears looking to extend a 19-17 lead with just under seven minutes remaining in the game, Cutler's pass intended for Bennett on third-and-one from the Oakland 23 was intercepted by Raiders CB Charles Woodson.

Gould's final field goal was his third of the game without a miss and came after he had drilled a 54-yarder to give the Bears a 19-17 lead early in the fourth quarter. After Cutler's 7-yard touchdown pass to Royal on the game's opening possession gave the Bears a 6-0 lead (Gould's extra-point attempt was blocked), the Raiders scored two touchdowns in just under four minutes to take a 14-6 lead midway through in the second quarter.

Derek Carr threw touchdown passes of 26 yards to WR Amari Cooper and 4 yards to RB Roy Helu Jr., the second coming after the Raiders recovered a botched snap between Cutler and Matt Slauson, who replaced starting center Will Montgomery early in the first quarter after Montgomery left due to injury, at the Chicago 25.

The Bears responded with 10 points in a 2:04 span late in the first half as Cutler hit Bennett with a 5-yard touchdown pass and LB Pernell McPhee intercepted a Carr pass that caromed off RB Latavius Murray, setting up Gould's 19-yard field goal.

Forte totaled 155 yards from scrimmage (91 rushing and 64 receiving) while Bennett paced the team with 11 receptions and 83 receiving yards.

#### BEARS-RAIDERS SERIES HISTORY • TIED 7-7

1972 - Raiders, 28-21(0) 1976 - Raiders, 28-27 (S) 1978 - Raiders, 25-19 (S) + 1981 - Bears, 23-6 (O) 1984 - Bears, 17-6 (S) 1987 - Bears, 6-3 (LA) 1990 - Raiders, 24-10 (LA) 1993 - Raiders, 16-14 (S) 1996 - Bears, 19-17 (S) 1999 - Raiders, 24-17 (O) 2003 - Bears, 24-21 (S) 2007 - Bears, 17-6 (O) 2011 - Raiders, 25-20 (O 2015 - Bears, 22-20 (S)

## WEEK 5 • AT RAIDERS



## BEARS TOP PERFORMERS ALL-TIME VS. RAIDERS

#### <u>Top Team Performances vs. Raiders</u>

\* - Records since 1950

#### Offense:

	-,,	
	Total Net Yards:	
	Net Passing Yards:	273 (10/4/15)
٠	Net Rushing yards:	
	Rushing TDs:	
	Receiving TDs:	
	Points Scored (1920):	
	Largest Margin of Victory (1920):	17 (12/13/81)
	First Downs:	
	3rd Down Conversions:	
٠	4th Down Conversions:1	/1 (Three times, 10/4/15)
	Rushing Attempts:	
	Fewest Rushing Attempts:	
	Passing Attempts:	
٠	Fewest Passing Attempts:	
	Completions:	
	Fewest Offensive Penalties:	
	Time of Possession (1981):	

#### Defense:

	Fewest Net Yards Allowed:	
*	Fewest Pass Yds Allowed:	
	Fewest Rush Yds Allowed:	
	Fewest Pts Allowed:	3 (12/27/87)
	Sacks:	
*	Passes Defensed (1991):	
	Interceptions:	
	Turnovers:	
	Opp. Penalties:	11-86 (11/7/93)

#### **Special Teams:**

.

	Punt Returns:	6 (11/11/07)
	Punt Return Yards:	59 (10/5/03)
	Kick Returns:	
	Kick Return Yards:	
	PR Touchdowns:	NEVER
	KR Touchdowns:	
	Field Goals Made:	
	Field Goal Long:	
	Punts:	
	Punts In20:	



**Did you know:** On Oct. 4, 2015, former QB Jay Cutler led the Bears on a 12-play game-winning drive that set up a Robbie Gould GW field goal with 0:02 seconds to beat Oakland 22-20.

# Top Individual Performances vs. Raiders \* - Records since 1960

#### Offense:

-,,,	
Pass Attempts:	43 (J. Cutler, 10/4/15)
Completion Pct:	66.7 (S.Matthews, 9/26/99)
QBR:	90.7 (S. Matthews, 9/26/99)
Receiving Yards:	145 (J. Knox, 11/27/11)
Receptions:	11 (M. Bennett, 10/4/15)
Receptions by a RB:	6 (M. Forte, 11/27/11)
Receiving Yards by a RB:	64 (M. Forte, 10/4/15)
Rush Yards:	127 (B. Douglass, 12/17/72)
Rush Attempts:	
Rush TDs:	3 ( W. Payton, 11/7/76)
Receiving TDs:	
Offensive Touches:	
1st Down Rec (1994):	
1st Down Rush (1994):	6 ( M. Bennett, 10/4/15)
Overall TDs:	6 (A. Thomas, 10/5/03)
Points Scored:	18 (W. Payton, 11/7/76)

#### Defense:

Tackles:	12 (B. Cox, 9/29/96)
Tackles For Loss:	
Sacks:	.4.5 (R. Dent, 11/14/84 & 12/27/87)
Sack Yards:	
Interceptions:	. 2 (2 Times, D. Woolford, 9/29/96)
Interception Ret. Yd	s43 (R.W. McQuarters, 10/05/03)
Interception Long	43 (R.W. McQuarters, 10/05/03)
Fumbles Forced:	
Passes Defensed:	

#### **Special Teams:**

•	
Tackles:	4 (T. Hallock, 9/26/99)
Punt Return Yards:	58 (R.W. McQuarters, 10/5/03)
PR Touchdowns:	NEVER
Kick Return Yards:	178 (R. Smith, 12/17/72)
KR Touchdowns:	1 (R. Smith, 12/17/72)
Field Goals:	4 (J. Jaeger, 9/29/96)
Field Goal Long:	54 (R. Gould, 10/4/15)
Punts:	
Punt Long:	55 ( T. Sauerbrun, 9/26/99)
Punts In20:	



**Did you know:** Walter Payton led the Bears offensive charge with three rushing TD's vs. the Raiders on Nov. 7, 1976. Payton had five career games of three rushing TD's.

#### CONNECTIONS

2019 GAME RELEASE

#### **COACHING CONNECTIONS:**

- Bears General manger Ryan Pace was a member of the New Orleans Saints organization from 2002-14 where he overlapped with Raiders senior offensive assistant John Morton for one season in 2006. Morton was an offensive assistant aiding the passing game. Pace also overlapped with Raiders tight ends coach Frank Smith who served in the same role with New Orleans from 2010-14.
- Bears defensive coordinator Chuck Pagano coached with Raiders offensive line coach Tom Cable back in 1991 at UNLV. Pagano spent two seasons there coaching the secondary and Cable spent one year there coaching the offensive line.
- Bears defensive coordinator Chuck Pagano coached alongside with Raiders offensive quality control coach Tim Berbenich with the Indianapolis Colts. Pagano was head coach of the Colts from 2012-17 and Berbenich was an offensive assistant from 2013-17.
  Bears special teams coordinator Chris Tabor served in the same role with the Cleveland Browns from 2011-17 where he coached alongside Raiders defensive backs coach Jim O'Neil (2014-15) and running backs coach Kirby Wilson (2016-17). O'Neil served as defensive coordinator and Wilson was run game coordinator and running backs coach with Cleveland.

#### FORMER BEARS:

- Oakland ØC Greg Olson was the Bears quarterbacks coach for one season in 2003.
- Raiders TE coach Frank Smith spent three seasons with the Bears serving in the same role (2015-17).
- Raiders wide receivers coach Edgar Bennett played for the Chicago Bears for two seaons (1998-99). The former running back tallied 611 rushing yards with two TDs and 209 receiving yards in 1998 with the Bears.
- Raiders director of pro personnel Dwayne Joseph spent three seasons in the Bears front office from 2012-14 in roles of associate director of pro personnel and assistant director of pro scouting.
- Raiders backup QB Mike Glennon spent one season with the Bears (2017) where he started four games passing 93/140, 883 yards, four TDs, and five INTs.

#### FORMER RAIDERS:

- Bears All-Pro LB Khalil Mack was originally drafted 5th overall by Oakland in the 2014 draft. In four seasons with the Raiders he totaled 40.5 sacks and nine forced fumbles. The Bears acquired Mack prior to the start of the 2018 season in a blockbuster trade.
- Chicago wide receiver Cordarrelle Patterson played one season with the Raiders (2017) hauling in 31 receptions for 309 yards. He also rushed 13 times for 131 yards with two TDs with the silver and black.
- Bears defense coordinator Chuck Pagano coached the Oakland defensive backs for two seasons (2005-06).

#### **COLLEGE CONNECTIONS:**

 Bears defensive back Eddie Jackson (2013-16) played at Alabama with Raiders rookie running back Josh



Bears LB Khalil Mack is playing in his first game against his former team, the Oakland Raiders, since being traded to Chicago in September 2018.

Jacobs(2016-18) for one season in 2016.

- Bears running back Tarik Cohen attended North Carolina A&T (2013-16) where he played with Raiders offensive lineman Brandon Parker (2013-17). During their last year together in 2016, Cohen broke the school records for single-season TDS with 19.
- Chicago defensive back Kevin Toliver (2015-17) played with Raiders defensive end Arden Key (2015-17) and tight end Foster Moreau (2015-18) at LSU.
- Bears linebacker Nick Kwiatkoski played at West Virginia University (2012-15) where he played with Raiders safety Karl Joseph (2012-15) and defensive back Daryl Worley (2013-15). All three Mountaineer defenders were drafted in the 2016 NFL Draft (Joseph 1st round, 14th, Worley 3rd round, 77th and Kwiatkoski 4th round, 113th).

#### **PROFESSIONAL CONNECTIONS:**

- Bears wide receiver Cordarrelle Patterson was a member of the Super Bowl LIII winning New England Patriots for one season where he teamed up with Raiders offensive tackle Trent Brown who was also only at Patriot in 2018.
- Brown was also a member of the San Francisco 49ers for three seasons (2015-17) where he was teammates with Bears running back Mike Davis (2015-17).
- Bears defensive back Prince Amukamara played five seasons (2011-15) for the New York Giants where he played with Raiders defensive lineman Johnathan Hankins (2013-16).
- Bears offensive lineman Ted Larsen (2014-15) played with Raiders wide receiver JJ Nelson (2015-18) when the two were teammates with the Arizona Cardinals.

#### **HOMETOWN TIES:**

- Bears offensive lineman Charles Leno Jr. attended San Leandro High School (San Leandro, Calif.)
- He was named first team all-conference as an offensive tackle and second-team all-conference as a defensive end as a senior. He was also named firstteam all-East Bay and was selected to the "Cream of the Crop" Bay Area, which includes the top 22 players in the region.

## WEEK 5 • AT RAIDERS



#### LB • KHALIL MACK NOTES



- LB KHALIL MACK is in his sixth season in the NFL, and his second in Chicago, after posting his fourth consecutive double-digit sack season in 2018 as well as his fourth consecutive Pro Bowl honor while being named
- to the AP, PFWA and Sporting News All-Pro Teams.
- Mack has 4.5 sacks on the season, two coming in the MNF win over the Redskins and 1.5 in the home win over the Vikings. Mack sacked Redskins QB Case Keenum twice in the first half and forced two fumbles.
- Mack's 53.5 sacks since the start of 2015 are second most in the NFL behind Arizona's Chandler Jones (56.5).
- Mack has the most 3rd-quarter (16.0) and second-half (32.5) sacks in the NFL since 2015 and the third most in the fourth quarter (16.5).
- Mack has four forced fumbles on the season, which is tied for the league lead with Houston's Whitney Mercilus. Mack's 18 forced fumbles since the start of 2015 is also a league best.
- In six primetime games with the Bears, Mack has recorded 6.0 sacks for minus-57 yards, seven forced fumbles, two fumble recoveries, and an INT return for a touchdown.
- Last season Mack tied for the league lead with six forced fumbles in just 14 games (13 starts). He recorded 47 tackles, 12.5 sacks (led team), 11.0 tackles-forloss, three passes defensed, two fumble recoveries and one interception (returned for a touchdown).
- Mack led the Bears with 12.5 sacks last season, which tied for third all-time on Chicago's single-season sack list with Richard Dent (1993 & 87). Dent also holds the record with 17.5 in 1984. Mack and Dent are the only two Bears to have record at least 12.5 sacks in franchise history.

#### QB • MITCHELL TRUBISKY NOTES



- QB **MITCHELL TRUBISKY** is in his third NFL season in 2019 after being named to the Pro Bowl in 2018. He is 18-12 as a starter over two seasons, including a 14-4 mark since the start of 2018.
- Trubisky left the Sept. 29 game against the Vikings on the opening drive with a left shoulder injury.
- Before departing the Vikings game, Trubisky tied Billy Wade as the third fastest Bear to reach 6,000 career passing yards (30 games).
- Trubisky finished 25 of 31 passing for 231 yards, 3 TDs and 1 INT in the MNF win at Washington. It was Trubisky's fourth career game throwing three or more TDs and his eighth multi-touchdown game. Trubisky completed a career-high 20 passes in the first half as the Bears raced out to a 28-3 halftime lead.
- Trubisky has completed 63.7 percent of his passes for 6,004 yards in his career to go along with 34 TDs and 21 INTs. He also has racked up 690 rushing yards and five touchdowns.
- Trubisky is 6-2 in eight career starts against AFC opponents, completing 61.0 percent (139 of 228) of his passes for 1,701 yards with 10 TDs, 4 INTs and a 91.3 QBR.
- Trubisky became the sixth QB in Bears history to throw for 3,000 yards in a season (while missing 2 games) in 2018, joining Erik Kramer, Jay Cutler, Rex Grossman, Billy Wade and Jim Harbaugh.

1 bit

#### WR • ALLEN ROBINSON II NOTES



• WR ALLEN ROBINSON II is in his second season in Chicago. He has played in 60 career NFL games (56 starts) over five seasons with the Jacksonville Jaguars (2014-17) and Chicago Bears (2018-19), recording 281 receptions for 3,882 yards (13.8 avg) and 26 touchdowns.

This season he leads the Bears with 24 catches for 280 yards.

- In Week 1 Robinson paced the Bears with 102 yards receiving on seven catches (14.6 ypc), his 10th career 100-yard receiving game. Then in Week 2, he caught a clutch 25-yard pass with :01 second remaining to set up the game-winning field goal by Eddy Pineiro.
- Robinson has caught at least one pass in all 60 career regular season games in which he has played, tied for third among active players.

#### Most Consecutive Games with 1+ Reception to Start Their Career, Active Streaks

Player St	reak	Dates
De Andre Hopkins, HOU	99	9/09/2013 - present
Ødell Beckham Jr., NYG	63	10/05/2014 - present
Allen Robinson II, JAX-CHI	60	9/07/2014 - present
Jamison Ørowder, WAS-PHI	60	9/13/2015 - present
Stefon Diggs, MIN	59	10/04/2015 - present

- Robinson led the Bears with 754 receiving yards on 55 catches to go along with four touchdowns in his first season as a Bear in 2018.
- Robinson set a Bears postseason record with 143
  receiving yards and tied the postseason record with 10
  catches to go along with one touchdown in the Wild
  Card playoff victory vs. the Eagles. The previous record
  was 129 yards by Willie Gault in the Super Bowl XX.
  Robinson tied Matt Forte in terms of receptions, when
  he caught 10 passes in the NFC Championship game
  vs. Green Bay (1/23/11).

#### **RB** • TARIK COHEN NOTES



- RB TARIK COHEN is in his third NFL season after coming off a 2018 Pro Bowl season as a return specialist while also being named an AP All-Pro.
- Cohen has caught at least one pass from his running back position in all 36 career regular season games, including 10 games with six or more.

#### RBs with Most Consecutive Games with 1+ Reception, Active Streaks

Player	<u>Streak</u>	Dates
David Johnson, ARI	48	10/18/2015 - present
Tarik Cohen, CHI	36	9/10/2017 - present
Christian McCaffrey, CAR	36	9/10/2017 - present
Alvin Kamara, NO	35	9/11/2017 - present

- Cohen hauled in his first TD pass of the season, a 10-yarder from QB Chase Daniel on the opening drive of the Week 4 win over the Vikings.
- Last season Cohen led the NFL with 411 punt return yards, ranked third among NFL running backs with 725 receiving yards and led all NFL running backs with seven catches of at least 25 yards.
- According to ESPN Stats& Info, Tarik Cohen was second in the NFL last season with 98 targets without a drop, 27 behind Carolina's Christian McCaffrey (125) and three ahead of teammate Taylor Gabriel (95).

## WEEK 5 • AT RAIDERS



#### WR • TAYLOR GABRIEL NOTES



- WR **TAYLOR GABRIEL**, who sat out the Week 4 win over the Vikings (concussion), hauled in three receiving touchdowns in the first half at Washington in
- Week 3. He finished the night with six receptions for 75 yards and three scores.
- Gabriel became the first Bears player to have three receiving TDs in a game since Brandon Marshall (9/14/2014 at San Francisco).
- The last Bears player to have three or more first-half receiving touchdowns was Mike Ditka on Oct. 13, 1963 when he had three in a 52-14 win at the L.A. Rams.
- The last Bears player to have three or more touchdowns in a quarter was Gale Sayers on Oct. 17, 1965.
- Gabriel became the third player in Monday Night Football history to have three TDs in the first half (2016 Dwayne Allen, 1995 Jerry Rice).
- Gabriel's three TDs came within a span of 6:17. It was the fastest time span a player has scored three TD since Andre Rison in 1991.
- Gabriel joins Sammy Watkins (KC) and Mike Evans (TB) as the only 3 players with a game of 3+ receiving TDs so far this season.
- Gabriel now has 13 career receiving TDs and five since joining the Bears in 2018.

#### **RB** • DAVID MONTGOMERY NOTES



- RB **DAVID MONTGOMERY** is in his first season in the NFL. Chicago's first pick of the 2019 NFL Draft came in the third round when they traded up 14 spots to select the lowa State product with the 73rd overall selection.
- In four games he has rushed 58 times for 200 yards (3.4 ypc) and a touchdown, including eight catches for 61 yards.
- Led the Bears on the ground with 62 yards on 18 carries at Denver, scoring his first career TD in the process on a 1-yard leap.
- Montgomery, an Eagle Scout, played three seasons in Ames, finishing with 2,925 rushing yards and 26 touchdowns while posting 15 100-yard games and racking up 3,507 all-purpose yards.
- He also was a threat out of the backfield at lowa State, recording 71 career receptions for 582 yards.
- Last season he ranked third in the Big 12 in rushing yards per game (101.3) while leading the nation in forced missed tackles, according to Pro Football Focus, for the second straight year (99).

#### DB • HA HA CLINTON-DIX NOTES



- DB **HA HA CLINTON-DIX** is in his first season in Chicago after signing as a free agent in March.
- Clinton Dix enjoyed a career night in Week 3 on MNF against his former team, leading the Bears with nine tackles and two interceptions, one of which was returned 37 yards for his first career touchdown to put the Bears up 7-0, and another in the second half in which he returned it 59 yards.
- Clinton-Dix and teammate Kyle Fuller are both tied for the NFC lead with two interceptions apiece.
- His 96 yards of total interception return yardage was the most of his career.
- Clinton-Dix's pick-6 was the first for the Bears since Eddie Jackson's 41-yard interception return last Thanksgiving at Detroit.
- Clinton-Dix has 16 career INTs, including two as a member of the Bears. He has four career multi-interception games.

#### DT • AKIEM HICKS NOTES



- DT **AKIEM HICKS** is in his fourth season with the Bears and eighth overall, starting 84-of-112 contests with 33.5 sacks, 61 TFLs, 79 QBHs, 6 forced fumbles and 5 fumble recoveries with the Saints (2012-15), Patriots (2015) and Bears (2016-19).
- Hicks sat our the Week 4 win over the Vikings with a knee injury.
- Hicks finished second on the Bears with 7.5 sacks in 2018 and led the Bears with 12 TFL to go along with 16 QBH, earning his first Pro Bowl selection along the way.
- Since joining the Bears in 2016, Hicks ranks fifth among NFL defensive tackles and second in the NFC with 24.0 sacks.
- In the 3+ years he has been a Bear, Hicks leads the team in sacks (24.0), quarterback hits (56) and tackles for loss (39).
- Hicks carried one into the end zone for his first career rushing touchdown at the Giants in Week 13 last season. Hicks was the first Bears defensive player to score an offensive touchdown since former linebacker Brian Urlacher scored on a 27-yard pass from punter Brad Maynard on Dec. 23, 2001 at Washington.
- Hicks was the first Bears defensive lineman to score on a rushing touchdown since William Perry accomplished the feat twice in 1985.
- Hicks also recorded a sack at the Giants to become the third player in NFL history to have a sack and a rushing touchdown in the same game since sacks became an official stat in 1982, joining Shaun Smith in 2010 and William Perry in 1985.



#### LB • LEONARD FLOYD NOTES



- LB **LEONARD FLOYD** is in his fourth NFL season after being drafted in the first round of the 2016 NFL Draft out of Georgia.
- Floyd has started all 42 career games in which he has played and owns 17.5 career sacks with the Bears.
- Floyd led the Bears with 2.0 sacks vs. Green Bay, one in the first quarter and one in the third quarter, to bring his career total to 17.5 sacks. It was Floyd's sixth career multi-sack game and his third against Green Bay.
- Floyd finished the 2018 season with 4.0 sacks for minus-32 yards.
- As a rookie in 2016, Floyd recorded 7.0 sacks in 12 games for minus-49.5 yards.

#### DB • EDDIE JACKSON NOTES

WEEK 5 • AT RAIDERS



- DB **EDDIE JACKSON** is in his third NFL season after being named to his first Pro Bowl after the 2018 season. He also was named to the Associated Press All-Pro team.
- Has 17 tackles on the season, including 10 in the win at Denver. Also has one TFL and two PD.
- Jackson finished fourth in the NFL with six interceptions in 2018.
- Jackson scored five defensive touchdowns during the 2017-18 seasons, tied for the most all-time by a player in his first two NFL seasons, matching Erik McMillan's five TDs from 1988-89 with the New York Jets. He has three INT returns for scores, and two fumble returns.
- Jackson's fourth-quarter pick of Aaron Rodgers in Week 15 last season snapped Rodgers' streak without an interception at 402 pass attempts, the longest such streak in NFL history at the time.
- Jackson recorded a Pick-6 in back-to-back games vs. the Vikings and at the Lions in Weeks 11-12. Prior to Jackson, the last player with a Pick-6 in back-to-back games within a single season was Miami's Reshad Jones in 2015 (Source: STATS Research).
- Prior to Jackson, the last *Bears* player with a Pick-6 in back-to-back games was both Charles Tillman AND Lance Briggs, both doing so in weeks 4 and 5 of the 2012 NFL season (Source: STATS Research).
- In Week 9 Jackson forced and returned a Buffalo fumble 65 yards for a score. The touchdown marked Jackson's second career fumble recovery for a touchdown and his third return for a score of his young career. Since 1970, the only other player with 3+ defensive touchdowns of 65+ yards in a 2-season span is Deion Sanders (3 in 1994).

## **KYLE FULLER NOTES**



- DB KYLE FULLER was selected to his first Pro Bowl after the 2018 season and named to Associated Press All-Pro team after tying for first in the NFL with seven interceptions.
- Fuller and teammate Ha Ha Clinton-Dix are both tied for the NFC lead with two interceptions apiece.
- Fuller intercepted a pass for the second consecutive week in Week 3 at Washington.
- Fuller now has 17/INTs since entering the league in 2014, which ranks second in the NFC, one behind Detroit's Darius Slay.
- Recorded Chicago's first INT on the season late in the fourth quarter in the win at Denver.
- He has started/66 of/68 games for the Bears (2014-present), producing 17 interceptions, 66 passes defensed and 3 forced fumbles.
- Fuller's/seven/interceptions last season were the most by a Bear since Tim Jennings had nine in 2012, which led the NFL that season. The Bears single-season record is 10 by Mark Carrier in 1990.
- Fuller's two-year total of 43 PBUs during the 2017-18 seasons matched Detroit's Darius Slay for a leaguebest. Fuller had an NFL-best 21 last season and an 22 ín 2017.
- With another 20 passes defensed this season, Fuller would become the first player to have three consecutive seasons of 20 PD's or more since passes defensed became a stat in 1999. Only four other defensive backs have had three separate seasons of 20 PD's in their careers, they are: Champ Bailey (2002; 05-06), Ronde Barber (2001-02; 05), Casey Hayward (2012; 16-17), and Jonathan Joseph (2006, 09, 15).

#### EDDY PINEIRO NOTES



- K EDDY PIÑEIRO was acquired via trade with the Oakland Raiders on May 7 in exchange for a conditional seventh-round draft pick in 2021.
- Piñeiro drilled a 53-yard field goal as time expired to give Chicago the 16-14 victory in Week 2 at Denver.
- Piñeiro is to 8-of-9 on the season and his 88.9 FG percentage ranks fourth-best in the NFC. He is 2-for-2 on kicks of 50+ yards, both coming at Denver in Week 2.
- Piñeiro was 3-for-3 on field goals from 25, 38 and 30 yards in the Week 4 win over the Vikings.
- The last time Chicago made two 50+ yard field goals in the same game was 2011 in Week 12 at the Raiders (Robbie Gould).
- At the University of Flordia he connected on 29 of his last 30 field goal attempts between the end of the 2016 season and the entire 2017 campaign. He finished his career connection on 38-for-43 field goals (88.4 %), which ranks first in UF history (min. 35 attempts).

#### **ADDITIONAL NOTES**

WEEK 5 • AT RAIDERS

- Head coach **MATT NAGY** improved his career record against the Vikings to 3-0.
- Nagy is 6-2 against the NFC North in his career, including 4-1 at home.
- Nagy is 8-2 at Soldier Field during the regular season in his career.
- The Bears are 16-3 at home against the Vikings since 2001.
- The win gave Chicago its first three-game winning streak against Minnesota since a six-game streak between 2009 and '12.
- The Bears are 10-2 under Nagy when scoring first.
- The Bears are currently riding a four-game road winning streak, their longest since 2015, heading into this week's game at the Raiders in London.
- The Bears also have won six of their last seven road games overall dating to Week 9 of the 2018 season at Buffalo.
- With the Sept. 15 win at Denver, Nagy improved to 4-1 in his career the week following a loss.

#### WHERE THE BEARS RANK IN THE NFL DEFENSIVELY:

- 1st in negative yardage plays (-168 yards)
- T-1st in turnover margin (+6)
- T-1st Opponent Rushing Plays of 20+ yards (0)
- 2nd in points allowed per game (11.3)
- T-2nd Red Zone takeaways (2)
- 3rd in QB sacks (17)
- 3rd in rushing yards allowed per game (61.5)
- 3rd in third-down conversions (27.1 percent)
- 4th in takeaway points scored (30)
- 4th in yards allowed per play (4.4)
- T-4th in takeaways (8)
- 5th in total yards allowed per game (290.8)
- T-5th in interceptions (4)
- T-5th in fumble recoveries (4)
- Week 4 vs. the Vikings marked the 13th straight game in which the Bears defense held their opponent out of
- the endzone on their opening drive of the game. The last time Chicago's defense gave up an opening-drive touchdown was Week 7 of last season vs. New England (10/21/18).
- Since the start of 2018, Chicago's defense has seven defensive touchdowns, the most in the league during that span. The Jets are second with six.
- Since the start of 2018, Chicago has given up 35 total touchdowns (6 rushing, 26 passing, 3 returns), the fewest in the NFL. The next closest is New England with 39 touchdowns surrendered. The six rushing TDs allowed also is the fewest.

- The Bears defense has forced 7 fumbles this season and 24 since the start of last season, both of which are the third most in the NFL.
- The Bears two takeaways on the day brought their season total to eight, which is tied for the third most in the NFL. Their +6 turnover margin is tied for first with New England.
- The Bears allowed just 40 net rushing yards to the Vikings. It was the fewest allowed by the defense since 11/18/18 vs. Minnesota (22 yards).
- The Bears held Vikings RB Dalvin Cook (who entered Sunday as the NFL's leading rusher at 125.0 ypg/6.6 ypc) to 35 yards on 14 carries (2.5 ypc).
- The Bears have allowed just one 100-yard rusher in regulation (not including overtimes) over their past 38 regular-season games. The only player to do so over that span was Latavius Murray (at MIN) in Week 17 of the 2017 season.
- Since the start of the 2018 season, Chicago's defense has held opponents to under 100 net rushing yards in a league-best 16-of-20 contests.
- The Bears have only allowed a touchdown in five of 16 quarters of play this season.
- The Bears are 14-2 since the start of 2018 when holding opponents under 100 net rushing yards, also a league-best.
- DL NICK WILLIAMS recorded a career-high two sacks vs. the Vikings. His 4.0 sacks on the season ranks second only behind Mack on the team.
- DL ROY ROBERTSON-HARRIS recorded 1.5 sacks and now has 2.5 sacks on the season.
- LB NICK KWIATKOSKI tied a career high with 9 tackles and added 1.0 sack, 1 QBH, 2 TFL, 1 FF and a STT.
- In Week 1, the Bears defense held Aaron Rodgers and the Packers offense to negative yards gained (minus-12) through the first three drives of the game. That was the first time Rodgers had been held to negative yardage through a game's first three drives of his entire career. (ESPN Stats & Info).

NUMERICAL ROSTER											
No.	Name	Pos.		Wt.	Age	Exp.	College	Acquire			
4	Chase Daniel										
10	Mitchell Trubisky	QB	6-2		25	3	North Carolina	D1-1			
12	Allen Robinson II										
15	Eddy Piñeiro	K	5-11	177/	24	2	Florida	TR-19 (OAK			
16	Pat O'Donnell	P.,	6-4	212	28	6	Miami (Fla.)	D6b-14			
17	Anthony Miller	WR	5-11	199	24	2	Memphis	D2b-18			
18	Taylor Gabriel	WR	5-7	168	28	6	Abilene Christian	UFA-18 (ATL			
20	Prince Amukamara										
21	Ha Ha Clinton-Dix										
22	Kevin Toliver II										
23	Kyle Fuller										
24	Buster Skrine		5_9	197	20	a	Chattanooga	11ΕΛ_19 (NIV			
25	Mike Davis										
25	Deon Bush										
27	Sherrick McManis										
29	Tarik Cohen	КВ	5-6	191	24		North Larolina A&I				
32	David Montgomery	RB	5-10	222	22	R	lowa State	D3-1			
33	Duke Shelley										
36	DeAndre Houston-Carson										
39	Eddie Jackson										
44	Nick Kwiatkoski										
45	Joel lyiegbuniwe	LB	6-1	226	23	2	Western Kentucky	D4-1			
47	Isaiah Irving	LB	6-3	254	25	3	San lose State	UnFA-1			
48⁄	Patrick Scales		6-3		31	4	Utah State	WFA-15 (BAI			
52 /	Khalil Mack	I B	6-3	269	28	б	Buffalo	TR-18 (0AK			
55	Josh Woods										
57	Kevin Pierre-Louis		E_0	250	25 77	۲ د	Roston Collogo	LIEΛ_10 (NIV			
58	Roquan Smith	LD	0-0		2/ רר	ט ר	Coordia	וז זו) כו־UFA ו			
58 59	Danny Trevathan										
62	Ted Larsen										
65	Cody Whitehair										
68	James Daniels										
<i>6</i> 9/	Rashaad Coward										
70	Bobby Massie										
71	Jonathan Harris										
72	Charles Leno Jr	OL	6-3	307	27	6	Boise State	D7-1			
73	Cornelius Lucas III	OL	6-8	327	28	5	Kansas State	WFA-19 (NC			
75 /	Kyle Long	OL	6-6	332	30	7	Oregon	D1-1			
80	Trey Burton	TE	6-2	238	27	6	Florida	UFA-18 (PH			
81	J.P. Holtz										
82 /	Ben Braunecker										
83	Javon Wims										
84	Cordarrelle Patterson										
85	Bradley Sowell										
87											
- /	Adam Shaheen										
88	Riley Ridley										
91	Eddie Goldman	NI	b-3	318	25	5	Fiorida State				
94	Leonard Floyd										
95	Roy Robertson-Harris										
96	Akiem Hicks										
97	Nick Williams										
98	Bilal Nichols										
99							South Florida				

#### PRACTICE SQUAD

Pa

9 Tyler Bray QB	
14 Thomas IvesColgate	1FA-19
30 Michael JosephDB	1FA-18
37 Stephen DenmarkDB	D7b-19
35 Ryan NallOregon State	1FA-18 •
38 Kerrith Whyte JrRB	D7a-19
49 Jesper Horsted	1FA-19
64 Alex BarsNotre Dame0L	1FA-19
67 Sam MustipherOL	1FA-19

#### **INJURED RESERVE**

T.J. Clemmings	OL	6-4	337	27	5	Pittsburgh	UFA-19 (MIN)
Josh Simmons	DB	6-3	205	23	R	Limestone	UnFA-19



#### ALPHABETICAL ROSTER

No.		Pos.						
20	Amukamara, Prince							
2	Braunecker, Ben							
0	Burton, Trey							
6	Bush, Deon							
	Clinton-Dix, Ha Ha							
Э	Cohen, Tarik	RB	5-6	191	24	3	North Carolina A&1	Bunn, N.
9	Coward, Rashaad	OL	6-5	326	24	2	Old Dominion	Brooklyn, N.
	Daniel, Chase	QB	6-0	229	32	11	Missouri	Southlake, Tex
3	Daniels, James	ÓL	6-3	305	22	2	lowa	
5	Davis, Mike	RB	5-9	221	26	5	South Carolina	Atlanta, C
1	Floyd, Leonard	LB	6-5	240	27	4	Georgia	Atlanta, C
}	Fuller, Kyle							
}	Gabriel, Taylor							
	Goldman, Eddie							
	Harris, Jonathan							
5	Hicks, Akiem							
1	Holtz, J.P.							
5	Houston-Carson, DeAnd							
7	Irving, Isaiah	I R	0 0 6-3	251	20	ד ב	San loco Stato	Vacavilla Ca
5	lyiegbuniwe, Joel							
3	Jackson, Eddie							
, 1	Kwiatkoski, Nick							
	Larsen, Ted	LD	b-2	243	Zb	4 10	West Virgillia	Delliel Park, Per
2								
	Leno Jr., Charles							
	Long, Kyle							
3	Lucas III, Cornelius							
Э	Lynch, Aaron							
2	Mack, Khalil							
)	Massie, Bobby							
7	McManis, Sherrick							
7	Miller, Anthony							
2	Montgomery, David							
3	Nichols, Bilal	DT	6-3	313	23	2	Delaware	Newark, D
5	O'Donnell, Pat	P	6-4	212	28	6	Miami (Fla.)	Lake Worth, F
4	Patterson, Cordarrelle							
7	Pierre-Louis, Kevin	LB	6-0	231	27	6	Boston College	Norwalk, Cor
;	Piñeiro, Eddy	K	5-11	177	24	2	Florida	Miami, F
В	Ridley, Riley							
5	Robertson-Harris, Roy							
	Robinson II, Allen							
B	Scales, Patrick							
7	Shaheen, Adam							
3	Shelley, Duke							
ŀ	Skrine, Buster							
}	Smith, Roquan							
-								
	Sowell, Bradley							
2	Toliver II, Kevin	UD	b-2	לצו דרר	23	∠ o	LOU	Voungeteurs Of
9	Trevathan, Danny							
)	Trubisky, Mitchell							
5	Whitehair, Cody							
7	Williams, Nick							
3	Wims, Javon							
5	Woods, Josh	LB	6-1	236	23	1	Maryland	Baltimore. M

#### PRACTICE SQUAD

64	Bars, Alex	OL	6-5	314	24	R	Notre Dame	Nashville, TN
9	Bray, Tyler	QB	6-6	223	27	6	Tennessee	Clovis, Calif.
37	Denmark, Stephen	ĎB	6-2	217	23	R	Valdosta State	Tallahassee, Fla.
49	Horsted, Jesper	TE	6-3	237	22	R	Princeton	Shoreview, Minn.
14	lves, Thomas	WR	6-4	218	23	R	Colgate	Hinsdale, III.
30	Joseph, Michael	DB	6-0	194	24	1	Dubuque	Oswego, III.
67	Mustipher, Sam	OL	6-2	311	23	R	Notre Dame	Owings Mills, MD
35	Nall, Ryan	RB	6-2	239	23	1	Oregon State	Sandy, Ore.
38	Whyte Jr., Kerrith	RB	5-10	204	22	R	Florida Atlantic	Loxahatchee, Fla.

#### **INJURED RESERVE**

C	Ilemmings, T.J	.OL	.6-4	337	27	.5	Pittsburgh	Teaneck, N.J. 🖄
S	Simmons, Josh	.DB	. 6-3	205	23	.R	Limestone I	Moncks Corner, S.C.

*				- [	PTH CHART/PR		PIOTINNE		
				- 1'		ומחפות	GINTIONS		
		4	_		OFFEI	NSE			
*	WR	18	Taylor Gabriel	84	Cordarrelle Ratterson				
	TE	80	Trey Burton	87	Adam Shaheen	82	Ben Braunecker	81 J.P. I	Holtz
	RT	70	Bobby Massie	69	Rashaad Coward			85 Bradl	ley Sowell
	RG	75	Kyle Long	62	Ted Larsen				
*	С	68	James Daniels	62	Ted Larsen				
	LG	65	Cody Whitehair						
	LT		Charles Leno Jr.	73	Cornelius Lucas III				
	QB		Mitchell Trubisky	4	Chase Daniel				
	RB		Tarik Cohen		Mike Davis	<u>32</u>	2 David Montgomery		
	WR		Allen Robinson II		Javon Wims				
	WR	17	Anthony Miller	<u>88</u>	Riley Ridley				
_	$\sim$				DEFEI				
-	DT	96	Akiem Hicks	95	Roy Robertson-Harris		Jonathan Harris		
	NT	/	Eddie Goldman		Nick Williams	<u>/  </u>	<u>501141111111111111111111111111111111111</u>		
	DE		Bilal Nichols	01					
/	OLB		Khalil Mack	47	Isaiah Irving				
<u> </u>			Danny Trevathan		Nick Kwiatkoski	55	Josh Woods		
	ILB		Roquan Smith		Joel lyiegbuniwe	57	Kevin Pierre-Louis		
_	OLB		Leonard Floyd		Aaron Lynch				
/ /	⊂св∕	23/	Kyle Fuller	24	Buster Skrine	<u>33</u>	<u> Duke Shelley</u>		
<i>_</i> .	S	//	Ha Ha Clinton-Dix	26	Deon Bush				
/	<b>/</b> \$		Eddie Jackson	36	DeAndre Houston-Carso	on 27	Sherrick McManis		
	СВ	20	Prince Amukamara	22	Kevin Toliver II				
<b>*</b>					SPECIAL	TEAMS			
	P	/16	Pat O'Donnell						
	K∕		Eddy Piñeiro						
	/ Ľs		Patrick Scales						
· /	/ н		Pat O'Donnell						
//	KR	/	Cordarrelle Patterson		Anthony Miller				
	PR	/ 29	/Tarik Cohen	39	Eddie Jackson	<u>33</u>	<u>B</u> Duke Shelley		
			rline denotes rookie						
*	/	/	nthesis denotes injured/s	suspe	ended)				
Р	, í	· ·	amara (ah-MOO-kah				COACHES		
			(tuh-REEK)		,		Sean <b>Desai</b> (d-s	iah)	
			ward (ruh-SHADD)				Mike Furrey (FL		
			(ah-KEEM)				Mark Helfrich (H		
			niwe (jo-ELL ee-YAY	-boo	-nee-way)		Harry Hiestand		
			ski (kwit-KOW-skee)		.,		Matt Nagy (NEH		
			KAH-leel)				Donovan Raiola		
			Manis (SHARE-rick n	nick-	MAN-us)		Shane Toub (tol		
			Patterson (kor-DARE-		,			,	
			en (shuh-HEEN)	• /					
			(SKREEN)						
			than (truh-VAY-than)						
	, ,								

16





#### HOW THEY WERE BUILT

/ear	Draft (23)	Free Agents (19)	College Free Agents (7)	Trade/Waiver (3)
2019 (12)	(3) David Montgomery (4) Riley Ridley (6) Duke Shelley	Ha Ha Clinton-Dix Mike Davis Cornelius Lucas III Cordarrelle Patterson Buster Skrine Ted Larson Kevin Pierre-Louis	Jonathan Harris	Eddy Pineiro J.P. Holtz
2018 (16)	(1) Roquan Smith (2a) James Daniels (2b) Anthony Miller (4) Joel lyiegbuniwe (5) Bilal Nichols (7) Javon Wims	Trey Burton Chase Daniel Taylor Gabriel Aaron Lynch Allen Robinson II Nick Williams	Kevin Toliver II Josh Woods	Khalil Mack
2017 (8)	(1) Mitchell Trubisky (2) Adam Shaheen (4a) Eddie Jackson (4b) Tarik Cohen	Prince Amukamara Bradley Sowell	Rashaad Coward Isaiah Irving	
2016 (10)	(1) Leonard Floyd (2) Cody Whitehair (4a) Nick Kwiatkoski (4b) Deon Bush (6) DeAndre Houston-Carson	Akiem Hicks Bobby Massie Danny Trevathan	Ben Brauncecker Roy Robertson-Harris	
2015 (2)	(2) Eddie Goldman	Patrick Scales		
2014 (3)	(1) Kyle Fuller (6a) Pat O'Donnell (7) Charles Leno Jr.			
2013 (1)	(1) Kyle Long			

2012 (1)

#### BEARS BY HOME STATE

Alabama (1) Nick Williams

<u>Arizona (1)</u> Prince Amukamara

California (4) Akiem Hicks Isaiah Irving Charles Leno Jr. Roy Robertson-Harris

Connecticut (1) Kevin Pierre-Louis

<u>Delaware (1)</u> Bilal Nichols

Florida (11) Trey Burton Deon Bush Ha Ha Clinton-Dix Eddie Jackson Aaron Lynch Khalil Mack Pat O'Donnell Eddy Pineiro Riley Ridley Kevin Toliver Javon Wims Georgia (5) Mike Davis Leonard Floyd Duke Shelley Buster Skrine Roquan Smith Illinois (2) Jonathan Harris Sherrick McManis

<u>Indiana (1)</u> Ben Braunecker

Kansas (1) Ted Larsen

Kentucky (2) Joel lyiegbuniwe Patrick Scales

<u>Louisiana (1)</u> Cornelius Lucas III

Maryland (2) Kyle Fuller Josh Woods

Michigan (1) Allen Robinson

Mississippi (2) Bobby Massie Bradley Sowell **Nebraska (1)** Cody Whitehair

<u>New York (1)</u> Rashaad Coward

<u>North Carolina (1)</u> Tarik Cohen

Ohio (5) James Daniels David Montgomery Adam Shaheen Danny Trevathan Mitchell Trubisky

Pennsylvania (2) Nick Kwiatkoski J.P. Holtz

South Carolina (1) Cordarrelle Patterson

Tennessee (1) Anthony Miller

<u>Texas (2)</u> Chase Daniel Tavlor Gabriel

Virginia (3) Eddie Goldman D. Houston-Carson Kyle Long American Athletic Conference (2) Aaron Lynch (USF) Anthony Miller (MEM)

Atlantic Coast Conference (7) Deon Bush (MIAMI) Kyle Fuller (VT) Eddie Goldman (FSU) Ted Larsen (NCST) Pat O'Donnell (MIAMI) Kevin Pierre-Louis (BC) Mitchell Trubisky (UNC)

Big Ten Conference (6) Prince Amukamara (NEB) James Daniels (IOWA) Sherrick McManus (NW) Allen Robinson (PSU) Josh Woods (UMD) J.P. Holtz (PSU)

Big 12 Conference (6) Chase Daniel (MIZ) Nick Kwiatkoski (WVU) Cornelius Lucas III (KSU) David Montgomery (ISU) Duke Shelley (KSU) Cody Whitehair (KSU)

Colonial Athletic Association (2) DeAndre Houston-Carson (W&M) Bilal Nichols (DEL)

Conference USA (3) Rashaad Coward (ODU) Joel lyiegbuniwe (WKU) Roy Robertson-Harris (UTEP)

Great Lakes Athletic Conference (1) Adam Shaheen (Ashland)

Great Lakes Valley Conference (1) Jonathan Harris (Lindenwood)

BEARS BY NCAA CONFERENCE

Sherrick McManis

Great Plains Athletic Conference (1) Akiem Hicks (Regina)

Ivy League (1) Ben Braunecker (HARV)

Mid-American Conference (1) Khalil Mack (BUFF)

Mid-Eastern Athletic Conference (1) Tarik Cohen (UNC A&T)

Mountain West Conference (3) Isaiah Irving (SJSU) Charles Leno Jr. (BSU) Patrick Scales (USU)

Pac 12 Conference (1) Kyle Long (ORE)

Patriot League (1) Abdullah Anderson (BU)

Southern Conference (2) Buster Skrine (CHAT) Nick Williams (SAM)

Southeastern Conference (14) Trey Burton (UF) Ha Ha Clinton-Dix (UF) Mike Davis (USC) Leonard Floyd (UGA) Eddie Jackson (ALA) Bobby Massie (MISS) Cordarrelle Patterson (TENN) Eddy Pineiro (UF) Riley Ridley (UGA) Roquan Smith (UGA) Bradley Sowell (MISS) Kevin Toliver (LSU) Danny Trevathan (UK) Javon Wims (UGA)

Southland Conference (1) Taylor Gabriel (ACU)



## THE LAST TIME ...

	TEAM	
*	Won in Ove	rtime:
		10/15/2017 at Baltimore (27-24)
	, By Opp.	– 12/2/2018 at New York Giants (30-27)
	7 - F F	
*	Won in Reg	ulation by Scoring Go-Ahead Points in the Last 2 Minutes
	By BEARS	<ul> <li>9/15/2019 at Denver (E. Piñeiro 53-yd FG as time expired 0:00)</li> </ul>
	By Opp.	- 12/3/2017 vs. San Francisco (15-14, R. Gould 24-yd FG with :04 remaining)
*	Sent Game t	to Overtime by Scoring in the Last Two Minutes of Regulation
	By BEARS	12/2/2018 at NY Giants (Miller 1-yd pass from Cohen with :00 remaining; NYG won 30-27 in OT)
	Ву Орр.	- 10/15/2017 at Baltimore (Campanaro 77 yd. punt return with 1:37 left; Flacco 2-pt pass to Boyle)
	Shutout	
	By BEARS	– 11/18/2010 at Miami (16-0)
$\sim$	Ву Орр.	– 9/27/2015 at Seattle (26-0)
	3	
	Did Not Allo	w Opponent to Score a Touchdown (non-shutout)
_	By BEARS	/- 12/23/2018 at San Francisco (held SF to 3 FGs; 14-9 CHI)
	Ву Орр.	<ul> <li>– 11/26/2017 at Philadelphia (held Chicago to 1 FGs; 31-3 PHI)</li> </ul>
/		or-More Points
	By BEARS	//11/4/2018 at Buffalo (32 points; 41-9)
//	Ву Орр. 🖉	/ 11/26/2017 at Philadelphia (28 points, 31-3)
•		
		After/Trailing/by 20-or-More Points
	By BEARS	–/ 10/16/2006 at Arizona (24-23 after trailing 20-0 and 23-3)
*	Ву Орр.	/- /9/9/2⁄018 at Green Bay (24-23 after trailing 20-0)
/		
/ /		Trailing at End of the 1st Quarter
	By BEARS	/ /9/15/2019 at Denver (16-14 after trailing 3-0)
*	Ву О́рр.	-/ 10/21/2018 vs. New England (38-31 after trailing 10-7)
		Trailing at Halftime
	By BEARS	<ul> <li>12/23/2018 at San Francisco (14-9 after trailing 9-7)</li> </ul>
/•	Ву Орр.	<ul> <li>12/2/2018 at New York Giants (30-27 ot after trailing 14-10)</li> </ul>
, ,		
		Frailing at End of the 3rd Quarter
/.		<ul> <li>11/22/2018 at Detroit (23-16 after trailing 13-9)</li> <li>10 (14 (2010 at Miami (11 20 OT after trailing 21 12)</li> </ul>
, -	Ву Орр.	<ul> <li>10/14/2018 at Miami (31-28 OT after trailing 21-13)</li> </ul>
/	Won After T	Frailing By 10-Plus Points in 4th Quarter
	By BEARS	- 10/11/2015 at Kansas City (18-17 after trailing by 11, 17-6)
/.	By Opp.	- 9/9/2018 at Green Bay (24-23 after trailing 20-3)
/	ву орр.	
	Scored 20 or	r More Points in a Quarter
		<ul> <li>– 9/23/2019 at Washington (21 in 2nd quarter; 31-15 CHI)</li> </ul>
*	By Opp.	<ul> <li>– 9/9/2018 at Green Bay (21 in 4th quarter; 24-23 GB)</li> </ul>
	-,	
	Scored 30 or	r More Points in a Half
	By BEARS	– 9/30/2018 vs. Tampa Bay (38 in 1st half; 48-10 CHI)
Ť	Ву Орр.	<ul> <li>– 11/9/2014 at Green Bay (42 in 1st half; 55-14 GB)</li> </ul>
	Scored Touc	hdowns on Offense and Defense
•	By BEARS	<ul> <li>9/23/2019 at Washington (3 offense; 1 defense; 31-15 CHI)</li> </ul>
	Ву Орр.	<ul> <li>12/2/2018 at New York Giants (2 offense; 1 defense; 30-27 ot NYG)</li> </ul>
	Scored Touc	hdowns on Offense, Defense and Special Teams
*	By BEARS	<ul> <li>– 11/4/2012 at Tennessee (4 offense; 1 defense; 1 special teams; 51-20 CHI)</li> </ul>
	Ву Орр.	<ul> <li>9/20/2015 vs. Arizona (5 offense; 1 defense; 1 special teams; 48-23 ARZ)</li> </ul>



#### THE LAST TIME ...

#### Won on Monday Night Football

By BEARS	_	9/23/2019 at Washington (31-15 on ESPN's Monday Night Football)
Ву Орр.	_	10/9/2017 vs. Minnesota (20-17 on ESPN's Monday Night Football)

#### Won on Sunday Night Football

By BEARS	-	12/9/2018 vs. Los Angeles (15-6 on NBC's Sunday Night Football)
Ву Орр.	-	9/9/2018 at Green Bay (24-23 on NBC's Sunday Night Football)

#### Won on Thursday Night Football

By BEARS – 11/26/2015 at Green Bay (17-13 CHI on NBC's Thursday Night Football)

By Opp. – 9/28/2017 at Green Bay (35-14 on CBS/NFLN's Thursday Night Football)

#### No Turnovers

 By BEARS
 9/29/2019 vs. Minnesota (CHI, 16-6)

 By Opp.
 9/5/2019 vs. Green Bay Packers (GB, 10-3)

#### **OFFENSE**

#### Touchdown Scored on First Offensive Possession to Start Game

By BEARS – 9/29/2019 vs. Minnesota (T. Cohen 10-yd TD pass from C. Daniel; 16-6 CHI)

By Opp. – 10/21/2018 vs. New England (J. Edelman 9-yd pass from T. Brady; 38-31 NE)

#### **Touchdown Scored on First Offensive Possession of 2nd Half**

By BEARS	-	12/23/2018 at San Francisco (J. Howard 2-yd run; 14-9 CHI)
Ву Орр.	_	12/2/2018 at New York Giants (R. Shepard 49-yd pass from Beckham; 30-27 ot NYG)

#### No Sacks Allowed

By BEARS – 9/15/2019 at Denver By Opp. – 10/14/2018 at Miami

#### **No Turnovers and No Sacks Allowed**

- By BEARS 9/15/2019 at Denver
- By Opp. 12/24/2016 vs. Washington

#### **Successful Two-Point Conversion**

By BEARS – 12/30/2018 at Minnesota (Nick Kwiatkoski pass from Trubisky)

By Opp. – 9/15/2019 at Denver (E. Sanders pass from J. Flacco)

#### **Failed Two-Point Conversion**

By BEARS – 11/22/2018 at Detroit (pass failed) By Opp. – 9/29/2019 vs. Minnesota (pass failed)

#### 500-or-More Total Net Yards of Offense

By BEARS – 10/9/2016 at Indianapolis (522; 125 rushing, 397 passing)

By Opp. – 10/18/2018 at Miami (541; 161 rushing, 380 passing)

#### 400-or-More Total Net Yards of Offense

By BEARS – 11/11/2018 vs. Detroit (402; 54 rushing, 348 passing) By Opp. – 11/26/2017 at Philadelphia (420; 176 rushing, 244 passing)

#### 300-or-More Net Rushing Yards by Team

By BEARS	_	9/9/1984 vs. Denver (302 yds on 50 carries, 2 TDs)
Ву Орр.	_	10/14/2007 vs. Minnesota (311 yds on 43 carries, 3 TDs)

#### 200-or-More Net Rushing Yards by Team

By BEARS	-	12/10/2017 at Cincinnati (232 yards on 38 carries, 3 TDs)
Ву Орр.	-	12/24/2016 vs. Washington (208 yards on 35 carries, 4 TDs)

## THE LAST TIME ...

_	
	Individual 200-Yard Rushing Game
*	By BEARS – 10/2/2011 vs. Carolina (Matt Forte, 205 yds on 25 carries, 1 TD)
	By Opp. – 12/1/2013 at Minnesota (Adrian Peterson, 211 yds on 35 carries, 0 TD)
	Individual 150-Yard Rushing Game
*	By BEARS – 10/15/2017 at Baltimore (Jordan Howard, 167 yds on 36 carries, 0 TD)
	By Opp. – 12/18/2016 vs. Green Bay (Ty Montgomery, 162 yds on 16 carries, 2 TDs)
	Individual 100-Yard Rushing Game
*	By BEARS – 12/30/2018 at Minnesota (Jordan Howard, 109 yds. on 21 carries, 2 TDs)
	By Opp. – 12/2/2018 at New York Giants (Saquon Barkley, 125 yds on 24 carries, 0 TD)
_	Two 100-Yard Rushers in the Same Game
-	By BEARS – 11/10/1985 vs. Detroit (207 total; Walter Payton - 105, Matt Suhey - 102)
/	
/	By Opp. – 12/22/2013 at Philadelphia (248 total; LeSean McCoy - 133, Bryce Brown - 115)
$\overline{}$	Consecutive 100-Yard Rushing Games
	By BEARS /- /12/24/2016 vs. WAS & 1/1/2017 at MIN (Jordan Howard; 119 vs. WAS, 135 at MIN)
_	By Opp. // 12/1/2013 at MIN & 12/9/2013 vs. DAL (A. Peterson, MIN - 211; D. Murray, DAL - 146)
٠.	Combined 200-Yards Rushing by Two Players (Non 200-Yard rusher, top 2 rushers)
/	By BEARS – /12/10/2017 at Cincinnati (227 total; Jordan Howard - 147 and Tarik Cohen - 80)
//	By Opp. //12/18/2016 vs. Green Bay (207 total; Ty Montgomery - 162, C. Michael - 45)
*	60 Team Rushing Attempts
	By BEARS – /11/8/1981 at Kansas City (61 for 201 yards, 0 TD)
	By Øpp. – Never
	By Super Contraction of the Cont
• /	50 Team Rushing Attempts
/ /	By BEARS – 10/15/2017 at Baltimore (54 for 231 yards, 0 TD)
	By Opp. – /10/30/1988 at New England (54 for 185 yards, 0 TD)
*	
	40 Team Rushing Attempts
	By BEARS / – 12/4/2016 vs. San Francisco (40 for 142 yards, 3 TDs)
	By Øpp. / – 9/25/2016 at Dallas (41 for 199 yards, 3 TDs)
	/individual 40 Rushing Attempts
	By BEARS – 11/20/1977 vs. Minnesota (Walter Payton, 40 for 275 yards, 1 TD)
/	By Opp. – Never
*	
	Individual 30 Rushing Attempts
/	By BEARS – 10/15/2017 at Baltimore (Jordan Howard, 36 for 167 yards, 0 TD)
/	By Opp. $-$ 9/25/2016 at Dallas (Ezekiel Elliott, 30 for 140 yards, 0 TD)
	Ducking Diay of 75 Dius Varde
	Rushing Play of 75-Plus Yards
	By BEARS – 11/27/1988 vs. Green Bay (Neal Anderson, 80-yard TD run)
•	By Opp. – 11/4/2012 at Tennessee (Chris Johnson, 80-yard TD run)
	Rushing Play of 50-Plus Yards
	By BEARS – 11/19/2017 vs. Detroit (Jordan Howard, 50-yard run)
	By Opp. – 10/9/2017 vs. Minnesota (J. McKinnon, 58-yard TD run)
	3-Plus Rushing Touchdowns by Team
	By BEARS – 12/24/2017 vs. Cleveland (3, J. Howard - 2, M. Trubisky - 1)
	By Opp. – 12/24/2016 vs. Washington (4, K. Cousins - 2, M. Brown - 1, C. Thompson - 1)
ý	/ · · · · · · · · · · · · · · · · · · ·
	3-Plus Rushing Touchdowns by Individual
	By BEARS – 12/4/2016 vs. San Francisco (Jordan Howard, 3)
*	By Opp. – 10/20/2013 at Washington (Roy Helu, 3)

By BEARS By Opp. <b>400 Gross \</b> By BEARS	THE LAST TIME ning Touchdowns by Individual – 12/30/2018 at Minnesota (Jordan Howard, 2 TDs) – 11/22/2018 at Detroit (L. Blount, 2 TDs)
By BEARS By Opp. <b>400 Gross \</b> By BEARS	– 12/30/2018 at Minnesota (Jordan Howard, 2 TDs)
By Opp. <b>400 Gross \</b> By BEARS	
By BEARS	
	/ards Passing by Team
Ву Орр.	<ul> <li>10/18/2015 at Detroit (405; 27 of 42, 4 TDs, 1 INT)</li> </ul>
	Passing by Individual
	<ul> <li>11/14/1999 vs. Minnesota (Jim Miller - 422; 34 of 48, 3 TDs, 1 INT)</li> <li>10 (10 (2015 at Datask (Matthew Stafford - 405, 27 of 42, 4 TDs, 1 INT)</li> </ul>
Ву Орр.	<ul> <li>10/18/2015 at Detroit (Matthew Stafford - 405; 27 of 42, 4 TDs, 1 INT)</li> </ul>
	Passing by Individual
By BEARS By Opp.	<ul> <li>11/11/2018 vs. Detroit (Mitchell Trubisky - 355; 23 of 30, 3 TDs, 0 INT)</li> <li>9/23/2019 at Washington (Case Keenum - 332; 30 of 43, 2 TDs, 3 INTs)</li> </ul>
,	-
	e 300 Yards Passing Games by Individual
By BEARS By Opp.	<ul> <li>10/14/2018 at MIA &amp; 10/21/2018 vs. New England (M. Trubisky - 316 at MIA &amp; 333 vs. NE)</li> <li>11/23/2014 vs. TB &amp; 11/27/14 at DET (J. McCown 341 vs. TB, M. Stafford 390 at DET)</li> </ul>
Four Conse By BEARS	cutive 300 Yards Passing Games by Individual – 2016 Weeks 3-6 (B. Hoyer - 317 at DAL; 302 vs. DET; 397 at IND; 302 vs. JAX)
By Opp.	-
60-Dlus Da	ssing Attempts by Individual
	<ul> <li>– 11/16/1997 vs. NY Jets (Erik Kramer - 60; 32 of 60, 354 yards, 2 TDs, 3 INTs)</li> </ul>
Ву Орр.	<ul> <li>– 11/13/2011 vs. Detroit (Matthew Stafford - 63; 33 of 63, 329 yards, 1 TD, 4 INTs)</li> </ul>
50-Plus Pa	ssing Attempts by Individual
By BEARS	- , .
Ву Орр.	<ul> <li>9/15/2019 at Denver (Joe Flacco - 50; 35 of 50, 292 yards, 1 TD, 1 INT)</li> </ul>
40-Plus Pa	ssing Attempts by Individual
By BEARS	<ul> <li>12/16/2017 at Detroit (Mitchell Trubisky - 41; 31 of 46, 314 yards 1 TD, 3 INTs)</li> </ul>
Ву Орр.	<ul> <li>9/23/2019 at Washington (Case Keenum - 43; 30 of 43, 2 TDs, 3 INTs)</li> </ul>
30-Plus Pa	sing Completions by Individual
By BEARS	<ul> <li>12/16/2017 at Detroit (Mitchell Trubisky - 31; 31 of 46, 314 yards 1 TD, 3 INTs)</li> </ul>
Ву Орр.	<ul> <li>9/23/2019 at Washington (Case Keenum - 30; 30 of 43, 2 TDs, 3 INTs)</li> </ul>
6-Or-More I	Passing Touchdowns by Individual
By BEARS	<ul> <li>9/30/2018 vs. Tampa Bay (Mitchell Trubisky - 354; 19 of 26, 6 TDs, 0 INT)</li> </ul>
Ву Орр.	<ul> <li>11/09/2014 at Green Bay (Aaron Rodgers - 18 of 27, 6 TDs, 0 INT)</li> </ul>
	Passing Touchdowns by Individual
By BEARS	
Ву Орр.	<ul> <li>11/09/2014 at Green Bay (Aaron Rodgers - 18 of 27, 6 TDs, 0 INT)</li> </ul>
	Passing Touchdowns by Individual
By BEARS	
Ву Орр.	<ul> <li>9/28/2017 at Green Bay (Aaron Rodgers - 4; 18 of 26, 179 yards, 4 TDs, 0 INT)</li> </ul>
	Receptions by Indivdual
-	<ul> <li>12/2/2018 at New York Giants (Tarik Cohen, 12 receptions, 156 yards, 0 TD)</li> </ul>
Ву Орр.	<ul> <li>9/15/2019 at Denver (Emmanuel Sanders, 11 receptions, 98 yards, 1 TD)</li> </ul>
200-Plus R	eceiving Yards by Indivdual
By BEARS	<ul> <li>12/1/2013 at Minnesota (Alshon Jeffery, 245 yards, 12 receptions, 2 TDs)</li> <li>12/17/2000 at San Francisco (Terrell Owens, 283 yards, 20 receptions, 1 TD)</li> </ul>

. . . . . . . . .

_	THE LAST TIME	
	<b>150-Plus Receiving Yards by Indivdual</b> By BEARS – 12/2/2018 at New York Giants (Tarik Cohen, 156 yards, 12 receptions, 0 TD)	
*	By Opp. – 10/18/2018 at Miami (Albert Wilson, 155 yards, 6 receptions, 2 TDs)	
	by opp. 10/10/2010 at Halann (Albert Wilson, 105 yalus, o receptions, 2 103)	
	100-149 Receiving Yards by Indivdual	
*	By BEARS – 9/5/2019 vs. Green Bay (A. Robinson II, 7 rec., 102 yds)	
	By Opp. – 9/29/2019 vs. Minnesota (Stefon Diggs, 108 yards, 7 receptions)	
	Two 100-Yard Receivers	
÷	By BEARS – 11/11/2018 vs. Detroit (A. Robinson II, 6 rec., 133 yds, 2 TDs; A. Miller, 5 rec., 122 yds, 1 TE	(כ
	By Opp. – 11/23/2014 vs. Tampa Bay (Vincent Jackson 117 yards and Louis Murphy 113 yards)	
	Three 100 MA Descharge	
-	Three 100-Yard Receivers By BEARS – Never	
_	By Opp. – 12/26/1982 at L.A. Rams (George Farmer 183, Preston Dennard 122 and Wendell Tyler 10	17)
Ŋ		,2)
	Consecutive 100 Yards Receiving by Individual	
/	By BEARS / 9/30/2018 vs. TB & 10/14/2018 at MIA (T. Gabriel 104 vs. TB, 110 at MIA)	
_	By Opp. // 12/18/2016 vs. GB, 12/24/2016 vs. WAS & 1/1/17 at MIN (J. Nelson 124 vs. GB; D. Jackson	
	114 vs. WAS; K. Rudolph 117 at MIN)	
•		
/	Pass Play of 80-Plus Yards	
	By BEARS - /11/15/2015 at St. Louis (Jay Cutler to Jeremy Langford, 83 yards, TD)	
/	By Opp. / 9/10/2017 vs. Atlanta (Matt Ryan to Austin Hooper, 88 yards, TD)	
•	Pass Play of 60-Plus Yards	
	By BEARS – 10/28/2018 vs. New York Jets (Mitchell Trubisky to Tarik Cohen, 70 yards/TD)	
	By Opp. – 10/14/2018 at Miami (Brock Osweiler to Albert Wilson, 75 yards/TD)	
• /		
	Offensive Lineman Caught a Pass	
	By BEARS $/ - 12/9/2018$ vs. Los Angeles (Mitchell Trubisky to Bradley Sowell, 2-yard TD pass)	
	By Opp. $/$ –/ 11/16/2003 vs. St. Louis (Marc Bulger to Adam Timmerman, -7 yards)	
	Øffensive Lineman Scored a Touchdown	
	By BEARS – 2/9/2018 vs. Los Angeles (Mitchell Trubisky to Bradley Sowell, 2-yard TD pass)	
/.	By Opp. – 11/16/1969 at Atlanta, Mal Snider (48-yard kickoff return)	
/	Quarterback Caught a Pass	
	By Bears – 11/22/2018 at Detroit (Chase Daniel from Anthony Miller, 8 yards)	
	By Opp. – 12/16/2012 vs. Green Bay (Aaron Rodgers from Rodgers, -1 yard)	
/	Running Back Threw a Touchdown Pass	
/	By Bears – 12/2/2018 at New York Giants (Tarik Cohen to Anthony Miller, 1 yard)	
•	By Opp. – Unknown	
	Wide Receiver Threw a Touchdown Pass	
	By Bears – 1/1/2017 at Minnesota (Cameron Meredith to Matt Barkley, 2 yards)	
•	By Opp. – 12/2/2018 at New York Giants (Odell Beckham to Russell Shepard, 49 yards)	
	Punter Threw a Touchdown Pass	
	By Bears – 10/8/2017 vs. Minnesota (Pat O'Donnell to Benny Cunningham, 38 yards)	
•	By Opp. – Unknown	
	3-Plus Receiving Touchdowns by Individual	
•	By BEARS – 9/23/2019 at Washington (Taylor Gabriel, 3)	
	By Opp. – 9/20/2015 vs. Arizona (Larry Fitzgerald, 3)	
	2-Plus Receiving Touchdowns by Individual	
	By BEARS – 11/11/2018 vs. Detroit (Allen Robinson II, 2)	
*	By Opp. $-$ 10/21/2018 vs. New England (James White, 2)	
	/ · · · · · · · · · · · · · · · · · · ·	

22

L

## THE LAST TIME ...

WEEK 5 · AT RAIDERS

#### DEFENSE

	DEFENSE				
٠	Held Opponent Under 150 Total Net Yards				
	By BEARS – 10/10/2010 at Carolina (147 total; 85 rushing & 62 passing)				
	By Opp. – 12/3/2017 vs. San Francisco (147 total; 62 rushing & 85 passing	;)			
*	Held Opponent Under 100 Total Net Yards				
	By BEARS – 11/26/1978 vs. Tampa Bay (92 total; 99 rushing & -7 passing)				
	By Opp. $-$ 12/27/1992 at Dallas (92 total; 28 rushing & 64 passing)				
*	Held Opponent Under 50 Net Rushing Yards				
	By BEARS $- 9/29/2019$ vs. Minnesota (40)				
	By Opp. – 9/5/2019 vs. Green Bay (46)				
	Dy Opp. = 3/3/2013  vs. dicent bay (40)				
*	Held Opponent Under 25 Net Rushing Yards				
	By BEARS – 11/18/2018 vs. Minnesota (22)				
	By Opp. – 11/26/2017 at Philadelphia (6)				
*	Held Opponent Under 100 Net Passing Yards				
	By BEARS $-$ 12/4/2016 vs. San Francisco (6)				
	By Opp. – 12/3/2017 vs. San Francisco (85)				
	Held Opponent Under 50 Net Passing Yards				
	By BEARS – 12/4/2016 vs. San Francisco (6)				
	By Opp. – 9/27/2015 at Seattle (48)				
	Held Opponent Under 100 Gross Passing Yards				
	By BEARS – 12/4/2016 vs. San Francisco (39)				
	By Opp. – 9/27/2015 at Seattle (63)				
*	-, opp, -,				
	Held Opponent Under 50 Gross Passing Yards				
	By BEARS – 12/4/2016 vs. San Francisco (39)				
	By Opp. – 12/3/2006 vs. Minnesota (34)				
*					
	8-Plus Takeaways by Team				
	By BEARS – 9/2/1984 vs. Tampa Bay (8; 6 INTs, 2 FRs; CHI 34-14)				
	By Opp. – 10/11/1998 at Arizona (8; 4 INTs, 4 FRs; ARZ 20-7)				
	7-Plus Takeaways by Team				
	By BEARS – 9/17/1995 at Tampa Bay (7; 4 INTs, 3 FRs; CHI 25-6)				
	By Opp. – 10/11/1998 at Arizona (8; 4 INTs, 4 FRs; ARZ 20-7)				
	-, -, -, -, -, -, -, -, -, -, -, -, -, -				
	6-Plus Takeaways by Team				
	By BEARS – 11/13/2011 vs. Detroit (6; 4 INTs, 2 FRs; CHI 37-13)				
	By Opp. – 10/24/2010 vs. Washington (6; 4 INTs, 2 FRs; WAS 17-14)				
	-, -, -, -, -, -, -, -, -, -, -, -, -, -				
	5-Plus Interceptions by Team				
	By BEARS – 10/01/2012 at Dallas (5; CHI 34-18)				
*	By Opp. – 12/24/2016 vs. Washington (5; WAS 41-21)				
	Yoff (Start Start)				
	4-Plus Interceptions by Team				
	By BEARS – 12/9/2018 vs. Los Angeles Rams (4; CHI 15-6)				
*	By Opp. – 12/24/2016 vs. Washington (5; WAS 41-21)				
	2-Plus Interceptions by Individual				
	By BEARS – 9/23/2019 at Washington (Ha Ha Clinton-Dix, 2)				
Ť	By Opp. – 12/23/2018 at San Francisco (Cassius Marsh, 2.0)				
	2-Plus Opponent Fumble Recoveries by Individual				
	By BEARS – 12/27/2015 at Tampa Bay (John Timu, 2)				
	By Opp. – Unknown				

	THE LAST TIME	
•	Intercepted Pass Returned for a Touchdown By BEARS 9/23/2019 at Washington (Ha Ha Clinton-Dix, 37 yards) By Opp. – 12/2/2018 at New York Giants (Alec Ogletree, 8 yards)	
¢	Fumble Returned for a TouchdownBy BEARS11/4/2018 at Buffalo (Eddie Jackson, 65 yards)By Opp.11/19/2017 vs. Detroit (D.J. Hayden, 27 yards)	
•	<b>Defensive Lineman Scored a Touchdown</b> By BEARS – 12/2/2018 at New York Giants (Akiem Hicks, 1-yard run) By Opp. – 11/1/2017 at Minnesota (Everson Griffen, 20-yard fumble retur	n)
	Linebacker Scored a Touchdown By BEARS – 11/4/2018 at Buffalo (Leonard Floyd, 19-yard INT return) By Opp. – 12/2/2018 at New York Giants (Alec Ogletree, 8-yard INT retur	n)
_ 	Defensive Back Scored a Touchdown By BEARS 9/23/2019 at Washington (Ha Ha Clinton-Dix, 37-yard INT retu By Opp. 11/19/2017 vs. Detroit (D.J. Hayden, 27-yard fumble return)	ırn)
  /	Safety By Bears – 12/9/2018 vs. Los Angeles Rams (Eddie Goldman sacks Jared O By Opp. – 12/31/2017 at Minnesota (Penalty on Mitchell Trubisky enforced	
	<ul> <li>8-Plus Sacks by Team</li> <li>By BEARS – 11/20/2005 vs. Carolina (8; CHI 13-3)</li> <li>By Opp. – 10/3/2010 at N.Y. Giants (10; NYG 17-3)</li> </ul>	
	<ul> <li><b>7-Plus Sacks by Team</b></li> <li>By BEARS – 11/20/2005 vs. Carolina (8; CHI 13-3)</li> <li>By Opp. – 12/15/2014 vs. New Orleans (7; NO 31-15)</li> </ul>	
•	<b>3-Plus Sacks by Individual</b> By BEARS – 10/9/2016 at Indianapolis (Willie Young, 3.0) By Opp. – 12/2/2018 at New York Giants (B.J. Hill, 3.0)	
/. 	<ul> <li><b>2-Plus Sacks by Individual</b></li> <li>By BEARS – 9/29/2019 vs. Minnesota (Nick Williams, 2.0)</li> <li>By Øpp. – 9/10/2017 vs. Atlanta (Brooks Reed, 2.0)</li> </ul>	
	<b>SPECIAL TEAMS</b> <b>Blocked Extra Point</b> By BEARS – 12/6/2015 vs. San Francisco (Eddie Goldman, Phil Dawson was By Opp. – 12/24/2017 vs. Cleveland (Carl Nassib, Mike Nugent was the ki	
٠	Blocked Field Goal By BEARS – 9/24/2017 vs. Pittsburgh (Sherrick McManis blocks Chris Bosw By Opp. – 12/24/2016 vs. Washington (Preston Smith blocks Connor Bar	
٠	Blocked Field Goal for TD By BEARS – 10/1/1978 vs. Oakland (Mike Spivey 71-yard return; blocked by By Opp. – 12/23/2012 at Arizona (Justin Bethel 82-yard return; blocked b	
*	Blocked PuntBy BEARS11/4/2012 at Tennessee (Sherrick McManis blocked Brett KernBy Opp.10/21/2018 vs. New England (Dont'a Hightower blocked Pat O'	
٠	Blocked Punt for TD By BEARS – 11/4/2012 at Tennessee (Corey Wootton 5-yard return; blocked By Opp. – 10/21/2018 vs. New England (Kyle Van Noy 29-yard return; blo	

READ

**J** 

# 

## THE LAST TIME ...

#### Fake Field Goal for TD

	Fake Field Goal for TD
٠	By BEARS – 12/1/2002 at Green Bay (Brad Maynard 12-yard pass to Dustin Lyman) By Opp. – 9/13/2012 at Green Bay (Tim Masthay 27-yard pass to Tom Crabtree)
	Fake Punt for TD
	By BEARS – 10/9/2017 vs. Minnesota (Pat O'Donnell 38-yard pass to Benny Cunningham)
Ť	By Opp. – Unknown
	Missed Extra Point (kick not blocked)
Ť	By BEARS – 12/30/2018 at Minnesota (Cody Parkey, hit right upright) By Opp. – 9/17/2017 at Tampa Bay (Nick Folk, wide left)
	Missed Field Goal Returned
٠	By BEARS – 11/12/2006 at N.Y. Giants (Devin Hester, 108-yard TD)
	By Opp. – 11/8/2009 vs. Arizona (Antrel Rolle, 59 yards)
*	Muff Recovered for TD
	By BEARS – 10/19/2008 vs. Minnesota (Zackary Bowman, muffed punt recovered in end zone) By Opp. – Never
٠	Punt Returned for TD
	By BEARS – 12/31/2017 at Minnesota (Bryce Callahan, 59 yards)
	By Opp. – 10/15/2017 at Baltimore (Michael Campanaro, 77 yards)
٠	100 or More Punt Return Yards by Individual
	By BEARS – 11/13/2011 vs. Detroit (Devin Hester, 122 yards, TD on 3 returns)
	By Opp. – 10/15/2017 at Baltimore (Michael Campanaro, 132 yards, TD on 2 returns)
٠	Kickoff Returned for TD
	By BEARS – 11/9/2014 at Green Bay (Chris Williams, 101 yards)
	By Opp. – 10/21/2018 vs. New England (Cordarrelle Patterson, 95 yards)
٠	150 or More Kickoff Return Yards by Individual
	By BEARS – 12/20/2015 at Minnesota (Deonte Thompson, 153 yards on 5 returns)
	By Opp. – 10/21/2018 vs. New England (Cordarrelle Patterson, 179 yards on 4 returns)
٠	Recovered Own Onside Kick
	By BEARS – 12/2/2018 at New York Giants (Daniel Brown recovered Cody Parkey kick)
	By Opp. – 12/4/2013 at Green Bay (Jamari Lattimore recovered Mason Crosby kick)
÷	5 Field Goals Made
	By BEARS – 10/20/1968 at Philadelphia (Mac Percival, 5 for 5)
•	By Opp. – 12/3/2017 vs. San Francisco (Robbie Gould, 5 for 5)
	4 Field Goals Made
	By BEARS – 12/27/2015 at Tampa Bay (Robbie Gould, 4 of 4)
•	By Opp. – 9/27/2015 at Seattle (Steven Hauschka, 4 for 4)
	3 Field Goals Made
	By BEARS – 9/29/2019 vs. Minnesota (Eddy Piñeiro 3 for 3)
٠	By Opp. – 12/23/2018 at San Francisco (Robbie Gould 3 for 3)
	FG Made of 50-or-More Yards
	By BEARS – 9/15/2019 vs. Denver (Eddy Piñeiro, 53 yards)
٠	By Opp. – 12/9/2018 vs. Los Angeles Rams (Greg Zuerlein, 50 yards)



## RYAN PACE General Manager

Ryan Pace, the 2018 Sporting News NFL Executive of the Year, is in his fifth season as general manager of the Chicago Bears in 2019. He is the sixth GM in franchise history after being hired on January 8, 2015. The Bears announced a three-year contract extension for Pace on January 1, 2018, keeping him with the club through 2021.

Last season Pace became the third Bears executive to win Executive of the Year honors and the first since Michael McCaskey in 1985.

Following the 2017 season, Pace took the organization in a different direction and sought to find the next head coach to lead the Bears into the future. On January 8, 2018, Pace hired Matt Nagy as Chicago's 16th head coach. Nagy and the Bears went 12-4 during the regular season and captured the club's first NFC North title since 2010. Nagy would go on to earn *Associated Press* and PFWA Coach of the Year honors while setting a record for the most wins by a first-year head coach in franchise history.

With Nagy in place, Pace used all avenues available to help bolster a young and promising roster. He made a splash on the first day of free agency in March 2018, signing wide receivers Allen Robinson II and Taylor Gabriel and tight end Trey Burton. Pace also awarded players such as defensive backs Prince Amukamara and Kyle Fuller and defensive lineman Eddie Goldman with multi-year extensions.

Pace and his staff kept their foot on the gas during the 2018 NFL Draft, selecting three ESPN.com All-Rookie Team honorees in linebacker Roquan Smith (Round 1, 8th overall), offensive lineman James Daniels (Round 2, 39th overall) and defensive lineman Bilal Nichols (Round 5, 145th overall). He also traded up in the second round to draft wide receiver Anthony Miller (Round 2, 51st overall), who finished second among all rookie wide receivers with seven touchdown receptions. Smith, meanwhile, would go on to record the second-most tackles (122) by a Bears rookie. Nichols made an immediate impact, recording three sacks, while Daniels started the final 10 games at left guard as the Bears made their push to the postseason.

But Pace saved his boldest move for last. With the season opener looming – 8 days away to be exact – Pace acquired All-Pro linebacker Khalil Mack in a trade with the Oakland Raiders, a move that turned Chicago's already Top-10 defense into the league's most dominant unit in 2018. Mack did not disappoint, leading the Bears with 12.5 sacks and six forced fumbles as Chicago's defense led the NFL in takeaways (36), interceptions (27), fewest first downs (17.3 pg), fewest rushing yards allowed (80.0 pg) and fewest points allowed (17.7 ppg) and finished third in turnover margin (+12), points off takeaways (107) and yards per game allowed (299.7).

Eight players, including Mack, were named to the 2019 Pro Bowl following the season. Joining Mack were defensive backs Eddie Jackson and Fuller, punt returner Tarik Cohen, quarterback Mitchell Trubisky and offensive linemen Cody Whitehair and Charles Leno Jr. Mack, Fuller, Jackson and Cohen also were named AP All-Pros.

In 2017, Pace continued his track record of drafting rookies who make an immediate impact on the team. Trubisky (No. 2 overall) set Bears rookie records for passing yards (2,193) and completions (196). He also rushed for 248 yards and two touchdowns and averaged 182.8 passing yards per game while completing 59.4 percent of his throws. Cohen became the first NFL rookie since Gale Sayers (1965) to score touchdowns via rushing, receiving, passing and punt return in a single season. He also tallied the third most receptions (53) by a Bears rookie in club history. Jackson finished the season with two interceptions and became the first player in NFL history to return both a fumble recovery and an interception for 75+ yard touchdowns in a single game (vs. CAR, 10/22/17).

After a stellar rookie season in 2016, RB Jordan Howard continued to have success on the ground, becoming the first player in franchise history to rush for over 1,000 yards in each of his first two NFL seasons (1,313 in 2016 & 1,122 in 2017) and also became the fastest player in Bears history to rush for 2,000 yards (24 games), besting Walter Payton's previous mark of 26. Defensive lineman Akiem Hicks, a key 2016 free agent acquisition, earned a four-year contract extension in September 2017 and went to the Pro Bowl the following season.

In Pace's first two seasons as Bears GM, five Bears were selected to the PFWA's All-Rookie team (Adrian Amos, Leonard Floyd, Eddie Goldman, Cody Whitehair and Howard), tied for the most in the NFL in that time. In his first season overseeing Chicago's roster, Pace was tasked with turning over a roster that ranked as one

of the oldest in the NFL (average 27 years, 39 days old). He trimmed that average to just over 25-years old in two

#### ALL-TIME BEARS GENERAL MANAGERS

Ryan Pace was named Bears general manager on Jan. 8, 2015. He is just the sixth person to hold the GM position since the franchise was founded in 1920. The following is a list of all-time Bears general managers:

George S. Halas, Jr.	1963-74	Jerry Vainisi	1983-87	Phil Emery	2012-14
Jim Finks	1974-83	Jerry Angelo	2001-12	Ryan Pace	2015-Present



27

seasons.<sup>\*</sup> The Bears fielded a competitive team, improving by one game over their previous year's record, despite the youth movement. The 2015 Bears were involved in 11 games decided by one score (5-6 record in those games) despite leading the NFL with nine rookie starters (three on offense, six on defense). The Bears defense improved from 30th in 2014 (377.1 yards per game) to 14th in 2015 (345.1 ypg) despite starting a league-most six rookie starters who combined for 41 starts, second most to the Saints 44 defensive rookie starts.

WEEK 5 • AT RAIDERS

Pace joined the Bears after spending 14 seasons (2001-14) as a member of the Saints organization, including 13 in the player personnel department. He spent his final two seasons (2013-14) with the Saints as director of player personnel. In that role, Pace helped manage the team's college and pro scouting operations including all facets of scouting and evaluation of college and pro prospects along with New Orleans' roster.

Pace spent six seasons as the club's director of pro scouting (2007-12), which included overseeing the club's pro scouting staff. His duties involved recommending player acquisitions by evaluating the Saints roster and potential free agents, monitoring all transactions, researching possible trade opportunities, assessing player talent from other professional leagues and directing the advance scouting of future opponents. He also helped the Saints prepare for the draft following the regular season by assisting in the evaluation of top college prospects.

The Flower Mound, Texas native got his start in New Orleans' player personnel department as a scouting assistant in 2002, a role he held for two years before working as a pro scout from 2004-06. During that time he evaluated free agents and collegiate players entering the NFL Draft as well as scouted upcoming opponents. He joined the Saints in 2001 supporting the coordination of all game day, training camp and stadium operations.

Over Pace's 13 seasons in the New Orleans personnel department (2002-14), the Saints compiled a 115-93 (.553) record. Since 2006, the Saints reached the playoffs five times, won three division titles, played in two NFC Championship games (2006 and 2009) and won the franchise's first Super Bowl title (Super Bowl XLIV). The Saints pro scouting department helped build a Super Bowl championship club by using all avenues at their disposal: signing free agents QB Drew Brees, FB Heath Evans, LB Scott Fujita, CB Randall Gay, C Jonathan Goodwin, CB Jabari Greer, WR Lance Moore and DE Anthony Hargrove and trading for TE Jeremy Shockey, LB Jonathan Vilma, LB Scott Shanle and TE David Thomas. Pace has also worked to acquire players such as NT Brodrick Bunkley, G Ben Grubbs, LBs Curtis Lofton, RB Darren Sproles. Over his last two seasons with the Saints their draft classes included regular starters LT Terron Armstead (2013, third round), WR Brandin Cooks (2014, first round), S Kenny Vaccaro (2013, first round) and WR Kenny Stills (2013, fifth round).

In 2008, he was selected by the club to attend the NFL's Stanford Business School's Executive Education Program for Managers. He was a part of the franchise in 2005 while the club dealt with immense adversity having to guide itself through several moves in base operations in the wake of Hurricane Katrina.


Pace played collegiately as a defensive end at Eastern Illinois (1995-99), serving as team captain as a senior, graduating with a bachelor's degree in marketing.

Pace and his wife, Stephanie, have a daughter, Cardyn.



Ryan Pace became the first Bears general manager since 1985 to win Executive of the Year honors.





## MATT NAGY Head Coach

Matt Nagy is in his second season with the Chicago Bears in 2019 after being named the 16th head coach in franchise history on January 8th, 2018.

Nagy, who owns 11 seasons of NFL coaching experience, orchestrated a remarkable turnaround for the Bears in his first year, taking a 5-11 team in 2017 and transforming them into NFC North champions, winning Associated Press and PFWA Coach of the Year honors for his efforts. The Bears, who won nine of their last 10, finished the regular season 12-4, the most wins since the 2006 NFC Championship season (13-3), and the most by a Bears head coach in their inaugural season in franchise history. In doing so, Chicago secured the NFC's No. 3 seed and hosted a playoff game for the first time since the 2010 NFC Championship game.

The Bears finished 5-1 vs. the NFC North in 2018, their best mark in division play since 2010, sweeping both the Lions and the Vikings, and finished the regular season 7-1 at home, their best home record since 2005. The Bears averaged 26.3 points per game, fourth-best in the NFC. They scored 24 or

more points 11 times, the most since 1995 and were the only team to hold a second-half lead in every regular-season game in 2018.

On the defensive side of the ball, the Bears ranked No. 1 in the NFL in takeaways (36), interceptions (27), INT returns for touchdowns (5), three-and-out percentage (.268), fewest first downs allowed (278/17.3 pg), fewest rushing yards allowed (80,0 pg) and fewest points allowed (17.7 ppg).

Eight players (LB Khalil Mack, DB Eddie Jackson, DB Kyle Fuller, DT Akiem Hicks, RS Tarik Cohen, QB Mitchell Trubisky and OL Cody Whitehair and Charles Leno Jr.) were named to the 2019 Pro Bowl following the season while four (Mack, Jackson, Fuller, Cohen) earned All-Pro honors.

In 2017, Nagy completed his fifth and final season in Kansas City and his first as offensive coordinator. He was promoted to OC following the 2016 season after serving as co-offensive coordinator with Brad Childress. Prior to that, Nagy spent three seasons as the Chiefs QBs coach.

In his first season as offensive coordinator in 2017, Nagy guided a Chiefs offense that ranked No. 5 in the NFL in total offense with 375.4 yards per game en route to a 10-6 record and an AFC West Division championship. The Chiefs also finished sixth in the NFL in points per game (25.9), seventh in passing yards (256.5), ninth in rushing (118.9) and led the NFL with the fewest giveaways (8). The Chiefs also were one of the most explosive offenses in 2017, tying for fifth in the NFL with 69 plays from scrimmage of 20 or more yards.

Quarterback Alex Smith finished the 2017 regular season fourth in the AFC in passing with 4,042 yards to go along with 26 touchdowns – both career highs – and only five interceptions. Also under Nagy's tutelage, rookie running back Kareem Hunt led the NFL in rushing with 1,327 yards and eight touchdowns and tied for first in the NFL with 12 rushes of 20 or more yards, earning Pro Bowl honors in the process. Travis Kelce also earned Pro Bowl honors, leading all NFL tight ends with 83 receptions and finishing second among tight ends with 1,038 yards and eight touchdowns. Nine of his 83 grabs went for at least 25 yards, second most in the league behind only New England's Rob Gronkowski (11). Additionally, wide receiver Tyreek Hill ranked seventh in the NFL with 1,183 yards to go along with seven touchdowns and tied for third with 15 receptions of 25 or more yards – trailing only Pittsburgh's Antonio Brown (16) and Houston's DeAndre Hopkins (17).

In his five seasons with the Chiefs, Nagy worked closely with Smith, who owned a 65.1 completion percentage in the five seasons working with Nagy, ranking first among all Chiefs QBs with at least 700 passing attempts.

In 2016, Nagy helped the Chiefs to a 12-4 regular-season record, the club's first AFC West title since 2010, the No. 2 overall seed in the AFC and a first-round bye. Overall, Nagy helped the Chiefs to the postseason four times in his five seasons with the club.

In his first year with the Chiefs, Nagy worked with Smith in a season that brought him five 100.0-plus quarterback ratings, one of which was a perfect rating of 158.3 at Oakland. Focusing on ball protection, he coached Smith to an AFC-low seven interceptions with a minimum of 300 attempts and a 1.4 interception percentage, also the lowest in the AFC. Smith also earned his first Pro Bowl selection following his first season with the Chiefs in 2013.

Before joining the Chiefs coaching staff, Nagy spent three years on the offensive staff of the Philadelphia Eagles,

#### Matt Nagy

Hometown: Dunellen, N.J. Born: April 24, 1978 <u>Playing Experience</u> Columbus Destroyers (2007-08); Georgia Force (2005-06); Carolina Cobras

(2004); New York Dragons (2002); University of Delaware (1997-00).

#### **Coaching Experience**

**Pro Coach:** Chicago Bears (Head Coach) **2018-present;** Kansas City Chiefs (offensive coordinator) **2017**; Kansas City Chiefs (co-offensive coordinator) **2016**; Kansas City Chiefs (quarterbacks coach) **2013-15**; Philadelphia Eagles (offensive quality control) **2011-12**; Philadelphia Eagles (coaching assistant) **2010**; Philadelphia Eagles (coaching intern, training camp) **2008-09**.



serving two seasons as the franchise's offensive quality control coach (2011-12). He was promoted to that role after he served as a coaching assistant during the 2010 campaign. His initial experience with the Eagles came in 2008 and 2009 when he served as a coaching intern during Eagles training camp.

A former quarterback for the Arena Football League, Nagy played six seasons for the New York Dragons (2002), Carolina Cobras (2004), Georgia Force (2005-06) and Columbus Destroyers (2007-08). During his career, Nagy completed 65.5 percent of his passes for 18,866 yards, 374 touchdowns and a quarterback rating of 115.1.

Nagy played collegiately at Delaware, setting more than 20 career passing records at the time, including career marks for passing yards (8,214) and touchdowns (58). He ranks second for most career attempts (895) and most career completions (502) behind former Delaware star Joe Flacco. Nagy earned All-America honors as a senior for the Blue Hens after setting single-season records in attempts (379), yards (3,436) and touchdowns (29).

After graduating from Delaware with a degree in health and physical education, Nagy gained coaching experience at several local high schools, as he served as an assistant coach at Manheim Central (2001), the quarterbacks coach at Cedar Crest (2002-03) and the offensive coordinator at Palmyra Area High School (2008-09).

He and his wife, Stacey, have four sons: Brayden, Tate, Jaxon and Jett.

#### MATT NAGY'S OVERALL RECORDS IN THE NFL

Year	Team	Position	<b>Regular Season</b>	Postseason
2008	Philadelphia	Training Camp Intern	9-6-1	2-1
2009	Philadelphia	Training Camp Intern	11-5	0-1
2010	Philadelphia	Coaching Assistant	10-6	0-1
2011	Philadelphia	Offensive Quality Control	8-8	
2012	Philadelphia	Offensive Quality Control	4-12	
2013	Kansas City	Quarterbacks Coach	11-5	0-1
2014	Kansas City	Quarterbacks Coach	9-7	
2015	Kansas City	Quarterbacks Coach	11-5	1-1
2016	Kansas City	Co-Offensive Coordinator	12-4	0-1
2017	Kansas City	Offensive Coordinator	10-6	0-1
2018	Chicago	Head Coach	12-4	0-1
2019	Chicago	Head Coach	3-1	
CHICAGO/HEAD CO	OACH TOTALS		15-5	0-1
Philadelphia Totals	;		42-37-1	2-3
Kansas City Totals			53-27	1-4

#### MATT NAGY VS. NFL OPPONENTS

NFC Opponents	<u>Reg.</u> 12-3	Post. 0-1	<u>Overall</u> 12-4	AFC Opponents	<u>Reg.</u> 3-2	Post. 0-0	<u>Overall</u> 3-2
NFC North	6-2	0-0	6-2	AFC North	0-0	0-0	0-0
Chicago	0-0	0-0	0-0	Baltimore	0-0	0-0	0-0
Detroit	2-0	0-0	2-0	Cincinnati	0-0	0-0	0-0
Green Bay	1-2	0-0	1-2	Cleveland	0-0	0-0	0-0
Minnesota	3-0	0-0	3-0	Pittsburgh	0-0	0-0	0-0
NFC South	1-0	0-0	1-0	AFC South	0-0	0-0	0-0
Atlanta	0-0	0-0	0-0	Houston	0-0	0-0	0-0
Carolina	0-0	0-0	0-0	Indianapolis	0-0	0-0	0-0
New Orleans	0-0	0-0	0-0	Jacksonville	0-0	0-0	0-0
Tampa Bay	1-0	0-0	1-0	Tennessee	0-0	0-0	0-0
NFC East	1-1	0-1	1-2	AFC East	2-2	0-0	2-2
Dallas	0-0	0-0	0-0	Buffalo	1-0	0-0	1-0
New York Giants	0-1	0-0	0-1	Miami	0-1	0-0	0-1
Philadelphia	0-0	0-1	0-1	New England	0-1	0-0	0-1
Washington	1-0	0-0	1-0	New York Jets	1-0	0-0	1-0
NFC West	4-0	0-0	4-0	AFC West	1-0	0-0	1-0
Arizona	1-0	0-0	1-0	Denver	1-0	0-0	1-0
San Francisco	1-0	0-0	1-0	Kansas City	0-0	0-0	0-0 🧹
Seattle	1-0	0-0	1-0	Oakland	0-0	0-0	0-0
Los Angeles Rams	1-0	0-0	1-0	Los Angeles	0-0	0-0	0-0

29 🔊





#### CHUCK PAGANO DEFENSIVE COORDINATOR

Chuck Pagano is in his first season as the Bears defensive coordinator after being hired by the team on January 11, 2019. Pagano most recently spent six seasons as the head coach of the Indianapolis Colts from 2012-17 while serving as a consultant for the NFL in 2018. He previously served as defensive coordinator in the NFL once before, holding the top defensive coaching position with the Baltimore Ravens in 2011.

In his six seasons as the head coach in Indianapolis, Pagano led the Colts to a 53-43 regular-season record, including a 3-3 mark in the playoffs. He led the Colts to two AFC South Championships (2013, 2014), three consecutive playoff appearances (2012-14) and an appearance in the 2014 AFC Championship Game.

A native of Boulder, Colo., Pagano became only the second head coach in NFL history to earn at least 11 wins in each of his first three seasons with a team and became the third head coach in Colts history to reach the playoffs in each of his first three years. Prior to his arrival in Indianapolis, Pagano spent four seasons with the Ravens, serving as the secondary coach form 2008-10 and defensive coordinator in 2011. During his four seasons in Baltimore, Pagano's defenses allowed the second-fewest points per game (16.3) and the second-fewest net yards (292.3) in the NFL. The Ravens also ranked third in the NFL in scoring defense during that span. In 2011 as coordinator, Pagano's defensive unit finished third in the NFL in total defense (288.9 ypg.), second against the run (92.6 ypg.) and fourth against the pass (196.3 ypg.) on their way to an appearance in the AFC Championship Game.



#### MARK HELFRICH OFFENSIVE COORDINATOR

In 2018, he helped transform a Bears offense that went from averaging just 16.5 ppg in 2017 to 26.3 in 2018. He also worked closely with Mitchell Trubisky as the second-year QB was named to the Pro Bowl following the 2018 season. The Bears scored 24 or more points 11 times in 2018, the most since 1995, and were the only NFL team to hold a second-half lead in every regular-season game in 2018.

Prior to joining the Bears Helfrich served as the head coach at Oregon from 2013-16 where he compiled a 37-16 record during his four years, including a 24-12 mark in the Pac-12. He enjoyed his best season in 2014 in leading the Ducks to a school-record 13 wins, a Pac-12 championship, a Rose Bowl victory in the inaugural College Football Playoff semifinal and an appearance in the CFP national championship game. In recognition of

his efforts, Helfrich was finalist for the Eddie Robinson and Maxwell Football Club Coach of the Year. Prior to becoming the head coach in Eugene, Helfrich served as the offensive coordinator for former head coach Chip Kelly at Oregon from 2009-12. During that time the Ducks played in four straight BCS bowls and won three consecutive Pac-12 championships. Under Helfrich and Kelly's tutelage, Oregon's offense averaged 44.7 points per game and 283.4 yards rushing while putting up more than 500 yards of total offense per game. The 2012 season featured one of the top offensive seasons in Oregon history as the Ducks averaged 49.6 points and 537.4 yards per game.



### CHRIS TABOR SPECIAL TEAMS COORDINATOR

Chris Tabor starts his second season as the Bears special teams coordinator after being hired on January 12, 2018. It is his second stint with the club, originally holding the title of assistant special teams coach from 2008-2010. Prior to last season he had spent the last seven seasons with the Cleveland Browns as their special teams coordinator.

In 2018, Tabor helped mentor return specialist Tarik Cohen to Pro Bowl honors after leading the NFL in punt return.

In Cleveland, the Browns were the only team in the NFL to have earned at least one AFC Special Teams Player of the Week award each season from 2011-2016. In total, the Browns won seven AFC Special Teams Player of the Week awards. He also oversaw kicker Phil Dawson and returner Joshua Cribbs in 2012 when they were both were selected to the Pro Bowl.

During his seven seasons with the Browns, Tabor helped numerous players set NFL and franchise records. Punter Britton Colquitt set the Browns net punting average record in consecutive seasons with 40.3 in 2016 and 40.6 in 2017. In 2015, kicker Travis Coons set an NFL record with 18 consecutive field goals to start his career, while Andy Lee set a franchise record in punt average with 46.71.

Prior to joining the Browns, Tabor spent three seasons (2008-10) as assistant special teams coach with the Bears.

## WEEK 5 • AT RAIDERS



#### CHICAGO BEARS COACHING STAFF



Brad Childress Senior Offensive Assistant



**Kyle Childress** Coaching Assistant



Mark DeLeone Insinde Linebackers



Sean Desai Safeties



Mike Furrey Wide Receivers



Kevin Gilbride Tight Ends



Brian Ginn Offensive Quality Control



Harry Hiestand Offensive Line



**Chris Jackson** Defensive Assistant



Charles London Running Backs



**Ted Monachino** Senior Defensive Assistant/OLBs



**Brock Olivo** Assistant Special Teams



**Dave Ragone** Quarterbacks



**Donovan Raiola** Assistant Offensive Line



Jay Rodgers Defensive Line



**Bill Shuey** Pass Rush Analyst/ Assistant OLBs



Mike Snyder Offensive Quality Control



**Shane Toub** Offensive Assistant



Deshea Townsend Secondary



Ronell Williams Defensive Quality Control

#### LAST TIME OUT • FINAL GAME BOOK

2019 GAME RELEASE

#### **National Football League Game Summary**

NFL Copyright © 2019 by The National Football League. All rights reserved. This summary and play-by-play is for the express purpose of assisting media in their coverage of the game; any other use of this material is prohibited without the written permission of the National Football League. Updated: 9/30/2019

	lay, 9/29/20	113			Minnesota Vikin at Soldier Fi	<b>gs at Chica</b> ield, Chicago, IL	-	Bears		St	art l'i	ime: 3:26 PM	Centra
						v Weather —							
Game Weat	ther: Cloud	v				,		Temp: 67	° F (19.4° C) ⊦	lumidit	v: 89	%. Wind: Fas	t 8 mn
		, rf: Natural Grass							. (,		,		
•													
						ficials —							
		en, Brad (122)				erson, Barry (20			Down Judge			. ,	
	-	linger, Brian (40)	)		Field Judge: Zimr	,			Side Judge	: Russ	ell, Ji	immy (82)	
Back	Judge: Ye	tte, Greg (38)			Replay Official: Oldh	iam, James (0)							
					Lir	neups							
		Minneso	ta Vikings						Chicago Bea	rc			
	Offens		ta viningo		Defense			Offense	enicago bea			Defense	
\//D	14 S.Diggs		IE	00	D.Hunter	WR	<b>Q</b> 4	C.Patterson		DT		R.Robertson-	Harric
	71 R.Reiff	<b>,</b>	NT		L.Joseph	TE		T.Burton				E.Goldman	anis
	65 P.Elfleir	n			S.Stephen	LT		B.Massie				N.Williams	
	56 G.Bradi				E.Griffen	LG		T.Larsen				K.Mack	
	78 D.Dozie	•			A.Harris	C		J.Daniels				D.Trevathan	
	75 B.O'Nei				E.Kendricks	RG		C.Whitehair				N.Kwiatkoski	
	82 K.Rudo		SLB		A.Barr	RT		C.Leno				L.Floyd	
	19 A.Thiele	•			T.Waynes	WR		M.Trubisky				K.Fuller	
QB	8 K.Cousi				X.Rhodes	WR		T.Cohen				H.Clinton-Dix	
•	30 C.Ham				H.Smith	QB		A.Robinson		S		E.Jackson	
HB :	33 D.Cook		S	27	J.Kearse	WR	83	J.Wims		CB	20	P.Amukamara	1
		Subst	itutions —						Substitution	1s —			
M.Sherels, A.Cutting, V	CB 38 K.Bo WR 81 O.Jo		, LB 42 B.Ge Conklin, TE	edeo 84 I		8 D.Shelley, Di P.Scales, LB J.Harris, OL	B 36 55 J 73 C	D.Houston-Ca Woods, LB 52	S.McManis, R arson, LB 45 J. 7 K.Pierre-Louis A.Anderson, T ch	Iyiegbu 5, OL 6	iniwe 9 R.C	e, LB 47 I.Irvir Coward, DE 71	ng, LS
		Did N	lot Play —					, ,	Did Not Pla				
	nnion, T 69									y —			
QB 4 S.Man		R.Hill, G 73 D.Sa	amia			WR 88 R.Rid	lley			y —			
QB 4 S.Mar		R.Hill, G 73 D.Sa				WR 88 R.Rid	lley		Not Activ	-			
WR 16 D.Da		Not	Active —	fa, C	61 B.Jones, G 64	WR 18 T.Gal	, briel,	DB 22 K.Toliv Hicks, DT 98	<ul> <li>Not Active ver, RB 25 M.D</li> <li>B.Nichols</li> </ul>	· · —	B 58	R.Smith, OL 7	5
WR 16 D.Da		Not K.Brothers, DT DT 96 A.Watts	<b>Active</b> — 51 H.Mata'a		61 B.Jones, G 64 Field Goals (m	WR 18 T.Gal K.Long, DT 9	, briel, 96 A.	Hicks, DT 98	ver, RB 25 M.D	· · —	B 58	R.Smith, OL 7	5
WR 16 D.Da		Not K.Brothers, DT DT 96 A.Watts	<b>Active</b> — 51 H.Mata'a			WR 18 T.Gal K.Long, DT 9	, briel, 96 A.	Hicks, DT 98	ver, RB 25 M.D B.Nichols	· · —		R.Smith, OL 7	5
WR 16 D.Da		Not K.Brothers, DT DT 96 A.Watts	<b>Active</b> — 51 H.Mata'a			WR 18 T.Gat K.Long, DT 9 ade () & misso E.Pineiro	, briel, 96 A.	Hicks, DT 98	ver, RB 25 M.D B.Nichols (25)	avis, Ll (38) (3		· · · · · · · · · · · · · · · · · · ·	
WR 16 D.Da J.Kline, T 74	24 O.Udoh,	K.Brothers, DT 96 A.Watts	<b>Active</b> — 51 H.Mata'a			WR 18 T.Gal K.Long, DT 9 ade () & miss	, briel, 96 A.	Hicks, DT 98	ver, RB 25 M.D B.Nichols	avis, Ll		R.Smith, OL 7	Tota
WR 16 D.Da J.Kline, T 74	24 O.Udoh,	Not K.Brothers, DT DT 96 A.Watts	<b>Active</b> — 51 H.Mata'a			WR 18 T.Gal K.Long, DT 9 ade () & misso E.Pineiro 1	, briel, 96 A.	Hicks, DT 98	ver, RB 25 M.D B.Nichols (25) <b>3</b>	avis, Ll (38) (3		от	5 <b>Tota</b> 16
VR 16 D.Da I.Kline, T 74	24 O.Udoh,	Not K.Brothers, DT DT 96 A.Watts	<b>Active</b> — 51 H.Mata'a		Field Goals (m	WR 18 T.Gat K.Long, DT 9 adde () & misso E.Pineiro 1 0 7	, briel, 96 A.	Hicks, DT 98	rer, RB 25 M.D 3.Nichols (25) <b>3</b> 0	avis, Ll (38) (1 4 6		<b>OT</b> 0	Tota
VR 16 D.D. .Kline, T 74 /ISITOR: 40ME:	4 O.Udoh, Mii Ch	Not K.Brothers, DT DT 96 A.Watts nnesota Vikings icago Bears	Active —		Field Goals (m	WR 18 T.Gat K.Long, DT 9 adde () & misso E.Pineiro 1 0 7 ing Plays	, briel, 96 A.	Hicks, DT 98	rer, RB 25 M.D 3.Nichols (25) <b>3</b> 0	avis, Ll (38) (1 4 6		<b>OT</b> 0 0	Tota (
NR 16 D.Da I.Kline, T 74 /ISITOR: HOME: eam	4 O.Udoh, Mii Ch Qtr	Not K.Brothers, DT 9 DT 96 A.Watts nnesota Vikings icago Bears Time Play I	Active — 51 H.Mata'a	) (E)	Field Goals (m Scori Scori	WR 18 T.Gat K.Long, DT 9 adde () & misso E.Pineiro 1 0 7 ing Plays o)	briel, 96 A. ed) -	Hicks, DT 98	rer, RB 25 M.D 3.Nichols (25) <b>3</b> 0	avis, Ll (38) (1 4 6		OT 0 0 Visitor	<b>Tota</b>
NR 16 D.Da I.Kline, T 7- /ISITOR: HOME: eam ears	'4 O.Udoh, Mii Ch <b>Qtr</b> 1	Not K.Brothers, DT 9 DT 96 A.Watts nnesota Vikings icago Bears Time Play I 7:44 T.Coho	Active — 51 H.Mata'a Description en 10 yd. pa	n (Ex	Field Goals (m Scori Scori Scori (LPineiro I rom C.Daniel (E.Pineiro I	WR 18 T.Gat K.Long, DT 9 adde () & misso E.Pineiro 1 0 7 ing Plays o)	briel, 96 A. ed) -	Hicks, DT 98	rer, RB 25 M.D 3.Nichols (25) <b>3</b> 0	avis, Ll (38) (1 4 6		<b>OT</b> 0 0 <b>Visitor</b> 0	Tota 10 Hom
VR 16 D.D. Kline, T 7- VISITOR: HOME: eam ears ears	4 O.Udoh, Mii Ch Qtr 1 2	Not K.Brothers, DT S DT 96 A.Watts nnesota Vikings icago Bears Time Play I 7:44 T.Coho 0:00 E.Pine	Active — 51 H.Mata'a Descriptior en 10 yd. pa iro 25 yd. Fi	n (Ex ass fi eld (	Field Goals (m Scori Scori rom C.Daniel (E.Pineiro I Goal (16-72, 6:36)	WR 18 T.Gat K.Long, DT 9 adde () & misso E.Pineiro 1 0 7 ing Plays o)	briel, 96 A. ed) -	Hicks, DT 98	rer, RB 25 M.D 3.Nichols (25) <b>3</b> 0	avis, Ll (38) (1 4 6		<b>OT</b> 0 0 <b>Visitor</b> 0 0	Tota ( 10 Hom
VISITOR: HOME: ears ears ears ears	4 O.Udoh, Mii Ch <b>Qtr</b> 1 2 3	Not K.Brothers, DT 9 DT 96 A.Watts nnesota Vikings icago Bears Time Play I 7:44 T.Cohu 0:00 E.Pine 12:47 E.Pine	Active — 51 H.Mata'a Description en 10 yd. pa iro 25 yd. Fi iro 38 yd. Fi	a (Ex ass fi eld (	Field Goals (m Scori scra Point) (Drive Info rom C.Daniel (E.Pineiro I Goal (16-72, 6:36) Goal (44, 2:07)	WR 18 T.Gat K.Long, DT 9 adde () & misso E.Pineiro 1 0 7 ing Plays o)	briel, 96 A. ed) -	Hicks, DT 98	rer, RB 25 M.D 3.Nichols (25) <b>3</b> 0	avis, Ll (38) (1 4 6		OT 0 0 Visitor 0 0 0	Tota ( 10 Hom
WR 16 D.Da	4 O.Udoh, Mii Ch Qtr 1 2	Not K.Brothers, DT 9 DT 96 A.Watts nnesota Vikings icago Bears Time Play I 7:44 T.Cohr 0:00 E.Pine 12:47 E.Pine 3:04 E.Pine	Active — 51 H.Mata'a Description en 10 yd. pa iro 25 yd. Fi iro 38 yd. Fi iro 30 yd. Fi	a (Ex ass fi eld ( eld ( eld (	Field Goals (m Scori Scori rom C.Daniel (E.Pineiro I Goal (16-72, 6:36)	WR 18 T.Gat K.Long, DT 9 adde () & misso E.Pineiro 1 0 7 ing Plays o)	briel, 96 A. ed) -	Hicks, DT 98	rer, RB 25 M.D 3.Nichols (25) <b>3</b> 0	avis, Ll (38) (1 4 6		<b>OT</b> 0 0 <b>Visitor</b> 0 0	Tota 1 Hom



## LAST TIME OUT . FINAL GAME BOOK

## **Final Individual Statistics**

	Min	nesot	a Viki	ngs								С	hicag	o Bea	rs			
RUSHING			ATT	YDS	AVG	LO	5 TD	)	RUSH	ING				ATT	YDS	AVG	LG	TD
D.Cook			14	35	2.5		9 1		D.Mor	tgome	ry			21	53	2.5	7	C
A.Mattison			2	5	2.5		3 (	)	T.Coh	en				5	11	2.2	6	0
									C.Dan	iel				5	4	0.8	4	0
									C.Patt	erson				2	4	2.0	3	0
Total			16	40	2.5		9 1	L	Total					33	72	2.2	7	C
PASSING	ATT	СМР	YDS	SK/YD	TD	LG IN	RT	г	PASS	ING		ATT	СМР	YDS	SK/YD	TD L	G IN	RT
K.Cousins	36	27	233	6/51	0	39 (	91.6	,	C.Dan			30	22	195	1/7		37 0	101.4
Total	36	27	233	6/51	0	39 (	) 91.6		M.Tru Total	oisky		3 33	2 24	9 204	0/0 1/7	0 1 3	6 0 87 0	70.1 98.5
	30											22						
PASS RECEIVING		TAR	REC	YDS	AVG	LO		_			IVING		TAR	REC	YDS	AVG	LG	TD
S.Diggs		7	7	108	15.4	3			A.Rob				7	7	77	11.0	25	0
D.Cook		8	6	35	5.8	1			J.Wim				5	4	56	14.0	37	0
O.Johnson		4	4	35	8.8	1			D.Mor	-	ery		5	3	14	4.7	10	C
C.Ham		4	3	10	3.3		4 (		T.Burt				4	2	16	8.0	11	C
A.Abdullah		3	2	14	7.0		8 (		A.Sha				2	2	13	6.5	8	C
A.Thielen		6	2	6	3.0		6 (		A.Mille				3	2	11	5.5	6	C
K.Rudolph		1	1	12	12.0	1			T.Coh				5	2	7	3.5	10	1
A.Mattison		1	1	8	8.0		8 (		J.Holt				1	1	7	7.0	7	C
I.Smith		1	1	5	5.0		5 (		C.Patt	erson			1	1	3	3.0	3	C
Total		35	27	233	8.6	3	9 (	)	Total				33	24	204	8.5	37	1
INTERCEPTIONS			NO	YDS	AVG	LC	-	_		RCEPT	IONS			NO	YDS	AVG	LG	TC
Total			0	0	0	(	) (	0	Total					0	0	0	0	(
PUNTING	NO	YDS	AVG	NET	тв	IN2		_	PUNT			NO	YDS	AVG	NET	тв	IN20	LC
B.Colquitt	5	235	47.0	43.8	0		3 5		P.O'D	onnell		5	241	48.2	45.8	0	2	6
Total	5	235	47.0	43.8	0		3 5	9	Total			5	241	48.2	45.8	0	2	64
PUNT RETURNS		NO	YDS	AVG	FC	LC		_	PUNT		IRNS		NO	YDS	AVG	FC	LG	TC
M.Sherels		4	12	3.0	0	9		0	T.Coh	en			1	16	16.0	4	16	(
[DOWNED]		1	0	0.0	0			0										
Total		4	12	3.0	0	9	9	0	Total				1	16	16.0	4	16	(
KICKOFF RETURNS		NO	YDS	AVG	FC	LC		_			ETURNS		NO	YDS	AVG	FC	LG	TC
[TOUCHBACK]		4	0	0.0	0	(	) (	0	[OUT		-		1	0	0.0	0	0	(
Total		0	0	0.0	0		) (	0	[TOUC Total	HBAC	K]		1 0	0 0	0.0 0.0	0 0	0 0	(
		U	U	0.0	0		,	0	TULAI				U	U	0.0	0	0	,
Minnesota FUMBLES	Vikings			FUM	LOS	ат с	WN-R	EC	YDS	TD	FORCED	OPP	-REC	YDS	TD	OUT-I	BDS	
K.Cousins				2		1		0	0	0	0		0	0	0		0	
S.Diggs				1		1		0	0	0	0		0	0	0		0	
B.O'Neill				0		0		1	0	0	0		0	0	0		0	
Total				3		2		1	0	0	0		0	0	0		0	
Chicago Be	ears					_												
FUMBLES				_	LOS		WN-R				FORCED	OPP	P-REC	YDS	TD	OUT-I		
P.Amukama				0		0		0	0	0	1		0	0	0		0	
N.Kwiatkosk	a			0		0		0	0	0	1		0	0	0		0	
K.Mack	· .			0		0		0	0	0	1		0	0	0		0	
H.Clinton-Di	x			0		0		0	0	0	0		1	0	0		0	
N.Williams				0		0		0	0	0	0		1	0	0		0	
Total				0		0		0	0	0	3		2	0	0		0	

## LAST TIME OUT . FINAL GAME BOOK

## Final Team Statistics

	Visitor Vikings	Hom Bear
TOTAL FIRST DOWNS	15	1
By Rushing	3	
By Passing	9	1
By Penalty	3	
THIRD DOWN EFFICIENCY	5-13-38%	5-16-31
FOURTH DOWN EFFICIENCY	1-2-50%	2-3-67
TOTAL NET YARDS	222	26
Total Offensive Plays (inc. times thrown passing)	58	6
Average gain per offensive play	3.8	4
NET YARDS RUSHING	40	7
Total Rushing Plays	16	3
Average gain per rushing play	2.5	2
Tackles for a loss-number and yards	0-0	3
NET YARDS PASSING	182	19
Times thrown - yards lost attempting to pass	6-51	1
Gross yards passing	233	20
PASS ATTEMPTS-COMPLETIONS-HAD INTERCEPTED	36-27-0	33-24
Avg gain per pass play (inc.# thrown passing)	4.3	5
(ICKOFFS Number-In End Zone-Touchbacks	2-1-1	4-4
PUNTS Number and Average	5-47.0	5-48
Had Blocked	0	
Gs - PATs Had Blocked	0-0	0
Net Punting Average	43.8	45
TOTAL RETURN YARDAGE (Not Including Kickoffs)	12	
No. and Yards Punt Returns	4-12	1-1
No. and Yards Kickoff Returns	0-0	0
No. and Yards Interception Returns	0-0	0
PENALTIES Number and Yards	7-55	7-5
UMBLES Number and Lost	3-2	0
OUCHDOWNS	1	
Rushing	1	
Passing	0	
EXTRA POINTS Made-Attempts	0-1	1
Kicking Made-Attempts	0-0	1
Passing Made-Attempts	0-1	0
FIELD GOALS Made-Attempts	0-0	3
RED ZONE EFFICIENCY	1-1-100%	1-4-25
GOAL TO GO EFFICIENCY	0-0-0%	1-1-100
SAFETIES	0	
FINAL SCORE	6	1
TIME OF POSSESSION	24:33	35:2

# WEEK 5 • AT RAIDERS



от

Bears: 1 - CHI 25

**Total** 24:33 35:27

### LAST TIME OUT · FINAL GAME BOOK

### **Ball Possession And Drive Chart**

М	innesota	Vikings	5										
#	Time Recd	Time Lost		How Ball Obtained	Drive Began	# Play	Yds Gain	Yds Pen	Net Yds	1st Down	Last Scrm	How Given Up	
1	7:44	3:02		Kickoff	MIN 25	9	28	0	28	2	CHI 47	Punt	
2	13:07	6:36		Punt	MIN 5	12	31	30	61	5	CHI 44	Fumble	
3	15:00	14:54	0:06	Kickoff	MIN 25	1	-9	0	-9	0	MIN 25	Fumble	
4	12:47	11:18	1:29	Kickoff	MIN 25	3	8	0	8	0	MIN 33	Punt	
5	9:13	8:03		Punt	MIN 34	3	-5	0	-5	0	MIN 29	Punt	
6	3:04	14:53		Kickoff	MIN 25	7	37	-5	32	1	CHI 43	Punt	
7	13:24	10:48	2:36	Punt	MIN 28	4	5	-10	-5	0	MIN 23	Punt	
8	7:06	2:58	4:08	Punt	MIN 8	13	102	-10	92	6	* CHI 2	Touchdown	
9	2:33	2:17	0:16	Punt	MIN 21	4	5	0	5	0	MIN 26	Downs	
10	0:24	0:00	0:24	Downs	MIN 27	2	12	0	12	1	MIN 33	End of Game	

(223) Average MIN 22

#	Time Recd	Time Lost		How Ball Obtained	Drive Began	# Play	Yds Gain	Yds Pen	Net Yds	1st Down	Last Scrm	How Given Up
1	15:00	7:44	7:16	Kickoff	CHI 25	14	75	0	75	6	* MIN 10	Touchdown
2	3:02	13:07	4:55	Punt	CHI 5	8	50	-10	40	2	CHI 45	Punt
3	6:36	0:00	6:36	Fumble	CHI 20	16	57	15	72	5	* MIN 8	Field Goal
4	14:54	12:47	2:07	Fumble	MIN 16	4	-4	0	-4	0	* MIN 20	Field Goal
5	11:18	9:13	2:05	Punt	CHI 16	3	9	0	9	0	CHI 25	Punt
6	8:03	3:04	4:59	Punt	CHI 21	9	62	5	67	3	* MIN 12	Field Goal
7	14:53	13:24	1:29	Punt	CHI 5	3	7	0	7	0	CHI 12	Punt
8	10:48	7:06	3:42	Punt	CHI 34	6	10	0	10	1	CHI 44	Punt
9	2:58	2:33	0:25	Kickoff	CHI 40	3	4	0	4	0	CHI 44	Punt
10	2:17	0:24	1:53	Downs	MIN 26	4	-1	0	-1	0	MIN 28	Downs

Vikings: 4 - MIN 25

\* inside opponent's 20

· IIISIU	e opponent s zo					
Time of	Possession by Quarter	1st	2nd	3rd	4th	
Visitor	Minnesota Vikings	4:42	6:31	5:49	7:31	
Home	Chicago Bears	10:18	8:29	9:11	7:29	

Kickoff Drive No.-Start Average

### LAST TIME OUT · FINAL GAME BOOK

#### /XR/

2019 GAME RELEASE

### **Final Defensive Statistics**

Minnesota Vikings			R	egular	Defens	ive Pl	ays					s	pecial 1	Team	s			Misc		
	TKL	AST	СОМВ	SK	/ YDS	TFL	Q	IN	PD	FF	FR	TKL	AST	FF	FR	BL	TKL	AST	FF	FR
E.Kendricks	8	4	12	0	0	0	0	0	0	0	0	0	0	0	0	0	0	0	0	0
X.Rhodes	7	1	8	0	0	1	0	0	1	0	0	0	0	0	0	0	0	0	0	0
D.Hunter	5	0	5	0	0	0	1	0	0	0	0	0	0	0	0	0	0	0	0	0
B.Gedeon	4	1	5	0	0	0	0	0	0	0	0	0	0	0	0	0	0	0	0	0
T.Waynes	4	0	4	0	0	0	0	0	1	0	0	0	0	0	0	0	0	0	0	0
A.Harris	3	1	4	0	0	0	0	0	0	0	0	0	0	0	0	0	0	0	0	0
H.Smith	2	2	4	0	0	0	0	0	0	0	0	0	0	0	0	0	0	0	0	0
S.Stephen	3	0	3	1	7	1	1	0	0	0	0	0	0	0	0	0	0	0	0	0
Mac.Alexander	3	0	3	0	0	0	0	0	0	0	0	0	0	0	0	0	0	0	0	0
M.Hughes	2	1	3	0	0	0	0	0	0	0	0	0	0	0	0	0	0	0	0	0
E.Griffen	2	0	2	0	0	1	2	0	0	0	0	0	0	0	0	0	0	0	0	0
_ L.Joseph	2	0	2	0	0	0	0	0	0	0	0	0	0	0	0	0	0	0	0	0
A.Barr	2	0	2	0	0	0	0	0	0	0	0	0	0	0	0	0	0	0	0	0
I.Odenigbo	1	0	1	0	0	0	0	0	0	0	0	0	0	0	0	0	0	0	0	0
J.Kearse	1	0	1	0	0	0	0	0	0	0	0	0	0	0	0	0	0	0	0	0
S.Weatherly	1	0	1	0	0	1	0	0	0	0	0	0	0	0	0	0	0	0	0	0
Jal.Johnson	1	0	1	0	0	1	0	0	0	0	0	0	0	0	0	0	0	0	0	0
I.Smith	0	0	0	0	0	0	0	0	0	0	0	1	0	0	0	0	0	0	0	0
R.Reiff	0	0	0	0	0	0	0	0	0	0	0	0	0	0	0	0	1	0	0	0
B.O'Neill	0	0	0	0	0	0	0	0	0	0	0	0	0	0	0	0	0	0	0	1
Total	51	10	61	1	7	5	4	0	2	0	0	1	0	0	0	0	1	0	0	1

TKL = Tackle AST = Assist COMB = Combined QH=QB Hit IN = Interception PD = Pass Defense FF = Forced Fumble FR = Fumble Recovery

Chicago Bears			R	egular	Defens	ive Pla	ays					S	pecial <sup>·</sup>	Team	IS			Misc		
	TKL	AST	СОМВ	SK	/ YDS	TFL	QH	IN	PD	FF	FR	TKL	AST	FF	FR	BL	TKL	AST	FF	FR
N.Kwiatkoski	8	1	9	1	11	2	1	0	0	1	0	1	0	0	0	0	0	0	0	0
/ D.Trevathan	4	4	8	0	0	0	0	0	0	0	0	0	0	0	0	0	0	0	0	0
N.Williams	3	4	7	2	14	2	2	0	0	0	1	0	0	0	0	0	0	0	0	0
K.Fuller	6	0	6	0	0	0	0	0	1	0	0	0	0	0	0	0	0	0	0	0
H.Clinton-Dix	4	0	4	0	0	0	0	0	0	0	1	0	0	0	0	0	0	0	0	0
B.Skrine	4	0	4	0	0	0	0	0	0	0	0	0	0	0	0	0	0	0	0	0
K.Pierre-Louis	4	0	4	0	0	0	0	0	0	0	0	0	0	0	0	0	0	0	0	0
R.Robertson-Harris	2	1	3	1.5	13.5	1	2	0	0	0	0	0	0	0	0	0	0	0	0	0
P.Amukamara	2	0	2	0	0	0	0	0	1	1	0	0	0	0	0	0	0	0	0	0
E.Goldman	2	0	2	0	0	0	0	0	0	0	0	0	0	0	0	0	0	0	0	0
E.Jackson	2	0	2	0	0	0	0	0	0	0	0	0	0	0	0	0	0	0	0	0
K.Mack	1	1	2	1.5	12.5	0	1	0	0	1	0	0	0	0	0	0	0	0	0	0
A.Anderson	1	0	1	0	0	0	0	0	0	0	0	0	0	0	0	0	0	0	0	0
J.Harris	0	1	1	0	0	0	0	0	0	0	0	0	0	0	0	0	0	0	0	0
S.McManis	0	0	0	0	0	0	0	0	0	0	0	2	0	0	0	0	0	0	0	0
C.Patterson	0	0	0	0	0	0	0	0	0	0	0	1	0	0	0	0	0	0	0	0
Total	43	12	55	6	51	5	6	0	2	3	2	4	0	0	0	0	0	0	0	0





### LAST TIME OUT • FINAL GAME BOOK

### **First Half Summary**

Vikings		0	0 = 0					Vikin	uc					11:13								
Bears			3 = 10					Bears	-					18:47								
										g Pla	ays -			10117								
Team Qti	Time	Play D	escript	ion (Ext	ra Po	int)	(Driv	e In	fo)	-	-									Visit	or	Hom
Bears 1	7:44	T.Coher	n 10 yd	. pass fro	m C.E	Daniel	(E.Pi	neiro	kic	k) (1	4-75	, 7:16	5)								0	
Bears 2	0:00	E.Pineir	o 25 yd	I. Field G	oal (16	6-72,	6:36)	)													0	1
														Minn	esota	Viking	s			Chica	ago Be	ears
TOTAL FIRST DO	VNS																7					13
First Downs F	ushing-Pass	ing-by P	enalty													2 - 2 -					2 - 9	
THIRD DOWN EFF															3	3-5-60%					4-8-5	
TOTAL NET YARD																5						182
Total Offensiv																2						37
NET YARDS RUSH																	0					35
NET YARDS PASS																	9					147
Gross Yards I	•		4	_												4						147 0-0
Times thrown Pass Attempts-Co			•												1	1-1 - 7 - 0				~	4 - 18	
Punts-Number and	•	lau inter	cepteu	I											'	1-3				2		- 45
Penalties-Number	-															3 - 2						- <del>4</del> 3 - 50
Fumbles-Number																1-						) - 0
Red Zone Efficien																0-0-09					1-2-5	
Average Drive Sta	•															MIN 1						I 17
	м	innesot	a Vikir	igs											Ch	icago	Bears					
RUSHING			ATT	YDS	AV	G	LG	т	D	RU	SHI	NG					ATT	YDS	A	VG	LG	ì
D.Cook			8	15	1.	9	4		0	D.M	lonto	gome	ry				6	18		3.0	4	ł
A.Mattison			2	5	2.	5	3		0	T.C	oher	ı					4	14		3.5	6	;
										C.D	anie	el de la companya de					3	3		1.0	2	2
Total			10	20	2.	0	4		0	Tot	al						13	35		2.7	6	,
PASSING	ATT	СМР	YDS	SK/YD	TD	LG	IN	R	т	PA	SSI	NG		A	тт	СМР	YDS	SK/Y	о ті	) LG	i IN	
K.Cousins	10	7	49	1/10	0	13	0	80.	8	C.D	anie	1			21	16	138	0/	0	1 25		10
										M.T	rubi	sky			3	2	9	0/	0	06	5 0	7
Total	10	7	49	1/10	0	13	0	80.	8	Tot	al				24	18	147	0/	0	1 25	5 0	10
PASS RECEIVING	3	TAR	REC	YDS	AV	G	LG	т	D	PA	SS R	RECE		6		TAR	REC	YDS	A	VG	LG	
S.Diggs		2	2	17	8.		10		0		obin	son				6	6	73		2.2	25	
C.Ham		3	2	6	3.		4		0		/ims					3	3	19		6.3	9	
D.Cook		2	1	13	13.		13		0		hahe	een				2	2	13		6.5	8	
A.Mattison		1	1	8	8.		8		0		1iller					3	2	11		5.5	6	
I.Smith		1	1	5	5.		5		0		oher					4	2	7		3.5	10	
A.Thielen		1	0	0	0.	0	0		0		urtor					3	1	11		1.0	11	
											atter	gome	ry			2 1	1 1	10 3		.0.0 3.0	10 3	
Total		10	7	49	7.	0	13		0	C.P Tot		SOIT				1 24	18	د 147		3.0 8.2	25	
Minnesota Viking	<u> </u>	-		Regu			sive	Plave						Sner	cial T		-			Misc		
		KL AS	т сон				5 TFI	-		IN I	PD	FF	FR	TKL	AST	eams FF	FR	BL 1	KL	AST	FF	F
X.Rhodes			0	6	0	(		-	0	0	0	0	0	0	(		0	0	0	C		
E.Kendricks		5	1	6	0	(	)	0 (	0	0	0	0	0	0	(	) 0	0	0	0	C	0	
D.Hunter			0	3	0	(			1	0	0	0	0	0	(			0	0	C		
T.Waynes		3	0	3	0		)	0 (	0	0	1	0	0	0	(	0 0	0	0	0	C	0	
Total		17	1	18	0	(	)	1 1	1	0	1	0	0	0	C	) 0	0	0	0	0	0 0	
																		-				

Chicago Bears			R	egular	Defensi	ive Pla	ays					S	pecial 1	Team	IS			Misc		
	TKL	AST	СОМВ	SK	/ YDS	TFL	QН	IN	PD	FF	FR	TKL	AST	FF	FR	BL	TKL	AST	FF	FR
D.Trevathan	2	2	4	0	0	0	0	0	0	0	0	0	0	0	0	0	0	0	0	0
N.Kwiatkoski	3	0	3	0	0	0	0	0	0	0	0	0	0	0	0	0	0	0	0	0
N.Williams	0	3	3	0	0	0	0	0	0	0	0	0	0	0	0	0	0	0	0	C
E.Goldman	2	0	2	0	0	0	0	0	0	0	0	0	0	0	0	0	0	0	0	0
Total	7	5	12	0	0	0	0	0	0	0	0	0	0	0	0	0	0	0	0	0

	LAST TIME OUT • FINAL GAME BOOK	
Play By Play	First Quarter 9/	29/2019
	toss and elects to defer. CHI elects to Receive, and MIN elects to defend the north goal.	
	vards from MIN 35 to end zone, Touchback.	
Chicago Bears at	15:00	
1-10-CHI 25	(15:00) (Shotgun) M.Trubisky pass short right to C.Patterson to CHI 28 for 3 yards (L.Joseph).	
2-7-CHI 28	(14:20) (No Huddle, Shotgun) T.Cohen right tackle to CHI 31 for 3 yards (D.Hunter).	
3-4-CHI 31	(13:38) (Shotgun) M.Trubisky pass short left to A.Miller to CHI 37 for 6 yards (E.Kendricks).	P1
1-10-CHI 37	(13:02) (No Huddle, Shotgun) T.Cohen right guard to CHI 43 for 6 yards (E.Kendricks; H.Smith).	
2-4-CHI 43	(12:24) (No Huddle, Shotgun) M.Trubisky pass incomplete short middle to D.Montgomery.	
3-4-CHI 43	(12:19) (Shotgun) M.Trubisky sacked at CHI 33 for -10 yards (D.Hunter). FUMBLES (D.Hunter), RECOVERED by MIN-E.Griffen at CHI 33. E.Griffen pushed ob at CHI 33 for no gain (J.Daniels). CHI-M.Trubisky was injured during the play. He is Out. PENALTY on MIN-A.Harris, Defensive Holding, 5 yards, enforced at CHI 43 - No Play.	X2
1-10-CHI 48	(11:54) C.Lucas reported in as eligible. D.Montgomery right guard to CHI 49 for 1 yard (A.Harris).	
2-9-CHI 49	(11:19) (Shotgun) C.Daniel pass short right to A.Shaheen to MIN 43 for 8 yards (A.Barr).	
3-1-MIN 43	(10:52) (No Huddle) C.Daniel up the middle to MIN 43 for no gain (D.Hunter). Measurement	
4-1-MIN 43	(10:14) C.Daniel right guard to MIN 42 for 1 yard (S.Stephen). Measurement	R3
<u>1-10-MIN 42</u>	(10:04) (Shotgun) C.Daniel pass short left to J.Wims to MIN 33 for 9 yards (X.Rhodes). MIN-X.Rhodes was injured during the play. His return is	
2-1-MIN 33	Questionable. (9:32) (No Huddle, Shotgun) D.Montgomery right guard to MIN 30 for 3 yards (E.Kendricks).	R4
1-10-MIN 30	(8:52) (No Huddle, Shotgun) C.Daniel pass deep left to A.Robinson pushed ob at MIN 5 for 25 yards (M.Hughes).	P5
1-5-MIN 5	(8:18) PENALTY on CHI-C.Leno, False Start, 5 yards, enforced at MIN 5 - No Play.	
1-10-MIN 10	(7:54) (Shotgun) C.Daniel pass short left to T.Burton to MIN 14 for -4 yards (E.Griffen). FUMBLES (E.Griffen), touched at MIN 16, recovered by CHI-J.Daniels at MIN 24. J.Daniels to MIN 24 for no gain (S.Stephen). Chicago challenged the incomplete pass ruling, and the play was REVERSED. (Shotgun) C.Daniel pass incomplete short left to T.Burton.	
2-10-MIN 10	(7:50) (Shotgun) C.Daniel pass short left to T.Cohen for 10 yards, TOUCHDOWN.	P6
	E.Pineiro extra point is GOOD, Center-P.Scales, Holder-P.O'Donnell.	
Timeout at 07:44.	1 , , ,	
Timeout at 07:44.	MIN 0 CHI 7, 14 plays, 75 yards, 1 penalty, 7:16 drive, 7:16 elapsed	7
	MIN 0 CHI 7, 14 plays, 75 yards, 1 penalty, 7:16 drive, 7:16 elapsed 65 yards from CHI 35 to end zone, Touchback.	
P.O'Donnell kicks	MIN 0 CHI 7, 14 plays, 75 yards, 1 penalty, 7:16 drive, 7:16 elapsed 65 yards from CHI 35 to end zone, Touchback.	
P.O'Donnell kicks Minnesota Viking	MIN 0 CHI 7, 14 plays, 75 yards, 1 penalty, 7:16 drive, 7:16 elapsed 65 yards from CHI 35 to end zone, Touchback. s at 7:44	
P.O'Donnell kicks Minnesota Viking 1-10-MIN 25	MIN 0 CHI 7, 14 plays, 75 yards, 1 penalty, 7:16 drive, 7:16 elapsed 65 yards from CHI 35 to end zone, Touchback. s at 7:44 (7:44) K.Cousins pass incomplete short left to C.Ham.	 P1
P.O'Donnell kicks Minnesota Viking 1-10-MIN 25 2-10-MIN 25	MIN 0 CHI 7, 14 plays, 75 yards, 1 penalty, 7:16 drive, 7:16 elapsed 55 yards from CHI 35 to end zone, Touchback. s at 7:44 (7:44) K.Cousins pass incomplete short left to C.Ham. (7:36) D.Cook right guard to MIN 27 for 2 yards (E.Goldman).	 P1
P.O'Donnell kicks Minnesota Viking 1-10-MIN 25 2-10-MIN 25 3-8-MIN 27	MIN 0 CHI 7, 14 plays, 75 yards, 1 penalty, 7:16 drive, 7:16 elapsed 55 yards from CHI 35 to end zone, Touchback. s at 7:44 (7:44) K.Cousins pass incomplete short left to C.Ham. (7:36) D.Cook right guard to MIN 27 for 2 yards (E.Goldman). (6:54) (Shotgun) K.Cousins pass short right to D.Cook to MIN 40 for 13 yards (H.Clinton-Dix).	 P1
P.O'Donnell kicks <b>Minnesota Viking</b> 1-10-MIN 25 2-10-MIN 25 3-8-MIN 27 <u>1-10-MIN 40</u>	MIN 0 CHI 7, 14 plays, 75 yards, 1 penalty, 7:16 drive, 7:16 elapsed 65 yards from CHI 35 to end zone, Touchback. s at 7:44 (7:44) K.Cousins pass incomplete short left to C.Ham. (7:36) D.Cook right guard to MIN 27 for 2 yards (E.Goldman). (6:54) (Shotgun) K.Cousins pass short right to D.Cook to MIN 40 for 13 yards (H.Clinton-Dix). (6:13) D.Cook left tackle to MIN 41 for 1 yard (E.Goldman).	P1 P2
P.O'Donnell kicks <b>Minnesota Viking</b> 1-10-MIN 25 2-10-MIN 25 3-8-MIN 27 <u>1-10-MIN 40</u> 2-9-MIN 41	MIN 0 CHI 7, 14 plays, 75 yards, 1 penalty, 7:16 drive, 7:16 elapsed 65 yards from CHI 35 to end zone, Touchback. s at 7:44 (7:44) K.Cousins pass incomplete short left to C.Ham. (7:36) D.Cook right guard to MIN 27 for 2 yards (E.Goldman). (6:54) (Shotgun) K.Cousins pass short right to D.Cook to MIN 40 for 13 yards (H.Clinton-Dix). (6:13) D.Cook left tackle to MIN 41 for 1 yard (E.Goldman). (5:34) K.Cousins pass short middle to S.Diggs to MIN 48 for 7 yards (B.Skrine).	
P.O'Donnell kicks <b>Minnesota Viking</b> 1-10-MIN 25 2-10-MIN 25 3-8-MIN 27 <u>1-10-MIN 40</u> 2-9-MIN 41 3-2-MIN 48	MIN 0 CHI 7, 14 plays, 75 yards, 1 penalty, 7:16 drive, 7:16 elapsed 65 yards from CHI 35 to end zone, Touchback. s at 7:44 (7:44) K.Cousins pass incomplete short left to C.Ham. (7:36) D.Cook right guard to MIN 27 for 2 yards (E.Goldman). (6:54) (Shotgun) K.Cousins pass short right to D.Cook to MIN 40 for 13 yards (H.Clinton-Dix). (6:13) D.Cook left tackle to MIN 41 for 1 yard (E.Goldman). (5:34) K.Cousins pass short middle to S.Diggs to MIN 48 for 7 yards (B.Skrine). (4:57) K.Cousins pass short middle to I.Smith to CHI 47 for 5 yards (N.Kwiatkoski).	
P.O'Donnell kicks <b>Minnesota Viking</b> 1-10-MIN 25 2-10-MIN 25 3-8-MIN 27 <u>1-10-MIN 40</u> 2-9-MIN 41 3-2-MIN 48 <u>1-10-CHI 47</u>	MIN 0 CHI 7, 14 plays, 75 yards, 1 penalty, 7:16 drive, 7:16 elapsed 65 yards from CHI 35 to end zone, Touchback. s at 7:44 (7:44) K.Cousins pass incomplete short left to C.Ham. (7:36) D.Cook right guard to MIN 27 for 2 yards (E.Goldman). (6:54) (Shotgun) K.Cousins pass short right to D.Cook to MIN 40 for 13 yards (H.Clinton-Dix). (6:13) D.Cook left tackle to MIN 41 for 1 yard (E.Goldman). (5:34) K.Cousins pass short middle to S.Diggs to MIN 48 for 7 yards (B.Skrine). (4:57) K.Cousins pass short middle to I.Smith to CHI 47 for 5 yards (N.Kwiatkoski). (4:19) D.Cook right guard to CHI 47 for no gain (A.Anderson).	
P.O'Donnell kicks <b>Minnesota Viking</b> 1-10-MIN 25 2-10-MIN 25 3-8-MIN 27 <u>1-10-MIN 40</u> 2-9-MIN 41 3-2-MIN 48 <u>1-10-CHI 47</u> 2-10-CHI 47	MIN 0 CHI 7, 14 plays, 75 yards, 1 penalty, 7:16 drive, 7:16 elapsed         65 yards from CHI 35 to end zone, Touchback.         s at 7:44         (7:44) K.Cousins pass incomplete short left to C.Ham.         (7:36) D.Cook right guard to MIN 27 for 2 yards (E.Goldman).         (6:54) (Shotgun) K.Cousins pass short right to D.Cook to MIN 40 for 13 yards (H.Clinton-Dix).         (6:13) D.Cook left tackle to MIN 41 for 1 yard (E.Goldman).         (5:34) K.Cousins pass short middle to S.Diggs to MIN 48 for 7 yards (B.Skrine).         (4:57) K.Cousins pass short middle to I.Smith to CHI 47 for 5 yards (N.Kwiatkoski).         (4:19) D.Cook right guard to CHI 47 for no gain (A.Anderson).         (3:44) D.Cook left tackle to CHI 47 for no gain (N.Williams; D.Trevathan).	
P.O'Donnell kicks <b>Minnesota Viking</b> 1-10-MIN 25 2-10-MIN 25 3-8-MIN 27 <u>1-10-MIN 40</u> 2-9-MIN 41 3-2-MIN 48 <u>1-10-CHI 47</u> 2-10-CHI 47 3-10-CHI 47	MIN 0 CHI 7, 14 plays, 75 yards, 1 penalty, 7:16 drive, 7:16 elapsed         65 yards from CHI 35 to end zone, Touchback.         s at 7:44         (7:44) K.Cousins pass incomplete short left to C.Ham.         (7:36) D.Cook right guard to MIN 27 for 2 yards (E.Goldman).         (6:54) (Shotgun) K.Cousins pass short right to D.Cook to MIN 40 for 13 yards (H.Clinton-Dix).         (6:13) D.Cook left tackle to MIN 41 for 1 yard (E.Goldman).         (5:34) K.Cousins pass short middle to S.Diggs to MIN 48 for 7 yards (B.Skrine).         (4:57) K.Cousins pass short middle to I.Smith to CHI 47 for 5 yards (N.Kwiatkoski).         (4:19) D.Cook right guard to CHI 47 for no gain (A.Anderson).         (3:44) D.Cook left tackle to CHI 47 for no gain (N.Williams; D.Trevathan).         (3:14) (Shotgun) K.Cousins pass incomplete deep right to A.Thielen.	
P.O'Donnell kicks <b>Minnesota Viking</b> 1-10-MIN 25 2-10-MIN 25 3-8-MIN 27 <u>1-10-MIN 40</u> 2-9-MIN 41 3-2-MIN 48 <u>1-10-CHI 47</u> 2-10-CHI 47 3-10-CHI 47	MIN 0 CHI 7, 14 plays, 75 yards, 1 penalty, 7:16 drive, 7:16 elapsed         65 yards from CHI 35 to end zone, Touchback.         s at 7:44         (7:44) K.Cousins pass incomplete short left to C.Ham.         (7:36) D.Cook right guard to MIN 27 for 2 yards (E.Goldman).         (6:54) (Shotgun) K.Cousins pass short right to D.Cook to MIN 40 for 13 yards (H.Clinton-Dix).         (6:13) D.Cook left tackle to MIN 41 for 1 yard (E.Goldman).         (5:34) K.Cousins pass short middle to S.Diggs to MIN 48 for 7 yards (B.Skrine).         (4:57) K.Cousins pass short middle to I.Smith to CHI 47 for 5 yards (N.Kwiatkoski).         (4:19) D.Cook right guard to CHI 47 for no gain (A.Anderson).         (3:44) D.Cook left tackle to CHI 47 for no gain (N.Williams; D.Trevathan).         (3:14) (Shotgun) K.Cousins pass incomplete deep right to A.Thielen.         (3:08) (Punt formation) B.Colquitt punts 37 yards to CHI 10, Center-A.Cutting, fair catch by T.Cohen.	
P.O'Donnell kicks <b>Minnesota Viking</b> 1-10-MIN 25 2-10-MIN 25 3-8-MIN 27 <u>1-10-MIN 40</u> 2-9-MIN 41 3-2-MIN 48 <u>1-10-CHI 47</u> 2-10-CHI 47 3-10-CHI 47 4-10-CHI 47	MIN 0 CHI 7, 14 plays, 75 yards, 1 penalty, 7:16 drive, 7:16 elapsed         65 yards from CHI 35 to end zone, Touchback.         s at 7:44         (7:44) K.Cousins pass incomplete short left to C.Ham.         (7:36) D.Cook right guard to MIN 27 for 2 yards (E.Goldman).         (6:54) (Shotgun) K.Cousins pass short right to D.Cook to MIN 40 for 13 yards (H.Clinton-Dix).         (6:13) D.Cook left tackle to MIN 41 for 1 yard (E.Goldman).         (5:34) K.Cousins pass short middle to S.Diggs to MIN 48 for 7 yards (B.Skrine).         (4:57) K.Cousins pass short middle to I.Smith to CHI 47 for 5 yards (N.Kwiatkoski).         (4:19) D.Cook right guard to CHI 47 for no gain (A.Anderson).         (3:44) D.Cook left tackle to CHI 47 for no gain (N.Williams; D.Trevathan).         (3:14) (Shotgun) K.Cousins pass incomplete deep right to A.Thielen.         (3:08) (Punt formation) B.Colquitt punts 37 yards to CHI 10, Center-A.Cutting, fair catch by T.Cohen.         PENALTY on CHI-D.Shelley, Offensive Holding, 5 yards, enforced at CHI 10.	
P.O'Donnell kicks <b>Minnesota Viking</b> 1-10-MIN 25 2-10-MIN 25 3-8-MIN 27 <u>1-10-MIN 40</u> 2-9-MIN 41 3-2-MIN 48 <u>1-10-CHI 47</u> 2-10-CHI 47 3-10-CHI 47 4-10-CHI 47 Timeout at 03:02.	MIN 0 CHI 7, 14 plays, 75 yards, 1 penalty, 7:16 drive, 7:16 elapsed         65 yards from CHI 35 to end zone, Touchback.         s at 7:44         (7:44) K.Cousins pass incomplete short left to C.Ham.         (7:36) D.Cook right guard to MIN 27 for 2 yards (E.Goldman).         (6:54) (Shotgun) K.Cousins pass short right to D.Cook to MIN 40 for 13 yards (H.Clinton-Dix).         (6:13) D.Cook left tackle to MIN 41 for 1 yard (E.Goldman).         (5:34) K.Cousins pass short middle to S.Diggs to MIN 48 for 7 yards (B.Skrine).         (4:57) K.Cousins pass short middle to I.Smith to CHI 47 for 5 yards (N.Kwiatkoski).         (4:19) D.Cook right guard to CHI 47 for no gain (A.Anderson).         (3:44) D.Cook left tackle to CHI 47 for no gain (N.Williams; D.Trevathan).         (3:14) (Shotgun) K.Cousins pass incomplete deep right to A.Thielen.         (3:08) (Punt formation) B.Colquitt punts 37 yards to CHI 10, Center-A.Cutting, fair catch by T.Cohen.         PENALTY on CHI-D.Shelley, Offensive Holding, 5 yards, enforced at CHI 10.	
P.O'Donnell kicks <b>Minnesota Viking</b> 1-10-MIN 25 2-10-MIN 25 3-8-MIN 27 <u>1-10-MIN 40</u> 2-9-MIN 41 3-2-MIN 48 <u>1-10-CHI 47</u> 2-10-CHI 47 3-10-CHI 47 4-10-CHI 47 Timeout at 03:02. <b>Chicago Bears at</b>	MIN 0 CHI 7, 14 plays, 75 yards, 1 penalty, 7:16 drive, 7:16 elapsed         65 yards from CHI 35 to end zone, Touchback.         s at 7:44         (7:44) K.Cousins pass incomplete short left to C.Ham.         (7:36) D.Cook right guard to MIN 27 for 2 yards (E.Goldman).         (6:54) (Shotgun) K.Cousins pass short right to D.Cook to MIN 40 for 13 yards (H.Clinton-Dix).         (6:13) D.Cook left tackle to MIN 41 for 1 yard (E.Goldman).         (5:34) K.Cousins pass short middle to S.Diggs to MIN 48 for 7 yards (B.Skrine).         (4:57) K.Cousins pass short middle to I.Smith to CHI 47 for 5 yards (N.Kwiatkoski).         (4:19) D.Cook right guard to CHI 47 for no gain (A.Anderson).         (3:44) D.Cook left tackle to CHI 47 for no gain (N.Williams; D.Trevathan).         (3:14) (Shotgun) K.Cousins pass incomplete deep right to A.Thielen.         (3:08) (Punt formation) B.Colquitt punts 37 yards to CHI 10, Center-A.Cutting, fair catch by T.Cohen.         PENALTY on CHI-D.Shelley, Offensive Holding, 5 yards, enforced at CHI 10.	
P.O'Donnell kicks Minnesota Viking 1-10-MIN 25 2-10-MIN 25 3-8-MIN 27 <u>1-10-MIN 40</u> 2-9-MIN 41 3-2-MIN 48 <u>1-10-CHI 47</u> 2-10-CHI 47 3-10-CHI 47 4-10-CHI 47 Timeout at 03:02. Chicago Bears at 1-10-CHI 5	MIN 0 CHI 7, 14 plays, 75 yards, 1 penalty, 7:16 drive, 7:16 elapsed         65 yards from CHI 35 to end zone, Touchback.         s at 7:44         (7:44) K.Cousins pass incomplete short left to C.Ham.         (7:36) D.Cook right guard to MIN 27 for 2 yards (E.Goldman).         (6:54) (Shotgun) K.Cousins pass short right to D.Cook to MIN 40 for 13 yards (H.Clinton-Dix).         (6:13) D.Cook left tackle to MIN 41 for 1 yard (E.Goldman).         (5:34) K.Cousins pass short night to D.Cook to MIN 48 for 7 yards (B.Skrine).         (4:57) K.Cousins pass short middle to S.Diggs to MIN 48 for 7 yards (B.Skrine).         (4:57) K.Cousins pass short middle to I.Smith to CHI 47 for 5 yards (N.Kwiatkoski).         (4:19) D.Cook right guard to CHI 47 for no gain (A.Anderson).         (3:44) D.Cook left tackle to CHI 47 for no gain (N.Williams; D.Trevathan).         (3:14) (Shotgun) K.Cousins pass incomplete deep right to A.Thielen.         (3:08) (Punt formation) B.Colquitt punts 37 yards to CHI 10, Center-A.Cutting, fair catch by T.Cohen.         PENALTY on CHI-D.Shelley, Offensive Holding, 5 yards, enforced at CHI 10.         Sto2         (3:02) (Shotgun) D.Montgomery right tackle to CHI 8 for 3 yards (E.Kendricks).	Р2
P.O'Donnell kicks Minnesota Viking 1-10-MIN 25 2-10-MIN 25 3-8-MIN 27 <u>1-10-MIN 40</u> 2-9-MIN 41 3-2-MIN 48 <u>1-10-CHI 47</u> 2-10-CHI 47 3-10-CHI 47 Timeout at 03:02. Chicago Bears at 1-10-CHI 5 2-7-CHI 8	MIN 0 CHI 7, 14 plays, 75 yards, 1 penalty, 7:16 drive, 7:16 elapsed         55 yards from CHI 35 to end zone, Touchback.         sa 7:44         (7:44) K.Cousins pass incomplete short left to C.Ham.         (7:43) K.Cousins pass incomplete short left to C.Ham.         (7:44) K.Cousins pass incomplete short left to C.Ham.         (7:44) K.Cousins pass short right to D.Cook to MIN 40 for 13 yards (H.Clinton-Dix).         (6:54) (Shotgun) K.Cousins pass short right to D.Cook to MIN 40 for 13 yards (H.Clinton-Dix).         (6:13) D.Cook left tackle to MIN 41 for 1 yard (E.Goldman).         (5:34) K.Cousins pass short middle to S.Diggs to MIN 48 for 7 yards (B.Skrine).         (4:57) K.Cousins pass short middle to I.Smith to CHI 47 for 5 yards (N.Kwiatkoski).         (4:19) D.Cook right guard to CHI 47 for no gain (A.Anderson).         (3:44) D.Cook left tackle to CHI 47 for no gain (N.Williams; D.Trevathan).         (3:14) (Shotgun) K.Cousins pass incomplete deep right to A.Thielen.         (3:08) (Punt formation) B.Colquitt punts 37 yards to CHI 10, Center-A.Cutting, fair catch by T.Cohen. <i>PENALTY on CHI-D.Shelley, Offensive Holding, 5 yards, enforced at CHI 10.</i> Si02         (3:02) (Shotgun) D.Montgomery right tackle to CHI 8 for 3 yards (E.Kendricks).         (1:45) (No Huddle, Sho	Р2
P.O'Donnell kicks Minnesota Viking 1-10-MIN 25 2-10-MIN 25 3-8-MIN 27 1-10-MIN 40 2-9-MIN 41 3-2-MIN 48 1-10-CHI 47 2-10-CHI 47 3-10-CHI 47 4-10-CHI 47 Timeout at 03:02. Chicago Bears at 1-10-CHI 5 2-7-CHI 8 1-10-CHI 21 2-6-CHI 25	MIN 0 CHI 7, 14 plays, 75 yards, 1 penalty, 7:16 drive, 7:16 elapsed         55 yards from CHI 35 to end zone, Touchback.         sat 7:44         (7:44) K.Cousins pass incomplete short left to C.Ham.         (7:36) D.Cook right guard to MIN 27 for 2 yards (E.Goldman).       (6:54) (Shotgun) K.Cousins pass short right to D.Cook to MIN 40 for 13 yards (H.Clinton-Dix).         (6:54) (Shotgun) K.Cousins pass short right to D.Cook to MIN 40 for 13 yards (H.Clinton-Dix).       (6:13) D.Cook left tackle to MIN 41 for 1 yard (E.Goldman).         (5:34) K.Cousins pass short middle to S.Diggs to MIN 48 for 7 yards (B.Skrine).       (4:57) K.Cousins pass short middle to I.Smith to CHI 47 for 5 yards (N.Kwiatkoski).         (4:19) D.Cook right guard to CHI 47 for no gain (A.Anderson).       (3:44) D.Cook left tackle to CHI 47 for no gain (A.Anderson).         (3:44) D.Cook left tackle to CHI 47 for no gain (N.Williams; D.Trevathan).       (3:14) (Shotgun) K.Cousins pass incomplete deep right to A.Thielen.         (3:08) (Punt formation) B.Colquitt punts 37 yards to CHI 10, Center-A.Cutting, fair catch by T.Cohen.       PENALTY on CHI-D.Shelley, Offensive Holding, 5 yards, enforced at CHI 10.         Sto2         (3:02) (Shotgun) D.Montgomery right tackle to CHI 8 for 3 yards (E.Kendricks).       (2:21) (No Huddle, Shotgun) C.Daniel pass short middle to A.Robinson to CHI 21 for 13 yards (T.Waynes).         (1:45) (No Huddle, Shotgun) D.Montgomery left tackle to CHI 25 for 4 yards (E.Kendricks).       (1:00) (Shotgun) C.Daniel pass Interference, 10 yards, e	P2
P.O'Donnell kicks Minnesota Viking 1-10-MIN 25 2-10-MIN 25 3-8-MIN 27 <u>1-10-MIN 40</u> 2-9-MIN 41 3-2-MIN 48 <u>1-10-CHI 47</u> 2-10-CHI 47 3-10-CHI 47 4-10-CHI 47 Timeout at 03:02. Chicago Bears at 1-10-CHI 5 2-7-CHI 8 <u>1-10-CHI 21</u> 2-6-CHI 25 2-16-CHI 15	MIN 0 CHI 7, 14 plays, 75 yards, 1 penalty, 7:16 drive, 7:16 elapsed         65 yards from CHI 35 to end zone, Touchback.         sat 7:44         (7:44) K.Cousins pass incomplete short left to C.Ham.         (7:36) D.Cook right guard to MIN 27 for 2 yards (E.Goldman).         (6:54) (Shotgun) K.Cousins pass short right to D.Cook to MIN 40 for 13 yards (H.Clinton-Dix).         (6:13) D.Cook left tackle to MIN 41 for 1 yard (E.Goldman).         (5:34) K.Cousins pass short middle to S.Diggs to MIN 48 for 7 yards (B.Skrine).         (4:57) K.Cousins pass short middle to S.Diggs to MIN 48 for 7 yards (B.Skrine).         (4:57) K.Cousins pass short middle to CHI 47 for no gain (A.Anderson).         (3:44) D.Cook left tackle to CHI 47 for no gain (A.Melrson).         (3:44) D.Cook left tackle to CHI 47 for no gain (N.Williams; D.Trevathan).         (3:14) (Shotgun) K.Cousins pass incomplete deep right to A.Thielen.         (3:08) (Punt formation) B.Colquitt punts 37 yards to CHI 10, Center-A.Cutting, fair catch by T.Cohen. <i>PENALTY on CHI-D.Shelley, Offensive Holding, 5 yards, enforced at CHI 10.</i> Stote         (3:02) (Shotgun) D.Montgomery right tackle to CHI 8 for 3 yards (E.Kendricks).         (2:21) (No Huddle, Shotgun) D.Montgomery left tackle to CHI 25 for 4 yards (E.Kendricks).         (1:45) (No Huddle, Shotgun) D.Montgomery left tackle to CHI 25 for 4 yards (E.Kendricks).         (1:00) (Shotgun) C.Daniel pass short middle to A.Ro	P2
P.O'Donnell kicks Minnesota Viking 1-10-MIN 25 2-10-MIN 25 3-8-MIN 27 1-10-MIN 40 2-9-MIN 41 3-2-MIN 48 1-10-CHI 47 2-10-CHI 47 3-10-CHI 47 4-10-CHI 47 Timeout at 03:02. Chicago Bears at 1-10-CHI 5 2-7-CHI 8 1-10-CHI 21 2-6-CHI 25	MIN 0 CHI 7, 14 plays, 75 yards, 1 penalty, 7:16 drive, 7:16 elapsed         65 yards from CHI 35 to end zone, Touchback.         sat 7:44         (7:44) K.Cousins pass incomplete short left to C.Ham.         (7:56) D.Cook right guard to MIN 27 for 2 yards (E.Goldman).         (6:54) (Shotgun) K.Cousins pass short right to D.Cook to MIN 40 for 13 yards (H.Clinton-Dix).         (6:13) D.Cook left tackle to MIN 41 for 1 yard (E.Goldman).         (5:34) K.Cousins pass short middle to S.Diggs to MIN 48 for 7 yards (B.Skrine).         (4:57) K.Cousins pass short middle to I.Smith to CHI 47 for 5 yards (N.Kwiatkoski).         (4:19) D.Cook right guard to CHI 47 for no gain (A.Anderson).         (3:44) D.Cook left tackle to CHI 47 for no gain (N.Williams; D.Trevathan).         (3:14) (Shotgun) K.Cousins pass incomplete deep right to A.Thielen.         (3:02) (Shotgun) D.Cook left tackle to CHI 8 for 3 yards to CHI 10.         Sto2         (3:02) (Shotgun) D.Montgomery right tackle to CHI 8 for 3 yards (E.Kendricks).         (2:21) (No Huddle, Shotgun) D.Montgomery left tackle to CHI 25 for 4 yards (E.Kendricks).         (1:30) (Shotgun) D.Montgomery left tackle to CHI 25 for 4 yards (E.Kendricks).         (1:45) (No Huddle, Shotgun) D.Montgomery left tackle to CHI 25 for 4 yards (E.Kendricks).         (1:45) (No Huddle, Shotgun) D.Montgomery left tackle to CHI 25 for 4 yards (A.Barr). <i>PENALTY on CHI-A.Robinson, Offensive Pass Interfere</i>	P2
P.O'Donnell kicks Minnesota Viking 1-10-MIN 25 2-10-MIN 25 3-8-MIN 27 <u>1-10-MIN 40</u> 2-9-MIN 41 3-2-MIN 48 <u>1-10-CHI 47</u> 2-10-CHI 47 3-10-CHI 47 4-10-CHI 47 Timeout at 03:02. Chicago Bears at 1-10-CHI 5 2-7-CHI 8 <u>1-10-CHI 21</u> 2-6-CHI 25 2-16-CHI 15	MIN 0 CH1 7, 14 plays, 75 yards, 1 penalty, 7:16 drive, 7:16 elapsed         55 yards from CH1 35 to end zone, Touchback.         sat 7:44         (7:44) K.Cousins pass incomplete short left to C.Ham.         (7:36) D.Cook right guard to MIN 27 for 2 yards (E.Goldman).         (6:54) (Shotgun) K.Cousins pass short right to D.Cook to MIN 40 for 13 yards (H.Clinton-Dix).         (6:13) D.Cook left tackle to MIN 41 for 1 yard (E.Goldman).         (5:34) (Shotgun) K.Cousins pass short middle to S.Diggs to MIN 48 for 7 yards (B.Skrine).         (4:57) K.Cousins pass short middle to I.Smith to CH1 47 for 5 yards (B.Skrine).         (4:57) K.Cousins pass short middle to LSmith to CH1 47 for 5 yards (N.Kwiatkoski).         (4:19) D.Cook left tackle to CH1 47 for no gain (A.Anderson).         (3:14) (Shotgun) K.Cousins pass incomplete deep right to A.Thielen.         (3:08) (Punt formation) B.Colquitt punts 37 yards to CH1 10, Center-A.Cutting, fair catch by T.Cohen. <i>PENALTY on CHI-D.Shelley, Offensive Holding, 5 yards, enforced at CH1 10.</i> Store         (3:02) (Shotgun) D.Montgomery right tackle to CH1 8 for 3 yards (E.Kendricks).         (2:1) (No Huddle, Shotgun) C.Daniel pass short middle to A.Robinson to CH1 21 for 13 yards (T.Waynes).         (1:45) (No Huddle, Shotgun) D.Montgomery left tackle to CH1 25 for 4 yards (E.Kendricks).         (1:00) (Shotgun) C.Daniel pass short middle to A.Robinson to TM1 33 for 42 yards (A.Barr). <t< td=""><td>P2</td></t<>	P2





Play By Play Chicago Bears contir	ued.	Seco	ond	Qu	arter		9/2	29/2019
3-7-CHI 24	(15:00) (Shotgun) C.Daniel pass short right	to A.Robi	nson to	CHI 37	for 13 yards (	X.Rhodes).		P8
<u>1-10-CHI 37</u>	(14:29) (No Huddle, Shotgun) D.Montgome							10
2-7-CHI 40	(13:50) (No Huddle, Shotgun) C.Daniel pas				•	<i>,</i>		
3-2-CHI 45	(13:21) (No Huddle, Shotgun) C.Daniel pas	-				o gurus (1111 ugrico).		
4-2-CHI 45	(13:17) (Punt formation) P.O'Donnell punts	-				A Sherels to MIN 18 for 8 x	ards (S McManis)	
4-2-0111 45	PENALTY on MIN-L.Joseph, Offensive Hol					1.5hereis to white 18 for 8 y	ards (5.ivielvianis).	
Timeout at 13:07.	TEMETTON MILLESSEPA, Offensive Hol	aing, 5 ya	us, enj	neeu ui	<i>MIN</i> 10.			
Minnesota Vikings	t 13:07							٠
1-10-MIN 5	(13:07) K.Cousins pass short left to C.Ham	to MIN 7	for 2 va	rds (E. I	ackson)			
2-8-MIN 7	(12:29) D.Cook left guard to MIN 8 for 1 y							
3-7-MIN 8	(11:51) (Shotgun) PENALTY on CHI-A.Lyn				on 5 vards en	forced at MIN 8 - No Play		
3-2-MIN 13	(11:39) (Shotgun) D.Cook left guard to MI					orcea ai min 6 - No 1 iay.		R3
					11 <i>)</i> .			KJ
<u>1-10-MIN 17</u>	(11:10) D.Cook right tackle to MIN 21 for 4	•						
2-6-MIN 21	(10:36) (Shotgun) K.Cousins sacked at MIN				ertson-Harris).			
3-16-MIN 11	(9:53) (Shotgun) K.Cousins pass incomplet							•
	PENALTY on CHI-E.Jackson, Unnecessary	-				11.		X4
<u>1-10-MIN 26</u>	(9:49) D.Cook right tackle to MIN 29 for 3							
2-7-MIN 29	(9:10) K.Cousins pass incomplete short right	t to I.Smi	th (H.C	linton-D	ix).			
	PENALTY on CHI-K.Mack, Defensive Hold	ing, 5 yar	ds, enfo	rced at .	MIN 29 - No F	lay.		X5
<u>1-10-MIN 34</u>	(9:03) K.Cousins pass short middle to C.Ha	m to MIN	38 for	4 yards	N.Kwiatkosk	).		
2-6-MIN 38	(8:25) A.Mattison right tackle to MIN 41 for	r 3 yards (	D.Trev	athan).				
	PENALTY on CHI-I.Irving, Illegal Use of H	lands, 5 yc	urds, en	forced a	t MIN 41.			X6
<u>1-10-MIN 46</u>	(8:00) K.Cousins pass short right to A.Matt	ison to CH	II 46 for	8 yards	(N.Kwiatkos	ci).		
2-2-CHI 46	(7:25) A.Mattison left guard to CHI 44 for 2	2 yards (J.)	Harris;	N.Willia	ms).			R7
<u>1-10-CHI 44</u>	(6:42) (Shotgun) K.Cousins pass incomplet Chicago challenged the incomplete pass rul (Shotgun) K.Cousins pass short middle to S H.Clinton-Dix at CHI 20.	ing, and th	e play v	vas REV		amara). FUMBLES (P.Am	ukamara), RECOVERED by CHI-	
Chicago Bears at 6:								٠
1-10-CHI 20	(6:36) (Shotgun) C.Daniel pass incomplete	short right	to T.C	ohen (A	Barr) [E.Griff	en].		
	PENALTY on MIN-S.Stephen, Roughing the	Passer, 1	5 yards	, enforc	ed at CHI 20 -	No Play.		X9
1-10-CHI 35	(6:30) (No Huddle, Shotgun) C.Daniel pass	short left	to J.Wi	ns to Cl	HI 42 for 7 ya	ds (X.Rhodes).		
2-3-CHI 42 <u>1-10-CHI 48</u>	(5:51) (No Huddle, Shotgun) C.Daniel pass return is Questionable. (5:21) T.Cohen right end to MIN 48 for 4 y			binson	an ob at CHI	48 for 6 yards. CHI-T.Larso	en was injured during the play. His	P10 *
2-6-MIN 48	(4:42) (Shotgun) C.Daniel pass short left to	T.Cohen t	o CHI 4	49 for -3	yards (X.Rho	des).		
3-9-CHI 49	(4:05) (No Huddle, Shotgun) C.Daniel pass				•	<i>,</i>	).	P11
1-10-MIN 41	(3:32) (No Huddle, Shotgun) D.Montgomer			-			,-	•
2-6-MIN 37	(2:55) C.Daniel pass incomplete deep left to				. ,			
2.0 191119.57	Timeout #1 by CHI at 02:48.	. 1.concli						
3-6-MIN 37	(2:48) (Shotgun) C.Daniel pass short middle	to I Wi-	e to M	N 34 f~	J varde (U C	nith)		
5-0-1VIIIN 5/	Timeout #1 by MIN at 02:02.	, 10 J. W III	13 10 IVII	14 54 10	- 5 yands (11.5)	<i>j</i> .		4
4.2 MDI 24	•		1	DI 20 6	5 1. O.L.			D12
4-3-MIN 34	(2:02) (Shotgun) C.Daniel pass short middle	: to A.Mil	ier to M	un 29 fi	эг э yards (Ma	c.Alexander).		P12
Two-Minute Warnin		N 00 0			、 、			
<u>1-10-MIN 29</u>	(1:58) (Shotgun) T.Cohen right guard to M		•	1	/			
2-9-MIN 28	(1:17) (Shotgun) C.Daniel pass incomplete				• • •	-		
3-9-MIN 28	(1:12) (No Huddle, Shotgun) C.Daniel pass					•		P13
<u>1-10-MIN 17</u>	(:35) (No Huddle, Shotgun) C.Daniel pass i					-		
2-10-MIN 17	(:31) (Shotgun) C.Daniel pass short right to	A.Robins	on to M	IN 10 f	or 7 yards (T.V	Vaynes).		
	Timeout #2 by CHI at 00:27.							•
3-3-MIN 10	(:27) C.Daniel right end to MIN 8 for 2 yard The Replay Official reviewed the first down Timeout #3 by CHI at 00:04.			lay was	Upheld. The r	uling on the field stands.		
4-1-MIN 8	(:04) E.Pineiro 25 yard field goal is GO	DD, Cento	er-P.Sc	ales, Ho	older-P.O'Do	nnell.		•
	MIN 0 CHI 10, 1	6 plays, 7	72 yard	s, 1 per	alty, 6:36 di	ive, 15:00 elapsed		
END OF QUARTE	t Time	First I	Downs		Efficie	ncies		I
	Score Poss	R P	Х	Т	3 Down	4 Down		
Minnesota Vikings	0 6:31	2 0	3	5	1/2	0/0		
Chicago Bears	10 8:29	0 5	1	6	3/6	1/1		

			77							
Play By Play			T	hir	ď	Qua	arter			9/29/201
MIN elects to Receive,	and CHI elects to defend the goal.									
P.O'Donnell kicks 65 y	ards from CHI 35 to end zone, Tou	chback.								
Minnesota Vikings at	15:00									
1-10-MIN 25	(15:00) K.Cousins sacked at MIN 1 MIN 16 for no gain (R.Reiff).	18 for -7	yards	(K.Ma	ack).	FUMB	LES (K.M	ack), REC	COVERED by CHI-N.Williams at MIN 16	. N.Williams to
Chicago Bears at 14:5										
1-10-MIN 16	(14:54) (Shotgun) D.Montgomery	right tac	kle to	MIN 1	4 foi	r 2 yards	(Mac.Ale	exander).		
2-8-MIN 14	(14:12) (Shotgun) C.Daniel sacked	at MIN	21 for	-7 yai	ds (S	S.Stephe	en).			
3-15-MIN 21	(13:36) (No Huddle, Shotgun) C.D	aniel pa	ss sho	rt right	to D	.Montgo	omery to l	MIN 20 fo	or 1 yard (I.Odenigbo).	
4-14-MIN 20	(12:52) E.Pineiro 38 yard field go	oal is GO	DOD,	Center	r-P.S	Scales, H	Iolder-P.	O'Donnell	11.	
Timeout at 12:47.										1
			13, 4	plays	, -4 y	ards, 2	2:07 drive	, 2:13 ela	apsed	
Minnesota Vikings at	ards from CHI 35 to end zone, Tou	спраск.								
1-10-MIN 25	(12:47) D.Cook left tackle to MIN	29 for 4	vards	(D Tre	evath	an · N K	wiatkoski	)		
2-6-MIN 29	(12:17) E.Cousins pass short left to		•					·		
3-2-MIN 33	(11:36) (Shotgun) K.Cousins pass i					5 (		,		
	Penalty on MIN-B.O'Neill, Offensiv									
4-2-MIN 33	(11:26) (Punt formation) B.Colquit		-			6, Cente	er-A.Cuttin	ng, fair cat	tch by T.Cohen.	
Timeout at 11:18.										
Chicago Bears at 11:1	8									
1-10-CHI 16	(11:18) (Shotgun) C.Daniel pass sh	nort mide	dle to '	T.Burt	on to	CHI 21	for 5 yard	ls (A.Harr	ris).	
2-5-CHI 21	(10:45) (No Huddle, Shotgun) C.D	aniel pa	ss sho	rt left t	o D.1	Montgoi	nery to C	HI 24 for 3	3 yards (X.Rhodes).	
3-2-CHI 24	(10:06) Direct snap to C.Patterson.			-						
4-1-CHI 25	(9:22) (Punt formation) P.O'Donne	ll punts	40 yaı	ds to N	AIN	35, Cent	ter-P.Scale	es. M.Sher	erels to MIN 34 for -1 yards (C.Patterson).	
Timeout at 09:13.										
Minnesota Vikings at		6.6		D T			11:			
1-10-MIN 34 2-8-MIN 36	(9:13) D.Cook left tackle to MIN 3 (8:39) K.Cousins pass incomplete c									
3-8-MIN 36	(8:34) (Shotgun) K.Cousins sacked	-						bertson-H	Harris and K.Mack).	
	Penalty on MIN-R.Reiff, Offensive				(.				).	
4-15-MIN 29	(8:11) (Punt formation) B.Colquitt	-			HI 21	, Center	-A.Cuttin	g, fair catc	ch by T.Cohen.	
Chicago Bears at 8:03										
1-10-CHI 21	(8:03) (Shotgun) C.Daniel pass dee	ep right t	o J.W	ims to	MIN	42 for 3	37 yards (	T.Waynes	s).	P1
	Penalty on MIN-X.Rhodes, Defensi	ive Hold	ing, de	eclined	!					
<u>1-10-MIN 42</u>	(7:37) (No Huddle, Shotgun) D.Mo	•	• •				•		· · · · · · · · · · · · · · · · · · ·	
2-7-MIN 39							Zone Infra	ction, 5 ye	vards, enforced at MIN 39 - No Play.	
2-2-MIN 34	(6:41) C.Patterson right end to MIN									R1
<u>1-10-MIN 31</u>	(6:09) (No Huddle, Shotgun) D.Mc	-							s; M.Hughes).	DI
2-3-MIN 24 <u>1-10-MIN 20</u>	(5:29) (Shotgun) C.Daniel left end (4:44) C.Daniel pass short right to .			•				des).		R1
2-3-MIN 13	(4:07) (Shotgun) D.Montgomery ri							ke)		
2-5-10111115	Timeout #1 by CHI at 03:12.	gin tack		1110 12	101	i yaiu (i	L.Renarie	к <i>з)</i> .		
3-2-MIN 12	(3:12) (Shotgun) C.Daniel pass inc	omplete	short	right to	ь Т.С	Cohen.				
4-2-MIN 12	(3:07) (Field Goal formation) E.P	-		-			DD, Cento	er-P.Scale	es, Holder-P.O'Donnell.	
Timeout at 03:04.	. ,		-		-					
	MIN 0 CI	HI 16, 9	) plays	s, 67 ya	ards.	, 1 pena	lty, 4:59	drive, 11:	:56 elapsed	
P.O'Donnell kicks 65 y	ards from CHI 35 to end zone, Tou	chback.								I
Minnesota Vikings at	3:04									
1-10-MIN 25	(3:04) K.Cousins pass short right to					-				
2-10-MIN 25	(2:39) (No Huddle, Shotgun) K.Co									
	(1:56) (Shotgun) K.Cousins pass sh	-								
	(1:49) (Shotgun) K.Cousins pass de									Р
	(1:25) (No Huddle, Shotgun) PENA (1:16) (Shotgun) K.Cousins pass sh									
									KOSKI). (N.Kwiatkoski) [N.Kwiatkoski], touched a	t CHI 47
	RECOVERED by CHI-L.Floyd at : 43. B.O'Neill to MIN 45 for 2 yard: The Replay Official reviewed the lo (Shotgun) K.Cousins sacked at CH by MIN-B.O'Neill at MIN 43. B.O'	50. L.Fle s (N.Kw oose bal I 47 for Neill to	oyd to riatkos l recov -11 ya MIN 4	MIN 4 ki). very ru rds (N 45 for 2	15 fo ling, .Kwi 2 yar	r 5 yard and the iatkoski) ds (N.K	s (D.Cook play was ). FUMBL wiatkoski	). FUMBI REVERSI ES (N.Kw ).	LES (D.Cook), RECOVERED by MIN-B. ED. wiatkoski) [N.Kwiatkoski], touched at CHI	O'Neill at MIN
	(:20) (Shotgun) K.Cousins pass sho	-		-		CHI 43 1			rre-Louis).	
END OF QUARTER	Tir Score Po			st Dow		æ		ciencies		
	Score FO	55	R	P 3	X	Т	3 Down	4 Do	own	



41

### LAST TIME OUT . FINAL GAME BOOK

Play By Play	Fourth Quarter	9/29/2019
Minnesota Vikings co 4-23-CHI 43	tituued. (15:00) (Punt formation) B.Colquitt punts 38 yards to CHI 5, Center-A.Cutting, fair catch by T.Cohen.	
Chicago Bears at 14:		
1-10-CHI 5	(14:53) D.Montgomery left guard to CHI 9 for 4 yards (E.Kendricks; B.Gedeon).	
2-6-CHI 9	(14:18) (No Huddle, Shotgun) D.Montgomery right guard to CHI 12 for 3 yards (J.Kearse).	
3-3-CHI 12	(13:39) (No Huddle, Shotgun) C.Daniel pass incomplete short right to D.Montgomery.	
4-3-CHI 12	(13:35) (Punt formation) P.O'Donnell punts 64 yards to MIN 24, Center-P.Scales. M.Sherels to MIN 28 for 4 yards (S.McManis).	
Timeout at 13:24.		
Minnesota Vikings a		
1-10-MIN 28	(13:24) D.Cook left tackle pushed ob at MIN 32 for 4 yards (N.Kwiatkoski).	
1 19 MINI 20	PENALTY on MIN-R.Reiff, Offensive Holding, 10 yards, enforced at MIN 30.	
1-18-MIN 20 2-12-MIN 26	(13:02) (Shotgun) K.Cousins pass short right to A.Thielen pushed ob at MIN 26 for 6 yards (B.Skrine). (12:33) (Shotgun) K.Cousins sacked at MIN 20 for -6 yards (N.Williams).	
3-18-MIN 20	(11:48) (Shotgun) K.Cousins sacred at Mix 22 for 5 yards (K.V. manns).	
4-15-MIN 23	(11:00) (Punt formation) B.Colquitt punts 59 yards to CHI 18, Center-A.Cutting, T.Cohen pushed ob at CHI 34 for 16 yards (I.Smith).	
Timeout at 10:48.		
Chicago Bears at 10	18	
1-10-CHI 34	(10:48) D.Montgomery left guard to CHI 36 for 2 yards (S.Stephen).	
2-8-CHI 36	(10:08) D.Montgomery right guard to CHI 41 for 5 yards (B.Gedeon).	
3-3-CHI 41	(9:23) C.Daniel pass short left to A.Robinson to CHI 45 for 4 yards (Mac.Alexander).	P17
<u>1-10-CHI 45</u>	(8:41) C.Lucas reported in as eligible. D.Montgomery right tackle to CHI 47 for 2 yards (B.Gedeon).	
2-8-CHI 47	(7:59) T.Cohen left guard to CHI 44 for -3 yards (S.Weatherly).	
3-11-CHI 44	(7:21) (No Huddle, Shotgun) C.Daniel pass incomplete short left to J.Wims (X.Rhodes).	
4-11-CHI 44	(7:17) (Punt formation) P.O'Donnell punts 48 yards to MIN 8, Center-P.Scales, downed by CHI-S.McManis.	
Minnesota Vikings a 1-10-MIN 8	7:06 (7:06) (Shotgun) D.Cook right guard to MIN 9 for 1 yard (R.Robertson-Harris).	
2-9-MIN 9	(6:43) (No Huddle, Shotgun) K.Cousins pass short left to S.Diggs to MIN 21 for 12 yards (H.Clinton-Dix).	Р9
1-10-MIN 21	(6.21) (No Huddle, Shotgun) K.Cousins pass short reit to Shifggs to Mix 21 for 12 yards (Richmon-Dix). (6.21) (No Huddle, Shotgun) K.Cousins pass short middle to D.Cook pushed ob at MIN 33 for 12 yards (B.Skrine).	P10
1-10-MIN 33	(6:02) (No Huddle, Shotgun) K.Cousins pass short right to D.Cook ran ob at 50 for 17 yards (N.Williams).	
	PENALTY on MIN-D.Dozier, Offensive Holding, 10 yards, enforced at MIN 40.	
1-13-MIN 30	(5:39) (No Huddle, Shotgun) K.Cousins pass short right to S.Diggs to CHI 47 for 23 yards (H.Clinton-Dix).	P11
1-10-CHI 47	(5:16) (No Huddle, Shotgun) K.Cousins pass short right to S.Diggs to CHI 44 for 3 yards (K.Fuller).	
2-7-CHI 44	(4:49) (No Huddle, Shotgun) K.Cousins pass short right to A.Abdullah to CHI 36 for 8 yards (D.Trevathan).	P12
1-10-CHI 36	(4:18) (No Huddle, Shotgun) K.Cousins pass incomplete short middle to A.Abdullah.	
2-10-CHI 36	(4:14) (Shotgun) K.Cousins pass short right to O.Johnson pushed ob at CHI 27 for 9 yards (K.Fuller).	
3-1-CHI 27	(4:09) (No Huddle, Shotgun) K.Cousins pass short right to O.Johnson to CHI 11 for 16 yards (H.Clinton-Dix).	P13
<u>1-10-CHI 11</u> 2-1-CHI 2	<ul> <li>(3:40) (No Huddle, Shotgun) D.Cook left end to CHI 2 for 9 yards (D.Trevathan).</li> <li>(3:06) (No Huddle, Shotgun) K.Cousins pass incomplete short left to A.Thielen (P.Amukamara).</li> </ul>	
3-1-CHI 2	(3:02) D.Cook right tackle for 2 yards, TOUCHDOWN.	R14
510112	TWO-POINT CONVERSION ATTEMPT. K. Cousins pass to S.Diggs is complete. ATTEMPT FAILS.	
	MIN 6 CHI 16, 13 plays, 92 yards, 4:08 drive, 12:02 elapsed	
D.Bailey kicks onside	29 yards from MIN 35 to CHI 36, out of bounds.	
Chicago Bears at 2:5	3	
1-10-CHI 40	(2:58) C.Lucas reported in as eligible. D.Montgomery right guard to CHI 40 for no gain (D.Hunter).	
	Timeout #1 by MIN at 02:56.	
2-10-CHI 40	(2:56) D.Montgomery right guard to CHI 40 for no gain (B.Gedeon).	
2 10 CHI 40	Timeout #2 by MIN at 02:51.	
3-10-CHI 40	(2:51) (Shotgun) D.Montgomery left guard to CHI 44 for 4 yards (H.Smith; E.Kendricks). Timeout #3 by MIN at 02:44.	
4-6-CHI 44	1 Inteout #3 by MIN at 02:44. (2:43) (Punt formation) P.O'Donnell punts 44 yards to MIN 12, Center-P.Scales. M.Sherels to MIN 21 for 9 yards (N.Kwiatkoski).	
Minnesota Vikings at		
1-10-MIN 21		
1-10-MIN 21 2-10-MIN 21	(2:33) (Shotgun) K.Cousins pass incomplete short right to D.Cook.	
2-10-MIN 21	(2:33) (Shotgun) K.Cousins pass incomplete short right to D.Cook. (2:30) (Shotgun) K.Cousins pass short left to O.Johnson pushed ob at MIN 25 for 4 yards (P.Amukamara).	
	(2:33) (Shotgun) K.Cousins pass incomplete short right to D.Cook.	
2-10-MIN 21 3-6-MIN 25	<ul> <li>(2:33) (Shotgun) K.Cousins pass incomplete short right to D.Cook.</li> <li>(2:30) (Shotgun) K.Cousins pass short left to O.Johnson pushed ob at MIN 25 for 4 yards (P.Amukamara).</li> <li>(2:25) (Shotgun) K.Cousins pass short left to D.Cook pushed ob at MIN 26 for 1 yard (K.Pierre-Louis).</li> <li>(2:20) (Shotgun) K.Cousins pass incomplete short middle to A.Thielen.</li> </ul>	
2-10-MIN 21 3-6-MIN 25 4-5-MIN 26	<ul> <li>(2:33) (Shotgun) K.Cousins pass incomplete short right to D.Cook.</li> <li>(2:30) (Shotgun) K.Cousins pass short left to O.Johnson pushed ob at MIN 25 for 4 yards (P.Amukamara).</li> <li>(2:25) (Shotgun) K.Cousins pass short left to D.Cook pushed ob at MIN 26 for 1 yard (K.Pierre-Louis).</li> <li>(2:20) (Shotgun) K.Cousins pass incomplete short middle to A.Thielen.</li> </ul>	
2-10-MIN 21 3-6-MIN 25 4-5-MIN 26 Chicago Bears at 2:1'	<ul> <li>(2:33) (Shotgun) K.Cousins pass incomplete short right to D.Cook.</li> <li>(2:30) (Shotgun) K.Cousins pass short left to O.Johnson pushed ob at MIN 25 for 4 yards (P.Amukamara).</li> <li>(2:25) (Shotgun) K.Cousins pass short left to D.Cook pushed ob at MIN 26 for 1 yard (K.Pierre-Louis).</li> <li>(2:20) (Shotgun) K.Cousins pass incomplete short middle to A.Thielen.</li> </ul>	
2-10-MIN 21 3-6-MIN 25 4-5-MIN 26 <b>Chicago Bears at 2:1</b> ' 1-10-MIN 26	<ul> <li>(2:33) (Shotgun) K.Cousins pass incomplete short right to D.Cook.</li> <li>(2:30) (Shotgun) K.Cousins pass short left to O.Johnson pushed ob at MIN 25 for 4 yards (P.Amukamara).</li> <li>(2:25) (Shotgun) K.Cousins pass short left to D.Cook pushed ob at MIN 26 for 1 yard (K.Pierre-Louis).</li> <li>(2:20) (Shotgun) K.Cousins pass incomplete short middle to A.Thielen.</li> </ul>	
2-10-MIN 21 3-6-MIN 25 4-5-MIN 26 <b>Chicago Bears at 2:1</b> ' 1-10-MIN 26 Two-Minute Warning	<ul> <li>(2:33) (Shotgun) K.Cousins pass incomplete short right to D.Cook.</li> <li>(2:30) (Shotgun) K.Cousins pass short left to O.Johnson pushed ob at MIN 25 for 4 yards (P.Amukamara).</li> <li>(2:25) (Shotgun) K.Cousins pass short left to D.Cook pushed ob at MIN 26 for 1 yard (K.Pierre-Louis).</li> <li>(2:20) (Shotgun) K.Cousins pass incomplete short middle to A.Thielen.</li> <li>(2:17) C.Lucas reported in as eligible. D.Montgomery right guard to MIN 24 for 2 yards (E.Kendricks).</li> <li>(2:00) C.Daniel left end to MIN 27 for -3 yards (E.Griffen).</li> <li>(1:15) D.Montgomery left guard to MIN 28 for -1 yards (JalJohnson).</li> </ul>	
2-10-MIN 21 3-6-MIN 25 4-5-MIN 26 <b>Chicago Bears at 2:1</b> 1-10-MIN 26 Two-Minute Warning 2-8-MIN 24 3-11-MIN 27	<ul> <li>(2:33) (Shotgun) K.Cousins pass incomplete short right to D.Cook.</li> <li>(2:30) (Shotgun) K.Cousins pass short left to O.Johnson pushed ob at MIN 25 for 4 yards (P.Amukamara).</li> <li>(2:25) (Shotgun) K.Cousins pass short left to D.Cook pushed ob at MIN 26 for 1 yard (K.Pierre-Louis).</li> <li>(2:20) (Shotgun) K.Cousins pass incomplete short middle to A.Thielen.</li> <li>(2:17) C.Lucas reported in as eligible. D.Montgomery right guard to MIN 24 for 2 yards (E.Kendricks).</li> <li>(2:00) C.Daniel left end to MIN 27 for -3 yards (E.Griffen).</li> <li>(1:15) D.Montgomery left guard to MIN 28 for -1 yards (Jal.Johnson).</li> <li>Timeout #2 by CHI at 00:30.</li> </ul>	
2-10-MIN 21 3-6-MIN 25 4-5-MIN 26 Chicago Bears at 2:1' 1-10-MIN 26 Two-Minute Warning 2-8-MIN 24 3-11-MIN 27 4-12-MIN 28	<ul> <li>(2:33) (Shotgun) K.Cousins pass incomplete short right to D.Cook.</li> <li>(2:30) (Shotgun) K.Cousins pass short left to O.Johnson pushed ob at MIN 25 for 4 yards (P.Amukamara).</li> <li>(2:25) (Shotgun) K.Cousins pass short left to D.Cook pushed ob at MIN 26 for 1 yard (K.Pierre-Louis).</li> <li>(2:20) (Shotgun) K.Cousins pass incomplete short middle to A.Thielen.</li> <li>(2:17) C.Lucas reported in as eligible. D.Montgomery right guard to MIN 24 for 2 yards (E.Kendricks).</li> <li>(2:00) C.Daniel left end to MIN 27 for -3 yards (E.Griffen).</li> <li>(1:15) D.Montgomery left guard to MIN 28 for -1 yards (Jal.Johnson).</li> <li>Timeout #2 by CHI at 00:30.</li> <li>(:30) D.Montgomery right guard to MIN 27 for 1 yard (D.Hunter).</li> </ul>	
2-10-MIN 21 3-6-MIN 25 4-5-MIN 26 Chicago Bears at 2:1' 1-10-MIN 26 Two-Minute Warning 2-8-MIN 24 3-11-MIN 27 4-12-MIN 28 Minnesota Vikings at	<ul> <li>(2:33) (Shotgun) K.Cousins pass incomplete short right to D.Cook.</li> <li>(2:30) (Shotgun) K.Cousins pass short left to O.Johnson pushed ob at MIN 25 for 4 yards (P.Amukamara).</li> <li>(2:25) (Shotgun) K.Cousins pass short left to D.Cook pushed ob at MIN 26 for 1 yard (K.Pierre-Louis).</li> <li>(2:20) (Shotgun) K.Cousins pass incomplete short middle to A.Thielen.</li> <li>(2:17) C.Lucas reported in as eligible. D.Montgomery right guard to MIN 24 for 2 yards (E.Kendricks).</li> <li>(2:00) C.Daniel left end to MIN 27 for -3 yards (E.Griffen).</li> <li>(1:15) D.Montgomery left guard to MIN 28 for -1 yards (Jal.Johnson).</li> <li>Timeout #2 by CHI at 00:30.</li> <li>(:30) D.Montgomery right guard to MIN 27 for 1 yard (D.Hunter).</li> <li>0:24</li> </ul>	
2-10-MIN 21 3-6-MIN 25 4-5-MIN 26 Chicago Bears at 2:1' 1-10-MIN 26 Two-Minute Warning 2-8-MIN 24 3-11-MIN 27 4-12-MIN 28 Minnesota Vikings at 1-10-MIN 27	<ul> <li>(2:33) (Shotgun) K.Cousins pass incomplete short right to D.Cook.</li> <li>(2:30) (Shotgun) K.Cousins pass short left to O.Johnson pushed ob at MIN 25 for 4 yards (P.Amukamara).</li> <li>(2:25) (Shotgun) K.Cousins pass short left to D.Cook pushed ob at MIN 26 for 1 yard (K.Pierre-Louis).</li> <li>(2:20) (Shotgun) K.Cousins pass incomplete short middle to A.Thielen.</li> <li>(2:17) C.Lucas reported in as eligible. D.Montgomery right guard to MIN 24 for 2 yards (E.Kendricks).</li> <li>(2:00) C.Daniel left end to MIN 27 for -3 yards (E.Griffen).</li> <li>(1:15) D.Montgomery left guard to MIN 28 for -1 yards (Jal.Johnson).</li> <li>Timeout #2 by CHI at 00:30.</li> <li>(:30) D.Montgomery right guard to MIN 27 for 1 yard (D.Hunter).</li> <li>0:24</li> <li>(:24) (Shotgun) K.Cousins pass short right to A.Abdullah to MIN 33 for 6 yards (K.Pierre-Louis).</li> </ul>	D15
2-10-MIN 21 3-6-MIN 25 4-5-MIN 26 Chicago Bears at 2:1' 1-10-MIN 26 Two-Minute Warning 2-8-MIN 24 3-11-MIN 27 4-12-MIN 28 Minnesota Vikings at 1-10-MIN 27 2-4-MIN 33	<ul> <li>(2:33) (Shotgun) K.Cousins pass incomplete short right to D.Cook.</li> <li>(2:30) (Shotgun) K.Cousins pass short left to O.Johnson pushed ob at MIN 25 for 4 yards (P.Amukamara).</li> <li>(2:25) (Shotgun) K.Cousins pass short left to D.Cook pushed ob at MIN 26 for 1 yard (K.Pierre-Louis).</li> <li>(2:20) (Shotgun) K.Cousins pass incomplete short middle to A.Thielen.</li> <li>(2:17) C.Lucas reported in as eligible. D.Montgomery right guard to MIN 24 for 2 yards (E.Kendricks).</li> <li>(2:00) C.Daniel left end to MIN 27 for -3 yards (E.Griffen).</li> <li>(1:15) D.Montgomery left guard to MIN 28 for -1 yards (Jal.Johnson).</li> <li>Timeout #2 by CHI at 00:30.</li> <li>(:30) D.Montgomery right guard to MIN 27 for 1 yard (D.Hunter).</li> <li>0:24</li> <li>(:24) (Shotgun) K.Cousins pass short right to A.Abdullah to MIN 33 for 6 yards (K.Pierre-Louis).</li> <li>(:01) (No Huddle, Shotgun) K.Cousins pass short left to O.Johnson to MIN 39 for 6 yards (B.Skrine).</li> </ul>	Ρ15
2-10-MIN 21 3-6-MIN 25 4-5-MIN 26 Chicago Bears at 2:1' 1-10-MIN 26 Two-Minute Warning 2-8-MIN 24 3-11-MIN 27 4-12-MIN 28 Minnesota Vikings at 1-10-MIN 27	<ul> <li>(2:33) (Shotgun) K.Cousins pass incomplete short right to D.Cook.</li> <li>(2:30) (Shotgun) K.Cousins pass short left to O.Johnson pushed ob at MIN 25 for 4 yards (P.Amukamara).</li> <li>(2:25) (Shotgun) K.Cousins pass short left to D.Cook pushed ob at MIN 26 for 1 yard (K.Pierre-Louis).</li> <li>(2:20) (Shotgun) K.Cousins pass incomplete short middle to A.Thielen.</li> <li>(2:17) C.Lucas reported in as eligible. D.Montgomery right guard to MIN 24 for 2 yards (E.Kendricks).</li> <li>(2:00) C.Daniel left end to MIN 27 for -3 yards (E.Griffen).</li> <li>(1:15) D.Montgomery left guard to MIN 28 for -1 yards (Jal.Johnson).</li> <li>Timeout #2 by CHI at 00:30.</li> <li>(:30) D.Montgomery right guard to MIN 27 for 1 yard (D.Hunter).</li> <li>0:24</li> <li>(:24) (Shotgun) K.Cousins pass short right to A.Abdullah to MIN 33 for 6 yards (K.Pierre-Louis).</li> </ul>	P15
2-10-MIN 21 3-6-MIN 25 4-5-MIN 26 Chicago Bears at 2:1' 1-10-MIN 26 Two-Minute Warning 2-8-MIN 24 3-11-MIN 27 4-12-MIN 28 Minnesota Vikings at 1-10-MIN 27 2-4-MIN 33 END OF QUARTER Minnesota Vikings	<ul> <li>(2:33) (Shotgun) K.Cousins pass incomplete short right to D.Cook.</li> <li>(2:30) (Shotgun) K.Cousins pass short left to O.Johnson pushed ob at MIN 25 for 4 yards (P.Amukamara).</li> <li>(2:25) (Shotgun) K.Cousins pass short left to D.Cook pushed ob at MIN 26 for 1 yard (K.Pierre-Louis).</li> <li>(2:20) (Shotgun) K.Cousins pass incomplete short middle to A.Thielen.</li> <li>(2:17) C.Lucas reported in as eligible. D.Montgomery right guard to MIN 24 for 2 yards (E.Kendricks).</li> <li>(2:00) C.Daniel left end to MIN 27 for -3 yards (E.Griffen).</li> <li>(1:15) D.Montgomery left guard to MIN 28 for -1 yards (Jal.Johnson).</li> <li>Timeout #2 by CHI at 00:30.</li> <li>(:30) D.Montgomery right to MIN 27 for 1 yard (D.Hunter).</li> <li>0:24</li> <li>(:24) (Shotgun) K.Cousins pass short left to A.Abdullah to MIN 33 for 6 yards (K.Pierre-Louis).</li> <li>(:01) (No Huddle, Shotgun) K.Cousins pass short left to O.Johnson to MIN 39 for 6 yards (B.Krine).</li> <li>Time First Downs Efficiencies</li> <li>Score Poss R P X T 3 Down 4 Down</li> <li>6 7:31 1 6 0 7 2/4 0/1</li> </ul>	P15
2-10-MIN 21 3-6-MIN 25 4-5-MIN 26 Chicago Bears at 2:1' 1-10-MIN 26 Two-Minute Warning 2-8-MIN 24 3-11-MIN 27 4-12-MIN 28 Minnesota Vikings at 1-10-MIN 27 2-4-MIN 33 END OF QUARTER	<ul> <li>(2:33) (Shotgun) K.Cousins pass incomplete short right to D.Cook.</li> <li>(2:30) (Shotgun) K.Cousins pass short left to O.Johnson pushed ob at MIN 25 for 4 yards (P.Amukamara).</li> <li>(2:25) (Shotgun) K.Cousins pass short left to D.Cook pushed ob at MIN 26 for 1 yard (K.Pierre-Louis).</li> <li>(2:20) (Shotgun) K.Cousins pass incomplete short middle to A.Thielen.</li> <li>(2:17) C.Lucas reported in as eligible. D.Montgomery right guard to MIN 24 for 2 yards (E.Kendricks).</li> <li>(2:00) C.Daniel left end to MIN 27 for -3 yards (E.Griffen).</li> <li>(1:15) D.Montgomery left guard to MIN 28 for -1 yards (Jal.Johnson).</li> <li>Timeout #2 by CHI at 00:30.</li> <li>(:30) D.Montgomery right guard to MIN 27 for 1 yard (D.Hunter).</li> <li>0:24</li> <li>(:24) (Shotgun) K.Cousins pass short left to A.Abdullah to MIN 33 for 6 yards (K.Pierre-Louis).</li> <li>(:01) (No Huddle, Shotgun) K.Cousins pass short left to O.Johnson to MIN 39 for 6 yards (B.Skrine).</li> <li>Time First Downs Efficiencies</li> <li>Score Poss R P X T 3 Down 4 Down</li> </ul>	P15

### LAST TIME OUT . FINAL GAME BOOK

#### **Miscellaneous Statistics Report**

Minnesota Vikings vs Chicago Bears

9/29/2019 at Soldier Field

	Ten Lo	ngest	Plays for Minn	<u>nesota Vikings</u>	
	Yards	Qtr	Play Start	Play Description	
	39	3	4-4-MIN 31	(1:49) (Shotgun) K.Cousins pass deep right to S.Diggs pushed ob at CHI 30 for 39 yards (K.Fuller).	*
	23	4	1-13-MIN 30	(5:39) (No Huddle, Shotgun) K.Cousins pass short right to S.Diggs to CHI 47 for 23 yards (H.Clinton-Dix).	
	16	4	3-1-CHI 27	(4:09) (No Huddle, Shotgun) K.Cousins pass short right to O.Johnson to CHI 11 for 16 yards (H.Clinton-Dix).	
	15	2	3-16-MIN 11	(9:53) (Shotgun) K.Cousins pass incomplete short middle to D.Cook. PENALTY on CHI-E.Jackson, Unnecessary Roughness, 15 yards, enforced at MIN 11.	
	14	3	3-18-MIN 17	(1:56) (Shotgun) K.Cousins pass short right to S.Diggs ran ob at MIN 31 for 14 yards (K.Fuller).	٠
	13	1	3-8-MIN 27	(6:54) (Shotgun) K.Cousins pass short right to D.Cook to MIN 40 for 13 yards (H.Clinton-Dix).	
	12	3	3-35-MIN 45	(:20) (Shotgun) K.Cousins pass short right to K.Rudolph to CHI 43 for 12 yards (K.Pierre-Louis).	
/	12	4	2-9-MIN 9	(6:43) (No Huddle, Shotgun) K.Cousins pass short left to S.Diggs to MIN 21 for 12 yards (H.Clinton-Dix).	
/	12	4	1-10-MIN 21	(6:21) (No Huddle, Shotgun) K.Cousins pass short middle to D.Cook pushed ob at MIN 33 for 12 yards (B.Skrine).	
	9	4	2-10-CHI 36	(4:14) (Shotgun) K.Cousins pass short right to O.Johnson pushed ob at CHI 27 for 9 yards (K.Fuller).	
	Ten Lo	ngest	Plays for Chic	ago Bears	
	Yards	Qtr	Play Start	Play Description	
	37	3	1-10-CHI 21	(8:03) (Shotgun) C.Daniel pass deep right to J.Wims to MIN 42 for 37 yards (T.Waynes).	
$\geq$	25	1	1-10-MIN 30	(8:52) (No Huddle, Shotgun) C.Daniel pass deep left to A.Robinson pushed ob at MIN 5 for 25 yards (M.Hughes).	٠
	13	1	2-7-CHI 8	(2:21) (No Huddle, Shotgun) C.Daniel pass short middle to A.Robinson to CHI 21 for 13 yards (T.Waynes).	
	13	2	3-7-CHI 24	(15:00) (Shotgun) C.Daniel pass short right to A.Robinson to CHI 37 for 13 yards (X.Rhodes).	
	11	2	3-9-MIN 28	(1:12) (No Huddle, Shotgun) C.Daniel pass short right to T.Burton to MIN 17 for 11 yards (E.Kendricks).	
	10	1	2-10-MIN 10	(7:50) (Shotgun) C.Daniel pass short left to T.Cohen for 10 yards, TOUCHDOWN.	
	10	2	3-9-CHI 49	(4:05) (No Huddle, Shotgun) C.Daniel pass short middle to D.Montgomery to MIN 41 for 10 yards (X.Rhodes).	
	9	1	1-10-MIN 42	(10:04) (Shotgun) C.Daniel pass short left to J.Wims to MIN 33 for 9 yards (X.Rhodes). MIN-X.Rhodes was injured during the	
//	9	1	2-16-CHI 15	(:18) (Shotgun) C.Daniel pass short middle to A.Robinson to CHI 24 for 9 yards (X.Rhodes) [D.Hunter].	
/					

1 2-9-CHI 49 (11:19) (Shotgun) C.Daniel pass short right to A.Shaheen to MIN 43 for 8 yards (A.Barr).

/	Touch VISIT HOME	OR	<b>ring Information</b> Minnesota Vikings Chicago Bears				(	Dffense 1 1	Def	<b>ense</b> 0 0	Special	<b>Teams</b> 0 0						•
/	-	r Scoring I Player	information	TD	Rush TD		ec KO TD D	Punt II TD	nt TD	Fum TD	Misc TD	FG	ХР	2Pt Rush	2Pt Rec	Sfty	Points	
	MIN	D.Cook		0	1		0 0	0	0	0	0	0	0	0	0	0	6	•
	CHI	E.Pineiro		0	0		0 0		0	0	0	3	1	0	0	0	10	
/	CHI	T.Cohen		0	0		1 0	0	0	0	0	0	0	0	0	0	6	
	Posse	ssion Deta	ail	First	Half			Sec	ond H	alf				Gam	e			
	/			Visitor	H	lome		Visit	or	Hom	e		v	'isitor	Ho	me		•
/	Larges	t Lead		0		10			0	1	6			0		16		
	Drives	Leading		0		2			0		7			0		9		
	Time o	of Possessio	n Leading	0:00		11:31		0:	00	16:4	0			0:00	28	:11		
	Larges	t Deficit		-10		0		-	16		0			-16		0		
/	Drives	Trailing		2		0			8		0			10		0		٠
/	Time o	of Possessio	n Trailing	11:13		0:00		13:	20	0:0	0			24:33	0	:00		
	Times	Score Tied	Up			0					0					0		
	Lead C	Changes				1					0					1		

8



### LAST TIME OUT · FINAL GAME BOOK

#### **Playtime Percentage**

Percent of playtime per player on offense, defense and special teams
Minnesota Vikings
Chicag

		Min	neso	ta Viki		piaytii	ne per pla	yer on	orrense, derense and s <sub>i</sub>			jo Bears	5				
			Offe	ense	Def	ense	Special	Teams			Off	ense	Def	ense	Special	Teams	
	G Bradbury	С	62	100%					B Massie	т	72	100%			4	20%	
Ť	B O'Neill	т	62	100%					C Leno	т	72	100%			4	20%	Ť
	P Elflein	G	62	100%					C Whitehair	G	72	100%			4	20%	
	D Dozier	G	62	100%					J Daniels	С	72	100%			4	20%	
*	R Reiff	т	62	100%					J Wims	WR	68	94%					•
	K Cousins	QB	62	100%					C Daniel	QB	66	92%					
	A Thielen	WR	59	95%					A Robinson	WR	63	88%			1	5%	
	S Diggs	WR	52	84%					D Montgomery	RB	50	69%			1	5%	
*	K Rudolph	TE	52	84%					A Miller	WR	45	62%			5	25%	*
	D Cook	RB	49	79%					T Burton	TE	42	58%			4	20%	
	O Johnson	WR	36	58%			4	20%	T Larsen	G	41	57%			3	15%	
	I Smith	TE	29	47%			9	45%	A Shaheen	TE	32	44%			2	10%	•
	C Ham	FB	9	15%			15	75%	R Coward	T	31	43%			4	20%	
	L Treadwell	WR	9	15%			4	20%	T Cohen	RB	28	39%			6	30%	
	A Abdullah	RB	7	11%			15	75%	J Holtz	TE	17	24%			6	30%	
٠	A Mattison	RB	6	10%						T	8	11%			4	20%	•
	T Conklin	TE	2	3%			11	55%	C Lucas								
	E Kendricks	LB			72	100%	5	25%	C Patterson	WR	7	10%			10	50%	
	H Smith	SS			72	100%	5	25%	M Trubisky	QB	6	8%	62	1000/			
*	A Barr	LB				100%	5	25%	K Fuller	CB				100%			*
	E Griffen	DE			67	93%	5	25%	H Clinton-Dix	SS				100%			
	T Waynes	СВ			67	93%	4	20%	P Amukamara	CB				100%			
*	D Hunter	DE			66	92%	5	25%	E Jackson	FS				100%			•
	X Rhodes	СВ			64	89%			D Trevathan	LB			58				
	A Harris	FS			57	79%	9	45%	L Floyd	LB			53	85%			
	L Joseph	NT			56	78%	5	25%	K Mack	LB			50	81%			
٠	S Stephen	DT			52	72%	2	10%	B Skrine	CB			44	71%	5	25%	٠
	M Alexander	СВ			41				R Robertson-Harris	DT			38	61%	6	30%	
	M Hughes	СВ			24	33%	7	35%	N Williams	DT			37	60%			
	B Gedeon	LB			18	25%	16	80%	N Kwiatkoski	LB			34	55%	6	30%	
	J Johnson	NT			18	25%	2	10%	E Goldman	NT			33	53%			
	J Kearse	FS			17	24%	14	70%	K Pierre-Louis	LB			25	40%	15	75%	
	S Weatherly	DE			12	17%	9	45%	A Anderson	DE			22	35%	2	10%	
*	I Odenigbo	DE			12	17%			A Lynch	LB			18	29%			•
	J Holmes	DT			4	6%	1	5%	I Irving	LB			9	15%	12	60%	
	E Wilson	LB			1	1%	19	95%	J Harris	DE			6	10%			
	K Boyd	СВ					12	60%	S McManis	FS			4	6%	16	80%	
*	, M Boone	RB					10	50%	D Bush	SS			3	5%	8	40%	•
	M Epps	SS					9	45%	D Houston-Carson	FS					16	80%	
	B Colquitt	P					6	30%	B Braunecker	TE					16	80%	
	M Sherels	CB					5		J Woods	LB					15	75%	
	A Cutting	LS					5	25%	P O'Donnell	Р					13	65%	
	D Bailey	ĸ					2		J Iyiegbuniwe	LB					9	45%	
	1						-		P Scales	LS					9	45%	
٠									D Shelley	СВ					6	30%	•
									-								

#### 2019 GAME RECAPS

			///					
	2019 • Week 1							
F	Packers 10, Bears 3							
Soldier Field (62,435)								
	Thu	rsday,	, Sep.	5, 2019				
1	2	3	4	F				

		4	3		
PACKERS	0	7	0	З	10
BEARS	3	0	0	0	З

FIRST QUARTER

Bears 4:09 E.Pineiro 38 yd. Field Goal

#### SECOND QUARTER

Packers 13:08 J.Graham 8 yd. pass from A.Rodgers

#### FOURTH QUARTER

Packers 5:15 M.Crosby 39 yd. Field Goal

/ // //		BEARS
First Downs	13	
3rd Down	2-12	
Total Net Yards		254
Off Plays		65
Avg Gain		3.9
Rushing Net	47	46
Passing Net	166	208
Penalties (Yds).	10 (71)	10 (107)
Turnovers	0	1
Punts (Avg),	9 (47.6)	
TDs	1	0
FGs/,	1-1	1-1
TØ Remain	1	1
/Time/of Pos/s		28:57

#### PASSING LEADERS

**PACKERS-** Rodgers 18/30, 203 yds, TD. **BEARS-** Trubisky 26/35, 228 yds, INT.

#### **RUSHING LEADERS**

PACKERS – Jones 13-39 yds. BEARS – Davis 5-19 yds.

#### **RECEIVING LEADERS**

**PACKERS-** Valdes-Scantling 4-52 yds. **BEARS –** Robinson II 7-102 yds. The Bears defense allowed just one touchdown and sacked Aaron Rodgers five times in Thursday night's season opener at Soldier Field. But an out-of-sync Chicago offense mustered only one field goal in a 10-3 loss.

The Bears defense started Thursday night's game in dominant fashion, forcing three straight three-and-outs while holding the Packers to minus-12 yards on nine plays. Green Bay's first two possessions ended with third-down sacks by Roy Robertson-Harris and Leonard Floyd.

The Bears took a 3-0 lead on Eddy Pineiro's 38-yard field goal with 4:09 left in the first quarter. The kick, which sailed right down the middle with plenty of distance, elicited a thunderous roar from the Soldier Field partisans.

The Packers offense ignited early in the second quarter as Rodgers completed four straight passes for 74 yards, capped by an 8-yard touchdown toss to tight end Jimmy Graham, giving Green Bay a 7-3 lead.

Rodgers caught the Bears with 12 men on the field and knew he had a free play. So the two-time NFL MVP lobbed the ball to the 6-7 Graham, who outleaped 6-foot safety Deon Bush in the end zone. On the first play of the drive, Rodgers completed a 47-yard pass to receiver Marquez Valdes-Scanting.

The Bears offense was out of sync in the first half. Six possessions resulted in five punts and one field goal, which came on a drive that started at the Packers 36.

The Bears reached the Green Bay 33 in the third quarter but opted not to attempt a 51-yard field goal on fourth-and-10. Instead, Mitchell Trubisky rushed up the middle for three yards, turning the ball over on downs.

On one possession early in the fourth quarter, the Bears were called for three straight penalties—holding and hands-to-the-face on left tackle Charles Leno Jr. and pass interference on Taylor Gabriel—resulting in firstand-40.

Crosby's 38-yard field goal increased the Packers' lead to 10-3 with 5:15 left in the fourth quarter.

The Bears reached the Green Bay 16 on their final drive of the game. But Trubisky's pass into double coverage intended for Allen Robinson II was intercepted by Adrian Amos with 1:58 remaining in regulation.

- Larry Mayer, Chicago Bears Senior Writer

WEEK 5 • AT RAIDERS



#### 2019 GAME RECAPS



Bears 16, Broncos 14 Empower Field at Mile High (76,885)

2019 • Week 2

Sunday, Sep. 15, 2019

TEAM	1	2	3	4	F
BEARS	0	6	7	3	16
BRONCOS	З	0	0	11	14

#### **FIRST QUARTER**

Broncos 9:45 B.McManus 43 yd. Field Goal

#### **SECOND QUARTER**

Bears13:35E.Pineiro 40 yd. Field GoalBears5:10E.Pineiro 52 yd. Field Goal

#### **THIRD QUARTER**

Bears 1:14 D.Montgomery 1 yd. run

#### FOURTH QUARTER

Broncos	13:37	B.McManus 32 yd. Field Goal
Broncos	0:31	E.Sanders 7 yd. pass from J.Flacco
		(J.Flacco-E.Sanders pass)
Bears	0:00	E.Pineiro 53 yd. Field Goal

	BEARS	BRONCOS
First Downs	18	27
3rd Down		3-14
Total Net Yards	273	
Off Plays	56	76
Avg Gain	4.9	4.9
Rushing Net	153	
Passing Net	120	
Penalties (Yds)		
Turnovers	0	1
Punts (Avg)	5 (57.4)	5 (40.0)
TDs	1	1
FGs		2-2
TO Remain	0	0
Time of Poss	27:01	

#### **PASSING LEADERS**

**BEARS –** Trubisky 16/27, 120 yds. **BRONCOS –** Flacco 35/50, 292 yds, TD, INT.

#### **RUSHING LEADERS**

**BEARS –** Montgomery 18-62 yds, TD; Patterson 2-50 yds. **BRONCOS –** Freeman 11-54 yds; Lindsay 13-36 yds.

#### **RECEIVING LEADERS**

**BEARS –** Robinson II 4-41 yds; Shaheen 3-24 yds. **BRONCOS –** Sanders 11-98 yds, TD; Freeman 5-48 yds. In a game that featured dramatic emotional swings in the final moment, the Bears rallied to beat the Denver Broncos 16-14 Sunday on Eddy Piñeiro's 53-yard field goal as time expired.

The Bears blew a late 13-3 lead, eventually falling behind 14-13 on Joe Flacco's 7-yard touchdown pass to Emmanuel Sanders followed by Flacco's two-point conversion pass to Sanders with :31 left.

Piñeiro's field goal was set up by Mitchell Trubisky's 25-yard pass to Allen Robinson II on fourth-and-15 to Denver's 35 with :01 remaining.

Brandon McManus gave the Broncos a 3-0 lead with a 43-yard field goal on the game's opening possession. Quarterback Joe Flacco completed 6-of-6 passes for 41 yards on the drive, mostly on short, quick throws.

The Bears tied the score 3-3 early in the second quarter on Eddy Piñeiro's 40-yard field goal. The kick capped a 14-play, 64-yard drive that was sustained by Adam Shaheen's 9-yard reception from Trubisky on third-and-eight and David Montgomery's nine-yard rush on third-and-three.

Piñeiro's 52-yard field goal gave the Bears their first lead of the game at 6-3 with 5:10 remaining in the second quarter.

The Bears were much more balanced on offense in the first half than they were Sept. 5 in a Week 1 loss to the Packers. They had 16 rushes for 59 yards, while Trubisky completed 9 of 14 passes for 82 yards. However, his only two pass plays that gained more than 11 yards picked up 18 and 16 yards.

The first half ended with the Bears not having scored a touchdown on 17 possessions over six quarters this season.

The Bears finally ended their touchdown drought with 1:14 left in the third quarter as Montgomery dove in from the 1 on third-and-goal, barely breaking the plane. The Bears' first TD 103 minutes 46 seconds into their season extended their lead to 13-3.

The Bears ran the ball on all nine plays of their 80yard touchdown drive. Cordarrelle Patterson produced the longest gain, taking a pitch in the backfield and racing 46 yards to the Broncos' 22.

Montgomery's TD was the fourth straight play the Bears ran from either the 1 of 2. They were given new life when cornerback Chris Harris Jr. was penalized for holding receiver Robinson on an incompletion from the 2.

The Broncos answered, cutting the deficit to 13-6 on McManus' 32-yard field goal with 13:37 remaining in the fourth quarter. The kick came after Eddie Goldman drew a questionable 15-yard penalty for roughing the passer.

After the Bears went three-and-out, the Broncos marched from their own 24 to the Chicago 2. On thirdand-goal, Kyle Fuller intercepted Flacco's high pass intended for receiver Emmanuel Sanders in the right flat with 4:45 to play.

The ball sailed over Sanders to Fuller, who deflected the ball into the air and then picked it off. The Bears' first takeaway of the season couldn't have come at a better time.

45

- Larry Mayer, Chicago Bears Senior Writer



#### 2019 GAME RECAPS

Bears 31, Redskins 15 FedEx Field (67,327)

Monday, Sept. 23, 2019

TEAM	1	2	3	4	F
BEARS	7	21	0	3	31
REDSKINS	0	3	6	6	15
	_				

FIRST QUARTER

Bears 9:42 H.Clinton-Dix 37 yd. interception return

#### SECOND OUARTER

Bears	7:00	T.Gabriel 3 yd.	pass from M.Trubisk	٨y
Bears	5:42	T.Gabriel 1 yd.	pass from M.Trubisk	y
Bears	0:43	∕T.Gabriel 36 yo	d. pass from M.Trubis	sky
Redskins	0:00	D.Hopkins 35	yd. Field Goal	

#### THIRD QUARTER

Redskins 6:39 T.McLaurin 15 yd. pass from C.Keenum

#### FOURTH QUARTER

Redskins	13:11	P.Richardson 2 yd. pass from
		Ç.Keenum
Boors	1.50	E Pineiro 38 vd. Field Coal

BEARS REDSKINS Avg/Gain ./......5.2 Rushing/Net......69 Passing Net ......287 Punts (Avg).....1 (48.0) FGs.....1-2 TO Remain......0 

#### PASSING LEADERS

BEARS - Trubisky 25/31, 231 yds, 3 TDs, 1 INT. **REDSKINS -** Keenum 30/43, 332 yds, 2 TDs, 3 INTs.

#### **RUSHING LEADERS**

BEARS - Montgomery 13-67 yds. **REDSKINS -** Peterson 12-37 yds; Thompson 7-29 yds.

#### **RECEIVING LEADERS**

BEARS - Gabriel 6-75 yds, 3 TDs; Robinson II 6-60 yds. REDSKINS - Richardson 8-83 vds, TD; McLaurin 4-79 vds, TD.

The Bears traveled to Washington after scoring only one touchdown and generating just one takeaway in their first two games of the season. Determined to improve in both of those key areas, the Bears accomplished that objective and then some during a breakout first half against the Redskins.

The defending NFC North champions scored four touchdowns and produced three takeaways in racing to a 28-3 halftime lead en route to a 31-15 victory on Monday Night Football at FedEx Field.

The defense set the tone early as Ha Ha Clinton-Dix intercepted an overthrown Case Keenum pass and returned it 37 vards for his first career touchdown.

After their first two drives ended in punts, the Bears scored touchdowns on three straight possessions-all on passes from Mitchell Trubisky to Taylor Gabriel of 3, 1 and 36 yards.

The first two came 1:18 apart in the second quarter and were sandwiched by Khalil Mack's strip/sack of Keenum, which resulted in a fumble that Akiem Hicks recovered at the Redskins' 11.

Kyle Fuller followed with a diving interception, his second pick in as many games and his ninth since the start of the 2018 season.

The Bears converted their third takeaway into their fourth touchdown of the half as Trubisky lofted a 36-yard TD pass to Gabriel with :36 left in the half. Gabriel was initially ruled out of bounds, but the call was reversed after a replay review showed that he deftly got both feet in bounds.

In the first half, Trubisky completed 20 of 23 passes for 173 yards with three touchdowns, no interceptions and a 137.6 passer rating.

Dustin Hopkins, who earlier had missed a 43-yard field goal wide left, hit a 35-yarder on the final play of the second quarter, cutting the deficit to 28-3.

The Bears opened the second half the way they ended the first as Clinton-Dix intercepted a Keenum pass and returned it 60 yards to the Redskins' 24. It was the defense's fourth takeaway against a Redskins offense that had not committed a turnover in its first two games.

The Bears failed to capitalize, however, as Eddy Piñeiro pushed a 44-yard field goal attempt wide right.

The Redskins produced their first touchdown of the game on Keenum's 15-yard pass to rookie receiver Terry McLaurin midway through the third guarter. The twopoint conversion failed, keeping the Bears' lead at 28-9.

The Bears committed their first turnover of the game as Trubisky's pass on second-and-three from the Redskins' 6 was intercepted by Josh Norman.

The Redskins followed with a 97-yard drive capped by Keenum's 2-yard TD pass to Paul Richardson Jr. on fourth-and-goal. The two-point conversion failed, making the score 28-15 with 13:11 remaining in the game.

The Redskins were driving again when the Bears defense produced its fifth takeaway of the game. On fourth-and-1 from the Chicago 16, Keenum reached the ball out in front of him on a quarterback sneak and Danny Trevathan knocked the ball loose. The fumble was recovered by Eddie Jackson.

- Larry Mayer, Chicago Bears Senior Writer

WEEK 5 • AT RAIDERS



#### 2019 GAME RECAPS

Bears 16, Vikings 6 Soldier Field (62,131) Sunday, Sep. 29, 2019

2019 • Week 4

TEAM	1	2	3	4	F
VIKINGS	0	0	0	6	6
BEARS	7	3	6	0	16

#### **FIRST QUARTER**

Bears 7:44 T.Cohen 10 yd. pass from C.Daniel

#### **SECOND QUARTER**

Bears 0:00 E. Piñeiro 25 yd. Field Goal

#### THIRD QUARTER

Bears12:47E. Piñeiro 38 yd. Field GoalBears3:04E. Piñeiro 30 yd. Field Goal

#### FOURTH QUARTER

Vikings 2:58 D.Cook 2 yd. run (pass failed)

		VIKINGS	BEARS
٠	First Downs	15	17
	3rd Down	5-13	5-16
	Total Net Yards		
	Off Plays		67
*	Avg Gain		
	Rushing Net	40	72
	Passing Net		197
	Penalties (Yds)	7 (55)	7 (50)
	Turnovers		0
	Punts (Avg)	5 (47.0)	5 (48.2)
	TDs	1	
	FGs		
	TO Remain	0	01
	Time of Poss		

PASSING LEADERS

VIKINGS – Cousins 27/36, 226 yds. BEARS – Daniel 22/30, 195 yds, TD.

#### **RUSHING LEADERS**

VIKINGS – Cook 14-35, TD. BEARS – Montgomery 21-53 yds.

#### **RECEIVING LEADERS**

VIKINGS – Diggs 7-108 yds, Cook 6-35 yds. BEARS – Robinson II 7-77 yds; Wims 4-56; Cohen 2-7 yds, TD. Backup quarterback Chase Daniel and an inspired, injury-depleted defense led the Bears to a 16-6 win over the Minnesota Vikings Sunday at Soldier Field.

The Bears entered Sunday's NFC North clash against the Vikings without five starters—and then sustained another key loss on the game's first possession.

Quarterback Mitchell Trubisky sustained a left-shoulder injury while being sacked by defensive end Danielle Hunter with 11:54 left in the first quarter. Trubisky was replaced by Daniel and did not return.

Trubisky fumbled on the sack and the Vikings recovered. But a defensive holding penalty nullified the play and gave the Bears a first down.

Daniel stepped in and eventually capped the drive with a 10-yard touchdown pass to Tarik Cohen, giving the Bears a 7-0 lead.

Daniel completed 4-of-5 passes for 52 yards on the 14-play, 75-yard drive, including a 25-yarder to Allen Robinson II to the Vikings' 5.

After the teams traded punts, the Vikings marched from their own 5 to the Bears' 44 before Prince Amukamara stripped the ball from Stefon Diggs after a 10-yard reception and Ha Ha Clinton-Dix recovered at the 20.

The play was originally ruled an incomplete pass, but coach Matt Nagy challenged the call and it was reversed after a replay review.

The Bears converted the turnover into points, extending their lead to 10-0 on Eddy Piñeiro's 25-yard field goal as time expired in the first half.

The kick capped a 16-play, 75-yard drive that was sustained Daniel passes of 10 yards to David Montgomery on third-and-nine, five yards to Anthony Miller on fourthand-three and 11 yards to Trey Burton on third-and-nine.

After the Bears defense recorded its second straight three-and-out, Daniel's 37-yard pass to Javon Wims set up Pineiro's third field goal of the game without a miss, a 30-yarder, widening the margin to 16-0 late in the third quarter.

The Vikings closed the gap to 16-6 on Dalvin Cook's 2-yard TD run with 2:58 left. But Amukamara read a receiver screen on the two-point conversion, tackling Diggs immediately, preserving the Bears' two-score lead.

The Bears played without right guard Kyle Long (hip), receiver Taylor Gabriel (concussion), defensive end Akiem Hicks (knee), defensive tackle Bilal Nichols (hand) and linebacker Roquan Smith, who was deactivated Sunday due to undisclosed personal reasons.

- Larry Mayer, Chicago Bears Senior Writer

#### 2019 STATISTICS

#### Chicago Bears / Week 4 / Through Sunday, September 29, 2019 / Regular Season

#### Won 3, Lost 1

	Won 3, Lost 1									Rushing			No.	Yds	Avg	Long	TD
										D.Montgomery			58	200	3.4	25	1
	9/5/2019	L	3 - 10	)	G	ireen B	ay Pac	kers		C.Patterson			9	66	7.3	46	0
	9/15/2019	w	16 - 1	4			er Brono			T.Cohen			13	27	2.1	9	0
		W	31 - 1				ington F		ins	M.Davis			9	22	2.4	8	0
		Ŵ	16 - 6				ta Vikin			M.Trubisky			5	21	4.2	. 8	0
	0/20/2010						cago	0	onent	T.Gabriel			2	21	10.5	5 14	0
	Total First Dow	ne				CIII	72	Oppu	80	C.Daniel			5	4	0.8	3 4	0
	Rushing	115					16		11	Team			101	361	3.6	46	1
	U						43		58	Opponents			83	246	3.0	) 14	1
	Passing Penalty						43 13		11				N .	N I.			-
	3rd Down: Made	/ ^ ++				4	9/55		13/48	Receiving			No.	Yds		Long	TD
,	3rd Down Pct.	#All					4.5%		7.1%	A.Robinson			24	280	11.7		0
		/ ^ ++				34	4.5% 3/6	2	6/8	T.Cohen			14	89	6.4		1
	4th Down: Made	All				-		-		T.Gabriel			9	110	12.2		3
	4th Down Pct.	-					0.0%		5.0%	D.Montgomery			8	61	7.6		0
	Possession Ave						0:45		29:15	T.Burton			8	41	5.1		0
·	Total Net Yards						1094		1163	A.Shaheen			7	50	7.1		0
	Avg. Per Game					2	273.5	4	290.8	M.Davis			6	17	2.8		0
	Total Plays						246		259	J.Wims			5	64	12.8		0
	Avg. Per Play	• • •					4.4		4.5	A.Miller			4	28	7.0		0
	Net Yards Rush	ling					361		246	C.Patterson			3	12	4.0	-	0
;	Avg. Per Game						90.3		61.5	B.Braunecker			2	24	12.0		0
	Total Rushes						101		83	J.Holtz			1	7	7.0		0
	Net Yards Pass	ing					733	,	917	Team			91	783	8.6		4
·	Avg. Per Game					1	83.3		229.3	Opponents			110	1060	9.6	i 47	4
,	Sacked/Yards Lo	ost					9/50		7/143	Interceptions			No.	Yds	Δvc	Long	TD
,	Gross Yards						783		1060	H.Clinton-Dix			2	96	48.0		1
	Attempts/Comple	etions					36/91		9/110	K.Fuller			2	8	4.0		0
	Completion Pct.					6	6.9%	6	9.2%	Team			4	104	26.0	-	1
	Had Intercepted						2		4	Opponents			2	2	1.0		0 0
	Punts/Average					21	/48.0	20	/45.5	oppononto			-	-		-	-
	Net Punting Ave						44.1		41.5	Punting	No	Yds	Avg	Net		n Lg	в
	Penalties/Yards					33	8/281	36	6/268	P.O'Donnell	21		48.0	44.1	1	6 75	0
,	Fumbles/Ball Lo	ost					0/0		7/4	Team	21		48.0	44.1	1	6 75	0
	Touchdowns						6		5	Opponents	20	911	45.6	41.5	1 1	1 63	0
, 	Rushing						1		1	Punt Returns		Re	t FC	Yds	٨٧٥	Long	TD
	Passing						4		4	T.Cohen			7 10		8.9		0
	Returns						0		1	Team			7 10		8.9		Ő
	Score By Perior	ds		Q1	Q2	Q3	Q4	ОТ	Pts	Opponents		1.			5.7		ő
	Team			17	30	13	6	0	66					05	5.7		-
	Opponents			3	10	6	26	0	45	Kickoff Returns			No.	Yds		Long	TD
/	Scoring	TD	Ru	Ра	Rt	PAT	FG	2Pt	Pts	C.Patterson			2	52	26.0	) 29	0
	E.Pineiro	0	0	0	0	6/6	8/9	0	30	Team			2	52	26.0		0
	T.Gabriel	3	0	3	0	0/0	0/0	0	18	Opponents			3	102	34.0	45	0
,	H.Clinton-Dix	1	0	0	1	0/0	0/0	0	6	Field Goals		1-19	20-29	30-3	39 40	-49	50+
	T.Cohen	1	0	1	0	0/0	0/0	0	6	E.Pineiro		0/0	20-29			1/2	2/2
	D.Montgomery	1	1	0	0	0/0	0/0	0	6	Team		0/0 0/0	1/1			1/2 1/2	2/2
	Team	6	1	4	1	6/6	8/9	0	66	Opponents		0/0	0/0		-	1/2	0/0
	Opponents	5	1	4	0	1/1	4/5	1	45				0/ 0	3/	5		0/0
	0 Dt Conversion	A. Tak	0/0	Onno	+ - ·	1/1				Eumblos Lost: To	tal	0					

2-Pt. Conversions: Team 0/0, Opponents: 1/4

Sacks: K.Mack 4.5, N.Williams 4.0, R.Robertson-Harris 2.5, L.Floyd 2.0, N.Kwiatkoski 1.0, D.Trevathan 1.0, A.Hicks 1.0, A.Lynch 1.0 Team: 17.0, Opponents: 9.0

Fumbles Lost: Total: 0

Opponent Fumble Recoveries: A.Hicks 1, N.Williams 1, H.Clinton-Dix 1, E.Jackson 1 Total: 4

Passing	Att	Cmp	Yds	Cmp%	Yds/Att	TD	TD%	Int	Int%	Long	Sack	Lost	Rating
M.Trubisky	106	69	588	65.1%	5.6	3	2.8%	2	1.9%	36t	8/	43	81.0
C.Daniel	30	22	195	73.3%	6.5	1	3.3%	0	0.0%	37	1/	7	101.4
Team	136	91	783	66.9%	5.8	4	2.9%	2	1.5%	37	9/	50	85.5
Opponents	159	110	1060	69.2%	6.7	4	2.5%	4	2.5%	47	17/	143	85.4



### CHICAGO BEARS 2019 GAME-BY-GAME PARTICIPATION

			-		~		00	ODEN	01114		00414		1.4.0	OBU	DET			ODET	DAL	000	1/0		•	c.
				legular			GB	@DEN		MIN	@OAK	NO	LAC	@PHI	DET	@LAR	NYG	@DET	DAL	@GB	KC	@MIN	Conse	
	76	Anderson, Abdullah	GP	GS 0	DNP 0	INA	9/5	9/15	9/23	9/29	10/06	10/20	10/27	11/3	11/10	11/17	11/24	11/28	12/5	12/15	12/22	12/29	GP 2	GS 0
- H	-	Amukamara, Prince	2			1	X	ps	sub	sub													4	4
			4	4	0	0	CB sub	CB sub	CB sub	CB sub													4	4
	_	Braunecker, Ben Burton, Trey	3	3	0	1		TE	TE	TE													4	3
	_	Bush, Deon	4	0	0	0	x sub	sub	sub	sub													4	0
	20	Clinton-Dix, Ha Ha	4	4	0	0	S	S	Sub	S													4	4
	29	Cohen, Tarik	4	1	0	0	RB	sub	RB	RB													4	2
	59	Coward, Rashaad	2	0	0	2	x	X	sub	sub													2	0
- H	-	Daniel, Chase	1	0	3	0	dnp	dnp	dnp	sub													1	0
	_	Daniels, James	4	4	0	0	C	C	C	C													4	4
	25	Davis, Mike	3	1	0	1	RB	sub	sub	x													4	4
	23 94	Floyd, Leonard	4	4	0	0	OLB	OLB	OLB	^ OLB													4	4
- F	_	Fuller, Kyle	4	4	0	0	CB	CB	CB	CB													4	4
	18	Gabriel, Taylor	3	2	0	1	sub	WR	WR														4	4
	91	Goldman, Eddie	4	4	0	0	NT	NT	NT	x NT													4	4
- H	71	Harris, Jonathan	4	4	0	0																	4	4
	96	Hicks, Akiem	3	3	0	1	ps DT	ps DT	ps DT	sub													0	0
	90 31	Holtz, J.P.	3	0	0	1				X													2	0
	_	Houston-Carson, D.					nwt	X	sub	sub														
	-		4	0	0	0	sub	sub	sub	sub													4	0
	+7 45	Irving, Isaiah	4	0	0	0	sub sub	sub sub	sub sub	sub sub													4	0
- H	+0 39	lyiegbuniwe, Joel Jackson, Eddie	4	4	0	0	S	Sub	Sub	Sub													4	4
- H	-		4	4	0	0				ILB													4	4
- H	_	Kwiatkoski, Nick	4				sub	sub	sub	LG													4	1
- H		Larsen, Ted			0	0	sub	sub	sub															
	72 75	Leno Jr., Charles	4	4	0	0	LT RG	LT RG	LT RG	LT													4	4
	73	Long, Kyle	3	3	0	0			RT	X													0	0
- H	73 99	Lucas, Cornelius Lynch, Aaron	4	0			sub	sub		sub													4	0
	59 52	Mack, Khalil		4	0	0	sub	sub	sub	sub													4	4
	-		4		0	0	OLB	OLB	OLB	OLB													· ·	4
	_	Massie, Bobby McManis, Sherrick	3	3	0	1	RT	RT	X	RT													1	0
	17	Miller, Anthony		0	0	2	sub	X	X	sub													4	0
	_	Montgomery, David	4	2	0	0	sub	sub	sub	sub													4	2
		Nichols, Bilal	4	2	0	0	RB	RB	sub	sub														0
	16	O'Donnell, Pat	4	0	0	2	DE	DE	X	X													0	0
	_	Patterson, Cordarrelle	4	3	0	0	sub	sub WR	sub WR	sub WR													4	3
— H		Pierre-Louis, Kevin	4	0	0	0	sub																4	0
	15	Pineiro, Eddy	4	0	0	0	sub	sub	sub sub	sub													4	0
- H	_	Ridley, Riley	4	0	1	3	sub	sub		sub													4	0
— H	_	Robertson-Harris, Roy	4	2	0	0	x sub	x sub	X DE	dnp DT													4	2
	12	Robinson II, Allen	4	3	0	0	sub	WR	WR	WR													4	3
	12	Scales, Patrick	4	0	0	0	sub																4	0
- H	+0 37	Shaheen, Adam	4	1	0	0	TE	sub	sub	sub													4	0
- H	33	Shelley, Duke	4	0	0	0		sub	sub	sub													4	0
	33 24	-	4	0		0	sub	sub	sub	sub														0
	-	Skrine, Buster Smith, Roquan	4	3	0	1	sub ILB	sub	sub	sub													4	0
	22	Toliver II, Kevin	3	0	0	1 4		ILB	ILB	X													0	0
	22 59	Trevathan, Danny	4	4	0	4	X ILB	X ILB	x ILB	X ILB													4	4
- H	59 10	Trubisky, Mitchell	4	4	0	0																	4	4
	55	Whitehair, Cody	4	4	0	0	QB	QB	QB	QB													4	4
	97	Williams, Nick	4	4			LG	LG	LG	RG													4	4
- H		Williams, Nick Wims, Javon		1	0	0	sub	sub	sub	DE													4	1
	_	Words, Josh	4		0	0	sub	sub	sub	WR													4	
Ľ	5C	woous, Josn	1	0	0	3	х	Х	х	sub										I			1	0

CAPS = starter / sub = reserve / x = inactive / dnp = did not play / 3TE = third tight end / NB = nickle back / 3S = third safety / ps = practice squad / nwt = not with team / sus = suspended/ exp = roster exemption

	35 Sowell, Bradley	2	1	0	0	TE	sub	nwt							2	1
3	80 Whyte Jr., Kerrith	0	0	0	3	х	х	х							0	0

### 2019 STATISTICS

#### CHICAGO BEARS 2019 GAME-BY-GAME LINE-UPS

							OFF	ENSIVE STA	ARTERS BY G	AME					
[	DATE	OPPO	ONENT	WR	LT	LG	С	RG	RT	TE	WR	QB	RB	FB/TE/3WR	
!	9/5	VS	GB	Cohen (RB)	Leno	Whitehair	Daniels	Long	Massie	Shaheen	Davis (RB)	Trubisky	Montgomery	Sowell (TE)	
	9/15	@	DEN	Gabriel	Leno	Whitehair	Daniels	Long	Massie	Burton	Robinson	Trubisky	Montgomery	Patterson	
!	9/23	@	WAS	Gabriel	Leno	Whitehair	Daniels	Long	Lucas III	Burton	Robinson	Trubisky	Cohen	Patterson	
1	9/29	vs	MIN	Wims	Leno	Whitehair	Daniels	Larsen	Massie	Burton	Robinson	Trubisky	Cohen	Patterson	
	10/6	@	OAK												
	10/20	VS	NO												
-	10/27	vs	LAC												
	11/3	@	PHI												
	11/10	VS	DET												
1	11/17	@	LAR												
_	11/24	VS	NYG												
_	11/28	@	DET												
Ŀ	12/5	vs	DAL												
	12/15	@	GB												
	12/22	vs	KC												
	12/29	@	MIN												

1						DEF	ENSIVE STA	RTERS BY G	AME				
DAT		DNENT	DE	NT	DE	OLB	ILB	ILB	OLB	СВ	СВ	S	S
9/5	VS	GB //	Nichols	Goldman	Hicks	Mack	Smith	Trevathan	Floyd	Fuller	Amukamara	Clinton-Dix	Jackson
9/15	@	DEN	Nichols	Goldman	Hicks	Mack	Smith	Trevathan	Floyd	Fuller	Amukamara	Clinton-Dix	Jackson
9/23	@	WAS	Robertson-Harris	Goldman	Hicks	Mack	Smith	Trevathan	Floyd	Fuller	Amukamara	Clinton-Dix	Jackson
9/29	VS	MIN	Robertson-Harris	Goldman	Williams	Mack	Kwiatkoski	Trevathan	Floyd	Fuller	Amukamara	Clinton-Dix	Jackson
10/6	@	OAK											
10/20	) vs	NO											
10/27	' vs	LAC											
11/3	@	PHI											
11/10	) vs	DET											
11/17	@	LAR											
11/24	vs	NYG		/									
11/28	@	DET											
12/5	VS	DAL											
12/15	@	GB											
12/22	vs	кс /											
12/29	@	MIN											

		SPECIA	LISTS BY GAI	ME				I	NACTIVES BY	GAME			
DATE	0PP	ONENT	к	Р					Inactive Play	/ers			
9/5	vs	GB	Pineiro	O'Donnell	Toliver	Whyte	Woods	Coward	Anderson	Burton	Ridley		
9/15	@	DEN	Pineiro	O'Donnell	Toliver	Whyte	Woods	Coward	Holtz	McManis	Ridley		
9/23	@	WAS	Pineiro	O'Donnell	Toliver	Whyte	Woods	Massie	Nichols	McManis	Ridley		
9/29	vs	MIN	Pineiro	O'Donnell	Toliver	Gabriel	Davis	Hicks	Nichols	Long	Smith		
10/6	@	OAK											
10/20	vs	NO											
10/27	vs	LAC											
11/3	@	PHI											
11/10	vs	DET											
11/17	@	LAR											
11/24	VS	NYG											
11/28	@	DET											
12/5	vs	DAL											
12/15	@	GB											
12/22	vs	кс											
12/29	@	MIN				'						'	



### CHICAGO BEARS 2019 GAME-BY-GAME OFFENSIVE STATS

	GB 9/5	@DEN 9/15	@WAS 9/23	MIN 9/29	@OAK 10/06	NO 10/20	LAC 10/27	@PHI 11/3	DET 11/10	@LAR 11/17	NYG 11/24	@DET 11/28	DAL 12/5	@GB 12/15	KC 12/22	@MIN 12/29	Seaso Totals
First Downs	16	18	21	17													72
Rushing	3	7	2	4													16
Passing	10	7	15	11													43
Penalty	3	4	4	2													13
Third Downs	15	11	13	16													55
Converted	3	3	8	5													19
Efficiency	20.0%	27.2%	62.0%	31.0%													34.59
Fourth Downs	2	1	0	3													6
Converted	0	1	0	2													3
Efficiency	0.0%	100.0%	0.0%	66.6%													50.09
Total Net Yards	254	273	298	269													1,09
Plays	65	56	58	67													246
Avg. Per Play	3.9	4.9	5.1	4.0													4.5
Net Yards Rushing	46	153	90	72													361
	15	29	24	33													101
Attempts	3.1	5.3	3.8	2.2													3.6
Avg. Per Rush	0	1	0	0													1
Touchdowns	208	120	208	197													733
Net Yards Passing	5	0		197													9
Sacked			3	7													
Yards Lost	20	0	23														50
Gross Yards	228	120	231	204													783
Attempts	45	27	31	33													136
Completions	26	16	25	24													91
Completion Pct.	57.8%	59.2%	81.0%	72.7%													67.09
Yards Per Attempt	4.6	4.4	6.1	5.8													5.2
Touchdowns	0	0	3	1													3
Interceptions	1	0	1	0													2
Touchdowns	0	1	4	1													6
Rushing	0	1	0	0													1
Passing	0	0	3	1													4
Returns	0	0	1	0													1
Penalties	10	7	9	7													33
Yards Lost	107	65	59	50													281
Fumbles	0	0	0	0													0
Fumbles Lost	0	0	0	0													0
Punts	8	5	3	5													21
Gross Avg.	42.6	57.4	46.7	48.2													48.0
Net Avg.	42.5	50.4	35.0	45.8													44.1
Inside-the-20	3	1	0	2													6
Touchbacks	0	0	1	0													1
FGs Attempted	1	3	2	3													9
FGs Made	1	3	1	3													8
PATs Made-Att.	0-0	1-1	4-4	1-1													6-6
Kicking M-A	1-1	4-4	5-6	4-4													14-1
2-pt Rushing M-A	0-0	0-0	0	0-0													0-0
2-pt Passing M-A	0-0	0-0	0	0-0													0-0
Z-pt Passing M-A	2-1-1	4-4-4	6-3-3	4-4-4													16-12
	0	0	0-5-5	0													0
Safeties Pointe Secred	3	16	31	17													67
Points Scored Time of Possession	28:57	27:01	31:36	35:27													30:4
Time of Possession						10		OPUL	DET	01-40		ODET		000	1/0	ONIN	30.4
	GB 9/5	@DEN 9/15	@WAS 9/23	MIN 9/29	@OAK 10/06	NO 10/20	LAC 10/27	@PHI 11/3	DET 11/10	@LAR 11/17	NYG 11/24	@DET 11/28	DAL 12/5	@GB 12/15	KC 12/22	@MIN 12/29	

;

\*- Overtime

### 2019 STATISTICS

### OPPONENT 2019 GAME-BY-GAME OFFENSIVE STATS

	GB 9/5	@DEN 9/15	@WAS 9/23	MIN 9/29	@OAK 10/06	NO 10/20	LAC 10/27	@PHI 11/3	DET 11/10	@LAR 11/17	NYG 11/24	@DET 11/28	DAL 12/5	@GB 12/15	KC 12/22	@MIN 12/29	Season Totals
First Downs	13	27	25	15													80
Rushing	1	5	2	3													11
Passing	10	19	20	9													58
Penalty	2	3	3	3													11
Third Downs	12	14	9	13													48
Converted	2	3	3	5													13
Efficiency	17.0%	21.0%	33.3%	38.5%													27.1%
Fourth Downs	0	3	3	2													8
Converted	0	3	2	1													6
Efficiency	0.0%	100.0%	66.7%	50.0%													75.0%
Total Net Yards	213	372	356	222													1,163
Plays	57	76	68	58													259
Avg. Per Play	3.7	4.9	5.2	3.8													4.5
Net Yards Rushing	47	90	69	40													206
Attempts	22	24	21	16													67
Avg. Per Rush	2.1	3.8	3.3	2.5													3.1
Touchdowns	0	.0	0	1													1
Net Yards Passing	166	282	287	182													917
Sacked	5	2	4	6													17
Yards Lost	37	10/	44	51													142
Gross Yards	203	292	331	233													1,059
Attempts	30	50	43	36													159
Completions	18	35	30	27													110
Completion Pct.	60.0%	70.0%	69.8%	75.0%													69.2%
Yards Per Attempt	6.8	5.8	7.7	6.5													6.7
Touchdowns	1	/1	2	0													4
Interceptions	0	/ 1	3	0													4
Touchdowns	1	1	2	1													5
Rushing	0	0	0	1													1
Passing	1	1	2	0													4
Returns	0	0	0	0													0
Penalties	10	10	9	7													36
Yards Lost	71	81	61	68													281
Fumbles	0	0	3	3													6
Fumbles Lost	0	0	2	2													4
Punts	9	5	3	5													22
	47.6	40.0	46.7	47													45.6
Gross Avg.		34.6	35.0	47													41.5
Net Avg.	43.6 5	34.0	0	43.0													41.5
Inside-the-20	0	1	1	0													2
Touchbacks FGs Attempted		2	2	0					_								5
	1																
FGs Made	1	2	1	0													4
PATs Made-Att.	1-1	0-0	0-0	0-0													1-1
Kicking M-A	2-2	2-2	1-2	0-0													5-6
2-pt Rushing M-A	0-0	0-0	0-0	0-0													0-0
2-pt Passing M-A	0-0	1-1	0-2	0-1													1-4
Kickoffs-EZ-TB	3-3-3	4-4-4	3-3-1	2-1-1													12-11-9
Safeties	0	0	0	0													0
Points Scored	10	14	15	6													45
			10.04	24:33													20.15
Time of Possession	31:03 GB	32:59 @DEN	28:24 @WAS	Z4.33 MIN	@OAK	NO	LAC	@PHI	DET	@LAR	NYG	@DET	DAL	@GB	кс	@MIN	29:15

52



### CHICAGO BEARS 2019 INDIVIDUAL GAME-HIGHS

		BEARS				OPPONE	NIS	
Date	Opponent	Player	No	PASSING	No	Player	Opponent	Date
9/5/19	GB	Trubisky	45	Attempts	50	Flacco	DEN	9/15/19
9/5/19	GB	Trubisky	26	Completions	35	Flacco	DEN	9/15/19
9/23/19	WAS	Trubisky	231	Yards	331	Keenum	WAS	9/23/19
9/29/19	MIN	Daniel	37	Long	47	Rodgers	GB	9/5/19
9/23/19	WAS	Trubisky	3	TDs	2	Keenum	WAS	9/23/19
9/23/19	WAS	Trubisky	1	INTs	3	Keenum	WAS	9/23/19
Date	Opponent	Player	No	RECEIVING	No	Player	Opponent	Date
9/5/19	GB	Cohen	8	Receptions	11	Sanders	DEN	9/15/19
9/5/19	GB	Robinson	102	Yards	108	Diggs	MIN	9/29/19
9/23/19	WAS	Gabriel	36	Long	52	Valdes-Scantling	GB	9/5/19
	WAS		3	· · · · ·	1	•	WAS	
9/23/19	WAS	Gabriel	3	TDs	I	Richardson & McLaurin	WAS	9/23/19
Date	Opponent	Player	No	RUSHING	No	Player	Opponent	Date
9/29/19	MIN	Montgomery	21	Rushes	14	Cook	MIN	9/29/19
9/23/19	WAS	Montgomery	67	Yards	54	Freeman	DEN	9/15/19
9/15/19	DEN	Patterson	46	Long	14	Freeman	DEN	9/15/19
9/15/19	DEN	Montgomery	1	TDs	1	Cook	MIN	9/29/19
Date	Opponent	Player	No	TACKLES	No	Player	Opponent	Date
9/15/19	DEN	Smith	13	Total Tackles	12	Kendricks	MIN	9/29/19
9/15/19	DEN	Smith/Trevathan	9	Solos	8	Kendricks	MIN	9/29/19
9/29/19	MIN	Trevathan/Williams	4	Assists	4	Kendricks	MIN	9/29/19
9/23/19	WAS	Mack	2.0	Sacks	1.5	Smith	GB	9/5/19
9/29/19	MIN	Kwiatkoski/Williams	2	TFLs	1	Five Tied	MIN	9/29/19
Date	Opponent	Player	No	INTERCEPTIONS	No	Player	Opponent	Date
9/23/19	WAS	Clinton-Dix	2	INTERCEPTIONS	1	Norman	WAS	9/23/19
9/23/19	WAS	Clinton-Dix	59	Long Return	2	Norman	WAS	9/23/19
9/23/19	WAS	Clinton-Dix	1	TDs	NA	NA	NA	9/23/19 NA
Date	Opponent	Player	No	PUNT RETURNS	No	Player	Opponent	Date
9/5/19	GB	Cohen	4	Returns	4	Sherels	MIN	9/29/19
9/5/19	GB	Cohen	36	Yards	35	Spencer	DEN	9/15/19
9/29/19	MIN	Cohen	16	Long	17	Spencer	DEN	9/15/19
NA	NA	NA	NA	TDs	NA	NA	NA	NA
Date	Opponent	Player	No	KICKOFF RETURNS	No	Player	Opponent	Date
9/23/2019	WAS	Patterson	2	Returns	3	Sims	WAS	9/23/201
9/23/2019	WAS	Patterson	52	Yards	102	Sims	WAS	9/23/201
9/23/2019	WAS	Patterson	29	Long	45	Sims	WAS	9/23/201
NA	NA	NA	NA	TDs	NA	NA	NA	NA
Date	Opponent	Player	No	FIELD GOALS	No	Player	Opponent	Date
9/29/19	MIN	Pineiro	3	Attempts	2	McManus	DEN	9/15/19
9/29/19	MIN	Pineiro	3	Made	2	McManus	DEN	9/15/19
9/29/19	DEN	Pineiro	53	Long	43	McManus	DEN	9/15/19
				-				
Date	Opponent	Player	No	PUNTS	No	Player	Opponent	Date
9/5/19	GB	O'Donnell	8	Punts	9	Scott	GB	9/5/19
9/5/19	GB	O'Donnell	341	Yards	428	Scott	GB	9/5/19
9/15/19	DEN	O'Donnell	57.4	Average	48.0	Way	WAS	9/23/19
9/15/19	DEN	O'Donnell	75	Long	63	Scott	GB	9/5/19
9/5/19	GB	O'Donnell	3	In-20	5	Scott	GB	9/5/19
9/23/19	WAS	O'Donnell	1	Touchbacks	1	Wadman	DEN	9/15/19

### 2019 STATISTICS

## CHICAGO BEARS 2019 WEEK-BY-WEEK LEADERS

DATE	OPPON	IENT	Scoring	Rushing Yards	Receptions	Receiving Yards	Tackles
9/5	VS	GB	Pineiro - 3	Davis - 19	Cohen - 8	Robinson - 102	Fuller - 6
9/15	@	Den	Pineiro - 10	Montgomery - 62	Robinson - 4	Robinson - 41	Smith - 13
9/23	@	WAS	Pineiro - 7	Montgomery - 67	Robinson & Gabriel - 6	Gabriel - 75	Clinton-Dix & Trevathan - 7
9/29	VS	MIN	Pineiro - 10	Montgomery - 53	Robinson - 7	Robinson - 77	Kwiatkoski - 9
10/6	@	OAK	5				
10/20	VS	NO					
10/27	VS	LAC					
11/3	@	PHI					
11/10	vs	DET					
11/17	@	LAR					
11/24	VS	NYG	Λ				
11/28	@	DET					
12/5	vs	DAL					
12/15	@	GB					
12/22	vs	кс					
12/29	@	MIN					
Most Tim or Tied fo			Pineiro - 4	Montgomery - 3	Robinsoin - 3	Robinson - 3	Five Tied - 1

						BE	EARS	6						OPPC	NEN	TS			Point
DATE	OPPO	NENT	1	2	1H	3	4	2H	ОТ	тот	1	2	1H	3	4	2H	ОТ	тот	Differential
9/5	vs	GB	3	0	3	0	0	0	0	3	0	7	7	0	3	3	0	10	-7
9/15	@	DEN	0	6	6	7	3	10	0	16	3	0	3	0	11	11	0	14	2
9/23	@	WAS	7	21	28	0	3	3	0	31	0	3	3	6	6	12	0	15	16
9/29	VS	MIN	7	3	10	6	0	6	0	16	0	0	0	0	6	6	0	6	10
10/6	@	OAK																	
10/20	VS	NO																	
10/27	vs	LAC																	
11/3	@	PHI																	
11/10	vs	DET																	
11/17	@	LAR																	
11/24	VS	NYG																	
11/28	@	DET																	
12/5	VS	DAL																	
12/15	@	GB																	
12/22	vs	кс																	
12/29	@	MIN																	
Regula	r Seas	on Totals	17	30	47	13	6	19	0	66	3	10	13	6	26	32	0	45	21

54

\*



## 2019 Defensive Leaders (Totals)

							•				
Player	G	Tot	Tack	Asst	Sacks	Yds	Stuff	Yds	FF	PD	TFL
Danny Trevathan	4	33	24	9	1	11	1	2	1	1	1
Kyle Fuller	4	25	23	2	0	0	0	0	0	5	1
Roquan Smith	3	24	15	9	0	0	1	2	0	0	1
Ha Ha Clinton-Dix	4	21	19	2	0	0	0	0	0	2	0
Eddie Jackson	4	17	13	4	0	0	1	2	0	2	1
Buster Skrine	4	16	12	4	0	0	0	0	0	1	0
Prince Amukamara	4	15	12	3	0	0	0	0	1	4	0
Khalil Mack	4	12	10	2	4.5	44.5	0	0	4	1	2
Nick Williams	4	12	6	6	4	26	0	0	0	0	4
Leonard Floyd	4	10	7	3	2	14	0	0	0	0	2
Nick Kwiatkoski	4	10	8	2	1	11	0	0	1	0	2
Roy Robertson-Harris	4	9	7	2	2.5	23.5	1	1	0	0	3
Eddie Goldman	4	8	5	3	0	0	0	0	0	0	0
Akiem Hicks	3	4	4	0	1	8	0	0	0	0	1
Kevin Pierre-Louis	4	4	4	0	0	0	0	0	0	0	0
Isaiah Irving	4	3	2	1	0	0	0	0	0	0	0
Aaron Lynch	4	3	2	1	1	5	1	3	0	1	2
Bilal Nichols	2	2	1	1	0	0	0	0	0	0	0
Abdullah Anderson	2	1	1	0	0	0	0	0	0	0	0
Deon Bush	4	1	1	0	0	0	0	0	0	1	0
Jonathan Harris	1	1	0	1	0	0	0	0	0	0	0
Trey Burton	3	0	0	0	0	0	0	0	0	0	0
D. Houston-Carson	4	0	0	0	0	0	0	0	0	0	0
Joel lyiegbuniwe	4	0	0	0	0	0	0	0	0	0	0
Sherrick McManis	2	0	0	0	0	0	0	0	0	0	0
Pat O'Donnell	4	0	0	0	0	0	0	0	0	0	0
Cordarrelle Patterson	4	0	0	0	0	0	0	0	0	0	0
Patrick Scales	4	0	0	0	0	0	0	0	0	0	0
Duke Shelley	4	0	0	0	0	0	0	0	0	0	0
Josh Woods	1	0	0	0	0	0	0	0	0	0	0
					. <u> </u>						

### 2019 STATISTICS

## CHICAGO BEARS 2019 3rd & 4th DOWN EFFICIENCY

				-								$\langle \cdot \rangle$	<u> </u>			-							-									
											Ì,	Ì	ÔF	FEN	ISE												3rd	DO	WN			]
	DATE	OPPONENT	3rd &	<u>3</u> 1	3rd	& 2	-	1&3	3r	d &	4	3rd	8 5	31	d &	. 6	3rd	& 7	-	d & 8	_	rd &	9	3rd	& 10	0+	Т	ΟΤΑ	L	4th	Down	
	9/5	vs GB	1 /	3	0	/ 0	0	/ 0	0	1	0	1	/ 2	0	1	0	0 /	0	0	/ 1	0	1	3	1	1	4	3	1	15	0	/ 2	
	9/15	@ DEN	1 /	1	0	1	1	_ 3	0	/	0	0	/ 0	0	/	0	0 /	0	1	/ 3	0		1	0	1	4	3	/	11	1	/ 1	
	9/23	@ WAS	0 /	0	3	3	0	/ 0	1	1	2	1	/ 2	0	1	0	0 /	0	2	/ 2	0	1	1	1	1	3	8	1	13	0	/ 0	
	9/29	vs MIN	0 /	1	0	3	1	/ 3	1	/	1	0	/ 0	0	/	1	1 /	1	0	/ 0	2	/	2	0	1	4	5	/	16	2	/ 3	
	10/6	@ OAK	71	1																												
_	10/20	vs NO																														
/	10/27	vs LAC																														
	11/3	@ PHI																														
/	11/10	vs DET		/																												
	11/17	@ LAR																														
7	11/24	vs NYG																														
$ \downarrow$	11/28	@ DET																														
	12/5	vs DAL													Π													Π				
/	12/15	@ GB																														
//	12/22	vs KC													Π							Π						Π				]
/	12/29	@ MIN																														
		TOTALS	2 /	5	3	7	2	/ 6	2	1	3	2	/ 4	0	1	1	1 /	1	3	/ 6	2	/	7	2	/ 1	15	19	1	55	3	/ 6	
		K   / ,	40.0	)%								50	.0%						50	).0%	2	8.6	%	13	3.3%	6	34	4.5%	%	50	).0%	
/	/			3	rd 8	§ 1-	5	3	Brd a	§ 6-	10	+		3rd	8	1-3	3		3rd	& 4-	-6			3rd	& 7-	-10+	ł					
/				11	1	/ 2	25		8	1	3(	0		7	1	1	8		4	1	8			8	1	29	9					
					44.	0%			26	6.7%	6			3	8.9	%			50	).0%				27	7.6%	6						]
																																]
/																																
/														FEN												_	3rd					
/	DATE	<b>ØPPONENT</b>	3rd 8		1	& 2		1&3	-	d &	-	1	85		'd &		3rd		-	d & 8	-	rd &	_		& 10			OTA			Down	-
	9/5	vs GB	0 /			/ 0		/ 0				_	/ 3		/		1 /			/ 0		/	_	0	1.1	6	2		12	0	/ 0	
	9/15 0/22	@ DEN	1 /		0	_		/ 1			0		/ 2		_		0 /	_		/ 2		/		1	· ·	5	3	/	14	3	/ 3	
	101/22		I 1 I /	.7	1	11 12	()	⊔/⊢ ∩	1 (1)		( )	1	1 1	1 0	11	1	$\cap$	1 1	1 (1	$\square \square \square$	1 0		• )	0	11 .	1	·.,		0	·)	1/1 2	

		9					v			v	'		•	1	~ I	•	'	-	· ·	'	•	•	· `	1	•	· -			-			•	~			- <b>-</b>	· ·	•	
	9/23	@	WAS	1	1	3	1	1	2	0	1	0	0	1	0	1	1	1	0	1	1	0	/ (	)	0	/ 0	0	1	2	0	1	1	3	1	9	2	2	3	]
/	9/29	vs	MIN	2	/	2	2	/	3	0	/	0	0	/	0	0	/	0	0	/	0	0	/ (	)	1	/ 2	0	/	0	0	/	5	5	/	13	1	1	2	
r	10/6	@	OAK																																				
	10/20	vs	NO																																				
	10/27	vs	LAC																																				
	11/3	@	PHI																																				
	11/10	vs	DET																																				
	11/17	@	LAR																																				
	11/24	vs	NYG																																				
	11/28	@	DET																																				
	12/5	vs	DAL																																				
	12/15	@	GB																																				
	12/22	vs	KC																																				]



### CHICAGO BEARS 2019 RED ZONE EFFICIENCY

							BE	EARS	RED ZO	ONE STA	TS							
			Drives In		Scoring				Missed	Blocked				Avg.		GOAL	- TO - GO	
DATE	OPPC	NENT	Red Zone	Scores	%	TDs	TD %	FGs	FGs	FG	Turnovers	Downs	Time	Points	Drives	TDs	TD %	FG
9/5	VS	GB	1	0	0.0%	0	0.0%	0	0	0	1	0	0	0.0	0	0	0.0%	0
9/15	@	DEN	1	1	100.0%	1	100.0%	0	0	0	0	0	0	7.0	1	1	100.0%	0
9/23	@	WAS	3	2	66.6%	2	66.6%	0	0	0	1	0	0	4.7	2	2	100.0%	0
9/29	VS	MIN	4	4	100.0%	1	25.0%	3	0	0	0	0	0	4.0	1	1	100.0%	0
10/6	@	OAK																
10/20	VS	NO																
10/27	vs	LAC																
11/3	@	PHI																
11/10	vs	DET																
11/17	@	LAR																
11/24	vs	NYG																
11/28	@	DET																
12/5	vs	DAL																
12/15	@	GB																
12/22	vs	КС																
12/29	@	MIN																
Totals			9	7	77.8%	4	44.4%	3	0	0	2	0	0	5.3	4	4	100.0%	0
							OPP	ONEN	T RED	ZONE S	TATS							
			Drives In		Scoring				Missed	Blocked				Avg.		GOAL	- TO - GO	
DATE	OPPC	DNENT	Drives In Red Zone	Scores	Scoring %	TDs	TD%	FGs	Missed FGs	Blocked FG	Turnovers	Downs	Time	Avg. Points	Drives	GOAL TDs	- TO - GO TD %	FG
<b>DATE</b> 9/5	OPPC vs	onent GB		Scores 1	-	TDs 1	TD%	FGs 0			Turnovers 0	Downs 0	Time 1	-	Drives 2			-
	-		Red Zone		%				FGs	FG				Points		TDs	TD %	-
9/5	VS	GB	Red Zone 2	1	% 50.0%	1	50.0%	0	FGs 0	FG 0	0	0	1	Points 3.5	2	TDs 1	TD % 50.0%	0
9/5 9/15	vs @	GB DEN	Red Zone 2 3	1 2	% 50.0% 66.6%	1	50.0% 33.3%	0 2	<b>FGs</b> 0	<b>FG</b> 0	0 1	0 0	1 0	Points 3.5 3.3	2 2	TDs           1           1	TD % 50.0% 50.0%	0
9/5 9/15 9/23	vs @ @	GB DEN WAS	Red Zone 2 3 5	1 2 3	% 50.0% 66.6% 60.0%	1 1 2	50.0% 33.3% 40.0%	0 2 1	<b>FGs</b> 0 0 1	<b>FG</b> 0 0 0	0 1 1	0 0 0	1 0 0	Points 3.5 3.3 3.4	2 2 1	TDs 1 1 1	TD % 50.0% 50.0% 100.0%	0 0 0
9/5 9/15 9/23 9/29	vs @ @ vs	GB DEN WAS MIN	Red Zone 2 3 5	1 2 3	% 50.0% 66.6% 60.0%	1 1 2	50.0% 33.3% 40.0%	0 2 1	<b>FGs</b> 0 0 1	<b>FG</b> 0 0 0	0 1 1	0 0 0	1 0 0	Points 3.5 3.3 3.4	2 2 1	TDs 1 1 1	TD % 50.0% 50.0% 100.0%	0 0 0
9/5 9/15 9/23 9/29 10/6	vs @ @ vs @	GB DEN WAS MIN OAK	Red Zone 2 3 5	1 2 3	% 50.0% 66.6% 60.0%	1 1 2	50.0% 33.3% 40.0%	0 2 1	<b>FGs</b> 0 0 1	<b>FG</b> 0 0 0	0 1 1	0 0 0	1 0 0	Points 3.5 3.3 3.4	2 2 1	TDs 1 1 1	TD % 50.0% 50.0% 100.0%	0 0 0
9/5 9/15 9/23 9/29 10/6 10/20	VS @ VS @ VS	GB DEN WAS MIN OAK NO	Red Zone 2 3 5	1 2 3	% 50.0% 66.6% 60.0%	1 1 2	50.0% 33.3% 40.0%	0 2 1	<b>FGs</b> 0 0 1	<b>FG</b> 0 0 0	0 1 1	0 0 0	1 0 0	Points 3.5 3.3 3.4	2 2 1	TDs 1 1 1	TD % 50.0% 50.0% 100.0%	0 0 0
9/5 9/15 9/23 9/29 10/6 10/20 10/27	VS @ VS @ VS VS VS	GB DEN WAS MIN OAK NO LAC	Red Zone 2 3 5	1 2 3	% 50.0% 66.6% 60.0%	1 1 2	50.0% 33.3% 40.0%	0 2 1	<b>FGs</b> 0 0 1	<b>FG</b> 0 0 0	0 1 1	0 0 0	1 0 0	Points 3.5 3.3 3.4	2 2 1	TDs 1 1 1	TD % 50.0% 50.0% 100.0%	0 0 0
9/5 9/15 9/23 9/29 10/6 10/20 10/27 11/3	VS @ VS @ VS VS @	GB DEN WAS MIN OAK NO LAC PHI	Red Zone 2 3 5	1 2 3	% 50.0% 66.6% 60.0%	1 1 2	50.0% 33.3% 40.0%	0 2 1	<b>FGs</b> 0 0 1	<b>FG</b> 0 0 0	0 1 1	0 0 0	1 0 0	Points 3.5 3.3 3.4	2 2 1	TDs 1 1 1	TD % 50.0% 50.0% 100.0%	0 0 0
9/5 9/15 9/23 9/29 10/6 10/20 10/27 11/3 11/10	VS @ VS @ VS VS @ VS	GB DEN WAS MIN OAK NO LAC PHI DET	Red Zone 2 3 5	1 2 3	% 50.0% 66.6% 60.0%	1 1 2	50.0% 33.3% 40.0%	0 2 1	<b>FGs</b> 0 0 1	<b>FG</b> 0 0 0	0 1 1	0 0 0	1 0 0	Points 3.5 3.3 3.4	2 2 1	TDs 1 1 1	TD % 50.0% 50.0% 100.0%	0 0 0
9/5 9/15 9/23 9/29 10/6 10/20 10/27 11/3 11/10 11/17	VS @ VS @ VS VS @ VS @	GB DEN WAS MIN OAK NO LAC PHI DET LAR	Red Zone 2 3 5	1 2 3	% 50.0% 66.6% 60.0%	1 1 2	50.0% 33.3% 40.0%	0 2 1	<b>FGs</b> 0 0 1	<b>FG</b> 0 0 0	0 1 1	0 0 0	1 0 0	Points 3.5 3.3 3.4	2 2 1	TDs 1 1 1	TD % 50.0% 50.0% 100.0%	0 0 0
9/5 9/15 9/23 9/29 10/6 10/20 10/27 11/3 11/10 11/17 11/24	VS @ VS WS VS WS WS WS WS	GB DEN WAS MIN OAK NO LAC PHI DET LAR NYG	Red Zone 2 3 5	1 2 3	% 50.0% 66.6% 60.0%	1 1 2	50.0% 33.3% 40.0%	0 2 1	<b>FGs</b> 0 0 1	<b>FG</b> 0 0 0	0 1 1	0 0 0	1 0 0	Points 3.5 3.3 3.4	2 2 1	TDs 1 1 1	TD % 50.0% 50.0% 100.0%	0 0 0
9/5 9/15 9/23 10/6 10/20 10/27 11/3 11/10 11/17 11/24 11/28	VS @ VS @ VS @ VS @ VS @	GB DEN WAS MIN OAK NO LAC PHI DET LAR NYG DET	Red Zone 2 3 5	1 2 3	% 50.0% 66.6% 60.0%	1 1 2	50.0% 33.3% 40.0%	0 2 1	<b>FGs</b> 0 0 1	<b>FG</b> 0 0 0	0 1 1	0 0 0	1 0 0	Points 3.5 3.3 3.4	2 2 1	TDs 1 1 1	TD % 50.0% 50.0% 100.0%	0 0 0
9/5 9/15 9/23 9/29 10/6 10/20 10/27 11/3 11/10 11/17 11/24 11/28 12/5	VS @ VS VS VS @ VS @ VS @ VS	GB DEN WAS MIN OAK NO LAC PHI DET LAR NYG DET DAL	Red Zone 2 3 5	1 2 3	% 50.0% 66.6% 60.0%	1 1 2	50.0% 33.3% 40.0%	0 2 1	<b>FGs</b> 0 0 1	<b>FG</b> 0 0 0	0 1 1	0 0 0	1 0 0	Points 3.5 3.3 3.4	2 2 1	TDs 1 1 1	TD % 50.0% 50.0% 100.0%	0 0 0
9/5 9/15 9/23 9/29 10/6 10/20 10/27 11/3 11/10 11/17 11/24 11/28 12/5 12/15	vs           @           @           vs           @	GB DEN WAS MIN OAK NO LAC PHI DET LAR NYG DET DAL GB	Red Zone 2 3 5	1 2 3	% 50.0% 66.6% 60.0%	1 1 2	50.0% 33.3% 40.0%	0 2 1	<b>FGs</b> 0 0 1	<b>FG</b> 0 0 0	0 1 1	0 0 0	1 0 0	Points 3.5 3.3 3.4	2 2 1	TDs 1 1 1	TD % 50.0% 50.0% 100.0%	0 0 0

### 2019 STATISTICS

### CHICAGO BEARS 2019 DRIVE ENGINEERING

									BEAR	S OFFE	NSIV	DRIVE	S						
				Total		=	FG	FG		Punt							Scoring	1st Half	2nd Half
	DATE	OPPC	NENT	Drives	TDs	FGs	Miss	Block	Punt	Block	INT	Fumble	Downs	Time	Safety	Points	Efficiency	1st Drive	1st Drive
	9/5	vs	GB	12	0	1	0	0	8	0	1	0	2	0	0	3	8.3%	Punt	Punt
	9/15	@	DEN	10	1	3	0	0	5	0	0	0	0	1	0	16	40.0%	Punt	Punt
-	9/23	@	WAS	9	3	1	1	0	3	0	1	0	0	0	0	31	44.4%	Punt	FGm
	9/29	VS	MIN	10	1	3	0	0	5	0	0	0	1	0	0	16	40.0%	TD	FG
	10/6	@	OAK		1														
_	10/20	VS	NO																
	10/27	VS	LAC			1													
	11/3	@	PHI																
	11/10	vs	DET	$\nearrow$															
7	11/17	@	LAR																
	11/24	vs	NYG		/														
$\rightarrow$	11/28	@	DET																
	12/5	vs	DAL	/															
	12/15	@	GB																
	12/22	VS	кс																
	12/29	@	MIN																
	Totals	77	/	41	5	8	1	0	21	0	2	0	3	1	0	66	31.7%		
	//	1			/														
/	/			<i>.</i>				0	PPON	ENT OF	FENSI	VE DRI	VES						
/				Total			FG	FG		Punt							Scoring	1st Half	2nd Half
	DATE	OPPC	NENT	Drives	TDs	FGs	Miss	Block	Punt	Block	INT	Fumble	Downs	Time	Safety	Points	Efficiency	1st Drive	1st Drive
	9/5	vs	GB	13	1	1	0	0	9	0	0	0	0	1	0	10	15.4%	Punt	Punt
/	9/15	@	DEN	9	1	2	0	0	5	0	1	0	0	0	0	14	33.3%	Punt	Punt
/	9/2/3	@	WAS	11	2	1	1	0	1	0	3	2	0	1	0	15	27.2%	INT	INT
	9/29	VS	MIN	10	1	0	0	0	5	0	0	2	1	0	0	6	10.0%	Punt	Fumble
/	10/6	@	OAK								_								
	10/20	VS	NO																
	10/27	vs	LAC																
/	11/3	@	PHI																
/	11/10	VS	DET																
	11/17	@	LAR																
	11/24	vs	NYG																
	11/28	@	DET																
		vs	DAL																
	12/5	VS	DAL																
	12/5 12/15	@	GB																

58 BEARS



### CHICAGO BEARS 2019 TURNOVER BREAKDOWN

						TAKE-AWAY / GIVE-AWAY BEARS TAKE-AWAYS (0)	RATIO = 6/2				Points Off
Date	Oppone	nt	QTR	Scrimmage	Player	Turnover (Forced By)	Take-Away	Yardline	Return	Drive Result	Turnover
				-							
9/5	vs	GB	na	na	na	na	na	na	na	na	na
9/15	@	DEN	4	CHI - 2	Flacco	Fuller	INT	CHI - 3	8 yds	Punt	0
9/23	@	WAS	1	WAS - 21	Keenum	Clinton-Dix	INT	WAS-37	37-T	na	7
9/23	@	WAS	2	WAS - 20	Keenum	Mack	Fumble	WAS - 12	na	TD	7
9/23	@	WAS	2	CHI - 49	Keenum	Fuller	INT	CHI - 37	na	TD	7
9/23	@	WAS	3	CHI - 39	Keenum	Clinton-Dix	INT	CHI - 17	59	FGM	0
9/23	@	WAS	4	CHI - 16	Keenum	Trevathan	Fumble	CHI - 15	3	FG	3
9/29	VS	MIN	2	CHI - 44	Diggs	Amukamara	Fumble	CHI-20	na	FG	3
9/29	VS	MIN	3	MIN-25	Cousins	Mack	Fumble	MIN-16	na	FG	3
10/6	@	OAK									
10/20	VS	NO									
10/27	VS	LAC									
11/3	@	PHI									
11/10	VS	DET									
11/17	@	LAR									
11/24	vs	NYG									
11/28	@	DET									
12/5	vs	DAL						1			
12/15	@	GB						-			
12/22	vs	KC									
12/29	@	MIN									
12/20		ivin (						BEARS POINT	I IS OFF TURNO	VERS	30
								22.00.00			
						BEARS GIVE-AWAYS (1)					Points Off
Date	Oppone	nt	QTR	Scrimmage	Player	Turnover (Forced By)	Take-Away	Yardline	Return	Drive Result	Turnover
9/5	VS	GB	4	GB 16	Trubisky	INT	Amos	Endzone	Touchback	Punt	0
9/15	@	DEN			na						-
		WAS	na 3	na WAS-6		na	na	na WAS - 1	na 2	na TD	na
9/23	@		3	WAS-6	Trubisky	INT	Norman	WAS - I	2	ID	7
9/29	vs	MIN									
10/6	@	OAK									
10/20	vs	NO									
10/27	vs	LAC									
11/3	@	PHI									I
11/10	VS	DET									
11/17	@	LAR									
11/24	VS	NYG									
11/28	@	DET									
12/5	VS	DAL									
12/15	@	GB									
	VS	KC									
12/22											
12/22 12/29	@	MIN									

2019 GAME RELEASE

## CHICAGO BEARS 2019 TURNOVER RATIO

				TAKE-AWAY	S	P	OINTS OFF	TURNOVER	RS	Total
			INTs	Fumbles	Total	Scores	TDs	FGs	Conv. %	Points
BEARS			4	4	8	6	3	3	75.0%	30
OPPON	ENTS		2	0	2	1	1	0	50.0%	7
			5							
		//		TAKE-AWAY	S	(	GIVE-AWAYS	S	Net	
DATE	OPPO	NENT	INTs	Fumbles	Total	INTs	Fumbles	Total	Differential	Result
9/5	vs	GB	0	0	0	1	0	1	-1	L
9/15	@	DEN	1	0	1	0	0	0	+1	W
9/23	@	WAS	3	2	5	1	0	1	+4	W
9/29	VS	MIN	0	2	2	0	0	0	+2	W
10/6	@	ΟΑΚ								
10/20	VS	NO								
10127	vs	LAC								
11/3	@	PHI								
11/10	vs	DET								
11/17	@	LAR								
11/24	vs	NYG								
11/28	@	DET								
12/5	vs	DAL								
12/15	@	GB								
12/22	vs	кс								
12/29	@	MIN								
Totals			4	4	8	2	0	2	6	3-1



### CHICAGO BEARS 2019 SCORING DRIVES

							NET	DRIVE	SCORE		TIME	
	DATE	OPPONENT	OBTAINED	SCORING PLAY	PAT	PLAYS	YARDS	TIME	CHI-OPP	QTR	LEFT	#
	9/5/19	GB	Punt	Eddy Pineiro 38-yard field goal		6	16	3:44	3-0	1	4:09	1
	9/15/19	at DEN	Punt	Eddy Pineiro 40-yard field goal		14	64	7:28	3-3	2	13:39	2
	9/15/19	at DEN	Punt	Eddy Pineiro 52-yard field goal		10	56	4:26	6-3	2	5:15	3
	9/15/19	at DEN	Punt	David Montgomery 1-yd rush TD	Pineiro	9	80	5:30	13-3	3	1:17	4
	9/15/19	at DEN	Kickoff	Eddy Pineiro 53-yard field goal		6	40	0:31	16-14	4	:01	5
	9/23/19	at WAS	FUM	Gabriel 3-yd pass from Trubisky	Pineiro	11	67	6:23	14-0	2	7:06	6
	9/23/19	at WAS	FUM	Gabriel 1-yd pass from Trubisky	Pineiro	2	11	0:46	21-0	2	5:46	7
*	9/23/19	at WAS	INT	Gabriel 36-yd pass from Trubisky	Pineiro	9	63	4:23	28-0	2	0:49	8
	9/23/19	at WAS	INT	Pineiro 38-yard field goal		10	58	5:12	31-15	4	1:54	9
	9/29/19	MIN	Kickoff	Cohen 10-yard pass from Daniel	Pineiro	14	75	7:50	7-0	1	7:44	10
	9/29/19	MIN	Fumble	Pineiro 25-yard field goal		16	72	6:36	10-0	2	0:00	11
	9/29/19	MIN	Fumble	Pineiro 38-yard field goal		4	-4	2:07	13-0	3	12:47	12
•	9/29/19	MIN	Punt	Pineiro 30-yard field goal		9	67	4:59	16-0	3	3:04	13
					TOTALS	120	665					L

### **OPPONENTS 2019 SCORING DRIVES**

						NET	DRIVE	SCORE		TIME	
DATE	OPPONENT	OBTAINED	SCORING PLAY	PAT	PLAYS	YARDS	TIME	CHI-OPP	QTR	LEFT	#
9/5/19	vs. GB	Punt	A. Rodgers 8-yard TD Pass to J. Graham	M. Crosby	4	74	1:35	3-7	2	13:08	1
9/5/19	vs. GB	Punt	M. Crosby 39-yard Field Goal		10	73	6:33	3-10	4	5:15	2
9/15/19	at DEN	Kickoff	B. McManus 43-yard Field Goal		10	50	5:15	0-3	1	9:50	1
9/15/19	at DEN	Kickoff	B. McManus 32-yard Field Goal		9	61	2:37	13-6	4	13:40	-
9/15/19	at DEN	Punt	J. Flacco 7-yard TD Pass to E. Sanders	B. McManus	12	62	2:17	13-14	4	:37	1
9/23/19	at WAS	Kickoff	Hopkins 35-yard Field Goal		5	56	0:43	28-3	2	0:00	
9/23/19	at WAS	FGM	McLaurin 15-yard TD pass from Keenum		8	66	3:37	28-9	3	6:44	·
9/23/19	at WAS	INT	McLaurin 2-yard TD pass from Keenum		12	97	4:56	28-15	4	13:15	1
9/29/19	vs. MIN	Punt	Cook 2-yard rush TD	2-pt. attempt failed	13	92	4:08	16-6	4	2:58	1
				TOTALS	83	631					Ĺ

### 2019 STATISTICS

### CHICAGO BEARS 2019 WEEK-BY-WEEK NFL RANKINGS

					OFFEN				
		Total Yds	Durch Vela	Deese Vale			DOT had	Casha	3rd DN
	Week	per GM	Rush Yds per GM	Pass Yds per GM	per GM	Points per GM	PCT had INT	Sacks Sack %	EFF
=		254.0	46.0	20810	16.0	3.0	2.2%	5.00	20.0%
	1	28	28	23	27	31t	20	0.1	28t
	2	263.5	99.5	164.0	17.0	9.5	1.4%	5	23.1%
	2	30	18	28	25t	30t	13	0.065	28
_	3	275.0	96.3	178.7	18.3	16.7	1.9%	8.00	35.9%
		29 273.5	21 90.3	29 183.3	23 18.0	26 16.5	18 1.5%	7 6.20	T-20 34.5%
	4	30	25	29	25	28	1.5%	16	24
		00	20	20	20	20	14	10	24
		$\nearrow$		8					
			-						
					4				
				$\overline{V}$					
				2					
7									
			//						
			/						
~									
j									
	$\square$	/							
	//			7					
$\wedge$									
		//							
Į									
	/	/		_/					
	/ /			/					
	//			/	DEFEN	SE			
	/ /	Total Yds	Rush Yes	Pass Yds	DEFENS		PCT had	Sacks	3rd DN
	Week		Rush Yes		1st DNs	Points	PCT had	Sacks per PA	3rd DN EFF
	Week	Total Yds per GM 213,0	Rush Yes per GM 47.0	Pass Yds per GM 166.0			PCT had INT 0.0%	Sacks per PA 14.30	3rd DN EFF 16.7%
	Week	per GM 213.0 2	per GM 47.0 6	per GM 166.0 5	<b>1st DNs</b> <b>per GM</b> 13.0 3	Points per GM 10.0 3t	INT 0.0% 16t	<b>per PA</b> 14.30 3t	EFF 16.7% 2
	1	per GM 213.0 2 292.5	per GM 47.0 6 68.5	<b>per GM</b> 166.0 5 224.0	<b>1st DNs</b> <b>per GM</b> 13.0 3 20.0	Points per GM 10.0 3t 12.0	INT 0.0% 16t 1.3%	<b>per PA</b> 14.30 3t 8.00	EFF 16.7% 2 19.2%
		per GM 213.0 2 292.5 4	per GM 47.0 6 68.5 6t	per GM 166.0 5 224.0 12	1st DNs           per GM           13.0           3           20.0           17t	Points per GM 10.0 3t 12.0 3	INT 0.0% 16t 1.3% 22	per PA 14.30 3t 8.00 7	EFF 16.7% 2 19.2% 3
	1	per GM/ 213.0 2 292.5 4 313.7	per GM 47.0 6 68.5 6t 68.7	<b>per GM</b> 166.0 5 224.0 12 245.0	1st DNs           per GM           13.0           3           20.0           17t           21.7	Points per GM 10.0 3t 12.0 3 16.7	INT 0.0% 16t 1.3% 22 3.3%	per PA 14.30 3t 8.00 7 11	EFF 16.7% 2 19.2% 3 22.9%
	1 2 3	per GM 213.0 2 292.5 4	per GM 47.0 6 68.5 6t	per GM 166.0 5 224.0 12	1st DNs           per GM           13.0           3           20.0           17t	Points per GM 10.0 3t 12.0 3	INT 0.0% 16t 1.3% 22	per PA 14.30 3t 8.00 7	EFF 16.7% 2 19.2% 3
	1	per GM/ 213.0 2 292.5 4 313.7 8	per GM 47.0 6 68.5 6t 68.7 5	<b>per GM</b> 166.0 5 224.0 12 245.0 14	1st DNs           per GM           13.0           3           20.0           17t           21.7           T-22	Points per GM 10.0 3t 12.0 3 16.7 26	INT 0.0% 16t 1.3% 22 3.3% 7	<b>per PA</b> 14.30 3t 8.00 7 11 8	EFF 16.7% 2 19.2% 3 22.9% 3
	1 2 3	per GM/ 213.0 2 292.5 4 313.7 8 290.8	<b>per GM</b> 47.0 6 68.5 6t 68.7 5 61.5	<b>per GM</b> 166.0 5 224.0 12 245.0 14 229.3	1st DNs           per GM           13.0           3           20.0           17t           21.7           T-22           20.0	Points per GM 10.0 3t 12.0 3 16.7 26 11.3	INT 0.0% 16t 1.3% 22 3.3% 7 2.5%	<b>per PA</b> 14.30 3t 8.00 7 11 8 9.70	EFF 16.7% 2 19.2% 3 22.9% 3 27.1%
	1 2 3	per GM/ 213.0 2 292.5 4 313.7 8 290.8	<b>per GM</b> 47.0 6 68.5 6t 68.7 5 61.5	<b>per GM</b> 166.0 5 224.0 12 245.0 14 229.3	1st DNs           per GM           13.0           3           20.0           17t           21.7           T-22           20.0	Points per GM 10.0 3t 12.0 3 16.7 26 11.3	INT 0.0% 16t 1.3% 22 3.3% 7 2.5%	<b>per PA</b> 14.30 3t 8.00 7 11 8 9.70	EFF 16.7% 2 19.2% 3 22.9% 3 27.1%
	1 2 3	per GM/ 213.0 2 292.5 4 313.7 8 290.8	<b>per GM</b> 47.0 6 68.5 6t 68.7 5 61.5	<b>per GM</b> 166.0 5 224.0 12 245.0 14 229.3	1st DNs           per GM           13.0           3           20.0           17t           21.7           T-22           20.0	Points per GM 10.0 3t 12.0 3 16.7 26 11.3	INT 0.0% 16t 1.3% 22 3.3% 7 2.5%	<b>per PA</b> 14.30 3t 8.00 7 11 8 9.70	EFF 16.7% 2 19.2% 3 22.9% 3 27.1%
	1 2 3	per GM/ 213.0 2 292.5 4 313.7 8 290.8	<b>per GM</b> 47.0 6 68.5 6t 68.7 5 61.5	<b>per GM</b> 166.0 5 224.0 12 245.0 14 229.3	1st DNs           per GM           13.0           3           20.0           17t           21.7           T-22           20.0	Points per GM 10.0 3t 12.0 3 16.7 26 11.3	INT 0.0% 16t 1.3% 22 3.3% 7 2.5%	<b>per PA</b> 14.30 3t 8.00 7 11 8 9.70	EFF 16.7% 2 19.2% 3 22.9% 3 27.1%
	1 2 3	per GM/ 213.0 2 292.5 4 313.7 8 290.8	<b>per GM</b> 47.0 6 68.5 6t 68.7 5 61.5	<b>per GM</b> 166.0 5 224.0 12 245.0 14 229.3	1st DNs           per GM           13.0           3           20.0           17t           21.7           T-22           20.0	Points per GM 10.0 3t 12.0 3 16.7 26 11.3	INT 0.0% 16t 1.3% 22 3.3% 7 2.5%	<b>per PA</b> 14.30 3t 8.00 7 11 8 9.70	EFF 16.7% 2 19.2% 3 22.9% 3 27.1%
	1 2 3	per GM/ 213.0 2 292.5 4 313.7 8 290.8	<b>per GM</b> 47.0 6 68.5 6t 68.7 5 61.5	<b>per GM</b> 166.0 5 224.0 12 245.0 14 229.3	1st DNs           per GM           13.0           3           20.0           17t           21.7           T-22           20.0	Points per GM 10.0 3t 12.0 3 16.7 26 11.3	INT 0.0% 16t 1.3% 22 3.3% 7 2.5%	<b>per PA</b> 14.30 3t 8.00 7 11 8 9.70	EFF 16.7% 2 19.2% 3 22.9% 3 27.1%
	1 2 3	per GM/ 213.0 2 292.5 4 313.7 8 290.8	<b>per GM</b> 47.0 6 68.5 6t 68.7 5 61.5	<b>per GM</b> 166.0 5 224.0 12 245.0 14 229.3	1st DNs           per GM           13.0           3           20.0           17t           21.7           T-22           20.0	Points per GM 10.0 3t 12.0 3 16.7 26 11.3	INT 0.0% 16t 1.3% 22 3.3% 7 2.5%	<b>per PA</b> 14.30 3t 8.00 7 11 8 9.70	EFF 16.7% 2 19.2% 3 22.9% 3 27.1%
	1 2 3	per GM/ 213.0 2 292.5 4 313.7 8 290.8	<b>per GM</b> 47.0 6 68.5 6t 68.7 5 61.5	<b>per GM</b> 166.0 5 224.0 12 245.0 14 229.3	1st DNs           per GM           13.0           3           20.0           17t           21.7           T-22           20.0	Points per GM 10.0 3t 12.0 3 16.7 26 11.3	INT 0.0% 16t 1.3% 22 3.3% 7 2.5%	<b>per PA</b> 14.30 3t 8.00 7 11 8 9.70	EFF 16.7% 2 19.2% 3 22.9% 3 27.1%
	1 2 3	per GM/ 213.0 2 292.5 4 313.7 8 290.8	<b>per GM</b> 47.0 6 68.5 6t 68.7 5 61.5	<b>per GM</b> 166.0 5 224.0 12 245.0 14 229.3	1st DNs           per GM           13.0           3           20.0           17t           21.7           T-22           20.0	Points per GM 10.0 3t 12.0 3 16.7 26 11.3	INT 0.0% 16t 1.3% 22 3.3% 7 2.5%	<b>per PA</b> 14.30 3t 8.00 7 11 8 9.70	EFF 16.7% 2 19.2% 3 22.9% 3 27.1%
	1 2 3	per GM/ 213.0 2 292.5 4 313.7 8 290.8	<b>per GM</b> 47.0 6 68.5 6t 68.7 5 61.5	<b>per GM</b> 166.0 5 224.0 12 245.0 14 229.3	1st DNs           per GM           13.0           3           20.0           17t           21.7           T-22           20.0	Points per GM 10.0 3t 12.0 3 16.7 26 11.3	INT 0.0% 16t 1.3% 22 3.3% 7 2.5%	<b>per PA</b> 14.30 3t 8.00 7 11 8 9.70	EFF 16.7% 2 19.2% 3 22.9% 3 27.1%
	1 2 3	per GM/ 213.0 2 292.5 4 313.7 8 290.8	<b>per GM</b> 47.0 6 68.5 6t 68.7 5 61.5	<b>per GM</b> 166.0 5 224.0 12 245.0 14 229.3	1st DNs           per GM           13.0           3           20.0           17t           21.7           T-22           20.0	Points per GM 10.0 3t 12.0 3 16.7 26 11.3	INT 0.0% 16t 1.3% 22 3.3% 7 2.5%	<b>per PA</b> 14.30 3t 8.00 7 11 8 9.70	EFF 16.7% 2 19.2% 3 22.9% 3 27.1%
	1 2 3	per GM/ 213.0 2 292.5 4 313.7 8 290.8	<b>per GM</b> 47.0 6 68.5 6t 68.7 5 61.5	<b>per GM</b> 166.0 5 224.0 12 245.0 14 229.3	1st DNs           per GM           13.0           3           20.0           17t           21.7           T-22           20.0	Points per GM 10.0 3t 12.0 3 16.7 26 11.3	INT 0.0% 16t 1.3% 22 3.3% 7 2.5%	<b>per PA</b> 14.30 3t 8.00 7 11 8 9.70	EFF 16.7% 2 19.2% 3 22.9% 3 27.1%
	1 2 3	per GM/ 213.0 2 292.5 4 313.7 8 290.8	<b>per GM</b> 47.0 6 68.5 6t 68.7 5 61.5	<b>per GM</b> 166.0 5 224.0 12 245.0 14 229.3	1st DNs           per GM           13.0           3           20.0           17t           21.7           T-22           20.0	Points per GM 10.0 3t 12.0 3 16.7 26 11.3	INT 0.0% 16t 1.3% 22 3.3% 7 2.5%	<b>per PA</b> 14.30 3t 8.00 7 11 8 9.70	EFF 16.7% 2 19.2% 3 22.9% 3 27.1%
	1 2 3	per GM/ 213.0 2 292.5 4 313.7 8 290.8	<b>per GM</b> 47.0 6 68.5 6t 68.7 5 61.5	<b>per GM</b> 166.0 5 224.0 12 245.0 14 229.3	1st DNs           per GM           13.0           3           20.0           17t           21.7           T-22           20.0	Points per GM 10.0 3t 12.0 3 16.7 26 11.3	INT 0.0% 16t 1.3% 22 3.3% 7 2.5%	<b>per PA</b> 14.30 3t 8.00 7 11 8 9.70	EFF 16.7% 2 19.2% 3 22.9% 3 27.1%
	1 2 3	per GM/ 213.0 2 292.5 4 313.7 8 290.8	<b>per GM</b> 47.0 6 68.5 6t 68.7 5 61.5	<b>per GM</b> 166.0 5 224.0 12 245.0 14 229.3	1st DNs           per GM           13.0           3           20.0           17t           21.7           T-22           20.0	Points per GM 10.0 3t 12.0 3 16.7 26 11.3	INT 0.0% 16t 1.3% 22 3.3% 7 2.5%	<b>per PA</b> 14.30 3t 8.00 7 11 8 9.70	EFF 16.7% 2 19.2% 3 22.9% 3 27.1%
	1 2 3	per GM/ 213.0 2 292.5 4 313.7 8 290.8	<b>per GM</b> 47.0 6 68.5 6t 68.7 5 61.5	<b>per GM</b> 166.0 5 224.0 12 245.0 14 229.3	1st DNs           per GM           13.0           3           20.0           17t           21.7           T-22           20.0	Points per GM 10.0 3t 12.0 3 16.7 26 11.3	INT 0.0% 16t 1.3% 22 3.3% 7 2.5%	<b>per PA</b> 14.30 3t 8.00 7 11 8 9.70	EFF 16.7% 2 19.2% 3 22.9% 3 27.1%
	1 2 3	per GM/ 213.0 2 292.5 4 313.7 8 290.8	<b>per GM</b> 47.0 6 68.5 6t 68.7 5 61.5	<b>per GM</b> 166.0 5 224.0 12 245.0 14 229.3	1st DNs           per GM           13.0           3           20.0           17t           21.7           T-22           20.0	Points per GM 10.0 3t 12.0 3 16.7 26 11.3	INT 0.0% 16t 1.3% 22 3.3% 7 2.5%	<b>per PA</b> 14.30 3t 8.00 7 11 8 9.70	EFF 16.7% 2 19.2% 3 22.9% 3 27.1%
	1 2 3	per GM/ 213.0 2 292.5 4 313.7 8 290.8	<b>per GM</b> 47.0 6 68.5 6t 68.7 5 61.5	<b>per GM</b> 166.0 5 224.0 12 245.0 14 229.3	1st DNs           per GM           13.0           3           20.0           17t           21.7           T-22           20.0	Points per GM 10.0 3t 12.0 3 16.7 26 11.3	INT 0.0% 16t 1.3% 22 3.3% 7 2.5%	<b>per PA</b> 14.30 3t 8.00 7 11 8 9.70	EFF 16.7% 2 19.2% 3 22.9% 3 27.1%
	1 2 3	per GM/ 213.0 2 292.5 4 313.7 8 290.8	<b>per GM</b> 47.0 6 68.5 6t 68.7 5 61.5	<b>per GM</b> 166.0 5 224.0 12 245.0 14 229.3	1st DNs           per GM           13.0           3           20.0           17t           21.7           T-22           20.0	Points per GM 10.0 3t 12.0 3 16.7 26 11.3	INT 0.0% 16t 1.3% 22 3.3% 7 2.5%	<b>per PA</b> 14.30 3t 8.00 7 11 8 9.70	EFF 16.7% 2 19.2% 3 22.9% 3 27.1%
	1 2 3	per GM/ 213.0 2 292.5 4 313.7 8 290.8	<b>per GM</b> 47.0 6 68.5 6t 68.7 5 61.5	<b>per GM</b> 166.0 5 224.0 12 245.0 14 229.3	1st DNs           per GM           13.0           3           20.0           17t           21.7           T-22           20.0	Points per GM 10.0 3t 12.0 3 16.7 26 11.3	INT 0.0% 16t 1.3% 22 3.3% 7 2.5%	<b>per PA</b> 14.30 3t 8.00 7 11 8 9.70	EFF 16.7% 2 19.2% 3 22.9% 3 27.1%
	1 2 3	per GM/ 213.0 2 292.5 4 313.7 8 290.8	<b>per GM</b> 47.0 6 68.5 6t 68.7 5 61.5	<b>per GM</b> 166.0 5 224.0 12 245.0 14 229.3	1st DNs           per GM           13.0           3           20.0           17t           21.7           T-22           20.0	Points per GM 10.0 3t 12.0 3 16.7 26 11.3	INT 0.0% 16t 1.3% 22 3.3% 7 2.5%	<b>per PA</b> 14.30 3t 8.00 7 11 8 9.70	EFF 16.7% 2 19.2% 3 22.9% 3 27.1%

	96	PECIAL T	EAMS	
	51			
	Punt Ret.	KETUKI	Gross	Net
Week	Avg.	Avg.	Punt Avg.	Punt Avg.
1	9.0	0.0	42.6	42.5
	10	25t	24	15
2	8.6	0.0	48.3	45.5
	13 7.7	28t 26.0	7 48.0	7 43.6
3	14	5	40.0	43.0
	8.9	26.0	48.0	44.1
4	9	5	8	9
		COVERA	GE	
	Punt Ret.	KR	Gross	Net
Week	Avg.	Avg.	Punt Avg.	Punt Avg.
1	1.0	0.0	47.6	43.6
	16	1t	22	21
2	5.0	0.0	44.9	40.4
	7.2 7.3	1t 34.0	13 45.1	12 40.7
3	15	29	14	13
4	5.7	34.0	45.6	41.5
4	14	30	19	14
L				



#### CHICAGO BEARS 2019 BIG PASSING PLAYS

		BEARS	сом	PLETIONS OF 20	OR MORE YARDS				OPPONENT CO	YARDS			
	DATE		_		RECEIVER	YARDS	#	YARDS	RECEIVER	PASSER	QTR	OPPONENT	DATE
	9/23/19	at WAS	2	Trubisky	Gabriel	36	1	47	Valdes-Scantling	Rodgers	2	GB	9/5/19
	9/29/19	MIN	3	Daniel	Wims	37	2	39	Diggs	Cousins	3	MIN	9/29/19
*	9/5/16	GB	2	Trubisky	Robinson	27	3	33	Thompson	Keenum	3	at WAS	9/23/19
	9/5/16	GB	3	Trubisky	Montgomery	27	4	28	Davis	Rodgers	4	GB	9/5/19
	9/29/19	MIN	1	Daniel	Robinson	25	5	28	Tonyan	Rodgers	4	GB	9/5/19
	9/15/16	at DEN	4	Trubisky	Robinson	25	6	24	Fant	Flacco	3	at DEN	9/15/19
*	9/23/19	at WAS	3	Trubisky	Cohen	24	7	23	Diggs	Cousins	4	MIN	9/29/19
	9/5/16	GB	3	Trubisky	Robinson	22	8	23	Thompson	Keenum	4	at WAS	9/23/19
	9/5/16	GB	4	Trubisky	Robinson	21	9	22	Richardson	Keenum	2	at WAS	9/23/19
	9/15/16	at DEN	4	Trubisky	Robinson	25	10	21	Sanders	Flacco	3	at DEN	9/15/19

#### CHICAGO BEARS 2019 BIG RUSHING PLAYS

	BEARS F	RUSHES	OF 10 OR MORE YARDS			OPPONENT RUSHES OF 10 OR MORE YARDS						
DATE	OPPONENT	QTR	RUSHER	YARDS	#	YARDS	RUSHER	QTR	OPPONENT	DATE		
9/15/19	at DEN	3	Patterson	46	1	10	Rodgers	4	GB	9/5/19		
9/23/19	at WAS	4	Montgomery	25	2	14	Freeman	4	at DEN	9/15/19		
9/15/19	at DEN	3	Gabriel	14	3	13	Freeman	2	at DEN	9/15/19		
9/15/19	at DEN	3	Montgomery	12	4	12	Freeman	2	at DEN	9/15/19		
					5	11	Thompson	3	at WAS	9/23/19		

2019 GAME RELEASE

### CHICAGO BEARS 2019 BIG RETURN PLAYS

						$ \setminus $							
	F	<b>BEARS INTE</b>	RCEP	TION RETURNS OF	20 OR MORE YARD	)S		OP	PONENT INTERCEPT	ION RETURNS C	OF 20 (	OR MORE YAI	RDS
D	DATE	OPPONENT	QTR	PASSER	RETURNER	YARDS	#	YARDS	RETURNER	PASSER	QTR	OPPONENT	DATE
9	/23/19	at WAS	2	Keenum	Clinton-Dix	37	1	NA	NA	NA	NA	NA	NA
9	/23/19	at WAS	3	Keenum	Clinton-Dix	59	2						
		BEARS F	UMBL	E RETURNS OF 20	OR MORE YARDS				OPPONENT FUMBLE	RETURNS OF 2	0 OR	MORE YARDS	;
D	DATE	OPPONENT	QTR	FORCED BY	RECOVERED BY	YARDS	#	YARDS	RECOVERED BY	FORCED BY	QTR	OPPONENT	DATE
	NA	NA	NA	NA	NA	NA	NA	NA	NA	NA	NA	NA	NA
_				/									
		BEARS	PUNT	RETURNS OF 20 C	R MORE YARDS				OPPONENT PUNT	RETURNS OF 20	OR M	ORE YARDS	
D	ATE	OPPONENT	QTR		RETURNER	YARDS	#	YARDS	RETURNER		QTR	OPPONENT	DATE
2	NA	NA	NA	NA	NA	NA	NA	NA	NA	NA	NA	NA	NA
				$\longrightarrow$									
		BEARS KI	СКО	F RETURNS OF 30	OR MORE YARDS				OPPONENT KICKOF	F RETURNS OF 3	30 OR	MORE YARDS	\$
D	DATE	OPPONENT	QTR		RETURNER	YARDS	#	YARDS	RETURNER		QTR	OPPONENT	DATE
ļ	NA	NA	NA	NA	NA	NA	1	45	Sims		2	at WAS	9/23/19
	/	//											

**B** 



### **2019 REPLAY CHALLENGES**

							R.A. = (Booth) Replay Assistant			
					Time on	Line of		Challenge	Challenge	
ſ	#	Date	Opponent	Quarter	Clock	Scrimmage	Original Play	by	Result	Play Result
[	1	9/5/19	GB	4	14:25	CHI 13	M.Trubisky to T.Gabriel to GB 43 for 15 yards	GB	Upheld	M.Trubisky to T.Gabriel to GB 43 for 15 yards
ſ	2	9/5/19	GB	4	4:16	CHI 49	M. Trubisky to Gabriel for 24 yards	GB	Reversed	Gabriel incomplete pass
ſ	3	9/29/19	MIN	1	7:54	MIN 10	C. Daniel pass short left to T. Burton (Fumbled)	CHI	Overturned	Incomplete Pass
ſ	4	9/29/19	MIN	2	6:42	CHI 44	K. Cousins pass to S. Diggs 10 yards incomplete	CHI	Overturned	Completed pass, fumbled, recovered by CHI
ľ										

	Bears All-tir	ne Challenges	
Year	Challenges	Reversed	Pct.
2019	2	2	100.0%
		0	
2018	3	-	0.0%
2017	7	3	42.9%
2016	6	2	33.3%
2015	4	1	25.0%
2014	2	1	50.0%
-			
2013	5	3	60.0%
2012	4	1	25.0%
2011	6	4	66.7%
2010	6	1	16.7%
2009	10	2	20.0%
2008	10	4	40.0%
2007	6	3	50.0%
2006	9	3	33.3%
2005		1	
	8		12.5%
2004	10	4	40.0%
2003	6	2	33.3%
2002	5	3	60.0%
2002	4	1	
			25.0%
2000	5	2	40.0%
1999	5	2	40.0%
TOTAL	121	43	35.5%
	Opponent All-	time Challenges	
Year	Challenges	Reversed	Pct.
2019	2	1	50.0%
2018	6	2	33.3%
2017	5	2	40.0%
2016	4	1	33.3%
2016		5	
	8		62.5%
2014	7	2	28.6%
2013	4	2	50.0%
2012	4	3	75.0%
2011	11	6	54.5%
2010	11	2	18.2%
2009	6	2	33.3%
2008	13	8	61.5%
	0	4	11 10/
2007	9	4	44.4%
2007 2006	6	3	50.0%
2007 2006 2005	6 8	3	50.0% 25.0%
2007 2006 2005 2004	6 8 6	3 2 3	50.0% 25.0% 50.0%
2007 2006 2005 2004 2003	6 8 6 6	3 2 3 0	50.0% 25.0% 50.0% 0.0%
2007 2006 2005 2004	6 8 6	3 2 3 0 8	50.0% 25.0% 50.0%
2007 2006 2005 2004 2003	6 8 6 6	3 2 3 0 8 1	50.0% 25.0% 50.0% 0.0%
2007 2006 2005 2004 2003 2002	6 8 6 6 10	3 2 3 0 8	50.0% 25.0% 50.0% 0.0% 80.0% 33.3%
2007 2006 2005 2004 2003 2002 2001 2000	6 8 6 10 3 8	3 2 3 0 8 1	50.0% 25.0% 50.0% 0.0% 80.0% 33.3% 12.5%
2007 2006 2005 2004 2003 2002 2001 2000 1999	6 8 6 10 3 8 4	3 2 3 0 8 1 1 0	50.0% 25.0% 50.0% 80.0% 33.3% 12.5% 0.0%
2007 2006 2005 2004 2003 2002 2001 2000	6 8 6 10 3 8	3 2 3 0 8 1 1	50.0% 25.0% 50.0% 0.0% 80.0% 33.3% 12.5%
2007 2006 2005 2004 2003 2002 2001 2000 1999 <b>TOTAL</b>	6 8 6 10 3 8 4 <b>140</b>	3 2 3 0 8 1 1 0 57	50.0% 25.0% 50.0% 80.0% 33.3% 12.5% 0.0% 40.7%
2007 2006 2005 2004 2003 2002 2001 2000 1999 <b>TOTAL</b>	6 8 6 10 3 8 4 <b>140</b>	3 2 3 0 8 1 1 0 57 All-time Challenge	50.0% 25.0% 50.0% 80.0% 33.3% 12.5% 0.0% 40.7%
2007 2006 2005 2004 2003 2002 2001 2000 1999 TOTAL R	6 8 6 10 3 8 4 140 eplay Assistant	3 2 3 0 8 1 1 0 57 57 All-time Challenge Upheld	50.0% 25.0% 50.0% 0.0% 80.0% 12.5% 0.0% 40.7% \$\$ <b>Reversed</b>
2007 2006 2005 2004 2003 2002 2001 2000 1999 TOTAL R Year	6 8 6 10 3 8 4 140 eplay Assistant Challenges	3 2 3 0 8 1 1 0 57 4II-time Challenge Upheld in Bears favor	50.0% 25.0% 50.0% 0.0% 80.0% 33.3% 12.5% 0.0% 40.7% 28 8 Reversed in Bears favor
2007 2006 2005 2004 2002 2001 2000 1999 TOTAL <b>R</b> Year 2019	6 8 6 10 3 8 4 140 eplay Assistant Challenges 2	3 2 3 0 8 1 1 0 57 57 All-time Challenge Upheld in Bears favor 0	50.0% 50.0% 50.0% 0.0% 80.0% 12.5% 0.0% 40.7% 1 Bears favor 1
2007 2006 2005 2004 2002 2001 2000 1999 TOTAL R <b>Year</b> 2019 2018	6 8 6 10 3 8 4 <b>140</b> eplay Assistant Challenges 2 10	3 2 3 0 8 1 1 57 57 All-time Challenge Upheld in Bears favor 0 4	50.0% 25.0% 50.0% 0.0% 80.0% 12.5% 0.0% 40.7% SS Reversed in Bears favor 1
2007 2006 2005 2004 2003 2002 2001 2000 1999 <b>TOTAL</b> <b>R</b> <b>Year</b> 2019 2018 2017	6 8 6 10 3 8 4 <b>140</b> eplay Assistant Challenges 2 10 16	3 2 3 0 8 1 1 0 57 57 All-time Challenge Upheld in Bears favor 0 4 4	50.0% 25.0% 50.0% 0.0% 80.0% 33.3% 12.5% 0.0% 40.7% 158 Reversed in Bears favor 1 1 2
2007 2006 2005 2004 2002 2001 2000 1999 <b>TOTAL</b> <b>R</b> <b>Year</b> 2019 2018 2017 2016	6 8 6 10 3 8 4 140 eplay Assistant Challenges 2 10 16 4	3 2 3 0 8 1 1 0 57 Vpheld in Bears favor 0 4 4 0	50.0% 25.0% 50.0% 0.0% 80.0% 33.3% 12.5% 0.0% 40.7% 28 Reversed in Bears favor 1 1 2 1 1
2007 2006 2005 2004 2002 2001 2000 1999 TOTAL <b>R</b> <b>Year</b> 2019 2018 2017 2016 2015	6 8 6 10 3 8 4 140 challenges 2 10 16 4 15	3 2 3 0 8 1 1 0 57 57 57 4 1-time Challenge Upheld in Bears favor 0 4 4 4 0 3	50.0% 25.0% 50.0% 0.0% 80.0% 12.5% 0.0% 40.7% 1 r Bears favor 1 1 2 1 4
2007 2006 2005 2004 2002 2001 2000 1999 <b>TOTAL</b> <b>R</b> <b>Year</b> 2019 2018 2017 2016 2015 2014	6 8 6 10 3 8 4 <b>140</b> eplay Assistant Challenges 2 10 16 4 15 19	3 2 3 0 8 1 1 0 57 57 4 Il-time Challenge Upheld in Bears favor 0 4 4 4 0 3 3 4	50.0% 25.0% 50.0% 0.0% 80.0% 12.5% 0.0% 40.7% 25 Reversed in Bears favor 1 2 1 4 3
2007 2006 2005 2004 2003 2002 2001 2000 1999 <b>TOTAL</b> <b>Year</b> 2019 2018 2017 2018 2017 2016 2015 2014 2013	6 8 6 10 3 8 4 140 challenges 2 10 16 4 15	3 2 3 0 8 1 1 0 57 4 1 4 4 4 0 4 4 0 3 4 7	50.0% 25.0% 50.0% 0.0% 80.0% 33.3% 12.5% 0.0% 40.7% 28 Reversed in Bears favor 1 2 1 4 3 0
2007 2006 2005 2004 2002 2001 2000 1999 <b>TOTAL</b> <b>R</b> <b>Year</b> 2019 2018 2017 2016 2015 2014	6 8 6 10 3 8 4 <b>140</b> eplay Assistant Challenges 2 10 16 4 15 19	3 2 3 0 8 1 1 0 57 57 4 1-time Challenge Upheld in Bears favor 0 4 4 4 0 3 3 4 7 7	50.0% 25.0% 50.0% 0.0% 80.0% 12.5% 0.0% 40.7% 25 Reversed in Bears favor 1 2 1 4 3
2007 2006 2005 2004 2003 2002 2001 2000 1999 <b>TOTAL</b> <b>Year</b> 2019 2018 2017 2018 2017 2016 2015 2014 2013	6 8 6 10 3 8 4 140 eplay Assistant Challenges 2 10 16 4 15 19 16 23	3 2 3 0 8 1 1 0 57 4 1 4 4 4 0 4 4 0 3 4 7	50.0% 25.0% 50.0% 0.0% 80.0% 33.3% 12.5% 0.0% 40.7% 28 Reversed in Bears favor 1 2 1 4 3 0
2007 2006 2005 2004 2002 2001 2000 1999 <b>TOTAL</b> <b>R</b> <b>Year</b> 2019 2018 2017 2016 2015 2014 2013 2013	6 8 6 10 3 8 4 140 Challenges 2 10 16 4 15 19 16 23 7	3 2 3 0 8 1 1 0 57 57 4 1-time Challenge Upheld in Bears favor 0 4 4 4 0 3 3 4 7 7	50.0% 25.0% 50.0% 0.0% 80.0% 12.5% 0.0% 40.7% reversed in Bears favor 1 1 2 1 1 4 3 0 5 0 0
2007 2006 2005 2004 2003 2002 2001 2000 1999 TOTAL R  Year 2019 2018 2017 2016 2015 2014 2013 2012 2011 2010	6 8 6 10 3 8 4 <b>140</b> <b>eplay Assistant</b> <b>challenges</b> 2 10 16 4 15 19 16 23 7 7 7	3 2 3 0 8 1 1 0 57 57 57 4 II-time Challenge Upheld in Bears favor 0 4 4 4 0 3 4 4 7 7 7 2 4	50.0% 25.0% 50.0% 0.0% 80.0% 12.5% 0.0% 40.7% <b>Reversed</b> in Bears favor 1 1 2 1 4 3 0 5 0 0 0 0
2007 2006 2005 2004 2002 2001 2000 1999 <b>TOTAL</b> <b>Year</b> 2019 2018 2017 2016 2017 2016 2017 2016 2017 2014 2013 2012 2014 2011 2011 2010 2009	6 8 6 10 3 8 4 140 eplay Assistant Challenges 2 10 16 16 4 15 19 16 23 7 7 7 1	3 2 3 0 8 1 1 0 57 4 1 4 4 1 0 3 4 4 0 3 4 7 7 7 2 4 0 0	50.0% 25.0% 50.0% 0.0% 80.0% 33.3% 12.5% 0.0% 40.7% 28 Reversed in Bears favor 1 2 1 1 2 1 4 3 0 5 0 0 0 0 0
2007 2006 2005 2004 2002 2001 2000 1999 <b>TOTAL</b> <b>R</b> <b>Year</b> 2019 2018 2017 2016 2015 2014 2013 2012 2011 2011 2010 2012 2011	6 8 6 10 3 8 4 140 eplay Assistant Challenges 2 10 16 4 15 19 16 23 7 7 7 1 9	3 2 3 0 8 1 1 0 57 57 57 4 4 1 0 4 4 0 3 4 7 7 2 4 0 2	50.0% 25.0% 50.0% 0.0% 80.0% 12.5% 0.0% 40.7% 1 1 1 1 1 1 1 4 3 0 5 0 0 0 2
2007 2006 2005 2004 2003 2002 2001 2000 1999 TOTAL R Year 2019 2018 2017 2016 2015 2014 2013 2012 2011 2010 2009 2008 2007	6 8 6 10 3 8 4 <b>140</b> <b>challenges</b> 2 10 16 4 15 19 16 23 7 7 7 7 1 9 9	3 2 3 0 8 1 1 0 57 √ 4 1 1 0 57 4 1 1 0 57 0 4 1 1 0 57 0 4 4 0 3 4 7 7 2 4 0 2 2 2	50.0% 25.0% 50.0% 0.0% 80.0% 12.5% 0.0% 40.7% 25 Reversed in Bears favor 1 1 2 1 4 3 0 5 0 0 0 0 2 2 2
2007 2006 2005 2004 2003 2000 1999 <b>TOTAL</b> <b>Year</b> 2019 2018 2017 2016 2017 2016 2015 2017 2016 2015 2014 2013 2012 2014 2013 2012 2011 2010 2009 2008	6 8 6 10 3 8 4 <b>140</b> eplay Assistant Challenges 2 10 16 16 4 15 19 16 23 7 7 7 1 1 9 9 9 7	3 2 3 0 8 1 1 0 57 4 II-time Challenge Upheld in Bears favor 0 4 4 4 0 3 4 4 7 7 7 2 4 4 0 2 4 0 2 3 3	50.0% 25.0% 50.0% 0.0% 80.0% 12.5% 0.0% 40.7% 12.5% 0.0% 40.7% 12.5% 0.0% 40.7% 12.5% 0.0% 12.5% 0.0% 12.5% 0.0% 12.5% 0.0% 12.5% 0.0% 12.5% 0.0% 12.5% 0.0% 12.5% 0.0% 12.5% 0.0% 12.5% 12.5% 0.0% 12.5% 12
2007 2006 2005 2004 2002 2001 2000 1999 <b>TOTAL</b> <b>R</b> 2019 2018 2017 2018 2017 2016 2015 2014 2016 2015 2014 2011 2011 2010 2009 2008 2007 2006 2005	6 8 6 10 3 8 4 140 eplay Assistant challenges 2 10 16 4 15 19 16 23 7 7 7 16 23 7 7 7 1 9 9 7 1	3 2 3 0 8 1 1 0 57 57 4 4 0 4 4 0 3 4 7 7 2 4 0 2 2 3 1	50.0% 50.0% 50.0% 0.0% 80.0% 33.3% 12.5% 0.0% 40.7% 1 1 1 2 1 1 2 1 1 2 5 0 0 0 0 2 2 3 0 0
2007 2006 2005 2004 2002 2001 2000 1999 <b>TOTAL</b> <b>R</b> <b>Year</b> 2019 2018 2017 2016 2015 2014 2013 2012 2011 2011 2010 2009 2008 2007 2006 2005 2004	6 8 6 10 3 8 4 140 challenges 2 10 16 4 15 19 16 23 7 7 7 7 1 9 9 9 7 1 1	3 2 3 0 8 1 1 0 57 57 4 4 1 0 0 4 4 4 0 3 4 7 7 2 4 0 2 2 3 1 0 0 1 1 0 1 0 57 57 57 57 57 57 57 57 57 57	50.0% 50.0% 50.0% 0.0% 80.0% 12.5% 0.0% 40.7% <b>Reversed</b> <b>in Bears favor</b> 1 1 1 2 1 1 4 3 0 0 0 0 0 0 0 0 0 0 0 0 0
2007 2006 2005 2004 2003 2002 2001 2000 1999 TOTAL    Year 2019 2018 2017 2016 2015 2015 2014 2013 2012 2011 2010 2009 2008 2007 2006 2005 2004 2003	6 8 6 10 3 8 4 140 eplay Assistant challenges 2 10 16 4 15 19 16 23 7 7 7 16 23 7 7 7 1 9 9 7 1	3 2 3 0 8 1 1 0 57 All-time Challenge Upheld in Bears favor 0 4 4 4 0 3 4 7 7 2 4 0 2 3 1 0 2 2 1 0 2 2	50.0% 50.0% 50.0% 0.0% 80.0% 33.3% 12.5% 0.0% 40.7% 1 1 1 2 1 1 2 1 1 2 5 0 0 0 0 2 2 3 0 0
2007 2006 2005 2004 2002 2001 2000 1999 <b>TOTAL</b> <b>R</b> <b>Year</b> 2019 2018 2017 2016 2015 2014 2013 2012 2011 2011 2010 2009 2008 2007 2006 2005 2004	6 8 6 10 3 8 4 140 challenges 2 10 16 4 15 19 16 23 7 7 7 7 1 9 9 9 7 1 1	3 2 3 0 8 1 1 0 57 57 4 4 1 0 0 4 4 4 0 3 4 7 7 2 4 0 2 2 3 1 0 0 1 1 0 1 0 57 57 57 57 57 57 57 57 57 57	50.0% 50.0% 50.0% 0.0% 80.0% 12.5% 0.0% 40.7% <b>Reversed</b> <b>in Bears favor</b> 1 1 1 2 1 1 4 3 0 0 0 0 0 0 0 0 0 0 0 0 0
2007 2006 2005 2004 2003 2002 2001 2000 1999 TOTAL    Year 2019 2018 2017 2016 2015 2015 2014 2013 2012 2011 2010 2009 2008 2007 2006 2005 2004 2003	6 8 6 10 3 8 4 <b>140</b> eplay Assistant Challenges 2 10 16 4 15 19 16 23 7 7 7 1 1 9 9 9 7 7 1 1 9 9 7 7	3 2 3 0 8 1 1 0 57 All-time Challenge Upheld in Bears favor 0 4 4 4 0 3 4 7 7 2 4 0 2 3 1 0 2 2 1 0 2 2	50.0% 50.0% 50.0% 0.0% 80.0% 33.3% 12.5% 0.0% 40.7% 5 8 8 8 8 8 8 8 9 9 1 1 1 2 1 1 2 1 1 2 1 1 2 1 0 0 0 0 0 1 1 0 0 1 1 0 0 1 1 0 0 1 1 0 1 1 0 1 1 0 1 1 1 0 1 1 1 1 1 1 1 1 1 1 1 1 1
2007 2006 2005 2004 2002 2001 2000 1999 <b>TOTAL</b> <b>R</b> <b>Year</b> 2019 2018 2017 2016 2017 2016 2015 2014 2014 2011 2011 2011 2011 2011 2011	6 8 6 6 10 3 8 4 <b>140</b> <b>challenges</b> 2 10 16 4 15 15 19 16 23 7 7 7 1 16 23 7 7 7 1 1 9 9 9 7 1 1 1 4 8 8 7	3 2 3 0 8 1 1 0 57 57 57 4 1 0 4 4 4 0 3 4 7 7 2 4 0 2 4 0 2 2 3 1 0 2 3 4 4 0 2 3 4 4 0 2 3 4 4 0 2 3 4 4 0 2 3 3 4 4 0 2 2 3 3 4 4 0 2 2 3 3 4 4 0 2 2 3 3 4 4 0 2 2 2 3 3 4 4 2 2 2 3 3 4 4 2 2 2 2 2 3 3 3 4 4 2 2 4 4 2 2 4 4 2 2 4 4 2 2 4 4 2 2 4 4 2 2 4 4 2 2 4 3 3 2 2 4 4 2 2 4 3 3 2 2 4 3 3 4 2 2 4 3 3 4 2 2 3 3 3 4 2 2 4 3 3 3 4 2 2 4 3 3 3 3 4 4 2 2 3 3 3 4 4 2 2 3 3 3 4 4 2 2 3 3 3 4 4 2 2 3 3 3 4 4 2 2 3 3 3 4 4 2 2 3 3 3 4 4 2 2 3 3 3 4 4 2 2 3 3 3 4 4 2 2 3 3 3 4 4 2 2 3 3 3 4 4 2 2 3 3 3 3 4 4 3 3 3 4 4 3 3 3 4 4 3 3 3 4 4 3 3 3 4 4 4 3 3 3 4 4 4 3 3 3 4 4 4 4 3 3 3 4 4 4 4 4 4 5 5 5 5 5 5 5 5 5 5 5 5 5	50.0% 50.0% 50.0% 0.0% 80.0% 33.3% 12.5% 0.0% 40.7% 1 1 2 1 1 2 1 1 4 3 0 0 0 0 2 2 3 0 0 0 1 1 1 1 4 3 0 0 0 1 1 1 1 1 1 1 1 1 1 1 1 1
2007 2006 2005 2004 2003 2002 2001 2000 1999 TOTAL R Year 2019 2018 2017 2016 2015 2014 2013 2012 2011 2010 2009 2008 2007 2006 2005 2004 2003 2002 2001 2000	6 8 6 10 3 8 4 <b>140</b> <b>challenges</b> 2 10 16 4 15 19 16 23 7 7 7 7 1 1 9 9 9 9 9 7 1 1 1 4 8 7 7 7	3 2 3 0 8 1 1 0 57 7 4 4 4 0 3 4 4 0 3 4 7 7 2 4 0 2 2 3 1 0 2 3 4 2 3 4 2 3 4 2 3 4 2 3 4 2 3 4 2 3 4 2 3 4 2 3 4 4 2 3 4 4 2 3 4 4 2 3 4 4 4 5 7 7 7 7 7 7 7 7 7 7 7 7 7	50.0% 25.0% 50.0% 0.0% 80.0% 12.5% 0.0% 40.7% 25 7 8 8 8 8 9 9 1 1 1 2 1 1 2 1 1 2 1 1 2 1 1 2 1 0 0 0 0 0 0 1 2 2 2 3 0 0 0 1 1 1 1 1 1 1 1 1 1 1 1 1
2007 2006 2005 2004 2003 2002 2001 2000 1999 TOTAL	6 8 6 6 10 3 8 4 <b>140</b> <b>challenges</b> 2 10 16 4 15 15 19 16 23 7 7 7 1 16 23 7 7 7 1 1 9 9 9 7 1 1 1 4 8 8 7	3 2 3 0 8 1 1 0 57 57 57 4 1 0 4 4 4 0 3 4 7 7 2 4 0 2 4 0 2 2 3 1 0 2 3 4 4 0 2 3 4 4 0 2 3 4 4 0 2 3 4 4 0 2 3 3 4 4 0 2 2 3 3 4 4 0 2 2 3 3 4 4 0 2 2 3 3 4 4 0 2 2 2 3 3 4 4 2 2 2 3 3 4 4 2 2 2 2 2 3 3 3 4 4 2 2 4 4 2 2 4 4 2 2 4 4 2 2 4 4 2 2 4 4 2 2 4 4 2 2 4 3 3 2 2 4 4 2 2 4 3 3 2 2 4 3 3 4 2 2 4 3 3 4 2 2 3 3 3 4 2 2 4 3 3 3 4 2 2 4 3 3 3 3 4 4 2 2 3 3 3 4 4 2 2 3 3 3 4 4 2 2 3 3 3 4 4 2 2 3 3 3 4 4 2 2 3 3 3 4 4 2 2 3 3 3 4 4 2 2 3 3 3 4 4 2 2 3 3 3 4 4 2 2 3 3 3 4 4 2 2 3 3 3 4 4 2 2 3 3 3 3 4 4 3 3 3 4 4 3 3 3 4 4 3 3 3 4 4 3 3 3 4 4 4 3 3 3 4 4 4 3 3 3 4 4 4 4 3 3 3 4 4 4 4 4 4 5 5 5 5 5 5 5 5 5 5 5 5 5	50.0% 50.0% 50.0% 0.0% 80.0% 33.3% 12.5% 0.0% 40.7% 1 1 2 1 1 2 1 1 4 3 0 0 0 0 2 2 3 0 0 0 1 1 1 1 4 3 0 0 0 1 1 1 1 1 1 1 1 1 1 1 1 1

### 2019 STATISTICS

### CHICAGO BEARS 2019 RECORD WHEN ...

										•••		
SITUATIONS	2008	2009	2010	2011	2012	2013	2014	2015	2016	2017	2018	2019
REGULAR SEASON	9 - 7	7 - 9	11 - 5	8 - 8	10 - 6	8 - 8	5 - 11	6 - 10	3 - 13	5 - 11	12 - 4	3 - 1
POST-SEASON			4 1 - 1									
HOME	6 - 2	5 - 3	5 - 3	5 - 3	5 - 3	5 - 3	2 - 6	1 - 7	3 - 5	3 - 5	7 - 1	1 - 1
ROAD	3 - 5	2 - 6	6 - 2	3 - 5	5 - 3	3 - 5	3 - 5	5 - 3	0 - 8	2 - 6	5 - 3	2 - 0
NOAD	J - J	2 - 0	0 - 2	5-5	5 - 5	5-5	5 - 5	5-5	0 - 0	2 - 0	5-5	2 - 0
vs. NFC Central/North	4 - 2	3 - 3	5 - 1	3 - 3	3 - 3	2 - 4	1 - 5	1 - 5	2 - 4	0 - 6	5 - 1	1 - 1
HOME	3 - 0	2 - 1	3 - 0	2 - 1	2 - 1	1 - 2	1 - 2	0 - 3	2 - 1	0 - 3	3 - 0	1 - 1
ROAD	1 - 2	1 - 2	2 - 1	1 - 2	1 - 2	1 - 2	0 - 3	1 - 2	0 - 3	0 - 3	2 - 1	0 - 0
NEO	7 5	5 7	0 4	7 5	7 5	4 0	4 0	2 0	2 0	4 44	40 0	0 4
vs. NFC HOME	7 - 5	5 - 7 3 - 3	8 - 4 4 - 2	7 - 5 4 - 2	7 - 5 4 - 2	4 - 8 3 - 3	4 - 8 2 - 4	3 - 9	3 - 9 3 - 3	1 - 11	10 - 2	2 - 1
ROAD						3 - 3 1 - 5		3 - 2			4 - 2	1 - 0
RUAD	2 - 4	2 - 4	4 - 2	3 - 3	3 - 3	1 - 5	2 - 4	3 - Z	0 - 6	0 - 5	4 - Z	1 - 0
vs. AFC	2 - 2	2 - 2	3 - 1	1 - 3	3 - 1	4 - 0	1 - 3	3 - 1	0 - 4	4 - 0	2 - 2	1 - 0
HOME	1 - 1	2 - 0	1 - 1	1 - 1	1 - 1	2 - 0	0 - 2	1 - 1	0 - 2	2 - 0	1 - 1	0 - 0
ROAD	1 - 1	0 2	2 - 0	0 - 2	2 - 0	2 - 0	1 - 1	2 - 0	0 - 2	2 - 0	1 - 1	1 - 0
///												
OUTDOORS	7 - 5	6 - 7	8 - 5	7 - 6	8 - 5	8 - 5	4 - 10	5 - 9	3 - 8	5 - 8	9 - 4	3 - 1
DOMES	2 - 2	1 - 2	3 - 0	1 - 2	2 - 1	0 - 3	1 - 1	1 - 1	0 - 5	0 - 3	3 - 0	0 - 0
NATURAL GRASS	6 - 5	5 - 4	7 - 3	6 - 5	8 - 4	7 - 5	3 - 7	4 - 7	3 - 8	4 - 7	9 - 2	3 - 1
ARTIFICIAL SURFACE	3 - 2	2 - 5	4 - 2	2 - 3	2 - 2	1 - 3	2 - 4	2 - 3	0 - 7	1 - 4	3 - 2	0 - 0
Positive Turnover Margin	4 - 1	6 - 1	7 - 0	4 - 2	9 - 3	5 - 0	4 - 2	2 - 2	1 - 2	4 - 3	6 - 2	3 - 0
Negative Turnover Margin	2 - 2	0 - 6	3 - 2	4 - 2	1 - 3	2 - 4	4 - 2	3 - 5	1 - 2	0 - 5	1 - 1	0 - 1
Equal Turnover Margin	3 - 4	1 - 2	1 - 3	3 - 2	0 - 0	1 - 4	0 - 0	1 - 3	1 - 1	1 - 3	5 - 1	0 - 0
		1 2 2		5-2	0 - 0		0 - 0					0 - 0
SCORE FIRST	6 - 5	4 - 1	6 - 3	5 - 3	7 - 2	3 - 3	1 - 3	1 - 3	2 - 6	5 - 2	8 - 1	2 - 1
OPP. SCORES FIRST	3 - 2	3 - 8	5 - 2	3 - 5	3 - 4	5 - 5	4 - 8	5 - 7	1 - 7	0 - 9	4 - 3	1 - 0
	5	2 4	6 - 3	4	5 0	0 0	2 4	2 4	2 4		10 0	
ALLOW 0-17 POINTS	5 - 0	3 - 1	0 0	4 - 2	5 - 2	0 - 0	3 - 1	3 - 1	3 - 1	4 - 1	10 - 0	3 - 1
ALLOW 18+ POINTS	4 - 7	4 - 8	5 - 2	4 - 6	5 - 4	8 - 8	2 - 10	3 - 9	0 - 12	1 - 10	2 - 4	0 - 0
SCORE 0-17 POINTS	0 - 4	2 - 7	1 - 4	1 - 6	1 - 6	0 - 1	0 - 7	1 - 2	1 - 9	1 - 9	3 - 0	2 - 1
SCORE 18+ POINTS	9 - 3	5 - 2	10 - 1	7 - 2	9 - 0	8 - 7	5 - 4	5 - 8	2 - 4	4 - 2	9 - 4	1 - 0
3-POINT GAMÉS OR LESS	2 - 3	1 - 0	2 - 2	0 - 1	2 - 0	3 - 2	0 - 1	3 - 4	1 - 3	1 - 3	1 - 3	1 - 0
7-POINT GAMES OR LESS	5 - 5	3 - 5	6 - 3	4 - 2	2 - 3	5 - 2	0 - 4	4 - 6	0 - 3	2 - 5	5 - 4	1 - 1
IN, ÓVERTIME / /	2 - 1	1 - 0	0 - 0	0 - 1	0 - 1	1 - 1	0 - 1	0 - 2	0 - 0	2 - 0	0 - 2	0 - 0
WIN COIN TOSS	4 - 5	5 - 1	6 - 5	4 - 5	5 - 4	4 - 4	3 - 5	2 - 5	2 - 5	5 - 7	6 - 3	1 1
LOSE COIN TOSS	4 - 5 5 - 2	2 - 8		4 - 5		4 - 4		4 - 5	1 - 8	0 - 4	6 - 1	2 - 0
LUSE CUIN TUSS	5 - Z	2 - 0	5 - 0	4 - 3	5 - 2	4 - 4	2 - 6	4 - 5	1 - 0	0 - 4	0 - 1	2 - 0
LEAD AFTER 1st QTR	6 - 4	3 - 0	6 - 0	6 - 1	8 - 1	2 - 3	1 - 2	1 - 0	2 - 4	3 - 3	7 - 2	2 - 1
TRAIL AFTER 1st QTR	0 - 3	3 - 5	3 - 2	1 - 3	0 - 3	3 - 3	3 - 5	4 - 9	1 - 7	1 - 7	2 - 1	2 - 0
TIED AFTER 1st QTR	3 - 0	1 - 4	2 - 3	1 - 4	2 - 2	3 - 2	1 - 4	1 - 1	0 - 2	1 - 1	3 - 1	1 - 0
LEAD @ HALFTIME	7 - 1	4 - 0	6 - 2	8 - 2	8 - 0	5 - 0	3 - 1	4 - 1	3 - 3	5 - 1	9 - 2	3 - 0
TRAIL @ HALFTIME	2 - 5	1 - 9	4 - 3	0 - 5	1 - 6	2 - 7	2 - 8	2 - 7	0 - 9	0 - 9	2 - 2	0 - 1
TIED @ HALFTIME	0 - 1	2 - 0	1 - 0	0 - 1	1 - 0	1 - 1	0 - 2	0 - 2	0 - 1	0 - 1	1 - 0	0 - 0
LEÁD AFTER Śrd QTR	7 - 2	6 - 3	8 - 0	7 - 1	9 - 1	4 - 2	4 - 2	2 - 1	3 - 2	5 - 1	9 - 2	3 - 0
TRAIL AFTER 3rd QTR	2 - 5	1 - 6	3 - 4	1 - 7	1 - 5	3 - 6	4 - 2	4 - 7	0 - 11	0 - 10	2 - 2	0 - 1
TIED AFTER 3rd QTR	0 - 0	0 - 0	0 - 1	0 - 0	0 - 0	1 - 0	0 - 1	0 - 2	0 - 0	0 - 0	1 - 0	0 - 0
		0 3 0		0 - 0								0 - 0
TOTAL NET YARDS												
0-200	0 - 0	0 - 1	0 - 2	0 - 1	0 - 3	0 - 0	0 - 0	0 - 1	0 - 1	1 - 2	1 - 0	0 - 0
201-300	4 - 5	3 - 5	5 - 1	2 - 4	5 - 1	1 - 1	3 - 5	1 - 1	0 - 4	1 - 2	3 - 1	3 - 1
301-400	4 - 1	3 - 2	5 - 2	6 - 1	3 - 1	3 - 3	0 - 4	4 - 6	1 - 4	2 - 7	6 - 1	0 - 0
401 +	1 - 1	1 - 1	1 - 0	0 - 2	2 - 1	4 - 4	2 - 2	1 - 2	2 - 4	1 - 0	2 - 2	0 - 0
TOTAL RUSHING YARDS												
0-74	3 - 1	1 - 5	1 - 4	0 - 2	0 - 0	0 - 2	2 - 6	0 - 0	0 - 4	1 - 6	3 - 0	1 - 1
75-99	3 - 3	1 - 2	1 - 0	3 - 1	2 - 2	1 - 2	1 - 2	2 - 6	0 - 5	1 - 0	3 - 0	1 - 0
100-124	0 - 2	2 - 1	6 - 1	2 - 2	3 - 3	3 - 1	1 - 0	2 - 2	1 - 1	0 - 2	1 - 1	0 - 0
125-149	0 - 0	1 - 1	2 - 0	0 - 0	1 - 1	2 - 3	1 - 1	0 - 0	1 - 2	0 - 1	2 - 2	0 - 0
150 +	3 - 1	2 - 0	1 - 0	3 - 3	4 - 0	2 - 0	0 - 2	2 - 2	1 - 1	3 - 2	3 - 1	1 - 0
100-YARD RUSHER	3 - 0	2 - 0	3 - 0	3 - 3	3 - 0	3 - 2	1 - 2	0 - 1	3 - 4	3 - 2	2 - 0	0 - 0
NET PASSING YARDS												
0-149	3 - 2	1 - 2	1 - 3	3 - 3	2 - 4	0 - 0	1 - 0	0 - 1	0 - 2	3 - 2	2 - 0	1 - 0
150-199	3 - 2	2 - 2	5 - 0	0 - 1	2 - 4 3 - 0	1 - 1	2 - 4	2 - 4	1 - 2	1 - 5	4 - 1	1 - 0
							2 - 4 0 - 1					1
200-249	1 - 2	1 - 1	3 - 1	2 - 3	2 - 1	2 - 2	-	2 - 2	1 - 3	0 - 1	4 - 0	1 - 0
250-299	1 - 1	3 - 2	1 - 1	3 - 1	1 - 0	4 - 1	0 - 4	1 - 2	1 - 1	1 - 2	0 - 1	0 - 1
300 +	1 - 0	0 - 2	1 - 0	0 - 0	2 - 1	1 - 4	2 - 2	1 - 1	0 - 5	0 - 1	2 - 2	0 - 0
	1 - 0	0 - 3	1 - 0	1 - 1	1 - 0	1 - 4	2 - 2	1 - 2	1 - 6	0 - 2	2 - 2	0 - 0
300-YARD PASSER 100-YARD RECEIVER	0 - 1	1 - 2	2 - 1	0 - 2	5 - 3	4 - 6	3 - 4	2 - 4	1 - 6	1 - 0	2 - 3	0 - 1

66



## **UPDATED SERIES RECORDS**

					ncludes Po	stseason			
NFC EAST	w	L	Т	PCT.	PF	PA	LG W STRK	LONG L STRK	CURRENT STRK
Dallas	11	15	0	0.423	493	561	3	6	L2
N.Y. Giants	33	25	2	0.569	1038	884	5	4	L2
Philadelphia	30	15	1	0.667	929	689	11	5	L3
Washington	24	26	1	0.480	1070	934	6	7	L7
Div. Totals	98	81	4	0.547	3530	3068			
NFC NORTH	W	L	Т	PCT.	PF	PA	LG W STRK	LONG L STRK	CURRENT STRK
Chicago									
Detroit	99	74	5	0.572	3466	3190	11	6	W2
Green Bay	95	98	6	0.492	3408	3434	8	10	W1
Minnesota	55	60	2	0.478	2265	2432	6	8	W2
Div. Totals	249	232	13	0.518	9139	9056			
NFC WEST	w	L	т	PCT.	PF	PA	LG W STRK	LONG L STRK	CURRENT STRK
Arizona	59	28	6	0.678	1734	1189	9	4	W1
L.A. Rams	54	36	3	0.599	2154	1853	8	5	W2
San Francisco	32	34	1	0.485	1321	1490	3	6	W1
Seattle	7	11	0	0.389	376	398	2	4	W1
Div. Totals	152	109	10	0.582	5585	4930			
NFC SOUTH	w	L	Т	PCT.	PF	PA	LG W STRK	LONG L STRK	CURRENT STRK
Atlanta	15	13	0	0.536	515	470	5	5	L1
Carolina	6	4	0	0.600	217	194	3	2	W1
New Orleans	15	15	0	0.500	615	579	4	4	L4
Tampa Bay	39	20	0	0.661	1279	962	12	6	W1
Div. Totals	75	52	0	0.591	2626	2205			
NFC TOTALS	574	474	27	0.548	20880	19259			
AFC EAST	W	L	T	PCT.	PF	PA	LG W STRK	LONG L STRK	CURRENT STRK
Buffalo	9	5	0	0.643	281	194	2	2	W2
Miami	4	9	0	0.308	236	335	2	4	L2
New England	4	10	0	0.286	250	336	3	5	L5
N.Y. Jets	8	3	0	0.727	221	168	4	2	W4
Div. Totals	25	27	0	0.481	988	1033			
AFC NORTH	w	L	Т	PCT.	PF	PA	LG W STRK	LONG L STRK	CURRENT STRK
Baltimore	4	2	0	0.667	97	101	2	1	W2
Cincinnati	5	6	0	0.455	214	195	2	2	W2
Cleveland	7	9	0	0.438	297	382	3	3	W3
Pittsburgh	22	7	1	0.759	610	407	10	3	W3
Div. Totals	38	24	1	0.613	1218	1085			
AFC WEST	w	L	т	PCT.	PF	PA	LG W STRK	LONG L STRK	CURRENT STRK
Denver	8	8	0	0.500	291	0	3	2	L2
Kansas City	7	5	0	0.583	185	224	3	1	W1
Oakland	7	7	0	0.500	256	249	3	3	W1
L.A. Chargers	7	5	0	0.389	204	232	3	3	W2
Div. Totals	29	25	0	0.537	936	705			
AFC SOUTH	W	L	Т	PCT.	PF	PA	LG W STRK	LONG L STRK	CURRENT STRK
Houston	0	4	0	0.000	49	91	0	5	L5
Indianapolis	19	24	0	0.442	889	927	6	7	L1
Jacksonville	4	3	0	0.571	169	116	1	1	L1
Tennessee	6	6	0	0.500	259	272	3	2	L1
Div. Totals	29	37	0	0.300	1366	1406	~	-	
AFC TOTALS	122	113	1	0.519	4508	4229			~

#### HALAS HALL EXPANSION

2019 GAME RELEASE



In November 2017 the Bears announced a partnership with global design and architecture firm HOK to design a 162,500-square-foot football operations addition to the already-existing 143,000-square-foot Halas Hall and a 30,600-square-foot remodeling project on the northeast side of the building -- bringing the total square footage of Halas Hall to more than 3,000.

Bears president and CEO Ted Phillips detailed what he described as "a significant expansion of Halas Hall". "We're effectively going to double in size," Phillips said. "The ultimate facility will be on a par with the best in the

NFL. This is being done to make our football operations, coaching and player personnel areas the best in the league." The magnitude of the project, which broke ground in March 2018 and will be completed this fall in time for the start of the Bears' 100th season, has completely transformed the look and feel of all existing team space and provides even greater resources for the team's training and performance needs. The initial phase of the expansion project focused on enhancement of the team's football operations, including player training, education, performance, nutrition and rehabilitation.

While football operations, players and coaches are the most affected by the renovation, Bears general manager Ryan, Pace told employees that they, too, will benefit.

"It affects all of us because it equates to winning," Pace said. "This project is not about flash. It's about what it tangibly does to help us win games. So you'll see the way we train, the way we rehab, the way we recover, the way we educate our players, those are all areas that we're going to drastically improve in.

"We've seen the top facilities across the United States in pro and college football. This is going to put us right at the top among the elite. I'm proud of this. It shows a major commitment to winning from our ownership and leadership, and everyone in football operations recognizes this."







The addition features a 13,000-square-foot indoor turf space for training and walkthroughs and adjacent virtual reality room, in addition to a 2,000-square-foot weight room expansion. Also included is an equipment room, recovery space and nutrition/fuel station that doubles the current size while the sports medicine space is four times larger than the old area and will feature a hydrotherapy pool.

Position meeting rooms and the draft room have doubled in capacity, while coaches' offices have increased by 50 percent and allow for improved collaboration. A 3,250-square-foot players' lounge and separate huddle space also has been created, along with an approximately 1,700-square-foot player locker room and a larger coaches/scouts locker room.

The team and staff café has been expanded by 4,300 square feet to support the organization's growth, as well as providing new food offerings. Basement storage space also has increased through the expansion.

Additionally, two additional football fields were added at the start of the 2018 season on the east side of the Walter Payton Center, which will allow the team to spread out the field use over four fields throughout the offseason and during in-season practices. That project also added a training slope, a storage facility and a small practice viewing suite, much like the existing viewing suite used at Halas Hall for corporate pathors and other VID guests.

suite, much like the existing viewing suite used at Halas Hall for corporate partners and other VIP guests.













The Bears announced nine of the 10 grant recipients for the Bears100 Community All-Pros initiative. Below are the nine charities selected, in addition to the three finalists for the 10th grant, which was voted on by fans via chicagebears.com. Each organization will receive a \$100,000 grant-totaling \$1 million in donations in honor of the team's 100th season-and be recognized at a home game during the 2019 season. Local organizations were able to apply online for the grants and fans were encouraged to nominate charities they're passionate about. Charities were reviewed/selected by an internal committee. For more information about Community All-Pros, please visit chicagobears.com/communityallpros.

"The Chicago area has been great to us, so we wanted to give fans the chance to help direct the \$1 million in grants towards causes they're passionate about as part of our centennial celebrations to show our appreciation," said Chairman George H. McCaskey. "We're looking forward to seeing the positive impact these organizations will continue to have on those they serve."

Below are the nine charities selected, along with the game date that they will be recognized.

#### Habitat for Humanity Chicago

Mission: The mission of Habitat for Humanity Chicago is seeking to put God's love into action, Habitat for Humanity brings people together to build homes, communities, and hope. Website: habitatchicago.org

Game Day Recognition: Aug. 8 vs. Panthers

#### Easterseals of DuPage & Fox Valley

Mission: Easterseals DuPage & Fox Valley's mission is to enable infants, children, and adults with disabilities to achieve their maximum independence, and to provide support for the families who love and care for them. Website: easterseals.com/dfv

Game Day Recognition: Aug. 29 vs. Titans

#### Chicago Furniture Bank

Mission: The mission of the Chicago Furniture Bank is to provide dignity, stability, and comfort to Chicagoans moving into supportive housing by allowing clients to handpick entire homes' worth of furniture. Website: chicagofurniturebank.org Game Day Recognition: Sept. 5 vs. Packers

#### **Blessings in a Backpack**

Mission: Blessings in a Backpack mobilizes communities, individuals and resources to provide food on the weekends for elementary school children across America who might otherwise go hungry. Website: blessingsinabackpack.org

Game Day Recognition: Sept. 29 vs. Vikings

#### Hephzibah Children's Association of Illinois

Mission: Hephzibah Children's Association helps children thrive and families flourish through innovative, community-based programs. Website: hephzibahhome.org Game Day Recognition: Oct. 20 vs. Saints







CHICAGO FURNITURE BANK



le hephzibah







## <u>GiGi's Playhouse</u>

Mission: GiGi's Playhouse changes lives and provides hope through consistent delivery of free educational, therapeutic, and career development programs for individuals with Down syndrome, their families, and the community, through a

replicable playhouse model. Website: gigisplayhouse.org Game Day Recognition: Oct. 27 vs. Chargers

## Midwest Shelter for Homeless Veterans

Mission: To end veteran homelessness in northeast Illinois and our neighboring communities, so that no person who has defended our homes goes without a home.

Website: helpaveteran.org
 Game Day Recognition: Nov. 10 vs. Lions

## Cradles to Crayons

- Mission: Cradles to Crayons provides children from birth through age 12, living in homeless or low-income situations, with the essential items they need to thrive at home, at school and at play. We supply these items free of charge by engaging and connecting communities across Chicagoland.
- Website: cradlestocrayons.org Game Day Recognition: Nov. 24 vs. Giants

### <u>Cara</u>

Mission: Cara unlocks the power and purpose within our communities and ourselves to achieve real and lasting success. Website: carachicago.org Game Day Recognition: Dec. 5 vs. Cowboys Gibig Plathouse" Down Syndrome Achievement Centers

> MSHV Mildwest Sheker for

## Cradles toCrayons



Below are the three finalists for the 10th grant, which will be open to fan voting. The charity selected will be recognized on Dec. 22 vs. the Chiefs. The other two finalists will each receive a \$10,000 grant.

## **Center for Enriched Living**

Mission: The Center for Enriched Living exists so that people with developmental disabilities can be fully included in the community, achieve personal success, and enjoy a good quality of life. We see a future where every person with a developmental disability is an equal, valued and contributing member of the community.

Website: centerforenrichedliving.org

## **Center on Halsted**

Mission: Center on Halsted advances community and secures the health and well-being of the LGBTQ people of Chicagoland. Website: centeronhalsted.org

## **Mobile Care Chicago**

Mission: The mission of Mobile Care Chicago is to deliver no-cost medical and preventative care, education, and support to low-income children and families within their native communities aboard mobile medical clinics. Website: mobilecarechicago.org









## 2019 GAME RELEASE

## BEARS IN THE COMMUNITY

## CLASSIC JERSEY AUCTION:

The Chicago Bears will auction off five classic jerseys from the Sept. 29 game vs. Minnesota and one classic helmet through the free Chicago Bears Official App brought to you by Verizon with all proceeds benefitting local social justice organizations. The auction is open now and will begin closing on Thursday, Oct. 3, at 3 p.m. CT. Included in the auction are game-worn jerseys from Trey Burton, Chase Daniel, Danny Trevathan and Mitchell Trubisky and a game-issued Akiem Hicks jersey; the winning bidder will have the option for the jersey to be signed by that player. All jerseys will be authenticated by Authenticators, Inc. Additionally, all five players from the team's internal social justice committee signed a classic helmet, which will be available through the auction. Bears Care, the team's charitable arm, will also match up to \$20,000 raised. Proceeds will be split equally between Saga Education and My Block, My Hood, My City, which were selected by the internal social justice committee. Both organizations were also part of the players' 2018 social justice initiative.



## MINI MONSTERS CLINICS:

The Bears hosted two Mini Monsters Clinics brought to you by Advocate Health Care this past week. One clinic was held at Hyde Park Elementary School with alumnus Jim Thornton and the other was held at Washington Elementary School with alumnus Jim Morrissey. Waukegan police officers helped out at both clinics. Each So far this year, more than 10,000 kids have participated in Mini Monsters Clinics, which is a free 90-minute youth program that stresses the importance of healthy eating, physical activity and proper hydration through fun, non-contact football drills.



Advocate Health Care and the Bears held the Monday Night Lights event at Maine East High School on Sept. 30, bringing a pink pep rally to help raise breast cancer awareness. Prince Amukamara, Rashaad Coward, Joel lyiegbuniwe, Roy Robertson-Harris and Javon Wims and alumni Jason McKie and Johnny Knox attended the event. Together, breast cancer survivors and fighters, Bears players, breast health navigators and surgeons, the Maine East High School football team, cheerleaders, poms and marching band, and hundreds of community members joined for an unforgettable evening focused on the importance of prevention, early detection and treatment. The event included meet-and-greets with Bears players, a ceremony honoring and celebrating breast cancer survivors and fighters, 2019 'Real Bears Fans Wear Pink' shirt sales, Mini Monsters Clinic, tailgate games, food trucks, face painting, balloon artistry, selfie stations and therapy dogs. Staley Da Bear, the Bears Drumline brought to you by The Pride Stores and Monster Squad brought to you by Planters also made appearances.



## **BEARS FIT YOUTH CHALLENGE:**

The Bears have launched the Bears Fit Youth Challenge in 15 Waukegan School District 60 elementary schools, which will run now through the end of October. The program is designed to engage youth in four weeks of fitness activities that include essential components such as flexibility, muscular strength, muscular endurance, cardiovascular endurance and nutrition. Students will be encouraged to participate in 60 minutes of moderate to vigorous physical activity a minimum of five times per week, in addition to eating fruits, vegetables and low-fat dairy. Those who complete the challenge each week will earn award certificates and other rewards. The top five schools in student completion percentage will be awarded with a school assembly featuring Staley Da Bear.





## WEEK 5 • AT RAIDERS



## BEARS IN THE COMMUNITY

## MAGELLAN CHAMPION OF THE GAME:

In partnership with Magellan and Bear Necessities, the Bears helped grant the wish of Yusef Hadi-St. John, who was diagnosed with Leukemia in June of 2018. He loves sports, especially football season and the Bears. Yusef and his family attended practice at Halas Hall on Sept. 27

- and the game on Sept. 29 vs. Minnesota; he was recognized on-field as the Magellan Champion of the Game. Last year, when Yusef was in the hospital, he got a boost from the Bears when Mitchel Trubisky, Trey Burton and
- several other members of the team stopped by his room during a hospital visit.



## SYMETRA HEROES IN THE CLASSROOM:

During the 2019 Bears season, 16 exceptional K-12 teachers will be honored through the Symetra Heroes in the Classroom program. As part of the award, the Heroes will win two tickets to a Bears home game, be recognized at Soldier Field and receive a \$2,000 donation for their classroom. Winning teachers so far this year include Jacki Leong from Marvin Camras Children's Engineering School and Ashley Devila from Stevenson Elementary School. Nominate your favorite teacher today at SymetraHeroes.com. Symetra Heroes in the Classroom <sup>®</sup> is presented locally by Arthur J. Gallagher.



## **BEARS SCHOOL OUTREACH**:

Through a partnership with Youth Guidance, Bears players make weekly visits to Chicago Public Schools during the season to speak to, motivate and interact with students who are part of the Becoming A Man<sup>®</sup> and Working On Womanhood programs, which serve 13,000 CPS students. This week, Josh Woods visited with BAM students at Orr Academy High School and Pat O'Donnell visited with WOW students at Senn High School; alumnus Ray McElroy also visited with the BAM students at Kelly High School. Bears School Outreach is brought to you by Olivet Nazarene University.



## **REAL BEARS FANS WEAR PINK:**

2019 "Real Bears Fans Wear Pink" shirts in partnership with Advocate Health Care, Official Health Care Partner of the Chicago Bears, will be available for purchase online at chicagobears.com/pink for \$30 each starting on Tuesday, Sept. 24. This year's shirt is long sleeved and design elements celebrate the centennial season and emphasize wearing pink to message the importance of screening and early detection in fighting breast cancer. Shirts will also be available for purchase at the Sept. 29 and Oct. 20 home games in the Miller Lite Chicago Bears Fan Zone prior to kick-off, at Bears Care tables between Gates 1 and 3 at the Dr Pepper Patio in the South Courtvard, at Sections 101 and 138, and in the United Club. Proceeds benefit Bears Care and help fund local programs which provide care, assistance and support services to breast cancer patients and their families, including helping facilitate timely access to critical breast health services for low-income women.



## BEARS IN THE COMMUNITY

## PNC BANK HOMEROOM HUDDLE:

Alumni Jay Hilgenberg and Israel Idonije read to kids at the at the Paulo Freire Family Center as part of the PNC Bank Homeroom Huddle.

2019 GAME RELEASE





## HIGH SCHOOL COACH AND ALL-STAR OF THE WEEK:

Jordan Lynch of Mount Carmel High School in Chicago, Ill., was named the Chicago Bears High School "Coach of the Week" for Week 4 and quarterback Deontay Bell of Montini Catholic High School in Lombard, Ill., was named the Chicago Bears "High School All-Star." Lynch and the Caravan posted a 17-14 victory vs. Loyola Academy (2-2) on Sept. 20 to remain undefeated this season. Bell, a senior, tallied more than 500 yards in the Broncos 45-35 win vs. St. Rita (1-3) on Sept. 20; he ran for 200-plus yards, including a 76-yard touchdown, and passed for five touchdowns to help Montini overcome a 35-17 deficit in the third quarter. The "Coach of the Week" and "High School All-Stars" programs are brought to you by Athletico Physical Therapy.



## WEEK 5 • AT RAIDERS



## IT RUNS IN THE FAMILY

## THE LONG FAMILY

Bears offensive lineman Kyle Long is the son of Hall of Famer (2000) Howie Long and the middle child of three brothers.

- Howie was a second-round pick for the Oakland Raiders in the 1981 NFL Draft. He joined the Raiders one year after the team won Super Bowl XV. Three years later, in 1983, he helped the team capture another
- Super Bowl title with a 38-9 win over the Washington Redskins in Super Bowl XVIII. He went on to be selected to eight Pro Bowls, the first following the 1983 season. Chris, Kyle's older brother, was a collegiate standout
- at the University of Virginia prior to being selected in the 1st round (No. 2 overall) of the 2008 NFL Draft by the St. Louis Rams. Chris has captured two Super Bowl titles with the New England Patriots (SBLI) and Philadelphia Eagles (SBLII).

## KEVIN GILBRIDE AND KEVIN JR.

- Bears tight ends coach Kevin Gilbride Jr. is the son of New York Guardians (XFL) head coach Kevin Gilbride Sr.
- Gilbride Sr. was also a former San Diego Chargers head coach and New York Giants offensive coordinator. He has more than 20 years of coaching experience in the National Football League and owns a pair of Super Bowl rings with the Giants to highlight that period.



Kevin Gilbride Sr. (left) & Kevin Gilbride Jr. (right)

Howard Jr. the youngest of three brothers, worked in the Oakland Raiders front office as a Player Personnel Assistant for five seasons.



Chris (left) and Kyle (right) Long

#### JAMES AND LESHUN DANIELS

Bears offensive lineman James Daniels is the younger brother of NFL running back LeShun Daniels. Originally signed by the New England Patriots out of the University of Iowa in 2017, LeShun most recently saw action with the Los Angeles Chargers practice squad and eventually the Washington Redskins active roster, appearing in four games in 2017 before his release in March. LeShun is currently a free agent.



LeShun Daniels

## FULLER BROTHERS MAKE HISTORY

Bears defensive back Kyle Fuller is the second-youngest of four brothers to have reached the NFL. Following the 2016 NFL Draft, the Fullers became just the second set of four brothers to reach the NFL in the Super Bowl era, joining the Browners–Ross, Jim, Joey and Keith, who played in the 1970s and '80s.

The oldest of four, Vincent (S), was a fourth-round pick (108th overall) in the 2005 NFL Draft by the Tennessee Titans. Vincent spent the first six years of his career as a safety with Tennessee before playing his final season with the Detroit Lions in 2011.

The second-youngest, Corey (WR), was a sixth-round pick (171st overall) in the 2013 draft by the Detroit Lions. Corey appeared in 28 games in two seasons with Detroit before landing on the Saints practice squad for the 2016-17 seasons. Corey is currently a free agent.

Kendall (DB), a third-round draft choice (84th overall) by the Washington Redskins in 2016, is in his fourth year in the NFL and his second with the Kansas City Chiefs in 2019.

All four brothers attended Virginia Tech University.



Left to Right: Kyle, Kendall, Vincent and Corey Fuller

2019 GAME RELEASE

## IT RUNS IN THE FAMILY


## TREY AND LAWRENCE BURTON

It's easy to see that athletic talent runs in the Burton family. You can trace it back to Lawrence "Larry" Burton, Trey's grandfather, who was drafted into the NFL, held a world record (60-yard dash), and competed in the Olympics.

Lawrence Burton was an All-America wide receiver at Purdue, was the first-round pick of the New Orleans Saints in the 1975 draft (7th overall), decided to go out for track one day in college, and nine months later he was competing for a gold medal in the 1972 Olympics.

Larry appeared in 43 NFL games, logged 808 scrimmage vards and scored seven tpuchdowns.





Trey Burton

Lawrence Burton

### **CALVIN AND RILEY RIDLEY**

In the third round of the 2019 NFL Draft, the Bears selected former Georgia wide receiver Riley Ridley with the 126th overall pick.

Riley is the younger brother of Atlanta Falcons wide receiver Calvin Ridley, who was selected in the first round of the 2018 NFL Draft by the Atlanta Falcons.

Both competed collegiately in the Southeastern Conference with Calvin playing at the University of Alabama (2015-17) while Riley attended the University of Georgia (2016-18).

The two competed against one another in the 2018 National Championship with Alabama earning a 26-23 win over the Bulldogs.



Riley (left) and Calvin (right) following 2018 National Title game.

## JEFF AND JAY RODGERS

Bears defensive line coach, Jay Rodgers, is the older brother of former Bears special teams coordinator Jeff Rodgers, who is currently the special teams coordinator for the Arizona Cardinals.

Jeff has 17 years of coaching experience, including 14 seasons coaching special teams in the NFL with Chicago (2015-17), Denver (2011-14), Carolina (2009-10), and San Francisco (2003-07).

Collectively while overseeing the Bears special teams, KR Deonte Thompson ranked second in the NFL in 2016 in kickoff return yards (804) and Sherrick McManis led the Bears in special teams tackles in each of the past three seasons (2015-17).





Jay Rodgers

Jeff Rodgers

EDDY PINEIRO AND EDDY PINEIRO SR

For Bears kicker Eddy Pineiro, soccer had always been the sport of choice while growing up in the South Florida. Pineiro gravitated to the same sport in which his father had excelled enough to play professionally in for the Ft. Lauderdale Strikers of the North American Soccer League.

Eddy Pineiro Sr. played two seasons with the Strikers, an American professional soccer team based in Fort Lauderdale, Florida, that last played in the North American Soccer League, the second tier of the American soccer pyramid in 2016.

It was Eddy Pineiro Sr. who encouraged his son to give the game of football a try after seeing what a strong leg he had to work with.



Eddy Pineiro and his father, Eddy Pineiro Sr. postgame celebration





Ht: 6-0 Wt: 204 DOB: 6/6/1989 College: Nebraska Bears Season: 3 NFL Season: 9 Acquired: Unrestricted free agent in 2017 (JAX)

DEFENSIVE BACK

PRO CAREER: Appeared in 102 contests with 89 starts over nine seasons for the New York Giants (2011-15), Jacksonville Jaguars (2016) and Chicago Bears (2017-19), ... compiled 439 tackles, 10 interceptions (one returned for TD), 72 pass breakups, 6 forced fumbles, 3 fumble recoveries and 1977, s... won a Super Bowl as a rookie for the New York Giants in 2011.

## CAREER TRANSACTIONS

_	Date	From Team	To Team	Description
	03/14/2018	Chicago Bears	Chicago Bears	re-signed/unrest FA (Three-year contract (through 2020))
	03/14/2018	Chicago Bears	Chicago Bears	Declared Free Agent
/	03/10/2017	Jacksonville Jaguars	Chicago Bears	signed/unrest FA (One-year contract (through 2017))
	03/09/2017	Jacksonville Jaguars	Jacksonville Jaguars	Declared Free Agent
/	03/11/2016	New York Giants	Jacksonville Jaguars	signed/unrest FA (One-year contract (through 2016))
/	03/09/2016	New York Giants	New York Giants	Declared Free Agent
/	05/01/2014	New York Giants	New York Giants	team exercises option (Fifth-year option on rookie contract)
	08/04/2011	New York Giants	New York Giants	signed/draft choice (Four-year contract (fifth-year option))

**2019 SEASON:** Started four games, recording 15 tackles, four passes defensed and one forced fumble.

	/		_ /					
2019	CHICAGO	)/BEARS	5 /					
Date	Opp. /	Tk/s-S	Sk-YL	INT-Yds	PD	FF	FR	TFL
9/5*	GB /	/3-2	/0-0	0-0	2	0	0	0
9/15*	at DEN	/ 7-5 /	0-0	0-0	0	0	0	0
9/23*	at WAS	3-3/	0-0	0-0	1	0	0	0
9/29*	/min/	2-/2	0-0	0-0	1	1	0	0
10/6/	at ØAK							
10/20	ŅÓ	/						
10/27	/LAC	/						
/11/3	at PHI							
11/10	DET/							
11//17	at LAR							
1/24	ŊÝG							
/11/28	/at DET							
12/5	DAL							
12/15	at GB							
12/22	KC							
12/29	at MIN							
Totals		15-12	0-0	0-0	4	1	0	0
/								



## PRINCE AMUKAMARA'S CAREER STATISTICS

					Т	ackle	s			Inte	rcepti	ons		F	umble	es	Mis	ic.
Year	Team	GP	GS	Tot	S	Α	Sk	Yds	No		Lg	TD	PD	FF	FR	Yds	TFL	STT
2011	N.Y. Giants	7	0	14	12	2	0.0	0.0	1	0	Ō	0	3	0	1	0	0.0	0
2012	N.Y. Giants	13	11	59	45	14	0.0	0.0	1	0	0	0	6	0	0	0	1.0	0
2013	N.Y. Giants	16	16	83	72	11	0.0	0.0	1	-4	-4	0	14	2	0	0	4.0	0
2014	N.Y. Giants	8	8	46	37	9	0.0	0.0	3	66	38	0	11	0	0	0	0.0	0
2015	N.Y. Giants	11	10	63	55	8	0.0	0.0	1	6	6	0	9	1	1	0	1.0	0
2016	Jacksonville	14	12	49	46	З	0.0	0.0	0	0	0	0	5	0	0	0	1.0	0
2017	Chicago	14	12	48	45	З	0.0	0.0	0	0	-	0	7	0	1	0	0.0	0
2018	Chicago	15	15	66	58	8	0.0	0.0	3	58	49t	1	11	2	2	0	3.0	0
2019	Chicago	4	4	15	12	3	0.0	0.0	0	0	-	0	4	1	0	0	0.0	0
NFL t	otals	102	88	439	386	53	0.0	0.0	10	126	49t	1	72	6	5	0	10.0	0
POST	SEASON																	
					T	ackle	S			Inte	rcepti	ons		F	umble	25	Mis	iC.
Year	Team	GP	GS	Tot	S	Α	Sk	Yds	No	Yds	Lg	TD	PD	FF	FR	Yds	TFL	STT
2011	N.Y. Giants	4	0	3	2	1	0.0	0.0	0	0	-	0	0	0	0	0	0.0	0
2018	Chicago	1	1	0	0	0	0.0	0.0	0	0	-	0	1	0	0	0	0.0	0
SEAS	ON / CAREER /	PLAYOFF	HIGH	s														
		2	019						Ca	reer						Play	off	
Tackl	es	7,	at DE	N (9/15	)				10,	twice						2, vs	. ATL (1	1/8/12
	es For Loss																	
Inter	eptions	N	ono						1 1	0 time	20					Non	<b>`</b>	



**DEFENSIVE LINE** 

// //

.PRO CAREER: Spent 2018 season on Bears practice squad... appeared in two games, recording one tackle.

CAREER TRA	NSACTIONS:		
Date	From Team	To Team	Description
01/08/2019	Chicago Bears	Chicago Bears	signed
_09/02/2018	Chicago Bears	Chicago Bears	pract. squad add
09/01/2018	Chicago Bears	Chicago Bears	cut
05/11/2018	Chicago Bears	Chicago Bears	signed)
/ //	· /		

**2019 SEASON:** Inactive for Week 1, waived and added to practice squad during Week 2... appeared in two games as a reserve, recording one tackle.

		/	1/					
2019 C	HICAGO	BEARS	Χ					
Date	Opp./	Tkls-S	Sk-YL	INT-Yds	PD	FF	FR	TFL
9/5	∕GB∕		>	INACTIVE				
9/15 /	at DEN		PR/	CTICE SQU	JAD			
9/2,3 /	at WAS	/0-0/	0-0/	0-0	0	0	0	0
9/29	MIN	/ 1-1/	070	0-0	0	0	0	0
/10/6	at OAK		/					
10/20	NO /	/	/					
10/27	LĄĆ /	/ /						
11/3	at PHI							
11/10 /	DET	/						
11/17/	at LAR	/						
11/24	ŅÝG	/						
11/28	at DET /	/						
/12/5 /	DAL /							
12/15	at GØ							
12/22	кс/							
1/2/29	at MIN							
/Totals	/	1-1	0-0	0-0	0	0	0	0
/ /								







**BRAUNECKER** 

Ht: 6-4Wt: 252DOB: 2/7/1994College: HarvardBears Season: 4NFL Season: 4Acquired: Undrafted FA in 2016

## TIGHT END

**PRO CAREER:** In his fourth professional campaign, has appeared in in 40 contests with 4 starts, recording 9 receptions for 107 yards (11.9 avg) ... adds 11 STTs.

### **CAREER TRANSACTIONS:**

	Date	From Team	To Team	Description
	03/11/2019	Chicago Bears	Chicago Bears	re-signed (Two-year contract (through 2020))
٠	11/07/2017	Chicago Bears	Chicago Bears	active/prac. squad
	09/04/2017	Chicago Bears	Chicago Bears	pract. squad add
	09/03/2017	Chicago Bears	Chicago Bears	cut
	10/01/2016	Chicago Bears	Chicago Bears	active/prac. squad
	09/04/2016	Chicago Bears	Chicago Bears	pract. squad add
	09/03/2016	Chicago Bears	Chicago Bears	cut
	05/06/2016	Chicago Bears	Chicago Bears	signed


**2019 SEASON:** Appeared in four games, catching 2 passes for 24 yards.

#### **2019 CHICAGO BEARS**

Date	Opp.	Rec	Yds	Avg	Lg	TD
9/5	GB	0	0	0.0	-	0
9/15	at DEN	2	24	12.0	18	0
9/23	at WAS	0	0	0.0	-	0
9/29	MIN	0	0	0.0	-	0
10/6	at OAK					
10/20	NO					
10/27	LAC					
11/3	at PHI					
11/10	DET					
11/17	at LAR					
11/24	NYG					
11/28	at DET					
12/5	DAL					
12/15	at GB					
12/22	KC					
12/29	at MIN					
Totals		2	24	12.0	18	0

## **BEN BRAUNECKER'S CAREER STATISTICS**

Year	Team	GP-GS	Rec	Yds	Avg	Lg	TD
2016	Chicago	13-2	4	41	10.3	14	0
2017	Chicago	8-0	0	0	0.0	-	0
018	Chicago	15-2	3	42	14.0	20	0
2019	Chicago	4-0	2	24	12.0	18	0
<b>Totals</b>		40-4	9	107	11.9	20	0
POSTSE	ASON						
/ear	Team	GP-GS	Rec	Yds	Avg	Lg	T
2018	Chicago	1-1	2	15	7.5	9	0
	NAL STATS: Speci / CAREER / PLAY	al Teams Tackles - 'OFF HIGHS	<b>11:</b> 2016 (4), 201	9 (4), 2018 (3).			
		2019		Career		Playo	off
Receptio	ns	2, at DEN (9/	15)	2, twice		2, vs.	PHI (1/6/1
Receivin	g Yards	24, at DEN (9	/15)	Same		15, vs.	PHI (1/6/1
Longest	Reception	18, at DEN (9	/15)	20, vs. DET (11/1	1/18)	9, vs.	PHI (1/6/1
Deceivin	a TDe	None		Nono		Nono	



Ht: 6-3 DOB: 10/29/1991 Bears Season: 2 Bears Season: 2 Bears Season: 6

Acquired: Unrestricted free agent in 2018 (PHI)

## **TIGHT END**

**PRO CAREER:** Has appeared in 80 games with 24 starts over six seasons with the Philadelphia Eagles (2014-17) and Chicago Bears (2018-19), recording 125 receptions for 1,239 yards (9.9 avg) and 12 touchdowns ... adds 5 career carries for 10 yards (2.0 avg)...15 passing for 1 touchdown, which came in Super Bowl LII on a pass to QB Nick Foles ... set career-highs in receptions (54), receiving yards (569) and receiving touchdowns (6) in 2018.

## CAREER TRANSACTIONS

>	Date	From Team	To Team	Description
	03/14/2018	Philadelphia Eagles	Chicago Bears	signed/unrest FA (Four-year contract (through 2021))
_	03/14/2018	Philadelphia Eagles	Philadelphia Eagles	Declared Free Agent
/	04/03/2017	Philadelphia Eagles	Philadelphia Eagles	re-signed/rest FA (One-year tender (through 2017))
	03/09/2017	Philadelphia Eagles	Philadelphia Eagles	Restricted Free Agent
/	05/10/2014	Philadelphia Eagles	Philadelphia Eagles	signed

**2019 SEASON:** Started three games, catching eight passes for 61 yards... inactive for Week 1.

	//					
2019 CHIC	AGO BEAR	5	>			
Date	Орр. /	Rec	Yds	Avg	Lg	TD
9/5 /	GB /	/ INA	CTIVE			
9/15*	at DEN /	2/	5	2.5	5	0
9/123*	at WAS /	4⁄	20	5.0	11	0
9/29*	M/N /	/2	16	8.0	11	0
/10/6	∕at OA⁄K	/				
10/20 /	NO/	/				
10/27 /	LAC /					
11/3 /	at PHI					
11/10/	DET /					
11/17	at LA⁄R					
11/24 /	NYØ					
/11/28/	at DET					
12/5	,ÓAL					
12/15	at GB					
1/2/22 /	KC					
/12/29 /	at MIN					
Totals		8	41	5.1	11	0
/						

\*Denotes Game Started

## TREY BURTON'S CAREER STATISTICS

Year	Team	GP-GS	Rec	Yds	Avg	Lg	TD
2014	Philadelphia	15-0	0	0	0.0	-	0
2015	Philadelphia	16-0	3	54	18.0	43	0
2016	Philadelphia	15-4	37	327	8.8	32	1
2017	Philadelphia	15-1	23	248	10.8	27t	5
2018	Chicago	16-16	54	569	10.5	47	6
2019	Chicago	3-3	8	41	5.1	11	0
NFL Tota	ls	80-24	125	1,239	9.9	47	12
POSTSE	ASON						
Year	Team	GP-GS	Rec	Yds	Avg	Lg	TD
2017	Philadelphia	3-0	1	12	12.0	12	0
	NAL STATS: Passing: / CAREER / PLAYOF		1downs (2/4/18	vs NE, Super Bowl	LII)		
JEASON	/ CARLER / FLATO	2019		Career		Playoff	
Receptio	ns	4, at WAS (9)	/23)	9, vs. NE (10/21/1	18)		I (1/21/18
	g Yards						







25 BUSH

 Ht: 6-0
 Wt: 205

 DOB: 8/14/1993
 College: Miami (Fla.)

 Bears Season: 4
 NFL Season: 4

 Acquired: 4th round of the 2016 draft (124th overall)

## **DEFENSIVE BACK**

**PRO CAREER:** In his fourth NFL season, has appeared in 43 games with 8 starts for the Bears ... owns 31 tackles, 1 sack, 1 tackle for loss, 2 pass breakups and 6 STTs ... made three tackles in Wild Card playoff game vs. PHI (1/6/19).

## CAREER TRANSACTIONS:

Date	From Team	To Team	Description
05/09/2016	Chicago Bears	Chicago Bears	signed/draft choice (Four-year contract (through 2019))

2019 SEASON: Appeared in four games as a reserve, recording one tackle, one pass defense and 1 STT.


2019 CHICAGO BEARS													
Date	Opp.	Tkls-S	Sk-YL	INT-Yds	PD	FF	FR	TFL					
9/5	GB	0-0	0-0	0-0	0	0	0	0					
9/15	at DEN	0-0	0-0	0-0	1	0	0	0					
9/23	at WAS	1-1	0-0	0-0	0	0	0	0					
9/29	MIN	0-0	0-0	0-0	0	0	0	0					
10/6	at OAK												
10/20	NO												
10/27	LAC												
11/3	at PHI												
11/10	DET												
11/17	at LAR												
11/24	NYG												
11/28	at DET												
12/5	DAL												
12/15	at GB												
12/22	KC												
12/29	at MIN												
Totals		1-1	0-0	0-0	1	0	0	0					

\*Denotes Game Started

## **DEON BUSH'S CAREER STATISTICS**

					т	ackle	S			Inter	cepti	ons		F	umble	es	Mis	5C.
ar 1	「eam	GP	GS	Tot	S	Α	Sk	Yds	No	Yds	Ĺg	TD	PD	FF	FR	Yds	TFL	STT
16 (	hicago	11	6	21	16	5	0.0	0.0	0	0	-	0	1	0	0	0	0.0	1
17 (	hicago	13	0	3	1	2	0.0	0.0	0	0	-	0	0	0	0	0	0.0	3
18 (	hicago	15	2	6	6	0	1.0	7.0	0	0	-	0	0	0	0	0	1.0	1
19 (	hicago	4	0	1	1	0	0.0	0.0	0	0	-	0	1	0	0	0	0.0	1
L tota	als	43	8	31	24	7	1.0	7.0	0	0	-	0	2	0	0	0	1.0	6
					Т	ackle	S			Inter	cepti	ons		Fi	umble	es	Mis	5C.
ar 1	[eam	GP	GS	Tot	S	Α	Sk	Yds	No	Yds	Lg	TD	PD	FF	FR	Yds	TFL	STT
18 (	hicago	1	1	3	3	0	0.0	0.0	0	0	-	0	0	0	0	0	0.0	0
ASON	/ CAREER	/ PLAYOF	F HIGH	IS														
			2019	-				-	reer						voff			
	hicago I <b>/ CAREER</b> ,	1 / <b>PLAYOF</b>	F HIGH	5	3	0	0.0			0	-	0	0			0		0.0

$\langle \rangle$			
7			
XV	7	0	
IV	$\sim$	x	ч.
N	///	-	-



H: 6-1 Wt: 208 DOB: 12/21/1992 College: Alabama Bears Season: 1 NFL Season: 6 Acquired: Unrestricted free agent in 2019 (WAS)

J

J

DEFENSIVE BACK

**PRO CAREER** Has appeared in 84 games with 78 starts over six seasons with the Green Bay Packers (2015-18), Washington Redskins (2018) and Chicago Bears (2019), posting 459 tackles (368 solo), 30 passes defensed, 16 interceptions (one returned for touchdown), 5.5 sacks, four forced fumbles and three fumble recoveries ... his 15 interceptions since 2015 are tied for the second most in the NFL among safeties behind Reggie Nelson (16) ... also owns an additional three interceptions through seven postseason contests ... selected to the Pro Bowl in 2016 after co-Jeading all NFC safeties in interceptions (5)... has three career multi-interception games.

HONORS & AWARDS: 2014: NFL All-Rookie Team (PFWA), 2016: Pro Bowl selection.

## CAREER TRANSACTIONS:

Date From Team To Team Description	
03/14/2019 Washington Redskins Chicago Bears signed/unrest	t FA (One-year contract (through 2019))
03/13/2019 Washington Redskins Washington Redskins Declared Free	Agent
10/30/2018 Green Bay Packers Washington Redskins traded (for 20	19 4th-round draft pick)
05/01/2017 Green Bay Packers Green Bay Packers team exercise	es option (Fifth-year option on rookie contract)
05/30/2014 Green Bay Packers Green Bay Packers signed/draft c	choice (Four-year contract (fifth-year option))

2019 SEASON: Started four games, recording 21 tackles, two interceptions (one returned for touchdown), two passes defensed and one fumble recovery.

TFL

#### 2019 CHICAGO BEARS Date Opp. Tkis-S Sk-YL INT-Yds PD


	9/5*	GB /	5-5	0-0	0-0	0	0	0	0
	9/15*	at DڃN	3/3	0-0	0-0	0	0	0	0
	9/23*	at/WAS	/9-7	0-0	2-96	2	0	0	0
	9/⁄29*	MIN ,	4-4	0-0	0-0	0	0	1	0
	/10/6 /	at OAK/							
/	10/20	NO /							
	10/27	LAÇ⁄							
	11//3	at/PHI							
	/11/10	ØET							
/	11/17 /	at LAR							
	11/24/	NYG							
	11/2/8	at DET							
	12/5	DAL							
	1/2/15	at GB							
/	12/22	КС							
	12/29	at MIN							
	Totals		21-19	0-0	2-96	2	0	1	0



## HA HA CLINTON-DIX'S CAREER STATISTICS

				Та	ckles				Inter	cepti	ons		F	umbl	es	Mis	5C.
Year Team	GP	GS	Tot	S	Α	Sk	Yds	No	Yds	Ĺg	TD	PD	FF	FR	Yds	TFL	STT
2014 Green Bay	16	10	89	62	27	1.0	0	1	9	9	0	6	0	1	0	1	0
2015 Green Bay	16	16	99	82	17	3.0	14	2	2	2	0	3	1	0	0	3	0
2016 Green Bay	16	16	79	61	18	0.5	З	5	75	27	0	7	1	0	0	1	0
2017 Green Bay	16	16	79	65	14	0.0	0	3	5	З	0	6	0	0	0	2	0
2018 GB/WAS	16	16	92	79	13	1.0	5	3	25	24	0	6	2	1	0	1	0
2019 Chicago	4	4	21	19	2	0.0	0	2	96	59	1	2	0	1	0	0	0
NFL totals	84	78	459	368	91	5.5	22	16	212	27	1	30	4	3	0	8	0
POSTSEASON																	
Tacki											Fumbles			Misc.			
Year Team	GP	GS	Tot	S	Α	Sk	Yds	No	Yds	Lg	TD	PD	FF	FR	Yds	TFL	STT
2014 GB	2	2	11	8	3	0.0	0.0	2	48	26	0	3	0	0	0	0	0
2015 GB	2	2	8	5	З	0.0	0.0	1	0	0	0	4	0	0	0	0	0
2016 GB	3	3	11	11	0	0.0	0.0	0	0	0	0	4	0	0	0	1	0
Playoff totals	7	7	30	24	6	0.0	0.0	3	48	26	0	11	0	0	0	1	0
SEASON / CAREER /	PLAYOF		S														
		2019						reer						yoff			
Tackles																	
Solos																	
Tackles for Loss		None					1,	eight	times				1, a	t ATL	(1/22/	17)	
Interceptions		7 -+	MAC /	1/221			2	+ le e .e	+!				2 -	+ CEA	11/10/	10	

#### H 上吊头巨家 医门口房吊户杆



Wt: 181 DOB: 7/26/1995 College: North Carolina A&T NFL Season: 3 Bears Season: 3 Acquired: 4th round of the 2017 draft (119th overall)

RUNNING BACK

Ht: 5-6

PRO CAREER: Soming off a Pro Bowl season as a return specialist while also being named an Associated Press All-Pro ... has appeared in 36 career games (14 starts), rushing for 841 yards on 199 carries (4.2 avg) and five touchdowns ... adds 138 receptions for 1167 yards (8.5 avg) and 7 touchdowns ... also has 2 passing touchdowns in his career ... threw a 21-yard touchdown at BAL (10/15/17), becoming shortest player since 1934 to throw an NFL touchdown pass, and threw the game-tying one-yard touchdown to Anthony Miller as time expired at NYG (12/2/18) to force overtime ... adds 69 punt returns for 745 yards (10.8 avg) and 1 touchdown and 28 kickoff returns for 605 yards (21.6 avg) ... set a franchise record for all-purpose yards in a rookie debut (158) vs. ATL (9/17) ... became the first NFL rookie to record a rushing, receiving, passing and punt return touchdown since Gale Sayers in 1965 ... his 53 receptions in 2017 were the third most for a rookie in franchise history ... caught three passes for 27 yards in his first playoff appearance (X/6/19)... recorded a reception in all 36 career games, which ranks second in the NFL among active running backs.

HONOR'S & AWARDS: 2017: Brian Piccolo Award. 2018: Pro Bowl selection, AP All-Pro, Sporting News All-Pro, PFWA All-NFL.

CAREER TRANSACTIONS:			
Date / From Team	To Team	Description	
05/11/2017 Chicago Bears	Chicago Bears	signed/draft choice (Four-year contract (through 2020))	

2019 SEASON: Appeared in four games (three starts), rushing 13 times for 27 yards and adding 14 receptions for 89 yards and one touchdown.

2019 0	2019 CHIĆAGO BEARS													
Date	<u> </u>	Rush	Yards	Avg.	Lg	TD	Rec.	Yards	Avg.	Lg	TD			
/9/5*/	G/B	0	0	0.0	-	0	8	49	6.1	9	0			
9/15	at DEN	4	18	4.5	9	0	2	7	3.5	16	0			
9/⁄23*	/ at WAS	4	-2	-0.5	1	0	2	26	13.0	24	0			
Ø/29*	/ MIN	5	11	2.2	6	0	2	7	3.5	10t	1			
/10/6	/ at OAK													
/ 10/20	NO													
10/27	LAC													
11/3	at PHI													
<i>1</i> 1/10	DET													
/11/17	at LAR													
11/24	NYG													
11/28	at DET													
12/5	DAL													
12/15	at GB													
12/22	KC													
<u>12/29</u>	at MIN													
Totals	5	13	27	2.1	9	0	14	89	6.4	24	1			



## TARIK COHEN'S CAREER STATISTICS

Year	Team	GP-GS	Rush	Yds	Avg	Lg	TD	Rec	Yds	Avg	g Lg	TD	
2017	Chicago	16-4	87	370	4.3	46	2	53	353	6.7	70	1	
2018	Chicago	16-7	99	444	4.5	32	3	71	725	10.2	2 70t	5	
2019	Chicago	4-3	13	27	2.1	9	0	14	89	6.4	16	1	
NFL to	tals	36-14	199	841	4.2	46	5	138	1,167	8.5	70	7	
ADDITI	IONAL STATS: F	assing: 2-3,	22 yards, 7	2 touchdov	wns (201	7 at BAI	_, 2018 a	t NYG).					
<b>/</b> ear	Team	KR	Yds	Avg	LG	TD		PR	FC	Yds	Avg	Lg	TD
2017	Chicago	26	583	22.4	46	0		29	15	272	9.4	61t	1
2018	Chicago	1	22	22.0	22	0		33	21	411	12.5	44	0
2019	Chicago	0	0	0.0	-	0		7	10	62	8.9	16	0
NFL to	tals	27	605	22.4	46	0		69	46	745	10.8	61t	1
POSTS	EASON												
Year	Team	GP-GS	Rush	Yds	Avg	Lg	TD	Rec	Yds	Avg	g Lg	TD	
2018	Chicago	1-0	1	0	0.0	0	0	3	27	9.0	19	0	
Year	Team	KR			LG	TD		PR	FC	Yds	Avg	Lg	TD
ICui			1 35	35.0	35	0		0	4	0	0.0	-	0
	Chicago				30	U		U	4	U	0.0	-	υ
2018	Chicago	PLAYOFF HI					Cai	reer				Playo	ff
2018 SEASO	5	PLAYOFF HI	GHS 2019	9					0/15/17)				
2018 SEASO Rushes	N / CAREER /	PLAYOFF HI	GHS 2019	<b>9</b> s. MIN (9/2	,		14,	at BAL (1				1, vs. P	
2018 SEASO Rushes Rushin	<u>N / CAREER /</u> s	PLAYOFF HI	<b>GHS</b> <b>2019</b> 5, vs	<b>9</b> 's. MIN (9/3 at DEN (9/	, /15)		14, 80,	at BAL (1 , at CIN (12	2/10/17)			1, vs. P None	
2018 SEASO Rushes Rushin Longes	N / CAREER / s	PLAYOFF HI	GHS 2019 5, vs 18, a 9, a	<b>9</b> s. MIN (9/3 at DEN (9/ t DEN (9/1	/15) 15)		14, 80, 46,	at BAL (1 , at CIN (12 , vs. ATL (	2/10/17) 9/10/17)	) )		1, vs. P None None	
2018 SEASO Rushes Rushin Longes Rushin	N / CAREER / s ng Yards st Run	PLAYOFF HI	GHS 2019 5, v: 	9 s. MIN (9/: at DEN (9/ t DEN (9/1 ne	/15) 15)		14, 80, 46, 1, t	, at BAL (1) , at CIN (12 , vs. ATL ( three time	2/10/17) 9/10/17) s	))		1, vs. P None None None	HI (1/6/
2018 SEASO Rushes Rushin Longes Rushin Recept	N / CAREER / s 19 Yards 19 TDs	PLAYOFF HI	GHS 2019 5, v: 18, a 9, a Non 8, v:	9 s. MIN (9/2 at DEN (9/1 t DEN (9/1 ne rs. GB (9/5)	/15) 15)		14, 80, 46, 1, t 12,	, at BAL (1) , at CIN (1) , vs. ATL ( three time at NYG (1)	2/10/17) 9/10/17) s 2/2/18)	)		1, vs. P None None None 3, vs. P	HI (1/6/ HI (1/6/
2018 SEASO Rushes Rushin Longes Rushin Recept Receivi	N / CAREER / s 1g Yards 5t Run 1g TDs tions	PLAYOFF HI	GHS 2019 5, v: 	9 s. MIN (9/: at DEN (9/ t DEN (9/1 ne rs. GB (9/5) vs. GB (9/5)	/15) 15) ) 5)		14, 80, 46, 1, t 12, 126	, at BAL (1) , at CIN (1) , vs. ATL ( three time at NYG (1) 5, at NYG (	2/10/17) 9/10/17) s 2/2/18) (12/2/18)	)		1, vs. P None None None 3, vs. P 27, vs. I	HI (1/6/ HI (1/6, PHI (1/6



COWARD

Ht:6-5Wt:326DOB:11/6/1994College:Old DominionBearsSeason:2NFL Season:2Acquired:Undrafted free agent in 2017

**OFFENSIVE LINE** 

**PRO CAREER:** Appeared in one game as a rookie as a defensive lineman in 2017 after being called up from the practice squad ... made the transition from defensive line to offensive line during the 2018 offseason.

	CAREER TRAN	SACTIONS:	
	Date	From Team	То
	04/05/2019	Chicago Bears	Ch
$\geq$	12/09/2017	Chicago Bears 🦯	Ch
	09/03/2017	Chicago Bears	Ch
_	09/02/2017	Chicago Bears	Ch
	05/11/2017	Chicago Bears	Ch

To Team Chicago Bears Chicago Bears Chicago Bears Chicago Bears Chicago Bears Chicago Bears Description re-signed/excl. FA (One-year tender (through 2019)) active/prac. squad pract. squad add cut signed

2019 SEASON: Appeared in two games as a reserve... Inactive for Weeks 1 and 2.

## RASHAAD COWARD'S CAREER STATISTICS

REGULAR SEASON

GAMES PLAYED-STARTED - 3-0: 2017 CHI (1-0). 2018 CHI (0-0), 2019 CHI (2-0).









 Ht: 6-0
 Wt: 225

 DOB: 10/7/1986
 College: Missouri

 Bears Season: 2
 NFL Season: 11

 Acquired: Unrestricted FA in 2018 (NO)

**QUARTERBACK** 

**PRO CAREER:** Completed 126-of-184 passes (68.5 percent) for 1,190 yards, 5 touchdowns and 3 interceptions in 63 games with 4 starts over 10 seasons with the New Orleans Saints (2010-12, 2017), Kansas City Chiefs (2013-15), Philadelphia Eagles (2016) and Chicago Bears (2018-19) ... adds 100 rushing yards on 49 attempts.

### CAREER TRANSACTIONS:

	Date	From Team	To Team	Description
	03/14/2018	New Orleans Saints	Chicago Bears	signed/unrest FA (Two-year contract (through 2019))
	03/14/2018	New Orleans Saints	New Orleans Saints	Declared Free Agent
	03/29/2017	Philadelphia Eagles	New Orleans Saints	signed (One-year contract (through 2017))
	03/13/2017	Philadelphia Eagles	Philadelphia Eagles	cut
*	03/10/2016	Kansas City Chiefs	Philadelphia Eagles	signed/unrest FA (Three-year contract (through 2018))
	03/09/2016	Kansas City Chiefs	Kansas City Chiefs	Declared Free Agent
	03/13/2013	New Orleans Saints	Kansas City Chiefs	signed/unrest FA (Three-year contract (through 2015))
	03/12/2013	New Orleans Saints	New Orleans Saints	Declared Free Agent
•	03/12/2012	New Orleans Saints	New Orleans Saints	re-signed (One-year extension (through 2012))
	01/02/2010	New Orleans Saints	New Orleans Saints	active/prac. squad
	12/11/2009	New Orleans Saints	New Orleans Saints	pract. squad add
	12/09/2009	New Orleans Saints	New Orleans Saints	pract. squad del
	11/20/2009	New Orleans Saints	New Orleans Saints	pract. squad add
*	11/17/2009	New Orleans Saints	New Orleans Saints	cut
	10/16/2009	New Orleans Saints	New Orleans Saints	re-signed
	10/12/2009	New Orleans Saints	New Orleans Saints	cut
	09/26/2009	New Orleans Saints	New Orleans Saints	active/prac. squad
*	09/06/2009	Washington Redskins	New Orleans Saints	pract. squad add

**2019 SEASON:** Appeared in one game, completing 22-30 passes for 195 yards and one touchdown (101.4 rating)... Active, but did not play in Weeks 1-3.


Ť	2019 CH	HICAGO	BEARS									
	Date	W/L	Opp.	Att	Cmp	Yds	Pct.	TD	INT	Lg	Sk/Lst	Rtg
	9/5	L	GB			DID	NOT PLAY					
	9/15	W	at DEN			DID	NOT PLAY					
	9/23	W	at WAS			DID	NOT PLAY					
*	9/29	W	MIN	30	22	195	73.3	1	0	37	1/7	101.4
	10/6		at OAK									
	10/20		NO									
	10/27		LAC									
	11/3		at PHI									
*	11/10		DET									
	11/17		at LAR									
	11/24		NYG									
	11/28		at DET									
	12/5		DAL									
	12/15		at GB									
÷	12/22		КС									
	12/29		at MIN									
	Totals			30	22	195	73.3	1	0	37	1/7	101.4

	AR SEASON			<u> </u>								
	Team	GP-GS	Att	Cmp	Pct	Yds	Yds/Att	TD	Int	Lg	Sk-Yds	Rating
	New Orleans	13-0	3	2	66.7	16	5.3	0	0	9	1-10	79.9
	New Orleans	16-0	5	4	80.0	29	5.8	0	0	14	0-0	90.8
	New Orleans	16-0	11	1	100.0	10	10.0	0	0	10	0-0	108.3
	Kansas City	5-1	38	25	65.8	248	6.5	1	1	48	2-11	81.9
	Kansas City	3-1	28	16	57.1	157	5.6	0	0	30	4-17	73.1
	Kansas City	2-0	2	2	100.0	4	2.0	0	0	6	0-0	79.2
	Philadelphia	1-0	1	1	100.0	16	16.0	0	0	16	0-0	118.8
	New Orleans	1-0	0	0		0		0	0	-	0-0	
	Chicago	5-2	76	53	69.7	515	6.8	3	2	46	9-40	90.6
	Chicago	1-0	30	22	73.3	195	6.5	1	0	37	1-7	101.4
NFL to	otals d as Starter: 2-2 (.	63-4	184	126	68.5	1,190	6.5	5	3	48	17-85	88.4
2010	New Orleans New Orleans	3	16 -3	8.0 -1.0	16 -1	0 0						
2012 2013 2014 2017	New Orleans Kansas City Kansas City New Orleans	3 14 4 3	17 52 15 -2	5.7 3.7 3.8 -0.7	19 29 9 0	0 0 0 0						
2012 2013 2014	Kansas City Kansas City	14 4	52 15	3.7 3.8	29 9	0						
2012 2013 2014 2017	Kansas City Kansas City New Orleans	14 4 3	52 15 -2	3.7 3.8 -0.7	29 9 0	0 0 0						
2012 2013 2014 2017 2018	Kansas City Kansas City New Orleans Chicago Chicago	14 4 3 13	52 15 -2 3	3.7 3.8 -0.7 0.2	29 9 0 4	0 0 0 0						
2012 2013 2014 2017 2018 2019 NFL te	Kansas City Kansas City New Orleans Chicago Chicago	14 4 3 13 5 49	52 15 -2 3 4 <b>100</b> 5HS	3.7 3.8 -0.7 0.2 0.8	29 9 0 4 4	0 0 0 0 0						
2012 2013 2014 2017 2018 2019 NFL to SEASC	Kansas City Kansas City New Orleans Chicago Chicago otals	14 4 3 13 5 49 LAYOFF HII 20	52 15 -2 3 4 100 5HS	3.7 3.8 -0.7 0.2 0.8 <b>2.0</b>	29 9 4 4 <b>29</b>	0 0 0 0 0 0 0 0		(10)		Playoft	F	
2012 2013 2014 2017 2018 2019 NFL to SEASC Attern	Kansas Elty Kansas Elty New Orleans Chicago Chicago otals DN / CAREER / Pl Inpts	14 4 3 13 5 49 LAYOFF HI0 20 	52 15 -2 3 4 100 5HS 19 vs. MIN	3.7 3.8 -0.7 0.2 0.8 <b>2.0</b> (9/29)	29 9 0 4 29	0 0 0 0 0 0 0 0 0 0 0 0 0 0 0 0 0 0 0	: NYG (12/2,			None	F	
2012 2013 2014 2017 2018 2019 NFL to SEASC Attem Comp	Kansas Eity Kansas Eity New Orleans Chicago Chicago otals DN / CAREER / Pl Ipts	14 4 3 13 5 49 LAYOFF HIO 20 	52 15 -2 3 4 100 5HS 19 vs. MIN vs. MIN	3.7 3.8 -0.7 0.2 0.8 <b>2.0</b> (9/29) (9/29)	29 9 0 4 4 <b>29</b>	0 0 0 0 0 0 0 0 0 0 0 0 0 0 0 0 0 0 0	: NYG (12/2, DET (11/22	/18)		None None	F	
2012 2013 2014 2017 2018 2019 NFL to SEASC Attem Compl Passir	Kansas Eity Kansas Eity New Orleans Chicago Chicago otals DN / CAREER / Pl Ipts	14 4 3 13 5 49 LAVOFF HIG 20 	52 15 -2 3 4 100 5HS 19 vs. MIN vs. MIN vs. MIN vs. MIN	3.7 3.8 -0.7 0.2 0.8 <b>2.0</b> (9/29) (9/29)	29 9 0 4 29	0 0 0 0 0 0 0 0 0 0 0 0 0 0 0 0 0 0 0	: NYG (12/2) : DET (11/22 at NYG (12/2	/18) 2/18)		None None None	F	

BEARS







**DAMES DANIELS** 

Ht: 6-4Wt: 295DOB: 9/13/1997College: IowaBears Season: 2NFL Season: 2Acquired: 2nd round of 2018 draft (39th overall)

## OFFENSIVE LINE

**PRO CAREER:** Enters second season after being drafted in the 2nd round (39th overall) in the 2018 draft ... appeared in 19 games (14 starts- 10 at LG, 4 at C) ... started Wild Card Playoff Game vs. PHI (1/6/19).

HONORS AND AWARDS: 2018- All-Rookie team (ESPN.com).

#### CAREER TRANSACTIONS:

.


Date	From Team	To Team	Description
05/10/2018	Chicago Bears	Chicago Bears	signed/draft choice (Four-year contract (through 2021))

2019 SEASON: Started four games at center.

## **JAMES DANIELS' NFL STATISTICS**

GAMES PLAYED-STARTED - 20-14: 2018 CHI (16-10), 2019 CHI (4-4)





Wt: 217 DOB: 2/19/1993 College: South Carolina Bears Season: 1 NFL Season: 5 Acquired: Unrestricted FA in 2019 (SEA)

#### NING D BACK

Ht: 5-9

**PRO CAREER:** Has appeared in 38 games with 10 starts over five seasons with the San Francisco 49ers (2015-16), Seattle Seahawks (2017-18) and Chicago Bears (2019) ... has rushed for 884 yards on 243 attempts (3.6 avg.) with five touchdowns and adding 425 receiv-ing yards on 65 receptions (6.5 avg.) with a score.

CAREER TRA	NSACTIONS:		
Date	From Team	To Team	Description
03/13/2019	Seattle Seahawks	Chicago Bears	signed/unrest FA (Two-year contract (through 2020))
03/13/2019	Seattle Seahawks /	Seattle Seahawks	Declared Free Agent
03/22/2018	Seattle Seahawks	Seattle Seahawks	re-signed/unrest FA (One-year contract (through 2018))
03/14/2018	Seattle Seahawks	Seattle Seahawks	Declared Free Agent
11/14/2017	Seattle Seahawks	Seattle Seahawks	active/prac. squad
09/03/2017/	Seattle Seahawks	Seattle Seahawks	pract. squad add
09/02/2017	Seattle Seahawks	Seattle Seahawks	cut
/05/08/2017	San Fr <del>ancisco 4</del> 9ers	Seattle Seahawks	acquired from waiver
05/04/2017	San Francisco 49ers	San Francisco 49ers	cut
05/11/2015	San Francisco 49ers	San Francisco 49ers	signed/draft choice (Four-year contract (through 2018))

2019 SEASON: Has played in three games with one start, rushing nine times for 22 yards ... also has six catches for 17 yards... inactive for Week 4.

		/									
2019 CHICAGO BEÁRS	/ /										
Date Opp. R	ush /	Yards	Avg.	Lg	TD	Rec.	Yards	Avg.	Lg	TD	
9/5* GB	5/	19	3.8	8	0	6	17	2.8	7	0	
∕9⁄15 a∕tDĘŃ	/Ś	1	0.3	2	0	0	0	0.0	-	0	
/9/23 /at WAS	/1	2	2.0	2	0	0	0	0.0	-	0	
9/29 / MJŃ /	/			INA	CTIVE						
10/6 / a/t OAK /											
10/20/ /NO /											
10/27 / LAC /											
11/3 / at PHI											
11/10 DET											
/11/17/ at LAR											
11/24 /NYG											
11/28 at DET											
12/5 DAL											
12/15 at GB											
12/22 KC											
<u>12/29 at MIN</u>	-						47			-	
Totals	9	22	2.4	8	0	6	17	2.8	7	0	
*Denotes Game Start	ed										

## MIKE DAVIS' CAREER STATISTICS

Year	Team	GP-GS	Rush	Yds	Avg	Lg	TD	Rec	Yds	Avg	Lg	TD
2015	San Francisco	6-0	35	58	1.7	13	0	7	38	5.4	11	0
2016	San Francisco	8-1	19	50	2.6	8	1	3	25	8.3	10	0
2017	Seattle	6-6	68	240	3.5	33	0	15	131	8.7	23	0
2018	Seattle	15-2	112	514	4.6	37	4	34	214	6.3	18	1
2019	Chicago	3-1	9	23	2.4	8	0	6	17	2.8	7	0
NFL to	tals	38-10	243	884	3.6	37	5	65	425	6.5	23	1
				-	-)				(20 (40)			Playoff
Rushe	5											
	ve Vorde			vs. GB (9	/5)			1, at ARI (	9/30/18).			10, at DAL (1/5/19)
Rushir	ig varus				<b>F</b>		37	VS LAR	(10/7/18)			3. at DAL (1/5/19)
Longes	t Run		8, ۱	/s. uB (9/	5)			, vo. L/ (( )	(10, 1, 10)			5, 4, 5, 12 (1, 5, 15)
Longes	ig Yarus it Run ig TDs		8, v No	/s. GB (9/ ne	5)			at ARI (9/	(30/18)			None
Longes Rushir	t Run		No	ne			2,	at ARI (9/	/30/18)			None
Longes Rushir Recept	st Run Ig TDs		No 6, v	ne /s. GB (9/	5)		2, 8,	at ARI (9/ at SF (12/	′30/18) ′16/18)			None 2, at DAL (1/5/19)
Longes Rushir Recept Receiv	et Run Ig TDs ions		No 6, v 17,	ne /s. GB (9/ vs. GB (9	 5) /5)		2, 8, 63	at ARI (9/ at SF (12/ , at SF (12	/30/18) 16/18) 2/16/18)			None 2, at DAL (1/5/19) 22, at DAL (1/5/19)







FLOYD

Ht: 6-4Wt: 251DOB: 9/8/1992College: GeorgiaBears Season: 4NFL Season: 4Acquired: 1st round of the 2016 draft (9th overall)

## **LINEBACKER**

**PRO CAREER:** Enters fourth professional season, starting all 42 games in which he has played for the Bears (2016-19) ... totaled 144 tackles, 17.5 sacks, 1 interception (returned for a touchdown), 21 QBH, 8 pass breakups, 1 forced fumble, 3 fumble recoveries and 25 TFLs ... ranked third in NFL in sacks among rookies in 2016 with 7.0 ... his 7.0 sacks ranks third all-time among Bears rookies (Mark Anderson, Brian Urlacher) ... posted 3 multi-sack games as a rookie which is most by a Bears rookie since 2006 ... owns 2 career safeties (vs. SF in 2016; vs. MIN in 2017) ... owns one career playoff start, recording three tackles, one sack and one pass defense.

HONORS AND AWARDS: 2016: All-Rookie Team (PFWA, Gil Brandt, Fox Sports).

#### **CAREER TRANSACTIONS:**

	Date	From Team	To Team	Description
•	05/27/2016	Chicago Bears	Chicago Bears	signed/draft choice (Four-year contract (fifth-year option))

2019 SEASON: Started four games, recording 10 tackles, two sacks and two TFLs.

#### 2019 CHICAGO BEARS

Date	Орр.	Tkls-S	Sk-YL	INT-Yds	PD	FF	FR	TFL
9/5*	GB	4-4	2-14	0-0	0	0	0	2
9/15*	at DEN	2-2	0-0	0-0	0	0	0	0
9/23*	at WAS	4-1	0-0	0-0	0	0	0	0
9/29*	MIN	0-0	0-0	0-0	0	0	0	0
10/6	at OAK							
10/20	NO							
10/27	LAC							
11/3	at PHI							
11/10	DET							
11/17	at LAR							
11/24	NYG							
11/28	at DET							
12/5	DAL							
12/15	at GB							
12/22	KC							
12/29	at MIN							
Totals		10-7	2-14	0-0	0	0	0	2

LEONARD FLOYD'S CAREER STAT	TISTICS
-----------------------------	---------

#### **REGULAR SEASON** Tackles Fumbles Misc. Interceptions FR Yds Year Team GP GS Tot S Α Sk Yds No Yds Lg TD PD FF TFL STT 2016 Chicago 12 12 51 33 18 7.0 49.5 0 0 0 4 1 1 0 3.0 0 10 10 34 10 31.0 0 0 0 2 0 9.0 0 2017 Chicago 24 4.5 0 1 2018 Chicago 16 16 49 34 15 2.0 12.0 1 19 19t 1 4 1 0 1.0 9.0 0 2019 Chicago 4 4 10 7 3 2.0 14.0 n n 0 n 0 0 0 2.0 0 NFL totals 42 42 98 46 15.5 105.5 19t 0 25.0 0 144 19 10 3 1 1 2 POSTSEASON Tackles Interceptions Fumbles Misc. FR Yds TFL STT Year Team GP GS Tot S Α Sk Yds No Yds TD PD FF Lg 2018 2 0 0.0 Chicago 1 1 3 1 1.0 8.0 0 0 0 1 0 0 0 SEASON / CAREER / PLAYOFF HIGHS Career Playoff 2019 Tackles ......



# FULLER

 Ht:
 5-11
 Wt:
 190

 DOB:
 2/16/1992
 College:
 Virginia
 Tech

 Bears
 Season:
 6
 NFL
 Season:
 6

 Acquired:
 1st
 round
 of
 the
 2014
 draft
 (14th
 overall)

DEFENSIVE BACK

**PRO CAREER:** Selected to his first Pro Bowl after the 2018 season and named to Associated Press All-Pro team after tying for first in the NEL with seven interceptions ..., has started 66-of-68 games for the Bears (2014-19), producing 277 tackles, 6 TFLs, 17 interceptions, 67 pass breakups and 3 forced fumbles ... led the Bears in interceptions in 2015 (2) after tying for the team lead in 2014 (4) ... enjoyed a breakout season in 2017, totaling 68 total tackles, two interceptions and 22 passes defensed ... was one of only two players in the NFL with at least 65 tackles and 20 passes defensed during the regular season. ... in 2014 ranked 1st in interceptions and tied for 1st in forced fumbles among rookies ... was the 6th Bears player all-time to lead NFL rookies in interceptions and first since Charles Tillman tied for 1st in 2003, ... one of two players in the NFL in 2014 with 4 interceptions and 3 forced fumbles ... became first Bears rookie since Chris Harris in 2005 to record 2 interceptions in a game, with both coming in the 4th quarter at San Francisco, leading to two Chicago touchdowns, including the game winning score ... named to PFWA All-Rookie team following the 2014 season ... recorded five tackles and one pass defense in first playoff game vs. PHI (1/6/19).

HONORS & AWARDS: 2014: NFL All-Rookie Team (PFWA, Gil Brandt), NFL Defensive Rookie of the Month (September), NFC Defensive Player of the Week (Week 2 at SF), NFL Rookie of the Week (Week 3 at NYJ), Brian Piccolo Award. 2018- Pro Bowl, AP All-Pro, Sporting News All-Pro, PFWA All-NFL.

## CAREER TRANSACTIONS:

Date	From/Team/	To Team	Description
03/20/2018	Green Bay Packers	Chicago Bears	Matched Offer Sheet (Four-year contract (through 2021))
/03/16/2018	Chicago Bears	Green Bay Packers	signed/offer sheet
03/06/2018	Chicago Bears	Chicago Bears	Designated transition player
05/01/2017	/ Chicago Bears	Chicago Bears	team declines option (Fifth-year option on rookie contract)
05/14/2014	Chicago Bears	Chicago Bears	signed/draft choice (Four-year contract (fifth-year option))

2019 SEASON: Started four games, recording 25 tackles, two interceptions, five passes defensed and one TFL.

#### 2019 CHICAGO BEARS

				-					
	Date	Opp.	Tkls-S	Sk-YL	INT-Yds	PD	FF	FR	TFL
	9/5*	GB⁄	6-6	0-0	0-0	2	0	0	0
	/9/15*	at DEN	6-5	0-0	1-8	1	0	0	0
/	9/23*	at WAS	7-6	0-0	1-0	1	0	0	1
	9/29*/	MIN	6-6	0-0	0-0	1	0	0	0
	10/6	at OAK							
	10/20	NO							
	10/27	LAC							
/	/11/3	at PHI							
	11/10	DET							
	11/17	at LAR							
	11/24	NYG							
	11/28	at DET							
	12/5	DAL							
	12/15	at GB							
	12/22	КС							
	12/29	at MIN							
	Totals		25-23	0-0	2-8	5	0	0	1




## KYLE FULLER'S CAREER STATISTICS

## REGULAR SEASON

					Т	ackle	s			Inter	cepti	ons		F	umble	es	Mis	5C.
Year	Team	GP	GS	Tot	S	Α	Sk	Yds	No	Yds	Lg	TD	PD	FF	FR	Yds	TFL	STI
2014	Chicago	16	14	73	54	19	0.0	0.0	4	81	31	0	10	3	0	0	3.0	2
2015	Chicago	16	16	56	45	11	0.0	0.0	2	24	15	0	9	0	0	0	0.0	1
2016	Chicago	0	0	0	0	0	0.0	0.0	0	0	0	0	0	0	0	0	0.0	0
2017	Chicago	16	16	68	60	8	0.0	0.0	2	Ō	Ō	Ō	22	Ō	Ō	Ō	2.0	Õ
2018	Chicago	16	16	55	45	10	0.0	0.0	7	52	35	ñ	19	0	ñ	ñ	0.0	ñ
2019	Chicago	4	4	25	23	2	0.0	0.0	2	8	8	Õ	5	Ō	Õ	Õ	1.0	ñ
NFL to		68	66	277	227	50	0.0	0.0	17	165	35	ŏ	65	3	ŏ	ŏ	6.0	Ř
				1					1					1			1	
-0313	SEASON				Т	ackle	s			Inter	cepti	ons		Fi	umble	es	Mis	sc.
<b>/</b> ear	Team	GP	GS	Tot	s	Α	Sk	Yds	No	Yds	Lg	TD	PD	FE	FR	Yds	TFL	ST
2018	Chicago	1	1	5	5	0	0.0	0.0	0	0	-	0	1	O	0	0	0.0	0
	5																	
SEASC	DN / CAREER /	PLAYOF	F HIGH	IS														
			2019					C	areer					Pla	voff			
Tackle	S		.7, at	WAS (S	3/23).			8	, twice					5, v	s. PH	I (1/6/1	19)	
Solos.			. 6, th	ree tim	es				four t	imes				5, v	s. PH	I (1/6/1	19)	
Tackle	s For Loss		I, dl	VVAJ (3	1231.										IC .			





Ht: 5-8 Wt: 165 DOB: 2/17/1991 College: Abilene Christian Bears Season: 2 NFL Season: 6 Acquired: Unrestricted free agent in 2018 (ATL)

## **WIDE RECEIVER**

**PRO CAREER:** Has appeared in 77 career games (26 starts) over six seasons with the Cleveland Browns (2014-15), Atlanta Falcons (2016-17) and Chicago Bears (2018-19), recording 208 receptions for 2,617 yards (12.6 avg) and 13 touchdowns ... also has 27 carries for 192 yards (7.1 avg) and 1 touchdown ... has returned 4 kickoffs for 96 yards (24.0 avg)... recorded three touchdowns in the first half at Washington (9/23/19), tied for most in a half for a Bears player in the Super Bowl era.

/		/
CADEED	TDANCAC	TIONC.
LAKEEK	TRANSAC	110/05/

CAREERIN	ANJACHONJ			
Date	From Team	To Team	Description	
03/14/2018	Atlanta Falcons	Chicago Bears	signed/unrest FA (Four-year contract (through 2021))	
03/14/2018	Atlanta Falcons	Atlanta Falcons	Declared Free Agent	
04/24/2017	Atlanta Falcons	Atlanta Falcons	re-signed/rest FA (One-year tender (through 2017))	
03/09/2017	Atlanta Falcons	Atlanta Falcons	Restricted Free Agent	
09/04/2016	Cleveland Browns	Atlanta Falcons	acquired from waiver	
09/03/2016	Cleveland Browns	Cleveland Browns	cut	
05/19/2014	Cleveland Browns	Cleveland Browns	signed	

**2019 SEASON:** Appeared in three games (two starts), catching 9 passes for 110 yards (12.2 avg) and three touchdowns... adds two carries for 21 yards... recorded three touchdowns in the first half at WAS (9/23), tied for most in a half for a Bears player in the Super Bowl era... inactive for Week 4.

2019 CHIC	AGO BEAF	s /				
Date	Opp.	Rec	Yds	Avg	Lg	TD
/9/5	ſGB /	/ 2	24	12.0	15	0
9/15*	at DڃN	/ 1	11	11.0	11	0
9/23*	at/WAS /	6	75	12.5	36t	З
9/29 /	,MIN /	INA	ACTIVE			
10/6	at OAK					
10/20 /	NO /					
10/27 /	LAC					
/11/3 /	at PHI					
11/10	<i>μ</i> ΌΕΤ					
11//17	at LAR					
11/24	NYG					
/11/28 /	at DET					
12/5	DAL					
12/15⁄	at GB					
12/22	КС					
12/29	at MIN					
Totals		9	110	12.2	36t	3

## TAYLOR GABRIEL'S CAREER STATISTICS

Year	Team	GP-GS	Rec	Yds	Avg	Lg	TD
2014	Cleveland	16-2	36	621	17.3	70	1
2015	Cleveland	13-4	28	241	8.6	56	0
2016	Atlanta	13-3	35	579	16.5	76t	6
2017	Atlanta	16-4	33	378	11.5	40t	1
2018	Chicago	16-11	67	688	10.3	54	2 3
2019	Chicago	3-2	9	110	12.2	36t	3
NFL Tota	als	77-26	208	2,617	12.6	76t	13
POSTSE	ASON						
Year	Team	GP-GS	Rec	Yds	Avg	Lg	TC
2016	Atlanta	3-0	9	171	19.0	37	0
2017	Atlanta	2-0	2	4	2.0	7	0
2018	Chicago	1-1	4	37	9.3	19	0
NFL Tota	als	6-1	15	212	14.1	37	0
SEASON	/ CAREER / PLAYO	OFF HIGHS					
		2019		Career		Playo	ff
Receptio	ns	6, at WAS (9	/23)	7, three times		4, twi	се
Receİvin	g Yards	75, at WAS (	9/23)	110, at MIA (10/14	4/18)		NE (2/5/17







Ht: 6-4 DOB: 1/6/1994 College: Florida State

Bears Season: 5 NFL Season: 5 Acquired: 2nd round of the 2015 draft (39th overall)

## **DEFENSIVE LINE**

**PRO CAREER:** In his fifth professional season, has appeared in 56 contests with 52 starts for the Chicago Bears (2015-19) ... tallied 132 tackles, 11.5 sacks, 15 TFLs, 2 fumble recoveries and 1 pass breakup ... recorded a sack for a safety vs. Los Angeles Rams (12/9/18) ... named to Mel Kiper and the PFWA's All-Rookie teams after tallying 39 tackles, 4.5 sacks and 6 TFLs ... ranked 4th amongst NFL rookies in sacks with 4.5 in 2015.

HONORS AND AWARDS: 2015: All-Rookie (PFWA & Mel Kiper).

### **CAREER TRANSACTIONS:**

Date	From Team	To Team	Description
09/07/2018	Chicago Bears	Chicago Bears	re-signed (Four-year extension (through 2022))
05/06/2015	Chicago Bears	Chicago Bears	signed/draft choice (Four-year contract (through 2018))

2019 SEASON: Started four games, recording eight tackles.


### 2019 CHICAGO BEARS

Date	Opp.	Tkls-S	Sk-YL	INT-Yds	PD	FF	FR	TFL
9/5*	GB	1-1	0-0	0-0	0	0	0	0
9/15*	at DEN	3-1	0-0	0-0	0	0	0	0
9/23*	at WAS	2-1	0-0	0-0	0	0	0	0
9/29*	MIN	2-2	0-0	0-0	0	0	0	0
10/6	at OAK							
10/20	NO							
10/27	LAC							
11/3	at PHI							
11/10	DET							
11/17	at LAR							
11/24	NYG							
11/28	at DET							
12/5	DAL							
12/15	at GB							
12/22	KC							
12/29	at MIN							
Totals		8-5	0-0	0-0	0	0	0	0

\*Denotes Game Started

## EDDIE GOLDMAN'S CAREER STATISTICS

					Т	ackle	S			Inter	rcepti	ons		F	umble	es	Mis	5C.
Year	Team	GP	GS	Tot	S	Α	Sk	Yds	No	Yds	Lg	TD	PD	FF	FR	Yds	TFL	STT
2015	Chicago	15	12	22	16	6	4.5	40.5	0	0	-	0	0	0	0	0	5.0	0
2016	Chicago	6	5	18	12	6	2.5	16.0	0	0	-	0	1	0	0	0	2.0	0
2017	Chicago	15	15	44	27	17	1.5	5.5	0	0	-	0	0	0	1	0	3.0	0
2018	Chicago	16	16	40	27	13	3.0	21.0	0	0	-	0	0	0	1	0	5.0	0
2019	Chicago	4	4	8	5	3	0.0	0.0	0	0	-	0	0	0	0	0	0.0	0
NFL t	otals	56	52	132	87	45	11.5	83.0	0	0	-	0	1	0	2	0	15.0	0
						ackle					rcepti				umble		Mis	
Year	Team	GP	GS	Tot	S	Α	Sk	Yds	No	Yds	Lg	TD	PD	FF	FR	Yds	TFL	STT
2018	Chicago	1	1	4	2	2	0.0	0.0	0	0	-	0	0	0	0	0	1.0	0
SEAS	ON / CAREER /	PLAYOF	F HIGH	IS														
			2019					C	areer					Pla	yoff			
Tackl	es		3, at	DEN (9	/15).			6	, twice					4, v	/s. PH	I (1/6/	19)	
C - 1	olos2, vs. MIN (9/29				9/29)			6	, twice					2, v	s. PH	I (1/6/	19)	
20102																		
	es For Loss		None					2	, vs, Sl	= (12/6	i/15)			1, v	s. PHI	(1/6/1	9)	





Ht: 6-4Wt: 295DOB: 8/4/1996College: LindenwoodBears Season: 1NFL Season: 1Acquired: Undrafted free agent in 2019

**DEFENSIVE LINE** 

**PRO CAREER:** Appeared in one game, recording one tackle.

ER TRAI	

Date	From Team	To Team	Description
01/08/2019	Chicago Bears	Chicago Bears	signed
09/02/2018	Chicago Bears	Chicago Bears	pract. squad add
7 09/01/2018	Chicago Bears	Chicago Bears	cut
05/11/2018	Chicago Bears	Chicago Bears	signed)
	// /		


**2019 SEASON:** Spent first three weeks on practice squad before being promoted to active roster... appeared in one game, recording one tackle

/			//	
2010	CHIC	٨٢٥	DEA	DC

2019 C	:HICAGØ	BEARS						
Date	Opp,//	Tkls-S	Sk-YL	INT-Yds	PD	FF	FR	TFL
9/5	GB⁄		PRA	TICE SQL	JAD			
9/15	at ØEN		) PRAJ	ŹTICE SQL	JAD			
9/23 /	at WAS		PRA	CTICE SQU	JAD			
9/29 /	MIN	/1-0/	0-0	0-0	0	0	0	0
10/6	at OAK /	· /						
10/20	NO /	/	/					
/10/27	LAC	/ /	/					
11/3	at/PHI /	· /						
11/10	/det /							
11/17 /	at LAR							
11/24	NYG	/						
11/⁄28	at DET	/						
12/5	DAL /							
/ 12/15/	at GB/							
12/22	кс /							
12/29	at /MIN							
Totals	/	1-0	0-0	0-0	0	0	0	0
/	/							







Ht: 6-5Wt: 332DOB: 11/16/1989College: ReginaBears Season: 4NFL Season: 8Acquired: Unrestricted free agent in 2016 (NE)

## DEFENSIVE LINE

**PRO CAREER:** In his fourth season with the Bears and eighth overall, he's starting 84-of-112 contests with 324 tackles, 33.5 sacks, 55 TFLs, 9 pass breakups, 6 forced fumbles and 5 fumble recoveries with the Saints (2012-15), Patriots (2015) and Bears (2016-18) ... selected to the Pro Bowl following the 2018 season ... his 119 tackles with New Orleans ranked 2nd among the defensive linemen on the Saints from 2012-15 ... led the Saints defensive line in tackles in 2013 (56) and was 2nd in 2014 (41) ... was traded to the Patriots after the Saints first three games in 2015 ... 21.5 sacks since joining the Bears in 2016 ranks third in the NFL among defensive tackles ... adds a one-yard rushing touchdown at NYG (12/2/18).

HONORS AND AWARDS: 2016: NFC Defensive Player of the Week (12/4). 2018: Pro Bowl Selection, Brian Piccolo Award winner.

#### **CAREER TRANSACTIONS:**

	Date	From Team	To Team	Description
	09/09/2017	Chicago Bears	Chicago Bears	re-signed (Four-year extension (through 2021))
	03/13/2016	New England Patriots	Chicago Bears	signed/unrest FA (Two-year contract (through 2017))
	03/09/2016	New England Patriots	New England Patriots	Declared Free Agent
	10/01/2015	New Orleans Saints	New England Patriots	traded (for TE Michael Hoomanawanui)
•	06/28/2012	New Orleans Saints	New Orleans Saints	signed/draft choice (Four-year contract (through 2015))

2019 SEASON: Started three games, recording four tackles, one sack, one fumble recovery and one TFL... inactive for Week 4.

#### 2019 CHICAGO BEARS

	Date	Орр.	Tkls-S	Sk-YL	INT-Yds	PD	FF	FR	TFL
	9/5*	GB	2-2	1-8	0-0	0	0	0	1
	9/15*	at DEN	2-2	0-0	0-0	0	0	0	0
	9/23*	at WAS	0-0	0-0	0-0	0	0	1	0
	9/29	MIN				INACTIVE			
	10/6	at OAK							
	10/20	NO							
	10/27	LAC							
	11/3	at PHI							
	11/10	DET							
•	11/17	at LAR							
	11/24	NYG							
	11/28	at DET							
	12/5	DAL							
	12/15	at GB							
	12/22	KC							
	12/29	at MIN							
	Totals		4-4	1-8	0-0	0	0	1	1

REUU	LAR SEASON					ackle	$\rightarrow$			Into	rcepti	one		E	umble		Mis	
Year	Team	GP	GS	Tot	s	A	Sk	Yds	No	Yds	Lg	TD	PD	FF		Yds		STI
2012	New Orleans	14		- 20	<b>.</b> 10	10	/ /	0.0	0	0	Lg -	0	1	1	0	1 <b>us</b>	2	0
2012	New Orleans	16	0	56	29	27	4.5		n	0	_	0	n		0	n	8	0
2013	New Orleans	15	14	41	27	14	2.0		n	0	_	0	n	0	0	n	7	0
2015	NO/NE Total	16	3	23	9	14		12.0	n	n	-	Ő	n	n n	1	n	5	0
2016	Chicago	16	16	71	50	21		49.0	n	0	-	Ő	3	2	1	n	5	0
2017	Chicago	16	16	54	39	15	8.5		0	0	-	0	Ō	0	2	Ō	15	0
2018	Chicago	16	16	55	41	14	7.5	65.5	0	0	-	0	5	3	0	0	12	0
2019	Chicago	3	3	4	4	0	1.0	8.0	0	0	-	0	0	0	1	0	1	0
Bears	totals	51	51	167	120	47	24.0	179.0	0	0	-	0	8	5	4	0	39	0
Totals		112	84	324	209	115	33.5	235.0	0	0	-	0	9	6	5	0	55	0
POST	SEASON	-			т	ackle	S			Inter	rcepti	ons		F	umble	es	Mis	sc.
Year	Team	GP	GS	Tot	S	Α	Sk	Yds	No	Yds	Lg	TD	PD	FF	FR	Yds	TFL	STT
2013	New Orleans	2/	2	7	3	4	0.5	4.0	0	0	-	0	0	0	0	0	0	0
2015	New England	1	0	3	1	2	0.0	0.0	0	0	-	0	0	0	0	0	1	0
2018	Chicago	<u> </u>	1	4	3	1	0.0	0.0	0	0	-	0	0	0	0	0	1	0
Totals	; ///	5	3	14	7	7	0.5	4.0	0	0	-	0	0	0	0	0	2	0
			<i>_</i>	_														
SEAS	DN / CARÉÉR / PI	LAYOFF	-	5				-										
<b>T</b> = 1		/	2019						areer	E (12 /	4/10)				yoff			
			,						,	• •				,		1 /1 / / / 1	0)	
20102																		







HOLTZ

Ht: 6-3Wt: 255DOB: 8/28/1993College: PittsburghBears Season: 1NFL Season: 1Acquired: Waived free sgent in 2019 (WAS)

**TIGHT END** 

 PRO CAREER: Waived during the Washington Redskins' final cuts and spent the first 16 weeks on the team's practice squad in 2018... Promoted to the team's active roster in Week 17... Appeared in one career game with the Washington Redskins and two games with the Bears, recording one catch for seven yards.


### CAREER TRANSACTIONS:

	Date	From Team	To Team	Description
	09/11/2019	Washington Redskins	Chicago Bears	acquired from waiver
	09/10/2019	Washington Redskins	Washington Redskins	cut
	09/07/2019	Washington Redskins	Washington Redskins	active/prac. squad
*	09/01/2019	Washington Redskins	Washington Redskins	pract. squad add
	08/31/2019	Washington Redskins	Washington Redskins	cut
	12/29/2018	Washington Redskins	Washington Redskins	active/prac. squad
	09/05/2018	Washington Redskins	Washington Redskins	pract. squad add
٠	09/01/2018	Washington Redskins	Washington Redskins	cut
	08/11/2018	Cleveland Browns	Washington Redskins	signed
	10/10/2017	Cleveland Browns	Cleveland Browns	pract. squad del
	09/03/2017	Cleveland Browns	Cleveland Browns	pract. squad add
٠	09/02/2017	Cleveland Browns	Cleveland Browns	cut
	01/02/2017	Cleveland Browns	Cleveland Browns	signed
	12/20/2016	Cleveland Browns	Cleveland Browns	pract. squad add
	09/03/2016	Cleveland Browns	Cleveland Browns	cut
	05/05/2016	Cleveland Browns	Cleveland Browns	signed

**2019 SEASON:** Appeared in one game as a reserve for the Washington Redskins before being waived, then claimed by the Bears, inactive for Week 2... appeared as a reserve in two games for the Bears, catching one pass for seven yards.

Date	Орр.	Rec	Yds	Avg	Lg	TD
9/5	GB	NC	T WITH	TEAM	-	
9/15	at DEN	IN	ACTIVE			
9/23	at WAS	0	0	0.0	-	0
9/29	MIN	1	7	7.0	7	0
10/6	at OAK					
10/20	NO					
10/27	LAC					
11/3	at PHI					
11/10	DET					
11/17	at LAR					
11/24	NYG					
11/28	at DET					
12/5	DAL					
12/15	at GB					
12/22	КС					
12/29	at MIN					
Totals		1	7	7.0	7	0





Wt: 205 **DOB:** 4/13/1993 College: William & Mary NFL Season: 4 Bears Season: 4 Acquired: 6th round of the 2016 draft (185th overall)

J

RS

**DEFENSIVE BACK** 

PRO CAREER: Begins fourth NFL season, appearing in 35 games for the Chicago Bears (2016-17), recording four tackles ... made 18 STTs and recorded a fumble recovery on special teams.

## CAREER TRANSACTIONS:

	Date	From Team	To Team	Description
_	09/19/2017	Chicago Bears	Chicago Bears	active/prac. squad
	09/03/2017	Chicago Bears /	Chicago Bears	pract. squad add
	09/02/2017	Chicago Bears	Chicago Bears	cut
/	05/09/2016	Chicago Bears	Chicago Bears	signed/draft choice (Four-year contract (through 2019))

2019 SEASON: Appeared in four games as a reserve, recording one STT.

**₩t**: 6-1

	//		///	1 /					
/	2019 0	HICAGO	BEARS	5					
	Date	Opp. /	Tkls-S	SK-YL	INT-Yds	PD	FF	FR	TFL
	9/5	GB / /	0-0	0-0	0-0	0	0	0	0
	9/15	at⁄DE⁄N	0-0 /	0-0	0-0	0	0	0	0
	9/23	at/WAS	0-0	/0-0	0-0	0	0	0	0
	9/29/	MIN	0-0 /	0-0/	0-0	0	0	0	0
	10/6 /	at OAK							
	10/20	NO /	· /						
/	10/27	LAC /		/					
/	11/3	at P/HI		/					
	11/10	Det /							
	11/17	∕at LAR							
	11/24 /	NYG							
	11/2,8	at/DET	/						
	12/5	ØAL	/						
	/12/15 /	at GB 🖊							
/	12/22	кс /							
	12/29	at MíN							
	Totals	/	0-0	0-0	0-0	0	0	0	0
	/	/							

## DEANDRE HOUSTON CARSON'S CAREER STATISTICS

					Т	ackle	25			Inter	cepti	ons		F	umble	es		
Year	Team	GP	GS	Tot	S	Α	Sk	Yds	No	Yds	Ĺg	TD	PD	, FF	FR	Yds	TFL	STT
2016	Chicago	8	0	0	0	0	0.0	0.0	0	0	-	0	0	0	0	0	0.0	2
2017	Chicago	11	0	0	0	0	0.0	0.0	0	0	-	0	0	2	0	0	0.0	10
2018	Chicago	13	0	4	4	0	0.0	0.0	0	0	-	0	0	0	1	0	0.0	6
2019	Chicago	3	0	0	0	0	0.0	0.0	0	0	-	0	0	0	0	0	0.0	1
NFL t	otals	35	0	4	4	0	0.0	0.0	0	0	-	0	0	2	1	0	0.0	19
POST	SEASON																	
					Т	ackle	25			Inter	cepti	ons		F	umble	es		
Year	Team	GP	GS	Tot	S	Α	Sk	Yds	No	Yds	Lg	TD	PD	FF	FR	Yds	TFL	STT
2018	Chicago	1	0	0	0	0	0.0	0.0	0	0	-	0	0	0	0	0	0.0	1
SEAS	ON / CAREER	/ PLAYOF	F HIGH	IS														
			2019					C	areer					Pla	yoff			
Tackle	es		None					2	, at MI	N (12/	30/18	3)		Nor	ne			
Solos			None					2	, at MI	N (12/	30/18	3)		Nor	ıe			
				NoneNone														







Ht: 6-3Wt: 254DOB: 6/9/1994College: San Jose StateBears Season: 3NFL Season: 3Acquired: Undrafted free agent in 2017

LINEBACKER

**PRO CAREER:** Enters his third season, appearing in 25 games, recording 11 tackles, 1 sack, 2 tackles for loss, 1 fumble recovery and 4 STTs.

#### **CAREER TRANSACTIONS:**

	Date	From Team	To Team	Description
	04/15/2019	Chicago Bears	Chicago Bears	re-signed/excl. FA (One-year tender (through 2019))
•	10/09/2017	Chicago Bears	Chicago Bears	active/prac. squad
	09/03/2017	Chicago Bears	Chicago Bears	pract. squad add
	09/02/2017	Chicago Bears	Chicago Bears	cut
	05/11/2017	Chicago Bears	Chicago Bears	signed

**2019 SEASON:** Appeared in four games, recording three tackles.

### **2019 CHICAGO BEARS**


Date	Opp.	Tkls-S	Sk-YL	INT-Yds	PD	FF	FR	TFL
9/5	GB	0-0	0-0	0-0	0	0	0	0
9/15	at DEN	1-0	0-0	0-0	0	0	0	0
9/23	at WAS	2-2	0-0	0-0	0	0	0	0
9/29	MIN	0-0	0-0	0-0	0	0	0	0
10/6	at OAK							
10/20	NO							
10/27	LAC							
11/3	at PHI							
11/10	DET							
11/17	at LAR							
11/24	NYG							
11/28	at DET							
12/5	DAL							
12/15	at GB							
12/22	KC							
12/29	at MIN							
Totals		3-2	0-0	0-0	0	0	0	0

## ISAIAH IRVING'S CAREER STATISTICS

					1	ackle	es			Inter	rcepti	ons		F	umble	25		
Year	Team	GP	GS	Tot	S	Α	Sk	Yds	No	Yds	Ĺg	TD	PD	FF	FR	Yds	TFL	STT
2017	Chicago	7	0	2	2	0	0.0	0.0	0	0	-	0	0	0	1	0	0.0	З
2018	Chicago	13	0	6	5	1	1.0	9.0	0	0	-	0	0	0	0	0	2.0	1
2019	Chicago	4	0	3	2	1	0.0	0.0	0	0	-	0	0	0	0	0	0.0	0
NFL to	otals	24	0	11	9	2	1.0	9.0	0	0	-	0	0	0	1	0	2.0	4
POST	SEASON																	
					T	ackle	es			Inter	rcepti	ons		F	umble	25		
Year	Team	GP	GS	Tot	S	Α	Sk	Yds	No	Yds	Lg	TD	PD	FF	FR	Yds	TFL	STT

#### SEASON / CAREER / PLAYOFF HIGHS

	2019	Career	Playoff
Tackles	2, at WAS (9/23)		None
Solos	2, at WAS (9/23)		None
Sacks	None		None





Ht:G-1Wt: 230DOB:10/12/1995College: Western KentuckyBears Season:2NFL Season: 2Acquired:4th round of the 2018 NFL draft (115th overall)

## LINEBACKER

**PRO CAREER:** Over two seasons, he's appeared in 20 games, primarily on special teams.

	CAREER TRAI	NSACTIONS:		
/	Date	From Team	To Team	Description
_	05/10/2018	Chicago Bears	Chicago Bears	signed/draft choice (Four-year contract (through 2021))

2019 SEASON: Appeared in four games, making one STT.

## 2019 CHICAGO BEARS

Date	Opp.	Tkls-5	Sk-YL	INT-Yds	PD	FF	FR	TFL
/9/5	GB	0-0/	0-0	0-0	0	0	0	0
9/15	at DEN	/ 0/-0	0-0	0-0	0	0	0	0
9/23	at WAS	0-0	Ø-0	0-0	0	0	0	0
9/29	MIN /	0-0	0-0	0-0	0	0	0	0
10/6	at OAK			>				
10/20	NØ		/	/				
10/27	LAC							
11/3	at PHI							
11/10	DET		/					
11/17	at LAR	/	/					
/11/24	NYC		/					
11/28	at/DET /							
12/5	/DAL /							
12/15	at GB							
12/2⁄2	кç	/						
12/29	at MIN	/						
Totals	/ /	0-0	0-0	0-0	0	0	0	0
/ /	/							

REGO	LAR SEASON					ackle	-			Inte					umble		Mis	
Year	Team	GP	GS	Tot	s	АСКІЕ	s Sk	Yds	No		rcepti		PD	FI FF		es Vds		
2018		16	0	3	-	<b>А</b> 0	<u>эк</u> П	1 <b>us</b>		1 <b>us</b>	Lg	0	0	0	<b>гк</b> П	n n	IFL	5
	Chicago		0	-	-	0	•	0	-	0		•	U N	- U	•	•		5
2019	Chicago	4	•	U 3		0		0	0	0		0	•	-	0	-	0	1
Fotals	i	20	0	3	3	0	0	0	0	0	-	0	0	0	0	0	0	6
POSTS	SEASON																	
					т	ackle	s			Inter	rcepti	ons		F	umble	es	Mis	5C.
/ear	Team	GP	GS	Tot	S	Α	Sk	Yds	No	Yds	Lg	TD	PD	FF	FR	Yds	TFL	STI
2018	Chicago	1	0	0	0	0	0	0	0	0	-	0	0	0	0	0	0	0
				-														
BEASU	DN / CAREER /	PLAYUF	2019	5				Ca	reer					Pla	voff			
Tackle	25									IF (11/4	4/18)							
	s For Loss																	







**JACKSON** 

 Ht: 6-0
 Wt: 202

 DOB: 12/10/1993
 College: Alabama

 Bears Season: 3
 NFL Season: 3

 Acquired: 4th round of the 2017 NFL draft (112th overall)

## DEFENSIVE BACK

**PRO CAREER:** Named to his first Pro Bowl after the 2018 season and was named to the Associated Press All-Pro team ... owns 138 tackles, 22 pass defenses, 5 fumble recoveries (2 returned for TD), 8 interceptions (3 returned for TD), 2 forced fumbles, 1 sack and 3 tackles for loss in three seasons with the Bears (2017-19)... added 3 STTs ... Jackson's 76-yard INT and 75-yard fumble recovery for touchdowns vs. CAR (10/22) made him the first player in NFL history to return both a fumble recovery and interceptions 75+ yard touchdowns in the same game ... also made him the first rookie in NFL history with multiple 75+ yard defensive touchdowns in the same game ... 75-yard fumble recovery is the 3rd-longest in Bears history... his five defensive touchdowns is the most in the NFL since he entered the league in 2017... since 1970, the only other player with 3+ defensive touchdowns of 65+ yards in a 2-season span is Deion Sanders (3 in 1994).

HONORS AND AWARDS: 2017- NFC Defensive Player of the Week (Week 7 vs. CAR). 2018- NFC Defensive Player of the Week (Week 12 at DET), NFC Defensive Player of the Month (November), Pro Bowl, AP All-Pro, Sporting News All-Pro, PFWA All-NFL.

#### CAREER TRANSACTIONS:

Date	From Team	To Team	Description
05/15/2017	Chicago Bears	Chicago Bears	signed/draft choice (Four-year contract (through 2020))

**2019 SEASON:** Started four games, recording 17 tackles, two passes defensed, one fumble recovery and one TFL... tied his career-high with 10 tackles at Denver (9/15).

2019 CHICAGO BEARS

Date	Орр.	Tkls-S	Sk-YL	INT-Yds	PD	FF	FR	TFL
9/5*	GB	2-2	0-0	0-0	0	0	0	1
9/15*	at DEN	10-6	0-0	0-0	2	0	0	0
9/23	at WAS	3-3	0-0	0-0	0	0	1	0
9/29	MIN	2-2	0-0	0-0	0	0	0	0
10/6	at OAK							
10/20	NO							
10/27	LAC							
11/3	at PHI							
11/10	DET							
11/17	at LAR							
11/24	NYG							
11/28	at DET							
12/5	DAL							
12/15	at GB							
12/22	KC							
12/29	at MIN							
Totals								
		17-13	0-0	0-0	2	0	1	1
*Deno	tes Cam	o Starte	Ч					

\*Denotes Game Started


## EDDIE JACKSON'S CAREER STATISTICS

					Tac	kles:				Inte	rcepti	ons		Fu	umble	25		
Year	Team	GP	GS	Tot	S	Α	Sk	Yds	No	Yds	Lg	TD	PD	FF	FR	Yds	TFL	STI
2017	Chicago	16	16	70	53	17	0	0	2	82	76t	1	6	1	З	75	1	З
2018	Chicago	14	14	51	39	12	1	2	6	81	41t	2	14	2	1	0	1	0
2019	Chicago	4	4	17	13	4	0	0	0	0	-	0	2	0	1	0	1	0
NFL to	otals	34	34	138	105	33	1	2	8	163	76t	3	22	3	5	0	3	0

ADDITIONAL STATS: Touchdowns - 5; 2017: 1 fumble recovery (75-yard TD), 1 interception (76-yard TD). 2018: 1 fumble recovery (65-yard TD), 2 interceptions (27-yard vs. MIN, 41-yard at DET).

	2019	Career	Playoff
Tackles		10, twice	None
Solos		7, twice	None
Tackles for Loss	1, vs. GB (9/5)		None
	None		





# KŴIATKOSKI

Ht:6-2Wt: 242DOB:5/26/1993College: West VirginiaBearsSeason:4Acquired:4th round of 2016 draft (113th overall)

LINEBACKER

**PRO CAREER:** Enters fourth NFL season with the Bears, appearing in 45 games (15 starts), recording 117 tackles, 9 TFLs, 4 forced furnibles, 4 sacks, 3 pass break ups and 14 STTs... caught a pass for a two-point conversion at MIN (12/30/18).

CAREER TRA	NSACTIONS:		
Date	From Team	To Team	Description
05/09/2016	Chicago Bears	Chicago Bears	signed/draft choice (Four-year contract (through 2019)

2019 SEASON: Appeared in three games as a reserve, recording 10 tackles, one sack, two TFLs and one forced fumble... adds three STTs.

## 2019 CHICAGO BEARS

,	Date	Орр.	Tk/s-S	5k-YL	INT-Yds	PD	FF	FR	TFL
/	9/5	GB	/0/0	0-0	0-0	0	0	0	0
	9/15	at DEN	0-0	0-0	0-0	0	0	0	0
	9/23	at WAS	1-0	0-0	0-0	0	0	0	0
	9/29*	ми\ /	9-8 /	1-11	0-0	0	1	0	2
	10/6	at ØAK		/	/				
	10/20	NO		/ /					
	10/27/	LAC							
	J1/3⁄	at PHI /	· /	/					
/	11/10	DET /		/					
/	/11/17	at LAR	/ ,	/					
	11/24	NYG /							
	11/28	át DET⁄							
	12/5 /	DAL/							
	12/15	at GB	/						
	12/22	KC .	/						
	12/29 /	at MIN /							
/	Totals		10-8	1-11	0-0	0	1	0	2
	****	· · · /c · · · · ·	C	-1					

Λ

\*Denotes Game Started

## NICK KWIATKOSKI'S CAREER STATISTICS


					Ta	ckles				Inter	cepti	ons		Fu	umble	es	Mis	5C.
Year	Team	GP	GS	Tot	S	Α	Sk	Yds	No	Yds	Lg	TD	PD	FF	FR	Yds	TFL	STI
2016	Chicago	14	7	52	39	13	1.0	0.0	0	0	-	0	2	1	0	0	5.0	2
2017	Chicago	11	6	45	34	11	2.0	16.0	0	0	-	0	2	1	0	0	2.0	4
2018	Chicago	16	1	10	8	2	0.0	0.0	0	0	-	0	0	1	0	0	0.0	4
2019	Chicago	4	1	10	8	2	1.0	11.0	0	0	-	0	0	1	0	0	2.0	З
NFL t	otals	45	15	117	89	28	4.0	27.0	0	0	-	0	4	4	0	0	9.0	14
POST	SEASON																	
					Ta	ckles				Inter	cepti	ons		Fi	umble	es	Mis	5C.
Year	Team	GP	GS	Tot	S	Α	Sk	Yds	No	Yds	Lg	TD	PD	FF	FR	Yds	TFL	ST1
2018	Chicago	1	0	0	0	0	0.0	0.0	0	0	-	0	0	0	0	0	0.0	1

	2019	Career	Playoff
Tackles			None
Solos			None
Tackles For Loss			None
Sacks			None





107



Ht: 6-3Wt: 323DOB: 6/13/1987College: West VirginiaBears Season: 2NFL Season: 10Acquired: Signed free agent in 2019

**OFFENSIVE LINE** 

**PRO CAREER:** Appeared in 129 games with 87 starts over nine seasons with the Tampa Bay Buccaneers (2010-13), Arizona Cardinals (2014-15), Bears (2016, 2019) and Miami Dolphins (2017-18).

#### **CAREER TRANSACTIONS:**

	Date	From Team	To Team	Description
	03/13/2019	Miami Dolphins	Chicago Bears	signed (One-year contract (through 2019))
	03/07/2019	Miami Dolphins	Miami Dolphins	cut
	03/10/2017	Chicago Bears	Miami Dolphins	signed/unrest FA (Three-year contract (through 2019))
	03/09/2017	Chicago Bears	Chicago Bears	Declared Free Agent
*	03/31/2016	Arizona Cardinals	Chicago Bears	signed/unrest FA (One-year contract (through 2016))
	03/09/2016	Arizona Cardinals	Arizona Cardinals	Declared Free Agent
	03/12/2014	Tampa Bay Buccaneers	Arizona Cardinals	signed/unrest FA (Two-year contract (through 2015))
	03/11/2014	Tampa Bay Buccaneers	Tampa Bay Buccaneers	Declared Free Agent
٠	09/05/2010	New England Patriots	Tampa Bay Buccaneers	acquired from waiver
	09/04/2010	New England Patriots	New England Patriots	cut
	05/18/2010	New England Patriots	New England Patriots	signed/draft choice

2019 SEASON: Appeared in four games (one start).

## TED LARSEN'S CAREER STATISTICS

#### REGULAR SEASON

GAMES PLAYED-STARTED - 129-87: 2010: TB (12-11); 2011 TB (16-3); 2012 TB (16-9); 2013 TB (16-3); 2014 ARI (16-16); 2015 ARI (10-10); 2016 CHI (16-8); 2017 MIA (8-8); 2018 MIA (15-13); 2019 CHI (4-1).

#### POSTSEASON

GAMES PLAYED-STARTED - 3-3: 2014 ARI (1-1); 2015 ARI (2-2).



Ht: 6-3 Wt: 306 DOB: 10/9/1991 College: Boise State Bears Season: 6 NFL Season: 6 Acquired: 7th round of the 2014 draft (246th overall)

\_IR

OFFENSIVE LINE

PRO CAREER: Appeared in 74 contests with 66 starts over six seasons with Chicago (2014-19) ... owns 65 starts at LT and 1 start as a sixth eligible lineman ..., has started the last 55 games at left tackle for the Bears, the only Bear on offense to start every game at the same position the past two seasons ... in 2015, helped the Bears offense to franchise's fourth-highest single-season gross passing total in 2015 (3,843 yards), fifth-highest single-season net passing total (3,660 yards) and sixth highest total for net varies (5,514) ... made NFL debut on November 9, 2014 at Green Bay ... made first NFL start on November 16, 2014 versus Minnesota as a sixth eligible lineman.

HONORS AND AWARDS: 2018: Pro Bowl selection.

#### CAREER TRANSACTIONS:

Date	From Team	To Team	Description
08/23/2017	Chicago Bears	Chicago Bears	re-signed (Four-year extension (through 2021))
05/13/2014	Chicago Bears	Chicago Bears	signed/draft choice (Four-year contract (through 2017))
/		_	

2019 SEASON: Started four games at LT.

## CHARLES LENO'S CAREER STATISTICS

REGULAR SEASON


GAMES PLAYED-STARTED - 74-66: 2014 CHI (6-1); 2015 CHI (16-13); 2016 CHI (16-16); 2017 CHI (16-16); 2018 CHI (16-16); 2019 CHI (4-4).

#### POSTSEASON

GAMES PLAYED-STARTED - 1-1: 2018 CHI (1-1).







75 LONG

Ht: 6-6Wt: 316DOB: 12/5/1988College: OregonBears Season: 7NFL Season: 7Acquired: 1st round of the 2013 draft (20th overall)

OFFENSIVE LINE

**PRO CAREER:** Appeared in 76 games with 75 starts (56 at RG, 17 at RT and 1 at LG) in seven NFL seasons (2013-19) with Chicago ... three-time Pro Bowl selection, becoming first Bears player since Brian Urlacher (2000-02) to be named to the Pro Bowl in each of his first three professional football seasons and seventh Bears player to accomplish the feat overall (Long, Urlacher, Sayers, Butkus, Ditka, Casares and Harlon Hill) ... first Bears offensive lineman ever to be named to Pro Bowl in each of his first three professional football seasons ... helped pave the way for 1,000-yard rusher four times (M. Forte: 1,339 in 2013 and 1,038 in 2014 and Jordan Howard: 1,313 in 2016 and 1,122 in 2017) ... named to the PFWA's All-Rookie team in 2013 ... was the first Bears offensive lineman to reach the Pro Bowl since 2006 (R. Brown/O. Kreutz), the first Bears rookie to make the Pro Bowl squad since 2009 (J. Knox) and the first Bears rookie to make the Pro Bowl as a non-specialist since 2000

HONORS AND AWARDS: 2013: Pro Bowl; All-Rookie (PFWA, Gil Brandt & Mel Kiper). 2014: Pro Bowl; second team All-Pro (AP). 2015: Pro Bowl.

#### CAREER TRANSACTIONS:

(B. Urlacher).

Date	From Team	To Team	Description
09/07/2016	Chicago Bears	Chicago Bears	re-signed (Four-year extension (through 2021))
04/15/2016	Chicago Bears	Chicago Bears	team exercises option (Fifth-year option on rookie contract)
05/18/2013	Chicago Bears	Chicago Bears	signed/draft choice (Four-year contract (fifth-year option))

2019 SEASON: Started three games at RG... inactive Week 4.

# KYLE LONG'S CAREER STATISTICS

#### REGULAR SEASON

GAMES PLAYED-STARTED - 76-75: 2013 CHI (16-16); 2014 CHI (15-15); 2015 CHI (16-16); 2016 CHI (8-8); 2017 CHI (10-9); 2018 CHI (8-8); 2019 CHI (3-3).

#### POSTSEASON

GAMES PLAYED-STARTED - 1-1: 2018 CHI (1-1).



**PRO CAREER:** Appeared in 41 games (9 starts) over five seasons with the Detroit Lions, Los Angeles Rams, New Orleans Saints and Chicago Bears.

	////	//		
	CAREER TRAN	SACTIONS:		
	Date	From Team	To Team	Description
	01/23/2019	New Orleans Saints	Chicago Bears	signed
/	01/01/2019	New Orleans Saints	New Orleans Saints	cut
	12/27/2018	New Orleans Saints	New Orleans Saints	signed
_	12/22/2018	New Orleans Saints	New Orleans Saints	cut
	12/20/2018	Los Angeles Rams	New Orleans Saints	signed
	08/31/2018	Los Angeles Rams	Los Angeles Rams	cut
/	04/16/2018	Los Angeles Rams	Los Angeles Rams	re-signed/unrest FA (One-year contract (through 2018))
/	03/14/2018	Los Angeles Rams	Los Angeles Rams	Declared Free Agent
/	09/12/2017	Detroit Lions	Los Angeles Rams	signed
	09/03/2017	Detroit Lions	Detroit Lions	cut
	04/17/2017	Detroit Lions	Detroit Lions	re-signed/rest FA (One-year tender (through 2017))
	03/09/2017	Detroit Lions	Detroit Lions	Restricted Free Agent
	05/12/2014	/Detroit Lions	Detroit Lions	signed
	// /			

**2019 SEASON:** Appeared in four games (one start) as a reserve.

## CORNELIUS LUCAS' CAREER STATISTICS

REGULAR SEASON


GAMES PLAYED-STARTED - 41-9: 2014 DET (15-3); 2015 DET (15-3); 2016 DET (5-0); 2017 LAR (1-1); 2018 NO (1-1); 2019 CHI (4-1).

#### POSTSEASON

GAMES PLAYED-STARTED - 2-2: 2014 CHI (1-1); 2016 DET (1-1).







Ht: 6-6Wt: 270DOB: 2/8/1993College: South FloridaBears Season: 2NFL Season: 6Acquired: Unrestricted Free agent in 2018 (SF)

LINEBACKER

**PRO CAREER:** Starts sixth professional season, appearing in 61 contests with 22 starts for the San Francisco 49ers (2014-17) and Chicago Bears (2018-19) ... has 102 tackles, 19.0 sacks, 34 TFLs, 1 interception, 1 fumble recovery and 9 pass breakups.

#### CAREER TRANSACTIONS:

	Date	From Team	To Team	Description
	04/01/2019	Chicago Bears	Chicago Bears	re-signed/unrest FA (One-year contract (through 2019))
•	03/13/2019	Chicago Bears	Chicago Bears	Declared Free Agen
	03/15/2018	San Francisco 49ers	Chicago Bears	signed/unrest FA (One-year contract (through 2018))
	03/14/2018	San Francisco 49ers	San Francisco 49ers	Declared Free Agent
	10/03/2016	San Francisco 49ers	San Francisco 49ers	suspension lifted
•	07/15/2016	San Francisco 49ers	San Francisco 49ers	suspended (4 games)
	05/13/2014	San Francisco 49ers	San Francisco 49ers	signed/draft choice (Four-year contract (through 2017))

2019 SEASON: Appeared in four games, recording three tackles, one sack, two TFLs and one pass defense.


*									
	2019 (	HICAGO	BEAR	5					
	Date	Opp.	Tkls-S	Sk-YL	INT-Yds	PD	FF	FR	TFL
	9/5	GB	1-1	1-5	0-0	0	0	0	1
	9/15	at DEN	1-1	0-0	0-0	1	0	0	1
•	9/23	at WAS	1-0	0-0	0-0	0	0	0	0
	9/29	MIN	0-0	0-0	0-0	0	0	0	0
	10/6	at OAK							
	10/20	NO							
	10/27	LAC							
	11/3	at PHI							
	11/10	DET							
	11/17	at LAR							
	11/24	NYG							
	11/28	at DET							
	12/5	DAL							
•	12/15	at GB							
	12/22	KC							
	12/29	at MIN							
	Totals		3-2	1-5	0-0	1	0	0	2

\*Denotes Game Started

### AARON LYNCH'S CAREER STATISTICS

					T	ackle	S			Inter	rcepti	ons		Fu	umble	25	Mis	iC.
Year	Team	GP	GS	Tot	S	Α	Sk	Yds	No	Yds	Lg	TD	PD	FF	FR	Yds	TFL	STT
2014	San Francisco	16	З	23	17	6	6.0	39.0	0	0	-	0	4	0	0	0	9	0
2015	San Francisco	14	13	38	30	8	6.5	50.5	0	0	-	0	3	0	0	0	13	0
2016	San Francisco	7	З	13	12	1	1.5	6.5	0	0	-	0	0	0	0	0	4	0
2017	San Francisco	7	0	9	5	4	1.0	1.0	0	0	-	0	0	0	1	0	2	0
2018	Chicago	13	З	16	13	3	3.0	6.0	1	20	20	0	1	0	0	0	3	0
2019	Chicago	4	0	3	2	1	1.0	5.0	0	0	-	0	1	0	0	0	2	0
NFL to	tals	61	22	102	79	23	19.0	108.0	1	20	20	0	9	0	1	0	33	0

	2019	Career	Playofi
Tackles	1, three times	6, at NO (11/9/14)	None
Solos	1, twice	5, three times	None
Sacks	1, vs. GB (9/5)		None
Tackles for Loss	1, twice		None
Pass Defenses	1, at DEN (9/15)		None
Interceptions	None		None





Ht: 6-3 DOB: 2/22/1991 **College:** Buffalo Bears Season: 2 NFL Season: 6 Acquired: Trade in 2018 (OAK)

# LINEBACKER

PRO CAREER: Enters his sixth season in the NFL, and his second in Chicago, after posting his fourth consecutive double-digit sack season in 2018 as well as his fourth consecutive Pro Bowl honor ... career totals include 82 games (81 starts), 362 tackles (278-solo), 57.5 sacks, 80 tackles for loss, 19 forced fumbles, six fumble recoveries, two interceptions (both returned for a TD) and 16 passes defensed ... 2016 Associated Press and PFWA NFL Defensive Player of the Year ... named to the AP All-Pro First Team in both 2015, 2016-and 2018 ... became the first player in NFL history to be named to the Associated Press All-Pro First Team at two positions (defensive end and linebacker) in 2015 ... named to his first Pro Bowl after finishing second in the NFL with 15 sacks in 2015 ... tied a Raiders single-game franchise record with 5.0 sacks on Dec. 13, 2015 at Denver ... named to PFWA, Sports Mustrated and NFL.com All-Rookie Teams ... his 53.5 sacks over the past five seasons ranks second in the NFL ... owns 14 career multi-sack games (9 with OAK, 5 with CHI) ... in his Bears debut, he became the first player in franchise history to record a sack and an interception in his debut with the team ... recorded a sack and a forced fumble in each of the first four weeks in 2018, becoming the first player in NFL history to do so ... enters the 2019 season with the most 3rd-quarter sacks (15.5) in the NFL since 2015, and the second most in both the fourth quarters (16.5) and second halves (32.0)...18 forced fumbles lead the NFL since 2015.

HONORS AND AWARDS: 2014: PFWA All-Rookie Team; 2015: All-Pro Selection, Pro Bowl Selection; 2016: AP and PFWA Defensive Player of the Year/All-Pro Selection, Pro Bowl Selection; 2017: Pro Bowl Selection. 2018: NFC Defensive Player of the Month (September), Pro Bowl, AP All-Pro, Sporting News All-Pro, PFWA All-NFL.

#### CAREER TRANSACTIONS:

Date	/From/Team	To Team	Description
09/01/2018 /	Chicago Bears	Chicago Bears	re-signed (Six-year extension (through 2024))
09/01/2018	Oakland Raiders	Chicago Bears	traded (for 2019 and 2020 picks)
07/27/2018	Óakland Raiders	Oakland Raiders	reserve/DNR
0/4/20//2017	Oakland Raiders	Oakland Raiders	team exercises option (Fifth-year option on rookie contract)
/05/15/2014 /	Oakland Raiders	Oakland Raiders	signed/draft choice (Four-year contract, fifth-year option)

2019 SEASON: Started four games, recording 11 tackles, 4.5 sacks, one TFL, four forced fumbles and one pass defense... four forced fumbles are tied for the NFL lead.

2019 ( Date	CHICAGO Opp.	BEAR Tkls-S	-	INT-Yds	PD	FF	FR	TFL
9/5*	GB	5-5	0-0	0-0	0	1	0	1
9/15*	at DEN	1-1	1-9	0-0	1	0	0	1
9/23*	at WAS	3-3	2-23	0-0	0	2	0	0
9/29*	MIN	2-1	1.5-12.5		0	1	0	0
10/6 10/20	at OAK NO	2-1	1.J-12.J	0-0	U	I	U	U
10/27	LAC							
11/3	at PHI							
11/10	DET							
11/17	at LAR							
11/24	NYG							
11/28	at DET							
12/5	DAL							
12/15	at GB							
12/22	КС							
12/29	at MIN							
Totals		11-10	4.5-44.5	0-0	1	4	0	2

#### MACK CAREER MULTI-SACK GAMES (12)


Date	Opp.	Tackles	Solo	Sacks-Yds
12/07/14	SF	4	2	2.0-14
09/27/15	at CLE	3	2	2.0-11
11/29/15	at TEN	5	З	2.0-13
12/06/15	KC	8	5	2.0-10
12/13/15	at DEN	7	6	5.0-32
10/30/16	at TB	7	6	2.0-12
11/06/16	vs. DEN	3	2	2.0-17
10/01/17	at DEN	7	5	2.0-10
12/17/17	vs. DAL	6	5	2.0-8
9/23/18	at ARI	5	5	2.0-7
11/11/18	vs. DET	5	4	2.0-11
12/16/18	vs. GB	6	5	2.5-15
9/23/19	at WAS	3	3	2.0-23
9/29/19	vs. MIN	2	1	1.5-12.5

\*Denotes Game Started



# KHALIL MACK'S CAREER STATISTICS

					T	ackle	S			Inter	cepti	ons		Fu	umble	25	Mis	5C.
Year	Team	GP	GS	Tot	S	Α	Sk	Yds	No	Yds	Lg	TD	PD	FF	FR	Yds	TFL	STT
2014	Oakland	16	16	76	59	17	4.0	29.0	0	0	-	0	3	1	0	0	16	0
2015	Oakland	16	16	77	57	20	15.0	89.0	0	0	-	0	2	2	0	0	23	0
2016	Oakland	16	16	73	54	19	11.0	75.0	1	6	6t	1	3	5	3	0	14	0
2017	Oakland	16	16	78	61	17	10.5	75.5	0	0	-	0	3	1	1	0	15	0
2018	Chicago	14	13	47	37	10	12.5	78.0	1	27	27t	1	4	6	2	0	11	0
2019	Chicago	4	4	11	10	1	4.5	44.5	0	0	-	0	1	4	0	0	2	0
NFL to	otals	82	81	362	278	84	57.5	391.0	2	27	27t	2	16	່ 19	6	0	81	0
POST	SEASON																	
					T	ackle	S			Inter	cepti	ons		Fu	umble	25	Mis	5C.
Year	Team	GP	GS	Tot	S	Α	Sk	Yds	No	Yds	Ĺg	TD	PD	FF	FR	Yds	TFL	STT
2016	Oakland	1	1	11	8	З	0.0	0.0	0	0	-	0	0	0	0	0	2	0
2018	Chicago	1	1	6	5	1	0.0	0.0	0	0	-	0	0	0	0	0	1	0
NFL to	otals	2	2	17	13	4	0.0	0.0	0	0	-	0	0	0	0	0	з	0
	TIONAL STATS:				s (2)	: 201	6 (1 IN	IT), 201	8 (1 IN	IT).								
	,,		019						Ca	reer						Play	off	
Tackle	es		vs. GE	3 (9/5)					11,	vs. AF	RI (10)	/19/14	l)			11, at	HOU	(1/7/17)
	es for Loss																	1/7/17)
	eptions																	,
									,							None		



Ht: 6-6 Wt: 317 DOB: 8/1/1989 College: Mississippi Bears Season: 4 NFL Season: 8 Acquired: Unrestricted free agent in 2016 (ARI)

# **OFFENSIVE LINE**

**PRO CAREER:** Entering his eighth NFL season appearing in 103 games with 95 starts with the Arizona Cardinals (2012-15) and Chicago Bears (2016-19) ... part of an offensive line that allowed just 27 sacks in 2015 (tied for 4th fewest in the NFL) and 28 sacks in 2014 (tied for the 6th fewest in the NFL) ... helped the Cardinals gain 6,692 yards from scrimmage in 2015, which ranked 2nd in the NFL and 2nd in tranchise history ... one of six offensive linemen in the NFL that started all 16 contests as rookies in 2012 ... started 3 of 3 postseason contests.

### CAREER TRANSACTIONS:

	Date	From Team	To Team	Description
	01/26/2019	Chicago Bears	Chicago Bears	re-signed (Four-year extension (through 2022))
/	03/09/2016	Arizona Cardinals	Chicago Bears	signed/unrest FA (Three-year contract (through 2018))
	03/09/2016	Arizona Cardinals	Arizona Cardinals	Declared Free Agent
/	09/21/2015	Arizon <del>a Cardi</del> nals	Arizona Cardinals	suspension lifted
/	09/05/2015	Arizona Cardinals	Arizona Cardinals	suspended (2 games)
/	05/15/2012 /	Arizona Cardinals	Arizona Cardinals	signed/draft choice (Four-year contract (through 2015))

**2019 SEASON:** Started three games at RT, inactive for game three.

### **BOBBY MASSIE'S CAREER STATISTICS**

#### REGULAR SEASON

**GAMES PLAYED-STARTED - 101-95:** 2012 ARI (16-16); 2013 ARI (8-0); 2014 ARI (16-16); 2015 ARI (14-14); 2016 CHI (15-15); 2017 CHI (15-75); 2018 CHI (16-16); 2019 CHI (3-3).

#### POSTSEASON

GAMÉS PLAYED-STARTED - 1-1: 2018 CHI (1-1)







**MCMANIS** 

 Ht: 6-1
 Wt: 193

 DOB: 12/19/1987
 College: Northwestern

 Bears Season: 8
 NFL Season: 10

 Acquired: Trade with HOU in 2012

**DEFENSIVE BACK** 

**PRO CAREER:** Appeared in 124 contests (6 starts) over nine seasons with Houston (2010-11) and Chicago (2012-19), recording 51 tackles, 2 interceptions, 1 sack, 2 tackles for loss and 9 pass breakups ... has added 101 STTs, 1 blocked punt (which was returned by the Bears for a touchdown), 1 blocked FG, 1 forced fumble and 3 fumble recoveries on special teams ... also owns 11 kickoff returns for 230 yards (20.9 avg) ... his 80 special teams tackles leads the Bears since joining the team 2012 ... has ranked in the top 3 on the Bears in special teams tackles in each of his six seasons with the Bears (1st in 2017, 2016 & 2015, 2nd in 2012 & 2014, 3rd in 2012).

HONOR AND AWARDS: 2012: NFC Special Teams Player of the Week (11/4/12).

#### CAREER TRANSACTIONS:

	Date	From Team	To Team	Description
	03/27/2018	Chicago Bears	Chicago Bears	re-signed/unrest FA (Two-year contract (through 2019))
	03/14/2018	Chicago Bears	Chicago Bears	Declared Free Agent
	03/10/2016	Chicago Bears	Chicago Bears	re-signed/unrest FA (Two-year contract (through 2017))
	03/09/2016	Chicago Bears	Chicago Bears	Declared Free Agent
	04/01/2015	Chicago Bears	Chicago Bears	re-signed/unrest FA (One-year contract (through 2015))
	03/10/2015	Chicago Bears	Chicago Bears	Declared Free Agent
	03/19/2014	Chicago Bears	Chicago Bears	re-signed/unrest FA (One-year contract (through 2014))
*	03/11/2014	Chicago Bears	Chicago Bears	Declared Free Agent
	08/31/2012	Houston Texans	Chicago Bears	traded (for FB Tyler Clutts)
	05/28/2010	Houston Texans	Houston Texans	signed/draft choice (Four-year contract)

2019 SEASON: Appeared in two games as a reserve, recording two STTs... inactive for Week 2-3.

#### 2019 CHICAGO BEARS

Date	Орр.	Tkls-S	Sk-YL	INT-Yds	PD	FF	FR	TFL
9/5	GB	0-0	0-0	0-0	0	0	0	0
9/15	at DEN			INACTIVE				
9/23	at WAS			INACTIVE				
9/29	MIN	0-0	0-0	0-0	0	0	0	0
10/6	at OAK							
10/20	NO							
10/27	LAC							
11/3	at PHI							
11/10	DET							
11/17	at LAR							
11/24	NYG							
11/28	at DET							
12/5	DAL							
12/15	at GB							
12/22	KC							
12/29	at MIN						-	-
Totals		0-0	0-0	0-0	0	0	0	0

\*Denotes Game Started

	AR SEASON				T	ackle	s			Inter	cepti	ons		F	umbl	25	Mis	sc.
Year	Team	GP	GS	Tot	S	A	Sk	Yds	No	Yds	Ĺg	TD	PD	FF	FR	Yds	TFL	ST
2010	Houston	14	0	2	1	1	0.0	0.0	1	1	1	0	1	0	0	0	0.0	11
2011	Houston	9	0	40	0	0	0.0	0.0	0	0	-	0	0	1	0	0	0.0	5
2012	Chicago	12	O Ì	lo	0	0	0.0	0.0	0	0	-	0	0	0	1	0	0.0	10
2013	Chicago	15	1	1	1	0	0.0	0.0	0	0	-	0	1	0	0	0	0.0	15
2014	Chicago	12	0	4	3	1	0.0	0.0	0	0	-	0	0	0	1	0	0.0	13
2015	Chicago	16	4	19	12	7	0.0	0.0	0	0	-	0	3	0	0	0	0.0	17
2016	Chicago	16	0	3	3	0	0.0	0.0	0	0	-	0	0	0	0	0	0.0	13
2017	Chicago	13	0	1	1	0	0.0	0.0	0	0	-	0	0	0	0	0	0.0	12
2018	Chicago	15	1	21	19	2	1.0	7.0	1	0	0	0	4	0	0	0	2.0	4
2019	Chicago	2	0	0	0	0	0.0	0.0	0	0	-	0	0	0	0	0	0.0	2
Bears	totals	101	6	49	39	10	1.0	7.0	1	0	0	0	8	0	2	0	2.0	87
NFL to	otals	124	6	51	40	11	1.0	7.0	2	1	1	0	9	1	2	0	2.0	10
POST	SEASON			1		ackle	-		1	Inter	conti	075			umble		Mi	
Year	Team	GP	GS	Tot	s		Sk	Yds	No		Lg		PD	FF		Yds	TFL	
2011	Houston	2 Z	0	0	0	Ô	0.0	0.0		0	-5	0	0	0	0	0	0.0	0
2018	Chicago	1-1-	1	3	2	1	0.0	0.0	0	Ő	-	Ő	3	0	0	0	1.0	0
NFL to	J / /	3	1	3	2	1	0.0	0.0	n n	n	-	n	3	n	n	0	1.0	0
				5	-	•	0.0	0.0	Ŭ	•		Ŭ	-	•	Ũ	Ŭ		Ŭ
ADDIT	HONAL STATS: E	Blocked P	unts -	<b>1:</b> 1 at	TEN	(1/4/	12). <b>Ki</b>	ckoff F	Return	<b>s -</b> 11 fe	or 230	) yarc	ls. Bloc	ked F	<b>G -</b> 1 v	s. PIT (	9/24/	17).
				~														
SEAS	DN / CAREER /		19	5					<b>C</b> -1	reer						Play	.ff	
//	/ / \	/									- 4	0 (10)						
Tackle	es		one								J (1) /							1/6/







7 ANTHONY MILLER

Ht: 5-11Wt: 190DOB: 10/9/1994College: MemphisBears Season: 2NFL Season: 2Acquired: 2nd round of 2018 draft (51st overall)

# WIDE RECEIVER

**PRO CAREER:** In his second season after being drafted in the 2nd round (51st overall) in the 2018 draft... has appeared in 19 games with four starts, catching 37 passes for 451 yards (12.2 avg) and seven touchdowns, the second most among NFL rookie WRs (Calvin Ridley, ATL, 10) and the most by a Bears rookie WR since 1996 ... caught first career touchdown on Monday Night Football on a 10-yard pass from Mitchell Trubisky against SEA ... season-high 122 yards receiving and a score in the win vs. Detroit (11/11) ... caught three passes for 34 yards in Wild Card playoff game vs. PHI.

#### **CAREER TRANSACTIONS:**

Date	From Team	To Team	Description
05/10/2018	Chicago Bears	Chicago Bears	signed/draft choice (Four-year contract (through 2021))

2019 SEASON: Appeared in four games, recording four receptions for 28 yards.

### 2019 CHICAGO BEARS

Date	Opp.	Rec	Yds	Avg	Lg	TD
9/5	GB	0	0	0.0	-	0
9/15	at DEN	1	2	2.0	2	0
9/23	at WAS	1	15	15.0	15	0
9/29	MIN	2	11	5.5	6	0
10/6	at OAK					
10/20	NO					
10/27	LAC					
11/3	at PHI					
11/10	DET					
11/17	at LAR					
11/24	NYG					
11/28	at DET					
12/5	DAL					
12/15	at GB					
12/22	KC					
12/29	at MIN					
Totals		4	28	7.0	15	0

\*Denotes Games Started

### **ANTHONY MILLER'S CAREER STATISTICS**

				· · · · · · · · · · · · · · · · · · ·		/
R SEASON						
Team	GP-GS	Rec	Yds	Avg	Lg	TD
Chicago	15-4	33	423	12.8	55	7
Chicago	4-0	4	28	8.5	15	0
2	19-4	37	441	12.2	55	7
ASON						
Team	GP-GS	Rec	Yds	Avg	Lg	TD
Chicago	1-0	3	34	11.3	23	0
/ CAREER / PLAY	OFF HIGHS					
	2019		Career		Playo	off
ns	2, vs. MIN (9/	/29)	5, twice			HI (1/6/19)
Reception		3/23)	55, vs. DET (11/1	1/18)		PHI (1/6/19
•						
-						
4 9	Team Chicago Chicago SON Team Chicago / CAREER / PLAY ns g Yards	Team         CP-CS           Chicago         15-4           Chicago         4-0           19-4         19-4           \SON         Chicago           Team         CP-CS           Chicago         1-0           / CAREER / PLAYOFF HIGHS         2019           ns	Team         GP-CS         Rec           Chicago         15-4         33           Chicago         4-0         4           19-4         37             XSON           Team         GP-CS         Rec           Chicago         1-0         3    / CAREER / PLAYOFF HIGHS           2019         ns	Team         CP-GS         Rec         Yds           Chicago         15-4         33         423           Chicago         4-0         4         28           19-4         37         441           NSON	Team         CP-CS         Rec         Yds         Avg           Chicago         15-4         33         423         12.8           Chicago         4-0         4         28         8.5           19-4         37         441         12.2           NSON         Team         CP-CS         Rec         Yds         Avg           Chicago         1-0         3         34         11.3           / CAREER / PLAYOFF HIGHS           2019         Career           ns	Team         CP-GS         Rec         Yds         Avg         Lg           Chicago         15-4         33         423         12.8         55           Chicago         4-0         4         28         8.5         15           19-4         37         441         12.2         55           ISON         Team         GP-GS         Rec         Yds         Avg         Lg           Chicago         1-0         3         34         11.3         23



**2019 SEASON:** Appared in three games (two starts), rushing 58 times for 200 yards (3.4 avg) and one touchdown ... rushed 18 times for 62 yards and scored his first career touchdown at Denver in Week 2 ... adds eight receptions for 61 yards (7.6 avg).

2019 CHI	AGO BEARS									
Date	Opp. Rush	Yards	Avg.	Lg	TD	Rec.	Yards	Avg.	Lg	TD
9/5*	GB 6	18	3.0	6	0	1	27	27.0	27	0
9/15*	at DEN 18	6,2	3.4	12	1	1	6	6.0	6	0
9/23	at WAS / 13	67	5.2	25	0	3	14	4.7	6	0
9/29	MIN 21	53	2.5	7	0	3	14	4.7	10	0
10/6	at ØAK									
10/20	NO /									
10/27	LAC /									
/11/3/	at PHI									
11/10	DET //									
/11/17	at LAR									
11/24	NYG/									
11/28	/at/DET									
12/5	ØAL /	)								
12/15	at GB / /									
12/22	КС / /									
12/29	at MIN /	/								
Totals	58	200	3.4	25	1	8	61	7.6	27	0
/ /										

#### \*Denotes Game Started

**COLLEGE CAREER:** Played three seasons in Ames, finishing with 2,925 rushing yards (sixth in ISU history) and 26 rushing touchdowns (eighth in school history) ... posted 15 100-yard rushing games (third best) and racked up 3,507 all-purpose yards (sixth best) ... recorded 71 career receptions, fifth-best all-time by a Cyclone running back, for 582 yards. **2018:** First-Team All-American by Pro Football Focus ... first-Team All-Big 12 by the AP and ESPN and a second-team choice by the Coaches ... second-Team Academic All-Big 12 ... Jason Witten Man of the Year semifinalist ... broke the 1,000-yard rushing barrier for the second consecutive year (1,216), becoming the eighth Cyclone with multiple 1,000-yard seasons ... had seven 100-yard rushing games/ tying for third on ISU's season list, and 13 rushing touchdowns, tying for second in the Big 12 and ninth on ISU's season list ... led the nation in forced missed tackles according to Pro Football Focus for the second-straight year (99). **2017:** First-Team All-American by Pro Football Focus ... First-Team All-Big 12 ... started all 13 games ... ranked third in the Big 12 in rushing yards per game (88.2) ... became the 14th Cyclone rusher in school history to reach the 1,000-yard barrier (1,146 yards) to rank 17th on ISU's season record book ... had six 100-yard rushing games, tying for ninth on ISU's season list, and 11 rushing touchdowns, ranking third in the Big 12 ... led the nation in forced missed tackles (109), the most in a season by an FBS player since Pro Football Focus began tracking the stat in 2014.


**PERSONAL:** Played at Mount Healthy High School in Cincinnati, Ohio... three-star recruit by Scout and ESPN ... ranked as the 67th-best running back nationally by Scout ... three-time all-state selection, rushing for 6,666 yards and 91 TDs in his four-year career ... was a dual-threat quarterback ... named the Division III Ohio Player of the Year by the AP in 2015 ... rushed for 2,707 yards in 2015... tallied 41 rushing TDs and averaged 10.1 yards per carry ... posted seven 200-yard games and three 300-yard games ... rambled for a career-high 373 yards vs. Edgewood ... also passed for 726 yards and seven TDs.

### DAVID MONTGOMERY'S COLLEGE STATISTICS

Year	Team	GP	Rush	Yds	Avg	Lg	TD	Rec	Yds	Avg	Lg	TD
2016	lowa State	12	109	563	5.2	46	2	13	129	9.9	28	0
2017	lowa State	13	258	1,146	4.4	58	11	36	296	8.2	46	0
2018	lowa State	12	257	1,216	4.7	39	13	22	157	7.1	53	0
Totals		37	624	2,925	4.7	58	26	71	582	8.2	53	0







**BR** NICHOLS

Ht: 6-4Wt: 290DOB: 9/14/1996College: DelawareBears Season: 2NFL Season: 2Acquired: 5th round of the 2018 NFL Draft (145th overall)

# DEFENSIVE LINE

**PRO CAREER:** Enters second season after being drafted in the 5th round (145th overall) in the 2018 draft... has appeared in 16 games (eight starts), recording 30 tackles, 3.0 sacks, two forced fumbles, one fumble recovery and five tackles for loss ... appeared as a reserve in Wild Card playoff game vs. PHI (1/6/19).

HONORS AND AWARDS: 2018: ESPN.com All-Rookie Team

#### **CAREER TRANSACTIONS:**

Date	From Team	To Team	Description
05/10/2018	Chicago Bears	Chicago Bears	signed/draft choice (Four-year contract (through 2021))

2019 SEASON: Started two games, recording two tackles.. inactive Week 3-4.

#### 2019 CHICAGO BEARS

Date	Opp.	Tkls-S	Sk-YL	INT-Yds	PD	FF	FR	TFL
9/5*	GB	1-0	0-0	0-0	0	0	0	0
9/15*	at DEN	1-1	0-0	0-0	0	0	0	0
9/23	at WAS			INACTIVE				
9/29	MIN			INACTIVE				
10/6	at OAK							
10/20	NO							
10/27	LAC							
11/3	at PHI							
11/10	DET							
11/17	at LAR							
11/24	NYG							
11/28	at DET							
12/5	DAL							
12/15	at GB							
12/22	KC							
	at MIN							
Totals		2-1	0-0	0-0	0	0	0	0
	9/5* 9/15* 9/23 9/29 10/6 10/20 10/27 11/3 11/10 11/17 11/24 11/28 12/5 12/15 12/22 12/29	9/5*         GB           9/15*         at DEN           9/23         at WAS           9/29         MIN           10/6         at OAK           10/20         NO           10/21         LAC           11/3         at PHI           11/10         DET           11/17         at LAR           11/12         at DET           11/28         at DET           12/55         DAL           12/15         at GB           12/22         KC           12/29         at MIN	9/5*         CB         1-0           9/15*         at DEN         1-1           9/23         at WAS         9/29           9/29         MIN         10/6           10/6         at OAK         10/20           10/20         NO         10/27           10/21         LAC         11/3           11/10         DET         11/17           11/12         at LAR         11/12           11/28         at DET         11/28           12/15         DAL         12/15           12/15         at GB         12/22           12/22         KC         12/22	9/5*         GB         1-0         0-0           9/15*         at DEN         1-1         0-0           9/23         at WAS         9/29         MIN           10/6         at OAK         10         10           10/20         NO         101/27         LAC           10/20         NO         101/27         LAC           11/3         at PHI         11/10         DET           11/10         DET         11/17         at LAR           11/12         at DET         11/12           11/28         at DET         12/25           12/15         at GB         12/215           12/22         KC         12/22           12/29         at MIN	9/5*         GB         1-0         0-0         0-0         9/0         9/10         9/23         at DEN         1-1         0-0         0-0         9/23         at WAS         INACTIVE         9/29         MIN         INACTIVE         9/29         MIN         INACTIVE         9/20         MIN         INACTIVE         10/6         at OAK         10/20         NO         10/20         NO         10/20         NO         10/21         LAC         11/10         DET         11/10         DET         11/17         at LAR         11/12         NYG         11/12         At DET         12/25         DAL         12/15         at GB         12/215         at GB         12/229         at MIN	9/5*         GB         1-0         0-0         0         0         9           9/15*         at DEN         1-1         0-0         0-0         0         9         9         9         11         0-0         0-0         0         9         9         9         11         1-1         0-0         0-0         0         9         9         3         at WAS         INACTIVE         9         9         MIN         INACTIVE         9         9         MIN         INACTIVE         9         10         at OAK         10         <	9/5*       GB       1-0       0-0       0-0       0         9/15*       at DEN       1-1       0-0       0-0       0         9/23       at WAS       INACTIVE         9/29       MIN       INACTIVE         9/29       MIN       INACTIVE         10/6       at OAK       10/20         10/20       NO       10/27         10/20       NO       10/27         10/21       LAC       11/3         11/10       DET       11/10         11/17       at LAR       11/12         11/128       at DET       11/28         12/15       DAL       12/15         12/15       at GB       12/22         12/22       KC       12/22         12/29       at MIN       11/10	9/5*       GB       1-0       0-0       0       0       0         9/15*       at DEN       1-1       0-0       0-0       0       0       0         9/23       at WAS       INACTIVE       9/29       MIN       INACTIVE       9/29         9/29       MIN       INACTIVE       10/20       11/10       DET       11/10       DET       11/124       11/24       NYG       11/24       11/20       12/20       12/20       12/20       12/20       12/21       12/20       12/

\*Denotes Game Started

### BILAL NICHOLS' CAREER STATISTICS

					Т	ackle	S			Inter	rcepti	ons		F	umbl	es	Mis	5C.
Year	Team	GP	GS	Tot	S	Α	Sk	Yds	No	Yds	Lg	TD	PD	FF	FR	Yds	TFL	STT
2018	Chicago	14	6	28	20	8	3.0	29.5	0	0	-	0	0	2	1	0	5	0
2019	Chicago	2	2	2	1	1	0.0	0.0	0	0	-	0	0	0	0	0	0	0
Totals	5	16	8	30	21	9	3.0	29.5	0	0	-	0	0	0	0	0	0	0
POSTS	EASON																	
					т	ackle	S			Inter	rcepti	ons		F	umbl	es	Mis	5C.
Year	Team	GP	GS	Tot	S	Α	Sk	Yds	No	Yds	Lg	TD	PD	FF	FR	Yds	TFL	STT
2018	Chicago	1	0	0	0	0	0.0	0.0	0	0	-	0	0	0	0	0	0	0
SEASO	N/CAREER/	PLAYOF	F HIGH	s														
			2019					Ca	reer					Pla	yoff			
Tackles	5		.1, twi	ce				6,	at NY	′G (12/	2/18)			Noi	ne			
Solos			.1, at [	DEN (9	/15)				four t	imes				Noi	ne			
Tackles	s For Loss		. None					2,	vs. TE	3 (9/30	)/18)			Noi	ne			
Sacks			None					1	twice					No	ne			



HONORS AND AWARDS: 2014: All-Rookie (PFWA & Mel Kiper).

#### CAREER TRANSACTIONS:

	CAREER IRAN	SAUTIUNS:		
	Date	From Team	To Team	Description
	03/20/2019	Chicago Bears	Chicago Bears	signed/unrest FA (Two-year contract (through 2020))
/	03/13/2019//	Chicago Bears	Chicago Bears	Declared Free Agent
	03/16/2018	Chicago Bears	Chicago Bears	re-signed/unrest FA (One-year contract (through 2018))
	03/14/2018	Chicago Bears	Chicago Bears	Declared Free Agent
/	05/13/2014	Chicago Bears	Chicago Bears	signed/draft choice (Four-year contract (through 2017))

**2019 SEASON:** Appeared in four games, punting 21 times for 1,009 yards (48.0 avg), recording a long of 75 with four landing inside the 20... 75 yard punt at DEN (9/15) was a career-high for him.

/	/	/	/				
2019 CHICA	GO BEARS	/ /	· /				
DATE	Орр. /	Nó.	Y ds	Avg	Net	Long	In-20
9/5	GB /	/ 8	/341	42.6	42.5	53	3
/9/15	at D/ÉN /	5	/ 287	57.4	50.4	75	1
9/23	at/WAS/	3/	140	46.7	35.0	50	0
9/29	/MIN /	۶	241	48.2	45.8	64	2
10/6 /	at Q⁄AK	/					
10/20 /	NØ	/					
10/27/	LAC /						
11/3/	at PHI						
11/10	DET /						
/1/17	at Ļ⁄AR						
11/24	N∕YG						
11/28	at DET						
12//5	DAL						
/12/15	at GB						
12/22 /	KC						
12/39/	at MIN						
Totals		21	1,009	48.0	44.1	75	6
/							

### PAT O'DONNELL'S CAREER STATISTICS

Year	Team	GP	Punts	Yds	Avg	Opp Ret	Yds	Net	TB	In-20	Lg	Blk
2014	Chicago	16	71	3,107	43.8	33	335	37.7	3	20	61	1
2015	Chicago	15	70	3,097	44.2	27	197	39.7	4	28	72	1
2016	Chicago	16	68	2,994	44.0	22	282	38.4	5	24	67	0
2017	Chicago	16	87	4,087	47.0	49	512	39.7	6	27	69	0
2018	Chicago	16	62	2,791	45.0	20	150	39.7	7	28	65	1
2019	Chicago	4	21	1,009	48.0	11	63	44.1	1	6	75	0
NFL t	otals	83	379	17,085	45.1	162	1,539	39.3	26	133	75	3
POST	SEASON											
Year	Team	GP	Punts	Yds	Avg	Opp Ret	Yds	Net	TB	In-20	Lg	Blk
2018	Chicago	1	6	243	40 5	1	-1	40.7	Π	4	49	Π

ADDITIONAL STATS: Special Teams Tackles - 5: 2014 (2); 2015 (2); 2017 (2). Passing - 1 for 1, 38 yards, 1 touchdown.


### SEASON / CAREER / PLAYOFF HIGHS

	2019	Career	Playoff
Punts	8, vs. GB (9/5)		6, vs. PHI (1/6/19)
Punting Yards			243, vs. PHI (1/6/19)
Gross Avg. (Min 4)	57.4, at DEN (9/15)		40.5, vs. PHI (1/6/19)
Punts In-the-20	3, vs. GB (9/5)		4, vs. PHI (1/6/19)
Longest Punt	75, at DEN (9/15)		49, vs. PHI (1/6/19)





121



PATTERSOI

Ht: 6-2Wt: 228DOB: 3/17/1991College: TennesseeBears Season: 1NFL Season: 7Acquired: Unrestricted free agent in 2019 ( NE)

# WIDE RECEIVER

**PRO CAREER:** A two-time Pro Bowl returner has appeared in 99 games (33 starts) through six seasons with the Minnesota Vikings (2013-16), Oakland Raiders (2017), New England Patriots (2018) and Chicago Bears (2019), tallying 1,884 receiving yards on 187 receptions (10.1 avg.) and 748 rushing yards on 95 attempts (7.9 avg.) ... as a return man, Patterson owns 5,328 kick return yards on 178 attempts (29.9 avg.) and has returned one punt for nine yards ... having twice led the NFL in kick return touchdowns both as a rookie in 2013 (2) and once more in 2015 (2), Patterson also has the most overall kickoff returns for touchdowns in the NFL since entering the league in 2013 (6) ... led the NFL in kick return average on three occasions: 2013 (32.4), 2015 (31.8) and once more in 2016 (31.7) ... he and former Bears running back Gale Sayers are the only two return specialists in NFL history with a kick return average at or above 30.0.

HONORS AND AWARDS: 2013: Pro Bowl Selection, PFWA All-NFL team, PFWA All-Rookie Team, All-Pro selection. 2015: PFWA All-NFL team. 2016: Pro Bowl Selection, PFWA All-NFL team, All-Pro selection.

#### CAREER TRANSACTIONS:

	Date	From Team	To Team	Description
	03/13/2019	New England Patriots	Chicago Bears	signed/unrest FA (Two-year contract (through 2020))
•	03/13/2019	New England Patriots	New England Patriots	Declared Free Agent
	03/19/2018	Oakland Raiders	New England Patriots	traded (w/ draft pick for 2018 fifth-round pick)
	03/13/2017	Minnesota Vikings	Oakland Raiders	signed/unrest FA (Two-year contract (through 2018))
	03/09/2017	Minnesota Vikings	Minnesota Vikings	Declared Free Agent
*	05/03/2016	Minnesota Vikings	Minnesota Vikings	team declines option (Fifth-year option on rookie contract)
	07/25/2013	Minnesota Vikings	Minnesota Vikings	signed/draft choice (Four-year contract (fifth-year option))

**2019 SEASON:** Appeared in four games (three starts), catching three passes for 12 yards and rushing nine times for 66 yards (7.3 avg), including 46-yard run at DEN (9/15)... also adds two STTs.

#### 2019 CHICAGO BEARS

Date	Орр.	Rec	Yds	Avg	Long	TD
9/5	GB	1	3	3.0	3	0
9/15*	at DEN	0	0	0.0	-	0
9/23*	at WAS	1	6	6.0	6	0
9/29*	MIN	1	3	3.0	3	0
10/6	at OAK					
10/20	NO					
10/27	LAC					
11/3	at PHI					
11/10	DET					
11/17	at LAR					
11/24	NYG					
11/28	at DET					
12/5	DAL					
12/15	at GB					
12/22	KC					
12/29	at MIN					
Totals		3	12	4.0	6	0

	<b>\</b>												
	COR	DARR		Рат		TON'	5 AF			ATI5	I H		
REGUL	AR SEASON			74	$\langle \rangle$								
Year		GP-GS	Rec	Yds	Avg	Lg	TD	Rush	Yds	Avg	Lg	TD	
2013	Minnesota	16-6	45	469	10.4	79t	4	12	158	13.2	50t	3	
2014	Minnesota	16-7	-33	384	11.6	28	1	10	117	11.7	67t	1	
2015	Minnesota	16-1	2	10	5.0	9	0	2	15	7.5	9	0	
2016	Minnesota	16-8	52	453	8.7	39	2	7	43	6.1	22	0	
2017	Oakland	16-2	31	309	10.0	59	0	13	121	9.3	47t	2	
2018	New England	15-6	21	247	11.8	55t	3	42	228	5.4	27	1	
2019	Chicago	4-3	3	12	4.0	6	0	9	66	7.3	46	0	
NFL to	tals	99-33	187	1,884	10.1	79t	10	95	748	7.9	67t	7	
Year	Team	KR	Yds	Avg	LG	TD		PR	FC	Yds	Avg	Lg	TD
2013	Minnesota	43	1,393	32.4	109t	2		0	1	0	Ō	ō	0
2014	Minnesota	34	871	25.6	51	0		0	0	0	0	0	0
2015	Minnesota	32	1,019	31.8	101t	2		0	0	0	0	0	0
2016	Minnesota	25	792	31.7	104t	1		1	1	9	9.0	9	0
2017	Oakland	19	538	28.3	49	0		0	0	0	0	0	0
2018	New England	23	663	28.8	95t	1		0	0	0	0	0	0
2019	Chicago	2	52	26.0	29	0		0	0	0	0.0	-	0
NFL to	tals	178	5,328	29.9	109t	6		1	2	9	9.0	9	0
POSTS	EASON												
Year	Team	GP-GS	Rush	Yds	Avg	Lg	TD	Rec	Yds	Avg	-	TD	
2016	Minnesota	1-0	0	0	0.0	0	0	3	27	9.0	19	0	
2018	New England	3-0	3	10	3.3	6	0	0	0	0.0	-	0	
NFL to	tals	4-0	3	10	3.3	6	0	4	32	8.0	15	0	
Year	Team	KR	Yds	Avg	LG	TD		PR	FC	Yds	Avg	Lg	TD
2016	Minnesota	3	65	21.7	34	0		0	0	0	0.0	-	0
2018	New England	5	141	28.2	38	0		0	0	0	0.0	-	0
NFL to	tals	8	206	25.8	38	0		0	0	0	0.0	-	0
SEASO	N / CAREER / PL	AYOFF HIG											
	. / / /		2019					reer				Playo	
Recept													
	ing Yards												
	t Reception												KL (1/20/1
	ing TDs												י ר/ כ/ חאו
	g Yards t Run												
	g TDs												AK (2/3/19
Rushin	g rus	•••••	11011	e				seven time	5			. NUTIE	





**PIERRE-LOUIS** 

Ht: 6-0Wt: 231DOB: 10/7/1991College: Boston CollegeBears Season: 1NFL Season: 6Acquired: Signed free agent in 2019

# LINEBACKER

**PRO CAREER: PRO CAREER:** Recorded 72 tackles, 1 sack, 3 TFLs, 1 forced fumble and 1 fumble recovery in 60 career games (1 start) over 5 NFL seasons with the Seattle Seahawks, Kansas City Chiefs and New York Jets. .. adds 25 STTs.

#### CAREER TRANSACTIONS:

Date	From Team	To Team	Description
05/08/2019	New York Jets	Chicago Bears	signed/unrest FA (One-year contract (through 2019))
03/13/2019	New York Jets	New York Jets	Declared Free Agent
09/11/2018	New York Jets	New York Jets	suspension lifted
09/01/2018	New York Jets	New York Jets	suspended (1 game (NFL Substance Abuse Policy))
03/23/2018	Kansas City Chiefs	New York Jets	signed/unrest FA (Two-year contract (through 2019))
03/14/2018	Kansas City Chiefs	Kansas City Chiefs	Declared Free Agent
07/28/2017	Seattle Seahawks	Kansas City Chiefs	traded (for LB D.J. Alexander)
05/27/2014	Seattle Seahawks	Seattle Seahawks	signed/draft choice (Four-year contract (through 2017))

2019 SEASON: Appeared in four games, recording four tackles and two special teams tackles.

#### **2019 CHICAGO BEARS**

			-					
Date	Opp.	Tkls-S	Sk-YL	INT-Yds	PD	FF	FR	TFL
9/5	GB	0-0	0-0	0-0	0	0	0	0
9/15	at DEN	0-0	0-0	0-0	0	0	0	0
9/23	at WAS	0-0	0-0	0-0	0	0	0	0
9/29	MIN	4-4	0-0	0-0	0	0	0	0
10/6	at OAK							
10/20	NO							
10/27	LAC							
11/3	at PHI							
11/10	DET							
11/17	at LAR							
11/24	NYG							
11/28	at DET							
12/5	DAL							
12/15	at GB							
12/22	KC							
12/29	at MIN							
Totals		4-4	0-0	0-0	0	0	0	0

\*Denotes Game Started

REGULAR SEASON				V.	$\overline{\bigwedge}$	<u> </u>			1								
					ackle	1 1				cepti				umble		Mis	
Year Team	GP	GS	Tot	S	A	Sk	Yds	No	Yds	Lg	TD	PD	FF		Yds		STI
2014 Seattle	7		10	7	3	0.0		0	0	-	0	0	0	1	0	1	3
2015 Seattle	14	1	\ 12	3	9	0.0	V0.0	0	0	-	0	1	0	0	0	0	6
2016 Seattle	13	0	77	3	4	0.0	0.0	0	0	-	0	0	0	0	0	0	5
2017 Kansas City	14	0	35	25	10	0.0	0.0	0	0	-	0	2	0	0	0	1	6
2018 N.Y. Jets	9	0	4	4	0	1.0	0.0	0	0	-	0	0	1	0	0	1	3
2019 Chicago	4	0	4	4	0	0.0	0.0	0	0	-	0	0	0	0	0	0	2
Totals	61	1	72	46	26	1.0	29.5	0	0	-	0	3	1	1	0	3	25
POSTSEASON				Т	ackle	s			Inter	cepti	ons		F	umble	25	Mis	sc.
Year Team	GP	GS	Tot	S	Α	Sk	Yds	No	Yds	Lg	TD	PD	FF	FR	Yds	TFL	STI
2015 Seattle	1	0	0	0	0	0.0	0.0	0	0	-	0	0	0	0	0	0	1
2016 Seattle	2	0	0	0	0	0.0	0.0	0	0	-	0	0	0	0	0	0	0
2017 Kansas City	1	0	5	3	2	0.0	0.0	0	0	-	0	0	1	0	0	0	1
Totals	4	0	5	3	2	0.0	0.0	0	0	-	0	0	1	0	0	0	2
SEASON / CAREER //	LAYOF	F HIGH	IS														
	/	2019						reer						yoff			
Tackles																	
Solos	/	.4, vs.	MIN (S	3/29)			6,	at DA	L (11/!	5/17).			3, v	s. TEI	N (1/6/	18)	









Ht: 6-0 Wt: 185 **DOB:** 9/13/1995 Bears Season: 1 Acquired: Trade in 2019 (OAK)

**KICKER** 

**College:** Florida NFL Season: 1

PRO CAREER: Traded to Chicago after being signed by Raiders in 2018.

CAREER TRA	NSACTIONS:		
Date	From Team	To Team	Description
05/07/2019	Oakland Raiders	Chicago Bears traded (for co	onditional 2021 7th-round pick)
05/04/2018	Oakland Raiders	Oakland Raiders	signed
	<b>Date</b> 05/07/2019	From Team           05/07/2019         Oakland Raiders           05/04/2018         Oakland Raiders	Date         From Team         To Team           05/07/2019         Oakland Raiders         Chicago Bears traded (for control of the second s

2019 SEASON: Appeared in three games, connecting on 8-9 field goals and 6-6 PATs, including a 53-yard game-winner at Denver (9/15) as time expired ... appeared in his first career game vs. GB (9/5) ... connected on 1-1 attepmts, with a long of 38 yards.

COLLEGE: Connected on 29 of his last 30 field goal attempts between the end of the 2016 season and the entire 2017 campaign at Florida ... finished his career connection on 38-for-43 field goals (88.4 %), which ranks first in UF history (min. 35 attempts) ... 38 made field goals place him sixth all-time in Florida history ... connected on 16 straight field goals to close the 2017 season, which tied for the second longest streak in program history. PERSONAL: A standout soccer player at Miami Sunset Senior High School ... played soccer at ASA Community College in Miami prior to enrolling at Florida on a football scholarship ... only played in seven football games in his high school career, primarily handling kickoff duties and extra points for his high school team.

### EDDY PINEIRO'S CAREER STATISTICS

Year	Team	GP	FG-I		Pct	Lg	Blk	XP-XPA	Pct	Blk	Po	oints
2019	Chicago	4	8-9	9	88.9	53	0	6-6	100.0	0		30
/ear	Team	1-19	Pct	20-29	Pct	30-39	Pct	40-4	9 Pct		50+	Pct
2019	Chicago	0-0	-	1-1	100.0	4-4	100.0	1-3	2 50.0		2-2	100.0
SEAS	ON / CAREER /		IIGHS 019			Career			Playoff			
		2	019	(9/15)								
G At	ON / CAREER / tempts FGs	<b>2</b> 3,	<b>019</b> , at DEN (			Same			None			
G At Nade	tempts	<b>2</b> 3	<b>019</b> , at DEN ( , at DEN (	(9/15)		Same Same			None None			
G Att Made .onge	tempts FGs	<b>2</b> 3 3 	<b>019</b> , at DEN ( , at DEN ( 2, at DEN	(9/15) (9/15)		Same Same Same			None None None			
FG Att Made Longe PAT A	tempts FGs Ist FG	<b>2</b> 3 3 	<b>019</b> , at DEN ( , at DEN ( 2, at DEN , at WAS	(9/15) (9/15) (9/23)		Same Same Same Same			None None None None			



RIDLEY

**Ht:** 6-1 **DOB:** 7/21/1996 Wt: 199 College: Georgia

Acquired: 4th round of the 2019 NFL Draft (126th overall)

WIDE RECEIVER

2019 SEASON: Active but did not play in Week 4... inactive for Weeks 1-3.

**COLLEGE CAREER:** Played in 39 career games for the Bulldogs, recording 70 catches for 1,026 yards (14.7 avg) and 13 touchdowns. Last season he led the Bulldogs with 44 catches for 570 yards and nine scores. He was one of six Bulldogs with 22 or more catches on the season. For his efforts he was named one of Georgia's Most Improved Players in 2018 as the Bulldogs went 11-3 with an appearance in the Allstate Sugar Bowl.

2018: Started at WR in 12 of 14 games and finished with a team-best 44 catches for 570 yards and nine TDs ... team-high five catches for 87 yards at Missouri, including a 33-yard TD strike ... caught three passes, including a 10-yard, first-quarter score in season opener vs. Austin Peay ... had four catches for 37 yards at South Carolina ... three catches for 37 yards in win at Kentucky , team-high five receptions for 57 yards and one TD vs. Vanderbilt ... both of his catches vs. Georgia Tech went for TDs ... team-high five gatches for 59 yards and 1 TD vs. Alabama ... one of three Bulldogs to be named Offensive Most Improved Player at team's post-season awards gala. 2017: Played in 14 games, making seven starts ... finished with 14 catches for 218 yards and two TDs .../career-best six catches for 82 yards in CFP Championship Game vs. Alabama ... first career start came in the road win at Tennessee ..., first TD catch this season came vs. Missouri ... also had a scoring catch vs. Auburn ... hauled in a 47-yard pass from Jake Fromm to set up Georgia's first score against Samford ... had two catches for 18 yards at Notre Dame. 2016: Played in 11 games ,... had 12 catches for 238 yards and 2 TDs this season ... five catches for 67 yards vs. Vanderbilt ... among his three catches 🗴. Auburn was a one-handed grab that covered 57 yards ... caught two passes for 59 yards vs. Tennessee, ińcluding a ⁄47-yard TD/with :10 remaining ... caught one pass for a 14-yard TD vs. Florida ... had a 22-yard rush vs. Louisiana ... made collegiate debut vs. North Carolina ... early enrollee at Georgia in spring 2016 ... participated in spring drills ... caught four passes for 68 vards in the G-Day spring game. PERSONAL: Played at Deerfield Beach High School in Coconut Creek, Florida... 2016/Únder Armour All-American Game selection ... ESPN.com four-star prospect ... #40 ranked WR nationally ... Scout fourstar prospect, #169 overall prospect and #28 WR in the country ... #4 ranked WR in Florida...#6 WR and #21 overall prospect in Florida ... 247sports.com four-star prospect, #25 overall prospect in the state of Florida in the composite rankings, #56 WR and #41 overall prospect in the state of Florida 247sports.com specific rankings ... Rivals.com four-star prospect, #141 ranked WR nationally ... PrepStar Magazine four star prospect and Top All-American Team, ranked #187 prospect nationally ... listed as top performer on offense for Team Highlight at Under Armour Game ... caught 25 passes for 586 yards and six touchdowns his junior year ... graduated early from high school and enrolled at UGA in January, 2016.

		RI	LEY	RIDLE	¥'5 (	COLL	EGE	STAI	151	65		
Year	Team	GP	Rec	Yds	Avg	Lg	TD	Rush	Yds	Avg	Lg	TD
2016	Georgia	11	12	238	19.8	57	2	3	41	13.7	22	0
2017	Georgia	14	14	218	15.6	47	2	1	5	5.0	5	0
2018	Georgia	14	44	570	13.0	35	9	0	0	0.0	0	0
Totals	5	39	70	1.026	14.7	57	13	4	46	11.5	22	0







**ROBERTSON-HARRIS** 

Ht: 6-7Wt: 294DOB: 7/23/1993College: UTEPBears Season: 3NFL Season: 3Acquired: Undrafted free agent in 2016

# **DEFENSIVE LINE**

**PRO CAREER:** Appeared in 33 career games (two starts) for the Chicago Bears over three seasons, recording 41 tackles, 7.5 sacks, 3 pass defenses and 8 tackles for loss... Adds 3 special teams tackles... Joined the team as an undrafted free agent in 2016, appearing in the first three preseason games before he was placed on the illness/non-football injury list.

#### **CAREER TRANSACTIONS:**

•	Date	From Team	To Team	Description
	04/15/2019	Chicago Bears	Chicago Bears	re-signed/excl. FA (One-year tender (through 2019))
	02/07/2017	Chicago Bears	Chicago Bears	reinstated
	08/30/2016	Chicago Bears	Chicago Bears	reserve/non football injury
	05/06/2016	Chicago Bears	Chicago Bears	signed

2019 SEASON: Appeared in four games (two starts), recording nine tackles, 2.5 sacks and three TFLs.


#### 2019 CHICAGO BEARS

Date	Орр.	Tkls-S	Sk-YL	INT-Yds	PD	FF	FR	TFL
9/5	GB	3-3	1-10	0-0	0	0	0	2
9/15	at DEN	1-0	0-0	0-0	0	0	0	0
9/23*	at WAS	2-2	0-0	0-0	0	0	0	0
9/29*	MIN	3-2	1.5-13.5	0-0	0	0	0	1
10/6	at OAK							
10/20	NO							
10/27	LAC							
11/3	at PHI							
11/10	DET							
11/17	at LAR							
11/24	NYG							
11/28	at DET							
12/5	DAL							
12/15	at GB							
12/22	KC							
12/29	at MIN							
Totals		9-7	2.5-23.5	0-0	0	0	0	3
*Deno	tes Gam	e Starte	ed.					

### **ROY ROBERTSON-HARRIS' CAREER STATISTICS**

					1	Tackle	25			Inte	rcept	ions		F	umble	es	Mi	sc.
Year	Team	GP	GS	Tot	S	Α	Sk	Yds	No	Yds	Lg	TD	PD	FF	FR	Yds	TFL	STT
2017	Chicago	13	0	12	7	5	2.0	7.0	0	0	-	0	1	0	0	0	2	1
2018	Chicago	16	0	20	8	12	3.0	25.0	0	0	-	0	2	0	0	0	3	0
2019	Chicago	4	2	9	7	2	2.5	23.5	0	0	-	0	0	0	0	0	3	0
NFL to	otals	33	2	41	22	19	7.5	55.5	0	0	-	0	3	0	0	0	8	1
POSTS	SEASON				- 1	Tackle	16			Inte	rcept	ions		F	umble	95	Mi	isc.
Year	Team	GP	GS	Tot		A		Yds	No		•		PD	FF		Yds	TFL	
2018	Chicago	1	0	0	0	Ō	0.0	0.0	0	0	-	0	0	0	0	0	0	0
SEAS	DN/CAREER/	PLAYOF	F HIGH	S														
			2019					C	areer					Pla	yoff			
Tackle	es		.3, tw	ice				4	twice					Noi	ne			
Solos.			.3, tw	ice				4	vs. N	YJ (10/	28/18	B)		Noi	ne			
Sacks			.1.5, v	s. MIN	(9/29	)		S	ame					Noi	ne			
Taskle	es for loss		2 1/5	CB (Q)	E /10)			S	omo					No	10			

#### 비난다니 人名华芒蒂 医门口病名伊特



Wt: 211 **DOB:** 8/24/1993 **College:** Penn State Bears Season: 2 NFL Season: 6

Acquired: Unrestricted free agent in 2018 (JAX)

WIDE RECEIVER

Ht: 6-3

PRO CAREER: Appeared in 60 career NFL games (56 starts) over six seasons with the Jacksonville Jaguars (2014-17) and Chicago Bears (2018-19), recording 281 receptions for 3,882 yards (13.8 avg) and 26 touchdowns ... recorded four multiple TD games in Jacksonville, which are tied for the second most in franchise history ... has recorded at least one reception in all 60 career games ... his 14 TD receptions in 2015 with Jacksonville set the single-season franchise record ... posted a career-high of 10 receptions three times, most recently vs. PHI in 2018 Wild Card playoff game... owns 10 games of 100+ receiving yards ... five career multi-touchdown performances... caught 10 passes for 143 yards in Wild Card playoff game vs. PHI (1/6/19)... 10 receptions tied Matt Forte for most receptions in a postseason game and 143 receiving yards are most all-time in a postseason game in franchise history (passing Willie Gault - 129).

HONORS AND AWARDS: 2015 - Pro Bowl Selection.

### CAREER TRANSACTIONS:

Date	From Team	To Team	Description
03/14/2018//	Jacksonville Jaguars	Chicago Bears	signed/unrest FA (Four-year contract (through 2021))
03/14/2018	Jacksonville Jaguars	Jacksonville Jaguars	Declared Free Agent
06/24/2014	Jacksoriville Jaguars	Jacksonville Jaguars	signed/draft choice (Four-year contract (through 2017))

2019 SEASON: Appeared in four games (three starts), recording 24 receptions for 280 yards (11.7 avg).

#### 2019 CHICAGO BEARS

Date O	pp. / Re	ec )	/ds	Avg	Lg T	D
9/5 / Çi	в /	7 '	102	14.6	27	0
9/15* / at	: DEN /	4	41 .	10.3	25	0
	: WA⁄S	6	60 <sup>·</sup>	10.0	14	0
9/⁄29* / M	IN/	7	77	11.0	25	0
/10/6 / at	ÓAK					
/10/20/ N	Ó					
10/27 /L/	۹C					
11/3 at	: PHI					
/11/10 / DI	ET					
/11/17 / at	LAR					
′11/24/ N	YG					
11/2,8 at	DET					
12/5 D/	AL					
1⁄2/15 at	GB					
/12/22 KI	C					
/ 12/29 at	MIN					
Totals	2	24 2	80	11.7	27	0



## ALLEN ROBINSON'S CAREER STATISTICS

Year	Team	GP-GS	Rec	Yds	Avg	Lg	TD
2014	Jacksonville	10-8	48	548	11.4	54	2
2015	Jacksonville	16-16	80	1,400	17.5	90t	14
2016	Jacksonville	16-16	73	883	12.1	42	6
2017	Jacksonville	1-1	1	17	17.0	17	0
2018	Chicago	13-12	55	669	13.7	39	4
2019	Chicago	4-3	24	280	11.7	27	0
NFL tota	als	60-56	281	3,882	13.8	90t	26
POSTSE	ASON						
Year	Team	GP-GS	Rec	Yds	Avg	Lg	TC
2018	Chicago	1-1	10	143	14.3	45	1

	2019	Career	Playoff
Receptions			10, vs. PHI (1/6/19
Receiving Yards			143, vs. PHI (1/6/19
Longest Reception			
Receiving TDs	None		





Ht: 6-4Wt: 239DOB: 2/11/1988College: Utah StateBears Season: 3NFL Season: 4Acquired: Waived free agent in 2015 (BAL)

LONG SNAPPER

**PRO CAREER:** Appeared in 43 contests as a long snapper for the Ravens (2014) and Bears (2015-19) during the regular season and son and so appeared in 2 postseason contests as Ravens long snapper ... also spent time with the Miami Dolphins (2013), New York Jets (2013) and Tampa Bay Buccaneers (2014).

#### CAREER TRANSACTIONS:

$\geq$	Date	From Team	To Team	Description
	04/03/2019	Chicago Bears	Chicago Bears	re-signed/unrest FA (One-year contract (through 2019))
7	03/13/2019	Chicago Bears	Chicago Bears	Declared Free Agent
	04/03/2018	Chicago Bears	Chicago Bears	re-signed/unrest FA (One-year contract (through 2018))
	.03/14 <i>12</i> 018	Chicago Bears	Chicago Bears	Declared Free Agent
	03/04/2017	Chicago Bears	Chicago Bears	re-signed (One-year contract (through 2017))
/	09/05/2016	Chicago Bears	Chicago Bears	signed/unrest FA
	09/03/2016	Chicago Bears	Chicago Bears	cut
	11/28/2015	Baltimore Ravens	Chicago Bears	signed
	08/31/2015	Baltimore Ravens	Baltimore Ravens	cut
	04/21/2015	Baltimore Ravens	Baltimore Ravens	re-signed/excl. FA
	12/18/2014	/Tampa Bay/Buccaneers	Baltimore Ravens	signed
	04/09/2014 /	Tampa Bay Buccaneers	Tampa Bay Buccaneers	cut
/	Ø1/06/2014	New Yørk Jets	Tampa Bay Buccaneers	signed
/	08/26/2013 /	New/York Jets	New York Jets	cut
	07/23/2013 /	Miami Dolphins	New York Jets	signed
	05/15/2013	Miami Dolphins	Miami Dolphins	cut
	04/08/2013	Baltimore Ravens	Miami Dolphins	signed
	08/26/2012 /	Baltimore Ravens	Baltimore Ravens	cut
/	04/30/2012/	Baltimore Ravens	Baltimore Ravens	signed
/	09/03/2011	Baltimore Ravens	Baltimore Ravens	cut
	07/28/2011	Baltimore Ravens	Baltimore Ravens	signed
	/ /			

2019/SEASON: Appeared in four games, recording one STT.

### PATRICK SCALES' CAREER STATISTICS


#### **REGULAR SEASON**

GAMES PLAYED-STARTED - 43-0: 2014 BAL (2-0); 2015 CHI (5-0); 2016 CHI (16-0); 2017 (0-0); 2018 CHI (16-0); 2019 CHI (4-0). POSTSEASON

GAMES PLAYED-STARTED - 1-0: 2018 CHI (1-0); 2019 CHI (1-0).







**SHRHEEN** 

Ht: 6-6Wt: 270DOB: 10/24/1994College: AshlandBears Season: 3NFL Season: 3Acquired: 2nd round of the 2017 draft (45th overall)

# TIGHT END

**PRO CAREER:** Entering his third NFL season, appearing in 23 games (12 starts), catching 24 passes for 225 yards (9.4 avg) and 4 touchdowns... also has one reception for a two-point conversion.

#### **CAREER TRANSACTIONS:**

	Date	From Team	To Team	Description
٠	05/19/2017	Chicago Bears	Chicago Bears	signed/draft choice (Four-year contract (through 2020))

2019 SEASON: Appeared in four games (one start), recording seven receptions for 50 yards (7.1 avg).

#### 2019 CHICAGO BEARS


Date	Opp.	Rec	Yds	Avg	Long	TD
9/5*	GB	1	6	6.0	6	0
9/15	at DEN	З	24	8.0	9	0
9/23	at WAS	1	7	7.0	7	0
9/29	MIN	2	13	6.5	8	0
10/6	at OAK					
10/20	NO					
10/27	LAC					
11/3	at PHI					
11/10	DET					
11/17	at LAR					
11/24	NYG					
11/28	at DET					
12/5	DAL					
12/15	at GB					
12/22	KC					
12/29	at MIN					
Totals		7	50	7.1	9	0

ADAM SHAHEEN'S CAREER STATISTICS	: 1		510	<b>135</b>	GAREER	STATISTICS
----------------------------------	-----	--	-----	------------	--------	------------

Year	Team	GP-GS	Rec	Yds	Avg	Lg	TD
2017	Chicago	13-7	12	127	10.6	31	3
2018	Chicago	6-4	5	48	9.6	23	1
2019	Chicago	4-1	7	50	7.1	9	0
NFL tota	ls	23-12	24	225	9.4	31	4
POSTSE	ASON						
Year	Team	GP-GS	Rec	Yds	Avg	Lg	TD
2018	Chicago	1-1	3	13	4.3	7	0

ADDITIONAL STATS: Two-point conversions: 2018-1 (receiving).

	2019	Career	Playoff
Receptions			
Receiving Yards		44, at CIN (12/10/18)	
Receiving TDs	None	1, four times	None





**Ht:** 5-9 **DOB:** 10/8/1996 Wt: 180 College: Kansas State

Acquired: 6th round of the 2019 NFL Draft (205th overall)

# DEFENSIVE BACK

**COLLEGE CAREER:** A mainstay at cornerback for the Wildcats, starting 37 games over his four-year career ... concluded his career tied for fourth in school history in career interception-return touchdowns (2).

2018: Started the first seven games of the year before an injury cut his season, and thus his career, short ... named a Second Team All-Big 12 performer by the league's coaches and was on the preseason watch list for the Bronko Nagurski Award ... had at least one pass defended in six of his seven games, including a season-high three against both South Dakota and Oklahoma State ... carded two interceptions against the Cowboys to tie for seventh in school history for single-game INTs ... set a season high with eight tackles in the season opener against South Dakota. **2017:** Started all 12 of his games played, ranking fourth in the Big 12 with 13 passes defended en route to Honorable Mention All-Big 12 accolades from the league's coaches and third-team accolades from Phil Steele ... finished fifth on the team with 56 tackles to go along with 4.0 tackles for loss, a sack, two interceptions and a forced fumble ... tallied the second pick-six of his career and carded three total passes defended at Texas Tech as he earned Big 12 Defensive Player of the Week accolades ... recorded a season-high seven tackles at both Texas and Kansas. 2016: Played in 11 games with 10 starts, totaling 48 tackles, three interceptions and four pass breakups ... ranked seventh in the Big 12 in interceptions, while he was fourth in conference-only games as all three picks came against Big 12 foes ... tallied a 29-yard pick-six against Oklahoma State ... had an interception the week prior at Iowa State in addition to one at Oklaborna ... set a career high with nine tackles against Texas Tech, while he had eight at Baylor and seven - including a tackle for loss - against Florida Atlantic. 2015: Played in each of the final eight regular-season games, starting each contest ... became the first K-State true freshman to start at cornerback since 2006 ... totaled 28 tackles – all solo stops – with 1.0 tackle for loss, seven pass, breakups and a forced fumble ... his seven breakups were the most by a Wildcat freshman since Jerametrius Butler, in 1998 ... had four passes defended against West Virginia, the most nationally by a freshman during the 2015 season and the most by a Wildcat freshman since at least 1990. PERSONAL: A three-year letterwinner at Tucker High School in Tucker, Georgía... helped/lead the Tigers to a 10-3 record and an appearance in the state playoffs ... viewed as the 22nd-best cornerback nationally by Rivals and ranked 33rd by ESPN ... also named one of the top 250 recruits in the class of 2015 by Rivals ... an bonorable mention all-state selection by the Atlanta lournal-Constitution in 2014.

2019 SEASON: Appeared in four games as a reserve.

	DUKE SHELLEY'S COLLEGE STATISTICS													
					1	ackles			Inte	rcepti	ons		Fum	bles
Year	Team	GP	Tot	S	Α	Sk	No	Yds	Lg	TD	PD	FF	FR	TFL
2015	Kansas State	8	28	28	0	0.0	0	0	-	0	7	0	1	1.0
2016	Kansas State	11	48	40	8	0.0	3	29	29	1	7	0	0	1.0
2017	Kansas State	12	56	53	3	1.0	2	25	25	1	13	1	0	4.0
2018	Kansas State	7	33	32	1	0.0	3	30	30	0	12	0	0	1.0
Totals	5	38	165	153	12	0.0	8	84	30	2	39	1	1	7.0







**SKRINE** 

Ht: 5-9Wt: 185DOB: 4/26/1989College: ChattanoogaBears Season: 1NFL Season: 9Acquired: Unrestricted free agent in 2019

# DEFENSIVE BACK

**PRO CAREER:** Appeared in 127 games (85 starts) through nine seasons with the Cleveland Browns (2011-14), New York Jets (2015-18) and Chicago Bears (2019) ... has 448 career tackles (378 solo), 14 tackles for loss, nine interceptions, 3.5 sacks, four fumble recoveries, three forced fumbles and 18 special teams tackles.

#### **CAREER TRANSACTIONS:**

	Date	From Team	To Team	Description
٠	03/13/2019	New York Jets	Chicago Bears	signed/unrest FA (Three-year contract (through 2021))
	03/13/2019	New York Jets	New York Jets	Declared Free Agent
	03/11/2015	Cleveland Browns	New York Jets	signed/unrest FA (Four-year contract (through 2018))
	03/10/2015	Cleveland Browns	Cleveland Browns	Declared Free Agent
•	07/30/2011	Cleveland Browns	Cleveland Browns	signed/draft choice (Four-year contract)

**2019 SEASON:** Appeared in four games, recording 16 tackles and one pass defense.

#### 2019 CHICAGO BEARS


Date	Opp.	Tkls-S	Sk-YL	INT-Yds	PD	FF	FR	TFL
9/5	GB	1-1	0-0	0-0	1	0	0	0
9/15	at DEN	4-2	0-0	0-0	0	0	0	0
9/23	at WAS	7-6	0-0	0-0	0	0	0	0
9/29	MIN	4-4	0-0	0-0	0	0	0	0
10/6	at OAK							
10/20	NO							
10/27	LAC							
11/3	at PHI							
11/10	DET							
11/17	at LAR							
11/24	NYG							
11/28	at DET							
12/5	DAL							
12/15	at GB							
12/22	KC							
12/29	at MIN							
Totals		16-13	0-0	0-0	1	0	0	0

\*Denotes Game Started

### **BUSTER SKRINE'S CAREER STATISTICS**

					Tac	kles			Interceptions					Fu	umble	25		
Year	Team	GP	GS	Tot	S	Α	Sk	Yds	No	Yds	Ĺg	TD	PD	FF	FR	Yds	TFL	ST
2011	Cleveland	16	0	10	8	2	0.0	0.0	1	5	5	0	2	0	0	0	0	9
2012	Cleveland	16	6	73	65	8	0.0	0.0	0	0	0	0	11	0	1	0	3	12
2013	Cleveland	16	15	75	63	12	1.0	1.0	1	5	5	0	23	0	0	0	2	2
2014	Cleveland	16	16	66	55	11	0.0	0.0	4	34	30	0	18	0	0	0	0	1
2015	N.Y. Jets	16	8	65	54	11	0.0	0.0	1	-2	-2	0	8	0	0	0	2	2
2016	N.Y. Jets	14	14	51	42	9	1.0	14.0	1	51	51	0	8	0	0	0	1	0
2017	N.Y. Jets	15	15	67	57	10	1.0	12	1	0	0	0	10	2	2	8	2	0
2018	N.Y. Jets	14	11	57	51	6	0.5	4.5	0	0	0	0	8	1	1	0	4	1
2019	Chicago	4	0	16	13	З	0.0	0.0	0	0	-	0	1	0	0	0	0	0
NFL to	otals	127	85	448	384	64	3.5	31.5	9	104	51	0	78	3	4	0	14	27
SEAS	ON / CAREER /	PLAYOF	F HIGH	IS														
	2019							Ca	reer					Play	yoff			
Tackle	es		.7, at	WAS (9	/23)			10,	vs. C	IN (10	/14/1	6)		Nor	ie			
Solos			. 6. at	WAS (9	/23)			8.	three	times				Nor	ie			

$\mathbf{i}$			
7 ./			
X	1 1	D	2
-12	11	3	Э.





Bears Season: 2 NFL Season: 2 Acquired: 1st round of the 2017 draft (8th overall)

LINEBACKER

**PRO CAREER:** Enters second season after being drafted in the 1st round (8th overall) in the 2018 draft... Has appeared in 19 games (18 starts), totaling 146 tackles, three pass defenses, one interception, one pass defense, one forced fumble, five sacks and nine tackles for loss ... recorded a sack on his first ever NFL snap... recorded a career-high 13 tackles at Miami (10/14/17)... tied that career-high at Buffalo (11/4)... 107 tackles is second all-time among Bears rookies... recorded seven tackles and an interception in Wild Card playoff game vs. PHI (1/6/19), making him just the sixth rookie in Bears history to record an interception in a postseason game.

HONORS AND AWARDS: 2018- All-Rookie team (ESPN.com).

#### CAREER TRANSACTIONS:

<u> </u>	From Team	To Team	Description
08/14/2018	Chicago Bears	Chicago Bears	signed/draft choice (Four-year contract (fifth-year option))

2019 SEASON: Started three games, recording 24 tackles and one TFL.. inactive for Week 4.

#### **2019 CHICAGO BEARS**

	Date	Opp.	Tkls-S	Sk-YL	INT-Yds	PD	FF	FR	TFL
	9/5*	GB	5-4	0-0	0-0	0	0	0	1
	9/15*	at DEN	13-9	0-0	0-0	0	0	0	0
	9/23*	at WAS	6-2	0-0	0-0	0	0	0	0
	9/29	MIN			INACTIVE				
	10/6	at OAK							
	10/20	NO							
	10/27	LAC							
	11/3/	at/PHI	/						
	11/10	ØET	/						
	/11/17 /	at LAR/							
/	11/24/	NYG /							
	11/2⁄8	at DڃT							
	12//5	DĄĹ							
	/12/15	at GB							
/	12/22	КС							
	12/29/	at MIN							
	Totals		24-15	0-0	0-0	0	0	0	1
	/								

\*Denotes Game Started

### ROQUAN SMITH'S CAREER STATISTICS

					т	ackle	s			Inter	rcepti	ons		F	umbl	es	Mi	5C.
Year	Team	GP	GS	Tot	S	Α	Sk	Yds	No	Yds	Lg	TD	PD	FF	FR	Yds	TFL	STT
2018	Chicago	16	15	122	89	33	5.0	37.0	1	22	22	0	4	0	0	0	8.0	0
2019	Chicago	3	3	24	15	9	0.0	0.0		0	-	0	0	0	0	0	1.0	0
Totals	5	19	18	146	104	42	5.0	37.0	1	22	22	0	4	0	0	0	9.0	0
POST	SEASON																	
					Т	ackle	s			Inter	cepti	ons		F	umbl	es	Mi	5C.
Year	Team	GP	GS	Tot	S	Α	Sk	Yds	No	Yds	Ĺġ	TD	PD	FF	FR	Yds	TFL	STT
2018	Chicago	1	1	7	6	1	0.0	0.0	1	0	Ō	0	1	0	0	0	0.0	0
SEAS	DN / CAREER /		F HIGH	IS														
			2019					Ca	reer					Pla	yoff			
Tackle	s		. 13, at	DEN (	9/15).			13	, three	e time	s				/s. PH	I (1/6/1	19)	
Solos			.9, at	DEN (9	/15)			11,	at Bl	JF (11/	4/18)			6,	vs. PH	I (1/6/1	19)	
Tackle	s For Loss		. 1, vs.	GB (9/	5)			2,	at SF	(12/23	3/18).			No	ne		-	
Sacks			. None					1,	five ti	mes				No	ne			
	eptions															111011	0)	







50WELL

Ht: 6-7Wt: 312DOB: 6/6/1989College: MississippiBears Season: 3NFL Season: 8Acquired: Unrestricted free agent signing 2017 (SEA)

TIGHT END

**PRO CAREER:** Appeared in 102 games (25 starts) over seven seasons with the Indianapolis Colts (2012), Arizona Cardinals (2013-15), Seattle Seahawks (2016) and Chicago Bears (2017-18)... adds a two-yard touchdown reception.

#### **CAREER TRANSACTIONS:**

	Date	From Team	To Team	Description
•	03/15/2018	Chicago Bears	Chicago Bears	re-signed/unrest FA (Two-year contract (through 2019))
	03/14/2018	Chicago Bears	Chicago Bears	Declared Free Agent
	03/12/2018	Chicago Bears	Chicago Bears	re-signed (Two-year contract (through 2019))
	05/02/2017	Seattle Seahawks	Chicago Bears	signed/unrest FA (One-year contract (through 2017))
•	03/09/2017	Seattle Seahawks	Seattle Seahawks	Declared Free Agent
	03/14/2016	Arizona Cardinals	Seattle Seahawks	signed/unrest FA (One-year contract (through 2016))
	03/09/2016	Arizona Cardinals	Arizona Cardinals	Declared Free Agent
	02/26/2015	Arizona Cardinals	Arizona Cardinals	re-signed (One-year extension (through 2015))
•	09/01/2013	Indianapolis Colts	Arizona Cardinals	acquired from waiver
	08/31/2013	Indianapolis Colts	Indianapolis Colts	cut
	09/11/2012	Tampa Bay Buccaneers	Indianapolis Colts	active/prac. squad
	09/03/2012	Tampa Bay Buccaneers	Tampa Bay Buccaneers	pract. squad add
	09/01/2012	Tampa Bay Buccaneers	Tampa Bay Buccaneers	cut
	04/30/2012	Tampa Bay Buccaneers	Tampa Bay Buccaneers	signed

2019 SEASON: Appeared in two games as a reserve, before being waived.

#### 2019 CHICAGO BEARS

2015 CH	CAUO DLA	KJ .					
Date	Орр.	Rec	Yds	Avg	Lg	TD	
9/5*	GB	0	0	0.0	-	0	
9/15	at DEN	0	0	0.0	-	0	
9/23	at WAS	NO	T WITH	TEAM			
9/29	MIN	NO	T WITH	TEAM			
10/6	at OAK						
10/20	NO						
10/27	LAC						
11/3	at PHI						
11/10	DET						
11/17	at LAR						
11/24	NYG						
11/28	at DET						
12/5	DAL						
12/15	at GB						
12/22	KC						
12/29	at MIN						
Totals		0	0	0.0	-	0	

### **BRADLEY SOWELL'S CAREER STATISTICS**

#### **REGULAR SEASON**

GAMES PLAYED-STARTED - 102-25: 2012 IND (10-0); 2013 ARI (16-12); 2014 ARI (16-0); 2015 ARI (16-0); 2016 SEA (10-9); 2017 CHI (16-2); 2018 CHI (16-1); 2019 CHI (2-0).

#### POSTSEASON

GAMES PLAYED-STARTED - 6-0: 2012 IND (1-0); 2014 ARI (1-0); 2015 ARI (2-0); 2016 SEA (1-0); 2018 CHI (1-0).







Ht: 6-2 Wt: 192 **DOB:** 11/24/1995 College: LSU Bears Season: 2 NFL Season: 2 Acquired: Undrafted free agent in 2018

# **DEFENSIVE BACK**

PRO CAREER: Enters second year after being signed as an undrafted free agent in 2018... appeared in 15 games (one start), totaling 15 tackles and two passes defensed... led the team in tackles (7) in his first career start vs. Tampa Bay (9/30/18).

CAREER TRA	NSACTIONS:		
Date	From Team	To Team	Description
	Chicago Bears	Chicago Bears	signed

2019 SEASON: Inactive for Weeks 1-4.

#### 2019 CHICAGO BEARS

	- 2,015 9	пислос	DLANS	/					
/	Date	Орр.	Tkls-5	Sk-YL IN	IT-Yds	PD	FF	FR	TFL
	9/5	GB		/N	ACTIVE				
/	9/15	at DEN		/ IN	ACTIVE				
	9/23	at WAS	//	/ IN	ACTIVE				
	9/29	MIN /	/	X IN	ACTIVE				
	10/6	at ØAK	/						
	10/20	NO/		> /	/				
	10/27 /	(LAC							
	11/3⁄	at PHI							
	11/10/	DET							
/	/11//17	at LAR							
١,	/11/24	NYG	/	/					
/	11/28	at ØET	/ /	/					
	12/5	D/AL /							
	12/15	at GB							
	12/22⁄	KC/							
	12/29	ať MIN	/						
	Totals		/						
,	/ /								

\*Denotes Game Started

	LAR SEASON				-					Inter					F.use h	1		
/ear	Team	<b>C</b> D	<b>CC</b>	Tot		ackle		Yds	Ne	Inter			PD	∣ F	Fumb	Yds	Mis	sc. STT
										Yds	-							511
2018	Chicago	15	1	15	12	3	0	0	0	0	-	0	2	0	0	0	0	1
POST	SEASON																	
					Т	ackle	s			Inter	cepti	ons			Fumb	les	Mi	5C.
Year	Team	GP	GS	Tot	S			Yds			Lg	TD	PD	F	F FR	Yds	TFL	STT
2018	Chicago	1	0	0	0	0	0	0	0	0	-	0	0	c	0	0	0	0
SEAS	ON/CAREER/	PLAYOF	F HIGH	s														
	,		2018					Ca	reer					P	lavoff			
Tackl	es		7, vs.	TB (9/	30)			Sa	me					N	lone			
Solos			. 5, vs.	TB (9/	 30)			Sa	me					N	lone			
Tackle	es For Loss		.None					No	one					N	lone			
								N										

BEARS 136







Ht: 6-1Wt: 239DOB: 3/24/1990College: KentuckyBears Season: 4NFL Season: 8Acquired: Unrestricted free agent in 2016 (DEN)

LINEBACKER

PRO CAREER: Started 72-of-91 career games in eight seasons with the Denver Broncos (2012-15) and the Chicago Bears (2016-19), producing 565 tackles, 9 sacks, 8 interceptions – including 1 returned for a touchdown, 34 pass breakups, 24 TFLs, 6 forced fumbles and 3 fumble recoveries... Led the Broncos in total tackles (275) over his four seasons with the team (2012-15)... His 125 tackles in 2013 were the most by a Broncos defender since 2007 ... Led the Broncos in tackles twice (125 in 2013 & 109 in 2015)... Appeared in 8 postseason contests with 7 starts ... Collected 52 tackles, 1 pass breakup, 3 TFLs and 1 fumble recovery during the playoffs ... Won Super Bowl 50 with the Broncos.

HONORS AND AWARDS: 2018 - NFC Defensive Player of the Week.

#### CAREER TRANSACTIONS:

Date	From Team	To Team	Description
03/09/201	16 Denver Broncos	Chicago Bears	signed/unrest FA (Four-year contract (through 2019))
03/09/201	I6 Denver Broncos	Denver Broncos	Declared Free Agent
05/22/201	2 Denver Broncos	Denver Broncos	signed/draft choice (Four-year contract (through 2015))

2019 SEASON: Started four games, recording 33 tackles, one sack, one TFL, one pass defense and one forced fumble.

#### 2019 CHICAGO BEARS


Date	Opp.	Tkls-S	Sk-YL	INT-Yds	PD	FF	FR	TFL
9/5*	GB	5-4	0-0	0-0	0	0	0	0
9/15*	at DEN	12-9	0-0	0-0	0	0	0	0
9/23*	at WAS	8-7	1-11	0-0	1	1	0	1
9/29	MIN	8-4	0-0	0-0	0	0	0	0
10/6	at OAK							
10/20	NO							
10/27	LAC							
11/3	at PHI							
11/10	DET							
11/17	at LAR							
11/24	NYG							
11/28	at DET							
12/5	DAL							
12/15	at GB							
12/22	KC							
12/29	at MIN							
Totals		33-24	1-11	0-0	1	1	0	1

\*Denotes Game Started

					l Tackle	-			Inte	rcepti	ons		F	umble	es	мі	sc.
Year Team	GP	GS	Tot	s '	A	Sk	Yds	No	Yds	Lg	TD	PD	FF	FR	Yds	TFL	
2012 Denver	16	0	30	21	9	1.0	0.0	0	0	-	0	2	0	0	0	1	3
2013 Denver	16	16	125	85	40	2.0	18.0	3	29	29	0	10	3	1	0	7	4
2014 Denver	3	1	11	9	2	0.0	0.0	0	0	-	0	0	0	0	0	0	0
2015 Denver	15	15	109	73	36	0.0	0.0	2	39	25t	1	6	0	0	0	3	0
2016 Chicago	9	8	73	49	17	1.0	7.0	0	0	-	0	4	0	0	1	0	
2017 Chicago	12	12	89	60	29	2.0	14.0	1	8	8	0	5	1	1	0	4	0
2018 Chicago	16	16	102	76	26	2.0	6.0	2	12	12	0	6	1	1	0	8	0
2019 Chicago	4	4	33	24	9	1.0	0.0	0	0	-	0	1	1	0	0	1	0
Bears totals	41	40	292	211	81	6.0	27.0	3	20	12	0	15	3	2	0	13	0
NFL totals POSTSEASON	91	72	565	397	168		45.0	8	86	29	1	34	6	3	0	24	7
				-	ackle	-				rcepti			Fi	umble		Mis	
Year Team	GP	GS	Tot	S	Α	Sk	Yds	No	Yds	Lg	TD	PD	FF		Yds	TFL	
2012 Denver	1	0	0	0	0	0.0	0.0	0	0	-	0	0	0	0	0	0	0
2013 Denver	3	3	24	18	6	0.0	0.0	0	0	-	0	0	0	0	0	1	1
2015 Denver	3	3	22	16	6	0.0	0.0	0	0	-	0	1	0	2	0	1	0
2018 Chicago NFL totals	1	7	6 52	6 <b>40</b>	0 12	0.0 <b>0.0</b>	0.0 <b>0.0</b>	0	0 0	-	0	0 1	0	0 2	0 0	1	0 1
SEASON / CAREER /	8 PLAYOFI	HIGH		40	12	0.0			U	-	U	1			U	3	
	/	2019					-	areer						yoff			
/Tackles/		,							• •				,		EA (2/2	/14)	
Solos											1		0 +	wico			







TRUBISKY

Ht: 6-3Wt: 222DOB: 8/20/1994College: North CarolinaBears Season: 3NFL Season: 3Acquired: 1st round of the 2017 draft (2nd overall)

# QUARTERBACK

**PRO CAREER:** In his third NFL season ... 2018 Pro Bowl selection ... is 18-12 as a starter over three seasons, including an 11-3 mark in 2018 ... has completed 554-of-870 passes for 6.004 yards (63.7 pct.), 34 touchdowns and 21 interceptions ... adds 690 rushing yards on 114 attempts (6.1 avg) and five touchdowns ... set a career-high in passing touchdowns (6) in 2018 vs. Tampa Bay in Week 4, one shy of the NFL record ... threw five touchdown passes to five different receivers in the first half of that game, becoming just the second player in league history to do so ... set a career-high in passing yards (355) vs. Detroit (11/11/18) ... became sixth quarterback in franchise history to go over 3,000 yards passing at SF (12/23) ... completed 26-of-43 passes for 303 yards and one touchdown in Wild Card playoff game vs. PHI (1/6/19) ... his 303 yards and 26 completions were the most in Bears postseason history ... started 12 games in his rookie season after being active but not playing the first four ... set Bears franchise rookie records for completions (196) and passing yards (2,193), finished second in attempts (330) and tied for third in touchdown passes (7) ... carried the ball 41 times for 248 yards (6.0 avg) and 2 touchdowns ... season-long 46-yard rush at NO win Week 8 ... became the first Bears rookie QB to win their first road start since Craig Krenzel in 2004 (vs. BAL 10/15) ... also was the second rookie quarterback to win a game in Baltimore since the franchise moved from Cleveland to Baltimore in 1996 ... completed 31 of 46 passes for 314 yards in Week 15 at Detroit -- all season highs and Bears rookie records... tied Billy Wade for the third-fastest Bears player to hit the 6,000 yard passing mark (30 games).

HONORS AND AWARDS: 2018- Week 10 NFC Offensive Player of the Week, Pro Bowl selection.

#### **CAREER TRANSACTIONS:**

•	Date	From Team	To Team	Description
	07/19/2017	Chicago Bears	Chicago Bears	signed/draft choice (Four-year contract (fifth-year option))


**2019 SEASON:** Started four games, completing 69-of-106 passes for 588 yards, three touchdowns and two interceptions ... also has 21 rushing yards on five carries.

	2019 CH	IICAGO	BEARS									
	Date	W/L	Opp.	Att	Cmp	Yds	Pct.	TD	INT	Lg	Sk/Lst	Rtg
	9/5*	L	GB	45	26	228	57.8	0	1	27	5/20	62.1
	9/15*	W	at DEN	27	16	120	59.3	0	0	25	0/0	70.0
*	9/23*	W	at WAS	31	25	231	80.6	3	1	36t	3/23	116.5
	9/29*	W	MIN	3	2	9	66.7	0	0	6	0/0	98.5
	10/6		at OAK									
	10/20		NO									
	10/27		LAC									
٠	11/3		at PHI									
	11/10		DET									
	11/17		at LAR									
	11/24		NYG									
	11/28		at DET									
	12/5		DAL									
	12/15		at GB									
	12/22		KC									
	12/29		at MIN									
	Totals			106	69	588	65.1	з	2	36t	8/43	81.0

	MITC	HELL	. TRI	UBISK	"5 C	Inree	R 51		5TI P	-5	
			M,								
REGULAR SEASC										<b>61</b> 371	
Year Team	GP-GS	Att	Cmp	Pct		Yds/Att	TD	Int	Lg	Sk-Yds	Rating
2017 Chicago	12-12	330	196	59.4	2,193	6.6	7	7	70	31-196	77.5
2018 Chicago	14-14	434	289	66.6 V	3,223	7.4	24	12	70t	24-143	95.4
2019 Chicago	4-4	106	69	65.1	588	5.5	3	2	27	8-43	81.0
NFL totals	30-30	870	554	63.7	6,004	6.9	34	21	70t	63-382	86.9
Record as Starte	<b>r:</b> 18-12 (.600) - 20	017 (4-8)	, 2018 <b>(1</b> 1	I-3), 2019 (3	-1).						
ADDITIONAL STA	TC. Europhics Los	+ /10 0	<b>.</b>	10 2) 2010	(c 2) <b>T</b>	vo noint co	nvorcio	ас Б ( <sup>.</sup>	1 ruching	A naccina)	
ADDITIONAL STA	TJ.Fumbles-L03	ar (10-0	<b>.</b> 2017 (	10-5), 2018	(0-5). 1	vo ponit co	IIVEISIO	1 <b>3</b> J (	riusiiiiig	s, 4 passing).	
Year Team	Rush	Yds	Avg	Lg	TD						
2017 Chicago	41	248	6.0	46	2						
2018 Chicago	68	421	6.2	39	3						
2019 Chicavo	5	21	4.2	8	0						
NFL totals	114	690	6.1	46	5						
POSTSEASON	/	1									
Year Team	GP-GS	Att	Cmp	Pct	Yds	Yds/Att	TD	Int	Lg	Sk-Yds	Rating
Year Team 2018 Chicago	<b>GP-GS</b> 1-1	<b>Att</b> 43	<b>Cmp</b> *26	<b>Pct</b> 60.5	<b>Yds</b> *303	Yds/Att 7.0	<b>TD</b> 1	Int O	<b>Lg</b> 45	<b>Sk-Yds</b> 2-12	Rating 89.6
	1-1										
2018 Chicago <u>Year Team</u>	1-1 Rush		*26 Avg	60.5 Lg	*303 <b>TD</b>						
2018 Chicago <u>Year Team</u> 2018 Chicago	1-1 Rush 3	43	*26	60.5	*303						
2018 Chicago <u>Year Team</u>	1-1 Rush 3	43 Yds	*26 Avg	60.5 Lg	*303 <b>TD</b>						
2018 Chicago <u>Year Team</u> 2018 Chicago *Bears postseason r	1-1 Rush ecords	43 <b>Yds</b> 9	*26 Avg	60.5 Lg	*303 <b>TD</b>						
2018 Chicago <u>Year Team</u> 2018 Chicago	I-1 Rush ecords ER / PLAYOFF HI	43 <u>Yds</u> 9 GHS	*26 Avg	60.5 Lg	*303 <u>TD</u> 0	7.0			45	2-12	
2018 Chicago Year Team 2018 Chicago *Bears postseason SEASON / CAREE	1-1 Rush 3 ecords ER / PLAYOFF HI 20	43 <u>Yds</u> 9 GHS 19	*26 <u>Avg</u> 3.0	60.5 <b>Lg</b> 6	*303 <u>TD</u> 0 Caree	7.0 <b>7.</b> 0	1	0	45 Playo	2-12	89.6
2018 Chicago Year Team 2018 Chicago *Bears postseason'r SEASON / CAREE Attempts	1-1 Rush 3 ecords ER / PLAYOFF HI 20 	43 <u>Yds</u> 9 GHS 19 , vs. GB (	*26 <u>Avg</u> 3.0 (9/5)	60.5 <b>Lg</b> 6	*303 <u>TD</u> 0 Caree 50, vs	7.0 er 5. NE (10/31	1	0	45 <b>Playo</b> 43, vs	2-12 off 5. PHI (1/6/19	89.ē
2018 Chicago Year Team 2018 Chicago *Bears postseosor SEASON / CAREE Attempts Completions,	1-1 Rush ecords 3 ER / PLAYOFF HI 20 45 26	43 Yds 9 GHS 19 , vs. GB ( , vs. GB (	*26 <u>Avg</u> 3.0 (9/5)	60.5 <u>Lg</u> 6	*303 <u>TD</u> 0 Caree 50, vs 31, at	7.0 er 5. NE (10/31 DET (12/16	1 1/18) 1/17)	0	45 <b>Playo</b> 43, vs 26, vs	2-12 <b>off</b> 5. PHI (1/6/19 5. PHI (1/6/19	89.6 ))
2018 Chicago Year Team 2018 Chicago *Bears postseason SEASON / CAREE Attempts Completions Passing Yards	1-1 Rush a ecords a <b>ER / PLAYOFF HI</b> 20 45 26 23	43 Yds 9 GHS 19 , vs. GB ( , vs. GB ( 1, at WA	*26 <u>Avg</u> 3.0 (9/5) (9/5) 5 (9/23)	60.5 <u>Lg</u> 6	*303 TD 0 Caree 50, vs 31, at 355, v	7.0 er 5. NE (10/31 DET (12/16 vs. DET (11/	1 1/18) /17) 11/18)	0	45 <b>Playo</b> 43, vs 26, vs 303, v	2-12 <b>off</b> 5. PHI (1/6/19 5. PHI (1/6/19 vs. PHI (1/6/19	89.6 ))
2018 Chicago Year Team 2018 Chicágo *Bears postseason r SEASON / CAREE Attempts Completions Passing Yards TD Passes	1-1 Rush a ecords a <b>ER / PLAYOFF HI</b> 20 45 26 23 3, 3,	43 Yds 9 GHS 19 , vs. GB ( , vs. GB ( 1, at WA at WAS	*26 Avg 3.0 (9/5) (9/5) 5 (9/23) (9/23)	60.5 <u>Lg</u> 6	*303 <u>TD</u> 0 Caree 50, vs 31, at 355, v 6, vs.	7.0 sr s. NE (10/31 DET (12/16 /s. DET (11/ TB (9/30/1	1/18) //17) 11/18) 8)	0	45 <b>Playo</b> 43, vs 26, vs 303, v 1, vs.	2-12 <b>off</b> 5. PHI (1/6/19 vs. PHI (1/6/19) PHI (1/6/19)	89.6 ))
2018 Chicago Year Team 2018 Chicago *Bears postseason r SEASON / CAREE Attempts Completions Passing Yards TD Passes Interceptions	1-1 Rush a ecords a cords cord	43 Yds 9 GHS 19 , vs. GB ( 1, at WA at WAS twice	*26 Avg 3.0 (9/5) (9/5) 5 (9/23) (9/23)	60.5 <u>Lg</u> 6	*303 <u>TD</u> 0 Caree 50, vs 31, at 355, v 6, vs. 3, twi	7.0 sr s. NE (10/31 DET (12/16 rs. DET (11/ TB (9/30/1 ice	1 1/18) 1/17) 11/18) 18)	0	45 <b>Playo</b> 43, vs 26, vs 303, v 303, v None	2-12 <b>off</b> 5. PHI (1/6/19 s. PHI (1/6/19) PHI (1/6/19)	89.6 )) )) )9)
2018 Chicago Year Team 2018 Chicago *Bears postseason SEASON / CAREE Attempts Completions Passing Vards TD Passes Interceptions Longest Completic	1-1 Rush a ecords a cords cords a cords a cords a cords	43 9 GHS 19 , vs. GB ( , vs. GB ( 1, at WA at WAS twice t, at WA	*26 Avg 3.0 (9/5) (9/5) 5 (9/23) 5 (9/23)	60.5 <u>Lg</u> 6	*303 <b>TD</b> 0 <b>Caree</b> 50, vs 31, at 355, v 6, vs. 3, twi 70, tw	7.0 s. NE (10/31 DET (12/16 rs. DET (11/ TB (9/30/1 ice	1 1/18) 5/17) 11/18) 18)	0	45 <b>Playo</b> 43, vs 26, vs 303, v 303, v None 45, vs	2-12 <b>off</b> 5. PHI (1/6/19 vs. PHI (1/6/19) PHI (1/6/19) 5. PHI (1/6/19)	89.6 )) )) (9)
2018 Chicago Year Team 2018 Chicago *Bears postseason SEASON / CAREE Attempts Completions Passing Yards TD Passes Interceptions Longest Completio Passer Rating	1-1 Rush a ecords a Content a a a a a a a a a a a a a	43 Yds 9 GHS 19 , vs. GB ( 1, at WA at WAS twice t, at WA 5.5, at W	*26 Avg 3.0 (9/5) 9/5) 5 (9/23) (9/23) 5 (9/23) AS (9/23)	60.5 <u>Lg</u> 6	*303 <b>TD</b> 0 <b>Caree</b> 50, vs 31, at 315, v 3, twi 70, tw 154.6	7.0 er s. NE (10/31 DET (12/16 vs. DET (11/ TB (9/30/1 ice	1 1/18) 5/17) 11/18) 18) 30/18)	0	45 <b>Playo</b> 43, vs 26, vs 303, v 303, v None 45, vs 89.6,	2-12 <b>off</b> 5. PHI (1/6/19 vs. PHI (1/6/19) 5. PHI (1/6/19) vs. PHI (1/6/19)	89.6 )) )) )9) )) (19)
2018 Chicago Year Team 2018 Chicago *Bears postSeason SEASON / CAREE Attempts Completions Passing Yards Interceptions Interceptions Longest Completio Passer Rating Rushing Attempts	1-1 Rush 3 ecords R / PLAYOFF HI 20 45 26 23 3, 1,1 1,1 10 36 116 3, 3, 10 116 3, 10 10 10 10 10 10 10 10 10 10	43 Yds 9 GHS 19 , vs. GB ( 1, at WA at WAS twice t, at WA 5.5, at W vs. GB (9	*26 Avg 3.0 (9/5) (9/5) 5 (9/23) (9/23) AS (9/23) (9/23)	60.5 <u>Lg</u> 6	*303 <b>TD</b> 0 <b>Caree</b> 50, vs 315, at 355, v 3, twi 70, tw 154.6 10, vs	7.0 <b>Fr</b> 5. NE (10/31 DET (12/16 vs. DET (11/ TB (9/30/1 ice	1 1/18) 5/17) 11/18) 8) 30/18) 8/18)	0	45 <b>Playo</b> 43, vs 26, vs 303, v 303, v None 45, vs 89.6, 3, vs.	2-12 <b>off</b> 5. PHI (1/6/19 ys. PHI (1/6/19) 5. PHI (1/6/19) ys. PHI (1/6/19) PHI (1/6/19)	89.6 )) )) 19) 3) (19)
2018 Chicago Year Team 2018 Chicago *Bears postSeason f SEASON / CAREE Attempts Completions Passing Yards Interceptions Interceptions Longest Completio Passer Rating Rushing Attempts Rushing Yards	1-1 Rush a ecords R / PLAYOFF HI 20 45 26 23 3, 1, 1 9 3, 1, 1 11, 11, 11, 11, 11, 11, 1	43 9 GHS 19 , vs. GB ( 1, at WA at WAS twice t, at WA 5.5, at W vs. GB (9 vs. GB (9	*26 Avg 3.0 (9/5) (9/5) 5 (9/23) (9/23) AS (9/23) AS (9/23) (/5)	60.5 <u>Lg</u> 6	*303 <b>TD</b> 0 <b>Caree</b> 50, vs 315, 1 355, 1 3, twi 70, tw 154.6 10, vs 81, vs	7.0 er 5. NE (10/31 DET (12/16 vs. DET (11/ TB (9/30/1 ice	1/18) 5/17) 11/18) 8) 30/18) 8/18) /18)	0	45 <b>Playo</b> 43, vs. 26, vs. 3, 03, v None 45, vs. 89.6, 3, vs. 9, vs.	2-12 <b>off</b> 5. PHI (1/6/19 ys. PHI (1/6/19) 5. PHI (1/6/19) vs. PHI (1/6/19) PHI (1/6/19) PHI (1/6/19)	89.6 )) )) 19) 3) (19)
2018 Chicago Year Team 2018 Chicago *Bears postseason SEASON / CAREE Attempts Completions Passing Yards Interceptions Interceptions Longest Completio Passer Rating Rushing Attempts	1-1 Rush a ecords <b>ER / PLAYOFF HI</b> <b>20</b> 45 26 23 3, 1, 1 10 36 3, 116 3, 10 No	43 9 GHS 19 , vs. GB ( , vs. GB ( 1, at WAS twice t, at WAS 5.5, at W vs. GB (9 vs. GB (9 vs. GB (5 one)	*26 Avg 3.0 (9/5) 5 (9/23) (9/23) 5 (9/23) (9/23) 5 (9/23) AS (9/23) AS (9/23) AS (9/23) (5)	60.5 Lg 6	*303 <b>TD</b> 0 <b>Caree</b> 50, vs 31, at 355, v 3, twi 70, tv 154.6 10, vs 10, vs 1, fou	7.0 <b>F</b> 5. NE (10/31 DET (12/16 <i>y</i> s. DET (11/ TB (9/30/1 ice	1 1/18) 5/17) 11/18) 8) 30/18) 718)	0	45 <b>Playo</b> 43, vs 26, vs 303, v 303, v 45, vs 45, vs 9, vs. 3, vs. 9, vs. None	2-12 <b>off</b> 5. PHI (1/6/19 ys. PHI (1/6/19) ys. PHI (1/6/19) PHI (1/6/19) PHI (1/6/19)	89.6 )) )) 19) )) (19)







Ht: 6-4Wt: 310DOB: 7/11/1992College: Kansas StateBears Season: 4NFL Season: 4Acquired: 2nd round of the 2016 NFL draft (56th overall)

OFFENSIVE LINE

**PRO CAREER:** Enters fourth NFL season, starting all 52 games (43 at C, 6 at LG, 2 at RG) for the Chicago Bears ... Paved the way for rookie Jordan Howard to 1,313 rushing yards (2nd in NFL) and also help Howard become the first Chicago Bear to rush for 1,000+ yards in his first two seasons as a Bear ... helped the Bears to the 3rd most passing yards (gross and net) in franchise history in 2016.

HONORS AND AWARDS: 2016: PFWA All-Rookie Team

#### **CAREER TRANSACTIONS:**

Date	From Team	To Team	Description
05/09/2016	Chicago Bears	5	signed/draft choice; four-year contract (through 2019)
09/01/2019	Chicago Bears	Chicago Bears	re-signed/five-year extension (through 2024)

2019 SEASON: Started 4 games at LG.

### CODY WHITEHAIR'S CAREER STATISTICS

#### REGULAR SEASON

GAMES PLAYED-STARTED - 52-52: 2016 CHI (16-16); 2017 CHI (16-16); 2018 CHI (16-16); 2019 CHI (4-4).

#### POSTSEASON

GAMES PLAYED-STARTED - 1-1: 2018 CHI (1-1).





Ht: 5-10 DOB: 10/31/1996 Wt: 200 College: Florida Atlantic

Acquired: 7th round of the 2019 NFL Draft (222nd overall)

RUNNING BACK

2019 SEASON: Inactive for Weeks 1-3... waived, then added to practice squad in Week 4.

**COLLEGE CAREER:** Totaled 3,700 all-purpose yards (1,358 yards rushing, 227 receiving, 2,115 kick return yards), averaging 97.4 yards per game for his career, including 130.9 in 2018 ... scored 15 total touchdowns (11 rushing, 2 receiving and 2 via kickoff returns) ... became the first FAU player to return a kickoff for a touchdown in 2017.

**2018:** Rushed for 866 yards on 134 attempts (6.5 avg) and scored eight touchdowns ... also caught 10 passes for 160 yards and two scores ..., returned 19 kicks for 545 yards and added a 100-yard kick return for a touchdown ... Named C-USA Second Team as a kick returner and Horrorable Mention as a running back ... named to Phil Steele's C-USA Third Team as a running back and First Team as a kick returner ... Fourth Team All-American by Phil Steele's Magazine ... Led the team with 100 yards rushing on 15 carries versus Bethune-Cookman ... It was his first career 100-yard rushing game ... He also added two kick returns for a total of 38 yards 🦲 UCF performance was praised by Coach Kiffin following the game ... had nine carries for 84 yards, including a long of 40 and had his first TD of 2018 ... added a 23-yard reception and six kick returns for 157 yards. Led the team with 264 all-purpose vards ... second on the squad with nine carries for 72 yards and added a 22 yard kick return in the Middle Tennessee contest ... had a game high 186 all-purpose yards in the ODU game with a 100-yard kick return for a score and added nine carries for 61 yards and finished his work with two receptions for a total of 25 yards ... Recorded 143 all-purpose yards with 11 carries for 64 yards and 2 kick returns for 79 yards versus LA Tech ... Part of the 439-yard ground attack at FIU, in Shula Bowl XVII, with 165 🖌 ards for an average of 9.7 yards per carry as well as a TD ... was the leading back in the one-two punch with 163 yards on 21 carries versus WKU. 2017: Named Honorable Mention C-USA as a kick returner ... Named to Phil Steele's Magazine's Third Team All-Conference team as a kick returner ... made history with the program's first kick return, the first in 202 games and 814 kick returns, //with/his 98/yard second half return at Louisiana Tech. 2016: Played in 12 games, rushing for 145 yards on 43 attempts and one score ... also caught five passes for 21 yards and returned 39 kicks for 1,002 yards. 2015: Redshirt year. PERSONAL: Played for at Seminole Ridge High School in Loxahatchee. Florida... carried the ball 174 times as a senior for 1.303 vards and 28 touchdowns ..., added 485 receiving yards... earned first team all-conference, second team all-county and third team all-state ... played in the Florida versus Georgia All-Star Game.

### KERRITH WHYTE'S COLLEGE STATISTICS

Year	Team	GP	Rush	Yds	Avg	Lg	TD	Rec	Yds	Avg	Lg	TD
2016	Florida Atlantic	12	43	145	3.4	22	1	5	21	1.8	9	0
2017	Florida Atlantic	14	55	347	6.3	82	2	7	46	3.3	17	0
2018	Florida Atlantic	12	134	866	6.5	77	8	10	160	13.3	75	2
Totals		38	232	1,358	5.9	82	11	22	227	6.0	75	2

ADDITIONAL STATS: 81 kickoff returns for 2,115 yards and 2 touchdowns, including 100-yard return for a TD in 2018.







**Williams** 

Ht: 6-4Wt: 308DOB: 2/21/1990College: SamfordBears Season: 2NFL Season: 5Acquired: Waived free agent in 2017 (MIA)

**DEFENSIVE LINE** 

**PRO CAREER:** Recorded 30 tackles, four sacks, five tackles for loss and one fumble recovery in 32 career games over 5 seaons with the Pittsburgh Steelers, Kansas City Chiefs, Miami Dolphins and Chicago Bears.


#### CAREER TRANSACTIONS:

	Date	From Team	To Team	Description
•	03/15/2019	Chicago Bears	Chicago Bears	re-signed/unrest FA (One-year contract (through 2019))
	03/13/2019	Chicago Bears	Chicago Bears	Declared Free Agent
	09/02/2018	Chicago Bears	Chicago Bears	signed
	09/01/2018	Chicago Bears	Chicago Bears	cut
	04/19/2018	Miami Dolphins	Chicago Bears	signed
•	09/02/2017	Miami Dolphins	Miami Dolphins	cut
	10/19/2016	Kansas City Chiefs	Miami Dolphins	acquired from waiver
	10/18/2016	Kansas City Chiefs	Kansas City Chiefs	cut
	04/18/2016	Kansas City Chiefs	Kansas City Chiefs	re-signed/excl. FA
*	11/24/2014	Pittsburgh Steelers	Kansas City Chiefs	active/prac. squad
	08/31/2014	Pittsburgh Steelers	Pittsburgh Steelers	pract. squad add
	08/30/2014	Pittsburgh Steelers	Pittsburgh Steelers	cut
	06/04/2013	Pittsburgh Steelers	Pittsburgh Steelers	signed/draft choice (Four-year contract (through 2016))

**2019 SEASON:** Appeared in four games (one start), recording 12 tackles, four sacks, four TFLs and one fumble recovery... recorded career-high two sacks and seven tackles vs. MIN (9/29).

2019 C	HICAGO	BEARS	5					
Date	Opp.	Tkls-S	Sk-YL	INT-Yds	PD	FF	FR	TFL
9/5	GB	0-0	0-0	0-0	0	0	0	0
9/15	at DEN	2-2	1-1	0-0	0	0	0	1
9/23	at WAS	3-1	1-10	0-0	0	0	0	1
9/29*	MIN	7-3	2-14	0-0	0	0	1	2
10/6	at OAK							
10/20	NO							
10/27	LAC							
11/3	at PHI							
11/10	DET							
11/17	at LAR							
11/24	NYG							
11/28	at DET							
12/5	DAL							
12/15	at GB							
12/22	KC							
12/29	at MIN							
Totals		12-6	4-25	0-0	0	0	1	4

\*Denotes Game Started



Ht:6-4Wt:215DOB:9/11/1994College:GeorgiaBears Season:2NFL Season:2Acquired:7th round of the 2018 NFL Draft (224th overall)

WIDE RECEIVER

**PRO CAREER:** Enters second season after being drafted in the 7th round (224th overall) in the 2018 draft... has appeared in eight games (one start), catching nine passes for 96 yards (10.7 avg).

CAREER TRA	NSACTIONS:		
Date	From Team	To Team	Description
05/10/2018	Chicago Bears	Chicago Bears	signed/draft choice (Four-year contract (through 2021)

**2019 SEASON:** Appeared in four games (one start), catching five passes for 64 yards (12.8 avg).

#### 2019 CHICAGO BEARS

		•/					
Date	Орр. /	Rec	Yds	Avg	Lg	TD	
9/5	GB //	0	0	0.0	-	0	
9/15	at DEN	0	0	0.0	-	0	
9/23	at WAS	X	8	8.0	8	0	
9/29*	MIN	X4	56	14.0	37	0	
10/6	at OAK						
10/20	NO /	>	/				
10/27 / /	LAC	/ /	/				
11/3/	at PHI /						
11/10/	DET/ /						
/11/17	at/LAR/	/					
/11/24	NYG /	/					
11/28	at D/ÉT /	/					
12/5	DAL /						
12/15 /	at GB						
12/22	/кс /						
12/29	at MIN						
Totals /		5	64	12.8	37	0	
	/						
*Donotos C:	ame Started						


\*Denotes Game Started

### JAVON WIMS' CAREER STATISTICS

Year	Team	GP-GS	Rec	Yds	Avg	Lg	TD
2018	Chicago	4-0	4	32	8.0	8	0
2019	Chicago	4-1	5	64	12.8	37	0
Totals		8-1	9	96	10.7	37	0
SEASON	/ CAREER / PLAY			-			
SEASON	/ CAREER / PLAY	OFF HIGHS 2019		Career		Playo	ff
		2019	/29)				
Receptio	ons			4, twice		None	
Receptic Receivin	ons g Yards	<b>2019</b> 4, vs. MIN (9,	9/29)	4, twice Same		None	







**555 WOODS** Ht: 6-1 Wt: 236

DOB: 7/1/1996College: MarylandBears Season: 1NFL Season: 1Acquired: Undrafted free agent in 2018

LINEBACKER

PRO CAREER: Spent 2018 season on Bears practice squad... has appeared in one game as a reserve.

#### **CAREER TRANSACTIONS:**

Date	From Team	To Team	Description
01/08/2019	Chicago Bears	Chicago Bears	signed
09/02/2018	Chicago Bears	Chicago Bears	pract. squad add
09/01/2018	Chicago Bears	Chicago Bears	cut
06/07/2018	Chicago Bears	Chicago Bears	signed

2019 SEASON: Inactive for Weeks 1-4.

#### 2019 CHICAGO BEARS

Date	Орр.	Tkls-S	Sk-YL	INT-Yds	PD	FF	FR	TFL
9/5	GB			INACTIVE				
9/15	at DEN			INACTIVE				
9/23	at WAS			INACTIVE				
9/29	MIN	0-0	0-0	0-0	0	0	0	0
10/6	at OAK							
10/20	NO							
10/27	LAC							
11/3	at PHI							
11/10	DET							
11/17	at LAR							
11/24	NYG							
11/28	at DET							
12/5	DAL							
12/15	at GB							
12/22	KC							
12/29	at MIN							
Totals		0-0	0-0	0-0	0	0	0	0
	9/5 9/15 9/23 9/29 10/6 10/20 10/27 11/3 11/10 11/17 11/24 11/28 12/5 12/15 12/15 12/22 12/29	9/5         GB           9/15         at DEN           9/23         at WAS           9/29         MIN           10/6         at OAK           10/20         NO           10/21         LAC           11/3         at PHI           11/10         DET           11/17         at LAR           11/12         at DET           12/25         DAL           12/15         at GB           12/22         KC           12/29         at MIN	9/5       GB         9/15       at DEN         9/23       at WAS         9/29       MIN       0-0         10/6       at OAK         10/20       NO         10/27       LAC         11/3       at PHI         11/10       DET         11/17       at LAR         11/12       at DET         12/25       DAL         12/15       at GB         12/22       KC         12/29       at MIN	9/5       GB         9/15       at DEN         9/23       at WAS         9/29       MIN       0-0       0-0         10/6       at OAK         10/20       NO       10/20       NO         10/27       LAC       11/3       at PHI         11/10       DET       11/17       at LAR         11/12       at DET       11/12       11/12         11/28       at DET       12/15       DAL         12/15       at GB       12/22       KC         12/29       at MIN       11/10       11/12	9/5         GB         INACTIVE           9/15         at DEN         INACTIVE           9/23         at WAS         INACTIVE           9/29         MIN         0-0         0-0           10/6         at 0AK         10/20           10/20         N0         -0         0-0           10/21         LAC         11/3         at PHI           11/10         DET         11/17         at LAR           11/12         at DET         11/12         11/12           11/28         at DET         12/15         DAL           12/15         at GB         12/22         KC           12/29         at MIN	9/5         CB         INACTIVE           9/15         at DEN         INACTIVE           9/23         at WAS         INACTIVE           9/23         at WAS         INACTIVE           9/23         at WAS         INACTIVE           9/23         at WAS         INACTIVE           9/29         MIN         0-0         0-0         0           10/5         at OAK         0         0-0         0         0           10/20         NO         10/20         NO         10/20         10/20         10/27         LAC         11/3         11/17         11/17         11/17         11/17         11/17         11/17         11/17         11/17         11/17         11/17         11/17         11/12<	9/5     GB     INACTIVE       9/15     at DEN     INACTIVE       9/15     at WAS     INACTIVE       9/23     at WAS     INACTIVE       9/29     MIN     0-0     0-0     0       10/6     at OAK     0     0       10/20     NO     10     10       10/27     LAC     11/17     11/10       11/10     DET     11/17     at LAR       11/17     at LAR     11/12     11/12       11/28     at DET     12/15     at GB       12/25     AG     12/22     KC       12/29     at MIN     11/10     11/12	9/5       GB       INACTIVE         9/15       at DEN       INACTIVE         9/15       at DEN       INACTIVE         9/23       at WAS       INACTIVE         9/29       MIN       0-0       0-0       0       0         10/6       at OAK       0       0       0       0         10/20       NO       10/20       NO       10/20       11/17 <td< th=""></td<>

\*Denotes Game Started