THE GREATNESS OF THE RAIDERS WILL CONTINUE IN ITS FUTURE









1

0

D

ER

S

COMMITMENT TO EXCELLENCE



THE TEAM OF THE DECADES

INDEX

AFL All-Star Game Raiders186	Kiffin, Lane	Raiders Radio Network 285
Albo, Dr. Robert26	King, Dr. Warren27	Raiders Superlatives172
All-League Performers 183	Kingdon, Jon	Raiders TV287
All-Time Raider Coaches 246	Knapp, Greg11	Raiders vs. All Opponents202
All-Time Raider Drafts266	Lal, Sanjay	Rathman, Tom20
All-Time Raider Players 249	Last Time Against Raiders157	Records, Individual160
Attendance Records193	Last Time by Raiders 157	Records,
Beach, Nick31	Leaders By Years 166	Individual Postseason
Branch, Calvin22	League Game Results 202	Records, Team
Brown, Willie13	Lofton, James17	Records, Team Postseason 188
Cable, Tom13	Longest Plays vs. Raiders 164	Rings, World Championship8
Capurro, Matt	Longest Plays By Raiders164	Roll, Brad
Caracciolo, Pete29	Martindale, Don	Romanski, Bob30
Club Directory	Martin, H. Rod	Romanski, Richard31
Coach of the Year186	Martin, Michelle	Rookie, First Yr. Free Agents 166
Coe III, Charles22	Martinez, George 18	Rose, Rich
Coia, Angelo22	Marvin, Mickey	Roster, 2008
Coliseum Information2	McAfee Coliseum2	Rowen, Keith24
Corday, Dr. Stephen26	McCloughan, Kent	Ryan, Rob
Cortez, Chris28	Media, Bay Area 291-292	Schedule, 2008 NFL 295-IBC
Cregg, James14	Media Information	Schedule, 2008 NFL Preseason .294
Davis, Al	Millard, Keith19	Schedule, 2008 Raiders1
Delaney, Tom	Molina, Danny31	Schneider, Brian21
DeFilippo, John14	Monday Night Record191	Shutout Victories
DiSanto, Chris31	Nash, Dave30	Skipper, Kelly
Draftees 2008 Bios	Nicola, Dr. Fred27	Silver & Black Club301
Draft List, 2008	Opponents By Series219	Single Game Bests, 2007156
Fassel, John15	Otten, Jim30	Snead, Rich25
Greatness of the Raiders4	Otten, John	Spanish/Navajo Radio 286
Hall of Fame Raiders 176	Overtime Game Results192	Statistics, 2007 Raiders .154-155
Hanson, Randy15	Pearson, Chris	Strudwick, Dr. Warren27
Henry, Adam16	Perry, Darren19	Super Bowl Records 187
Historical Highlights272	Postseason Game Results187	Team Won-Lost Records 159
Home Records by Stadium223	Preseason Game Results196	Thomas, William25
Hughan, Bill	Preseason vs.	Ticket Information293
Interest Holders 8	All Opponents196	Training Camp
Jackson, Mark29	Pro Bowl Raiders 185	Touchet, Scott28
Johnson, Don16	Raiders Administration32	Trask, Amy
Jones, Tom	Raiders.com288	Turner, David25
Kaplan, Brad25	Raiders Facility2	Veteran Bios36
Kebric, Bruce	Raider Image, The	Yearly Standings226

THE OAKLAND RAIDERS

1220 Harbor Bay Parkway Alameda, CA 94502 PHONE: 510-864-5000 FAX: 510-864-5134

www.raiders.com

THE OAKLAND RAIDERS

PRESEASON

Friday, August 8SAN	N FRANCISCO 49ERS7:00 p.m.
Friday, August 15at To	ennessee Titans5:00 p.m.
Saturday, August 23 ARI	ZONA CARDINALS6:00 p.m.
Friday, August 29at S	eattle Seahawks7:00 p.m.
REGUL	AR SEASON
Monday, September 8DEI	NVER BRONCOS7:15 p.m.
Sunday, September 14 at K	ansas City Chiefs 10:00 a.m.
Sunday, September 21at B	uffalo Bills10:00 a.m.
Sunday, September 28 SAM	N DIEGO CHARGERS1:05 p.m.
Sunday, October 5 BYE	WEEK
Sunday, October 12 at N	lew Orleans Saints10:00 a.m.
Sunday, October 19NEV	W YORK JETS1:15 p.m.
Sunday, October 26 at B	altimore Ravens 10:00 a.m.
Sunday, November 2 ATL	ANTA FALCONS1:15 p.m.
Sunday, November 9 CAI	ROLINA PANTHERS 1:05 p.m.
Sunday, November 16 at N	liami Dolphins10:00 a.m.
Sunday, November 23 at D	enver Broncos 1:05 p.m.
Sunday, November 30KAI	NSAS CITY CHIEFS1:15 p.m.
Thursday, December 4 at S	an Diego Chargers5:15 p.m.
Sunday, December 14NEV	W ENGLAND PATRIOTS .1:15 p.m.
Sunday, December 21HO	USTON TEXANS1:05 p.m.
Sunday, December 28 at Ta	ampa Bay Buccaneers10:00 a.m.
(411	- 10 - \

(All starting times are Pacific Times)

THE OAKLAND RAIDERS FACILITY

he Oakland Raiders permanent facility sits on approximately 13 acres in the Harbor Bay Business and Research Park in Alameda. The state-of-the-art facility is located just west of the Oakland International Airport, about one mile from the team's former training facility on Doolittle Drive in Oakland and about three miles from McAfee Coliseum.

The 100,000-square foot facility houses the team's executive and administrative offices as well as coaches



offices, player meeting rooms, locker rooms, training facility, television and radio studios and media center. Three full-sized practice fields are located on the property. The Silver and Black moved football and business operations into the facility in mid-June 1996 and in 1997, major improvements and renovations were made at the facility to suit the team's present needs. In 2002, the Raiders installed FieldTurf, an all-weather, state-of-the-art synthetic turf.

McAfee Coliseum

akland Raiders home games are played at McAfee Coliseum in Oakland. The Coliseum opened on Sept. 18, 1966 with the Raiders playing hosts to the Kansas City Chiefs. The Coliseum, located three miles from Oakland International Airport, was built by the City of Oakland and the County of Alameda.

The all-time Coliseum record for football attendance is 62,748 fans on Jan. 14, 2001, when the Raiders played hosts to the Bal-


timore Ravens in the AFC Championship Game.

The Coliseum underwent a major renovation that began during the Raiders 1995 season. The remodeled Coliseum's capacity is now 63,132, including added luxury suites, club levels, two new club lounges, new locker rooms, remodeled press box, new video scoreboards and additional amenities. The playing surface is natural grass. Nearly 100 million people have passed through the turnstiles of the Coliseum, which rests on 120 acres. Originally known as the Oakland-Alameda County Coliseum, it was re-named Network Associates Coliseum in October 1998, then was re-named McAfee Coliseum in time for the 2005 Raiders season.

THE OAKLAND RAIDERS DIRECTORY

AL DAVIS	KRIS BAYLISS
COACHING STAFF	JEFF BIRRENGeneral Counsel
LANE KIFFIN	TOM BLANDAFinance/Technology
WILLIE BROWN Defensive Backs, Squad Development	ROSIE BONE Youth Initiatives
TOM CABLEOffensive Line	MORRIS BRADSHAWSenior Administrator
JAMES CREGG Assistant Offensive Line	RICK BROWNTickets
JOHN DeFILIPPO	ETHEL BRUALTickets
JOHN FASSELQuality Control, Special Teams	ESTEBAN CARBAJALTickets
RANDY HANSON	CLAYTON CASEYTickets
ADAM HENRY	TERESA CETRARO
DON JOHNSON Defensive Tackles	JAY CHESS
GREG KNAPPOffensive Coordinator	THERESA COLLINS
SANJAY LAL	JULIA CRONIN Luxury Suites
DON MARTINDALELinebackers	ROBERT DAVIS Tickets VITTORIO DEBARTOLO Broadcasting
GEORGE MARTINEZQuality Control, Defense	JARROD DILLON
KEITH MILLARD	PETER EIGES Tickets
DARREN PERRY	PAUL ENGLLuxury Suites
TOM RATHMAN	MATT FAHRTickets
BRAD ROLL Strength & Conditioning	SCOTT FINK Business Affairs/Community Initiatives
ROB RYAN	GIGI GILLARDTickets
BRIAN SCHNEIDER Special Teams Coordinator	JENNIFER HAMILTONTickets
KELLY SKIPPERTight Ends	JOHN HERRERASenior Executive
	PATTY HERRERAMulti-Cultural Initiatives Director
FOOTBALL STAFF	DeANNA HOLLANDMarketing
WALE ADEFELAEquipment Assistant	BENNY HONGTechnology
NICK BEACH Football Operations	MICHAEL JACOBSONTickets
CALVIN BRANCH	COURTNEY JEFFRIESTickets
MATT CAPURRO	ROBERT KINNARD
PETE CARACCIOLO Football Operations	WILLIAM KISS
CHARLES COE III	JERRY KNAAKInternet
ANGELO COIA	KAREN KOVAC
TOM DELANEY	AARON LEVALLEY Database Marketing
CHRIS DISANTOStrength & Conditioning Assistant	JONATHAN MARTINEZ
MARK JACKSONDirector of Football Development	DONNA MENDOZAAdministration
TOM JONESFootball Operations	BRIAN MORAN
BRAD KAPLAN	CHERYL NICHOLSSpecial Projects
BRUCE KEBRIC	JIM OTTOSpecial Projects
JON KINGDON	PANOS PAPPASTickets
H. ROD MARTINHead Athletic Trainer	MATTHEW PASCOTechnology
MICHELLE MARTINPlayer Personnel	CAROLYN PAUL
MICKEY MARVIN	RICK PELLUMTickets
KENT McCLOUGHAN	DEREK PERSONFinance
DANNY MOLINA Equipment Assistant	BRAD PHINNEYBroadcasting
DAVE NASH	ANDREW RENTMEESTER
JIM OTTEN	JEFF ROMANSKI
JOHN OTTEN	MARK SHEARER
BOB ROMANSKI	ANDREA STAMPSLuxury Suites
RICHARD ROMANSKIAssistant Equipment Manager	ROB SULLIVAN Sr. Director, Ticket Sales/Operations
RICH ROSEFootball Operations	MONIKA SWEETWYNE
KEITH ROWENPlayer Personnel	KARLA TAI
RICH SNEADPlayer Personnel	MIKE TAYLORPublic Relations Director
WILLIAM THOMAS Player Personnel	PAUL TAYLOR
SCOTT TOUCHET	SHAWN TESTATechnology
DAVID TURNER	JEANETTE THOMPSON Broadcasting
ADMINISTRATIVE STAFF	CLINT TRIXNERFinance
AMY TRASK	MONICA TUCKERTickets
LANGSTON ADAIRTickets	ELENA VALENZUELAInternet/Multi-Cultural Initiatives
COLIN ALLEN	PAT VALERIO
JOHN ANDREWS	DAN VENTRELLE
FARNOUSH ANSARI	ANDRES VILLALOBOS
FRANCISCO ASCENCIO	ED VILLANUEVAFinance

THE GREATNESS OF THE RAIDERS



he Raiders — who began play in the American Football League in 1960 — enter their 49th year of professional football competition, including the last 38 as a member of the National Football League.

In five memorable decades — the 1960s, '70s, '80s, '90s and the 2000s — the Raiders have been dominant in professional football since Al Davis first pledged in 1963 to build the finest organization in pro sports.

During these Decades of Dominance, the Raiders have won an AFL Championship, four American Football Conference Championships, three World Championships of Professional Football, participated in five Super Bowls, played in 14 Championship Games,

won or tied for 17 Division Championships, had 21 playoff seasons, finished 33 seasons at .500 or better and played in 40 postseason games.

Pro Football's Dynamic Organization placed first in the AFC West in 2000, 2001 and 2002 despite playing among the toughest schedules in the NFL in each of those seasons. With their appearance in Super Bowl XXXVII, the Raiders became the only NFL team to play in Super Bowls in four different decades.

The Raiders are the only team to have been in Super Bowls in the '60s, the '70s, the '80s and the 2000s and have won the most games of any original AFL franchise.

The Silver and Black are the only AFC team — and one of just two NFL teams (Minnesota) — to play in Championship Games in each of the last five decades.

The Raiders are one of only four original AFL teams to have won a Super Bowl since 1969 and have already done so three times. The Raiders are one of only three AFC teams to have won two Super Bowls since 1980.

In road games, the Raiders have the best record in the AFC at 176-178-8. In their five Super Bowl appearances, the Raiders have been led by four different head coaches and started four different quarterbacks.

The Raiders are the last AFC Western Division team to go to the Super Bowl and are the last AFC West team to capture the division three years in a row (2000, 2001 and 2002). With four postseason victories, the Raiders are one of only two AFC West teams to win more than one playoff game in the new millennium.

Since 1963, when Al Davis first took over the failing Oakland franchise that had struggled to win only nine of 42 league games in the initial three seasons of the new AFL and pledged to build the finest organization in sports, the Raiders have totally dominated professional football in terms of consistent victory. During those memorable 45 years in Oakland and Los Angeles, the Raiders have won 391 league games, tied 11 and lost only 280.

"Commitment to Excellence" has never been an idle phrase to those who have proudly represented the Raider organization during the '60s, '70s, '80s, '90s and now the new millennium as shown by their domination of pro football.

Fifteen of the great players who proudly wore the Silver and Black, as well as Owner-Leader Al Davis and legendary Head Coach John Madden, have been enshrined in the Professional Football Hall of Fame. The Raiders have also produced five Pro Coaches of the Year.

In addition, 56 Pro Bowl players have made 166 Pro Bowl appearances representing the Silver and Black. In 1970, as the Raiders began their second decade of play, the merger between the AFL and NFL became a reality on the field. In the 1970 through 2006 period of interconference play, the Raiders have compiled a remarkable 86-55-1 record against present National Football Conference rivals.

Another innovation came to professional football in 1970 — "Monday Night Football." The Raiders total domination of this prime-time television series has seen the Silver and Black build an incredible 36-23-1 record in Monday night play. In the 38 years of this series, the Raiders are 15-5-0 in "Monday Night Football" games at home.

For their five decades — the '60s, '70s, '80s, '90s and now the 2000s — the Raiders have had the greatest players, the greatest coaches, the greatest plays and participated in the greatest games in the annals of professional sports.

Challengers to Raider domination of professional football will arise as they have in the '60s, '70s, '80s, '90s and the new millennium. The Raider organization will continue to meet these challenges. The past has been glorious, but **THE TRUE GREATNESS OF THE RAIDERS WILL CONTINUE IN ITS FUTURE**.

RAIDERS OWNERS

AL DAVIS

n unyielding total commitment to excellence has marked the three-time World Champion Raiders monumental rise during the last 45 years to the very top of the professional sports world.

In these memorable 45 years, the Raiders have had 28 winning seasons, including 16 in a row from 1965 through the 1980 World Championship season. In 33 of those seasons, the Raiders earned a record of .500 or better.

Al Davis' six-decade professional football story, from assistant coach of the Chargers, to head coach and general manager of the Raiders, to Commissioner of the American Football League and finally to principal owner and president of the general partner of The Oakland Raiders — is a standard that no one in the history of professional football can match for winning and excellence.

In April 1966, the then 36-year-old Davis, head coach and general manager of the Raiders, became Commissioner of the American Football League. This was a post he accepted reluctantly, for first and foremost, Al Davis was a football coach, and knew that assuming the Commissionership would in all probability mean an end to his coaching career.

But AFL owners, in their battle with the rival National Football League, prevailed on Davis to accept the position. He was described by AFL president and Buffalo Bills owner Ralph Wilson as "a coaching genius and astute administrator."

Just eight weeks later, when pro football's two major leagues put an end to their six-year war, Davis was acclaimed nationally as the driving force who brought the leagues to merge. In 1969, he was once again a prime force in the dramatic realignment of professional football when two, 13-team conferences — the AFC and NFC — were formed for 1970

As a member of the NFL Management Council's Executive Committee, Davis has been a major factor in achieving collective bargaining agreements with the players.

Al Davis first came to the Raiders in January 1963, dedicated to rescuing the faltering Oakland franchise and building the finest organization in professional sports. Just 33, Davis was the youngest man in pro football to hold the demanding dual positions of head coach and general manager.

But Davis already possessed 14 years coaching experience. He had been tabbed a "young coaching genius" by Sports Illustrated and "the most inventive mind in the country" by Scholastic Coach Magazine.

The Raiders — "picked to finish dead last" — thundered to a 10-4 record and just missed the Division Championship. In 1963, Davis was named Pro Football Coach of the Year.

Perhaps his most singular honor is having made a record nine presentations of inductees to the Pro Football Hall of Fame in Canton, Ohio. The nine great enshrinees to have selected Al Davis to make the presentation speeches on their behalf are Lance Alworth, Jim Otto, George Blanda, Willie Brown, Gene Upshaw, Fred Biletnikoff, Art Shell, Ted Hendricks and leading television football analyst John Madden.

Davis himself became enshrined on Aug. 1, 1992 when he was presented for induction into the Pro Football Hall of Fame by Madden.



In May of 1991, Al Davis became the very first recipient of the NFL Players Association's Retired Players Award of Excellence "for his contributions to the men who played the game."

Born July 4, 1929, Al Davis was raised in Brockton, Mass. and moved at an early age to Brooklyn, N.Y. He attended Wittenberg College and Syracuse University, earning a degree in English while participating in football, basketball and baseball.

Al Davis received a Letterman of Distinction Award from Syracuse University. In March of 1998, Davis was inducted into the NFL Alumni's "Order of the Leather Helmet," presented annually to "Individuals who have made significant contributions to the game of professional football."

On Dec. 29, 1999, the Oakland Tribune and the Alameda Newspaper Group named Al Davis as the Bay Area's most significant sports figure of the 20th Century on a list that included such greats as Joe Montana, Willie Mays, Joe DiMaggio and Bill Russell. The Orange Bowl inducted Davis into its Hall of Fame in 2001.

In 1950, Davis was named line coach at Adelphi College in New York. He then went into the Army, being assigned as head football coach at Ft. Belvoir, Va. There he molded a national power service team and capped one season by defeating the University of Maryland, National Collegiate Champions, in a squad game.

Davis next served on the staff of the NFL's Baltimore Colts in 1954, at age 24, concentrating on player personnel work. During 1955-56, he was line coach and chief recruiter at The Citadel. He then spent three years at the University of Southern California as line coach.

In 1960, head coach Sid Gillman hired Davis as offensive end coach of the newly formed Los Angeles Chargers. After two Division Championships in just three years there, it was on to meet the challenges with the Raiders of Oakland in 1963.

Based on personal achievement, team achievement and contributions to the game, no one has had a more profound and lasting impact on professional football. In recognition of his status in pro football annals, NFL Films produced a film entitled, "AL DAVIS, NO. 1 FOR ALL TIME."

INTEREST HOLDERS

Ginny Boscacci Bob Seaman Rita Boscacci Doray Vail

Jack Hartman Gertrude Winkenbach

SUPER BOWL RINGS

he Raiders World Championship rings — awarded to players, coaches, staff and owners after the dominating victories in Super Bowl XI, Super Bowl XV and Super Bowl XVIII — are renowned as the most memorable pieces of championship team jewelry ever produced.

The rings were produced by Lenox Awards of St. Charles, III., whose staff developed creative concepts incorporating the explicit guidelines established by the Raiders — white gold, a raised football-shaped crest of diamonds on a black surface and a design based on "massive excellence" that would recognize these crowning achievements by the Raider organization.


The Super Bowl XVIII ring design features three large diamonds to represent the three World Championships won within eight years, each centered in a football-shaped crest plus an additional 20, five-point diamonds.

The ring was developed by Raider Managing General Partner Al Davis, Head Coach Tom Flores, Executive Assistant Al LoCasale and Lenox Awards President Tom Marzullo.

The Super Bowl XV ring design, featuring two large center diamonds to symbolize the two World Championships won within five years and 33, five-point diamonds on the ring face, was developed by Al Davis, Tom Flores, Al LoCasale and Lenox Awards President Tom Brasher.

The Super Bowl XI ring design, featuring a large center diamond and 26, five-point diamonds on the ring face, was developed by Al Davis, Head Coach John Madden, Al LoCasale and Lenox Awards artist Elliot Ingberg.







RAIDERS COACHES

LANE KIFFIN Head Coach

ane Kiffin is in his second year as head coach of The Oakland Raiders. Kiffin is the 16th head coach in franchise history. With his appointment by Raiders Owner Al Davis in January 2007 at age 31, Kiffin became the youngest head coach in modern NFL history. Now 33, Kiffin is still the youngest head coach in the NFL and is also the youngest head coach in Raider history. Pro Football Hall of Fame Coach John Madden was 32 when he was elevated to the head post by Davis in 1969.



In his first year as head coach in 2007, the Silver and Black went 4-12 and ranked sixth in the NFL in rushing, averaging 130.4 yards per game. The Raiders offense also ranked sixth in the AFC in average rushing yards per attempt (4.1) and produced a 1,000-yard rusher in Justin Fargas (1,009).

In addition during 2007, Zach Miller led all rookie tight ends in receptions and ranked fourth in the NFL among all first-year pass catchers with 44. Punter Shane Lechler led the NFL in punting en route to a Pro Bowl spot.

Before joining the Silver and Black, Kiffin presided over the vaunted offensive attack at the University of Southern California that featured a long, medium and short-range passing game coupled with a power running attack. His tutoring helped the Trojans capture back-to-back National College Football Championships in 2003 and 2004.

Kiffin's play-calling, structure and offensive design helped the Trojans produce two Heisman Trophy winners: Reggie Bush in 2005 and Matt Leinart in 2004.

Kiffin completed his sixth year at USC in 2006. He joined the Trojan staff in 2001, handling the tight ends and coached wide receivers from 2002-03. In 2004, he added the responsibility of passing game coordinator in addition to coaching wide receivers.

In 2005, he was promoted to offensive and recruiting coordinator while continuing as the wide receivers coach. In Kiffin's three years as recruiting coordinator at USC, the Trojans had the No. 1-ranked recruiting class in college football every year.

Under Kiffin's leadership in 2006, the Trojans finished first in the Pac-10 in passing efficiency by averaging 142.8 yards per game, produced two, 1,000-yard receivers (Dwayne Jarrett — 1,105, Steve Smith — 1,083) and a 3,000-yard passer (John David Booty — 3,347).

In 2005, Kiffin was named one of the nation's top-25 recruiters and served as offensive coordinator of an offense that ranked in the top six nationally in every offensive category — including first in total offense (579.8 yards per game), second in scoring offense (49.1) and set Pac-10 records for total yardage, first downs, points scored, touchdowns and PATs. The Trojans, who scored 50 points a school-record seven times, won games by an average of 26.2 points.

Kiffin's play-calling and offensive design enabled Bush to capture the 2005 Heisman and the Trojans to become the first school to have a 3,000-yard passer (Leinart — 3,815), a pair of 1,000-yard runners (Bush — 1,777, LenDale White — 1,319) and a 1,000-yard receiver (Jarrett — 1,274) in a season.

In 2004, Kiffin coached on a staff that led Southern California to its second straight National Championship. He was in charge of a passing attack that helped Leinart win the Heisman Trophy with 3,322 yards passing and 33 touchdowns.

He also mentored the Trojan wide receivers — including Tennessee's Mike Williams, a consensus All-American first teamer and a finalist for the Biletnikoff Award in 2003, who set Southern California career (30) and season (16) touchdown reception records. Kiffin also coached Denver's Keary Colbert, who set the Southern California career reception record (207) and was a NFL second round pick and Jarrett, who's in his second season with Carolina.

In 2002, Kiffin coached the Southern California wide receivers that included Williams, who was Freshman All-American first team and the Pac-10 Freshman of the Year, and Colbert, who



combined with Williams to become Southern California's first pair of 1,000-yard receivers. He also coached Kareem Kelly, who was the Trojans career reception leader during 2002 and a 2003 sixth round NFL Draft pick by New Orleans.

With Kiffin on the coaching staff, Southern California played in the 2001 Las Vegas Bowl, 2003 Orange Bowl, 2004 Rose Bowl, 2005 Orange Bowl (BCS Championship Game) and 2006 Rose Bowl (BCS Championship Game) and the 2007 Rose Bowl.

Kiffin was the defensive quality control coach for the Jacksonville Jaguars in 2000 (he worked with the secondary). He began his coaching career at Fresno State, his alma mater, where for two seasons (1997-98) he worked with the quarterbacks, wide receivers and defensive backs. He then was an assistant at Colorado State in 1999, working with the offensive line. The Rams played in the Liberty Bowl that season.

Kiffin was a quarterback at Fresno State for three seasons (1994-96), where his position coach was current University of California Head Coach Jeff Tedford. He earned his bachelor's degree from Fresno State in 1998. He prepped at Bloomington (Minn.) Jefferson High, where he played football, basketball and baseball.

He was born May 9, 1975 in Bloomington, Minn. His wife's name is Layla. They have two daughters: Landry, 3 and Pressley, 1. His father, Monte, is the defensive coordinator of the Tampa Bay Buccaneers. The elder Kiffin, a longtime NFL and collegiate assistant coach, served as North Carolina State's head coach in the early 1980s. His brother, Chris, was a defensive lineman at Colorado State (2001-04) and is currently an assistant coach at the University of Mississippi.

	LANE KIFFIN'S FOOTBALL CAREER
2007	Head Coach, Oakland Raiders
2005-06	Offensive Coordinator/Wide Receivers
	Coach/Recruiting Coordinator, Southern California
2004	Wide Receivers Coach/Passing Game Coordinator,
	Southern California
2002-03	Wide Receivers Coach, Southern California
2001	Tight Ends Coach, Southern California
2000	Defensive Quality Control, Jacksonville Jaguars
1999	Offensive Line Assistant, Colorado State
1997-98	Graduate Assistant, Fresno State
1994-96	Quarterback, Fresno State

GREG KNAPPOffensive Coordinator

reg Knapp, who has 22 years of coaching experience, including 13 in the NFL, is in his second year as offensive coordinator for the Raiders.

Knapp directed a Raiders offense in 2007 that ranked sixth in the NFL in rushing, averaging 130.4 yards per game and tied for fifth in the NFL with a 60 percent Inside the 20 touchdown percentage.



He also oversaw an offense that ranked sixth in the AFC in rushing yards per attempt (4.1) and produced a 1,000-yard rusher in Justin Fargas (1,009).

The 45-year old Knapp has served as an NFL offensive coordinator for the past seven seasons — last year with the Silver and Black, from 2004-06 for Atlanta and from 2001-03 for San Francisco.

In seven of the past 11 years, Knapp has coached three different quarterbacks to the Pro Bowl: Michael Vick in Atlanta in 2004-05, Jeff Garcia in San Francisco from 2000-02 and Steve Young with the 49ers in 1997-98.

Under Knapp's direction, the Falcons led the NFL in rushing for three seasons. His influence enabled the Falcons to produce two, 1,000-yard rushers in 2006 while averaging 183.7 yards per game.

With Knapp as coordinator, the Falcons led the NFL in rushing in 2005, averaging 159.1 yards per game and producing a 1,000-yard rusher and three Pro Bowlers on offense.

In 2004, Knapp's first season in Atlanta, the Falcons went to the NFC Championship Game, averaged 167 yards rushing per game, had two Pro Bowlers and a 1,000-yard rusher.

Under Knapp's direction in 2003, the 49ers finished in the top five in total offense (355.4 yards per game) and rushing offense (142.4 yards per game). The 49ers also finished in the top-10 in passing offense (213.0 yards per game), scoring offense (24.0 points per game) and fewest sacks allowed (28).

In 2002, Knapp was the architect of a 49ers offense that ranked eighth in the NFL in total offense, produced a 3,000-yard passer, a 100-catch receiver and set an NFL mark for a 16-game season in third down conversion rate percentage (52.3), while allowing only 22 sacks.

In his first season as an NFL offensive coordinator in 2001, Knapp directed a 49ers offense that ranked fourth in total offense, second in the league in rushing and produced five Pro Bowlers.

Knapp began his professional coaching career with San Francisco in 1995, serving as quality control assistant from 1995-97 before being promoted to quarterbacks coach in 1998 and then offensive coordinator in 2001.

Knapp enjoyed a distinguished college career as a quarterback at Sacramento State. He still ranks as one of the school's all-time leaders with more than 3,800 passing yards and 32 touchdown passes. He went to training camps with Kansas City in 1986, the Los Angeles Raiders in 1987-90 and the 49ers in 1992-94.

The Seal Beach, Calif. native began his coaching career as an assistant at his alma mater handling running backs from 1986-89. He also coached wide receivers from 1989-90 and was offensive coordinator/assistant head coach at Sacramento State from 1991-94.

Knapp and his wife Starla, have a daughter, Jordan.

ROB RYANDefensive Coordinator

ob Ryan is in his fifth year as Raiders defensive coordinator. In 2007, Ryan coordinated a Raiders defense that produced two players who ranked in the top-10 in the AFC in sacks, ranked third in the NFL in percentage of passes intercepted, eighth in the NFL in pass defense, fifth in the AFC in opponent's third down efficiency (39 percent) and sixth in the AFC in opponent's Inside the 20 touchdown percentage.



In 2006, Ryan oversaw a defense that led the NFL in pass defense and ranked third in total defense. The Raiders defense under Ryan also ranked fourth in the NFL in fewest yards allowed per play, fifth in defense inside the 20, fifth (tie) in defensive touchdowns and fifth in net passing yards per play.

Ryan's defensive schemes in 2006 also helped Derrick Burgess record 12 sacks and play in his second straight Pro Bowl and Warren Sapp record 10 sacks, an NFL high for defensive tackles. In addition, the defensive schemes helped Nnamdi Asomugha post a career high eight interceptions. He was named USA Today's "All-Joe" and Bill Arnsbarger's "Football Insiders" Defensive Coordinator of the Year.

The 2005 Raiders defense featured the NFL's leading sack artist, Burgess, who had 16 sacks and a Pro Bowl invitation. Before joining the Raiders, the 21-year coaching veteran spent four seasons as linebackers coach on Bill Belichick's New England coaching staff. Ryan's unit contributed to the Patriots wins in Super Bowls XXXVI and XXXVIII.

In 2003, Ryan's squad helped the Patriots defense rank first in the NFL in fewest points allowed (238) while ranking seventh overall in the NFL in total defense. Ryan's unit also contributed to one of the best scoring defenses in franchise history in 2001, as the Patriots allowed just 17 points per game and produced Pro Bowlers Willie McGinest and Tedy Bruschi.

Ryan originally entered the NFL coaching ranks in 1994 as defensive backs coach on his father's staff at Arizona. He also coached Cardinals cornerbacks and safeties in 1995. With Ryan as his position coach, cornerback Aeneas Williams earned two trips to the Pro Bowl in 1994 and 1995. In 1995, the Cardinals led the NFL with 32 interceptions and 42 total takeaways. The 1994 Cardinals ranked second in the NFL total defense, second in run defense and third in pass defense.

From 1997-99, Ryan was Oklahoma State's defensive coordinator, where the Cowboys defense continually ranked among the best in the nation. He was named Coordinator of the Year by The Sporting News in 1997.

In 1999, they were ranked 10th in the nation in total defense. In 1998, they were second in the nation with 41 sacks. In his first season at Oklahoma State, the Cowboys defense finished among the nation's top-20 in turnover margin, rushing defense, scoring defense and total defense, allowing just 302.7 yards per game. It was an over 100-yard improvement per game from the year before and helped the Cowboys produce an 8-4 mark and an Alamo Bowl berth.

Ryan was a graduate assistant at Western Kentucky in 1987 and at Ohio State in 1988. Ryan then spent five seasons at Tennessee State, where he coached running backs (1989-91), line-backers (1992) and the defensive line (1993). He served as defensive coordinator at Hutchinson Community College in 1996, where they led the nation in total defense (228 yards per game) and in sacks (56). His defense also set a national record by forcing 49 turnovers. Ryan played three seasons as an outside linebacker at Southwestern Oklahoma State.

The 44-year-old Ryan is the son of NFL defensive coaching legend Buddy Ryan. His twin brother, Rex, is defensive coordinator for Baltimore. The Ryan family includes wife Kristin and three children: sons Joseph and Matthew and daughter Dimitra.

WILLIE BROWN Defensive Backs, Squad Development

Pro Football Hall of Famer Willie Brown is in his 38th year with the Raiders and 14th season as director of squad development and defensive backs assistant. He was secondary coach for the Raiders from 1979-88, during which the team won two World Championships of Professional Football with wins in Super Bowls XV and XVIII. He also coached the secondary in 1997 while serving as director of squad development.



Brown was an assistant at Long Beach State before becoming head coach in 1991, taking over for the late legendary coach George Allen. In 1994, he was head coach at Los Angeles Jordan High. Brown earned his master's degree in Education at Long Beach State. He starred for the Raiders from 1967-78, beginning his pro career as a free agent with the Houston Oilers. He spent 1963-66 with Denver before being traded to the Raiders and going on to an illustrious career. Brown played in 205 games and was chosen for three American Football League All-Star Games and four NFL Pro Bowls. He still shares the Raider career interceptions record with 39. Brown also holds the Super Bowl record for the longest interception return with a 75-yard TD in Super Bowl XI and is one of only two players to have intercepted at least one pass in 16 straight seasons. He intercepted 54 passes in his pro career and was selected to the AFL-NFL 25-year All-Star team. The Yazoo City, Miss. native starred at Grambling under legendary coach Eddie Robinson from 1959-62 and is a member of the Louisiana Sports, Grambling State, Southwestern Athletic Conference, Mississippi Sports, Black Sports and Bay Area Sports Halls of Fame. He was inducted into the Pro Football Hall of Fame in 1984. The Brown family includes wife Yvonne, two daughters and one son.

TOM CABLEOffensive Line

om Cable, who has 21 years of coaching experience, including four as a head coach at the college level, is in his second year as Raiders offensive line coach. In 2007, Cable coached a Raiders offensive line that contributed to the Silver and Black finishing sixth in the NFL in both rushing and Inside the 20 touchdown percentage. Cable, 43, spent the 2006 season as offensive line coach for Atlanta, where he tutored a unit that helped



the Falcons lead the NFL in rushing. From 2004-05, Cable was offensive coordinator and offensive line coach at UCLA, where he helped develop one of the most productive offensive units in the nation. In 2005, Cable coordinated a UCLA offense that averaged 431 yards in total offense per game while earning 10 wins and a bowl berth. In 2004, the Bruins improved by more than 1,000 yards from the previous season while averaging 410 yards per game. Cable was head coach of the University of Idaho from 2001-03. His Idaho teams averaged 424.1 vards of total offense per game. Cable also spent two years at the University of Colorado. In 1998, he was offensive line coach and the following year was offensive coordinator. Under his direction, the Buffaloes offense was ranked 14th in the nation in 1999, averaging 424.9 yards per game. He spent six seasons (1992-97) as offensive line coach at the University of California, where he tutored four, first team All-Pac-10 selections. Cable began his coaching career at Idaho as a graduate assistant from 1987-88. He was a graduate assistant at San Diego State in 1989, defensive line coach at Cal State Fullerton in 1990 and offensive line coach at Nevada-Las Vegas in 1991. The Merced, Calif. native played four years at Idaho, three as a starting guard, and spent one season with Indianapolis before beginning his coaching career. The Cable family includes daughter Amanda and sons Alexander and Zachery.

JAMES CREGG Assistant Offensive Line

ames Cregg is in his second season with the Raiders as assistant offensive line coach. Cregg assisted in coaching an offensive line in 2007 that contributed to the Silver and Black finishing sixth in the NFL in both rushing and Inside the 20 touchdown percentage. Before joining the Raiders, Cregg, 34, spent three seasons coaching defensive



line at the University of Idaho. Cregg coached the defensive line at Colgate from 2000-03, where, in his final season, the Division I-AA team was undefeated before losing in the Division I-AA championship game. During his four seasons at Colgate, he helped guide the Raiders to back-to-back Patriot League titles in 2002 and 2003 with the team's defense finishing first in Division I-AA in total defense. He was a graduate assistant at Colorado State, his alma mater, from 1997-99. Cregg earned All-Western Athletic Conference honors as a senior offensive lineman at Colorado State. Cregg was a two-year starter on Colorado State's offensive line and played in two bowl games in the mid-1990s Cregg and his wife Dayna have one daughter, McKenzie.

JOHN DeFILIPPO Quarterbacks

ohn DeFilippo is in his second season as Raiders quarterbacks coach. Before joining the Raiders, DeFilippo, 30, spent two seasons as an offensive quality control assistant for the New York Giants, working on Tom Coughlin's staff. In DeFilippo's two seasons with New York, the Giants made the postseason twice and compiled a 19-13 regular sea-



son record. He joined the Giants after two seasons as quarterbacks coach at Columbia University. While at Columbia, DeFilippo tutored Raiders free agent quarterback Jeff Otis, who left the school ranked second in all-time passing yardage and pass completions. From 2001-02, DeFilippo was a graduate assistant at Notre Dame, working with wide receivers and tight ends in 2001 under Bob Davie and quarterbacks in 2002 under Tyrone Willingham. That 2002 squad started 8-0, posting wins over No. 7 Michigan and No. 11 Florida State and finished 8-3 with a Gator Bowl berth. He began his coaching career tutoring quarterbacks at Fordham in 2000. DeFilippo played quarterback at James Madison University, where he earned All-Atlantic 10 Conference Academic honors for four straight seasons and helped the team to the conference title as a senior in 1999. DeFilippo held NFL summer coaching internships in 1997 with Carolina and in 1998 with Indianapolis. The Youngstown, Ohio native's father, Gene, is the athletic director at Boston College.

JOHN FASSEL Quality Control, Special Teams

ohn Fassel joins the Raiders coaching staff after spending three years as a Baltimore assistant coach, the last two as a special teams assistant. In 2005, Fassel worked with the offensive staff, breaking down film and serving as special projects coordinator for the offense. From 2003-04, he was head coach and assistant athletic director at New Mexico High-



lands. In 2004, he broke the school's 29-game losing streak in the fourth game and posted two more victories. He also served a brief stint as the school's interim athletic director. In 1999 and 2001, Fassel coached wide receivers and recruited for Bucknell. Fassel was the strength and wide receivers coach for the Amsterdam Admirals of NFL Europe in the spring of 2000. Fassel spent training camp with Indianapolis as a rookie free agent wide receiver in 1999 after graduating from Weber State in 1999 with a degree in exercise science. He was a four-year letter winner and standout for the Wildcats, playing both quarterback and wide receiver. He earned a master's degree in Athletic Administration at Idaho State, where he was a graduate assistant and sports science instructor from 2000-01. Fassel is also a triathlete who has finished three Ironman distance triathlons (2.4-mile swim, 112-mile bike, 26-mile run) and 18 other shorter distance triathlons. His father, Jim, is a longtime NFL assistant and former NFL head coach who served as an assistant with the Raiders in 1995.

RANDY HANSON Assistant Defensive Backs


andy Hanson is in his second season with the Raiders. Hanson spent the 2006 season with St. Louis following three seasons with Minnesota, the first two as an offensive assistant and the third as the assistant quarterbacks coach. From 2000-02, Hanson coached the secondary at Portland



State. He also coached special teams in his final two seasons at Portland State. Hanson came to Portland State from Eastern Washington, where he spent five seasons coaching the secondary. He was a graduate assistant at the University of Washington from 1996-97, helping coach the defensive line and special teams. The Burlington, Wash. native played quarterback at Stockton Delta Junior College in 1987, Walla Walla (Wash.) Community College from 1988-89, and Pacific University (Forest Grove, Ore.) from 1990-91. The Hanson family includes wife Laura.

ADAM HENRYQuality Control, Offense


dam Henry is in his second year with the Raiders as offensive quality control assistant. Before joining the Raiders, Henry was assistant head coach, offensive coordinator and receivers coach at McNeese State University. Henry spent 10 seasons at McNeese State, where he coached NFL player B.J. Sams, the conference player of the year as a senior, and Jermaine Martin, the school's all-time leading receiver. One of his receivers was named the team MVP in five seasons. Henry, 36, served a coaching internship with



Cleveland. The Beaumont, Texas native was an all-conference wide receiver at McNeese State and remains among the school's all-time top-10 among receivers with 93 catches for 1,690 yards. He has a master's degree in Instructional Technology. He signed with New Orleans as a free agent in 1994 and also spent training camp and the preseason with the Saints in 1995 and 1996. He was on the Saints practice squad in 1995. Henry and his wife Eunice have three children: Darian, Kynidee and Ava.

DON JOHNSONDefensive Tackles

on Johnson is in his second season with the Raiders. Johnson assisted in coaching a defensive line that included two players who ranked in the AFC's top-10 in sacks. Before joining the Silver and Black, Johnson spent two seasons with Chicago, where his unit helped the Bears reach Super Bowl XLI. Johnson helped Bears defensive tackle Tommie Harris earn a Pro Bowl berth in 2005 and 2006 and tutored players who posted double-digits in



sacks — Mark Anderson with 12 in 2006 and Adewale Ogunleye with 10 in 2005. Johnson's unit helped the Bears lead the NFL in takeaways in 2006. From 2000-04. Johnson was the defensive line coach at UCLA and added recruiting coordinator to his duties in 2004. Johnson was an assistant at Nevada from 1995-99, where he tutored defensive ends and special teams. Nevada made two bowl appearances and captured three conference titles during Johnson's tenure. Johnson spent two offseasons in the NFL minority coaching internship program with San Francisco. He began his college coaching career in 1987 as an assistant at Riverside Community College, where he helped guide the team to four bowl appearances and a junior college national championship in 1989 (11-0). From 1991-92, Johnson coached at Cal State Fullerton. The New Jersey native played football at Jersey City State in New Jersey. He had a free agent tryout with the New York Jets and played in the USFL for the New Jersey Generals. Johnson began his coaching career at Santa Ana Valley (Calif.) High from 1976-82. Johnson then coached linebackers at his alma mater in New Jersey for two years. He coached at Valley High in 1986 before moving to Riverside College. Johnson spent 25 years as a high school and college basketball official, including eight years at the Division I level. He spent four years as president of the Orange County (Calif.) Basketball Officials Association and two years as president of the California Basketball Officials Association. Johnson and his wife. Deborah, have two daughters. Denise and Leanna, and one son. Don Jr. A fourth child, son Duane, died in an automobile accident in 2002.

SANJAY LAL Quality Control, Offense

anjay Lal joined The Oakland Raiders in 2007 working with the wide receivers and serving as offensive quality control assistant. Before joining the Raiders, Lal spent three seasons as an offensive assistant-quarterbacks at Cal, following one season on the football staff at Saint Mary's College as quarterback and strength, speed and conditioning coach. The Bears played in bowl games in each of Lal's seasons at Cal and captured a share of the school's first



Pac-10 title (tied with USC) in 2006. He was the wide receivers coach at Los Medanos College (2003) and was passing game coordinator and wide receivers coach at Miramonte High (1996-02), when the school won five North Coast Section Championships and one state title, including a 13-0 record in 2001. Lal played wide receiver at the University of Washington and was a Husky Hall of Fame selection. He was on the Huskies 1992 National Championship team and a member of two Rose Bowl teams. Before transferring to Washington, Lal was a member of the 1989 UCLA Cotton Bowl championship team. Lal signed as a free agent with the St. Louis Rams in 1998 and was with the Scottish Claymores of NFL Europe in 1999. His wife's name is Melody.

JAMES LOFTON Wide Receivers

Pro Football Hall of Famer and former Raiders wide receiver James Lofton is in his first year as wide receivers coach for the Silver and Black. The 51-year-old Fort Ord, Calif. native coached wide receivers for San Diego from 2002-07. Lofton entered the coaching ranks with the Chargers after spending eight years in broadcasting. He was a studio analyst for CNN's "NFL Preview Show," an NFL game analyst for NBC and CBS Radio and a college football analyst on FOX Sports Net. From 1995-01, Lofton worked as



an analyst for Carolina's preseason telecasts. Lofton entered the NFL as Green Bay's No. 1 pick (sixth overall) in 1978 and spent nine seasons with Packers. Lofton was traded to the Raiders in 1987 and played two seasons. He later spent four seasons with Buffalo and also played for Los Angeles and Philadelphia in his final NFL season. Lofton was inducted into the Pro Football Hall of Fame in 2003 following a prolific pro football career. He caught 764 passes for 14,004 yards -- an NFL record at the time of his retirement. Only former Raiders Jerry Rice (22,466) and Tim Brown (14,734) have totaled more receiving yards than Lofton. His 43 games with 100 or more yards receiving ranked third and he averaged 18.3 yards per catch during his career. The former Stanford University two-sport star was named All-Pro four times, All-NFC three times and was selected to play in eight Pro Bowls. He recorded more than 50 receptions in a season nine times and was the first NFL player to score a touchdown in the 1970s, the 1980s and the 1990s. In 1991, at age 35, Lofton became the oldest player in League history to record 1,000 receiving yards in a season and recorded a career-best 220 receiving yards in a game against Cincinnati. In 13 playoff game appearances, he caught 41 passes for 759 yards and eight touchdowns, including a seven-reception game in Super Bowl XXVI. In three of those playoff games, Lofton recorded 100-yard plus performances. He played in three Super Bowls (XXV, XXVI and XXVII) with Buffalo. Lofton, an Academic All-American at Stanford, was also an accomplished track performer and won the NCAA long jump title as a senior. He's also the 2008 Cal Senior Olympics Champ in the 50-54 age group at 400- and 200-meters and is the world leader at 400 for the past three years. One of his sons, David, played football at Stanford and played with the Hamilton Tiger Cats of the Canadian Football League while his other son, Daniel, is a wide receiver at the University of Hawaii. Lofton and his wife, Beverly, also have a daughter, Rachel.

DON MARTINDALELinebackers

on Martindale, a 23-year coaching veteran with experience as a college defensive coordinator and a coach on a Division 1-AA National Championship team, is in his fifth year as the Raiders linebackers coach. In 2007, Martindale's unit included players who ranked first and second while totaling 10 interceptions. Thomas Howard led the AFC in interception return yards and was tied for fifth in the NFL with six interceptions, while Kirk Morrison had four. In addition, linebackers ranked first (Morrison), second (Howard) and fourth (Robert Thomas) in tackles.



In 2006, Martindale's unit helped the Raiders finish first in the NFL in pass defense and third in the League in total defense. He tutored a corps that included Morrison, who was 11th in the NFL in tackles and Howard, who placed second among rookies in tackles. In 2005, Martindale coached a unit that included Morrison, who led all NFL rookies in tackles, Morrison and Danny Clark each had more than 100 tackles in 2005 to rank among the League leaders and only four other teams had two linebackers in the top-25 in tackles. Martindale spent three seasons at Western Kentucky, serving as the inside linebackers coach and special teams coordinator. In 2003, he was defensive coordinator at Western Kentucky and coached the nation's No. 6-ranked team in total defense. In 2002, his unit played a key role in helping Western Kentucky capture the NCAA Division 1-AA National Championship. Martindale entered the coaching ranks as an assistant at his alma mater, Defiance College, in 1986. In 1987, he was defensive coordinator at Defiance and then spent the next six years coaching at the Ohio high school level. The Dayton, Ohio native was a defensive assistant at Notre Dame from 1994-95, helping the Irish earn a berth in the 1995 Fiesta Bowl and the 1996 Orange Bowl. Martindale then coached defensive ends at the University of Cincinnati in 1996 before spending the 1997 and 1998 seasons as linebackers coach and special teams coordinator. He helped Cincinnati appear in the 1997 Humanitarian Bowl as the defense was in the top-five nationally both against the run and in forced turnovers. In 1999, Martindale was defensive coordinator and linebackers coach at Western Illinois where they were in second in the nation in total defense. His family includes wife Laura, daughter Cassie and son Ty.

GEORGE MARTINEZQuality Control, Defense

eorge Martinez is in his third year on the Raiders coaching staff. In 2006, Martinez helped coached a defense that ranked third overall in the NFL and first against the pass. He was an assistant for the Arizona Cardinals from 1994-95, first as quality control coach, then as running backs coach. With Martinez as Arizona's position coach, Garrison Hearst rushed for 1,000 yards for the first time in his career and Larry Centers set an NFL record for receptions by a running back that still stands



while earning NFC All-Pro honors at fullback. In 1993, Martinez coached at Santa Rosa High, which captured the New Mexico state prep title. From 1989-91, he was head coach and offensive coordinator at New Mexico Highlands University and spent one season (1988) as head coach and offensive coordinator at Panhandle State in Oklahoma. While at New Mexico Highlands, his offenses were rated second in 1989, third in 1990 and fifth in 1991 in pass offense and total offense in N.A.I.A. and in NCAA Division II. Martinez coached at the high school level in Oklahoma, California, Arizona and New Mexico for 16 years. He also coached seven seasons at East Central University in Oklahoma, handling linebackers (1981-82 and 1985-87) and serving as passing game coordinator (1983-84). He was an all-state quarterback and punter at Kofa High in Yuma, Ariz. Martinez attended the University of Arizona before transferring to Northwestern Oklahoma State, where he was a three-year starter and all-conference quarterback. The Fort Bragg, N.C. native had tryouts with the Washington Redskins and the Canadian Football League's Winnipeg Blue Bombers. Martinez and his wife Katherine have three children: Tara, Scott and John.

KEITH MILLARD

Defensive Line

eith Millard, an NFL first round draft choice, former All Pro and Pro Bowl performer, is in his fourth year with the Raiders. Millard served as assistant defensive line coach in 2005. Millard coached a Silver and Black defensive line in 2007 that included two players who ranked among the AFC's top-10 in sacks (Derrick Burgess and Chris Clemons, eight). In 2006, Millard coached a unit that helped the Raiders rank third in the NFL in total defense and first against the pass. Under Millard's tutelage, Burgess earned his second Pro Bowl selection in 2006 after



recording 12 sacks and in 2005, led the NFL in sacks with 16 and went to the Pro Bowl, Millard also coached Warren Sapp, who led all NFL defensive tackles in sacks in 2006 with 10. The Pleasanton native spent four seasons as an assistant for Denver. In 2003, Millard coached a defensive line that ranked fourth in the NFL in sacks and was the only defensive line in the League to have three players with at least 8.5 sacks. Millard, 46, was a first round pick by Minnesota (13th overall) in 1984 and went on to become a three-time All-Pro performer and twotime Pro Bowler as a defensive lineman from 1985-93. He began his pro career in the USFL, playing one season with the Jacksonville Bulls and ranked second in the league in sacks (12) behind Reggie White (12.5). Millard was voted to the All-USFL team and was named to the All-Time USFL second team. He joined the Vikings in 1985 and as a rookie led the team with 11 sacks at defensive end, which he followed up with 10.5 in 1986. Millard moved to defensive tackle, and in 1989, set an NFL record for sacks by an interior lineman with 18 en route to his second Pro Bowl invitation and third straight All-Pro honor. He also earned his second NFL Defensive Lineman of the Year Award in 1989 and was named NFL Defensive Player of the Year. Millard also played with Seattle (1992), Green Bay (1992) and Philadelphia (1993). He played in 93 games and posted 58 sacks, two interceptions and one touchdown on a fumble return. Before joining the Denver staff, Millard served as defensive line coach of the XFL's San Francisco Demons in 2001. Millard began his coaching career in 1996 as defensive line coach at Fort Lewis College and then was defensive coordinator/linebackers coach at Menlo College from 1997-00. He was defensive line coach for the West team in the 2002 East-West Shrine Game. After starring at Foothill High in Pleasanton, Millard played at Washington State where he earned first team All-Pac-10 honors as a senior and won the Morris Trophy as the Pac-10's top defensive lineman. He and his wife Paula have six children: Dustin, Johnny, Jack, Keith Jr., Mandy and Kade.

DARREN PERRYDefensive Backs

arren Perry, who played in the NFL, is in his second season as defensive backs coach. In 2007, Perry's defensive backs unit helped the Raiders rank third in the NFL in percentage of passes intercepted, eighth in the NFL in pass defense and fifth in the AFC in opponent's third down efficiency (39 percent). Perry, 39, coached defensive backs for Pittsburgh from 2003-07. The standout defensive back for Pittsburgh during the 1990s returned to the Steelers in 2003 as assistant defensive backs coach. He was promoted to



defensive backs coach in 2004, where his secondary ranked fourth in the NFL against the pass. Perry was on the coaching staff that led Pittsburgh to a win in Super Bowl XL. Perry spent the 2002 season as the safeties coach for Cincinnati. He played seven seasons (1992-98) with the Steelers and started the first 110 of his 139 career games, including the postseason. Perry signed with San Diego in 1999 and concluded his playing career in 2000 with New Orleans. He started 13 postseason games and started at safety for the Steelers in Super Bowl XXX. He intercepted 35 passes in his career. Perry played college football at Penn State where he established several school records, including 299 interception return yards and returned three interceptions for touchdowns. Perry and his wife, Errika, have four children: Danielle, Dominique, Dedriana and Devan.

TOM RATHMAN Running Backs


om Rathman, whose nine-year NFL playing career included a season with the Raiders, is in his second season as running backs coach. In 2007, Rathman coached a unit that helped the Raiders rank sixth in the NFL in rushing, averaging 130.4 yards per game. The unit also placed sixth in the League with a 60 percent Inside the 20 touchdown percentage, ranked sixth in the AFC in average rushing yards per attempt (4.1) and produced a 1,000-



yard rusher in Justin Fargas (1,009). Rathman has been an NFL assistant for 10 seasons. Before joining the Raiders, he coached running backs for Detroit Lions from 2003-05 and San Francisco from 1997-02. In 2004. Rathman tutored Kevin Jones, who rushed for 1,133 yards, including an NFL-leading 825 yards on 153 attempts (5.4 avg.) over the last seven games. Under Rathman's direction from 1998-02, the 49ers rushing attack was the best in the NFC and second in the NFL. In 2002, Rathman's unit had the sixth-best rushing attack in the NFL with an average of 140.3 yards per game. In 2001, Rathman was instrumental in guiding Garrison Hearst, the two-time NFL Comeback Player of the Year, to his second career Pro Bowl selection. The 49ers also ranked second in the League with 140.3 rushing yards per game. Rathman coached Charlie Garner to his second consecutive 1,000-yard season and his first career Pro Bowl selection in 2000 after gaining 1,142 yards on 258 carries and a career-high seven touchdowns. Garner also eclipsed his career-highs with 68 receptions for 647 yards and three touchdowns. As a player, Rathman helped the 49ers capture two World Championships (Super Bowl XXIII and XXIV) and seven NFC West titles. In 1989, he led all NFL running backs in receiving with 73 receptions for 616 yards. He played his final NFL season with the Los Angeles Raiders in 1994. Rathman finished his NFL career with 2,020 rushing yards, 320 receptions for 2,684 yards and 34 touchdowns. A three-year letterman at Nebraska, Rathman rushed for 1,425 yards and averaged more than six yards per carry. He entered the NFL as a third round pick by San Francisco in 1986. Before beginning his NFL coaching career with San Francisco, the Grand Island, Neb. native helped rebuild the Menlo College (Calif.) program by serving as the offensive coordinator in 1996 and coached the running backs at Serra High School in San Mateo in 1995. Rathman and his wife, Holly, have three daughters: Nicole, Alexandra and Samantha.

BRAD ROLLStrength & Conditioning

Parad Roll, who has 15 years of pro coaching experience, is in his first year with the Raiders. Roll spent the past two seasons with St. Louis after two years as strength and conditioning coordinator for Buffalo. He spent eight seasons as the assistant strength and conditioning coach for Miami (1996-03). From 1993-95, Roll was the head strength coach for Tampa Bay after serving as strength and conditioning coach at the University of Miami (Fla.) from 1989-92,



when the Hurricanes won two National Championships. Roll was strength and conditioning coach at Kansas from 1987-88, working closely with the National Championship basketball team in 1988. He worked at Louisiana-Lafayette from 1981-86 after beginning his coaching career in 1980 as a graduate assistant at Stephen F. Austin. The Houston native played center in football at Blinn (Texas) Junior College and Stephen F. Austin, where he earned his bachelor's and master's degrees in education. He also studied at the Moscow (Russia) Sports Institute during the summers of 1985 and 1986, as well as with the German Olympic weightlifting coaching and training staff in 1987. In 2003, Roll was inducted into the professional category of the USA Strength & Conditioning Coaches Hall of Fame. In 2004, he was inducted into the Stephen F. Austin Ring of Honor. He serves as a board member for the NFL Coaches Association.

BRIAN SCHNEIDERSpecial Teams Coordinator

rian Schneider is in his second season as Raiders special teams coordinator. In 2007, Schneider coached Shane Lechler, who led the NFL in punting and was named to the Pro Bowl. Schneider also coached kicker Sebastian Janikowski, who led the NFL in average yards made on field goals at 40.3. Schneider was an assistant coach at the Air Force Academy after coaching tight ends and special teams at lowa State. Schneider spent three years (2003-05) coaching linebackers,



safeties and special teams at UCLA. In 2005, several of Schneider's UCLA special teams units ranked among the nation's best in punt returns, kickoff coverage and net punting. Maurice Jones-Drew led the nation in punt returns with an NCAA-record 28.5 average, including three touchdowns. In 2004 under Schneider, UCLA punt coverage and punt return teams led the Pac-10. Schneider coached tight ends and coordinated the special teams at Colorado State for six seasons, where he coached eight all-conference special teams or tight end performers. Schneider spent three seasons (1994-96) as a graduate assistant coach at Colorado State, working with the team's defensive unit and special teams before moving to full-time status in 1997. The San Diego native was a three-year starter and four-year letter winner for the Rams as a linebacker from 1990-93 and is regarded as one of the finest players at his position in Colorado State history. As a senior in 1993, he was named first team all-conference and was an honorable mention All-American. He was a second team all-league choice in 1992. Schneider still ranks among the school's career leaders in total tackles. Schneider and his wife Kelli have one daughter, Jaden, and three sons: Jace, Joby and Joel.

KELLY SKIPPER Tight Ends

elly Skipper in his second season as tight ends coach. Skipper, 41, has 20 years of coaching experience and has served as an offensive coordinator at the NCAA Division I level. Skipper tutored a Raider tight ends unit in 2007 that included Zach Miller, who led all rookie tight ends in receptions and ranked fourth in the NFL among all rookie pass catchers with 44. Before joining the Raiders, Skipper spent four seasons coaching running backs



and special teams at Washington State. He also spent two summers, one with Seattle and one with Washington, as an NFL minority coaching fellowship intern. From 1998-02, Skipper was on the coaching staff at UCLA, where he was offensive coordinator from 2001-02. He has tutored a number of players who went on to the NFL — ncluding Lorenzo Neal, Michael Pittman and DeShaun Foster. Skipper also coached Jerome Harrison, who broke Washington State's single season rushing record after running for 1,900 yards. He was an assistant at Fresno State, his alma mater, from 1989-97, beginning his coaching career as a graduate assistant before becoming a full-time assistant in 1991. He handled running backs, return specialists and served as recruiting coordinator and was on the Bulldog staff that included current Raiders Head Coach Lane Kiffin. Skipper's father, Jim, is a longtime NFL assistant and was head coach of the XFL's San Francisco Demons. The Brawley, Calif. native played running back at Fresno State and rushed for 2,237 career yards, which is in the school's all-time top-10 list. He also scored 28 touchdowns during his college career when Fresno State went 36-9-1. As a senior, Skipper was a first team All-Big West running back and earned Associated Press All-America honorable mention honors. He earned a degree in business from Fresno State in 1989. Skipper and his wife, Mary, have two children: Kaelen and Darius.

RAIDERS PLAYER PERSONNEL

CALVIN BRANCHPlayer Personnel

alvin Branch first joined the Raiders as a sixth round pick in 1997 out of Colorado State. He played defensive back and was a valuable member of the Silver and Black's special teams from 1997-01. The Louisville, Ky. native also played in NFL Europe in 2002. Branch began his college career at lowa State as a running back before transferring to Colorado State, where he ranked third in the nation in scoring (132 points) as a senior. His



wife's name is Michele. His brother, Colin, is a defensive back who played in the NFL for the Carolina Panthers.

CHARLES COE III Player Personnel

harles Coe III coached Raiders wide receivers in 2007 following four seasons as head coach at Alabama State, where his teams went 29-18 and won two conference titles. In 2004, Coe led Alabama State to a 10-2 record and a second straight SWAC Championship. Coe began his college coaching career in 1976 at Iowa. He also coached at Cincinnati (1977-79), Ball State (1982), Louisville (1983-84), Missouri (1985-



88) and Kansas State (1989). From 1990-92, Coe coached receivers and running backs at Tennessee. In 1993, he was run offense coordinator at the University of Pittsburgh. Coe coached running backs at Memphis for three seasons before being promoted to assistant head coach and receivers coach in 2000. Coe served NFL coaching fellowships with Dallas, Pittsburgh, Cleveland, Kansas City and N.Y. Jets. The St. Louis native was an outstanding baseball player, earning All-Big Eight honors as a second baseman. He was a first round choice in the 1971 Major League Baseball Draft by Detroit and spent two years in their system. Coe and his wife Debbie have five children: Rodney, Chuck, Cecily, Michael and Ashleigh. Michael played for his father at Alabama State and was a 2007 draft pick by Indianapolis.

ANGELO COIA Player Personnel

former NFL standout wide receiver, Angelo Coia is now in his 24th season with the Raiders. Coia, 70, played in the NFL from 1960-66 with Chicago, Washington and Atlanta. He was a member of the Bears 1963 NFL Champions. Coia was a football and track All-American at Northeast High in his native Philadelphia. He attended The Citadel before transferring to USC, where he was an all-conference wide receiver. He has one son.



TOM DELANEY

Player Personnel

om Delaney is in his ninth year with the Raiders. The Pleasanton native holds a math degree from U.C. Davis. Before joining the Raiders, Delaney, 32, worked in asset management and as a financial analyst. His wife's name is Evelyn.



BRUCE KEBRIC

Player Personnel

Pruce Kebric is in his 28th year with the Raiders. He was assistant general manager/player personnel director for the USFL's Oklahoma/Arizona Outlaws from 1983-86. From 1978-83, Kebric worked in player personnel for the Raiders. He spent 1972-77 as director of scouting for the Houston Oilers. Kebric, 64, was an administrative assistant for San Diego from 1968-70. He was an assistant sports information director at Stanford



from 1965-66 and a researcher for the NASA Space Center in 1969. Kebric earned a political science degree from Stanford and a master's degree from San Diego State. He played basketball at Stanford and coached JV basketball as a senior. He and his wife Liz have two daughters.

JON KINGDON Player Personnel

on Kingdon is in his 30th year with the Raiders. Kingdon, 55, received his bachelor's degree in English from Oberlin College in Ohio, where he played tight end. In addition, he was sports editor for the school newspaper. He has a master's degree in Sports Administration from the University of Massachusetts. Born in Brooklyn, Kingdon grew up in Roslyn, N.Y. The Kingdon family includes wife Karen, daughter Kelly and son Stephen.



MICKEY MARVIN Player Personnel

Ickey Marvin is in his 32nd year with the Raiders, first as a player and now as a scout. The Hendersonville, N.C. native played 11 seasons (1977-87) at guard for the Raiders, with starts in two Raider World Championship wins in Super Bowls XV and XVIII. Marvin was a three-year starter at Tennessee and an All-American in 1975. Marvin was an all-state lineman at Hendersonville and Brevard High Schools. Marvin and his wife Lisa, a former Raiderette, have one son and one daughter.



KENT McCLOUGHANPlayer Personnel

ent McCloughan is in his 43rd season with the Raiders, first as a player and now as a scout. The Broken Bow, Neb. native began scouting in 1972 after retiring. He was a standout cornerback for the Raiders from 1965-70, earning All-AFL honors in 1966 and 1967 and played for the Raiders in Super Bowl II. He attended Nebraska, where he played offense and defense, leading the Big Eight in scoring as a senior. McCloughan, 64, attended Broken Bow High and was all-state in



basketball and All-America in both football and track and set a state record in the 220. McCloughan and his wife Elnora have three sons — including David, who played in the NFL, and Scot, both of whom are player personnel executives for the San Francisco 49ers.

KEITH ROWENPlayer Personnel

eith Rowen is in his first year in player personnel with the Raiders and in his third season overall with the Silver and Black. Rowen, who coached offensive line for the Raiders from 1997-98, was tight ends coach for Atlanta in 2007. He also coached tight ends as well as offensive line and special teams for the Falcons from 1990-93. He was offensive coordinator for Arizona from 2005-06 and guided the Cardinals to the NFL's top rated pass-



ing offense in 2005. He coached tight ends for Kansas City from 1999-04 and coached the Minnesota Vikings offensive line from 1994-96. He was a three-year letterman at Stanford and was drafted by Philadelphia as an offensive lineman. Rowen began his coaching career at Stanford in 1975 and coached offensive line at Long Beach State (1978) and Arizona (1974-77). He coached the USFL's Boston/New Orleans Breakers from 1983-84 before joining Cleveland as running backs coach for one season. He then coached offensive line/special teams for Indianapolis from 1985-88 before spending a season with New England. Rowen, whose father, Vic, was a legendary coach at San Francisco State, holds a Master's from Stanford and a doctorate from Southern California. His family includes wife Kimberly and four children: Mandee, Holly, Kelly and Michael.

RICH SNEAD Player Personnel

Ich Snead re-joined the Raiders in 2007. Snead previously spent four seasons in the Raiders player personnel department from 1990-93. Snead spent 13 years in player personnel with the Tennessee Titans, nine as director of player personnel. The San Gabriel, Calif. native originally joined the Houston Oilers in 1994 as the club's director of pro personnel. He worked two seasons as a scout for the San Diego Chargers (1988-89). Snead began his pro career in 1983 as a



scout for the Oklahoma Outlaws in the United States Football League (USFL). He also served as director of player personnel for the Los Angeles Express from 1984-86. Snead's coaching experience includes a stint at Santa Ana College from 1979-82 after attending Long Beach State University. The Snead family includes wife M'Lissa and son Bill.

WILLIAM THOMAS Player Personnel

William Thomas, who played 11 seasons in the NFL including his last two with the Raiders, re-joins the Silver and Black in 2008. Most recently, Thomas was on the coaching staff at La Salle University as a volunteer assistant working with linebackers. Thomas entered the NFL as a fourth round pick by Philadelphia in 1991 and spent nine seasons with the Eagles. He ended his career with 37 sacks and 27 interceptions and was a two-



time Pro Bowler (1995-96). Thomas was the Southwest Conference Defensive Player of the Year and an All- American honorable mention pick as a senior when he led Texas A&M with 13 sacks. As a junior, he was All-American honorable mention after finishing second on the team with 8.5 sacks. A three-year starter, he played his final two seasons at linebacker after beginning as a free safety. Thomas was an all-conference performer as a defensive back as senior while also seeing time on offense at Palo Duro High School in Amarillo, Texas. He was a sprinter in track and member of the school's relay team. He is married with three children.



BRAD KAPLANPLAYER PERSONNEL



MICHELLE MARTIN
PLAYER PERSONNEL



DAVID TURNER
PLAYER PERSONNEL

RAIDERS MEDICAL STAFF

The Raider Medical Director is Dr. Robert Albo. The Raider medical consultants are Orthopedic Specialists Dr. Warren King, Dr. Warren J. Strudwick, Dr. Fred Nicola and internist Dr. Stephen Corday.

DR. ROBERT ALBO Medical Director

r. Robert Albo has been associated with the Raiders organization for five decades. Dr. Albo completed his undergraduate studies at the University of California at Berkeley, where he lettered in basketball, and received his medical degree from the University of California, San Francisco. Dr. Albo performed his residency training at the University of California Medical Center at San Francisco. He is currently the Clinical Professor of Surgery at the



University of California Medical Center at San Francisco. Dr. Albo is also a member of the American Board of Surgery and the California Medical Association. Dr. Albo serves on the Committee for Young Surgeons and the American College of Surgery. He is certified by the American Board of Surgery and the Fellow American College of Surgery. Dr. Albo also serves as the team doctor for the Golden State Warriors.

DR. STEPHEN CORDAY Medical Consultant

r. Stephen Corday, who joined the Raiders medical staff in 1990, earned both his undergraduate and medical degrees from Stanford University. The Los Angeles native did his residency and fellowship at the UCLA Center for the Health Sciences. Dr. Corday is presently an assistant clinical professor at UCLA. Dr. Corday is also a research scientist and attending physician at both Cedars-Sinai and UCLA Medical Centers. In addition, Dr. Corday conducts a private practice in West Los Angeles.



DR. WARREN KING Medical Consultant

r. Warren King, in his 13th year with the Raiders organization, earned his undergraduate degree from the University of Southern California. The Bay Area native completed his residency at the University of Southern California-Los Angeles County Medical Center. Dr. King completed his sports medicine fellowship with the Kerlan-Jobe Orthopedic Group in Inglewood, Calif. Dr. King is presently serving as orthopedic consultant for profes-



sional baseball and hockey teams in the Bay Area — the San Francisco Giants and the San Jose Sharks. He was also an orthopedic consultant for the United States Olympic Soccer and the U.S. Rugby teams. Dr. King is presently in practice in the sports medicine department of the Palo Alto Medical Association in the Bay Area. He is a member of the American College of Sports Medicine, National Football League Team Physician's Association, Major League Baseball Team Physician's Society and the National Hockey League Team Physician's Society.

DR. FRED NICOLA Medical Consultant

r. Fred Nicola has been associated with the Raider organization since 1983. The Los Angeles native earned his undergraduate degree from UCLA and received his medical degree from Rush Medical School in Chicago. Dr. Nicola served his residency at UCLA and fellowship at Johns Hopkins Medical Center in Baltimore. He previously served as chief of orthopedic clinical services at Cedars-Sinai. He is presently in private practice in West Los Angeles



and is an attending orthopedic surgeon at both Cedars-Sinai and Century City Hospitals in Southern California. Dr. Nicola is a member of the Arthroscopy Association of North America, the National Football League Team Physician's Association and the American Society for Sports Medicine.

DR. WARREN STRUDWICKMedical Consultant

r. Warren Strudwick is in his 13th year with the Raiders organization. Dr. Strudwick completed his undergraduate work at Brown University and received his medical degree from Howard University in Washington, D.C. Dr. Strudwick completed his residency at Stanford and his fellowship in France. Dr. Strudwick is presently in private practice in Oakland specializing in knee and shoulder injuries. Dr. Strudwick has also served as or-



thopedic consultant for the Golden State Warriors, United States Track and Field Association as well as to the United States Boxing Association and the United States Weightlifting Association. In addition, he was a member of the United States Medical Team for the 1996 Olympic Games in Atlanta. Dr. Strudwick is a member of the Major League Baseball Team Physician's Society and the National Hockey League Team Physician's Society.

RAIDERS TRAINERS

H. ROD MARTIN Head Trainer

and 14th as head trainer, having joined the Silver and Black as a trainer in 1980 after having served two years as an assistant trainer at the University of Maryland. Before coming to the Raiders, Martin served one year at the University of Kentucky as a graduate assistant trainer. The 56-year-old native of Lawrenceberg, Ky. graduated in 1975 from Morehead State University in Kentucky with a bachelor's degree in Recreation. In 1977, Martin received a master's degree in Education from Morehead State. Martin is a member



of the National Athletic Trainers Association. Martin and his wife Donna have two children, Rodman and Jenna.

CHRIS CORTEZ

Trainer

hris Cortez is in his second year as a full-time member of the Raiders training staff. He previously served a summer internship with the Raiders as well as with the Dallas Cowboys. The 2004 Texas State University graduate with a bachelor's degree in Exercise Science with an emphasis in athletic training also interned for a season with the Arena Football League's Austin Wranglers. While earning his master's degree from Oklahoma State, Cortez was a graduate assistant athletic trainer for men's track and field and cross country and received the 2006 Graduate Assistant of the Year Award. The Cortez family includes wife Keely.



SCOTT TOUCHET Trainer

Cott Touchet is in his 14th season with the Raiders, having completed his master's degree requirements in Athletic Training from the University of Arizona in 1995. Touchet, 38, graduated with a bachelor's degree in Health Education from Lamar University in Beaumont, Texas in 1993, where he also served as a student athletic trainer for the football, baseball, volleyball and basketball teams. A native of Corpus Christi, Texas, Touchet served athletic trainer internships during summer preseason training camp with the Washington Redskins in 1991 and in 1992 with the Dallas



Cowboys. Touchet is a member of the National Athletic Trainers Association. The Touchet family includes wife Gloria, daughter Katrice, and sons Jordan and Wyatt.

RAIDERS FOOTBALL STAFF

MATT CAPURRO Assistant to Head Coach

att Capurro is in his sixth year with the Raiders. Capurro, 27, was a coaches assistant during the 2003 season. The Bay Area native attended St. Vincent's High School where he lettered in football and baseball. He earned a bachelor's degree in Business Administration from the University of San Francisco in 2003.



PETE CARACCIOLO Football Operations

ete Caracciolo is in his 11th season with the Raiders. Caracciolo, 32, started with the Raiders video department before moving into football operations in 2004 and also works in player development. He received his bachelor of science from Springfield College. The Oceanside, N.Y. native and his wife Maggie have two children. Mackenzie and Peter.



MARK JACKSON Director of Football Development

ark Jackson is in his second year with the Raiders. Jackson works closely with Head Coach Lane Kiffin on all operational aspects of the football team. He's involved in a number of areas — including overall administrative functions of the football team. Jackson was director of football operations/assistant athletic director at the University of Southern California from 2001-05, where he helped Head Coach Pete Carroll rebuild the



Trojans program back to prominence. During his tenure, the Trojans posted a 54-10 record and won back-to-back National Championships in 2003 and 2004. Jackson was vice president of athlete development at A2 Holdings in Los Angeles, a sports marketing and media company focused on amateur sports nationwide. Before working at A2, Jackson was the executive senior associate director of athletics at Syracuse. From 1998-00, Jackson was a coaching assistant with New England, working with special teams and running backs under then-Patriots Head Coach Carroll for two years and Bill Belichick for one year. He originally worked in the Patriots media relations department, serving internships in the summers of 1994 and 1995. Jackson began his coaching career as a graduate assistant at Trinity College for two seasons (1995-96), helping with the offensive backfield and special teams. He played cornerback at Colby College for four years (1991-94) and earned a master's in Public Policy from Trinity in 1997. Jackson and his wife, Tricia, have two daughters, Grace and Hannah and two sons, Kevin and Sean.

DAVE NASH Video Operations

ave Nash is now in his 24th year with the Raiders. The Kingsport, Tenn. native graduated from El Dorado High School in Placentia, Calif. where he lettered in football as a running back and defensive back and in baseball as an infielder. Nash attended Fullerton College, where he majored in Communications. Nash has twin sons.



JIM OTTEN Video Operations

im Otten is now in his 23rd year with the Raiders. Otten attended Bishop O'Dowd High School in Oakland, lettering three years in baseball. He also played baseball at Chabot College in Hayward as a first baseman and was team captain as a sophomore. His wife Fudgie is also employed by the Raiders.



JOHN OTTEN Video Operations

ohn Otten is now in his 40th year with the Raiders and his 30th in a full-time capacity. The 51-year-old Oakland native attended Bishop O'Dowd High School in Oakland. He studied computer data processing at Chabot College and at Cal State Hayward. At Bishop O'Dowd, Otten was a varsity quarterback for three seasons and threw the shot and discus in track. Otten and his wife Suzanne have one son.



BOB ROMANSKI Equipment Manager

Bob Romanski is now in his 40th year with the Raiders and 27th in a full-time capacity. Romanski, 46, was a field house aide in 1969 before becoming a full-time equipment assistant in 1980. A graduate of Marina High in his hometown of San Leandro, Romanski and his wife Cecilia have one son, Lucas and one daughter. Abbev.



RICHARD ROMANSKI Assistant Equipment Manager

Ichard Romanski is in his fifth decade with the Raiders, having joined the organization in 1963. During two years in the Army at Ft. Belvoir, Va., he was a quarterback and later a coach for Al Davis' outstanding service teams. The Milwaukee native was all-league in his final two years at Messmer High in football, hockey, boxing, basketball and baseball. He was inducted into the school Hall of Fame in 2002. He was a Catholic All-America at St. Norbert College and was inducted in the school's Hall of Fame in 1988. He taught and coached at a high school in Milwaukee fol-



lowing his Army tour of duty. Romanski has two daughters and two sons, including Bob, who's the Raiders equipment manager.



NICK BEACH FOOTBALL OPERATIONS



CHRIS DISANTO STRENGTH & CONDITIONING ASSISTANT



TOM JONES
FOOTBALL OPERATIONS



DANNY MOLINAEQUIPMENT ASSISTANT



CHRIS PEARSON STRENGTH & CONDITIONING ASSISTANT



RICH ROSE FOOTBALL OPERATIONS

RAIDERS BUSINESS STAFF

AMY TRASK Chief Executive

my Trask is now in her 21st season with the Raiders. Trask holds a bachelor's degree in Political Science from the University of California at Berkeley and a Juris Doctorate from the University of Southern California. Trask is the club's chief executive and oversees business operations for the Silver and Black. Her husband's name is Rob.



LANGSTON ADAIR
TICKETS

COLIN ALLEN MARKETING

JOHN ANDREWS RAIDER IMAGE

FARNOUSH ANSARI MARKETING FRANCISCO ASCENCIO TICKETS

> MARC BADAIN FINANCE

KRISTI BAILEY
ADMINISTRATION
KRIS BAYLISS
RAIDER IMAGE
JEFF BIRREN
GENERAL COUNSEL

TOM BLANDA
FINANCE/TECHNOLOGY
ROSIE BONE

YOUTH INITIATIVES

MORRIS BRADSHAW SENIOR ADMINISTRATOR

RICK BROWN TICKETS

ETHEL BRUAL TICKETS

ESTEBAN CARBAJAL TICKETS

CLAYTON CASEY TICKETS

TERESA CETRARO RAIDER IMAGE

> JAY CHESS TICKETS





































JULIA CRONIN LUXURY SUITES

ROBERT DAVIS
TICKETS

VITTORIO DEBARTOLO
BROADCASTING
JARROD DILLON
TICKETS
PETER EIGES



TICKETS

TICKETS

SCOTT FINK

BUSINESS AFFAIRS/
COMMUNITY INITIATIVES



JOHN HERRERA SENIOR EXECUTIVE



MARKETING

BENNY HONG TECHNOLOGY



COURTNEY JEFFRIES
TICKETS

ROBERT KINNARD MARKETING





































32 OAKLAND RAIDERS

WILLIAM KISS PUBLIC RELATIONS **JERRY KNAAK** INTERNET **KAREN KOVAC** RAIDERETTES



RAIDER IMAGE

DONNA MENDOZA ADMINISTRATION BRIAN MORAN RAIDER IMAGE **CHERYL NICHOLS** SPECIAL PROJECTS

> JIM OTTO SPECIAL PROJECTS **PANOS PAPPAS TICKETS**

MATTHEW PASCO TECHNOLOGY

CAROLYN PAUL ADMINISTRATION RICK PELLUM **TICKETS**

DEREK PERSON FINANCE

BRAD PHINNEY BROADCASTING **ANDREW RENTMEESTER TICKETS**

> **JEFF ROMANSKI** RAIDER IMAGE







































TICKETS

ANDREA STAMPS LUXURY SUITES







ROB SULLIVAN SR. DIRECTOR, TICKET SALES/OPERATIONS

MONIKA SWEETWYNE **ADMINISTRATION**

> KARLA TAI RAIDER IMAGE







MIKE TAYLOR PUBLIC RELATIONS DIRECTOR

> **PAUL TAYLOR** RAIDER IMAGE

JEANETTE THOMPSON BROADCASTING









MONICA TUCKER TICKETS

ELENA VALENZUELA INTERNET/MULTI-CULTURAL INITIATIVES


















TOM YBARRA TICKETS







2008 RAIDERS VETERANS



JON **ALSTON**

BORN: 6/4/83 RAIDERS: 2

6-0

NFL: 3

COLLEGE: STANFORD


St. Louis. 2006.

Signed by the Raiders as free agent in September, 2007.

PRO: Signed by Raiders early in 2007 season, spent time on practice squad before being promoted to active roster...2007: Played in 13 games and logged eight tackles...(11/11) vs. HOU; Saw action at LB, made two tackles...(11/18) @ MIN; Recorded three tackles...2006: Played in three games for St. Louis...(12/17) @ OAK: Saw his first game action on special teams...(12/24) vs. WAS: Saw action at LB and special teams...Recorded a solo tackle...Selected by St. Louis in the third round of 2006 NFL Draft (77th overall).

COLLEGE: All-Pac 10 honorable mention as senior at Stanford, where he finished with 52 total tackles, 6.5 sacks, three forced fumbles, one interception and defensed one pass...All-Pac-10 second team after becoming the only player in the conference to finish among the top-six in sacks (fourth, 9.5), fumbles forced (tied for fifth, three) and tackles for loss (sixth, 14.0)...Led the team in those categories, tied for the team lead with two fumble recoveries and was third on the team with 61 total tackles...His 14 tackles for loss ranks ninth on Stanford's all-time single season list and his 9.5 sacks places him No. 12 on the all-time chart...Started all 11 games at outside linebacker as a junior and was honored as the team's most outstanding junior...Played backup outside linebacker as a sophomore and earned a letter for the second consecutive season...Finished the year with three sacks, tied for second on the team, four tackles for loss and 21 total tackles...Began redshirt freshman year as a backup at outside linebacker, but later won five starts during the middle of the season...Finished the year with 30 total tackles, two tackles for loss, two sacks and one forced fumble.

PERSONAL: Voted to Super-Prep's all Southwest region team in his senior year at Lovola College Prep in Shreveport, La....Class AA all-state, all-city and all-conference linebacker and all-conference as a running back...Academic all-state honoree as a senior...Recorded 134 tackles and 21 tackles for loss in his senior season...In high school, played at free safety, tight end, running back and middle linebacker...Member of the National Honor Society.



NNAMDI ASOMUGHA 21cB

BORN: 7/6/81 RAIDERS: 6

6-2

NFL: 6

COLLEGE: CALIFORNIA

Raiders 1st round pick in 2003.

PRO: Raiders top pick in 2003 has emerged as a key member of the Silver and Blackdefense and as one of the NFL's elite cornerbacks...Has played in 77 games with 54 starts in five pro seasons...2007: Started 15 games at CB, was inactive (11/11) vs. CHI due to injury...Tallied 34 tackles, defensed seven passes and notched one interception...Made his lone interception against the Vikings (11/18) for a touchback in the end zone...(9/9) vs. DET: Made two tackles...(9/16) @ DEN: Had five solo tackles and a team high three passes defensed...(9/23) vs. CLE: Recorded three solo tackles and assisted on another...(9/30) @ MIA: Had three solo tackles...(10/14) @ SD: Recorded four solo tackles...(10/21) vs. KC: Made two solo tackles...(10/28) @ TEN: Had one solo tackle...(11/4) vs. HOU: Assisted on one tackle...(11/18) @ MIN: Recorded two solo tackles...Intercepted a pass to halt a Vikings drive at the Raiders three-vard line...(11/25) @ KC; Had one pass defensed...(12/2) vs. DEN; Recorded two solo tackles and two passes defensed...(12/9) @ GB: Had three solo tackles...(12/16) vs. IND: Recorded three solo tackles...(12/30) vs. SD: Recorded two solo tackles...2006: Finished the season tied for third in the NFL with eight interceptions...Selected as a Pro Bowl alternate...Named AP second team All-Pro...Named to the Sports Illustrated Dr. Z All-Pro Team...Received the Raiders Commitment to Excellence Award...Started 15 games at CB, recording 50 tackles, including 48 solos, and led the team with 19 passes defensed...(9/11) vs. SD: Recorded three tackles...(9/17) @ BAL: Inactive, did not play due to injury...(10/1) vs. CLE: Recorded three tackles and his first two career interceptions...(10/8) @ SF: Had three tackles...(10/15) @ DEN: Recorded three tackles...(10/22) vs. AZ: Had two tackles and two passes defensed...(10/29) vs. PIT: Had nine tackles, a pass defensed and a 24-yard interception return for his first NFL touchdown...(11/6) @ SEA: Recorded one tackle...(11/12) vs. DEN: Recorded three tackles, one interception and two passes defensed...(11/19) @ KC: Recorded six tackles, his first NFL sack, a pass defensed and a forced fumble...(11/26) @ SD: Recorded one tackle, one interception and three passes defensed...(12/3) vs. HOU: Recorded two tackles...(12/10) @ CIN: Recorded two tackles, two interceptions and three passes defensed...(12/17) vs. STL: Recorded one tackle and three passes defensed...(12/23) vs. KC: Recorded four tackles, one interception and one pass defensed...(12/31) @ NYJ: Recorded seven tackles and one pass defensed...2005: Started all 16 games at CB and had 60 tackles (55 solo) and led the team with 14 passes defensed...Set a career high with three pass deflections in Week 3 at Philadelphia and tied it in Week 8 at Tennessee...(9/8) @ NE: Registered eight tackles (seven)...Also played on special teams...(9/18) vs. KC: Contributed two solo tackles...Also played on special teams...(9/25) @ PHI: Recorded three solo tackles and three passes defensed...Also played on special teams...(10/2) vs. DAL: Registered four solo tackles...Also played on special teams...(10/16) vs. SD: Contributed three solo tackles and assisted on another...Also played on special teams...(10/23) vs. BUF: Registered three solo tackles and had one pass defensed...Also played on special teams...(10/30) @ TEN: Recorded one tackle and three passes defensed...Also played on special teams...(11/6) @ KC: Registered five solo tackles and a pass defensed...(11/13) vs. DEN: Contributed four solo tackles...Also played on special teams...(11/20) @ WAS:

Tallied five solo tackles and assisted on another...Had one pass defensed...Also played on special teams...(11/27) vs. MIA: Registered a pair of solo tackles...Also played on special teams...(12/4) @ SD: Registered five solo tackles and one pass defensed...Also played on special teams...(12/11) @ NYJ: Contributed four solo tackles...Also played on special teams...(12/18) vs. CLE: Tallied three solo tackles and one pass defensed...Also played on special teams...(12/24) @ DEN: Recorded four (three) tackles and one pass defensed...Also played on special teams...(12/31) vs. NYG: Registered a pair of solo tackles and two passes defensed...Also played on special teams...2004: Played in all 16 games, starting seven...Totaled 39 tackles (33) on defense...Notched the first sack of his career in Week 2 against Buffalo...Recorded three pass deflections and forced an interception in Week 16 at Kansas City...(9/12) @ PIT: Played at CB and on special teams...Recorded one special teams tackle...(9/19) vs. BUF: Played at CB, made two tackles, and teamed with DE Tyler Brayton for his first sack (an 8-yard loss)...Also played on special teams...(9/26) vs. TB: Played at CB, recording three tackles and one pass defensed...Also played on special teams...(10/3) @ HOU: Started at SS when team opened in "nickel" package, recording two tackles... Also played on special teams...(10/10) @ IND: Played at CB, making two tackles...Also played on special teams...(10/17) vs. DEN: Played at CB, making one tackle...Also recorded a tackle on special teams...(10/24) vs. NO: Played at CB, making one tackle...Also played on special teams...(10/31) @ SD: Started at SS, making six tackles...Also recorded one tackle on special teams...(11/7) @ CAR: Started at CB, making two tackles...Recorded his first NFL blocked punt in the first quarter, setting up a touchdown...(11/21) vs. SD: Played at CB and on special teams...(11/28) @ DEN: Started at CB when the team opened in a "dime" package and recorded two tackles...Also played on special teams...(12/5) vs. KC: Played at CB, making one stop...Recorded one pass defensed as he jarred the ball out with a vicious hit in the second guarter...Also played on special teams...(12/12) @ ATL: Played at CB and on special teams...(12/19) vs. TEN: Started at CB, making nine solo tackles...Also recorded a tackle on special teams...(12/25) @ KC: Started at CB, making five tackles...Forced an interception on the second play of the game when he hit the Chiefs WR as the ball arrived, causing the ball to bounce up and into the arms of Brayton...Also played on special teams...(1/2/05) vs. JAX: Started at CB, making three solo tackles and one pass defensed...Also played on special teams...2003: Played in 15 games with one start at FS...Tallied 25 tackles on defense and three stops and a fumble recovery on special teams...(9/7) @ TEN: Inactive...(9/14) vs. CIN: Played at CB for the first time in his pro career and made four tackles...Played on special teams...(9/22) @ DEN: Played at DB and on special teams...(9/28) vs. SD: Played at CB and on special teams, making one stop...(10/5) @ CHI: Played on special teams, making one stop...(10/12) @ CLE: Played at DB, making two stops and also on special teams...(10/20) vs. KC: Played at DB and on special teams, making one stop...(11/2) @ DET: Played on special teams, recovering one fumble...(11/9) vs. NYJ: Played at DB, making two stops...Also played on special teams...(11/16) vs. MIN: Played at DB and on special teams...(11/23) @ KC: Played at DB, making three tackles...Also played on special teams...(11/30) vs. DEN: Made his first career start at FS, making four stops...(12/7) @ PIT: Played at DB, making two stops...Also played on special teams...(12/14) vs. BAL: Played at DB, making four tackles and played on special teams...(12/22) vs. GB: Played at CB, making three tackles...Also played on special teams...(12/28) @ SD: Played at DB, making two tackles...Played on special teams...Selected in the first round (31st overall) of the 2003 NFL Draft.

COLLEGE: Finished his career with 187 tackles (133 solos), three sacks, 19 stops behind the line of scrimmage, seven interceptions for 134 yards in returns, 15 pass deflections, two fumble recoveries and a forced fumble in 41 games...Returned three interceptions for touchdowns...As a senior, finished fourth on the team with 53 tackles (42), including five stops for losses of 21 yards...Gained 85 yards on three interception returns and led the team with 10 pass deflections...Caused a fumble and recovered

two others...Batted away a pass and returned an interception 85 yards for a touchdown vs. Arizona State...Recorded 54 tackles (40) with three interceptions for 11 yards in returns and a pass deflection and had seven stops for losses of 15 yards as a junior free safety...Also blocked a field goal attempt vs. Arizona...Collected seven tackles (five), including two stops for minus-3 yards and picked off two passes, returning one 16 yards for a touchdown in the Big Game against Stanford...As a sophomore, started at free safety, leading the team with 76 tackles (48), including three sacks for minus-16 yards and seven stops for losses of 31 yards...Returned an interception 31 yards and deflected five passes...Caused and recovered a fumble...Earned Pac-10 Conference Defensive Player of the Week honors as he returned an interception 31 yards for a touchdown, deflected two passes and totaled seven tackles (four) vs. UCLA...Saw action in eight games as a freshman reserve safety...Recorded four tackles (three)...Business Management major.

PERSONAL: One of the nation's most highly recruited defensive backs in 1999 as a senior at Narbonne High in Los Angeles...First team all-state selection by Student Sports Magazine and one of the Top-20 defensive backs in the country by Super Prep as a member of its All-American team...Finished his senior year with 86 tackles and seven interceptions, returning one a school record 98 yards...Caused eight fumbles and recovered six others as a senior...Also returned two kickoffs and one punt for touchdowns...Had 23 receptions for 408 yards and six touchdowns on offense...Saw action at quarterback, completing 14 of 22 passes for 192 yards and two scores...Played in the California-Texas Shrine All-Star Game...Also a standout basketball player who earned all-league honors as a junior and senior guard...His Nigerian name means "Jesus Lives"...Older brother, Chijioke, was a cornerback at Stanford...His cousin is former California teammate and Raiders running back Adimchinobi Echemandu...Also a cousin of former Cal receiver Iheanyi Uwaezuoke.

YEAR	TEAM	GP	GS S	ACKS	YDS	FF	FR	INT	YARDS	PD
2003	OAK	15	1	0.0	0	0	0	0	0	0
2004	OAK	16	7	0.5	8	0	0	0	0	3
2005	OAK	16	16	0.0	0	0	0	0	0	14
2006	OAK	15	15	1.0	11	1	0	8	59	11
2007	OAK	15	15	0.0	0	0	0	1	10	7
NFL TOTALS		77	54	1.5	19	1	0	9	69	35

CAREER SINGLE GAME HIGHS

Interceptions: 2, twice, last (12/10/06) @ CIN

Return Yards: 24 (10/29/06) vs. PIT Forced Fumbles: 1 (11/19/06) @ KC Tackles: 9, twice, last (10/29/06) vs. PIT

Passes Defensed: 3, six times, last (9/16/07) @ DEN

Sacks: 1.0 (11/19/06) @ KC **Touchdowns:** 1 (10/29/06) vs. PIT



RASHAD BAKER

27 DB

BORN: 2/22/82

RAIDERS: 1

5-10 200

NFL: 5

COLLEGE: TENNESSEE

Buffalo, 2004-05; Minnesota/New England, 2006; New England/Oakland, 2007.

Signed by Raiders as a free agent in December, 2007.

PRO: Joined Raiders late in 2007 after being claimed off waivers...2007: Played in eight games for New England before being released and acquired by Raiders...Inactive for the Silver and Black's final two games against Jacksonville and San Diego...(9/23) vs. BUF: Saw first action of the season at safety and racked up two solo tackles for New England...(10/1) @ CIN: Played reserve role at safety and on special teams coverage... Registered two solo tackles...(11/4) @ IND: Saw action at safety...Credited with two solo tackles...(11/25) vs. PHI: Played safety, registered one tackle and one special teams tackle...2006: Played in one game for Minnesota before being released and claimed off waivers (11/6) by New England...(11/12) vs. NYJ: Played in his first game for New England...(11/26) vs. CHI: Registered one solo tackle on special teams...(12/3) vs. DET: Played safety and on special teams, made one tackle...(12/31) @ TEN: Posted two special teams tackles...(1/21) @ IND: Saw time at safety and notched a solo tackle...Also collected a solo tackle on special teams...2005: Played in 14 games, seeing a majority of his action as a reserve safety and on special teams...Finished with 13 tackles and one interception along with 12 special teams tackles...(11/13) vs. KC: Collected second interception of his career, returning it 18 yards in the third quarter to set up a Buffalo touchdown...(1/1) @ NYJ: Had two solo tackles...2004: Played in 14 games, including three starts, as a rookie for Buffalo...Finished with 40 tackles and one interception...Also had seven tackles on special teams...(11/21) vs. STL: Earned first NFL start, made five tackles and became the first undrafted rookie to start at S in the NFL in 2004...(11/28) @ SEA: Started at FS and tied for a team-high eight tackles and also added a pass defensed...(12/5) @ MIA: Recorded the first interception of career as the Bills posted six takeaways...Originally signed by Buffalo as an undrafted free agent.

COLLEGE: Four-year starter at Tennessee, starting 41 of the 45 games he played...Finished his career with 233 tackles, including 174 unassisted stops... Also notched 11 interceptions, which ranks 11th on Tennessee's all-time list, and 24 passes defensed...Named a captain as a senior and was Division I-A College Player of the Year by the Memorial Football Club of South Jersey...Despite missing final two regular season games to injury as a junior, earned first team All-SEC honors from conference coaches and was a second team pick by AP...Finished third in SEC and 24th nationally with five interceptions and finished season with 60 tackles...As a sophomore, led the team with four interceptions....In 2000, named third team Freshman All-America... Recruited as a wide receiver, was shifted early in the fall to free safety.

PERSONAL: Attended Woodrow Wilson High in Camden, N.J....All-state and all-region following senior season when he caught 37 passes for 730 yards ... Set school career receiving yards record with 1,800... Also a standout track athlete who competed in the 100-meter high hurdles (13.8) and 100-meter dash (10.7)...Member of the nationally-ranked shuttle hurdle relay team with a mark of 56.8, which was .3 off the national high school record.

YEAR	TEAM	GP	GS	SACKS	YDS	FF	FR	INT '	YARDS	PD
2004	BUF	14	3	0	0	0	0	1	18	1
2005	BUF	14	0	1	7	0	0	1	26	1
2006	MIN/NE	6	0	0	0	1	0	0	0	0
2007	NE/OAK	8	0	0	0	0	0	0	0	0
NFL TOT	ALS	42	3	1	7	0	0	2	44	2

CAREER SINGLE GAME HIGHS

Interceptions: 1, twice, last (11/13/05) VS. KC

Return Yards: 26 (12/5/04) @ MIA **Tackles:** 5 (11/28/04) @ SEA

Passes Defensed: 2 (11/13/05) VS. KC

Sacks: 1 (1/1/06) @ NYJ



JOHN BOWIE

BORN: 5/11/84

RAIDERS: 2

5-11

5 C

11

NFL: 2

NFL: 2

COLLEGE: CINCINNATI
Raiders 4th round pick in 2007.

PRO: Young defensive back who saw limited action as a rookie in 2007...Inactive early in rookie season before seeing playing time later in the year...**2007:** (11/11) vs. CHI: Suited up as a reserve CB and on special teams...(12/30) vs. SD: Suited up as a reserve CB and on special teams...Recorded one special teams tackle...Raiders fourth round (110th overall) selection in 2007 NFL Draft.

COLLEGE: In 33 games at Cincinnati, started 12 ...Recorded 56 tackles (41 solos) with 2.5 stops for minus-9 yards and recovered a fumble that he advanced 24 yards...Intercepted two passes for 49 yards with a touchdown...Deflected four passes...Competed in track in 2006 and won the Big East Conference 100-meter title...Won starting role as a senior, starting 12 of 13 games at strong side cornerback...Recorded 38 tackles (24) with 2.5 stops for losses of nine yards...Gained 29 yards on a fumble recovery and 49 yards on two interceptions, returning one for a touchdown...Also deflected four passes...As a junior, became the team's nickel back in their first two games, then suffered an injury vs. Penn State that sidelined him for the rest of the year...Finished with six solo tackles...As a sophomore, saw action on special teams in 10 games, recording nine tackles (eight)...Played in eight games as a redshirt freshman, mainly on special teams...Recorded three solo tackles...On Bearcat Academic Honor Roll...Criminal Justice major.

PERSONAL: Attended Northland (Columbus, Ohio) High School...Second team all-state choice by the Associated Press as a senior...Two-way starter who compiled 628 all-purpose yards on offense and 24 tackles and eight pass break-ups on defense as a senior, adding first team all-city and all-district honors.



RICKY BROWN

57 LB

BORN: 12/27/83

6-2 235

RAIDERS: 3 NFL: 3

COLLEGE: BOSTON COLLEGE

Signed by the Raiders as a free agent in 2006.

PRO: Young linebacker has played in 29 games with one start...2007: Played in 16 games, mostly on special teams...Recorded nine tackles...(9/30) @ MIA: Made one special teams tackle...(10/14) @ SD: Made one special teams tackle...(10/28) @ TEN: Made one special teams tackle...(11/11) vs. CHI: Made one special teams tackle...(11/18) @ MIN: Assisted on two special teams tackles...(12/2) vs. DEN: Saw time on special teams...(12/9) @ GB: Recorded two special teams tackles...(12/16) vs. IND: Saw time at LB and on special teams... Assisted on one tackle...(12/23) @ JAX: Made first NFL start at LB and saw time on special teams...Recorded two solo tackles...Had one special teams tackle...(12/30) vs. SD: Saw time at LB and on special teams...Assisted on one tackle...2006: Played in 13 games as a rookie...Spent the first three games on the practice squad before being promoted...(10/8) @ SF: Signed to active roster from practice squad, saw action on special teams...(10/15) @ DEN: Saw action on special teams, recorded one special teams tackle...(10/22) vs. AZ: Saw action on special teams, recorded one special teams tackle...(11/05) @ SEA: Saw action on special teams, recorded one special teams tackle...(11/12) vs. DEN: Saw action on special teams, recorded one special teams tackle...(11/19) @ KC: Saw action on special teams, recorded three special teams tackles...(12/23) vs. KC: Saw action on special teams, recorded one special teams tackle...(12/31) @ NYJ: Saw action on special teams...Joined Raiders as an undrafted rookie free agent in 2006.

COLLEGE: As a senior, had 69 solo tackles and 42 assists...Led the team with 81tackles in 2004, with four tackles for loss of seven yards...Registered two quarterback hurries, forced two fumbles, had three fumble recoveries and broke up a pass...Moved from outside to middle linebacker in Spring 2003...Made Big East All-Freshman Team...Majored in Finance.

PERSONAL: Two-time all-city and All-Greater Catholic League first team at Elder High in hometown of Cincinnati...Logged 176 tackles (21 for loss), nine sacks and five fumbles...Returned one kickoff 84 yards for a touchdown...Set Elder High record for career kickoff returns (23) and kickoff return average (26.7)...Captain on football and track teams as a senior...Participated in track and field and chosen MVP sprinter in junior and senior years.

YEAR	TEAM	GP	GS	SACKS	YDS	INT	FF	FR
2006	OAK	13	0	0	0	0	0	0
2007	OAK	16	1	0	0	0	0	0
NFL TO	TALS	29	1	0	0	0	0	0

CAREER SINGLE GAME HIGHS Tackles: 2 (12/23/07) @ JAX

DERRICK BURGESS

56 DE

BORN: 8/12/78 RAIDERS: 4

6-2

NFL: 8

COLLEGE: MISSISSIPPI

Philadelphia, 2001-04.

Signed by the Raiders as a free agent in March, 2005.

PRO: Emerged as one of the NFL's most dominant pass rushers in three seasons with the Raiders...Regarded among pro football's top free agent signings in 2005...Has played in 75 games with 57 starts in seven seasons and has tallied 203 tackles (171 solos) and 43.5 sacks...Earned first career Pro Bowl nod in his first season in Oakland when he led the NFL in sacks with a franchise record 16.0, eclipsing Sean Jones' 15.5 in 1986...Returned to the Pro Bowl the following season with 11 sacks in 2006...Became the first Raider to lead the League in sacks since the sack became an official stat in 1982...Set an NFL record for most multiple sack games by a veteran player in his first vear with a new team (six)...2007: Tied for team lead in sacks with eight...Started 14 games, was inactive for two due to injury and recorded 39 tackles and defensed one pass...(9/9) vs. DET: Posted one tackle...(10/21) vs. KC: Recorded four solo tackles and assisted on another...(10/28) @ TEN: Sacked the Tennessee QB on third-and-two for a 9-yard loss...Recorded one solo tackle and assisted on another...(11/4) vs. HOU: Made two solo tackles...(11/11) vs. CHI: Recorded four solo tackles...Sacked the Chicago QB for a 10-yard loss...(11/18) @ MIN: Had one solo tackle and a sack...(11/25) @ KC: Recorded four solo tackles and assisted on another...Had two sacks and three quarterback hits...(12/2) vs. DEN: Made four solo tackles and had a quarterback hit...(12/9) @ GB: Recorded three solo tackles and one assist...Had two quarterback hits...(12/16) vs. IND: Had three solo tackles and two assists...Sacked the Indianapolis QB for a 6-vard loss...Deflected a pass that was intercepted by LB Thomas Howard...(12/23) @ JAX: Sacked Jacksonville QB for an 8-vard loss...(12/30) vs. SD: Had four solo tackles, one assist and one sack...Recovered a fumble in San Diego territory to set up a three-play. 35-yard touchdown drive...2006: Earned his second consecutive Pro Bowl selection...Led the Silver and Black in sacks for the second straight season...Voted AFC Defensive Player of the Week in Week 7...Finished the season with 51 tackles, 11 sacks, one forced fumble and two tackles for loss...Recorded three multiple sack games...Started in all 16 games...(9/11) vs. SD: Recorded five tackles...(9/17) @ BAL: Recorded one tackle...(10/1) vs. CLE: Recorded five tackles and two sacks...(10/8) @ SF: Recorded one tackle...(10/15) @ DEN: Recorded four tackles and one sack...(10/22) vs. AZ: Recorded five tackles and two sacks...Also deflected a pass that was intercepted by DT Terdell Sands and led to a Raiders score...(10/29) vs. PIT: Recorded three tackles and two sacks...(11/6) at SEA: Recorded two tackles and one sack...(11/12) vs. DEN: Recorded two tackles...(11/19) @ KC: Recorded one tackle...(11/26) @ SD: Recorded one tackle and a half-sack...(12/3) vs. HOU: Recorded four tackles, one-and-a-half sacks and a forced fumble...(12/10) @ CIN: Recorded three tackles...(12/17) vs. STL: Recorded six tackles and a sack...(12/23) vs. KC: Recorded four tackles...(12/31) @ NYJ: Recorded four tackles...2005: Joined the Silver and Black after helping Philadelphia reach the Super Bowl for the first time in 24 years, signing as a free agent on March 12...Played in all 16 games with 12 starts at DE and also played on special teams...Tallied 56 tackles, including 50 solo stops, 16 sacks, three forced fumbles and two fumble recoveries...Recorded a sack in 10 of the team's 16 contests...Named the AFC Defensive Player of the Month in October when he had two sacks in the Raiders first three games of the month...Won the organization's Com-

mitment to Excellence Award for "The Player Who Best Exemplifies the Pride and Spirit of The Oakland Raiders" as voted on by team members...(9/8) @ NE: Made his Raiders debut at DE, registering two solo tackles...(9/18) vs. KC: Played at DE, recording five total tackles (four)...Had Raiders only sack for an eight-yard loss...(9/25) @ PHI: Made first start at DE, contributing two tackles, both of them solo...(10/2) vs. DAL: Played at DE, registering four solo tackles and a game-high two sacks for a loss of six vards...(10/16) vs. SD: Started at DE, contributing four solo tackles...Helped lead the defense with two sacks for a loss of 12 yards...(10/23) vs. BUF: Played at DE, leading the defense with two sacks for a loss of 26 yards and four solo tackles...Also had one tackle on special teams...(10/30) @ TEN: Started at DE, assisting on one tackle...(11/6) @ KC: Started at DE and recorded one solo tackle and recovered a fumble - his first since 2001 rookie season...(11/13) vs. DEN: Started at DE, contributing five tackles (four) and forced a fumble in the fourth quarter...(11/20) @ WAS: Started at DE, tallying three solo tackles and forced and recovered one fumble...Registered two sacks for a loss of 17 yards, including one with 17 seconds left in the game to seal the victory...Also had one tackle on special teams...(11/27) vs. MIA: Started at DE and recorded two solo tackles...Registered two sacks for the second consecutive week for a loss of eight yards...(12/4) @ SD: Started at DE, racking up six tackles (five)...(12/11) @ NYJ: Started at DE, registering six tackles (four)...Recorded two sacks for a loss of nine vards...(12/18) vs. CLE: Started at DE. recording four solo tackles and one sack for a loss of nine yards...(12/24) @ DEN: Started at DE, contributing four solo tackles and one sack for a loss of five yards...(12/31) vs. NYG: Started at DE, registering three solo tackles and one forced fumble...Sacked New York QB for a four-yard loss, breaking the team's all-time season sack record with 16...2004: Made 10 tackles (nine) and had team-leading three sacks in the postseason...Four career postseason sacks tied for first in Eagles history with Reggie White and Hugh Douglas...Played in 12 games at DE, starting the first 11...Recorded 44 tackles (22) and 2.5 sacks...(9/12) vs. NYG: Started at DE in the season opener, his first game action since the 2002 season opener...Recorded two tackles and registered a half-sack...(10/3) @ CHI: Notched three solo stops, including an eight-yard sack...(10/24) @ CLE: Recorded three tackles and dropped Cleveland QB for a five-yard loss...(10/31) vs. BAL: Tallied three tackles, one pass defensed and five QB pressures as the defense held Baltimore to just 10 points...(11/7) @ PIT: Recorded a career-high 13 tackles, including six solo stops...Also knocked down a pass attempt and recorded one QB pressure...Inactive for final four games of the regular season, but returned for the playoffs...Received the 2004 Ed Block Courage Award for bouncing back from consecutive season-ending injuries in 2002 and 2003 to become a key member of the Eagles 2004 Super Bowl run... Postseason: Started all three playoff contests and led the team in sacks with three...(1/23/05) vs. ATL: Started at DE in the NFC Championship Game and notched six solo tackles and tied a career high by sacking Atlanta QB twice for minus-14 yards...Named NFC Defensive Player of the Week...Super Bowl XXXIX (2/6/05) vs. NE: Started at DE and recorded four tackles, including three solo stops...Sacked New England QB for an eight-yard loss in the second guarter...2003: Missed the season after suffering a torn Achilles tendon in preseason...2002: Suffered a foot injury in the season opener (9/8) @ TEN and missed the remainder of the regular season...2001: Played in all 16 games as a rookie, starting four contests...Ranked second in the NFC and fifth in the NFL among rookies in sacks with six...Six sacks were the second most by a rookie in Eagles history behind Corey Simon's 9.5 in 2000...(9/9) vs. STL: Made his professional debut in the season opener...(9/23) @ SEA: Recorded his first career sack, dropping Seattle QB for a sixyard loss...(9/30) vs. DAL: Made his first career start at DE and recorded four tackles...(10/22) @ NYG: Notched five tackles and his second sack of the season, tackling Giants QB for a 10-yard loss...(11/18) @ DAL: Started for the second time and recorded four tackles (three) and a sack...(11/25) vs. WAS: Started at DE for the second consecutive game and recorded a season-high 11 tackles...(12/9) vs. SD: Recorded a career-high two sacks for minus-10 yards...(1/6/02) @ TB: Tallied six tackles in the season

finale, including a seven-yard sack in the second quarter...**Postseason:** Played in all three postseason contests at DE and recorded four tackles, a sack and one forced fumble...(1/19/02) @ CHI: Played at DE in NFC Divisional Playoff Game and registered two tackles and a pass defensed...(1/27/02) @ STL: Played at DE in the NFC Championship Game and registered his first career postseason sack, dropping Rams QB for a two-yard loss on the final play of the first half...Also forced a fumble in the game...Philadelphia's third round (63rd overall) pick in the 2001 NFL Draft.

COLLEGE: All-America and All-SEC selection finished his career at Ole Miss with 166 tackles, 40 tackles for losses and 17.5 sacks...Was a third team All-America choice by Football News and first team All-SEC selection as a senior...Ranked third on the team as a senior with a career-high 60 tackles and led the squad with 9.5 sacks and 18 tackles for loss...Business major.

PERSONAL: Born in Lake City, S.C. and moved to Greenbelt, Md. as a child where, as a senior at Eleanor Roosevelt High School, was an all-state selection at outside line-backer...Collected 102 tackles, four sacks, an interception and returned a fumble for a touchdown that season, earning him team MVP and defensive player of the year honors...Selected to compete in the Chesapeake Classic All-Star Game...Also earned two letters in basketball, averaging 18 points and 11 rebounds over his junior and senior seasons.

YEAR	TEAM	GP	GS	SACKS	FF	FR
2001	PHI	16	4	6.0	0	1
2002	PHI	1	0	0	0	0
2003	PHI	0	0	0	0	0
2004	PHI	12	11	2.5	0	0
2005	OAK	16	12	16.0	3	2
2006	OAK	16	16	11.0	1	0
2007	OAK	14	14	8.0	0	1
NFL TO	TALS	75	57	43.5	4	4

CAREER SINGLE GAME HIGHS

Tackles: 13 (11/7/04) @ PIT

Sacks: 2, 12 times, last (11/25/07) @ KC

Forced Fumbles: 1, four times, last (12/3/06) vs. HOU Fumble Recoveries: 1, four times, last (12/30/07) vs. SD



MICHAEL BUSH

BORN: 6/16/84 RAIDERS: 1

COLLEGE: LOUISVILLE

Raiders 4th round pick in 2007.



6-1 24! NFL: 1

PRO: Young running back spent the entire 2007 season on Raiders reserve list after rehabbing from a broken leg suffered during his final college season...Joined Raiders as a fourth round (100th overall) selection in 2007 NFL Draft.

COLLEGE: His 2,508 yards rushing rank seventh on the University of Louisville's all-time list...His 435 rushing attempts is seventh in Louisville history...His average of 5.8 yards

per rushing attempt ranks fourth in school history and his 39 touchdowns rushing are four shy of the school career record...His string of nine consecutive games with at least one touchdown rushing in 2005 is the second-longest streak in Louisville history...Ran for more than 100 yards in 10 games during his career...His 23 touchdowns rushing in 2005 set a school single-season record, breaking the previous mark of 20 and rank third on the Big East Conference single-season record list...His 1,143 yards rushing in 2005 rank seventh on the school's single-season record list....His 144 points scored in 2005 set a school single-season record...His 246 points scored rank third in Louisville history...As a senior, named consensus All-American and was an All-Big East Conference first team preseason selection...Saw his senior campaign come to an end midway through the season opener vs. Kentucky when he suffered a broken bone in his right leg...In slightly over two quarters, he rushed for 128 yards and three touchdowns on 17 carries (7.5 avg.)...As a junior, named first team All-Big East Conference...Played in 10 games, starting eight, as he led the nation in scoring (14.4 points per game)...Ranked 13th nationally and second in the Big East (114.3 yards per game rushing)...Finished second in the conference and 23rd in the NCAA Division I-A (139.6 all-purpose vards per game)...Led the team with 205 carries for a career high 1.143 yards (5.6) and a school single season record 23 touchdowns...His 1,143 yards rank seventh on the school's single-season record list...Finished fifth on the squad with 21 receptions for 253 yards (12.0) and a score...His 144 points scored set another school single-season record...Ran for more than 100 yards in six contests and scored at least two touchdowns in nine consecutive games...Played in every game as a sophomore...He ranked second on the team with 132 carries for 734 yards (5.6) and seven touchdowns, adding 155 yards on 11 receptions (14.1)...Returned two kickoffs for 40 yards (20.0) and recorded three tackles (two solos)...He also completed one of two pass attempts for a 48-yard touchdown...Saw action in 13 games as freshman... Finished third on the team with 81 carries for 503 yards (6.2) and six touchdowns...Also caught 17 passes for 240 yards (14.1) and a score... Named to the Conference USA All-Freshman team...Credited with two, 100-yard rushing games during the season...Gained 48 yards on three kickoff returns (16.0) and made two solo tackles... Completed 4 of 11 passes (36.4 percent) for 67 yards and two scores...Communications major.

PERSONAL: At Male High School in his native Louisville, Ky., spent his senior season playing quarterback...Also saw action at running back, wide receiver, defensive back, linebacker and defensive end...Finished his prep career ranked fourth in the state record books in career receiving yards with 3,031 yards on 180 catches (16.8) and 37 touchdowns...He also rushed 256 times for 1,581 yards (6.2) and 25 scores and completed 221 of 385 passes (57.4 percent) for 3,379 yards and 40 touchdowns.



COOPER CARLISLE

66

BORN: 8/11/77 RAIDERS: 2 6-5 NFL: 9

2

COLLEGE: FLORIDA

Denver, 2000-06.

Signed by the Raiders as a free agent in April, 2007.

PRO: Veteran blocker who started all 16 regular season games on the offensive line for the last three seasons...Has played 111 games with 54 starts...Helped to improved the Oakland rushing attack in 2007, as the Raiders finished sixth in the League in total rush yards...**2007**: Started all 16 games for Raiders...Played an important role in RB Justin

Fargas rushing for 1,009 yards, as well as RBs LaMont Jordan (549) and Dominic Rhodes (302)...(9/9) vs. DET: Blocked for three Raider TD drives — including a six-play, 62-yard drive and an eight-play, 70-yard drive...Helped create a hole up the middle for Jordan's 12-yard score in third quarter...(9/16) @ DEN: Pushed the defensive line back to allow Jordan to convert a key fourth-and-one on a 10-yard pass play in the third guarter...(9/23) vs. CLE: Blocked for an eight-play, 93-yard touchdown drive and a 15-play, 80-yard touchdown drive...Held the line to allow QB Josh McCown to throw a 41-yard touchdown strike to WR Ronald Curry...Created a hole up the middle for Jordan's 1yard touchdown run...(9/30) @ MIA: Part of unit that allowed just one sack and blocked for five touchdown drives and for 299 rushing yards...(10/14) @ SD: Blocked for a 17play, 60-yard fourth quarter touchdown drive...(10/21) vs. KC: Held the line to give QB Daunte Culpepper time to hit WR Jerry Porter on a 59-yard pass as part of a two-play, 80-yard touchdown drive...(11/4) vs. HOU: Started at RG...Blocked for a 14-play, 85yard touchdown drive...Created a hole up the middle for RB Justin Fargas' 1-yard touchdown plunge...Gave McCown time to hit WR Tim Dwight for a 28-yard touchdown late in the fourth quarter...(11/18) @ MIN: Blocked for a five-play, 67-yard drive that was capped off by TE John Madsen's touchdown reception...(11/25) @ KC: Blocked for an eight-play, 65-yard touchdown drive...Created a hole up the middle for Fargas' eventual game-winning 14-yard touchdown run to cap off a three-play, 77-yard drive...(12/2) vs. DEN: Helped to pave the way for four Raider touchdown drives, including the team's 10-play, 83-yard opening drive...Helped create a hole on the right side for Fargas' 5-yard touchdown plunge...Was part of an offensive line unit that allowed no sacks...(12/9) @ GB: Blocked for a four-play, 67-yard touchdown drive that was capped off by WR Jerry Porter's touchdown reception...Was part of an offensive line unit that allowed no sacks...(12/16) vs. IND: Blocked for a 20-play, 99-yard touchdown drive and a 13-play, 60-yard touchdown drive...Helped create a hole on the right side for Fargas' 2-yard touchdown run...Was part of an offensive line unit that allowed no sacks...(12/23) @ JAX: Helped lead the way for Rhodes' 115 rushing yards...(12/30) vs. SD: Helped lead the way for Rhodes' 122 rushing yards...2006: Started all 16 games and was one of three players to take all1,002 offensive snaps...He contributed to an offensive line that blocked for a 1,000-yard Denver rusher...The line also allowed only 31 sacks...Helped the Broncos eclipse 100 rushing yards 14 times, en route to placing eighth in the League with 2,152 rushing yards...In his two seasons as a starter, Denver allowed the fifth-fewest sacks (54) in the League...(9/17) vs. KC: Helped clear the way for 145 rushing yards without allowing a sack in the home opener...(9/24) @ NE: Started on an offensive line that paved the way for Denver running back's 100-yard performance and did not allow a sack...(10/15) vs. OAK: Helped pave the way for the team's 144 rushing yards while vielding only two sacks on ESPN's "Sunday Night Football"...(10/29) vs. IND: He contributed as a starter to the team's 227-yard performance, including 136-yard outing for Denver running back, while allowing only one sack...(11/19) vs. SD: Contributed the team's 158 rushing yards on 35 carries (4.5 avg.) on "Sunday Night Football"...(12/24) vs. CIN: Helped cleared the way for 127 rushing yards, including 101 in the second half...2005: Started all 16 regular season games and both playoff contests...The Broncos offensive line helped the club rank second in the NFL in rushing (158.7 ypg) and also yielded the third-fewest sacks (23) in the League and team history...Helped to pave the way for a franchise-record 145 rushing first downs...Also was a factor in the team having two 900-plus yard rushers, a 1,000-yard receiver and a 3,000-yard passer in the same season...(9/26) vs. KC: The team allowed only one sack and rushed for 221 yards on "Monday Night Football"...(10/30) vs. PHI: Aided in two running backs reaching 100 yards rushing in a single game and helped the guarterback pass for 300 yards...(11/24) @ DAL: Played on an offensive line that paved the way for 144 rushing yards on Thanksgiving Day...(12/17) vs. BUF: Blocked for a rushing attack that amassed 178 yards and allowed just one sack...(12/24) vs. OAK: Cleared the way for 155 rushing yards...2004: Played in all 16 regular season games on special teams and started four contests at guard...Helped Denver set a franchise record by allowing only 15 sacks...Started at

right quard in Denver's AFC Wild Card Game (1/9) @ IND, his first postseason start...(12/12) vs. MIA: Made his first start of the season at right guard...(12/19) KC: Started his second consecutive game...(12/25) @ TEN: Started third consecutive game...(1/2) IND: Started in the season finale, helping the Broncos post their secondhighest rushing total of the year (214 yards)...2003: Saw action in all 16 regular season games and started two...His play as a reserve helped Denver rush for a franchise record 2,629 yards...Saw majority of action on special teams...Also contributed in a reserve role and at tackle in goal-line situations in several games...(9/14) @ SD: Became the first Broncos offensive lineman to catch a touchdown pass since 1986 with a six-yard scoring reception for his first career touchdown...(10/26) @ BAL: Saw action at LT...(11/3) vs. NE: Played several series at T...(12/21) @ IND: Made first career start, replacing the starting RG and played a key role in paving the way for the Broncos to rush for 227 yards and three touchdowns...2002: Inactive for 15 of 16 games...(9/30) @ BAL: Saw action on special teams...2001: Played on special teams in all 16 regular season games...(12/9) vs. SEA: Saw action at RT for several plays as reserve...2000: Played primarily on special teams...(9/17) @ OAK: Played in his first NFL contest on special teams...(10/22) @ CIN: Saw his first action on offense...Postseason: (12/31) @ BAL: Saw action on special teams in Denver's AFC Wild Card Game...Selected by the Broncos in the fourth round (112th overall) of the 2000 Draft.

COLLEGE: Played in 48 games (32 starts) in his four-year career at the University of Florida...Started at the four G and T positions on the offensive line...Four-year Southeastern Conference Academic Honor Roll selection...Named All-American and All-SEC as a senior in 1999 when he started all 13 games as a team tri-captain...Also was a corecipient of the team's Leadership Award...As a junior, was co-recipient of the Gators Most Consistent Award and received the James Kyne Award as Florida's offensive lineman "Iron Man," playing 12 games and starting nine...He received the Dr. Lombardi GPA Award during the spring before his sophomore season and went on to play all 12 games with four starts at LT...Played in all 11 games and started six at LT as a redshirt freshman in 1996, helping the Gators to a National Championship with a 52-20 win against Florida State in the Sugar Bowl...He was co-recipient of the offensive squad's Most Improved Freshman Award during the spring...Business/Finance major.

PERSONAL: Blue Chip Illustrated All-America selection, a USA Today honorable mention selection and a first team all-state choice during his three years starting at McComb (Miss.) High School...Rated one of the nation's top-15 offensive linemen by Blue Chip Illustrated and chosen to play in the Mississippi-Alabama All-Star Game...Brother Will played offensive line at Tulane...Married with one daughter.



DREW CARTER

18 WR

BORN: 9/5/81 RAIDERS: 1 6-3 NFL: 5

200

COLLEGE: OHIO STATE

Carolina, 2004-07.

Signed by Raiders as a free agent in 2008.

PRO: Veteran receiver signed by Raiders as free agent during offseason...In pro career, has played in 33 games with nine starts and has 71 receptions for 977 yards and eight touchdowns...**2007**: Appeared in 16 games with seven starts for Carolina...Set single season career highs with 517 receiving yards, four touchdowns and 38 catches...(9/9) @ STL: Had two touchdown receptions in the season opener...(9/16) vs. HOU: Three catches for 50 yards...(11/4) @ TEN: Three receptions for 56 yards and one touch-

down...Also had a 30-yard catch...(11/18) @ GB: Started at wide receiver...Produced a season-high 132 yards on five receptions, including a career-long 49-yard catch and one touchdown...(12/30) @ TB: Started at wide receiver...Had two receptions for 59 yards, including a 46-yard catch...2006: Appeared in 14 contests with two starts for Carolina...Inactive for final two games due to injury...Registered 28 receptions for 357 yards and three touchdowns...(9/10) vs. ATL: Made first NFL start while leading team with five catches for 62 yards...Added one carry for 11 yards...(10/1) vs. NO: Had fouryard touchdown catch...(10/15) @ BAL: Recorded four receptions for 65 yards, including a 42-yard touchdown...(12/10) vs. NYG: Led team with eight receptions and one touchdown...Posted first career 100-yard receiving game with 114 yards...(12/17) vs. PIT: Caught one pass for 15 yards...2005: Played in final three regular season games for Panthers after being inactive for the first 13...Posted five receptions for 103 yards and one touchdown...Averaged 20.6 yards per catch...(12/18) @ NO: Saw first NFL action...Posted two receptions for 48 yards...First NFL catch was a 40-yarder... (12/24) vs. DAL: Tied for team lead with three catches...Scored first NFL touchdown on a 32vard reception in first quarter...2004: Placed on Injured Reserve (11/9) with a knee iniury...Initially placed on physically unable to perform list after injuring knee during preseason...Fifth round (163rd overall) pick by Carolina in 2004 NFL Draft.

COLLEGE: Had 41 receptions for 632 yards and one touchdown while playing at Ohio State...As a senior in 2003, started seven of the Buckeyes first eight games before suffering an injury that caused him to miss the remainder of the season...Posted career best of 25 catches for 410 yards and one touchdown...As a junior, had 10 catches for 147 yards...Began sophomore year as reserve wide receiver before sustaining injury and missed the remainder of the season...Appeared in all 12 games as redshirt freshman and posted six catches for 75 yards...Excelled on the Buckeyes track team as a long jumper, finishing second at the Big Ten Championships...Finished second at the Big Ten Indoor Championships...Finished second outdoors at the NCAA regional track meet and qualified for the national championships...Earned recognition as an All-American for the long jump in 2003...Sport and Leisure major.

PERSONAL: Tallied 33 receptions for 890 yards and three touchdowns as a senior at Solon (Ohio) High School in his first season of football...Lettered in basketball and in track as a sprinter and long jumper...Brother Grant played football at the University of Minnesota.

			R	RUSHING									
YEAR	TEAM	GP	GS	NO	YDS	AVG	LG	TD	ATT	YDS	AVG	LG	TD
2004	CAR	-	-	-	-	-	-	-	-	-	-	-	-
2005	CAR	3	0	5	103	20.6	40	1	-	-	-	-	-
2006	CAR	14	2	28	357	12.8	42t	3	2	18	9.0	11	3
2007	CAR	16	7	38	517	13.6	49	4	0	0	0	0	0
NFL TOTA	ALS	33	9	71	977	13.6	49	8	2	18	9.0	11	3

CAREER SINGLE GAME HIGHS

Receptions: 8 (12/10/06) vs. NYG Receiving Yards: 132 (11/18/07) @ GB Receiving Touchdowns: 2 (9/9/07) @ STL Long Reception: 49 (11/18/07) @ GB

Long Touchdown Reception: 42 (11/4/06) @ TN



CONDO JON

59 LB/LS

BORN: 8/26/81

6-3 250

RAIDERS: 2 NFL: 2

Dallas. 2005.

Signed by the Raiders as a free agent in 2006.

COLLEGE: MARYLAND

PRO: Athletic long-snapping specialist who took on lead role in snapping duties in 2007...Began his NFL career at Dallas in 2005...2007: Played in 16 games and also contributed to the kick coverage units...(9/9) vs. DET: Handled all snaps on punts and place kicks...Tackled Detroit return specialist on a punt return...(9/16) @ DEN: Handled all snaps on punts and place kicks...(9/23) vs. CLE: Handled all snaps on punts and place kicks...(9/30) @ MIA: Handled all snaps on punts and place kicks...(10/14) @ SD: Handled all snaps on punts and place kicks...Assisted on a special teams tackle...(10/21) vs. KC: Handled all snaps on punts and place kicks...Recorded one special teams and assisted on another...(10/28) @ TN: Handled all snaps on punts and place kicks...(11/4) vs. HOU: Handled all snaps on punts and place kicks...Recorded one special teams tackle...(11/11) vs. CHI: Handled all snaps on punts and place kicks...(11/18) @ MIN: Handled all snaps on punts and place kicks...(11/25) @ KC: Handled all snaps on punts and place kicks...(12/2) vs. DEN: Handled all snaps on punts and place kicks...(12/9) @ GB: Handled all snaps on punts and place kicks...Recorded one special teams tackle...(12/16) vs. IND: Handled all snaps on punts and place kicks...Recorded one special teams tackle...(12/23) @ JAX: Handled all snaps on punts and place kicks...(12/30) vs. SD: Handled all snaps on punts and place kicks...Had one special teams tackle...2006: Did not play in NFL...2005: Played three games for the Cowboys.

COLLEGE: Served as Maryland's long-snapper and was a backup defensive end...Was atop the depth chart at long snapper for 38 straight games...As senior, played in all 13 games...Earned the team award as "Top Special Teams Performer" — the first pure long snapper to earn the honor in Maryland history...Majored in Science Education.

PERSONAL: A 2000 graduate of Philipsburg-Osceola (Pa.) High....Named first team all-state by the Pittsburgh Post-Gazette as a senior after rushing for nearly 1,000 yards and totaling more than 100 tackles, including 13 sacks...Also had three interceptions... Unanimous All-Big 8 Conference selection as a running back, linebacker and punter...Nominated to play in the Big 33 All-Star Game...As a junior, was a first team all-conference selection as a running back, linebacker and punter after rushing for 1,008 yards and nine touchdowns while averaging 17 tackles per game...Set school career records for rushing yards (2,700) and tackles (374).



JARROD COOPER

40 s

BORN: 3/31/78

6-1

215

RAIDERS: 5

NFL: 8

COLLEGE: KANSAS STATE

Carolina, 2001-04.

Signed by the Raiders as a free agent in October 2004.

PRO: Aggressive special teams standout who came to Oakland in the second half of the 2004 season...Has played in 87 regular season games in four years and three postseason contests, including Super Bowl XXXVIII...2007: Played in six games and logged six total tackles for Raiders...(10/14) @ SD: Returned to the Raiders lineup after being re-signed...(10/21) vs. KC: Recorded two tackles...(10/28) @ TEN: Logged one tackle...(11/4) vs. HOU: Notched one tackle...(11/1) vs. CHI: Played on special teams...(11/18) @ MIN: Recorded one tackle...(11/25) @ KC: Played on special teams and suffered season ending knee injury...2006: (9/11) vs. SD: Saw action at safety and on special teams and recorded two tackles...(9/17) @ BAL: Saw action at safety and special teams and had three tackles...(10/1) vs. CLE: Saw action at safety and on special teams, recorded two tackles...(10/8) @ SF: Saw action at safety and on special teams, recorded one special teams tackle...(10/15) @ DEN: Saw action at safety and on special teams...(10/22) vs. AZ: Saw action at safety and on special teams, recorded one special teams tackle...(10/29) vs. PIT: Saw action at safety and on special teams, recorded two special teams tackles...(11/6) @ SEA: Saw action on special teams...(11/12) vs. DEN: Saw action at safety and on special teams...(11/19) @ KC: Saw action on special teams...(11/26) @ SD: Saw action on special teams...(12/3 vs. HOU): Saw action on special teams...(12/10) @ CIN: Saw action on special teams, recorded one special teams tackle...(12/17) vs. STL: Saw action on special teams, nearly blocking a punt that led to a turnover on downs...(12/23) vs. KC: Saw action on special teams...(12/31) @ NYJ: Saw action on special teams...2005: Saw action in all 16 games on defense and special teams, starting 10 at safety...Totaled 49 tackles, including 35 solos, two passes defensed, a forced fumble, two fumble recoveries and 0.5 sacks...Also contributed seven tackles and a forced fumble in special teams duty...Given the Ed Block Courage Award by his teammates after he tore his ACL in an offseason minicamp and, through tireless rehab work, returned to the field in time for training camp in July...Named a special teams co-captain...(9/8) @ NE: Saw action on special teams, recording two solo tackles in kick coverage...(9/18) vs. KC: Played on special teams...(9/25) @ PHI: Played on special teams, contributing one solo tackle...(10/2) vs. DAL: Played on special teams...(10/16) vs. SD: Played on special teams and recorded two solo tackles and forced a fumble on the Raiders first punt of the game when he hit the returner as the ball arrived...(10/23) vs. BUF: Played safety, registering two solo tackles...Also played on special teams...(10/30) @ TEN: Made first career start at safety and recorded six tackles — all solo stops...Recovered a fumble in the end zone in the second quarter for his first career touchdown...Also played on special teams...(11/6) @ KC: Started at SS and registered five tackles, including three solo stops, and a pass defensed...Also played on special teams...(11/13) vs. DEN: Started at safety, contributing three solo tackles and an assist...Had one fumble recovery in the fourth guarter...Also played on special teams...(11/20) @ WAS: Started at safety, recording two solo tackles...Also played on special teams...(11/27) vs. MIA: Started at safety, registering seven total tackles (five solo), and assisting on a sack that resulted in a two-yard loss...Also forced a fumble in the fourth quarter...Recorded one tackle on special teams...(12/4) @ SD: Started at safety and assisted on one tackle...Also had

one solo tackle on special teams...(12/11) @ NYJ: Started at safety, recording a career-high nine total tackles and one pass defensed...(12/18) vs. CLE: Started at SS and contributed four solo tackles...Also played on special teams...(12/24) @ DEN: Started at SS, contributing seven total tackles, with six of them solo stops, tying a season high...Also played on special teams...(12/31) vs. NYG: Started at SS, recording one solo tackle and assisting on another...Also played on special teams...2004: Played in 15 games — six with Carolina and nine with the Raiders — at defensive back and on special teams...Totaled 13 tackles on defense and four on special teams for the Silver and Black...Also registered four special teams stops for the Panthers...Saw action in the first six games of the season for Carolina and recorded four special teams tackles for the Panthers before being waived (10/28)...Signed by the Raiders as a free agent on 10/29 and suited up in the team's game at San Diego just two days later (10/31), playing on special teams making one tackle...(11/7) @ CAR: Saw first action on defense, recording three tackles, one pass defensed and his first sack of the season, dropping Carolina quarterback for a 17-yard loss...Also played on special teams...(11/21) vs. SD: Played at safety and had two tackles...Also played on special teams...(11/28) @ DEN: Played on special teams...(12/5) vs. KC: Played on special teams...(12/12) @ ATL: Played at safety, posting four tackles and played on special teams...(12/19) vs. TEN: Played at safety and on special teams...Made one special teams tackle...(12/25) @ KC: Played at safety, making three tackles...Also recorded one special teams stop...(1/2/05) vs. JAX: Played at safety, making one tackle...Also played on special teams...2003: Appeared in 12 games for the Panthers as a reserve...Notched three tackles (one solo) and added eight more on special teams...Led team with nine postseason tackles including three in Super Bowl XXXVIII vs. New England...2002: Played in six games and was leading the team with special teams eight tackles before being placed on injured reserve (10/16)...Also recorded two tackles on defense...2001: One of five rookie draft choices to make significant contributions for Carolina, played in all 16 games and led the Panthers with 20 special teams tackles - the second highest total on Carolina...In addition, he contributed 11 tackles and a forced fumble on defense...Originally drafted by Carolina in the fifth round (143rd overall) of the 2001 NFL Draft.

COLLEGE: Four-year starter and four-time All-Big 12 at strong safety for Kansas State... Elected a team captain as a junior and senior and left the Wildcats ranked 11th all-time in tackles...As a senior in 2000, injured pectoral muscle in the season opener against lowa and missed the next three contests...He returned to start the remaining 10 games and posted 68 tackles, five for a loss and two passes defensed, earning All-Big 12 honorable mention from The Associated Press...As a junior, started 11 contests and earned second team All-Big 12 recognition from coaches after ranking second on the Wildcats with 77 tackles and posted a team-high 12 passes defensed...Also added a forced fumble and a fumble recovery as part of a defensive unit that led the country in passing efficiency and ranked third in total defense...Second team All-America choice by The Sporting News and a consensus All-Big 12 first team choice at strong safety...Started all 12 contests as a sophomore in 1998 and finished third on the team with 86 tackles and also totaled 1.5 sacks, one interception, three fumble recoveries, 13 tackles for a loss and eight passes defensed...Freshman All-America second team selection by The Sporting News and honorable mention All-Big 12 choice by coaches in 1997, played in 11 games with three starts...Ranked third on the team with 79 tackles and also contributed two sacks, nine tackles for a loss, one fumble recovery and four passes defensed.

PERSONAL: All-state selection in football as a senior at Pearland (Texas) High School and was a four-year letterman in track, competing in the 100 meters, 110- and 300-meter hurdles, long jump and triple jump.

YEAR	TEAM	GP	GS S	ACKS	YDS	FF	FR	INT	YARDS	PD
2001	CAR	16	0	0	0	0	0	0	0	0
2002	CAR	6	0	0	0	0	0	0	0	0
2003	CAR	12	0	0	0	0	0	0	0	0
2004	CAR/OA	K 15	0	1	17	0	1	0	0	1
2005	OAK	16	10	0.5	2	2	2	0	0	2
2006	OAK	16	0	0	0	0	0	0	0	0
2007	OAK	6	0	0	0	0	0	0	0	0
NFL TO	TALS	87	10	1.5	19	2	3	2	0	3

CAREER SINGLE GAME HIGHS

Tackles: 4, three times, last (12/25/04) @ KC

Forced Fumbles: 1 (9/9/01) @ MIN

Fumble Recoveries: 0

Passes Defensed: 1 (11/7/04) @ CAR

Sacks: 1 (11/7/04) @ CAR **Sack Yards:** 17 (11/7/04) @ CAR



RONALD CURRY

6-2 210

BORN: 5/28/79 RAIDERS: 7

NFL: 7

COLLEGE: NORTH CAROLINA

Raiders 7th round pick in 2002.

PRO: Athletic, versatile receiver who led the Raiders in receptions the past two seasons...Has played in 63 games with 22 starts...2007: Played in all 16 games with 13 starts...Led the team in receiving with 55 catches for 717 yards and four touchdowns... (9/9) vs. DET: Started at WR, had a game-high 10 receptions and 133 receiving yards...Caught a 42-yard pass to set the Raiders up in the Lions red zone and capped off the drive with a 4-yard touchdown reception...Caught two passes for 24 yards on the Raiders 8-play, 70-yard touchdown drive that gave the team a 21-20 lead...(9/16) @ DEN: Started at WR...Had two receptions for 12 vards...(9/23) vs. CLE: Started at WR...Caught three passes for a team-high 62 yards, including a 41-yard touchdown reception ...(9/30) @ MIA: Started at WR...Made one reception for 16 yards...(10/14) @ SD: Started at WR...Had six receptions for a team-high 73 yards...Caught an 18vard pass on fourth-and-12 to keep the team's 17-play, 60-yard touchdown drive alive...(10/21) vs. KC: Saw time at WR...Had four receptions for 45 yards and caught a 21-yard touchdown pass...(10/28) @ TEN: Started at WR...Had three receptions for 45 yards...(11/4) vs. HOU: Started at WR...Caught two passes for 12 yards...(11/11) vs. CHI: Started at WR...Had three receptions for 20 yards...(11/18) @ MIN: Saw time at WR...Caught four passes for a game-high 120 yards...Had a season long 49-yard reception on the team's 5-play, 67-yard touchdown drive...(11/25) @ KC: Started at WR...Caught six passes for 39 yards...(12/2) vs. DEN: Started at WR...Had three receptions for 34 yards...(12/9) @ GB: Started at WR...Caught two passes for 48 yards...Had one carry for one yard...(12/16) vs. IND: Started at WR...Had three receptions for 23 yards...Capped off a 20-play, 99-yard drive with a 3-yard touchdown reception...(12/23) @ JAX: Started at WR...Had two receptions for 19 yards...Caught a pass from QB JaMarcus Russell for a two-point conversion...(12/30) vs. SD: Started at

WR...Caught one pass for 16 yards...2006: Played in all 16 games, starting three...Set career highs and led the Silver and Black in receptions (62) and yards (727)...During a three-game stretch, Weeks 14-16, caught 28 balls for 292 yards and one touchdown...(9/11) vs. SD: Caught one pass for 21 yards...(9/17) @ BAL: Caught two passes for 31 yards...(10/1) vs. CLE: Had three receptions for 27 yards...(10/8) @ SF: Started as third WR, catching four balls for 94 yards...(10/15) @ DEN: Saw action at WR...(10/22) vs. AZ: Had three receptions for 42 yards and threw a pass that was intercepted...(10/29) vs. PIT: Caught one pass for nine yards...(11/6) @ SEA: Had two receptions for 17 yards...(11/12) vs. DEN: Caught two passes for 11 yards...(11/19) @ KC: Had five receptions for 85 yards...(11/26) @ SD: Caught three passes for 19 vards...(12/3) vs. HOU: Had three receptions for 32 vards and had one carry for four yards...(12/10) @ CIN: Caught eight passes for 99 yards and a touchdown...(12/17) vs. STL: Saw action at WR, catching nine passes for 87 yards...(12/23) vs. KC: Started at WR, catching a team-leading and career best 11 passes for 106 yards...(12/31) @ NYJ: Started at WR, catching five passes for 47 yards...2005: Played in the first two games of the season before injury and prematurely ended his season...Caught two passes for 12 yards...(9/8) @ NE: Played at WR and on special teams...(9/18) vs. KC: Played at WR and hauled in two passes for 12 yards before leaving the game due to injury...Also played on special teams...Inactive for next three games...Placed on injured reserve (10/19)...2004: Played in 12 games with three starts before suffering a season-ending injury vs. KC (12/5)...Despite missing the final four games, finished second on the team in receptions (50), receiving yards (679) and touchdowns (six)...At the time of his injury, was the team leader in receiving yards and touchdowns and his 17 receptions on third down ranked seventh in the NFL...Also played on special teams, recording 12 special teams tackles and returning four kickoffs for 63 yards...(9/12) @ PIT: Caught one pass for 12 yards...Recorded two tackles on special teams...(9/19) vs. BUF: Played at WR, catching five passes for 89 yards, both team highs...Caught his first career touchdown on a 43-yard pass from Rich Gannon in the second quarter...Returned one kickoff for 10 vards...(9/26) vs. TB: Played at WR, catching one pass for a 19-yard touchdown, his second consecutive game with a touchdown reception...Also played on special teams...(10/3) @ HOU: Had five receptions for 69 yards, both team highs, with a long of 26...Also played on special teams...(10/10) @ IND: Caught a Raiders season high 10 passes for 72 yards...Returned one kickoff 25 yards and recorded two tackles on special teams...(10/17) vs. DEN: Had two receptions for 25 yards...Rushed once for a three-yard loss...Also played on special teams, making two tackles...(10/24) vs. NO: Played at WR, catching three passes for 21 yards...Also made two tackles on special teams...(10/31) @ SD: Played at WR and made one special teams tackle...(11/7) @ CAR: Played at WR, catching four passes for 63 yards, both team highs...All four receptions went for first downs...(11/21) vs. SD: Played at WR, catching four passes for 58 yards and a touchdown...Caught his third touchdown of the season on a 22-yard pass in the second quarter...Returned two kickoffs for 28 yards and made one special teams tackle...(11/28) @ DEN: Started at WR and caught six passes for 110 yards (first career 100-yard receiving game) and a touchdown — a spectacular one-handed catch in the back of the end zone in the fourth quarter which earned Levitra NFL Play of the Week honors...Set up the game-winning touchdown with a 63-yard reception to the Denver 10-yard line...Also played on special teams...(12/5) vs. KC: Started at WR and caught a game-high nine passes for 141 yards and two touchdowns before leaving the game with an injury...141 yards and two scores were both season and career single game highs...Scored a zigzagging 34-yard touchdown in the second quarter and again on a 26-yard pass in the fourth quarter... Also played on special teams and recorded one tackle...Placed on Injured Reserve (12/8)...2003: Played in 15 games with two starts at WR...Caught five passes for 31 yards with a long of 16...Finished first on the squad in special teams tackles with 17...(9/7) @ TN: Played at WR and on special teams, making one tackle...(9/14) vs. CIN: Made first NFL career start at WR...Made a team-high two special teams tackles...(9/22) @ DEN: Started at WR and caught two passes for the first time in his NFL career...Finished with 20 yards and a long of 16...(9/28) SD: Played at WR and on special teams, making a team-high four stops...(10/5) @ CHI: Caught two passes for 10 yards with a long of six...Played on special teams...(10/12) @ CLE: Played at WR and on special teams, making one tackle...(10/20) vs. KC: Played at WR and on special teams, making a team-high two stops...(11/2) @ DET: Played at WR and on special teams...(11/9) vs. NYJ: Played on special teams, making two stops...(11/16) vs. MIN: Played on special teams, making a team-high two stops...(11/23) @ KC: Played on special teams, making one tackle...(11/30) vs. DEN: Played on special teams, making one stop...(12/7) @ PIT: Played on special teams...(12/14) vs. BAL: Led special teams with three tackles...(12/22) vs. GB: Played at WR, catching one pass for one yard...Played on special teams...(12/28) @ SD: Played on special teams...2002: On practice squad before being activated to the 53man roster for one game, handling kick return duties...Signed to active roster (11/1)...(11/3) vs. SF: Played for the first time and returned three kickoffs for 68 yards with a long of 27 to average 22.7 per return...Raiders seventh round pick (235th overall) in 2002 NFL Draft.

COLLEGE: Two-sport athlete at North Carolina (was also the starting point guard on the school's 2000-01 basketball team)...Four-year starter in football who shared quarterback duties in his final season...Holds the school's career records with 4,987 yards passing and 6,236 yards in total offense...Also established team career records for quarterbacks with 1,249 yards and 13 touchdowns rushing...Finished his career with 345 completions in 695 attempts (49.6 percent) with 28 touchdowns...As senior in 2001, started 10 contests, completing 62 of 134 passes (46.3) for 1,005 yards and eight touchdowns...Carried 89 times for 253 yards (2.8 avg.) and three scores...Averaged 125.8 vards per game in total offense...In Peach Bowl against Auburn, earned Offensive MVP honors as he completed five of six passes for 25 yards and ran for game-winning 62yard touchdown...Voted Tar Heels Offensive MVP as a junior...Established the school single-season total offense record with 2,676 yards, including 2,325 passing yards and 351 rushing yards...Set a school record with 211.4 yards passing per game...Completed 163 of 304 attempts (53.6) for 2,325 yards and 11 touchdowns...Had a pass efficiency rating of 121.9...Second on the team in rushing, with 119 carries for 363 yards, averaging 33.1 yards per game...Threw 38 passes of at least 20 yards, including 13 passes over 40 yards and eight passes over 50 yards...Tossed eight touchdowns over 27 yards and four over 50 yards...Completed 24 of 39 passes for 292 yards as he established career highs in pass attempts and completions and posted the sixth-highest yardage figure in his career...Established several UNC records as he hit on 17 of 31 passes for 388 yards and three touchdowns against Georgia Tech...Also rushed 10 times for 12 yards and finished with 400 yards of total offense...Set the school record for most passing yards by a Carolina player in Kenan Stadium, most total yards by a Carolina player in Kenan Stadium, most passing yards in two consecutive games (688), most total yards (712) in two consecutive games and most passing yards per attempt (12.5 yards per 31 attempts) in a single game...Connected on 78-yard touchdown pass, the longest TD pass by a Tar Heel in Kenan Stadium...The 388 passing yards were the third-highest total in school history and the 400 total yards are the third-highest total in school history...Completed 18 of 34 passes for 314 yards and rushed for 23 yards and a score against Clemson...Threw for 218 yards and rushed for a career-high 105 yards in Carolina's record-setting 59-21 victory over Duke...Accounted for a career-high four touchdowns, including two on the ground...Helped Carolina set an ACC record with 52 first half points...Led UNC in total offense yards, pass completions and passing yards in 1999...Posted a pass efficiency rating of 92.0...Completed 54 of 110 passes for 682 yards...Tossed three touchdown passes...Averaged 136.4 passing yards per game...Led the Tar Heels with 908 total offensive yards...Averaged 181.6 total offense yards per game...Accounted for 65.8 percent of Carolina's total offense in the four full games in which he played...Completed 19 of 24 passes (79.2) for 241 yards, had two

touchdown passes and scored on a one-yard run against Indiana...Played in every game in 1998, starting four...Completed 66 of 147 passes (44.9) for 975 yards and six touchdowns...Against Stanford, completed 19 of 34 passes for 304 yards, two touchdowns and one interception in his first college start...Had a team-high 66 rushing yards on 13 carries, earning ACC Rookie of the Week honors...Set Carolina freshman records for most total offense yards in a game (370), most passing vards in a game (304), most completions (19), most total offense plays (47) and longest touchdown pass (69 yards)...The 304 yards passing marked the 11th highest figure in Carolina history by any player and was the 12th 300-yard passing game by a Tar Heel...The 370 yards of total offense marked the fourth-highest total offense figure in school history...Starting point guard on Carolina's ACC regular season championship team in 1999...Started the final 21 games of the regular season, 18 of which were UNC wins...Scored a career-high 14 points against NC State...Played in 26 basketball games as a freshman...Afro-American Studies major.


PERSONAL: National Football Player of the Year by Parade, Gatorade, the Atlanta Touchdown Club (Bobby Dodd Award), the Columbus (Ohio) Touchdown Club...Also named the National Football Player of the Year on offense by USA Today and the Mc-Donald's National Basketball Player of the Year at Hampton (Va.) High...Played quarterback, safety, punter and returned punts and kickoffs... Led Hampton to three consecutive football state championships...Hampton was 13-0 in his last year and posted a state record 40 consecutive wins...In career, was responsible for 186 touchdowns (90 passing, 74 rushing and 22 by returns)... As a senior, completed 119 of 226 passes (52.7) for 2,577 yards and 27 touchdowns and rushed 115 times for 866 yards and 22 touchdowns...Returned four punts for scores and had eight interceptions, including one he returned 101 yards for a touchdown...In his career, he passed for 8,212 yards and 90 touchdowns and rushed for 3,307 yards and 74 scores...Set state records for passing yards and total offense yards (11,519)...Completed 370 of 701 passes in his career...Earned first team allstate quarterback honors in each of his four seasons...All-state as a defensive back and kick returner in each of his last three years...Virginia High School Offensive and Defensive Player of the Year for three consecutive seasons...Set school records in basketball for points and assists... Averaged 21.9 points, 5.7 assists, 5.5 rebounds and 3.0 steals per game as a senior...Led the team to the basketball state title as a junior...MVP and slam dunk champion in the 1998 McDonald's High School Basketball All-Star Game...First team Parade All-America and second team Street & Smith All-America in basketball as a senior...Married with two children.

	RUSHING											
TEAM	GP	GS	NO	YDS	AVG	LG	TD	ATT	YDS	AVG	LG	TD
OAK	1	0	0	0	0	0	0	0	0	0	0	0
OAK	16	2	5	31	6.2	16	0	1	0	0	0	0
OAK	12	3	50	679	13.6	63	6	1	-3.0	3.0	-3	0
OAK	2	0	2	12	6.0	8	0	0	0	0	0	0
OAK	16	4	62	727	11.7	39	1	1	4	4.0	4	0
OAK	16	13	55	717	13.0	49	4	1	1	1.0	1	0
ALS	63	22	174	2166	12.4	63	11	4	2	0.5	4	0
				KICKOF	F RETU	RNS						
AR	TEA	M		NO	YI	DS	A'	VG	L	.G	TD	
02	OA	K		3		68	2	2.7	:	27	0	
04	OA	K		4		63	18	5.8	:	25	0	
L TOTAL	s			7	1	31	18	B.7	2	27	0	
	OAK OAK OAK OAK OAK OAK OAK ALS	OAK 1 OAK 16 OAK 12 OAK 2 OAK 16 OAK 16 ALS 63 AR TEAN	TEAM GP GS OAK 1 0 OAK 16 2 OAK 12 3 OAK 2 0 OAK 16 4 OAK 16 13 ALS 63 22 AR TEAM O2 OAK OAK	TEAM GP GS NO OAK 1 0 0 OAK 16 2 5 OAK 12 3 50 OAK 2 0 2 OAK 16 4 62 OAK 16 13 55 ALS 63 22 174 AR TEAM OAK OAK	OAK 1 0 0 0 0 OAK 16 2 5 31 OAK 12 3 50 679 OAK 2 0 2 12 OAK 16 4 62 727 OAK 16 13 55 717 ALS 63 22 174 2166 KICKOF AR TEAM NO D2 OAK 3 OAK 4	TEAM GP GS NO YDS AVG OAK 1 0 0 0 0 OAK 16 2 5 31 6.2 OAK 12 3 50 679 13.6 OAK 2 0 2 12 6.0 OAK 16 4 62 727 11.7 OAK 16 13 55 717 13.0 ALS 63 22 174 2166 12.4 KICKOFF RETU AR TEAM NO YI 02 OAK 3 04 OAK 4	TEAM GP GS NO YDS AVG LG OAK 1 0 6 13 63 22 112 6.0 8 8 0 0 8 0 8 0 8 0 8 0 8 0 8 0 8 0 8 0 8 0 8 0 0 8 0 8 0 0 8 0 0 8 0 0 8 0 0 8 0	TEAM GP GS NO YDS AVG LG TD OAK 1 0 0 0 0 0 0 0 OAK 16 2 5 31 6.2 16 0 OAK 12 3 50 679 13.6 63 6 6 OAK 2 0 2 12 6.0 8 0 OAK 16 4 62 727 11.7 39 1 OAK 16 13 55 717 13.0 49 4 ALS 63 22 174 2166 12.4 63 11 KICKOFF RETURNS AR TEAM NO YDS A 02 OAK 3 68 2 04 OAK 4 63 11	TEAM GP GS NO YDS AVG LG TD ATT OAK 1 0	TEAM GP GS NO YDS AVG LG TD ATT YDS OAK 1 0	TEAM GP GS NO YDS AVG LG TD ATT YDS AVG OAK 1 0	TEAM GP GS NO YDS AVG LG TD ATT YDS AVG LG OAK 1 0

CAREER SINGLE GAME HIGHS

Rushing Attempts: 1. three times, last (12/3/06) vs. HOU

Receptions: 11 (12/23/06) vs. KC Receiving Yards: 141 (12/5/04) vs. KC Longest Reception: 63 (11/28/04) @ DEN Receiving Touchdowns: 2 (12/5/04) vs. KC



ADIMCHINOBI ECHEMANDU 38 RB

BORN: 11/21/80

5-10

225

RAIDERS: 3

NFL: 5

COLLEGE: CALIFORNIA

Cleveland, 2004; Minnesota, 2005; Oakland 2006-07; Houston 2007. Re-signed with the Raiders as free agent in January, 2008.

PRO: Talented runner with pro experience...Played in two games with the Raiders last year before being released on 10/5...Previously on Raiders practice squad in 2006...2007: Signed with Houston after being released by the Raiders...Appeared in five games and carried the ball 20 times for 85 yards for Texans...Also had two catches for 11 vards...(10/28) @ SD: Had 10 carries for 62 yards and two catches for 11 yards...2006: Promoted from the Raiders practice squad for five games...(10/22) vs. AZ: Signed to active roster from practice squad, inactive...lnactive for the next four games...(12/23) vs. KC: Recorded one special teams tackle...(12/31) @ NYJ: Recorded one special teams tackle...With Minnesota Vikings during training camp and preseason, released before regular season opener...2005: Ended season as a contributor on special teams and backup RB for Minnesota...Played in final two games after beginning season on the practice squad...Moved from practice squad to the active roster on 11/2 and was inactive for seven weeks...Made regular season debut (12/26) @ BAL, finishing with three special teams stops and a forced fumble on kickoff coverage...2004: Played in four games for Cleveland during his rookie season...Most productive day of his career came vs. eventual Super Bowl Champion New England (12/5) when he had three rushes for 12 yards and three receptions for 25...Saw first career regular season action (11/28) @ CIN...Ran the ball a career best five times for 13 yards (12/12) @ BUF...Played in fourth game of season (12/19) vs. SD where he attempted a pass...Placed on non-injury PUP list 8/30...Cleveland's seventh round selection (208th overall) in 2004 NFL Draft.

COLLEGE: As a senior in 2003 at University of California, ran for 1,195 yards and 13 touchdowns...Posted 1,434 career rushing yards with 16 TDs...Also ran track for the Golden Bears...Also played wide receiver and totaled 33 receptions for 264 yards and two touchdowns...Returned 22 kickoffs for 516 yards and two punt returns for five yards while starting 19 of 33 games.

PERSONAL: Starred at Hawthorne (Calif.) High School...Ran for more than 1,500 yards and 27 TDs as a senior...Also returned two kickoffs for touchdowns and was named his conference's back of the year in 1998. As a defensive player, had 42 tackles and an interception as a senior...Excelled in track and field as a sprinter...Ran for 608 yards and six touchdowns as a junior and in track, had a best of 21.57 in the 200 meters and 48.65 in the 400...Born in Nigeria, moved to California as a child...Cousin of Raiders cornerback Nnamdi Asomugha.

			RECEIVING										
YEAR	TEAM	GP	GS	ATT	YDS	AVG	LG	TD	NO	YDS	AVG	LG	TD
2004	CLE	4	0	8	25	3.1	6	0	3	25	8.3	19	0
2005	MIN	2	0	0	0	0.0	0	0	0	0	0.0	0	0
2006	OAK	4	0	0	0	0.0	0	0	0	0	0.0	0	0
2007	OAK	2	0	0	0	0.0	0	0	0	0	0.0	0	0
2007	HOU	7	0	20	85	4.3	20	0	2	11	5.5	7	0
NFL TO	TALS	19	0	28	110	3.9	20	0	5	36	7.2	19	0

SINGLE GAME CAREER HIGHS Rushing Attempts: 10 (10/28/07) @ SD Rushing Yards: 62 (10/28/07) @ SD

Receptions: 2 (10/28/07) @ SD Receiving Yards: 11 (10/28/07) @ SD Longest Reception: 7 (10/28/07) @ SD



KALIMBA EDWARDS

58 DE

265

BORN: 12/26/79 6-6 RAIDERS: 1 NFL: 7

COLLEGE: SOUTH CAROLINA

Detroit, 2002-07.

Signed by the Raiders as a free agent in March, 2008.

PRO: Productive defender who has played in 87 games with 22 starts since entering the NFL as a second round draft pick by the Detroit Lions in 2002...In six pro seasons, has totaled 26 sacks for 158.5 yards, 10 forced fumbles and six fumble recoveries...Led the Lions in sacks in 2005 for the second time in his pro career after recording a career-high seven...Also led the Lions in sacks as a rookie in 2002 with 6.5...2007: Started the year strong before injuries derailed his production...lnactive on (9/23) @ PHI, (9/30) vs. CHI, (10/28) @ CHI and (11/4) vs. DEN...(9/9) @ OAK: Racked up six tackles (three solo), two sacks for a career-high 16 yards, a fumble recovery and a career-high two forced fumbles while starting at right defensive end...(9/16) vs. MIN: Posted three tackles (one solo) from right defensive end...(10/7) @ WAS: Posted two tackles...(11/11) @ AZ: Made three tackles (one)...2006: Posted a career-best 54 tackles (31) with three sacks, one forced fumble and a career-best three fumble recoveries in 16 games with a career-best 10 starts...(9/10) vs. SEA: Registered six tackles (three) and one tackle for loss...(10/8) @ MIN: Registered four tackles (one) and recovered a fumble...(10/15) vs. BUF: In his first start of the season, posted three tackles (two), one tackle for loss and one fumble recovery...(10/22) @ NYJ: Claimed his first sack of the season along with three tackles (two) and forced one fumble...(11/5) vs. ATL: Made five tackles (three)...(11/12) vs. SF: Had four tackles (one)...(11/23) vs. MIA: Produced five tackles (three)...(12/10) vs. MIN: Registered three tackles (two)...(12/31) @ DAL: Tied his season and career-best performance with six tackles (five solo), one sack and one fumble recovery...2005: Appeared in all 16 games, recording a personal best 7.0 sacks on the season as well as two forced fumbles and two fumble recoveries...(9/11) vs. GB: Played key role in preventing Green Bay from scoring during their final drive by sacking QB Brett Favre on third down for a loss of nine yards, which set up a fourth-and-30 situation...Also recovered a fumble in the Lions win...(10/2) @ TB: Recorded two tackles (one), one forced fumble and two sacks for a loss of six yards...(10/9) vs. BAL: Made his first start of the season and tallied his fourth sack...(10/30) vs. CHI: Recovered a fumble to prevent the Bears from scoring in the fourth quarter...(11/6) @ MIN: His sack at the beginning of the third quarter caused a fumble and prevented a Vikings field goal...(11/13) vs. AZ: Recovered a fumble to give Detroit possession at the end of the second quarter to set up a field goal...(11/20) @ DAL: Surpassed his career-high sacks in a single season...2004: Recorded 4.5 sacks for 25.5 yards while appearing in all 16 games...(10/24) @ NYG: Tallied two sacks, the second multi-sack game of his career...Recovered a fumble in the closing minutes of the game to help preserve a Lions victory...(11/14) @ JAX: Recorded a season-high five tackles...2003: (10/5) @ SF: Had three solo tackles, two passes defensed and a quarterback pressure...(11/2) vs. OAK: Recorded his first sack of the season and had a season-high five tackles (three), two quarterback knockdowns and two pressures...(11/9) vs. CHI: Racked up his second sack in as many games...2002: Led the team with 6.5 sacks after playing in all 16 games...(9/29) vs. NO: Registered his first career sack and forced fumble...The fumble was picked up by a teammate and returned for a touchdown...(10/13) @ MIN: Made his first career NFL start...(12/8) @ AZ: Finished with a single-game career high two sacks...Second round (35th overall) selection by Detroit in 2002 NFL Draft.

COLLEGE: As a senior, All-SEC first team selection and semifinalist for both the Lombardi Trophy (top lineman) and Butkus Award (top linebacker) after finishing with 79 tackles (55), 3.5 sacks (10 yards) and six stops for losses (17 yards) in 10 games...All-American third team selection by the Associated Press and a consensus All-SEC first team choice as a junior after starting at weakside linebacker (rush end), finishing third on the team with 74 tackles (49) and tying for the squad lead with seven sacks (45 yards) and ranking second with 11 stops (52 yards)...During his junior season, picked off a pass, returning the ball 81 yards for a touchdown. The pick was the eighth-longest interception return in school history and the longest since...Sophomore All-American selection by The NFL Draft Report after starting every game at right defensive end, recording 64 tackles (40) with five sacks for minus-38 yards and four stops for losses of 14 yards.

PERSONAL: Regarded as one of the premier defensive players in the country, starring as a middle linebacker at Tri-Cities High in Atlanta...Rated ninth-best defensive line prospect in Georgia by PrepStar...Averaged 10 tackles per game in 1997, earning team Defensive Most Valuable Player honors...Coca-Cola Student-Athlete Honoree.

YEAR	R TEAM	GP	GS	SACKS	FF	FR
2002	DET	16	4	6.5	2	4
2003	DET	15	0	2.0	0	3
2004	DET	16	0	4.5	2	0
2005	DET	16	2	7.0	2	2
2006	DET	16	10	3.0	1	1
2007	DET	8	6	3.0	2	0
NFL 7	TOTALS	87	22	26.0	9	10

CAREER SINGLE GAME HIGHS

Tackles: 6, three times, last (9/9/07) @ OAK Sacks: 2, five times, last (9/9/07) @ OAK Forced Fumbles: 2, (9/9/07) @ OAK



ISAIAH EKEJIUBA

50 LB

240

BORN: 10/5/82 RAIDERS: 4 6-4

NFL: 4

COLLEGE: VIRGINIA

Signed by the Raiders as a free agent in October, 2005.

PRO: Key special teams contributor has played in 32 games, recorded 25 total tackles...2007: Played in 10 games at LB and on special teams, managed 11 solo tackles and assisted on another...Inactive for the first four weeks of the season and in Weeks 10 and 11...(10/14) @ SD: Made two special teams tackles...(10/21) vs. KC: Recorded one special teams tackle...(10/28) @ TEN: Made two special teams tackles...(11/4) vs. HOU: Recorded one special teams tackle...(11/11) vs. CHI: Made two special teams tackles...(12/2) vs. DEN: Recorded two special teams tackles...(12/16) vs. IND: Had one special teams tackle...(12/30) vs. SD: Saw time at LB and on special teams...Assisted on one tackle...2006: Saw action in 12 games, contributing on special teams... (9/11) vs. SD: Saw action at LB and special teams...(9/17) @ BAL: Saw action at LB and special teams, recorded one tackle...(10/22) vs. AZ: Saw action on special teams, making one tackle...(12/3) vs. HOU: Saw action on special teams, made one special teams tackle...(12/23) vs. KC: Recorded one special teams tackle...(12/31) @ NYJ: Recorded one special teams tackle...2005: Signed to the Raiders practice squad (9/6) and spent the first seven weeks of the season there before being elevated to the active roster (10/28)...Played in the final 10 games of the year, seeing action exclusively on special teams and finished the year with eight tackles, including seven solos...(10/30) @ TEN: Made his NFL debut and played on special teams...(11/6) @ KC: Played on special teams and recorded one tackle...(11/13) vs. DEN: Played on special teams, contributing one tackle...(11/20) @ WAS: Played on special teams and had one tackle...(12/18) vs. CLE: Played on special teams and recorded one tackle...(12/24) @ DEN: Played on special teams, contributing one tackle...(12/31) vs. NYG: Played on special teams, registering two solo tackles and assisting on another...Signed with the Cardinals as an undrafted rookie free agent...Spent training camp with Arizona, but was released before the start of the regular season.

COLLEGE: A walk-on at the University of Virginia who joined the team as a wide receiver in 2002...Special teams standout as a senior in 2003, playing in all 13 games...Recorded seven tackles on kickoff coverage and finished third on the team in kickoff coverage tackles...Awarded a scholarship before 2004 and became one of the team's leading special teams players...Electrical Engineering major.

PERSONAL: Born in Nigeria, lived throughout much of Africa, China and London while his mother worked for the United Nations...Eventually moved to upstate New York, where his mother taught at Colgate...Never played high school football, but did excel in soccer, basketball and track.

CAREER SINGLE GAME HIGHS

Special Teams Tackles: 3 (12/31/05) vs. NYG



HIRAM EUGENE

BORN: 11/24/80

RAIDERS: 3

-2 200

6-2

NFL: 3


COLLEGE: LOUISIANA TECH

Signed by Raiders as a free agent in September, 2005.

PRO: Athletic performer who earned a spot on the team in 2006 and started five games in 2007 and was solid performer on special teams...Also played in NFL Europa in 2006...2007: Played in 16 games and started five...Finished the season with 31 total tackles...(9/9) vs. DET: Saw time at S...Recorded two tackles...(9/23) vs. CLE: Saw time at S and on special teams...Assisted on one tackle and made a special teams tackle...(9/30) @ MIA: Recorded one special teams tackle...(11/4) vs. HOU: Recorded one special teams tackle...(11/11) vs. CHI: Made one special teams tackle...(11/18) @ MIN: Saw time at S and on special teams...Recorded three tackles and assisted on another...(11/25) @ KC: Started at S...Had four solo tackles...(12/2) vs. DEN: Started at S...Recorded three tackles and assisted on another...(12/9) @ GB: Started at S...Had three solo tackles and three assists...(12/16) vs. IND: Saw time at S...Recorded one solo tackle and assisted on another...(12/23) @ JAX: Saw time at S...Had two solo tackles and assisted on another...(12/30) vs. SD: Started at S...Assisted on one tackle...2006: Spent the majority of the season on the practice squad before being elevated to the active roster...(12/31) @ NYJ: Inactive...Played in NFL Europa in 2006 with the Berlin Thunder as defensive back and on special teams...2005: On Raiders practice squad after joining the Silver and Black following start of the regular season.

COLLEGE: Recorded 29 tackles with a sack in 12 games as a senior at Louisiana Tech... Played two years at Pearl River Community College...Named second team All-South Division of the Mississippi Junior Colleges in 2002...Helped lead Pearl River to the 2002 South Division Championship.

PERSONAL: Lettered three years at Jeanerette (La.) High...Earned all-district and all-state honors in 1997 and 1999 at free safety and wide receiver...Was all-state in basketball and track and field (high jump and long jump) in 1999.



JUSTIN FARGAS

25 RB

BORN: 1/25/80

6-1

220

RAIDERS: 6

NFL: 6

COLLEGE: SOUTHERN CALIFORNIA

Raiders 3rd round pick in 2003.

PRO: Had breakout year in 2007 by eclipsing the 1,000-yard mark for the first time in his career with 1,009 yards...Has played in 66 games with 14 starts and has been the Raiders top rusher the past two years...In five seasons, has rushed for 2,025 yards and has scored six touchdowns...Caught 50 passes for 358 yards...**2007:** Played in 14 games and started seven...Rushed for a career high 1,009 yards and four touchdowns...Caught 23 passes for 188 yards all before being placed on the inactive list

and then Injured Reserve for the last two weeks of the season...Broke loose for a 48yard run (9/30) at MIA, his longest rush of the season...Finished the game against the Dolphins with 179 yards on 22 attempts, setting a career high for yards in a single game...(9/9) vs. DET: Carried the ball five times for 19 yards...His 11-yard run in the fourth quarter set the table for Justin Griffith's 7-yard touchdown reception...(9/16) @ DEN: Carried the ball eight times for 13 yards...(9/23) vs. CLE: Carried the ball eight times for 50 yards and caught one pass for seven yards...Had a 21-yard run on thirdand-one to prolong an eventual 8-play, 93-yard touchdown drive...Carried the ball four times for 20 yards on Daunte Culpepper's 15-play, 80-yard touchdown drive...(9/30) @ MIA: Carried the ball a game-high 22 times for 179 yards...His 48-yard run set up Culpepper's 5-yard touchdown run in the third quarter...Had eight carries for 79 yards on the team's final drive that took up 5:54 to seal the victory...(10/14) @ SD: Carried the ball two times for 10 yards...Had a 16-yard reception on third-and-14 to prolong the team's eventual 17-play, 60-yard touchdown drive...(10/21) vs. KC: Carried the ball once for one yard...Had three catches for 19 yards...(10/28) @ TEN: Had 12 carries for 61 yards...Caught three passes for 36 yards...(11/4) vs. HOU: Started at RB and ran 23 times for 104 yards...Had two receptions for 15 yards...Capped off a 14-play, 85-yard drive with a one-yard touchdown run...Carried the ball seven times for 25 yards on that drive...(11/11) vs. CHI: Started at RB and ran 23 times for 81 yards...Had five receptions for 23 yards...(11/18) @ MIN: Started at RB and had 22 carries for 60 yards...Caught three passes for 29 yards...(11/25) @ KC: Started at RB...Carried the ball 22 times for 139 yards...Caught two passes for 18 yards...Capped off a three-play, 77-yard drive with a 14-yard touchdown run that proved to be the difference in the game...Gained three first downs on the Raiders final drive to preserve the victory...(12/2) vs. DEN: Started at RB...Carried the ball a career high 33 times for 146 yards...Capped off a 10-play, 43yard drive in the fourth guarter with a 5-yard touchdown run to seal the victory...Had eight carries for 43 yards on the team's 10-play, 83-yard opening touchdown drive...Caught two passes for 18 yards...(12/9) @ GB: Started at RB and had 15 carries for 57 yards...(12/16) vs. IND: Started at RB and carried the ball 26 times for 89 yards...Caught one pass for seven yards...Carried the ball eight times for 38 yards on the team's 20-play, 99-yard touchdown drive...Carried the ball eight times for 28 yards on the team's 13-play, 60-yard touchdown drive which he capped off with a 2-yard touchdown run...2006: Played in 16 games with six starts...Led the Silver and Black in rushing attempts (178) and rushing yards (659)...(9/11) vs. SD: Carried five times for 35 yards...(9/17) @ BAL: Carried one time for one yard...(10/1) vs. CLE: Carried three times for 54 yards...(10/8) @ SF: Carried eight times for 63 yards, had one catch for five yards...(10/15) @ DEN: Carried three times for 11 yards...(10/22) vs. AZ: Carried 23 times for 66 vards...(10/29) vs. PIT: Carried 18 times for 55 vards...(11/6) @ SEA: Carried one time for minus-2 yards...(11/12) vs. DEN: Carried eight times for minus-6 yards...(11/19) @ KC: Carried 19 times for 52 yards...(11/26) @ SD: Started at RB and rushed 14 times for 32 yards...(12/3) vs. HOU: Started at RB and ran 14 times for 49 yards and caught one pass for nine yards...(12/10) @ CIN: Started at RB, carried 13 times for 37 yards and made two catches for two yards...(12/17) vs. STL: Started at RB, carried 12 times for 43 yards and caught one pass for 10 yards...(12/23) vs. KC: Started at RB, carried 19 times for 90 yards and caught two passes for seven yards...(12/31) @ NYJ: Started at RB, carried 17 times for 79 yards and made three catches for nine yards...2005: Played in the final 14 games, seeing action in a reserve role at RB and on special teams...Rushed five times for 28 yards and caught one pass for nine vards...Recorded eight tackles on special teams...(9/25) @ PHI: Saw first action of the season at RB and gained two yards on one carry...(10/2) vs. DAL: Played at RB and rushed once for two yards...(10/16) vs. SD: Played on special teams and registered one solo tackle...(10/30) @ TN: Played on special teams and recorded one solo stop...(11/6) @ KC: Played on special teams and had two tackles...(12/4) @ SD: Played on special teams, contributing one tackle...(12/18) vs. CLE: Played on special teams and recorded one tackle...(12/24) @ DEN: Played at RB and recorded a season-high 26 yards on two carries, with a long of 15 yards...Caught one pass for nine yards...Also had one tackle on special teams...(12/31) vs. NYG: Played at RB and had one solo tackle on special teams...2004: Saw action in 11 games at RB and on special teams...Rushed 35 times for 126 yards...Also caught 11 passes for 68 vards...Recorded four tackles on special teams...(9/12) @ PIT: Played at RB, rushing seven times for 17 yards and catching two passes for 19 yards...Also played on special teams...(9/26) vs. TB: Played at RB, rushing six times for 28 yards with a long of 15...(10/3) @ HOU: Played at RB, carrying the ball one time for three yards on a thirdand-one...(10/10) @ IND: Played at RB, carrying the ball one time for a one-yard touchdown, the first of his career...(10/17) vs. DEN: Played on special teams...Inactive for next three games...(11/28) @ DEN: Played at RB, rushing three times for no gain...Caught four passes for 15 yards...(12/5) vs. KC: Played at RB, rushing two times for 14 yards with a long of 15...Caught three passes for 17 yards...(12/12) @ ATL: Played at RB, carrying the ball one time for seven yards...(12/19) vs. TEN: Played at RB, rushing seven times for 17 yards with a long of five and caught one pass for 21 yards...(12/25) @ KC: Played at RB, rushing six times for a team-high 38 yards and caught one pass for a four-yard loss...Also played on special teams, making one tackle...(1/2/05) vs. JAX: Played at RB, rushing one time for one yard...Made two tackles on special teams...2003: Played in 10 games with one start before suffering a knee injury...Ran the ball 40 times for 203 yards with a team-high 53-yard run vs. CIN (9/14)...Averaged 5.1 yards per carry, the highest average of any back with 20 or more carries...Caught two passes for two yards...Finished third on the team in kickoff returns with 16 for 315 yards (19.7 per return) with a long of 32...(9/7) @ TN: Played in his first regular season game and carried the ball twice for six yards and caught one pass for six yards...Played on special teams...(9/14) vs. CIN: Played at RB, carrying the ball twice for 56 yards with a long of 53...Made one stop on special teams...(9/22) @ DEN: Played at RB, running the ball four times for nine yards with a long of four... Tied for a team-high two tackles on special teams...(9/28) SD: Played at RB, running the ball once for minus-2 yards...Returned five kickoffs for 83 yards with a long of 29...(10/5) @ CHI: Played on special teams, returning two kickoffs for 39 yards with a long of 22...(10/12) @ CLE: Made the first start of his career, running the ball six times for a team-high 33 yards with a long of 10...Made a team high three stops on special teams...(10/20) vs. KC: Played at RB, running the ball three times for three yards...Caught one pass for minus-4 vards...Also played on special teams...(11/2) @ DET: Played at RB, carrying the ball three times for 12 yards with a long of seven...Returned two kickoffs for 60 yards with a long of 32...(11/9) vs. NYJ: Ran the ball 16 times for 62 yards, both team highs, with a long of nine...Returned five kickoffs for 99 yards with a long of 26...(11/16) vs. MIN: Played at RB, running the ball three times for 24 yards with a long of 12...Returned one kickoff for 21 yards before being placed on injured reserve...Drafted by the Raiders in the third round (96th overall) in 2003 NFL Draft.

COLLEGE: Began his college career at the University of Michigan before transferring to Southern California for final season...Gained 1,077 yards with eight touchdowns on 257 carries (4.2 avg.) in three years...All-Pac 10 Conference second team selection in 2002 for Trojans and recipient of the team's Courage Award...Played in 12 games, starting vs. Oregon, Stanford, Arizona State and UCLA in his only year at Southern California...Caught eight passes for 101 yards (12.6) and returned seven kickoffs for 132 yards (18.9)...Carried 27 times for 139 yards and a 15-yard score, adding 25 yards on a kickoff return against Oregon and rushed nine times for 43 yards and a seven-yard touchdown vs. Stanford...Amassed 125 yards on 26 attempts, including a three-yard score, a 22- yard kickoff return and two receptions for 48 yards against Arizona State...Earned Player of the Game honors as he carried 20 times for 123 yards, made four catches for 41 yards and returned a kickoff 26 yards against Notre Dame...Gained 122 yards on 20 attempts, including four and 50-yard touchdowns, adding nine yards on a reception and 33 yards on two kickoff returns against lowa in Orange Bowl...Sat out the 2001

season at Southern California under NCAA transfer rules...Played in 11 games for Michigan in 2000...Moved from tailback to free safety for the final seven contests...Recorded 10 tackles (eight solos) with a forced fumble... Carried 18 times for 85 yards (4.7) and returned seven kickoffs for 124 yards (17.7)...Redshirted in 1999...Played in 10 games at Michigan as a freshman...Carried 77 times for 277 yards (3.6) and a touchdown...Returned 16 kickoffs for 311 yards (19.4) and had a five-yard reception...Also made three solo tackles...Sociology major.

PERSONAL: Ran for 6,357 yards and 82 touchdowns on 668 carries (9.5), all school records, in his three-year (1995-97) career at Notre Dame High School in Sherman Oaks, Calif....As a senior, he was regarded as the nation's top prep running back...Named Parade All-American, USA Today All-USA first team, All- California Interscholastic Federation Southern Section first team. All-CIF Division III Offensive MVP. Los Angeles Times All-Valley MVP, Los Angeles Daily News All-Valley MVP and All-Mission League MVP...In 1997, he rushed for 2,818 yards and 35 TDs on a school record 313 carries (9.0)...In one game, he ran for 404 yards with six scores...As a junior in 1996, he gained 2,970 yards (then the third most in California history) with 38 TDs on 281 carries (10.6) while earning USA Today All-USA honorable mention, All-CIF Southern Section first team, All-CIF Division III Offensive Co-MVP, Los Angeles Times All-Valley MVP, Los Angeles Daily News All-Valley MVP and All-Mission League MVP honors...He also caught 22 passes for 284 yards (12.9) with four scores in 1996...As a 1995 sophomore, he rushed for 569 yards and nine TDs on 74 carries (7.7) as a fullback...Played defensive back all three years at Notre Dame...Also ran track, winning the state 100 meters crown in 1997 (his best in the 100 was 10.47)...Father, Antonio Fargas, is an actor who has appeared in numerous television shows.

	RUSHING								RECEIVING					
YEAR	TEAM	GP	GS	ATT	YDS	AVG	LG	TD	NO	YDS	AVG	LG	TD	
2003	OAK	10	1	40	203	5.1	53	0	2	2	1	6	0	
2004	OAK	12	0	35	126	3.6	15	1	11	68	6.2	21	0	
2005	OAK	14	0	5	28	5.6	15	0	1	9	9.0	0	0	
2006	OAK	16	6	178	659	3.7	48	1	13	91	7.0	21	0	
2007	OAK	14	7	222	1009	4.5	48	4	23	188	8.2	17	0	
NFL TO	ΓALS	66	14	480	2025	4.2	179	6	50	358	7.2	65	0	

2007 GAME-BY-GAME STATISTICS											
		RUS	SHING					RECEIVI	NG		
OPPONENT	ATT	YDS	AVG	LG	TD	NO	YDS	AVG	LG	TD	
9/9 DET	5	19	3.8	11	0	0	0	0	0	0	
9/16 @ DEN	8	13	1.6	4	0	0	0	0	0	0	
9/23 CLE	8	50	6.3	21	0	1	7	7	7	0	
9/30 @ MIA	22	179	8.1	48	0	0	0	0	0	0	
10/14 @ SD	2	10	5	7	0	1	16	16	16	0	
10/21 KC	1	1	1	1	0	3	19	6.3	8	0	
10/28 @ TEN	12	61	5.1	17	0	3	36	12	17	0	
11/4 HOU	23	104	4.5	11	1	2	15	7.5	11	0	
11/11 CHI	23	81	3.5	15	0	5	23	4.6	8	0	
11/18 @ MIN	22	60	2.7	13	0	3	29	9.7	15	0	
11/25 @ KC	22	139	6.3	21	1	2	18	9	10	0	
12/2 DEN	33	146	4.4	29	1	2	18	9	13	0	
12/9 @ GB	15	57	3.8	11	0	0	0	0	0	0	
12/16 IND	26	89	3.4	9	1	1	7	7	7	0	
12/23 @ JAX	D	id Not F	Play								
12/30 SD	Did Not Play										

CAREER SINGLE GAME HIGHS

Rushing Attempts: 33 (12/2/07) vs. DEN **Rushing Yards:** 179 (9/30/07) @ MIA

Rushing Touchdowns: 1, six times, last (12/16/07) vs. IND

Longest Rush: 53 (9/14/03) vs. CIN Receptions: 5 (11/11/07) vs. CHI Reception Yards: 36 (10/28/07) @ TEN

Longest Reception: 21, twice, last (11/12/06) vs. DEN



ROBERT GALLERY

BORN: 7/26/80 RAIDERS: 5 COLLEGE: IOWA

Raiders 1st round pick in 2004.

78 g

NFL: 5

6-7

PRO: Productive offensive lineman who has started 57 of his 58 games in four pro seasons...2007: Started all16 games at left guard...Contributed to an offensive line that ranked sixth in the NFL in total rushing yards with 2,086...Helped to the pave way for RB Justin Fargas to gain 1,009 yards rushing...(9/9) vs. DET: Helped block for three Raider touchdown drives including a six-play, 62-yard drive and an eight-play, 70-yard drive...Created a hole up the middle for LaMont Jordan's 12-yard touchdown run in the third guarter...(9/16) @ DEN: Blocked for the team's seven-play, 65-yard drive that culminated in WR Jerry Porter's 46-yard touchdown catch...Pushed the defensive line back to allow Jordan to convert a key fourth-and-one on that drive...(9/23) vs. CLE: Blocked for an eight-play, 93-yard touchdown drive and a 15-play, 80-yard touchdown drive...Held the line to allow Josh McCown to throw a 41-yard touchdown strike to Ronald Curry...Created a hole up the middle for Jordan's one-yard touchdown run...(9/30) @ MIA: Was a crucial part of the offensive line unit that allowed just one sack and blocked for five Raider touchdown drives...Led the way for the team's 299 rushing yards and QB Daunte Culpepper's three rushing touchdowns...(10/14) @ SD: Blocked for a 17-play, 60-yard fourth guarter touchdown drive...(10/21) vs. KC: Held the line to give Culpepper time to hit WR Jerry Porter on a 59-yard pass as part of a 2-play, 80-yard touchdown drive...(11/4) vs. HOU: Blocked for a 14-play, 85-yard touchdown drive...Created a hole up the middle for Fargas' one-yard touchdown plunge...Gave McCown time to hit WR Tim Dwight for a 28-yard touchdown late in the fourth quarter...(11/18) @ MIN: Blocked for a five-play, 67-yard drive that was capped off by a TE John Madsen touchdown reception...(11/25) @ KC: Blocked for an eight-play, 65-yard touchdown drive...Created a hole up the middle for Fargas' eventual game-winning 14yard touchdown run to cap off a three-play, 77-yard drive...(12/2) vs. DEN: Blocked for four Raider touchdown drives, including the team's 10-play, 83-yard opening drive...Was part of an offensive line unit that allowed no sacks...(12/9 @ GB): Blocked for a 4-play, 67-yard touchdown drive that was capped off by Porter's touchdown reception...Was part of an offensive line unit that allowed no sacks...(12/16) vs. IND: Blocked for a 20-play, 99-yard touchdown drive and a 13-play, 60-yard touchdown drive...Helped create a hole on the right side for Fargas' two-yard touchdown run...Was part of an offensive line unit that allowed no sacks...(12/23) @ JAX: Helped lead the way for RB Dominic Rhodes' 115 rushing yards...(12/30) vs. SD: Helped lead the way for Rhodes' 122 rushing yards...2006: Changed positions from RT to LT...Started at LT in 10 games while battling injuries... Was inactive on (9/17) @ BAL, (11/12) vs. DEN, (11/26) @ SD, (12/3) vs. HOU, (12/7) @ CIN and (12/14) vs. STL...(10/1) vs. CLE:

Started at LT, helping the team accumulate 194 yards rushing...(10/8) @ SF: Contributed to an offense that gained 370 yards...(10/15) @ DEN: Helped QB Andrew Walter throw for 189 yards...(10/22) vs. AZ: Contributed to offensive line that helped produce 395 yards of offense...(11/6) @ SEA: Started at LT, helped Walter throw for 166 vards...(11/19) @ KC: Started at LT. contributed to a 57 percent third down conversion percentage...(12/23) vs. KC: Part of an offensive line that helped produce 307 yards of offense...2005: Started 15 games at RT...Part of an offensive line that helped produce a 3,500-yard passer, a 1,000-yard receiver and a 1,000-yard rusher...Also played on the kick protection unit on special teams...(9/8) @ NE: Helped the team gain more than 350 yards of total offense...(9/18) vs. KC: Started at RT as part of an offensive line that allowed the team to amass more than 300 yards of total offense...(9/25) @ PHI: Part of an offensive line that allowed QB Kerry Collins to throw for more than 300 yards and two touchdowns...(10/2) vs. DAL: Aided an offensive line that allowed Jordan to rush for 126 yards...(10/16) vs. SD: Part of an offensive line that allowed the team to tally more than 300 yards of total offense...(10/23) vs. BUF: Aided an offensive line that allowed Jordan to rush for 122 yards and three touchdowns...(10/30) @ TN: Helped the offense generate more than 300 total vards...(11/13) vs. DEN: Aided an offensive line that allowed Collins to throw for more than 300 yards and two touchdowns...(12/18) vs. CLE: Helped pave the way for Jordan to rush for a career-high 132 yards...(12/31) vs. NYG: Sat out after suffering injury the previous week...2004: Played in every game and started the last 15 at RT...Protected QBs Rich Gannon and Collins, who combined to throw for more than 4,000 yards...Part of an offensive line that surrendered the fifthfewest sacks (30) in the NFL...Played on the kick protection unit on special teams...(9/12) @ PIT: Made his professional debut on the offensive line at both RT and LG, helping Gannon pass for 305 yards...(9/19) vs. BUF: Made his first career start at RT...(10/3) @ HOU: Started at RT, helping RB Amos Zereoue rush for 117 yards on just 14 carries...(10/24) vs. NO: Gave Collins time to throw for 350 yards...(11/28) @ DEN: Helped Collins pass for more than 330 yards...(12/5) vs. KC: Helped Collins throw for more than 340 yards...(12/12) @ ATL: Helped the team rush for more than 130 yards...(12/19) vs. TEN: Helped Collins throw for more than 370 yards and five touchdowns...(1/2/05) vs. JAX: Helped RB Zack Crockett rush for more than 130 yards...Selected by the Raiders with the second overall pick in the first round of the 2004 NFL

COLLEGE: Outland Trophy winner in 2003 as the nation's best interior lineman...Unanimous All-America first team selection was rated the best prospect for the 2004 NFL Draft and received the highest rating of any offensive lineman (perfect 9.0 score), since Southern California's Tony Boselli (8.8) in 1995, by The NFL Draft Report...The Big Ten's Offensive Lineman of the Year...Did not allow a sack in his last 36 college games...Team captain who also excelled in the team's weight room, winning Iron Hawk Award honors in 2003, along with earning the Hayden Fry "Extra Heartbeat" Award...Named to the Big Ten's Academic All-Conference squad as a senior...Against Michigan State, made one of his best plays of the game, a touchdown-saving tackle following an lowa fumble...Helped lowa offense rush for 212 yards and gain 386 yards in total offense in a win over Penn State...In a win over Illinois, he helped the Iowa offense gain a season-best 505 vards, including 244 rushing vards and 261 passing vards...In the Outback Bowl win over Florida, helped offense rush for 238 yards and gain 408 yards total offense...As a junior in 2002, he was a member of an lowa offense that set season records for total points (484), scoring average (37.2) and touchdowns (60)...Part of Iowa offense that totaled 593 yards total offense, including 376 net rushing yards and 217 passing yards, in win over Akron...Played every offensive down in a win at Miami, as Iowa rushed for 188 yards and had 256 yards passing...Played every offensive down in a win at Penn State as lowa scored 42 points and gained 470 yards total offense...Opened at left tackle vs. Southern Cal in Orange Bowl...As sophomore in 2001, was key member of offensive line as Iowa led the Big Ten Conference in scoring with an average of 32.6 points per game...lowa's offense averaged 393.5 yards per game, including 175.3 yards rushing and 218.2 yards passing...Helped pave the way for a 1,000-yard rusher for the second straight season...As redshirt freshman in 2000, had three catches for 52 yards as starting tight end before moving to tackle before first Big Ten game at Indiana...Started final six games of the season at right tackle...Elementary Education major.

PERSONAL: Attended East Buchanan (Winthrop, Ia.) High...Three-year starter at tight end with 33 catches for 604 yards and three touchdowns, adding totals of 86 solo tackles and 90 assists, with three recovered fumbles and two interceptions as an outside linebacker during his career...Caught 11 passes for 207 yards and posted 76 tackles and two interceptions during his senior season...Also handled punting and kickoff duties...Helped the team compile a three-year record of 24-8, including a 19-2 mark in district play...Lettered in basketball and track...Placed second in the high jump (6-foot-5) at the Class 1A state meet as a junior...Named to the Des Moines Register Class 1A All-State first team, adding all-conference first team honors as a junior and senior after earning honorable mention recognition as a sophomore...Honor roll student...Named to the academic all-state football team and was a member of the National Honor Society and senior class president...Brother, Nick, was an All-Big Ten Conference punter for the Hawkeyes from 1993-96, and a younger brother, John, was a teammate and reserve punter at lowa...Sister, Julie, competed on lowa's track team.



CORNELL GREEN

74

BORN: 8/25/76 RAIDERS: 2 6-6 NFL: 9

COLLEGE: CENTRAL FLORIDA

New York Jets, 2000-01; Tampa Bay, 2002-03; Denver, 2004-05; Tampa

Bay, 2006

Signed by Raiders as a free agent in March, 2007.

PRO: Experienced veteran who has played both tackle slots during NFL career...Has played in 61 games with 18 starts...Appeared on the rosters of the N.Y. Jets and Miami before the Dolphins traded him to Tampa Bay before the 2002 season...Joined the Broncos in 2004...Re-joined Tampa Bay in 2006 as a reserve...2007: Started 10 games at right tackle for the Raiders...Suffered a leg injury late in the season and was placed on Injured Reserve for the remainder of the season...(9/9) vs. DET: Helped block for three Raider touchdown drives including a six-play, 62-yard drive and an eight-play, 70yard drive...(9/16) @ DEN: Blocked for the team's seven-play, 65-yard drive that culminated in WR Jerry Porter's 46-yard touchdown catch...Pushed the defensive line back to allow RB LaMont Jordan to convert a key fourth-and-one on that drive...(9/23) vs. CLE: Blocked for an eight-play, 93-yard touchdown drive and a 15-play, 80-yard touchdown drive...Held the line to allow QB Josh McCown to throw a 41-yard touchdown strike to WR Ronald Curry...(9/30) @ MIA: Was a crucial part of the offensive line unit that allowed just one sack and blocked for five Raider touchdown drives...Led the way for the team's 299 rushing yards and QB Daunte Culpepper's three rushing touchdowns. (10/14) @ SD: Blocked for a 17-play, 60-yard fourth quarter touchdown drive...(10/21) vs. KC: Held the line to give Culpepper time to hit WR Jerry Porter on a 59-yard pass as part of a two-play, 80-yard touchdown drive...(11/4) vs. HOU: Blocked for a 14-play, 85-yard touchdown drive...Gave McCown time to hit WR Tim Dwight for a 28-yard touchdown late in the fourth quarter...(11/18) @ MIN: Started at RT...Blocked for a five-play, 67-yard drive that was capped off by a TE John Madsen touchdown reception...(11/25) @ KC: Placed on injured reserve...2006: Played in 15 games for

Tampa Bay, missing only the season opener...Primarily used as the second team LT...(9/17) @ ATL: Contributed to an offensive line that cleared the way for a 313-yard passing performance...(12/17) @ CHI: Helped offensive line block for QB to pass for 268 yards...2005: (9/11) @ MIN: Part of an offense that produced a 148-yard rusher en route to a win...(9/18) vs. BUF: Helped the Buccaneers gain 191 rushing vards...(9/25) @ GB: Paved way for RB to produce 158 rushing yards...(10/2) vs. DET: Contributed on offensive line that allowed QB to throw for 308 yards...(10/16) vs. MIA: Part of an offensive line that opened holes for 180 rushing yards...2004: Inactive for 13 of 16 games, as he was hampered early in the year by a groin injury suffered late in the preseason...Did not log any game action on the year...Dressed for the final three games during the regular season: (12/19) @ KC, (12/25) @ TN and (1/2) vs. IND...2003: Played in eight games and made five starts for Tampa Bay...Was inactive for the first seven games before starting a sting of games at RT, including (11/2) vs. NO, (11/9) @ CAR and (11/16) vs. GB...(11/30) @ JAX: Saw action at RT...(12/14) vs. HOU: Started at RT...(12/20) vs. ATL: Saw action at RT...(12/28) @ TEN: Started at RT, recovered a fumble on special teams...2002: Played in all 16 regular season games, made three starts at RT for Tampa Bay...Joined Buccaneers via trade from Miami for an undisclosed draft pick (8/20)...Helped Tampa Bay to a victory in Super Bowl XXXVII...Played mostly on special teams in all three playoff contests...(9/8) vs. NO: Started at RT in the season opener, his NFL debut...(9/15) @ BAL: Saw action mostly on special teams...(9/23) vs. STL: Saw action in the fourth quarter...(9/29) @ CIN: Started at RT...(10/6) @ ATL: Started at RT...Played primarily on special teams in the final 11 games...2001: Spent first 11 weeks of season with the New York Jets, but was waived (12/3)...While with the Jets, inactive for nine contests and dressed, but did not play, in two other contests...Signed to the Dolphins practice squad (12/11), where he spent the final four regular season games...2000: Signed with Washington (7/14) and was waived by the Redskins at the end of training camp (8/27)...Claimed off waivers by Jets the following day and spent nine games on the practice squad and seven on the club's 53-man roster...Inactive for all seven contests...1999: Signed as an undrafted free agent with Atlanta (5/17), waived in final cutdown.

COLLEGE: Played four seasons (1995-98) at the University of Central Florida...Started all 11 games in each of his final three seasons...Played LT and RT...Voted as the team's Outstanding Offensive Lineman as a sophomore, junior and senior...Originally recruited as a defensive lineman, then moved to the offensive line as a redshirt freshman...College teammate of Culpepper, who played for the Raiders in 2007.

PERSONAL: Attended Lakewood High School in St. Petersburg, Fla....Participated in the NFL/United Way Hometown Huddle in October, 2003.



JUSTIN GRIFFITH

36 FB

BORN: 7/21/80 6-0 RAIDERS: 2 NFL: 6

COLLEGE: MISSISSIPPI STATE

Atlanta, 2003-06.

Signed by Raiders as a free agent in March, 2007.

PRO: Tough, physical runner who signed with Raiders in the 2007 offseason...Enters 2008 having played in 76 games with 59 starts...Has 88 career rushing attempts for 405 yards and 113 receptions for 786 yards...**2007:** Played in all 16 games, with 11 starts...Hauled in 26 catches for 165 yards and one touchdown...Rushed seven times for 27 yards...(9/9) vs. DET: Started at FB...Had three receptions for 21 yards...Capped

off an eight-play, 70-yard touchdown drive with a 7-yard touchdown reception...(9/16) @ DEN: Started at FB...Had two receptions for minus-3 yards. (9/23) vs. CLE: Started at FB...Had two receptions for seven yards...(9/30) @ MIA: Started at FB...Had five carries for 18 yards...(10/14) @ SD: Saw time at FB...(10/21) vs. KC: Started at FB...Caught one pass for seven vards...(10/28) @ TEN: Started at FB and carried the ball one time for six yards...(11/4) vs. HOU: Started at FB...Caught a 29-yard pass on a 10-play, 62-yard drive to set up a field goal...Helped lead the way for RB Justin Fargas' one-yard touchdown plunge...(11/11) vs. CHI: Saw time at FB...(11/18) @ MIN: Started at FB...Had four receptions for 31 yards...(11/25) @ KC: Started at FB...Helped lead the way for Fargas' 139 rushing yards...(12/2) vs. DEN: Started at FB...Caught four passes for 23 yards...Helped lead the way for Fargas' 146 rushing yards...(12/9) @ GB: Started at FB...Caught one pass for three yards...Returned one kickoff for 11 vards...(12/16) vs. IND: Saw time at FB...Carried the ball one time for three yards...Had four catches for 21 yards...(12/23) @ JAX: Saw time at FB...Caught one pass for eight yards...(12/30) vs. SD: Started at FB...Had three receptions for 18 yards...2006: Helped Atlanta lead the League in rushing with 2,939 yards...Started 11 of 16 games...Logged 106 yards on 19 attempts...Also notched 23 receptions for 168 yards...(9/17) vs. TB: Played FB, rushed for 45 yards and helped the team to 306 total rushing yards...2005: Started 15 of 16 games and ran for 65 yards in addition to 21 receptions for 111 yards...Also had three touchdown receptions...Returned eight kickoffs for 149 yards and helped open holes for rushing attack that ranked first in the NFL...(10/2) vs. MIN: Served as the team's lead blocker as the team rushed for 285 yards...2004: Started 11 of 16 games, recorded 23 receptions and set a career high in receiving yards (220)...Also had one touchdown reception and nine carries for 39 yards...Also had one kickoff return for 31 yards...(9/19) vs. STL: Notched 73 yards receiving on four receptions, including a 62-yard long...2003: Started 11 of 16 games, recording 168 yards on 38 carries (4.4 avg.) and 21 receptions for 122 yards with two touchdowns...Paved the way for RB T.J. Duckett's team record for most consecutive games (seven) with a touchdown scored...(11/9) @ NYG: Opened holes for RB Warrick Dunn's team record 178 rushing yards...(9/7) @ DAL: Rushed five times for 36 yards and caught two passes for 11 yards in his first NFL start.

COLLEGE: Snagged 85 receptions for 937 yards (11.0 avg.) and four touchdowns in addition to 852 yards and 10 scores on 213 carries (4.0) in 39 games for Mississippi State...All-Southeastern Conference first team selection as a senior, leading the team with a career high 471 yards on 91 carries (5.2) with a pair of touchdowns and 19 receptions for 199 yards...Majored in Education.

PERSONAL: Rushed for more than 4,700 yards and 66 touchdowns in his final two seasons at Magee High (Miss.) High School...Gained 2.533 yards on 323 carries (7.8) and 30 scores in his senior season and 2,261 yards and 36 touchdowns as a junior... Fraternal twin Julius and cousin Slovakia also played at Mississippi State.

			R	ECEIV	ING					F	RUSHIN	IG	
YEAR	TEAM	GP	GS	NO	YDS	AVG	LG	TD	ATT	YDS	AVG	LG	TD
2003	ATL	16	11	21	122	5.8	24	2	38	168	4.4	15	0
2004	ATL	12	11	22	220	10	62	1	9	39	4.3	10	0
2005	ATL	16	15	21	111	5.3	17	3	15	65	4.3	19	0
2006	ATL	16	11	23	168	7.3	16	3	19	106	5.6	21t	1
2007	OAK	16	11	26	165	6.3	29	1	7	27	3.9	6	0
NFL T	OTALS	76	59	113	786	7.0	62	10	88	405	4.6	21t	1

CAREER SINGLE GAME HIGHS
Rushing Attempts: 12 (12/10/06) vs. TB

Rushing Yards: 57 (12/10/06) vs. TB Rushing Touchdowns: 1 (12/10/06) vs. TB Longest Rush: 21 (12/10/06) vs. TB Receptions: 5 (11/30/03) vs. HOU Receiving Yards: 78 (9/19/04) vs. STL Longest Reception: 62 (9/19/04) vs. STL



JAKE GROVE

BORN: 1/22/80 RAIDERS: 5 6-4

NFL: 5


COLLEGE: VIRGINIA TECH

Raiders 2nd round pick in 2004.

PRO: Aggressive, versatile lineman who has started games at guard and center for the Raiders...Has played in 42 games during his first four seasons, starting 34...2007: Played in seven games with two starts...Did not play and was inactive (10/21-12/9) before being placed on Injured Reserve for the remainder of the season... (9/9) vs. DET: Came into the game at C in the first quarter and helped block for three Raider touchdown drives including a six-play, 62-yard drive and an eight-play, 70-yard drive...Created a hole up the middle for RB LaMont Jordan's 12-yard touchdown run in the third quarter...(9/16) @ DEN: Blocked for the team's seven-play, 65-yard drive that culminated in WR Jerry Porter's 46-yard touchdown catch...Pushed the defensive line back to allow Jordan to convert a key fourth-and-one on that drive...(9/23) vs. CLE: Blocked for an eight-play, 93-yard touchdown drive and a 15-play, 80-yard touchdown drive...Held the line to allow QB Josh McCown to throw a 41-yard touchdown strike to WR Ronald Curry...Created a hole up the middle for Jordan's one-yard touchdown run...2006: Started all 16 games at C...(10/1) vs. CLE: Helped the team accumulate 194 yards rushing ...(10/8) @ SF: Contributed to an offense that gained 370 yards...(10/15) @ DEN: Helped QB Andrew Walter throw for 189 yards...(10/22) vs. ARI: Started at C, contributing to offensive line that helped produce 395 yards of offense...(10/29) vs. PIT: Started at C...(11/6) @ SEA: Helped Walter throw for 166 yards...(11/12) vs. DEN: Helped Walter throw for 214 yards...(11/19) @ KC: Contributed to a 57 percent third down conversion percentage...(11/26) @ SD: Helped offense gain 245 yards...(12/3) vs. HOU: Contributed to an offense that gained 113 yards rushing and 21 first downs...(12/10) @ CIN: Helped QB Aaron Brooks throw for 199 yards...(12/17) vs. STL: Helped the quarterbacks throw for 229 vards...(12/23) vs. KC: Part of an offensive line that helped produce 307 yards of offense...2005: Played in 10 games, starting eight at center and quard...Part of an offensive line that helped produce a 3,500-yard passer, 1,000-yard receiver and 1,000-yard rusher...(9/8) @ NE: Started at C and helped the team gain more than 350 yards of total offense...(9/18) vs. KC: Started at C, aiding an offensive line that helped amass more than 300 yards of total offense...(9/25) @ PHI: Helped provide protection for QB Kerry Collins to throw for more than 300 yards and two touchdowns...(10/2) vs. DAL: Part of an offensive line that allowed Jordan to rush for 126 yards...lnactive for next two weeks...(10/30) @ TN: Suited up, but did not play...(11/6) @ KC: Saw reserve action at G...(11/13) vs. DEN: Played at C...(11/20) @ WAS: Returned to the starting lineup at C, helping the team amass more than 300 yards of total offense...(11/27) vs. MIA: Started at C and also played on special teams...(12/11) @ NYJ: Started at LG...Inactive for the final three games of the season...2004: Played in the final nine games of the season, starting the last eight at RG...Suited up, but did not play in the first seven games before making his NFL debut (10/31) @ SD...Played in a reserve role at C...(11/7) @ CAR: Made first career start at RG...(11/28) @ DEN: Started at RG, helping Collins pass for more than 330 yards...Also played on special teams...(12/5) vs. KC: Helped Collins throw for more than 340 yards...Also played on special teams...(12/12) @ ATL: Helped the team rush for more than 130 yards...Also played on special teams...(12/19) vs. TEN: Helped Collins throw for more than 370 yards and five touchdowns...Also played on special teams...(12/25) @ KC: Played on special teams...(1/2/05) vs. JAX: Helped RB Zack Crockett rush for over 130 yards...Second round selection by the Raiders (45th overall) in 2004 NFL Draft.

COLLEGE: One of three players in Virginia Tech history to earn unanimous All-American honors, joining C Jim Pyne (1993) and LB Corey Moore(1999)...Started all 14 games at C as a senior and graded out at over 90 percent...Tech's strongest player with a nearly 500-pound bench press...Also ability to handle long snap...Saw action on 565 snaps while starting 10 games at right guard as a junior in 2002...Played the last eight games of the 2001 season, including the Gator Bowl, with a broken hand...Still managed to lead the team in knockdown blocks with 48...In 2001, played in all 11 games, averaging 51 offensive snaps per game...Had a team-high 48 knockdown blocks...Recorded a team-high 10 knockdowns on 37 snaps in the opener against UConn...Graded out at 86 percent with four knockdowns at Rutgers...Switched back to center during the spring...Earned the George Preas Award as the most valuable offensive performer during the spring...Saw action in every game in 2000 as redshirt freshman...Also played against Clemson in the Gator Bowl...Moved from center to guard during the spring...Finished spring workouts as the starter at right guard...Residential Property Management major.

PERSONAL: Born in Johnson City, Tenn. and attended Jefferson Forest (Forest,Va.) High, lettering two years as an offensive and defensive lineman...First team All-American pick by Prep Star...Rated the No. 20 player in Virginia by The Roanoke-Times...Named the 1997 Region III and Seminole District Defensive Player of theYear...All-district and all-region pick on both offense and defense...Picked first team all-state as a defensive tackle by the coaches and the Associated Press...Helped the team to the state Group AA Championship Game in 1997...Registered 101 tackles (48 solos) with nine sacks and three fumble recoveries in his final year...Had three sacks, caused two fumbles and made 13 tackles in a game...Grew two inches and added 40 pounds between his junior and senior seasons...Married.



DEANGELO HALL

5-10

200

BORN: 11/19/83 RAIDERS: 1

NFL: 5

COLLEGE: VIRGINIA TECH

Atlanta, 2004-07.

Acquired by Raiders in trade with Atlanta in March, 2008.

PRO: Tough, hard-nosed competitor, who has emerged as an elite NFL corner-back...Earned his second consecutive Pro Bowl nod in 2006 after tallying 56 tackles, a team-high four interceptions and a career-high 16 passes defensed...Ranks first among NFL players for interception return yards (308) since the start of 2005, averaging 30.8 yards per pick...Named "NFL's Fastest Man" at the 2006 Pro Bowl competition...2007: (9/9) @ MIN: Tallied a career-high 71 tackles to go along with five interceptions, 16 passes defensed, one fumble recovery, one fumble forced and a touchdown...Posted one tackle, one pass defensed and one interception (19 yards)...The interception marked the 13th of his career and second on opening day (9/12/05 vs. PHI)...(9/16) @

JAX: Tallied six tackles and one pass defensed...(9/23) vs. CAR: Collected one assisted tackle...(9/30) vs. HOU: Logged one tackle...(10/7) @ TEN: Recorded one tackle, one fumble recovery (56 yards - in the first quarter for a touchdown) and one pass defensed... (10/15) vs. NYG: Amassed a career high 11 tackles and tied a career high with four passes defensed in addition to recording one interception (33 yards)...(10/21) @ NO: Registered six tackles...(11/4) vs. SF: Posted four tackles, one interception and one pass defensed for a defensive unit that forced four turnovers, including three interceptions...(11/11) @ CAR: Tallied five tackles, two passes defensed and one forced fumble for a defense that allowed the Panthers to convert only three of 16 third down opportunities (19 percent)...(11/18) vs. TB: Logged four tackles...(11/22) vs. IND: Recorded five tackles, one interception and one pass defensed...(12/2) @ STL: Collected six tackles...(12/10) vs. NO: Notched four tackles and one pass defensed...(12/16) @ TB: Collared four tackles, one interception and two passes defensed for a pass defense that allowed a season-low 109 passing yards...(12/23) @ AZ: Posted seven tackles in addition to recording three punt returns for 37 yards...(12/30) vs. SEA: Tallied five tackles and two passes defensed...2006: Earned second consecutive Pro Bowl nod after tallying 56 tackles, a team-high four interceptions, one fumble recovery and a career-high 16 passes defensed...According to Stats Inc., less than half (48.7 percent) of the passes thrown his direction were completed...(9/17) vs. TB: Registered single-game career highs with two interceptions and four passes defensed in addition to recording four tackles...(10/1) vs. AZ: Had two tackles, one interception and two passes defensed for a defense that didn't allow a touchdown for the third time in four games...His interception was returned 37 yards for a touchdown...(10/15) vs. NYG: Collared six tackles, one interception and two passes defensed...(11/5) @ DET: Posted three tackles and two passes defensed...(11/19) @ BAL: Notched six tackles for the second straight game...(12/16) vs. DAL: Collected a season-high eight tackles to lead the Falcon secondary...(12/31) @ PHI: Recorded one tackle and one fumble recovery...2005: Started 15 games and led the team with a career high six interceptions and also tallied 68 tackles, 10 passes defensed, two fumble recoveries, one forced fumble and one touchdown on his way to his first Pro Bowl selection...Registered eight punt returns for 82 yards and two kickoff returns for 45 yards...(9/12) vs. PHI: Matched up against WR Terrell Owens in the season opener and posted four tackles and one interception as he kept the Pro Bowl receiver out of the end zone before a nationally televised audience on ABC's "Monday Night Football"...(9/25) @ BUF: Recorded his second interception of the season in addition to tallying three tackles, two passes defensed and one punt return for 10 yards...(10/2) vs. MIN: Posted his third interception and made five tackles...(10/16) @ NO: Collected six tackles and recovered a fumble which he returned 66 vards for his second career touchdown...(10/24) vs. NYJ: Tallied five tackles and his fourth interception of the season...(11/24) @ DET: Registered his fifth interception and collected two tackles...(12/12) vs. NO: Had seven tackles and a fumble recovery...(12/24) @ TB: Recorded his sixth interception and returned it 65 yards to set up a field goal...Also tallied four tackles before leaving the contest with a separated shoulder...(1/1) vs. CAR: Inactive due to a shoulder injury...2004: Saw action in 10 games with nine starts after missing the first six games of the season with a hip injury suffered in the preseason...Registered 37 tackles, two interceptions, one forced fumble, six passes defensed and 0.5 sacks...Also returned one kickoff for 48 yards...Tied for second on the team with eight passes defensed and third with two interceptions...(10/24) @ KC: Made NFL debut as a nickel back and recorded three tackles...(11/28) vs. NO: Posted first NFL interception to go along with five tackles...(1/2) @ SEA: Scored the first touchdown of his career when he returned an interception 48 yards while also collaring a season-high six tackles...(1/15) vs. STL: Started in the NFC Divisional Playoff Game and recorded five tackles...Also caught one pass while lining up at wide receiver...Selected in first round (eighth overall) by Atlanta in 2004.

COLLEGE: Recorded 190 tackles, 20 passes defensed, eight interceptions, two forced

fumbles, one fumble recovery and seven receptions for 86 yards with one touchdown in his three-year career at Virginia Tech...Returned 56 punts for 839 yards and five touchdowns...His 839 yards rank third on the Big East Conference career record chart while his five returns for touchdowns rank second in conference history...All-American first team selection as a punt returner as a junior...Semifinalist for the Jim Thorpe Award, given to the nation's top defensive back, as he ranked sixth on the team with a career high 93 tackles...Tallied 56 tackles, 12 passes defensed, four interceptions and one forced fumble in 10 starts as a sophomore...Registered 42 tackles and three interceptions as a rookie... Majored in Secondary Education.

PERSONAL: Lettered in basketball, football and track at Deep Creek High School in Chesapeake, Va....Rushed for more than 1,300 yards and 30 touchdowns as a senior...First team all-state selection as a defensive back and kick returner as he intercepted nine passes and posted more than 100 tackles...Averaged 9.8 yards per carry as a junior and added seven picks...Placed sixth at the junior nationals in the 60-meter dash as a junior...Married with one son and a daughter.

YEAR	TEAM	GP	G	s s	SACKS	YDS	F	F	FR	INT	YARDS	PD
2004	ATL	10		9	0.5	0.5		1	0	2	50	6
2005	ATL	15	1	5	0	0		1	2	6	177	10
2006	ATL	16	1	6	0	0		0	1	4	131	16
2007	ATL	16	1	5	0	0		1	1	5	80	16
NFL TOT	ALS	57	5	5	0.5	0.5		3	4	17	438	48
		P	UNT F	ETURI	NS			1	кіскоі	FF RET	URNS	
YEAR	TEAM	NO	FC	YDS	AVG	LG	TD	NO	YDS	AVG	LG	TD
2004	ATL	0	0	0	0	0	0	1	48	48.0	48	0
2005	ATL	8	2	82	10.3	27	0	2	45	22.5	23	0
2006	ATL	0	0	0	0	0	0	0	0	0.0	0	0
2007	ATL	5	1	41	8.2	16	0	0	0	0	0	0
NFL TOT	ALS	13	3	123	9.5	27	0	3	93	31.0	48	0

CAREER SINGLE GAME HIGHS

Interceptions: 2 (9/17/06) vs. TB


Interception Return Yards: 65 (12/24/05) @ TB Forced Fumbles: 1, three times, last (11/11/07) @ CAR

Tackles: 11 (10/15/07) vs. NYG

Passes Defensed: 4, twice, last (10/15/07) vs. NYG

Sacks: 0.5 (12/12/04) vs. OAK

Touchdowns: 1. twice, last (10/1/06) vs. AZ



KWAME HARRIS

BORN: 3/15/82 RAIDERS: 1

COLLEGE: STANFORD

San Francisco, 2003-07.

Signed by the Raiders as a free agent in 2008.

PRO: Seasoned lineman with experience as a starter...Started every game for 49ers at right tackle in 2005 and 2006...Scored first career touchdown on a fumble recovery at

6-7

NFL: 6

Arizona (10/26/03)...Has 44 starts in 72 career games...2007: Played in 12 games, inactive for three and did not play vs. St. Louis (9/16)...Saw action primarily on special teams and in short-yardage situations as an extra lineman...(12/9) @ MIN: Saw action with the first team at left tackle...2006: Started all 16 games at right tackle for the second consecutive season...His blocking helped RB Frank Gore finish with an NFC-best 1,695 yards rushing...(11/19) vs. SEA: Helped his team gain 262 yards on the ground...2005: Switched to right tackle and started all 16 games at the same position....(10/30) vs. TB: Part of a line that allowed zero sacks...(11/13) @ CHI: Part of a line that allowed zero sacks...(12/4) vs. AZ: Named a team captain...2004: Saw action in 14 games with seven starts at left tackle...Inactive (9/26) @ SEA with knee and ankle injuries and suited up but did not play (10/3) vs. STL...2003: Saw action in 14 games with five starts...(9/7) vs. CHI: Played at left tackle...(9/14) @ STL: Made first career start the next week at left tackle...(10/26) @ AZ: Made fifth start of season at left tackle and helped offense total 255 yards...Also recorded first career touchdown after recovering a fumble in fourth quarter...Entered NFL as first round (26th overall) draft choice by San Francisco in 2003.

COLLEGE: Three-time letter winner at Stanford and starting right tackle for two seasons...Named first team All-Pac 10 as junior and second team as sophomore...Recipient of Morris Trophy as a junior, given to best blocker in Pac-10, totaling 98 knockdowns for offense that generated 3,425 yards...Recipient of Deswarte-Eller Award, given to team's top sophomore, after registering 83 knockdowns while helping offense average 451.5 yards per game...Only true freshman who earned a letter...Used in reserve role at left tackle and appeared in seven games...Academic All-Pac-10 honorable mention, majored in English.

PERSONAL: Attended Newark (Del.) High School and was recognized as top offensive line prospect in country, while also earning All-America honors...Was named to "Dream Team" by Prep Star and ranked as the No. 1 offensive lineman in nation...Super Prep All-American and ninth overall recruit in nation and USA Today first team All-American...Gatorade State Player of the Year in Delaware and first team all-state as defensive lineman following senior season... Born in Jamaica on his grandparent's farm and at five, he moved with his family to New York and then to Delaware...Younger brother, Orien, was drafted in the fourth round by the Pittsburgh Steelers in 2006.



EDGERTON HARTWELL

44LB

BORN: 5/27/78 6-1

1 24

RAIDERS: 1 NFL: 7

COLLEGE: WESTERN ILLINOIS

Baltimore, 2001-04; Atlanta, 2005-06. Signed by Raiders as a free agent in May, 2008.

PRO: Physical performer signed with the Raiders as a free agent during offseason...Has played in 77 games, with starts in 57 of his last 61...In 2003 with Baltimore, was named by Sports Illustrated as the NFL's top run-stuffing LB...Did not miss a game in four seasons with Baltimore (2001-04)...2007: In training camp and spent preseason with Cincinnati after signing as free agent and released prior to regular season opener...2006: Despite missing eight games due to injuries, still tied for fifth on Atlanta with 56 tackles and had one sack and one forced fumble...(10/22) vs. PIT: Made five tackles...(10/29) @ CIN: Had three tackles and helped the defense allow just 73 rushing yards...(11/26) vs. NO: Had eight tackles and a sack...(12/10) @ TB: Logged 10 tackles...(12/24) vs. CAR: Led the team with a season high 15 tackles...(12/31) @ PHI:

Tied for the team lead with seven tackles and had a forced fumble...2005: Signed with Atlanta as free agent and started the first five games of the season before missing the final 11 with an injury...Had 31 tackles and one pass defensed...(9/18) @ SEA: Had 13 tackles to tie for the team high...2004: Finished second on the Ravens with 141 tackles and added a forced fumble...Helped the Ravens rank second in the AFC in defensive rush average (3.6 yards per play)...(10/24) vs. BUF: Had a season-high 14 tackles...(11/21) vs. DAL: Posted 13 tackles...2003: Ranked second on the Ravens with 140 tackles...Had three sacks, five passes defensed, two forced fumbles and one interception...(11/30) vs. SF: Had nine tackles and his first career interception...(12/28) vs. PIT: Had a season-high 12 tackles and 1.5 sacks...2002: Started all 16 games for Baltimore and led the team with 191 tackles...(9/8) @ CAR: Mad his first career start and had nine tackles...(11/10) vs. CIN: Sacked QB twice as part of an 11-tackle effort in a victory...(11/24) vs. TEN: Named AFC Defensive Player of the Week after a 17-tackle effort...(12/29) @ PIT: Had 17 tackles and a sack...2001: Drafted by Baltimore in the fourth round (126th overall)...Played in every game and had nine special teams tackles.

COLLEGE: Departed Western Illinois after three seasons with a school record 512 tackles...Had 10 or more tackles in 31 of his 37 games, including his last 23 contests...Earned Division I-AA first team All-America honors as a senior, leading the nation in tackles (191) and fumble recoveries (four)...Began his college career at Wisconsin in 1996, when he played in two games before being granted a medical redshirt...Special education major.

PERSONAL: Attended Cheyenne High School in hometown of Las Vegas, where he earned honorable mention All-America honors from USA Today as a senior...Played defense and offense in high school, totaling 256 tackles, 12 forced fumbles, 800 yards rushing, 580 yards passing and 32 TDs.


YEAR	TEAM	GP	GS	SACKS	YDS	INT	FF	FR
2001	BAL	16	0	0	0.0	0	0	0
2002	BAL	16	16	3	18.0	0	0	0
2003	BAL	16	15	3	20.5	1	2	0
2004	BAL	16	15	0	0.0	0	1	0
2005	ATL	5	5	0	0.0	0	0	0
2006	ATL	8	6	1	8.0	0	1	0
NFL TOT	ALS	77	57	7	46.5	1	4	0

CAREER SINGLE GAME HIGHS

Tackles: 17 (12/29/02) @ PIT **Sacks:** 2 (11/10/02) vs. CIN

Forced Fumbles: 1, four times, last (12/31/06) @ PHI

Interceptions: 1 (11/30/03) vs. SF



MARIO HENDERSON 75 T

UA

BORN: 10/29/84

6-7

300

RAIDERS: 2

NFL: 2

COLLEGE: FLORIDA STATE

Raiders 3rd round pick in 2007.

PRO: Athletic offensive lineman who spent his rookie season on inactive list and was primarily a reserve in 2007...2007: Inactive for most of the season...(11/25) @ KC: Saw time on special teams...Raiders third round (91st overall) choice in 2007 NFL Draft.

COLLEGE: As a senior in 2006, provided solid protection for an offense that ranked fourth in the Atlantic Coast Conference in scoring, averaging 25.1 points per game during the regular season...One of four offensive linemen to start all 13 games for the Seminoles...Lined up at left offensive tackle, registering 34 knockdowns for an offense that ranked fourth overall in the ACC (315.9 yards per game), second in passing (222.8) and fourth in scoring (25.1 points per game)...During junior year, moved into the starting lineup in the final two games of the season and played extremely well...Saw action in all 13 games, on special teams and at tackle...Played in all 12 games as a sophomore and served as a back-up... Earned playing time as a reserve offensive tackle and on special teams as a member of the kicking units...Saw time in practice as a blocking tight end in situational offensive formations...Also earned practice playing time at right tackle late in the season just before the Gator Bowl...Saw action in 11 of 12 games and earned the first starting assignment of his career in the Orange Bowl against Miami...Earned most of his playing time in the field goal and extra point units...Worked on the line for an offense that finished second in the ACC in scoring, third in pass offense, third in total offense and fourth in passing efficiency...One of only five true freshmen to see playing time in 2003...Social Science major.

PERSONAL: Attended Lehigh (Lehigh Acres, Fla.) High School as a senior...Rated a three-star player by Rivals.com and one of the top 40 offensive guards in the country...One of Florida's Top-100 according to the Orlando Sentinel and earned all-district, all-region and all-county honors as a senior in leading his team to an 8-3 record... Averaged 14 points and 11 rebounds as a member of the Lehigh basketball team.



JOHNNIE LEE HIGGINS 15 WR

BORN: 9/8/83

5-11

RAIDERS: 2

NFL: 2

COLLEGE: TEXAS EL-PASO

Raiders 3rd round pick in 2007.

PRO: Versatile wideout who also saw duty as the team's punt returner...Played in 16 games with two starts in his rookie year...Caught six passes for 47 yards...2007: Played in 16 games with two starts...Finished the season with six receptions for 47 yards...Also returned 20 punts for 103 yards...(9/9) vs. DET: Saw time at WR and returned two punts...(9/16) @ DEN: Saw time at WR and returned one punt for six yards...(9/23) vs. CLE: Saw time at WR and returned two punts for one yard...(9/30) @ MIA: Saw time at WR and returned two punts for nine yards...(10/14) @ SD: Saw time at WR...Caught two passes for 14 yards, including his first career NFL reception in the first guarter...(10/21) vs. KC: Started at WR...(10/28) @ TEN: Saw time at WR and returned one punt for nine yards...(11/4) vs. HOU: Saw time at WR and PR...Had one carry for eight yards...Returned one punt for three yards...(11/11) vs. CHI: Saw time at WR and returned three punts for two yards...Made one special teams tackle...(11/18) @ MIN: Saw time at WR...(11/25) @ KC: Saw time at WR...(12/2) vs. DEN: Saw time at WR and made one special teams tackle...(12/9) @ GB: Saw time at WR...Had one reception for five vards...(12/16) vs. IND: Saw time at WR and returned two punts for 12 vards...(12/23) @ JAX: Caught two passes for 21 yards...Had one carry for minus-five yards...Returned two punts for two yards...Made one special teams tackle...(12/30) vs. SD: Caught one pass for seven yards...Returned four punts for 59 yards...His 54vard punt return set up WR Jerry Porter's 32-yard touchdown reception...Raiders thrid round (99th overall) selection in 2007 NFL Draft.

COLLEGE: Notched 4,745 all-purpose yards, second in UTEP history...His 2005 total of 1,468 all-purpose yards is seventh on UTEP's single-season record list and his 2006 amassed yardage of 1,873 ranks third...His 190 career receptions rank second in UTEP history...His 3,218 yards receiving broke the school's all-time record, while his 32 touchdown catches also set a UTEP career record...Gained more than 100 yards receiving 11 times during his career, third in school history...Scored 210 points during his career, fourth all-time...His average of 15.0 yards per punt return is second in school history...His career average of 16.9 yards per reception is seventh in school history...1,033 yards on kickoff returns rank seventh in Miners annals...Holds the school single-season record with 82 receptions in 2006, topping the previous mark of 80...His 13 touchdown receptions in 2006 set another school single-season record...His average of 20.6 yards per catch in 2005 rank second on the school single-season record chart...Average of 23.4 yards per punt return in 2006 set a Conference USA single-season record and rank second in school annals...Caught 13 passes vs. Texas Tech in 2006, the secondbest game total in UTEP history...Gained a career-high 223 yards receiving vs. New Mexico State in 2006, the fifth-best game performance in Miners history...Semi-finalist for the Biletnikoff Award, presented to the nation's top wide receiver... Two-time Conference USA Player of the Week during the season (offensive selection for the Texas Tech game; special teams honoree for the Tulane game)...Lined up at flanker, starting 11 of 12 games...Ranked second in the nation with 109.9 yards receiving per game and finished third in the nation with an average of 156.1 all-purpose yards...Tied for eighth in the nation with 6.8 catches per game...Set school single- season record with 82 receptions and 13 touchdowns, good for 1,319 yards (16.1 avg.)...Had 12 punt returns for 281 yards and two touchdowns...Added 275 yards on 18 kickoff returns (15.3)...Scored 90 points and recorded one tackle...Amassed a career-high 1,873 allpurpose yards, the third-best season total in school history...Earned All-Conference USA second team honors as a junior...Ranked eighth in the conference with an average of 69.8 yards per game receiving and finished fourth in the conference with an average of 122.3 all-purpose yards...He led the team with 49 receptions for 837 yards (17.1) and nine touchdowns...His nine scoring grabs rank seventh on the school's single-season record list... As a sophomore, he was named second team All-Western Athletic Conference...Ranked second on the team with 34 receptions for 700 yards (20.6 avg., the second-best season average in school history) and 10 touchdowns (tied for fourth on the school's single-season record list)...Ranked seventh in the WAC with an average of 58.3 yards per game receiving... Appeared as a redshirt freshman in 13 games as a reserve flanker and finished third on the team with 25 receptions for 362 vards (14.5)...Also rushed eight times for 32 yards (4.0) and a score while recording one solo tackle...Communications major.

PERSONAL: First team All-State pick by the Associated Press as a senior at Sweeny (Texas) High School...Named Team Offensive MVP after collecting 48 catches for 918 yards and 10 touchdowns...Also rushed 16 times for 113 yards (7.1) with three scores...Had a 38-yard interception for a TD and added a 75-yard kickoff return for another score...Overall, reached the end zone 15 times as a senior...On defense, tallied 55 tackles, three interceptions and a fumble recovery...Junior stats included 24 catches for 448 yards and eight touchdowns...Played wide receiver, cornerback and quarterback in both his junior and senior seasons...Saw time at cornerback and running back as a sophomore...Team MVP on the basketball team, as well as a first team All-District and second team All-Brazoria County player...Competed in the high jump and triple jump...Honor roll student.

			B	ECEIV				F	RUSHIN	NG			
YEAR	TEAM	GP	GS	NO	YDS	AVG	LG	TD	ATT	YDS	AVG	LG	TD
2007	OAK	16	2	6	47	7.8	8	0	2	3	1.5	16	0
NFL TO	TALS	16	2	6	47	7.8	8	0	2	3	1.5	16	0
			PU	INT RE	TURNS	3			K	ICKO	F RET	URNS	
YEAR	TEAM	NO		NT RE		S LG	TD		NO	ICKOF YDS		URNS LG	TD
YEAR 2007	TEAM OAK	NO 20					TD 0						TD 0



JONATHAN HOLLAND 10 WR

195

BORN: 2/18/85 6-1 RAIDERS: 2 NFL: 2

COLLEGE: LOUISIANA TECH

Raiders 7th round pick in 2007.

PRO: Athletic receiver with track speed...**2007:** Injured in preseason workouts and was placed on Injured Reserve...Raiders seventh round (254th overall) pick in 2007 NFL Draft.

COLLEGE: Ended college career by recording at least one reception in 23 consecutive games...As a senior, started all 12 games, catching 33 passes for 503 yards (15.2 avg.) and three touchdowns...Led the punt coverage unit with 11 tackles (eight solos) and a fumble recovery...His 11 tackles in 2006 led all Western Athletic Conference punt coverage defenders...Also gained 12 yards on a kickoff return...Started 10 of 11 games as a junior, coming up with 29 receptions for 421 yards (14.5) and two touchdowns...Rushed three times for 34 yards (11.3) and gained 16 yards on a kickoff return...Also recorded two solo tackles...As a sophomore, started seven of 12 games, collecting 19 passes for 422 yards (22.2) and a touchdown...Added 61 yards and a score on four carries (15.3)...Returned two kickoffs for 25 yards and recorded a solo tackle...Played in 12 games as a freshman reserve, catching four passes for 80 yards (20.0)...Ran for 23 yards and a touchdown on three carries (7.7) and returned four kickoffs for 76 yards (19.0)...Member of the Louisiana Tech track and field team...An All-WAC performer at the 2005 WAC Outdoor Championships in both the 100- and 200-meters...NCAA Mideast Regional qualifier in both events...Participant in the NCAAs in the 100-meters...Liberal Arts major.

PERSONAL: Attended Mangham High School in Monroe, La....Earned all-district honors as a tight end in 2000 and 2001, as a free safety in 2001 and as a wide receiver in 2002...Named all-state by the state coaches in 2001 and by the Louisiana Sports Writers Association in 2002...Also named All-Northeast Louisiana in 2001 and 2002...Returned nine kicks for touchdowns in his career (five punt returns and four kickoffs)...Caught 95 passes for 1,457 yards and 24 touchdowns in high school.



THOMAS HOWARD

53LB

240

BORN: 7/14/83 RAIDERS: 3 6-3

NFL: 3

COLLEGE: TEXAS-EL PASO

Raiders 2nd round pick in 2006.

PRO: Productive outside linebacker who became a starter in his rookie season...Had a team and career high in interceptions with six in 2007 and led the AFC in interception return yardage (172) while returning two for scores...2007: Started all 16 games at outside linebacker...Racked 76 tackles, six interceptions, one sack and defensed 11 passes...Also recovered one fumble...(9/9) vs. DET: Had five solo tackles and assisted on another...In the fourth quarter, sacked Lions QB on third-and-goal to hold the Lions to a field goal...(9/16) @ DEN: Intercepted a pass and returned it 44 yards for a touchdown to give the Raiders an 18-17 fourth quarter lead...Led the team with nine solo tackles and 10 combined tackles...Also had two passes defensed and a fumble recovery...(9/23) vs. CLE: Intercepted pass in the second guarter and returned it 26 vards...Recorded five solo tackles and had three assists...(9/30) @ MIA: Returned an interception 28 yards to the Miami 11-yard line to set up a WR Jerry Porter touchdown reception...Had four solo tackles and two passes defensed...(10/14) @ SD: Intercepted a pass for the fourth consecutive game and returned it 66 yards for a touchdown...Recorded two solo tackles and assisted on another...(10/21) vs. KC: Recorded six solo tackles, assisted on two others and had a pass defended...(10/28) @ TEN: Recorded four solo tackles and assisted on two...Had one pass defensed...(11/4) vs. HOU: Had six solo tackles and assisted on another...(11/11) vs. CHI: Recorded seven solo tackles and assisted on another...(11/18) @ MIN: Had three solo tackles...(11/25) @ KC: Recorded two solo tackles and three assists...(12/2) vs. DEN: Had five solo tackles and assisted on two others...Intercepted a pass in Denver territory to set up a Sebastian Janikowski field goal...(12/9) @ GB: Recorded three solo tackles...(12/16) vs. IND: Had five solo tackles and two passes defensed...Intercepted pass in the second quarter...(12/23) @ JAX; Recorded seven solo tackles...(12/30) vs. SD; Had four solo tackles and assisted on another...2006: Played in all 16 games, starting 15 at outside linebacker...Recorded 110 tackles, 88 solo, 4.5 tackles for loss and two passes defensed...(9/11) vs. SD: Led team with nine tackles...(9/17) @ BAL: Recorded seven tackles...(10/1) vs. CLE: Started at LB. recorded six tackles...(10/8) @ SF: Played on special teams, recorded seven tackles...(10/15) @ DEN: Played on special teams, recorded five tackles...(10/22) vs. AZ: Saw action at LB, recorded five tackles...(10/29) vs. PIT: Recorded seven tackles and deflected a pass that was intercepted by CB Nnamdi Asomugha and returned for a TD...(11/6) @ SEA: Recorded seven tackles...(11/12) vs. DEN: Started at LB and played on special teams, recorded eight tackles...(11/19) @ KC: Recorded two tackles...(11/26) @ SD: Recorded four tackles...(12/3) vs. HOU: Led team with 10 tackles...(12/10) @ CIN: Recorded nine tackles...(12/17) vs. STL: Recorded four tackles...(12/23) vs. KC: Recorded six tackles...(12/31) @ NYJ: Recorded career high 11 tackles...Raiders second round selection (38th overall) in 2006 NFL Draft.

COLLEGE: Former strong safety moved into the starting lineup midway through his redshirt freshman season at weakside linebacker before shifting to the strongside as a junior...In 48 games with the Miners, the defensive captain recorded 296 tackles (182 solos) with 13 sacks...40 of his tackles stymied opposing scoring drives, coming on third down plays and added three more drive-killing stops on fourth down plays...His

34.5 stops behind the line of scrimmage ranks third on the school's all-time list...Became only active Miner to register a touchdown on a fumble recovery...Also added another touchdown on an interception return... As a senior in 2005, was an All-Conference USA second team selection after ranking third on the team with 85 tackles (44)...Had three sacks for minus-21 vards and seven stops for losses of 30 vards...Credited with three quarterback pressures and recovered a fumble...Deflected seven passes and gained 20 yards on an interception return...In 2004, All-Western Athletic Conference first team pick by The NFL Draft Report, adding second team honors from the league's media and coaches...Ranked third on the team with 62 tackles (48)...Second in the WAC with eight sacks for minus-59 yards (fourth-best season total in school history)...Collected 14 stops for losses of 74 yards, the ninth-best season total in UTEP annals...Also caused three fumbles, recovered two others, intercepted two passes and deflected four others...As sophomore in 2003, started 11 games at weakside linebacker and finished second on the team, collecting a career-high 118 tackles (67) with two sacks and 11.5 stops behind the line of scrimmage...Also returned an interception 56 yards for a touchdown and deflected a pass...Played in 11 games at weakside linebacker in 2002 as a redshirt freshman and started four times, recording 31 tackles (23) with two stops for losses and a pass break-up...Recovered a fumble that he returned 54 yards for a touchdown to help him earn The Sporting News All-WAC Freshman Team honors...Communications major.

PERSONAL: All-district honorable mention at Estacado High in Lubbock, Texas, adding all-city honors as a senior...Named team's Outstanding Defensive Back after registering 100 tackles and two interceptions his senior year as a strong safety...Also lettered in track and was a member of the National Honor Society...Father, Thomas Sr., was an All-American at Texas Tech who went on to play in NFL for the Kansas City Chiefs and St. Louis Cardinals...Cousin, Terry Ellis, is a member of the singing group, En Voque.

YEAR	TEAM	GP	GS SA	CKS	YDS	INT	FF	FR	
2006	OAK	16	15	0	0	0	0	0	
2007	OAK	16	16	1	0	6	0	1	
NFL T	OTALS	48	47	1	0	6	1	1	

CAREER SINGLE GAME HIGHS

Tackles: 11 (12/31/06) @ NYJ Sacks: 1 (9/9/07) vs. DET

Interceptions: 1, six times, last (10/14/07) @ SD



MICHAEL HUFF

BORN: 3/6/83 RAIDERS: 3 **COLLEGE: TEXAS**

Raiders 1st round pick in 2006.

NFL: 3

PRO: Talented performer who has been a regular in the starting lineup in each of his first

6-1

two seasons...Contributed to a defensive unit that ranked first in NFL against the pass in 2006...Has 137 career tackles, one sack, one interception and has defensed eleven passes...2007: Started all 16 games at SS...Logged 62 tackles and defensed one pass...(9/9) vs. DET: Second on the team with six solo tackles...(9/16) @ DEN: Recorded five solo tackles and assisted on another...Sacked QB in the first guarter...(9/23) vs. CLE: Had five solo tackles and one assist...(9/30) @ MIA: Recorded three solo tackles...(10/14) @ SD: Recorded seven solo tackles and one pass defended...(10/21) vs. KC: Recorded six solo tackles and two passes defended...(10/28) @ TEN: Had six solo tackles and one pass defended...(11/4) vs. HOU: Recorded one solo tackle and assisted on another...Forced a fumble and had a pass defended...(11/11) vs. CHI: Recorded five solo tackles, assisted on another, and had a pass defended...(11/18) @ MIN: Had three solo tackles...(11/25) @ KC: Recorded seven solo tackles and assisted on two others...Intercepted a pass in Kansas City territory to set up Sebastian Janikowski's first field goal...(12/2) vs. DEN: Had three solo tackles and assisted on another...Recorded three passes defended...(12/9) @ GB: Recorded five solo tackles and assisted on two others...(12/16) vs. IND: Had two solo tackles and assisted on two others...(12/23) @ JAX: Recorded four solo tackles...(12/30) vs. SD: Had six solo tackles and one pass defensed...2006: Started all 16 games at SS...Recorded 78 tackles, 64 solo, one pass defensed and a safety...(9/11) vs. SD: Recorded three tackles...(9/17) @ BAL: Recorded two tackles...(10/1) vs. CLE: Recorded seven tackles...(10/8) @ SF: Recorded six tackles...(10/15) @ DEN: Recorded four tackles...(10/22) vs. AZ: Tallied four tackles and a safety...(10/29) vs. PIT: Started at SS, recorded four tackles...(11/6) @ SEA: Racked six tackles...(11/12) vs. DEN: Recorded six tackles...(11/19) @ KC: Logged nine tackles...(11/26) @ SD: Registered four tackles...(12/3) vs. HOU: Recorded one tackle...(12/10) @ CIN: Tallied seven tackles...(12/17) vs. STL: Started at SS, recorded two tackles...(12/23) vs. KC: Collected six tackles...(12/31) @ NYJ: Recorded four tackles...Selected by the Raiders in the first round (seventh overall) of the 2006 NFL Draft.

COLLEGE: The first player in University of Texas history to win the Thorpe Award, given to the nation's top defensive back...Started 50 of 51 games...In 51 games with the Longhorns, registered 318 tackles (191 solos) with two sacks for minus-18 yards and 26 stops for losses of 75 yards...Recovered three fumbles for 21 yards with a touchdown and also caused six fumbles...Set school career record with four interceptions returned for touchdowns, topping the previous mark of three...Only player to return two interceptions for scores in a season twice (2002-03)...His 162 yards on interception returns ranked fifth on the Longhorns all-time list...Ranked fourth in school history with three blocked kicks and his 44 pass deflections ranked sixth in Texas annals...First team All-American by The NFL Draft Report, American Football Coaches Association, Associated Press, Football Writers Association of America, The Sporting News and the Walter Camp Football Foundation...Started every game at strong safety as a senior while helping Longhorns to the National Championship and led a secondary that ranked fifth in the nation in pass defense (155.9 ypg) and second in lowest pass efficiency (91.3 rating)...Ranked second on the squad with 109 tackles (53) in 2005, including two sacks and 10 stops behind the line of scrimmage...Recovered two fumbles, returning one for a touchdown and also caused four fumbles...Picked off two passes, deflected 14 others and blocked a kick...As a junior, consensus All-Big 12 Conference choice after starting every game at strong safety in 2004...Posted 73 tackles (50) with 14 pass deflections and a pair of interceptions...In 2003 as a sophomore, saw action at cornerback while lining up mostly at strong safety and totaled 66 tackles (45) with four stops for losses...Blocked two kicks, batted away six passes and also intercepted two others...Freshman All-American third team pick after starting every game as a redshirt freshman, lining up at strong safety in 10 contests and at cornerback in three others...Recorded 70 tackles (43) while his 10 stops behind the line of scrimmage was the fifth-best season total by a Texas freshman (four ahead of him were all defensive linemen)...Also had two interceptions and 10 pass deflections...Also competed in track for the Longhorns as sprinter and member of the sprint relay teams... Youth and Community Services major.

PERSONAL: Excelled as a safety, cornerback and wide receiver during his three-year career at Nimitz High School in Irving, Texas...Recorded 238 tackles and returned three of his nine interceptions for scores during his final two seasons...Posted 127 tackles and five interceptions (two returned for scores) as a senior...Registered a career-high 18 tackles and an interception and also scored on a 69-yard run and a 40-yard catch in that contest...Collected 111 tackles and four interceptions (one returned for a touchdown) as a junior and had 12 receptions for 220 yards as a sophomore receiver... Was also a four-year letterman in track and finished seventh in the 100 meters at the 2000 USATF Junior Nationals...Brother, Marcus King, played at the University of Missouri while another brother, Terrence Holmes, played at Texas Southern.

YEAR	TEAM	GP	GS	SACKS	YDS	FF	FR	PD	INT	YDS
2006	OAK	16	16	0.0	0	0	0	1	0	0
2007	OAK	16	16	1.0	0	1	1	11	1	4
NFL TO	TALS	32	32	1.0	0	1	1	12	1	4

CAREER SINGLE GAME HIGHS

Tackles: 10 (11/19/06) @ KC Interceptions: 1 (11/25/07) @ KC Passes Defensed: 3 (12/2/07) vs. DEN

Sacks: 1 (9/16/07) @ DEN

Forced Fumbles: 1 (11/04/07) vs. HOU



GRANT IRONS

BORN: 7/7/79 6-6 285

RAIDERS: 4 NFL: 6
COLLEGE: NOTRE DAME

Buffalo, 2002; Raiders, 2003-06.

Resigned as a Free Agent by the Raiders in June, 2008.

PRO: Physical and versatile performer whose father, Gerald Sr., also played for the Silver and Black...Has seen action at LB and DE and has played in 39 games with 3.5 career sacks...2007: Did not play in NFL...2006: Played in first two games of the season, starting in one...(9/11) vs. SD: Saw action at LB and DE and recorded one tackle...(9/17) @ BAL: Got his first and only start of the season...Recorded four tackles...2005: Played in 15 games with one start, seeing action at DE and OLB...Recorded four tackles with three solos...Also saw extensive action on special teams...(9/8) @ NE: Had his first and only start in the home opener and recorded one solo tackle...(11/6) @ KC: Played at OLB and DE, registering a pair of solo tackles...(12/11) @ NYJ: Played at OLB, assisted on one tackle...(12/31) vs. NYG: Inactive for season finale...2004: Saw action in eight games and started two, both against Kansas City...Registered 12 tackles (10 solo) on defense and one sack...(12/5) vs. KC: Made first career start at DE and recorded two tackles and one pass defensed...(12/12) @ ATL: Played at DE and OLB, making three tackles...(12/19) vs. TEN: Played at OLB and DE, making three tackles...Pressured Tennessee QB into intentionally grounding the ball in the end zone, resulting in a safety to seal the victory...(12/25) @ KC: Started at OLB, making four tackles and recording his first sack of the season when he dropped Kansas City QB for a twoyard loss in the fourth quarter...(1/2/05) vs. JAX: Inactive for season finale...2003: Signed to active roster (12/18)...(12/28) @ SD: Suited up for the first time as a Raider, playing at DE...**2002:** Appeared in 15 games for Buffalo...Finished the year with 2.5 sacks and 13 tackles...(9/3) vs. NYJ: Made his pro debut in season opener and recorded a sack...(10/13) @ HOU: Notched his second career sack with a 6-yard takedown in the third quarter...(10/20) @ MIA: Had season-high three tackles and shared a sack in the fourth quarter...Signed with Buffalo as an undrafted free agent.

COLLEGE: One of four Notre Dame captains for the second consecutive season (2000-01)... Was a fifth-year senior who returned to the Irish starting lineup to begin 2001 after shoulder surgery forced him to miss most of 2000 ... Started six games in 2001 at defensive end... Starter at left defensive end in 1999... Started first 10 games at that spot for two seasons... A 2001 preseason second team All-America pick by Street & Smith's... Played in 43 games, making 26 starts at numerous positions on defense... Totaled 142 tackles (79) and 10 tackles before suffering broken leg... Irish starter at the rush outside linebacker position for the first five games of 1998... Played in nine games overall... One of six freshmen to earn a letter in 1997... Played in all 13 games in 1997, starting vs. Michigan State, Michigan and Stanford... Management Information Systems major.

PERSONAL: Attended The Woodlands High near Houston...USA Today first team All-America as a prep senior in 1996...Named national player of the year by Touchdown Club of Columbus (Ohio)...Received national Dial Scholar-Athlete Award, thanks to 3.87 grade-point average, as top male scholar-athlete in the country...Received Franklin D. Watkins Memorial Trophy, presented by the National Alliance of African-American Athletes, as top male African-American high school scholar-athlete in the country...Led team in tackles each of his last three seasons...Three-time all-district and all-county pick...Three-time first team all-district in baseball as first baseman...Father, Gerald Sr., played for the Raiders from 1970-75 and with Cleveland from 1976-79...Brother of former Michigan All-America LB and captain Jarrett Irons...Another brother, Gerald Jr., played football at Nebraska as a lineman.

YEAR	TEAM	SACKS	YDS	INT	FF	FR
2002	BUF	2.5	14	0	0	0
2003	OAK	0.0	0	0	0	0
2004	OAK	1.0	2	0	0	0
NFL TO	TALS	3.5	16	0	0	0



SEBASTIAN JANIKOWSKI

BORN: 3/3/78 6-2 RAIDERS: 9 NFL: 9 250

COLLEGE: FLORIDA STATE

Raiders 1st round pick in 2000.

PRO: Productive kicker who has led the team in scoring in each of his first eight seasons...Has played in 125 games and seven postseason contests, including Super Bowl XXXVII...Owns the highest field goal percentage in Raiders history at 76.8...Has made 179 of 233 FG attempts and is 271 of 273 on PATs...Has topped the century mark in scoring in four of his eight seasons...808 points ranks third in team history...Booted the longest field goal in club history, a 55-yarder (11/2/03 @ DET) and tied the record (11/12/06 vs. DEN)...Tied an NFL record with four field goals in one quarter (10/5/03 @ CHI)...Has tied the team record for most field goals in a game (five) three times: 10/29/00 vs. DEN, 10/5/03 @ CHI, and 11/18/07 @ MIN...Has made three or more field goals in

a game 18 times and has booted four or more in a game eight times...Named AFC Special Teams Player of the Month in September 2001 and won AFC Special Teams Player of the Week following Week 9 of his rookie year in 2000 and after Week 4 of the 2005 season...Just the fifth kicker drafted in the first round in NFL history...2007: Played in all 16 games...Led the team in scoring with 97 points...Made 23 of 32 field goals, 13 of which were 40 yards or longer...Was perfect (28 of 28) in PATs...Nearly connected on an NFL record long 64-yarder (11/4) vs. HOU...(9/9) vs. DET: Went 0/3 in field goal attempts and 3/3 in extra points...Pushed a Detroit return man out of bounds on a kickoff...(9/16) @ DEN: Went 1/2 in field goals and 1/1 in extra points...Had successful onside kick in the third quarter...(9/23) vs. CLE: Made all four field goal attempts and both extra points...His 48-yard field goal in the fourth quarter proved to be the difference in the game...(9/30) @ MIA: Made all five of his extra point attempts...(10/14) @ SD: Made both of his extra point attempts...(10/21) vs. KC: Made a 37-yard field goal and his only extra point attempt...(10/28) @ TEN: Went 3/3 in field goals, including hitting a 54-yarder at the end of the first half...(11/4) vs. HOU: Went 1/2 in field goals and 2/2 in extra points...(11/11) vs. CHI: Went 2/2 in field goals, including a 52-yarder that gave the Raiders a fourth guarter lead...(11/18) @ MIN: Went 5/5 in field goals, four of which were 42 yards or longer...Made his only extra point attempt...(11/25) @ KC: Went 2/2 in field goals and 2/2 in extra points...(12/2) vs. DEN: Went 2/4 in field goals and 2/2 in extra points...(12/9) @ GB: Went 0/1 in field goal attempts and 1/1 in extra points...(12/16) vs. IND: Went 2/2 in extra point attempts...(12/23) @ JAX: Went 1/1 in field goal attempts...(12/30) vs. SD: Went 1/2 in field goals and 2/2 in extra points...Made a 53-yard field goal as time expired in the first half...2006: Played in all 16 games...Led the team in scoring for the seventh straight season with 70 points...Connected on 18 of 25 FG attempts, with a long of 55, and had seven touchbacks...Recorded three tackles...(9/11) vs. SD: Had one kickoff...(9/17) @ BAL: Made two FGs from 34 and 51 yards...(10/1) vs. CLE: Made three PATs...(10/8) @ SF: Made two FGs —33 and 36 yards — and two PATs...(10/15) @ DEN: Made one FG from 47 yards...(10/22) vs. ARI: Made two FGs — 31 and 35 yards — and two PATs...(10/29) vs. PIT: Made two FGs on two attempts —19 and 41 yards — and two PATs...(11/6) @ SEA: Had one touchback...(11/12) vs. DEN: Made two FGs, including a 55-yarder that tied his Raiders record for longest FG, plus one PAT...(11/19) @ KC: Made two FGs on two attempts —41 and 36 yards — and one PAT...(11/26) @ SD: Made both PAT attempts, missed one FG attempt...(12/3) vs. HOU: Made two PAT attempts, missed three FG attempts...(12/10) @ CIN: Made one PAT attempt, 1-for-2 in FG attempts...(12/17) vs. STL: Had one kickoff...(12/23) vs. KC: Made all three FGs (25, 37 and 53 yards)...(12/31) @ NYJ: Made lone FG attempt...2005: Played in all 16 games...Led the team in scoring for the sixth straight season with 90 points...Connected on 20 of 30 FG attempts and was perfect on 30 PATs...Kicked off 70 times and put 22 in the end zone with 11 touchbacks...Named AFC Special Teams Player of the Week for Week 4 when he was perfect on four FG attempts and accounted for 13 points in a 19-13 victory over Dallas (10/2)...Made at least three FG in three games...(9/8) @ NE: Kicked off four times, putting one into the end zone...Connected on both PATs...Missed only FG attempt from 43 yards...(9/18) vs. KC: Kicked off four times...Also hit both PATs and was 1-for-2 on field goal tries, connecting from 29 yards in the second guarter...(9/25) @ PHI: Kicked off five times, putting three in the end zone with one touchback...Also converted on both PATs and made two of four field goals, connecting from 28 and 26 yards...(10/2) vs. DAL: Made all four FG attempts, including two of over 40 yards (one being a season-long 49-yarder)...Connected on only extra point attempt...Also kicked off six times, putting five in the end zone, four of which were touchbacks...Earned AFC Special Teams Player of the Week honors...(10/16) vs. SD: Converted both PATs...(10/23) vs. BUF: Made only FG attempt from 25 yards...Converted on all five PATs...Also kicked off seven times, placing one in the end zone...(10/30) @ TN: Connected on both FG attempts (22 and 32 yards) and was perfect on four extra points...Kicked off seven times, putting six into the end zone with four touchbacks...(11/6) @ KC: Perfect on three FG attempts, hitting from 32, 49 and 48 yards, all in the first half...Kicked off six times...His "pooch" kicks helped limit Kansas City return specialist Dante Hall to just 15.8 yards per return...(11/13) vs. DEN: Kicked off four times, putting one in the end zone for a touchback...Also hit a 40-yard field goal in the fourth quarter and made both PATs...(11/20) @ WAS: Kicked the game-winning field goal from 19 yards in the fourth quarter to put the Raiders up by three points...Also connected on an extra point attempt and two other field goals (30 and 25 yards)...Kicked off five times, putting one in the end zone for a touchback...(11/27) vs. MIA: Kicked off five times, putting three in the end zone...Also connected on all three PATs...(12/4) @ SD: Kicked off three times, putting one in the end zone...Hit a 37-yard field goal to score the first points of the game in the first quarter...Also converted only PAT...(12/11) @ NYJ: Connected on a 42-yard FG attempt in the second quarter and on only extra point try...Also kicked off three times...(12/18) vs. CLE: Connected on only PAT...Also kicked off twice...(12/24) @ DEN: Connected on a 43-yard field goal for the team's only score of the day in the fourth quarter... Also kicked off twice...(12/31) vs. NYG: Converted all three PATs...Also kicked off four times...2004: Played in all 16 games...Led the team in scoring for the fifth consecutive year and topped the century mark in scoring for the fourth time in five years (106 points)...Recorded the most accurate season of his career, connecting on 89.3 percent of his FG attempts (25 of 28), while going 31 of 32 on extra points...Kicked off 76 times, putting 27 into the end zone with 12 resulting in touchbacks...Nailed a 19-yard field goal at Carolina (11/7) with nine seconds left to win the game...Also booted a gamewinning field goal against Buffalo (9/19), connecting from 33 yards out to put the Raiders ahead with 2:27 remaining...(9/12) @ PIT: Connected on field goals of 28 and 38 yards and made only PAT...Kicked off five times...(9/19) vs. BUF: Connected on field goals of 21 and 33 yards and made only PAT...33-yard FG with 2:27 remaining in the game proved to be the game-winner...Also recorded one tackle...(9/26) vs. TB: Good on three of four FG attempts, connecting from 23, 40 and 39 yards – the 39-yarder was his 100th career FG...Perfect on three PATs...Kicked off seven times, putting three in the end zone with one touchback...(10/3) @ HOU: Made one of two FG attempts, missing a 35-yarder, before connecting on a 50-yard attempt and was perfect on two PATs...Kicked off four times, placing one in the end zone...(10/10) @ IND: Perfect on two PATs...Kicked off three times, putting two in the end zone with one touchback...(10/17) vs. DEN: Made his only FG attempt, a 35-yarder...Kicked off twice, putting one into the end zone for a touchback...(10/24) vs. NO: Scored a season high 14 points, hitting all four field goals and both PATs...Connected from 28, 42, 44 and 40 yards...Kicked off seven times and put three in the end zone with two touchbacks...(10/31) @ SD: Perfect on two PATs and put all three kickoffs into the end zone with one touchback...(11/7) @ CAR: Perfect on two FG attempts, connecting from 26 yards in the first quarter and on a game-winning 19-yarder with just six seconds left in the game...Made all three PATs...Kicked off six times, putting one in the end zone...(11/21) vs. SD: Connected on a 31-yard field goal, his only attempt of the game...Perfect on two PATs...Kicked off four times, putting two into the end zone with one resulting in a touchback...(11/28) @ DEN: Kicked off five times, putting two into the end zone with one touchback...Missed on a 48-yard FG attempt and connected on one of two PATs...(12/5) vs. KC: Connected on field goals of 27 and 36 yards and was perfect on three PATs...Kicked off six times, putting two into the end zone with one touchback...(12/12) @ ATL: Connected on a season-long 52-yard field goal attempt in the first guarter — his longest since making a career-long 55-yarder on 11/2/03 at Detroit...Also connected on only extra point attempt...Kicked off three times, placing one in the end zone...(12/19) vs. TEN: Connected on his only FG attempt of the game from 42 yards in the fourth quarter and was perfect on five PATs...Kicked off seven times, putting a season high four into the end zone with two kicks resulting in touchbacks...(12/25) @ KC: Perfect on three FG attempts, connecting from 40, 45 and 46 yards...The 46-yarder put the Raiders ahead, 30-28, with just 1:03 left...Also perfect on three PATs...(1/2/05) vs. JAX: Perfect on two FG attempts, connecting from 35 yards in the first quarter and from 27 on the last play of the first half...Kicked off three times...2003: Played in all 16 games and led the team in scoring for the fourth consecutive season with 94 points...Converted

88 percent (22 of 25) of FG attempts... Tied career and franchise single-game highs with five FGs at Chicago (10/5)...(9/7) @ TEN: Converted on two FG attempts, both from 47 yards...Kicked off five times with two going into the end zone with one touchback...(9/14) vs. CIN: Converted all three FG attempts from 26, 39 and 40 yards, including the gamewinner...Kicked off six times with two going into the end zone and one touchback...(9/22) @ DEN: Converted on only FG attempt of the game from 41 yards...Kicked off three times with two for touchbacks...(9/28) vs. SD: Converted both FG attempts from 23 and 46, the game-winner...Kicked off seven times with two going into the end zone and one touchback...(10/5) @ CHI: Converted on five of six FG attempts, tying a personal best for field goals made and attempts...Made field goals from 32, 33, 36, 39 and 49 yards with one blocked...Kicked off six times with four going into the end zone with one touchback...Missed his first PAT of his career following 147 straight...(10/12) @ CLE: Converted on lone PAT and kicked off twice with one going into the end zone...(10/20) vs. KC: Converted on only FG attempt from 27 yards and one PAT...Kicked off three times...(11/2) @ DET: Converted two of three FG attempts from 24 and a franchise record 55...Kicked off three times and made lone PAT...(11/9) vs. NYJ: Converted only FG attempt from 22 vards...Kicked off six times with one going into the end zone for a touchback...(11/16) vs. MIN: Missed Ione FG attempt from 52 yards...Kicked off five times with one going into the end zone...(11/23) @ KC: Converted on only FG attempt from 41 vards...Made all three PATs and kicked off five times...(11/30) vs. DEN: Connected on both FG attempts from 46 and 48 yards...Kicked off three times with one going into the end zone...(12/7) @ PIT: Did not attempt a field goal, made one PAT...Kicked off twice with one going into the end zone...(12/14) vs. BAL: Made both FG attempts from 23 and 37 yards...Made both PATs while kicking off five times with one going into the end zone...(12/22) vs. GB: Kicked off twice and made only PAT of the game...(12/28) @ SD: Converted both PATs...Kicked off three times...2002: Led the team in scoring for the third straight season with 128 points, second-highest in team history behind Jeff Jaeger, who had 132 in 1993...The 128-point performance ranked first in the AFC and was tied for fourth in the NFL...Posted career highs in FG attempts with 33 and field goals made with 26... Also set career highs in kickoffs (97), kickoffs into the end zone (48) and touchbacks (22 — led NFL)...Finished the season by making 18 of his last 20 FG attempts...(9/8) vs. SEA: Converted on only FG attempt, a 27-yarder...Had six kickoffs with three going into the end zone and two touchbacks...Connected on all four PATs...(9/15) @ PIT: Connected on three of four FG attempts from 27, 41 and 45 while missing from 46...Had seven kickoffs with four going into the end zone...Made all three PATs...(9/29) vs. TEN: Converted on lone FG attempt from 28 yards...Had nine kickoffs with seven going into the end zone and six for touchbacks... Made all seven PATs...(10/6) @ BUF: Had eight kickoffs with six going into the end zone and five touchbacks...(10/13) @ STL: Converted on two of three FG attempts from 32 and 45 while missing from 35...Had four kickoffs with two going into the end zone...(10/20) vs. SD: Had five kickoffs with one going into the end zone for a touchback...Made all three PATs and missed two FG attempts...(10/27) @ KC: Connected on one of two field goals from 32 yards and had a 44-yard attempt blocked, the first block of his career...Kicked off three times with two going into the end zone...(11/3) vs. SF: Connected on both FG attempts from 23 and 42...Had six kickoffs with two going into the end zone and one touchback...(11/11) @ DEN: Converted on both FG attempts from 32 and 47 yards...Made all three PATs...Had seven kickoffs with four going into the end zone with one touchback...(11/17) vs. NE: Converted on two of three FG attempts from 28 and 39 yards and had one blocked from 49 yards...Had six kickoffs with one going into the end zone...Made all three PATs...(11/24) @ AZ: Converted on both FG attempts from 37 and 51 and all five PATs...Had eight kickoffs with four going into the end zone and one touchback...Also had one tackle...(12/2) vs. NYJ: Converted on all four FG attempts from 23, 29, 36 and 48 yards...Made both PATs...Kicked off seven times with two going into the end zone...(12/8) @ SD: Converted on two of three FG attempts from 20 and 51, tying a season-long, while missing from 49...Kicked off six times with four going into the end zone and two touchbacks to bring his total to an NFL season-high 19 on the season...Made all three PATs...(12/15) @ MIA: Converted all three FG attempts from 26, 38 and 45 yards...Kicked off five times with two going into the end zone...Made only PAT...(12/22) vs. DEN: Converted four PATs and kicked off five times with two going into the end zone with one touchback...(12/28) vs. KC: Converted sole FG attempt from 27 yards and all three PATs...Postseason: (1/12) vs. NYJ: Converted three of four FG attempts from 29, 31 and 34 yards in AFC Divisional Playoffs...Made all three PATs and kicked off seven times with none going into the end zone...(1/19) vs. TEN: Connected on both FG attempts from 32 and 43 yards...Made all five PATs in the AFC Championship Game...Kicked off seven times with no touchbacks...Super Bowl XXXVII (1/26) vs. TB: Made only FG attempt from 40 yards...Kicked off five times with one going into the end zone and one touchback...2001: Played in 15 games, missing the final regular season contest...Had 111 points to lead the team for the second straight season...Connected on 23 of 28 FG attempts...The 23 field goals were the most made since 1996 (Cole Ford, 24)...Converted on 11 of 12 attempts...Made at least two field goals in seven contests...Made at least three field goals in three games and four field goals in two games...Converted all 42 PATs to rank first in the AFC and fourth in the NFL...His 82 kickoffs tied for second in the AFC and third in the NFL...Of the 82 kickoffs, 23 were 70plus yards to rank third in the AFC and fifth in the NFL...Had 12 touchbacks, tied for second in the NFL...Ranked fourth in the AFC and eighth in the NFL in touchback percentage (14.6)...Finished third in the AFC and tied for fifth in the NFL in kickoffs that reached the end zone with 23...Finished with 11 opponent possessions starting inside the opponents 20-yard line (second in the AFC and tied for third in the NFL)...(9/9) @ KC: Connected on all four FG attempts from 43, 42, 36 and one from 31 yards with 15 seconds remaining in the game for the win...(9/23) @ MIA: Connected on all three FG attempts from 42, 25 and 45 yards...Connected on all eight FG attempts and six PATs in September to win AFC Special Teams Player of the Month honors...(10/14) @ IND: Converted on three of four FG attempts, missing a 59-yarder that tied his longest field goal attempt and second longest attempt in Raiders history...Connected on field goals from 39, 42 and one from 37 yards with 2:22 remaining in the game to extend the lead for the win...(12/15) @ SD: Made both FG attempts from 20 and 31 yards with 1:11 remaining in the game for the win...Postseason: (1/12/02) vs. NYJ: Connected on all three FG attempts from 21, 41 and 45 yards in AFC Wild Card Game...Had eight kickoffs with no touchbacks in the game...Also made one tackle...Made all four PATs...(1/19/02) @ NE: Connected on both field goals from 38 and 45 yards in AFC Divisional Playoff Game...Had five kickoffs with no touchbacks...Made the game's only PAT...2000: Had a team-high 112 points to rank fifth in the AFC and ninth in the NFL...The 112 points were the most scored by a Raider since 1993 (Jaeger, 132)...Had 83 kickoffs with 23 going into the end zone and 14 touchbacks, second best in the NFL...Connected on 22 of 32 field goals to rank ninth in the AFC...Tied for first in the AFC by making a then-career long 54-yard field goal...Connected on all 46 PATs to rank second in the AFC and NFL...The 43 PATs were the most by a Raider since 1983 (Chris Bahr, 51)...(9/10) @ IND: Had seven kickoffs, all going into the end zone with a season-high three touchbacks...Also made his first career field goal from 24 yards out...(10/15) @ KC: Had five kickoffs with one touchback...Also connected on two of four FG attempts, including the game-winner from 43 yards...(10/29) @ SD: Connected on five field goals tying Jaeger's franchise record...Converted on a 54-yard field goal to tie George Fleming (10/1/61) and Jaeger (10/4/92) for the club's record...Also connected on a 24-yarder to win the game...Postseason: (1/6/01) vs. MIA: Connected on two of three field goals from 33 and 36 yards in the AFC Divisional Playoff Game...Also had six kickoffs, four going into the end zone and one touchback...(1/14/01) vs. BAL: Connected on one field goal from 24 yards in AFC Championship Game...Selected by the Raiders in the first round (17th overall) of the 2000 NFL Draft.

COLLEGE: In only three seasons, left Florida State ranked second on the school's career record list in scoring with 324 points...In 1999, consensus All-American and All-Atlantic Coast Conference first team selection...Recipient of the Lou Groza Award, given to the nation's top kicking specialist...Led the team in scoring with 116 points, the thirdhighest season total in school history...Connected on 23 of 30 field goals and all 47 extra point attempts...His 23 field goals rank behind his 1998 school season record of 27...Against North Carolina State, connected on field goals from 30, 47, 22, 31 and 47 yards and had three PATs...His five field goals tied the school game record, first set by Bill Capece vs. Pittsburgh in 1980 and matched his own mark set vs. Maryland in 1998...As a sophomore, won his first Lou Groza Award...Named All-American by the Associated Press. Football Writer's Association and Football News...First team All-ACC pick...Set school and ACC records for field goals in a season by making 27 of his 32 attempts (84.4 percent)...Set the ACC and Florida State season kicker scoring record with 123 points, which also ranked second on the FSU all-time season scoring list...Led the nation with an average of 2.25 field goals per game... Against Duke, made a career-high eight PATs to go with a 35 and 40-yard field goal... As a freshman in 1997, led the Seminoles in scoring with 85 points...Began the season as the starter on kickoffs... Made 16 of 21 field goals and converted 37 of 39 extra points...Ranked sixth in the nation with 1.45 field goals per game and 30th with 7.64 points per game...His 56-yarder set a school record...General Studies major.

PERSONAL: Played football only in his senior season at Seabreeze High in Daytona Beach, Fla...Was 31 of 31 on extra points and 9 of 15 on field goals...Nailed a careerlong 60-yarder against Palatka, which was also the second longest field goal in state history...Also hit field goals from 56, 53 and 51 yards...Had just two kickoffs returned and 80 percent went through the end zone...First team All-USA selection by USA Today and also earned All-American accolades...Selected to play in the Florida-Georgia All-Star Game...Listed as the state's top kicking prospect on the Florida Times-Union Super 75...Scored a state record 69 goals as a senior for the school's soccer team...Former member of the Polish national under-17 soccer team...Turned down various soccer contract offers in South America to enroll at Florida State.

	SCORING													
YEAR	TEAM	GP	FG	FGA	PCT	LG	BLK	XP	XPA	PCT	BLK	POINTS		
2000	OAK	14	22	32	68.8	54	0	46	46	100.0	0	112		
2001	OAK	15	23	28	82.1	52	1	42	42	100.0	0	111		
2002	OAK	16	26	33	78.8	51	2	50	50	100.0	0	128		
2003	OAK	16	22	25	88.0	55	1	28	29	96.6	0	94		
2004	OAK	16	25	28	89.3	52	0	31	32	96.9	0	106		
2005	OAK	16	20	30	66.7	49	1	30	30	100.0	0	90		
2006	OAK	16	18	25	72.0	55	0	16	16	100.0	0	70		
2007	OAK	16	23	32	71.9	54	1	28	28	100.0	0	97		
NFL TO	TALS	125	179	233	76.8	55	6	271	273	99.3	1	808		
					FIE	LD GO	ALS							
YEAR	TEAM	1-19	PCT	20-29	PCT	30-39	PCT	40-4	9 F	PCT	50 +	PCT		
2000	OAK	1/1 1	0.00	6/6	100.0	6/7	85.7	8/1	4 5	57.1	1/4	25.0		
2001	OAK	0/0	0.0	7/7	100.0	9/10	90.0	6/	9 (66.7	1/2	50.0		
2002	OAK	0/0	0.0	10/11	90.9	7/8	87.5	7/1	2 !	58.3	2/2	100.0		
2003	OAK	0/0	0.0	6/6	100.0	6/6	100.0	9/1	0 9	90.0	1/3	33.3		
2004	OAK	1/1 1	0.00	7/7	100.0	7/8	87.5	8/1	0 8	30.0	2/2	100.0		
2005	OAK	1/1 1	0.00	7/8	87.5	5/6	83.3	7/1	2 !	58.3	0/3	0.0		
2006	OAK	1/1 1	0.00	2/3	66.7	9/11	81.8	3/	3 10	0.00	3/7	42.9		
2007	OAK	0/0	0.0	4/4	100.0	6/7	85.7	7/1	0 7	70.0	6/11	54.5		
NFL TO	TALS	4/41	0.00	49/52	94.2	55/63	87.3	55/8	0 6	8.8	16/34	47.1		

		200	7 GAME-	BY-GAME	STATIST	ics		
OPPONENT	FGA	FGM	10-19	20-29	30-39	40-49	50-59	PATS
9/9 DET	3	0	0-0	0-0	0-0	0-1	0-2	33
9/16 @ DEN	2	1	0-0	0-0	11	0-0	0-1	11
9/23 CLE	4	4	0-0	22	11	11	0-0	22
9/30 @ MIA	0	0	0-0	0-0	0-0	0-0	0-0	55
10/14 @ SD	0	0	0-0	0-0	0-0	0-0	0-0	22
10/21 KC	1	1	0-0	0-0	11	0-0	0-0	11
10/28 @ TEN	3	3	0-0	0-0	0-0	11	22	0-0
11/4 HOU	2	1	0-0	11	0-0	0-0	0-1	22
11/11 CHI	2	2	0-0	0-0	11	0-0	11	0-0
11/18 @ MIN	5	5	0-0	0-0	11	33	11	11
11/25 @ KC	2	2	0-0	11	0-0	0-0	11	22
12/2 DEN	4	2	0-0	0-0	12	11	0-1	44
12/9 @ GB	1	0	0-0	0-0	0-0	0-1	0-0	11
12/16 IND	0	0	0-0	0-0	0-0	0-0	0-0	22
12/23 @ JAX	1	1	0-0	0-0	0-0	11	0-0	0-0
12/30 SD	2	1	0-0	0-0	0-0	0-1	11	22


CAREER SINGLE GAME HIGHS

Kickoffs: 9 (9/29/02) vs. TEN

In End Zone: 7, twice, last (9/29/02) vs. TEN

Touchbacks: 6 (9/29/02) vs. TEN

Field Goals Made: 5, three times, last (11/18/07) @ MIN Field Goals Attempted: 6, twice, last (10/5/03) @ CHI



CHRIS JOHNSON

6-1 200

BORN: 9/25/79 RAIDERS: 2

NFL: 5

COLLEGE: LOUISVILLEGreen Bay, 2003-04; St. Louis, 2005.
Signed by the Raiders in March, 2007.

PRO: Defensive back with NFL experience signed by the Raiders during the 2007 offseason...2007: Saw action in 13 games at CB and special teams, contributing 10 special teams tackles...Was inactive 10/21-11/4...Recorded one solo tackle, two assists and two passes defensed at CB...(9/16) @ DEN: Recorded one special teams tackle...(9/23) vs. CLE: Recorded one special teams tackle...(11/11) vs. CHI: Assisted on two tackles and a pass defensed...(11/18) @ MIN: Recorded two special teams tackles...(11/25) @ KC: Made one special teams tackle...(12/2) vs. DEN: Recorded two special teams tackles...(12/9) @ GB: Had one solo tackle and one special teams tackle...(12/16) vs. IND: Had one pass defensed...(12/30) vs. SD: Had one special teams tackle...2006: Acquired by the Kansas City Chiefs and released before the start of the season...2005: Acquired by St. Louis in 2005 and saw action in 14 games, starting one...Inactive for two games with a back injury...Recorded 25 tackles (22 solo)... Also had 38 kickoff returns for 857 yards (22.6 avg.) and a 99-yard touchdown return...(9/11) @ SF: Made NFL debut and had four kickoff returns for 55 yards... (9/18) @ AZ: Had two tackles and one pass defensed...(9/25) vs. TEN: Forced first career fumble...(10/2) @ NYG: Returned six kickoffs for 146 yards...(10/9) vs. SEA: Took back

six kickoffs for 202 yards, including a career best 99-yard return for his first career touchdown...(11/20) vs. AZ: Had a career high nine tackles and one pass defensed...(11/27) @ HOU: In his first NFL start registered seven tackles...2004: Did not play...2003: Drafted by Green Bay in the seventh round (245th overall) of the 2003 NFL Draft.

COLLEGE: A two-year letter winner at Louisville after transferring from Blinn Junior College (Brenham, Texas)...Played in 26 games at Louisville with eight starts...Posted 44 total tackles (32 solo), one tackle for loss and seven passes defensed...As a senior, played in all of Louisville's 13 games and started seven contests...Was a starter in seven of the last eight games...Also a standout on both the punt and kickoff coverage units, which ranked among the nation's best...Provided depth to a talented secondary as a junior...Broke into the starting lineup at the Liberty Bowl against BYU...Had fourth quarter interception in his first major bowl game, sealing the Cardinals 28-10 victory over the Cougars... Honorable mention junior college All-America choice following his sophomore season at Blinn JC...Logged seven interceptions and a pair of blocked field goals in 2000...Justice Administration major.

PERSONAL: Three-year starter in the secondary at Pinetree High School (Longview, Texas)...Two-time all-district selection in football...Picked off 12 passes as a senior, helping Pinetree to a 7-3 mark...Also earned three letters in track and field, making regionals in the 200, 4x100, long jump and triple jump.

YEAR	TEAM	GP	GS	SACKS	YDS	FF	FR	PD	INT	•	YDS
2005	STL	13	1	0.0	0	1	1	4	C)	0
2006	N/A	-	-	-	-	-	-	-			-
2007	OAK	13	0	0.0	0	0	0	2	O)	0
NFL TO	OTALS	26	1	0.0	0	1	1	4	0)	0
			F	UNT RE	TURNS			KICKOF	F RETU	JRNS	
YEAR	TEAM	NO	FC	OUNT RE	-	LG T	D NO		F RETU	IRNS LG	TD
YEAR 2005	TEAM STL	NO -			-	LG T	_				TD 1
		NO - -			-	LG T	_	O YDS	AVG	LG	
2005	STL	NO - -			-	LG T - -	_	O YDS	AVG	LG	
2005 2006	STL N/A OAK	NO - - - 0			-	LG T 0	- 3 - -	O YDS	AVG	LG	

CAREER SINGLE GAME HIGHS

Tackles: 9 (11/27/05) @ HOU

Passes Defensed: 2 (11/27/05) @ HOU



WILLIAM JOSEPH

BORN: 9/3/79 6-5 RAIDERS: 1 NFL: 5

COLLEGE: MIAMI

N.Y. Giants, 2003-07.

Signed by the Raiders as a free agent in March, 2008.

PRO: Talented, versatile defensive lineman that has played both tackle and end...Played in 55 games with 17 starts...Recorded 74 tackles (50 solo), seven sacks, two forced fumbles and six passes defensed...**2007**: Member of the Giants Super Bowl XLII Champions, but didn't play during the regular season after being placed on Injured Reserve following the first week...**2006**: Played in all 16 games with three starts at de-

fensive end...Finished with 21 tackles (13 solo), two sacks, two pass defensed and one forced fumble...(10/23) @ DAL: Notched his first sack of the season...(11/12) vs. CHI: Started at left end and had four tackles (one)...(12/10) @ CAR: Recorded one sack and forced a fumble...2005: Started 10 regular season games...Finished the season with 19 tackles (14), two sacks, three passes defensed and one fumble recovery...(9/11) vs. AZ: Had three tackles (two), one sack and one pass defensed...Broke up a pass and sacked Cardinals QB for a 9-yard loss...(11/13) vs. MIN: Logged four tackles...Played a key role in limiting the Vikings rushing game to 12 yards...(1/8/06) vs. CAR: Recorded five tackles (three) in the NFC Wild Card Game...2004: Played in 15 games with four starts...Finished the season with 25 tackles (20), two sacks and two passes defensed...(10/3) @ GB: Had one solo tackle and a defensed one pass...(10/24) vs. DET: Made his first career start at right defensive tackle...Finished with two tackles...(12/26) @ CIN: Started at right defensive tackle and finished with four solo tackles, all for no gain or losses...2003: Played in 14 games as a rookie, primarily as a reserve DT...Finished the season with six tackles, one sack and one forced fumble...(9/7) vs. STL: Recorded with one tackle, one sack and a forced fumble...Made an immediate impact in his NFL debut vs. St. Louis by sacking the Rams QB in the end zone and forcing a fumble that was recovered by the Giants for their first touchdown of the season...First round pick (25th overall) by Giants in 2003.

COLLEGE: Started all 47 games, including bowl games, in four seasons at Miami, where he was credited with 199 tackles (87 solo), 19.5 sacks, 46 tackles for losses and 75 quarterback pressures...All-Big East Conference first team selection as a senior in 2002...Started every game at left defensive tackle, recording 51 tackles (21) with five sacks for minus-35 yards...Led the team with 29 quarterback pressures and 15 stops for losses of 60 yards...Also deflected five passes...As a junior in 2001, earned third team All-America recognition by the Associated Press...Led the team in sacks (10 for 69 yards) and tackles for loss (19 for 85 yards)...His 10 sacks tied for 10th on the Miami single-season list with Kevin Patrick (1993)...Ranked fourth on the team in tackles with 59 (34) and caused four fumbles...Posted sacks in six games, including the last four in a row...Had 17 quarterback pressures...Liberal Arts major.

PERSONAL: Named All-Southeast by National Recruiting Advisor, Florida SuperPrep Top 50, Florida Times-Union Super 75, St. Petersburg Times honorable mention, Florida Class 6A All-State second team and first team All-Dade County honors at Edison (Miami, Fla.) High...Also played at defensive tackle...As a defensive end, he recorded 109 tackles, 17 sacks, 12 stops for losses, six fumbles caused and four fumbles recovered as a senior...Totaled 90 tackles and 11 sacks as a junior...Began his high school career as an offensive lineman...Brother, Carlos, was a college teammate and starting left offensive tackle for the Hurricanes.

YEAR	TEAM	GP	GS SA	CKS Y	ARDS	FF	FR
2003	NYG	14	0	1	6	1	0
2004	NYG	15	4	2	12	0	0
2005	NYG	10	10	2	14	0	1
2006	NYG	16	3	2	9	1	0
2007	NYG	0	0	0	0	0	0
NFL TO	TALS	55	17	7	41	2	1



TOMMY KELLY

93 DT

BORN: 12/27/80

6-6 300

RAIDERS: 5 NFL: 5

COLLEGE: MISSISSIPPI STATE

Signed by the Raiders as a rookie free agent in May, 2004.

PRO: Versatile, stellar defensive lineman who has started 37 of his first 49 games...Led the team in sacks as a rookie...Career totals include 13 sacks for losses of 106 yards, six forced fumbles, one fumble recovery and six passes defensed...2007: Played in seven games, starting six, before suffering season-ending injury...Recorded one sack and one pass defensed...Missed the final nine games of the season after being placed on Injured Reserve with a right knee injury...(9/9) vs. DET: Made two solo tackles...(9/16) @ DEN: Recorded six solo tackles and assisted on another...(9/23) vs. CLE: Had four solo tackles and a pass deflection...Blocked game-winning field goal attempt as time expired to preserve Oakland's first win...(9/30) @ MIA: Recorded three solo tackles and one sack...(10/14) @ SD: Recorded two solo tackles...(10/21) vs. KC: Saw time on the defensive line...Recorded six solo tackles and assisted on another...(10/28) @ TEN: Had four solo tackles and assisted on another...(11/4) vs. HOU: Placed on Injured Reserve for the remainder of the season...2006: Started all 16 games at both DT and DE, logged 3.5 sacks, forced one fumble and defensed three passes...(9/11) vs. SD: Recorded three tackles...(9/17) @ BAL: Recorded one tackle...(10/1) vs. CLE: Recorded one tackle...(10/8) @ SF: Registered four tackles...(10/15) @ DEN: Started at defensive tackle, led team with seven tackles, defensed one pass...(10/22) vs. AZ: Tallied three tackles...(10/29) vs. PIT: Collected six tackles and two sacks...(11/6) @ SEA: Recorded 10 tackles...(11/12) vs. DEN: Logged two tackles...(11/19) @ KC: Racked three tackles...(11/26) @ SD: Recorded four tackles and a half-sack...(12/3) vs. HOU: Recorded seven tackles, one sack and defensed one pass...(12/10) @ CIN: Registered six tackles...(12/17) vs. STL: Tallied four tackles...(12/23) vs. KC: Recorded three tackles...(12/31) @ NYJ: Recorded four tackles...2005: Played in all 16 games with 12 starts, eight at DE and four at DT...Recorded 46 tackles, including 36 solo stops, along with 4.5 sacks for 39 yards in losses, three forced fumbles and a pass defensed...Tied a club single-game record with a career high three sacks in Week 9 @ KC (11/6)...Began the season playing primarily at end and moving inside on passing downs, but saw increased time at DT late in the year...Also saw action on special teams...(9/8) @ NE: Recorded one solo tackle...(9/18) vs. KC: Registered three solo tackles...(9/25) @ PHI: Played at DE and recorded one solo tackle...(10/2) vs. DAL: Contributed four solo tackles...(10/16) vs. SD: Tallied three solo tackles...(10/30) @ TN: Lined up at DE and DT, registering four tackles (one solo)...(11/6) @ KC: Registered three solo tackles and a pair of forced fumbles...All three tackles were quarterback sacks, a career high...Knocked the ball out of Chiefs QBs hand on Kansas City's opening possession, setting up a field goal...Caused another fumble in the third guarter when he again got to KC QB...Third sack came on Kansas City's final drive when he dropped QB for a seven-yard loss...(11/13) vs. DEN: Made one tackle...(11/20) @ WAS: Recorded three solo tackles and assisted on another...Had one forced fumble in the first quarter which was recovered by the Raiders and set up Oakland's first score of the game...(11/27) vs. MIA: Recorded three solo tackles and assisted on another...Also assisted on a sack for a two-yard loss...(12/4) @ SD: Contributed three solo tackles...(12/11) @ NYJ: Registered four solo tackles and assisted on another...(12/18) vs. CLE: Started at DT and recorded a pair of tackles...(12/24) @ DEN: Recorded a season high seven tackles (four)...(12/31) vs. NYG: Registered one tackle and assisted on another...Sacked NY QB for a nine-yard loss...Also had one pass defensed...2004: Played in 10 games, starting three at DT...Led team with four sacks for 35 yards in losses...Three of his sacks came in the first three games of his career...Also batted down two passes, forced two fumbles and recovered another...Inactive for the first six games of the season...(10/24) vs. NO: Made his professional debut at DT and made one tackle and a two-yard sack...(10/31) @ SD: Made two tackles, one an eight-yard sack...(11/7) @ CAR: Made three tackles...Recorded his third sack in as many games, dropping Carolina QB for a 15-yard loss and forcing a fumble...(11/21) vs. SD: Made first career start at DE and recorded three tackles and one pass defensed...Also played on special teams...(11/28) @ DEN: Recorded two tackles and one pass defensed...Also played on special teams...(12/12) @ ATL: Made three tackles and played on special teams...(12/19) vs. TEN: Made two tackles...Recorded his fourth sack of the season, dropping Tennessee QB for a 10-yard loss and forcing a fumble ...(12/25) @ KC: Made four tackles...(1/2/05) vs. JAX: Recorded his first career fumble recovery...Signed by the Raiders as an undrafted rookie free agent.

COLLEGE: Played in 22 games for Mississippi State, earning 16 starts along the defensive line following his transfer from junior college...Made 82 tackles while at MSU, including 15 for loss (minus-37 yards), two of which were sacks (minus-12 yards)...As senior, made move from DT to DE...Started nine of the 11 games in which he played during his junior campaign...Totaled 32 tackles on the year, including seven for loss (minus-19 yards), one of which was a sack (minus-7 yards)...Credited with one caused fumble...Made one tackle at Memphis in the Bulldogs 29-17 victory at the Liberty Bowl...Had five tackles, including one for loss (minus-4 yards) in State's Week 8 game vs. Kentucky...Played in all 11 games, starting seven, as a sophomore...Totaled 50 tackles, including eight for loss (minus-18 yards), one of which was a sack...Played one year at Hinds (Miss.) Community College...Interdisciplinary Studies major.

PERSONAL: Played just one year of high school football at Provine High in Jackson, Miss....Two-way standout, playing both TE and DE...Selected to play in the Missis-sippi/Alabama High School All-Star Game following his senior season...During his only full season playing high school football, he made 102 total tackles, including 11 sacks.

YEAR	TEAM	GP	GS S	ACKS	YDS	FF	FR	PD	
2004	OAK	16	12	4.0	35	2	1	2	
2005	OAK	10	3	4.5	39	3	0	1	
2006	OAK	16	16	3.5	24	1	0	2	
2007	OAK	7	6	1.0	8	0	0	1	
NFL TO	TALS	49	37	13.0	106	6	1	6	

CAREER SINGLE GAME HIGHS

Tackles: 10 (11/06/06) @ SEA **Sacks**: 3 (11/6/05) @ KC

Forced Fumbles: 2 (11/6/05) @ KC Fumble Recoveries: 1 (1/2/05) vs. JAX

Passes Defensed: 1, six times, last (9/23/07) vs. CLE



SHANE LECHLER

BORN: 8/7/76 RAIDERS: 9

6-2

225

NFL: 9

COLLEGE: TEXAS A&M

Raiders 5th round pick in 2000.

PRO: Among the NFL's best punters since entering the League in 2000 and has set League and franchise records in his eight pro seasons...Three-time Pro Bowler (2001, 2004 and 2007)...Named an All-Pro in 2000, 2003 and 2004...Holds NFL record for best average per punt in a career (46.5), topping the legendary Sammy Baugh (45.1)...Holds the five best single-season punting averages in Raiders history, including a career-best 49.1 in 2007, and set a Raider record for most punting yards in a season with 4,503 in 2003...Has punted 592 times for 27,511 yards in his eight-year career...Total punting yards is the second-highest total in Raiders history, behind Ray Guy (44,493)...Had at least one punt of 50 yards or more in 33 consecutive games from Week 13 of 2003 through Week 14 of 2005, the longest such streak by any player since the AFL-NFL Merger in 1970...Two-time AFC Special Teams Player of the Week...Has played in 126 regular season games and seven postseason contests, including Super Bowl XXXVII...2007: Earned his third Pro Bowl bid by leading the NFL in punt average (49.1) and net punt average (41.1)...Registered a punt of 49 yards or more in all 16 regular season games...Punted for a career single game high 461 yards (10/21) vs. KC...Had just seven touchbacks, the fewest in his eight-year career...(9/9) vs. DET: Punted three times for 149 yards...Punted 52 yards to pin Detroit at their own 1-yard line in the first quarter...(9/16) @ DEN: Punted four times for 194 yards...Twice pinned the Broncos inside their own 10-vard line, one of which led to Gerard Warren's sack in the end zone for a safety...(9/23) vs. CLE: Punted three times for 165 yards...Had a 69yard punt in the first quarter...Downed the Browns inside their own 10-yard line with just over one minute remaining in the game...(9/30) @ MIA: Punted three times for 133 yards...Did not allow a single punt return and downed one punt inside the 20...(10/14) @ SD: Punted four times for 172 yards, including a 62-yarder...(10/21) vs. KC: Punted nine times for a career high 461 yards...Six of his punts were 50 yards or longer, including a 66-yarder...Downed three punts inside the 20...(10/28) @ TN: Punted six times for 311 yards...Downed one punt inside the 20...Booted a 70-yard punt into the end zone for a touchback...(11/4) vs. HOU: Punted two times for 126 yards...Netted 60 yards on a first quarter punt to pin Houston inside their own 20...(11/11) vs. CHI: Punted nine times for 433 yards...Pinned the Bears inside their own 20 four times...Held Bears PR Devin Hester to a 2.3 punt return average...Made a special teams tackle...(11/18) @ MIN: Punted five times for 239 yards...Landed two punts inside the Vikings 20-yard line... (11/25) @ KC: Punted four times for 169 yards...(12/2) vs. DEN: Had one punt for 63 yards...(12/9) @ GB: Punted five times for 225 yards...(12/16) vs. IND: Punted five times for 248 yards...(12/23) @ JAX: Punted six times for 297 yards...Downed three punts inside the 20...(12/30) vs. SD: Punted four times for 200 yards...2006: Played in 16 games and punted 77 times for 3,660 yards, setting a club record for average (47.5) ...(9/11) vs. SD: Punted nine times for a 46.7-yard average with a long of 58, one touchback and four inside the 20...(9/17) @ BAL: Had four punts (53.5) with a long of 61, two touchbacks and one inside the 20...(10/1) vs. CLE: Recorded six punts (48.7) with a long of 58 and three inside the 20...(10/8) @ SF: One punt of 65 yards...(10/15) @ DEN: Averaged 55.0 yards on four punts with a long of 67 and one touchback...(10/22) vs. AZ: Had three punts (45.0) with a long of 57...(10/29) vs. PIT: Punted seven times

(48.1) with a long of 53, one touchback and three inside the 20...(11/6) @ SEA: Boomed a punt 61 yards, had three touchbacks and three inside the 20...Punted 10 times (45.0)...(11/12) vs. DEN: Punted seven times (44.5) with a long of 57, two touchbacks and three inside the 20...(11/19) @ KC: Recorded three punts (44.8) with a long of 51, one touchback and one inside the 20...(11/26) @ SD: Had six punts (46.0) with a long of 59 and one touchback...(12/3) vs. HOU: Punted four times (56.8) with a long of 63 and two touchbacks...(12/10) @ CIN: Recorded two punts (51.0) with a long of 56...(12/17) vs. STL: Punted four times (42.8) with a long of 52 and two inside the 20...(12/23) vs. KC: Had two punts (39.5) with a long of 45...(12/31) @ NYJ: Punted three times (45.7) with a long of 59...2005: Played in all 16 games and punted 82 times for 3,744 yards (45.7)...Extended his streak of consecutive games with a punt of 50 yards or more to 33, surpassing Rick Tuten's mark of 30 straight games from 1993-95 with Seattle as the longest streak since the AFL-NFL Merger in 1970...Launched 34 punts of 50 yards or more and had two travel at least 60...Had his best season in terms of placement, downing a career-high 26 punts inside the opponent's 20-yard line...45.7 yards per attempt average was the second-highest in the NFL, just 0.003 yards per punt shy of the League lead...Also rushed one time for a two yards...(9/8) @ NE: Punted eight times (44.5), including two of more than 50 yards...Had three punts downed inside the New England 20-yard line...(9/18) vs. KC: Punted four times for 204 yards...Recorded an AFC-leading average of 51.0 yards...Had one punt downed inside the Kansas City 20-yard line...Boomed three punts of more than 50 yards with a long of 56...(9/25) @ PHI: Punted six times for 248 yards, putting one inside the Eagles 20yard line...Recorded a pair of 50-yard punts...(10/2) vs. DAL: Punted four times for 181 yards (45.3), including a season-high 59-yarder...Also put at least one punt inside the opponent's 20-yard line for the fourth consecutive game...(10/16) vs. SD: Averaged 47.0 yards on six punts, totaling 292 yards...Placed three punts inside San Diego's 20yard line...First punt of the game sailed 55 yards for a game-long kick, giving S Jarrod Cooper time to sprint down the field and tackle San Diego's returner and force a fumble as the ball arrived...(10/23) vs. BUF: Punted three times for 137 yards, including a game-long 54-yard kick...Averaged more than 45 yards per punt for the third consecutive game with 45.7...(10/30) @ TEN: Punted three times (52.0) with a long of 57 and downed one inside the Tennessee 20-yard line...(11/6) @ KC: Punted five times (47.0)...Extended his streak of games with a 50-plus yard punt to 29 with a 53-yarder in the first quarter...Helped limit Kansas City return specialist Dante Hall to just 6.4 yards per return...(11/13) vs. DEN: Boomed a 59-yard kick in the third quarter, matching his season long...Punted five times for 233 yards (46.6) and put two inside the 20-yard line...(11/20) @ WAS: Totaled 209 yards on five punts (41.8)...Longest kick of the day came in the first quarter, sailing 50 vards...Placed three punts inside the 20-vard line...(11/27) vs. MIA: Punted six times for 205 yards (34.3)...Longest kick of the day went 56 yards...(12/4) @ SD: Tallied 150 yards over four punts (37.5)...Had a long of 52 yards...Placed one kick inside the 20-yard line...(12/11) @ NYJ: Kicked for 116 yards on three punts (38.7)...Placed two punts inside the 20-yard line...Longest kick of the day sailed 49 yards, snapping his streak of consecutive games with a 50-plus yard punt at 33...(12/18) vs. CLE: Punted six times for 296 yards (29.3), placing two kicks inside the 20-yard line...(12/24) @ DEN: Kicked for 295 yards on five punts (59.0)...Recorded longest kick of the season with a 64-yarder in the second guarter...(12/31) vs. NYG: Punted nine times for 421 yards, both season highs, averaging 46.8 yards per kick with a long of 57...Also placed a season high four kicks inside the opponent's 20-yard line...2004: Named to the Pro Bowl for the second time after leading the NFL in punting for the second consecutive year, averaging 46.7 yards per attempt...Had a punt travel at least 50 yards in every game, booming 29 punts of 50 yards or longer...Had 10 punts of more than 60 yards...Downed 22 punts inside the opponent's 20-yard line...(9/12) @ PIT: Punted three times for 132 yards, including a 63-yarder, and had one kick downed inside the Pittsburgh 20-yard line...(9/19) vs. BUF: Punted five times (49.8) with a long of 62 yards...Had two punts downed inside the Buffalo 20-yard line...(9/26)

vs. TB: Boomed a pair of 50-yard punts and had one punt downed at the Tampa Bay 7-yard line...(10/3) @ HOU: Punted three times (48.7)...(10/10) @ IND: Punted four times (55.5), including punts of 61 and 64 yards...Landed two punts inside the Colts 20yard line...(10/17) vs. DEN: Punted seven times (47.6) and a long of 65, his fifth punt of the season of more than 60 yards...Landed one punt inside the Broncos 20-yard line...(10/24) vs. NO: Punted five times (39.0)...Landed two punts inside the New Orleans 20-yard line and had a long punt of 60 yards, his sixth of the season of at least 60 yards...(10/31) @ SD: Averaged 50.4 yards on five punts with a long of 59 and had one punt downed inside the San Diego 20-yard line...(11/7) @ CAR: Averaged a seasonhigh 55.7 yards on three punts...Boomed his seventh punt of 60-plus yards with a season long 67-yarder in the fourth quarter...Also launched a 56-yarder that landed at the Carolina 1-yard line before being downed at the three...(11/21) vs. SD: Punted six times (45.0), with a long of 57...(11/28) @ DEN: Punted six times (43.5) with a long of 57...Landed three of his six punts inside the Denver 20-yard line...(12/5) vs. KC: Punted three times (43.3)...Pinned the Kansas City offense on their own 12-yard line late in the game and boomed a 66-yarder in the third quarter, his seventh punt of over 60 yards this season...(12/12) @ ATL: Punted four times (49.3), including two of more than 50 yards...Boomed a 52-yarder in the second guarter and followed it up with a 67-yarder from the Raiders 19 to the Atlanta 14...The 67-yarder tied his season long...Landed two of his four punts inside the Atlanta 20-yard line, including one which was downed on the Falcons 10-yard line in the third quarter...(12/19) vs. TEN: Punted six times for 300 yards (50.0), with a long of 60...Boomed punts of 54, 55, 60 and 52 yards, marking the fifth game of the season in which he averaged at least 50 yards per kick...Had two punts downed inside the Tennessee 20-yard line, including pinning the Titans at their own 13-yard line with 25 seconds remaining in the game to set up a game-clinching safety...(12/25) @ KC: Punted five times (43.4) with a long of 58...Had two punts downed inside the Kansas City 20-yard line...(1/2/05) vs. JAX: Punted six times (39.7) with a long of 50...Had one punt downed inside the Jacksonville 20-yard line and no touchbacks...50-yarder in the third quarter extended his streak of consecutive games with at least one punt of 50 yards or more to 21...In the Pro Bowl, he punted twice for a 42.5-yard average, pinning both punts inside the NFC 20-yard line...2003: Had perhaps his best season as a professional...Posted career highs in attempts (96), punting yards (4,503 – led NFL) and punts downed inside the 20-yard line (27)...Boomed eight punts of more than 60 yards and two over 70... Averaged more than 50 yards per punt in six games...Named to the Associated Press All-Pro team...46.9 yards per punt was the highest average in the NFL and the 73-yarder was the NFL's longest punt of the season...96 punts tied Ray Guy (1981) for second highest total in Raider history behind Leo Araguz's 98 in 1998...(9/7) @ TEN: Punted seven times for 353 yards (50.4) with a long of 65...Placed two punts inside the 20...(9/14) vs. CIN: Punted six times for 325 yards (54.2) with two inside the 20 and a long of 61...(9/22) @ DEN: Punted eight times for 418 yards (52.3) with a long of 64 and two touchbacks...(9/28) SD: Punted six times for 284 yards (46.5)...Had a career-long 73-yarder while placing two punts inside the 20...(10/5) @ CHI: Punted three times for 166 yards (55.3) with a long of 62...(10/12) @ CLE: Punted six times for 277 yards (46.2) with a long of 59 and placed two punts inside the 20...(11/2) @ DET: Punted four times for 205 yards (51.3) with a long of 59 yards and placed one inside the 20...(11/9) vs. NYJ: Punted four times for 178 yards with a long of 55...(11/16) vs. MIN: Punted four times for 154 yards (38.5) with a long of 49 and placed three punts inside the 20...(11/23) @ KC: Punted five times for 180 yards with a long of 42 and placed three inside the opponent's 20...(11/30) vs. DEN: Punted five times for 220 yards (44.0) and placed two inside the opponent's 20 with one touchback...(12/7) @ PIT: Punted nine times for 403 yards (44.8) with a long of 61...(12/14) vs. BAL: Nine punts for 391 yards (43.4) with a long of 65...Placed two inside the 20...(12/22) vs. GB: Punted five times for 257 yards with a long of 57 to average 51.4 yards per attempt with three inside the 20 and one touchback... (12/28) @ SD: Had 424 yards on nine punts (47.1) with a long of 55...2002: Had another solid season punting

53 times for 2,251 yards (42.5) while ranking fourth in the AFC and eighth in the NFL...Had a season long punt of 70 yards while placing 18 punts inside the opponent's 20-yard line with 12 touchbacks...(9/8) vs. SEA: Inactive...(9/15) @ PIT: Inactive...(9/29) vs. TEN: Made regular season debut and punted three times for 134 yards (44.7) with a long of 57 yards...(10/6) @ BUF: Punted five times for 250 yards with a long of 70...Averaged 50 yards per punt with one inside the 20...(10/13) @ STL: Punted three times for 150 yards (50.0) for the second consecutive week...Placed one inside the 20 with a long of 56...(10/20) vs. SD: Punted four times for 181 yards (45.3), with a long of 51...(10/27) @ KC: Punted three times for 84 yards (28.0), with a long of 31, and placed one inside the 20...(11/3) vs. SF: Punted three times for 131 yards (43.7) with two inside the 20 and a long of 52 yards...(11/11) @ DEN: Punted twice for 95 yards (47.5) with a long of 55...(11/17) vs. NE: Punted three times for 113 yards with a long of 41 and placed all three inside the 20...(11/24) @ AZ: Punted five times for 211 yards (42.2) with a long of 58, one inside the 20 and one touchback...(12/2) vs. NYJ: Punted four times for 150 yards with a long of 41 and two inside the 20 and one touchback...(12/8) @ SD: Punted five times for 189 yards (37.8) with a long of 54...Placed one inside the 20 and had one touchback...Also made one tackle...(12/15) @ MIA: Punted five times for 243 yards (48.6) with a long of 61 and placed a season-high three inside the 20-yard line with one touchback...(12/22) vs. DEN: Punted six times for 244 yards (40.7) with a long of 51...Placed one inside the 20 and had three touchbacks...(12/28) vs. KC: Punted twice for 76 yards with a long of 49 and placed one inside the opponent's 20... Postseason: Played in all three playoff games...(1/12/03) vs. NYJ: Punted three times for 108 yards (36.0) with two placed inside the 20...(1/19/03) vs. TEN: Punted three times for 120 yards with a long of 46 and one punt inside the 20... Super Bowl XXXVII (1/26/03) vs. TB: Punted five times for 195 yards (39.0) with a long of 53 and two punts placed inside the 20...2001: Named to his first Pro Bowl...Punted 73 times for 3,375 yards...46.2 yards per punt average ranked first in the AFC and second in the NFL...Placed 23 of his 73 punts inside the 20-yard line...Tied for second in the AFC and third in the NFL on punts over 50 yards with 21...Finished first in the AFC and third in the NFL on punts over 60 yards with eight...(9/9) @ KC: Punted four times for 185 yards with two touchbacks and a season-high 65 yarder...(9/23) @ MIA: Punted a season-high seven times for 345 yards, another season high...(10/21) @ IND: Punted five times for 262 yards and a season-high 52.4 yards per attempt with a long of 59 yards...(10/28) @ PHI: Punted five times for 228 yards and placed four inside the Eagles 20-yard line...Also had a long of 59 yards...(11/18) vs. SD: Punted five times for 239 yards (47.8) and placed two inside the 20-yard line with a long of 63...(12/22) vs. TEN: Punted five times (45.4), putting four inside the opponent's 20...Finished the season with a 45.0 average or better in 12 of 16 games, 47.0 yards or higher in four games and 52.4 in one contest...In the Pro Bowl, punted four times for 243 yards to average 60.8 yards per attempt, the highest average among players with four attempts (Darren Bennett, 55.5 in 1996)...Had a long punt of 73 yards, breaking the record of 64 yards (Tom Wittum, 1974 and Bennett, 1996)...Named to AP's All-Pro second team, Pro Football Weekly All-AFC team, Football Digest All-Pro first team, College and Pro Football News Weekly All-Pro second team...Postseason: (1/12/02) vs. NYJ: Punted twice in the AFC Wild Card Game for 89 yards (44.5)...Had a long punt of 49 yards...(1/19/02) @ NE: Saw action in the AFC Divisional Playoff Game and tied Guy for the most punts in a Raider playoff game with nine for 352 yards...Had a long punt of 51 yards and placed one punt inside the 20-yard line...2000: Had a record-breaking rookie season by punting 65 times for 2,984 vards...Averaged 45.91 yards per punt for the second-best punting average by a rookie in NFL history (Frank Sinkwich with Detroit in 1943 averaged 45.92)...The 45.9 yards per punt ranked second in the NFL and was also a single season franchise record, breaking Guy's 45.3 per punt average (1973)...Finished first in the NFL in net average yards per punt (38.0)...Tied for second in the AFC and NFL with a 45.9 gross average per punt...Finished second in the NFL for the longest punt of the season, a 69-yarder...Tied for third in the AFC with 10 touchbacks...Tied for eighth in the AFC for inside-the-20

punts with 24...Recorded five punts of 60 yards or longer and 19 of 50 yards or longer... (9/3) vs. SD: Made NFL debut and amassed a career-high 10 punts for 424 yards with a season-high five being downed inside the opponent's 20-yard line and a long of 55 yards...(9/24) vs. CLE: Boomed six punts for 282 yards (47.0) and a season-high 69vard punt...(10/22) vs. SEA: He punted five times for 248 vards and tied a season high with a 69-yarder...(11/19) @ NO: Punted four times for 219 yards for a season-high 54.8-yard average and also placed two inside the 20-yard line to earn AFC Special Teams Player of the Week honors...(11/5) vs. KC: Filled the role of kicker, making eight kickoffs, with two going into the end zone and one touchback...He connected on all seven PATs and missed one field goal attempt...Named AFC Special Teams Player of the Week for a second time after his performance (12/10) vs. NYJ, punting seven times for 311 yards and placing four inside the opponent's 20-yard line... Was named to the 2000 AP All-Pro first team, Pro Football Weekly All-Rookie first team, College & Pro Football Newsweekly first team, The Sporting News All-Pro first team, Football News All-Rookie team, Football Digest second team and the USA Today All-Pro team...Postseason: (1/6/01) vs. MIA: Punted five times in the AFC Divisional Playoff Game for 234 yards (46.8) with a long of 54 yards and one inside the opponent's 20-yard line...(1/14/01) vs. BAL: Punting seven times in the AFC Championship Game for 315 yards (45.0)...Placed four punts inside the opponent's 20-yard line and had a long punt of 64 yards...Averaged 45.8 yards in the 2000 playoffs to rank first in team history with a minimum of 10 punts...Raiders fifth round draft pick (142nd overall) in 2000 NFL Draft.

COLLEGE: Finished college career at Texas A&M with a pair of NCAA records — career punt average (44.7) and career games with a 40-yard-plus average (37)...Two-time All-American and a three-time All-Big 12 selection as a punter...Finished his career with 268 punts for 11,977 yards...Set school and Big 12 records for career punts, yardage, career gross and net average (40.6), career 40-yard and 50-yard (10) game averages and single season gross average (46.9, 1997)...Did not have a punt blocked and did not allow a punt return for a touchdown during his career...As senior, earned first team All-America and All-Big 12 honors after averaging 46.5 yards on 60 punts...Posted 17 "coffin corner" kicks and nine fair catches...Posted nine, 40-yard-plus game averages and three, 50-yard-plus game performances...Broke his own single game punt average record with a 57.2 performance against Texas Tech...Posted a 42.7 net punt average, which beat his own school record by over a yard...Gross average of 46.5 was No. 2 in school history behind his 46.9 effort in 1997...Also handled the kickoff duties and was the holder on placements before taking over the place kicker job for the final two games of the season...Connected on six of eight extra points and on his lone field goal attempt...In 1998, was first team All-Big 12 selection at punter for the second straight year after averaging 43.6 yards per boot and recording 21 "coffin corner" punts...Also named first team All-American...His net punt average was 39.2, while his 43.6 gross average was the No. 3 single season effort in A&M history behind his 1997 average of 47...Had single game averages over 50 yards against Louisiana Tech and Southern Mississippi...Threw a touchdown pass on a fake field goal against Texas Tech...As sophomore, earned All-Big 12 honors and All-America mention after averaging 47.0 yards per punt...His 1997 average shattered the A&M record of 43.8 set by David Davis in 1992...His season net average was 41.3, which broke the school record of 40.1...Had three games with a 50-yard plus average...Booted 50-yard-plus punts in 10 of 12 contests...Earned Big 12 Special Teams Player of the Week honors after averaging 44.0 yards on six punts in the rain vs. Texas...In 1996 as redshirt freshman, earned Freshman All-America honors from The Sporting News after averaging an A&M freshman record 42.7 yards per boot on 72 punts... Average ranked No. 29 nationally and was the top average by a freshman...Set a single game school record by averaging 54.7 yards per punt against Iowa State, including a pair of crucial 70-yarders...Had 50-yard plus punts in nine of 12 contests...Saw action at quarterback but did not throw a pass...History major.

PERSONAL: As starting quarterback, punter and place kicker, led East Bernard High in hometown of Sealy, Texas to a 12-2 record and the quarterfinals of the playoffs...Completed 87 of 101 (86.1 percent) passes for 1,640 yards and 11 touchdowns...Passed for nearly 5,000 yards and averaged 41.6 yards as a punter and had punts of 85 and 78 yards...Also lettered in baseball and basketball...Father played football while his mother played basketball at Baylor...Married, wife Erin was an All-American volleyball player at Texas A&M.

TCAG5 /-												
						PUNT	ING					
YEAR	TEAM	G	NO	YDS	AVG	RET	YDS	NET	ТВ	IN 20	LG	ВК
2000	OAK	16	65	2984	45.9	30	279	38.0	10	24	69	1
2001	OAK	16	73	3375	46.2	34	502	35.6	12	23	65	1
2002	OAK	14	53	2251	42.5	18	276	32.7	12	18	70	0
2003	OAK	16	96	4503	46.9*	52	669	37.2	13	27	73	0
2004	OAK	16	73	3409	46.7*	35	413	37.2	14	22	67	0
2005	OAK	16	82	3744	45.7	39	460	37.9	9	26	64	0
2006	OAK	16	77	3660	47.5	34	437	36.4	19	19	67	1
2007	OAK	16	73	3585	49.1*	40	445	41.1*	7	25	70	0
NFL TO	OTALS	126	592	27511	46.5**	282	3481	37.3	96	184	73	3
*Led th	ne NFL **	NFL R	ecord									
				200	7 GAM	E-BY G	AME ST	ATISTIC	cs			
						PUN	TING					
	OPPON	IENT		N	O Y	DS .	AVG	ТВ	I 20	LG	BLK	
	9/9 DET				3 1	49	49.7	0	1	52	0	
	9/16 @	DEN			4 1	94	48.5	0	3	51	0	
	9/23 CLI	E			3 1	65	55	1	1	69	0	
	9/30 @	MIA			3 1	33	44.3	0	1	49	0	
	10/14@) SD			4 1	72	43	0	0	62	0	
	10/21 K	С			9 4	61	51.2	0	3	66	0	
	10/28 @) TEN			6 3	11	51.8	1	1	70	0	
	11/4 HO	U			2 1	26	63	0	1	64	0	
	11/11 C	HI				33	48.1	0	4	59	0	
	11/18@	MIN (5 2	39	47.8	1	2	69	0	
	11/25 @) KC					42.3	1	1	49	0	
	12/2 DE					63	63	0	0	63	0	
	12/9 @					25	45	1	1	56	0	
	12/16 IN						49.6	1	2	57	0	
	12/23 @						49.5	0	3	70	0	
	12/30 SI	D			4 2	200	50	1	1	58	0	

CAREER SINGLE GAME HIGHS

Punts: 10, twice, last (11/6/06) @ SEA **Punting Yards:** 461 (10/21/07) vs. KC **Longest Punt:** 73 (9/28/03) vs. SD

Punts Inside 20-yard line: 5 (9/3/00) vs. SD Punts Blocked: 1, twice, last (1/6/02) vs. NYJ



JOHN MADSEN

85TE

BORN: 5/9/83 RAIDERS: 3

6-5 240

NFL: 3

COLLEGE: UTAH

Signed by Raiders as free agent in April, 2006.

PRO: Athletic performer who was converted from wide receiver to tight end after entering NFL...2007: Played in all 16 games, starting three (10/14) @ SD, (11/18) @ MIN and (12/2) vs. DEN...Caught eight passes for 102 yards and one touchdown...(9/9) vs. DET: Played TE and caught two passes for 10 vards...(9/23) vs. CLE: Had three receptions for 61 yards...His 39-yard reception set the Raiders up inside the Browns red zone...Caught two passes for 22 yards on the team's 15-play, 80-yard touchdown drive...(11/18) @ MIN: Capped off a five-play, 67-yard drive with a 10-yard touchdown reception...(11/25) @ KC: Recorded one special teams tackle...(12/30) vs. SD: Caught two passes for 21 yards...2006: Inactive for the first game, but played in the final 15...Caught 11 passes for 146 yards with long of 57 yards and a score...(10/8) @ SF: Caught his first NFL pass for 13 yards...(10/15) @ DEN: Caught one ball for five yards...(11/6) @ SEA: Recorded one special teams tackle...(11/12) vs. DEN: Caught one ball for 25 yards...(11/19) @ KC: Started his first career game at TE...(11/26) @ SD: Caught three balls for 69 yards and first career touchdown...(12/3) vs. HOU: Caught one ball for eight yards...(12/10) @ CIN: Had two receptions for 12 yards...(12/17) vs. STL: Caught one ball for seven yards...(12/23) vs. KC: Started at TE, saw action on special teams...(12/31) @ NYJ: Caught one pass for seven yards.

COLLEGE: Three-year letterman...As a senior, had 55 catches for 672 yards and six touchdowns in nine starts...As a junior, played in all 12 games, started nine, and had 27 catches for 377 vards and five touchdowns...Hauled in career-long 58-vard reception vs. San Diego State...Played in all 12 games as a sophomore and started against Colorado State and San Diego State...Played football at Snow College in 2002, which was ranked 16th in the nation... Economics major.

PERSONAL: Did not play high school football...Lettered in baseball and basketball at Hunter High School in West Valley City, Utah.

			RECE	IVING				
YEAR	TEAM	GP	GS	NO	YDS	AVG	LG	TD
2006	OAK	15	1	11	146	13.3	57	1
2007	OAK	16	3	8	102	12.8	39	1
NFL TO	ΓALS	31	4	19	248	13.1	57	2

CAREER SINGLE GAME HIGHS

Receptions: 1, twice, last (9/23/07) vs. CLE Receiving Yards: 69 (11/29/06) @ SD Longest Reception: 57 (11/29/06) @ SD Receiving Touchdowns: 1(11/18/07) @ MIN



CHRIS McFOY

200

BORN: 8/14/83

6-1

NFL: 2

RAIDERS: 2: COLLEGE: SOUTHERN CALIFORNIA

Signed by Raiders as a rookie free agent in 2007.

PRO: Made active roster after signing with Raiders as undrafted rookie free agent in 2007...2007: Had one reception for 19 yards...Spent most of the season on the practice squad...Signed to the roster for the final three games of the season...(12/16) vs. IND: Saw time at WR...(12/23) @ JAX: Saw time at WR...Had one reception for 19 yards.

COLLEGE: Caught 17 passes for 192 yards (10.7 avg.) with two touchdowns and a long of 23 yards as a senior at University of Southern California...As a junior, had 17 catches for 172 yards (10.1) and two carries off reverses for seven yards...As a sophomore, appeared in 12 games (starting first nine), had 21 receptions for 272 yards (13.0)...Reserve wide receiver as a redshirt freshman in 2003...Economics major.

PERSONAL: Super Prep All-American, All-CIF Southern Section first team and All-CIF Division II first team pick as a senior wide receiver at Chino (Calif.) High...Had 47 receptions for 820 yards (17.4) and five TDs in 2001 and added 110 yards on eight carries (18.8) with two scores...As a junior in 2000, he made All-CIF Division II first team, all-area and all-league while catching 43 passes for 750 yards (17.4) and seven TDs.

			RECE	IVING					
YEAR	TEAM	GP	GS	NO	YDS	AVG	LG	TD	
2007	OAK	3	0	1	19	19.0	19	0	
NFL TO	TALS	3	0	1	19	19.0	19	0	



PAUL McQUISTAN

BORN: 4/30/83 RAIDERS: 3

6-6 NFL: 3

COLLEGE: WEBER STATE

Raiders 3rd round pick in 2006.

PRO: Versatile young offensive lineman who gained valuable starting experience in his first two NFL seasons...2007: Started the final six games and saw time on special teams...The Raiders had a 100-yard rusher in four of his six starts...(11/18) @ MIN: Saw time on the offensive line and on special teams...Recovered the ball after Minnesota player fumbled...(11/25) @ KC: Blocked for an eight-play, 65-yard touchdown drive...Sealed the right side on RB Justin Fargas' eventual game-winning 14-vard touchdown run to cap off a three-play, 77-yard drive...(12/2) vs. DEN: Blocked for four Raider touchdown drives including the team's 10-play, 83-yard opening drive...Helped create a hole on the right side for Fargas' 5-yard touchdown plunge...Part of an offensive line unit that allowed no sacks...(12/9) @ GB: Blocked for a four-play, 67-yard touchdown

drive that was capped off by WR Jerry Porter's touchdown reception...Was part of an offensive line unit that allowed no sacks...(12/16) vs. IND: Blocked for a 20-play, 99-yard touchdown drive and a 13-play, 60-yard touchdown drive...Helped create a hole on the right side for Fargas' 2-yard touchdown run...Part of an offensive line that allowed no sacks...(12/23) @ JAX: Helped lead the way for RB Dominic Rhodes' 115 rushing yards...(12/30) vs. SD: Helped lead the way for Rhodes' 122 rushing yards...2006: Started six games — two at RG and four at LG — as a rookie...Started at RG (9/11) vs. SD and (9/17) @ BAL...Saw action and G and on special teams (10/1) vs. CLE, (10/8) @ SF and (10/15) @ DEN...Started at LG in the final four games: (12/10) @ CIN, (12/17) vs. STL, (12/23) vs. KC and (12/31) @ NYJ...Selected by the Raiders in the third round (69th overall) of the 2006 NFL Draft.

COLLEGE: Started his final 42 games at LT...As a senior in 2005, American Football Coaches Association, Sports Network and The NFL Draft Report All-American first team selection...All-Big Sky Conference first team choice...Started all year at left offensive tackle, helping the offense average 372.8 yards per game, an improvement of 65.2 yards from the previous season...Credited with 60 knockdowns and eight touchdown-resulting blocks...All-Big Sky honorable mention in 2004, helping the offense average 307.6 yards per game...Started all year at left tackle as a junior and made 44 knockdowns with five touchdown-resulting blocks...As a sophomore, All-Big Sky Conference honorable mention...Started every game at left offensive tackle, helping the team lead the conference in rushing yards per game (203.2) and rank fourth in total offense (372.9)...Helped TB Nick Chournos rush for a WSU season-best 1,649 yards...Took over left tackle duties in the season's third game as redshirt freshman...Part of an offensive line that allowed only 26 sacks as the team averaged 358.8 yards per game...Geography major.

PERSONAL: Attended Lebanon (Ore.) High School...Second team All-Valley League selection as an offensive lineman...Added all-league honorable mention as a defensive lineman...Twin brother, Pat, was a teammate at Weber State (2001-05), starting along-side Paul at left offensive guard...His brother was selected in 2006 NFL Draft by Dallas in the seventh round.



ZACH MILLER

80TE

BORN: 12/11/85 RAIDERS: 2 6-5

NDERS: 2 NFL: 2

COLLEGE: ARIZONA STATE

Raiders 2nd round pick in 2007.

PRO: Major contributor to Oakland in first NFL season...2007: Had 44 receptions for 444 yards and three touchdowns to lead all NFL rookie tight ends...Set a Raiders rookie tight end record with 44 receptions...Caught a season-high eight passes for 84 yards in the final game of the season, which was QB JaMarcus Russell's first career start...Started all 16 games as a rookie...(9/9) vs. DET: Caught three passes for 23 yards...(9/16) @ DEN: Caught three passes for 18 yards...(9/23) vs. CLE: Had one reception for 13 yards...(9/30) @ MIA: Started at TE...(10/14) @ SD: Caught three passes for 17 yards...Capped off a 17-play, 60-yard scoring drive with a 1-yard touchdown reception, his first NFL TD...(10/21) vs. KC: Caught four passes for 48 yards...(10/28) @ TEN: Had two catches for 19 yards...(11/4) vs. HOU: Caught one pass for three yards...(11/11) vs. CHI: Caught four passes for 43 yards...(11/18) @ MIN: Caught three passes for 33 yards...(11/25) @ KC: Had four receptions for 38 yards...Had a key 28-

yard reception on the team's three-play, 77-yard touchdown drive...(12/2) vs. DEN: Caught three passes for a team-high 58 yards...(12/9) @ GB: Caught one pass for eight yards...(12/16) vs. IND: Caught one pass for 12 yards...(12/23) @ JAX: Had three receptions for 27 yards...Capped off a 12-play, 70-yard drive with a 2-yard touchdown reception...(12/30) vs. SD: Had a game-high eight receptions for 84 yards...Caught three passes for 29 yards on a 5-play, 37-yard drive to set up K Sebastian Janikowski's 53-yard field goal at the end of the first half...Selected in second round (38th overall) of 2007 NFL Draft.

COLLEGE: His 144 receptions rank sixth in ASU history and are a school career record for tight ends...His 1,512 yards rank second on the ASU all-time list for tight ends...His 14 touchdown catches surpassed the old school career record for tight ends (11)...Caught 56 passes in 2004, the 11th-best season total in school history and a school single-season record for tight ends, topping the old mark of 55...Those 56 grabs also set a school single-season record for freshmen...His 50 receptions in 2006 rank third on ASU's single-season record chart for tight ends...Only tight end to catch 50 or more passes twice in a career...His 552 yards receiving in 2004 rank seventh on the school's tight end single-season record list...Caught at least one pass in 33 of his 35 games...Had at least five receptions in 14 of those games...One of only three players in the Pac-10 Conference to be named first team All-Pac-10 and first team Academic All-Pac-10 in 2006...Became Arizona State's first consensus All-American since 2002 and the team's 16th in 2006...Started all 35 games in which he played at ASU during the 2004-06 seasons...As a junior, made first team All-American...John Mackey Award Finalist...ESPN Academic All-American selection... First team All-Pac 10...Academic All-Pac-10 and ESPN Academic All-District VIII...Started 13 games at tight end...ASU's Most Valuable Offensive Player of the Year and also earned Cecil Abono Team Captain and Pat Tillman Valor Awards...Led all Pac-10 tight ends with 50 catches for 484 yards (9.7 avg.) and four TDs...Caught at least one pass in every game and made four or more receptions in nine...Also recorded three tackles (two solos)...Of the 78 passes targeted to Miller, six were deflected...Fumbled twice and was penalized twice for a false start...38 of his receptions produced first downs, as he converted 18 of 32 third down plays and two of four fourth downs...Six of his catches were good for 20 yards or longer...Caught four of seven passes thrown to him inside the red zone...In his sophomore season, he was named All-Pac 10 honorable mention and second team All-Academic Pac-10 (3.75 GPA)...Started 10 games and had 38 catches for 476 yards (12.5) and four touchdowns...Third on the team in receptions and fifth in receiving yards...Became the second Sun Devil to be named the Pac-10 Freshman of the Year...Shattered ASU's freshman receiving records and broke ASU's single-season record for receptions by a tight end...His 56 catches tied him for the most in the nation by a tight end and ranked ninth in the ASU overall record book for receptions in a season.

PERSONAL: At Desert Vista High School in Phoenix, was unanimous selection as the No. 1 tight end prospect in the nation...USA Today first team All-American tight end and played in the U.S. Army All-American Bowl High School All-Star Game...Arizona Gatorade Player of the Year in 2003...Named the Phoenix Metro Magazine Player of the Year...Had 47 catches for 790 yards and six touchdowns as a senior...Also added 134 tackles on defense, 11 sacks and one interception as a linebacker...Won the Larry Gordon Award, presented annually to the state's best linebacker and the Henry Stanton Award as the state's top receiver...Amassed 27 receptions for 520 yards and six touchdowns as a junior...On defense, accumulated 102 tackles, 16 tackles for loss and 11 sacks...As a sophomore, made Student Sports Magazine Sophomore All-America tight end...Was third team all-state by the Arizona Republic...Made All-Central Region second team at tight end as a freshman...Earned four letters in football and three in track and field...Set the school discus record and was the shot put regional champion in 2004...Also earned all-city honors in discus in 2004...Finished third in the state in discus in 2003...Brother, Brent, also played for Arizona State and shared tight end duties with Zach in 2006.

			RECE	IVING				
YEAR	TEAM	GP	GS	NO	YDS	AVG	LG	TD
2007	OAK	16	16	44	444	10.1	28	3
NFL TO	ΓALS	16	16	44	444	10.1	28	3

CAREER SINGLE GAME HIGHS

Receptions: 8 (12/30/07) vs. SD Receiving Yards: 84 (12/30/07) vs. SD

Receiving Touchdowns: 1, three times, last (12/23/07) @ JAX

Longest Reception: 28 (11/25/07) @ KC



CHRIS MORRIS

BORN: 2/22/83 6-4 **RAIDERS: 3** NFL: 3

COLLEGE: MICHIGAN STATE

Raiders 7th round draft choice in 2006.

PRO: Promising, versatile young offensive lineman who has gained valuable NFL experience...2007: Saw time on special teams and as a reserve offensive lineman in 10 games...Inactive or DNP in six games...(9/23) vs. CLE: Saw time at LG while Robert Gallery was sidelined with an injury...2006: (12/10) @ CIN: Signed to active roster from practice squad, saw action as long snapper on punts...Selected by the Raiders in the seventh round (214th overall) of the 2006 NFL Draft.

COLLEGE: Three-year starter for the Spartans...Recorded 186 career knockdown blocks and allowed only one sack over his final two college seasons...Four-time Academic All-District IV selection...As a senior, helped Michigan State rank fifth in the nation in total offense in 2005, gaining 497.27 yards per game...Honorable mention All-Big Ten selection as a junior...Started all 12 games at center in 2004, scoring 90 percent or better in 11 contests...Produced a career-best 80 pancake blocks and was mainstay on an offensive line that helped produce a rushing attack that ranked second in the Big Ten and No. 10 in the NCAA, averaging 238.5 yards per game...Did not allow a sack in nearly 400 passing plays...Posted a 96 percent grade vs. Hawaii in the season finale, including six pancakes, as the Spartans gained 598 total yards...Graded 98 percent vs. Wisconsin, including nine pancakes, while helping MSU amass 430 yards on the ground...Scored 96 percent vs. Michigan, including a career-best 15 pancakes, as the Spartans rushed for 368 yards and four touchdowns...Graded 98 percent against Minnesota, Iowa and Central Michigan...Played a near-perfect game vs. Illinois, grading out 99 percent with nine pancakes...Also produced double-digit pancakes vs. Indiana (11)...Also saw action on special teams as the short snapper...Started all 13 games at center in 2003...Graded out 90 percent or better in 10 of 12 regular season games... Ranked second on the team in pancake blocks with 46...Produced his top grade of the 2003 season vs. Illinois, scoring 98 percent while recording seven pancakes ... Graded 96 percent vs. Penn State, including three knockdowns...Scored 95 percent vs. Notre Dame (seven pancakes), Minnesota and Michigan...Saw action in the first nine games of the 2002 season and played 86.5 minutes as a redshirt freshman... Graded out 90 percent or better in all nine games...Produced a perfect score (100 percent) vs. Notre Dame...Also posted high marks vs. Michigan and Eastern Michigan, scoring 97 percent in each game...Credited with 11 pancakes, including three vs. lowa and Northwestern...Finance major.

PERSONAL: Three-year starter at center and defensive tackle at Bedford Senior High School in Temperance, Mich....PrepStar All-American, first team all-state selection... Recorded 42 tackles as a senior, including nine for losses with five sacks ... Ranked among the Midwest's top 80 prospects (No. 79)...Rated among the state's top players by The Detroit News (No. 11). Detroit Free Press (No. 17) and Lansing State Journal (No. 21)...Two-year starter on the basketball team.



KIRK MORRISON 52 LB

BORN: 2/19/82 RAIDERS: 4

6-2 NFL: 4

COLLEGE: SAN DIEGO STATE

Raiders 3rd round pick in 2005.

PRO: Productive linebacker who's been in starting lineup since NFL rookie season...Racked up 357 tackles, six interceptions, 15 passes defensed, two sacks, four fumble recoveries and a touchdown in first three NFL seasons...Was one of the NFL's most productive rookies in 2005...2007: Started in every game at MLB for the second straight season...Led the team with 119 tackles...Also added 10 passes defensed, four interceptions and one sack...Had an interception in each of the first three games of the season...(9/9) vs. DET: Led the team with nine solo tackles...Made a key interception in the end zone to halt Detroit's scoring attempt in the first quarter...Also had two passes defensed...(9/16) @ DEN: Intercepted pass in the second quarter...Recorded five solo tackles and assisted on two others...Had two passes defensed...Recorded one special teams tackle...(9/23) vs. CLE: Intercepted a pass and returned it 45 yards to set up a K Sebastian Janikowski field goal...Recorded two solo tackles, two assists and two passes defensed...(9/30) @ MIA: Had four solo tackles...(10/14) @ SD: Had seven solo tackles and assisted on another...(10/21) vs. KC: Recorded six solo tackles and a pass defensed...(10/28) @ TEN: Recorded eight solo tackles and assisted on four others for a team-leading 12 combined tackles...(11/4) vs. HOU: Had seven solo tackles. assisted on another and had a pass defensed...(11/11) vs. CHI: Recorded seven solo tackles and two assists...Sacked Bears QB for an 8-yard loss...(11/18) @ MIN: Recorded eight solo tackles and two assists...Recovered a fumble that led to a Janikowski field goal...(11/25) @ KC: Had a game-high 10 solo and 11 combined tackles...Stopped Chiefs RB on a crucial fourth-and-one late in the fourth quarter...(12/2) vs. DEN: Recorded seven solo tackles and three assists...(12/9) @ GB: Had four solo tackles and three assists...(12/16) vs. IND: Recorded three solo tackles and a pass defensed...(12/23) @ JAX: Recorded one solo tackle and assisted on another...Halted a Jaguars drive by intercepting pass in the end zone and returned it 36 yards...(12/30) vs. SD: Had a team-high seven solo tackles and assisted on two...2006: Started all 16 games at MLB...Led team with 122 tackles, also contributed five special teams tackles...(9/11) vs. SD: Led team with nine tackles...(9/17) @ BAL: Registered seven tackles and first career interception...(10/1) vs. CLE: Logged nine tackles...(10/8) @ SF: Recorded 10 tackles...(10/15) @ DEN: Had four tackles...(10/22) vs. AZ: Had five stops...(10/29) vs. PIT: Was highly active with nine tackles, one interception, had two passes defensed...Also broke up a pass on fourth-and-goal to seal the Raiders victory...(11/6) @ SEA: Led team with 11 tackles...(11/12) vs. DEN: Registered eight tackles...(11/19) @ KC: Had five tackles...(11/26) @ SD: Contributed with six tackles...(12/3) vs. HOU: Had six tackles and recovered a fumble and returned it 35 yards for a touchdown for first career score...(12/10) @ CIN: Led the team with 13 tack-

les...(12/17) vs. STL: Recorded six tackles and first career sack...(12/23) vs. KC: Logged seven tackles...(12/31) @ NYJ: had seven tackles...2005: Saw action in all 16 games. starting the final 15 at LB...Finished second on the team with 112 tackles, including 87 solo stops...Led all rookie defenders in tackles...Tallied 10 or more tackles in four games and led or tied for the team lead in seven contests...Also notched two passes defensed and a pair of fumble recoveries...Contributor on special teams and recorded seven tackles as a part of the kick and punt coverage units...(9/8) @ NE: Played at LB in NFL debut and registered a game high 10 tackles, including six solo stops...(9/18) vs. KC: Made his first NFL start at LB when team opened in the "nickel" package, registering seven solo tackles and assisted on three others...Also had one stop on special teams...(9/25) @ PHI: Tied for the team lead with eight tackles, including seven solo stops, and one pass defensed...(10/2) vs. DAL: Recorded two solo tackles and assisted on five others...(10/16) vs. SD: Led the defense in tackles with eight solo stops...(10/23) vs. BUF: Led the defense in total tackles for the second consecutive game with seven. three solo, and assisting on four others...Also recovered one fumble...(10/30) @ TEN: Recorded seven tackles (four solos)...(11/6) @ KC: Turned in two tackles (one)...Also had one special teams tackle...(11/13) vs. DEN: Led the defense in tackles with a season high 12 (11)...Also had one pass defensed...(11/20) @ WAS: Had three tackles, all solo...(11/27) vs. MIA: Recorded five solo tackles...Also had one fumble recovery in the fourth quarter...(12/4) @ SD: Led defense with 11 solo tackles, tving his career high (set 11/13 vs. DEN)...Also had one tackle on special teams...(12/11) @ NYJ: Registered six solo tackles and assisting on two others...(12/18) vs. CLE: Contributed four solo tackles...(12/24) @ DEN: Registered five solo tackles...(12/31) vs. NYG: Contributed five total tackles, four of them solo...Also had one tackle on special teams...Selected in the third round (78th overall) by the Raiders in the 2005 NFL Draft.

COLLEGE: Became the first two-time All-American at SDSU since Marshall Faulk (1991-93)...Four-time All-Mountain West Conference selection and two-time MWC Defensive Player of the Year...Played in 47 games, starting the final 43...Finished his career with 396 tackles (241 solos), ranking second on the school's all-time tackle list...Also recorded 9.5 sacks for minus-54 yards and 40 stops for losses of 113 yards...Recovered 10 fumbles, caused eight others, intercepted six passes and had 11 pass deflections...Named a second team All-American by The Sporting News as a senior in 2004...All-Mountain West Conference first team choice for the third straight year, adding MWC Co-Defensive Player of the Year honors...Semifinalist for the Butkus Award, given to the nation's top linebacker...Also nominated for the Bronko Nagurski Trophy (nation's most outstanding defensive player), Lombardi Award (outstanding lineman), Bednarik Award (nation's outstanding defensive player) and Lott Trophy (nation's defensive impact player of the year)...Two-time MWC Defensive Player of the Week (vs. Colorado State and Air Force)...Ranked second in the conference with 115 tackles (72), including nine stops for losses of 18 yards...Recovered three fumbles and caused another...Had a 14-yard interception return and two pass deflections...First team All-American selection by College Football News following junior season in 2003...All-MWC first team pick and named MWC Defensive Player of the Year by the conference's coaches and media...Ranked second on the team with 115 tackles (70), including 3.5 sacks for minus-22 yards and 17 stops for losses of 44 yards while starting every game at middle linebacker...Caused four fumbles and recovered two others...Had one interception and three pass deflections...All-MWC first team as a sophomore in 2002 and named the team's Defensive Player of the Year after leading the team with 97 tackles (60), including three sacks for minus-15 yards and nine stops for losses of 27 yards...Recovered five fumbles and caused two others...Intercepted three passes for 91 yards in returns and a touchdown...Also deflected three passes...Earned Freshman All-American accolades from The Sporting News and All-MWC honorable mention after moving into the starting lineup at middle linebacker for the final seven contests as redshirt freshman...Finished with 69 tackles (39), three sacks for minus-17 yards and five stops for losses of 24 yards...Caused a fumble, intercepted a pass and had three pass deflections...Criminal Justice maior.

PERSONAL: Oakland native who attended Oakland's Bishop O'Dowd High School and played for 1999 National Coach of the Year Paul Perenon...Named to the Oakland Tribune, Contra Costa Times and San Francisco Examiner first team defenses...An ANG Newspapers first team "1999 Best of the Bay" selection...Hayward Area Athletic League's Defensive Player of the Year and two-time HAAL first teamer...Registered a team-high 98 tackles with four sacks, two interceptions and a pair of fumble recoveries as a linebacker and totaled 583 yards and 10 touchdowns at running back in 1999...Led the Dragons to back-to-back (1997-98) NorCal Section 3A and HAAL Championships...Also competed in track.

YEAR	TEAM	GP	GS S	ACKS	YDS	INT	FF	FR	
2005	OAK	16	15	0.0	0	0	0	2	
2006	OAK	16	16	1.0	7	2	1	1	
2007	OAK	16	16	1.0	8	4	0	1	
NFL TO	TALS	48	47	2.0	15	6	1	4	

CAREER SINGLE GAME HIGHS

Tackles: 14 (12/10/06) vs. CIN

Passes Defensed: 2, four times, last (9/23/07) vs. CLE Fumble Recovery: 1, four times, last (11/18/07) @ MIN



OREN O'NEAL

BORN: 9/8/83 5-11
RAIDERS: 2 NFL: 2
COLLEGE: ARKANSAS STATE

Raiders 6th round pick in 2007.



PRO: Earned roster spot and playing time as a rookie in 2007...2007: Played in 14 games as a rookie...Saw action at fullback and on special teams...Caught one pass for 1 yard...Made three special teams tackles...(10/21) vs. KC: Recorded one special teams tackle...(10/28) @ TEN: Caught one pass for 1 yard...(11/25) @ KC: Helped block for RB Justin Fargas' 139 rushing yards...Recorded one special teams tackle...(12/2) vs. DEN: Helped block for Fargas' 146 rushing yards...(12/23) @ JAX: Helped lead the way for RB Dominic Rhodes' 115 rushing yards...Recorded one special teams tackle...Drafted by Raiders in the sixth round (175th overall) of the 2007 NFL Draft.

COLLEGE: Started 41 games at Arkansas State after making the team as a walk-on...Posted 289 rushing yards as a fullback...Received a sixth year of eligibility after successfully appealing to the NCAA due to a medical condition suffered as a fresh-man...Named the national Walk-On of the Year among all Division I-A players...As a senior, started nine games at fullback...Finished with 59 yards on eight carries (7.4 avg.) and caught three passes for 16 yards (5.3)...Started all 12 games as a junior...Collected 34 yards with two touchdowns on 13 carries (2.6)...Snared four passes for 47 yards (11.8) and a score...Also recorded three tackles (two solos)...Gained a career high 146 yards on 25 carries (5.8) and caught six passes for 20 yards (3.3) and two touchdowns...Returned to football as a redshirt sophomore, starting 10

games...Finished with 11 carries for 42 yards (3.8) and two touchdowns...Caught four passes for 39 yards (9.8)...Sat out first two seasons for medical reasons...Industrial Technology major.

PERSONAL: At Stuttgart (Ark.) High School, lettered three times in football at linebacker on football team...Named all-conference as a junior and senior...Also lettered in track and field.

			F	RUSHING	i			F	RECEIVI	NG	
YEAR	TEAM	ATT	YDS	AVG	LG	TD	NO	YDS	AVG	LG	TD
2007	OAK	0	0	0.0	0	0	1	1	1.0	1	0
NFL TO	DTALS	0	0	0.0	0	0	1	1	1.0	1	0



RICHARDSON 98 DE

BORN: 1/27/84 RAIDERS: 2

6-6

NFL: 2

COLLEGE: OHIO STATE

Raiders 5th round pick in 2007.

PRO: Young defensive lineman who saw valuable action and started games in first year...2007: Played in all 16 games as a rookie...Started 11 games at RE and had 33 tackles and one sack...(9/9) vs. DET: Saw time at DE...(9/16) @ DEN: Deflected pass which led to LB Thomas Howard's 44-yard interception return for a touchdown in the fourth quarter...Also had a solo tackle and assisted on two others...(9/23) vs. CLE: Assisted on three tackles...(9/30) @ MIA: Made two solo tackles...(10/14) @ SD: Started at DT...Had two solo tackles...(10/21) vs. KC: Recorded one solo tackle...(10/28) @ TEN: Had two solo tackles...(11/4) vs. HOU: Recorded three solo tackles...Blocked Texans 40-yard field goal attempt in the third quarter...(11/11) vs. CHI: Assisted on two solo tackles...(11/18) @ MIN: Recorded one solo tackle...(11/25) @ KC: Had four solo tackles...(12/2) vs. DEN: Had two solo tackles...Recorded his first career sack for an 8-yard loss...(12/9) @ GB: (12/16) vs. IND: Recorded two solo tackles...(12/23) @ JAX: Had two solo tackles...(12/30) vs. SD: Recorded three solo tackles and assisted on another...Fifth round selection (138th overall) by Oakland in the 2007 NFL Draft.

COLLEGE: Played in 39 games at Ohio State and registered 52 tackles (28 solos) with seven sacks for minus-39 yards, 12.5 stops for losses of 52 yards and three quarterback pressures...Caused and recovered a fumble while also deflecting nine passes...Started all 13 games as a senior at left defensive end... Recorded 25 tackles (15) with four sacks for minus-17 yards and 8.5 stops for losses of 26 yards...Credited with two quarterback pressures and recovered one fumble...Led the team's down linemen with seven pass deflections...As a junior, played in 12 games as a reserve left defensive end...Managed 11 tackles (five) with two sacks for minus-10 yards, adding two pass deflections and a forced fumble...As a sophomore, started the first six games at weak side (right) defensive end, appearing in nine contests...Recorded 15 tackles (eight) with a 12-yard sack, two stops for losses of 16 yards and a quarterback pressure...Saw action in five games as a redshirt freshman, making one assisted tackle... African-American Studies major.

PERSONAL: First team All-Ohio selection as a senior after leading Dublin Scioto High School to a 10-2 record...Of his 73 tackles that year, 43 were from behind the line of scrimmage...Also played tight end and led the conference in touchdown receptions as a senior...Lettered in basketball for three seasons and averaged seven blocks per game as a senior, earning All-District honors...Father played college football at Tiffin University while his mother played rugby at Ohio State.

YEAR TE	M GP	GS S	SACKS	YDS	FF	FR
2007 OA	16	11	1	8	0	0
NFL TOTALS	16	11	1	8	0	0

CAREER SINGLE GAME HIGHS

Tackles: 4, twice, last (12/30/07) vs. SD

Sacks: 1 (12/2/07) vs. DEN Sack Yards: 8 (12/2/07) vs. DEN



STANFORD **ROUTT**

26 CB

BORN: 7/26/83 RAIDERS: 4

6-1

NFL: 4

COLLEGE: HOUSTON

Raiders 2nd round pick in 2005.

PRO: Talented performer with world-class speed who's been a key contributor in the defensive backfield and on special teams for the Silver and Black...2007: Played in all 16 games, started the last 14...Set career highs with 42 tackles, seven passes defensed and three interceptions...(9/9) vs. DET: Made a crucial interception and returned it 31 yards to set up the Raiders four-play, 27-yard touchdown drive...Had one solo tackle...(9/16) @ DEN: Recorded two solo tackles...(9/23) vs. CLE: Recorded one solo tackle and had one pass defensed...(9/30) @ MIA: Intercepted pass at the Raiders 2vard line to end a Miami scoring bid...Recorded three solo tackles...(10/14) @ SD: Made one solo tackle...(10/21) vs. KC: Intercepted a pass in Raiders territory to halt the Chiefs drive...Recorded one solo tackle...(10/28) @ TEN: Recorded one solo tackle and assisted on another...(11/4) vs. HOU: Had one solo tackle and assisted on another...(11/11) vs. CHI: Recorded three solo tackles...(11/18) @ MIN: Had seven solo tackles...(11/25) @ KC: Recorded two solo tackles and assisted on another...(12/2) vs. DEN: Recorded two solo tackles and assisted on another...Had two passes defensed...(12/9) @ GB: Had two solo tackles and assisted on another...(12/16) vs. IND: Recorded one solo tackle and assisted on two others...(12/23) @ JAX: Had four solo tackles...(12/30) vs. SD: Recorded three solo tackles and one pass defensed...2006: Contributed solid minutes as a reserve DB for the Silver and Black...Had 15 tackles, one interception and defensed two passes...Also finished with seven tackles on special teams, tying him for second place on the kick coverage units...(9/11) vs. SD: Recorded two tackles...(9/17) @ BAL: Notched three tackles...(10/1) vs. CLE: Recorded two tackles and contributed on special teams...(10/8) @ SF: In his first NFL start, got his first NFL interception while making five tackles...(10/15) @ DEN: Registered one tackle and defensed one pass...(11/26) @ SD: Recorded one tackle and two special teams tackles...(12/3) vs. HOU: Recorded one special teams tackle...(12/17) vs. STL: Recorded one tackle...(12/23) vs. KC: Recorded one tackle...(12/31) @ NYJ: Recorded three tackles...2005: Played in 14 games with two starts at CB in rookie year...Finished season with 25 tackles, including 23 solo stops, one sack for a four-yard loss and a pair of pass deflections...Also saw extensive action on special teams...(9/8) @ NE: Made his NFL debut in the season opener...Played at CB and recorded five solo tackles...Also

played on special teams...(9/18) vs. KC: Made first career start at CB when the Raiders opened with a "nickel" package...Registered one solo tackle and assisted on another...(10/16) vs. SD: Contributed two solo tackles...(10/23) vs. BUF: Recorded two solo tackles...(10/30) @ TEN: Registered one solo tackle when he stopped Tennessee QB short of the first down marker on third down late in the game...(11/20) @ WAS: Recorded one solo tackle...(12/4) @ SD: Played on special teams...(12/11) @ NYJ: Recorded one solo tackle...(12/18) vs. CLE: Had four total tackles, three solo stops, one sack for a loss of four yards and two passes defensed...(12/24) @ DEN: Started at CB, registering four solo tackles...(12/31) vs. NYG: Finished the game with a pair of solo tackles...Selected by the Raiders in the second round (38th overall) of the 2005 NFL Draft.

COLLEGE: In addition to being a standout CB, was one of the top sprinters in Conference USA...Split time between track and football in his first three years at the University of Houston...Played in 47 games for the Cougars, starting 27...Recorded 136 tackles (111 solos) with three stops for losses of 15 yards, seven interceptions for 96 yards, 23 pass break-ups, a fumble recovery, a blocked kick and three kickoff returns for 36 yards...All-Conference USA third team choice as a senior in 2004...Started all year at RCB, making a career-high 60 tackles (53) with two stops for losses of eight vards and a fumble recovery...Intercepted two passes for 37 yards in returns and gained 36 yards on three kickoff returns...Also deflected eight passes...Named 2004 Conference USA Men's Indoor Track Athlete of the Year after winning the 60- and 200-meter dashes and qualified to compete in the 60- and 200-meter dashes at the NCAA Indoor Championships for the second consecutive year...Won the 200 meters at the NCAA Midwest Regional Championships for the second straight year...Started the team's first nine games as a junior in 2003 and the Hawaii Bowl at RCB...Recorded 28 tackles (21) with a fumble recovery... Tied for the team lead with a career-high four interceptions for 44 yards in returns...Deflected eight passes and blocked a kick...Qualified to compete in the 60- and 200-meter dashes for the 2003 NCAA Indoor Championships...Earned NCAA Outdoor All-American honors after finishing third in the 200 meters at the 2003 NCAA Outdoor Meet...Played in 11 games as a sophomore in 2002, starting at weak side CB in the final two contests vs. South Florida and Louisville...Finished with 22 tackles (19), a stop for a seven-yard loss and two pass deflections...Made five solo tackles vs. South Florida and collected eight tackles (seven) with a pass deflection vs. Louisville...Played in 11 games, starting four, as a freshman...Recorded 26 tackles (18) with an interception and five pass deflections...Returned an interception 15 yards in the Texas clash, adding four tackles...Had another four stops vs. Memphis...Sports Administration major.

PERSONAL: At Connally High School in Pflugerville, Texas, unanimous All-District selection and earned All-American honors in track...Ran the ninth-fastest time in the 200 meters nationally as a junior...State qualifier in both the 200 meters and 4x400-meter relay team.


YEAR	TEAM	GP	GS SA	CKS	YDS	FF	FR	INT	YARDS	PD
2005	OAK	14	2	1	4	0	0	0	0	2
2006	OAK	16	2	0	0	0	0	1	6	2
2007	OAK	16	14	0	0	0	0	3	31	7
NFL TO	TALS	46	18	1	4	0	0	4	37	11

CAREER SINGLE GAME HIGHS

Interceptions: 1, four times, last (10/21/07) vs. KC

Tackles: 7 (11/18/07) @ MIN **Sacks:** 1 (12/18/05) vs. CLE **Sack Yards:** 4 (12/18/05) vs. CLE

Passes Defensed: 2, twice, last (12/2/07) vs. DEN



JAMARCUS RUSSELL

2 QB

260

BORN: 8/9/85 RAIDERS: 2 COLLEGE: LSU

6-6 NFL: 2

Raiders 1st round pick in 2007.

PRO: Talented QB who was the No. 1 overall pick in the 2007 NFL Draft by Raiders...2007: Saw action in four games in December...Inactive from 9/9-11/25...(12/2) vs. DEN: Made his NFL debut at QB...Completed four of seven passes for 56 yards...Ran the ball three times for four yards...(12/16) vs. IND: Saw time at QB...Completed two of five passes for 10 yards...(12/23) @ JAX: Saw significant time at QB...Completed seven of 23 passes for 83 yards...Engineered a 12-play, 70-yard drive which he capped off with his first NFL touchdown pass...(12/30) vs. SD: Made first NFL start at QB...Completed 23 of 31 passes for 224 yards...Connected with WR Jerry Porter on a 32-yard touchdown pass...Posted QB rating of 91.3.

COLLEGE: Finished ranked among the top five in every career passing category at LSU...Compiled a 25-4 mark as LSU's starting quarterback...His 25 wins is tied for the third-highest total in LSU history...Ranked second all-time at LSU in career completion percentage (61.9) and career touchdown passes (52)...Also ranks third in career completions (493) and career passing yards (6,625) and fourth in career attempts (797)...Just the fourth player in school history to go over the 6,000-yard mark in total offense (6,704)...Capped career ranked No. 3 in school history with 6,704 yards of total offense...Only the fourth quarterback in LSU history to pass for more than 6,000 yards...Leaves LSU with single-season records in touchdown passes, completions (232) and completion percentage (67.8)...Is the only quarterback to lead the Tigers to at least 10 wins in back-to-back seasons...Won 10 games as a starter in 2005 and followed that by starting in all 11 victories in 2006...First team All-SEC selection as a junior by the Associated Press and the SEC coaches...Capped junior season by leading the Tigers to a 41-14 win over Notre Dame in the Sugar Bowl...Named Sugar Bowl MVP after throwing for a career best 332 yards and two touchdowns and also ran for a score... Finished the game by connecting on 21 of 34 passes...His 67.8 completion percentage set the LSU single-season mark, while his 3,129 yards ranks second in school history...Also set the school record for completions in a season with 232, breaking the previous mark of 229...Named the SEC Offensive Player of the Week a conference-leading three times...As a sophomore in 2005, was LSU's starting quarterback for the first 12 games and logged a 10-2 record...Led the Tigers to four, fourth quarter comeback or overtime wins...Ranked third in the SEC in pass efficiency...Connected on 188 of 311 passes for 2,443 yards, 15 touchdowns and just nine interceptions...Threw at least one TD pass in nine straight games...Served as primarily as a backup in his redshirt freshman year...Played in 11 games, starting four times...Finished the season connecting on 73 of 144 passes for 1,053 yards, nine touchdowns and four interceptions.

PERSONAL: Attended Lillie B. Williamson High in hometown of Mobile, Ala....One of the nation's top-rated quarterbacks...Consensus top-five national pro-style quarterback by every major recruiting publication...Named to the prestigious Parade All-America Team...Named Alabama's Mr. Football and SuperPrep Dixie Offensive Player of the Year...All-time leading passer in Alabama history, throwing for 10,744 yards, eclipsing the mark set by former Alabama and current Kansas City Chiefs quarterback Brodie Croyle...Two-time 5A all-state selection who rewrote the record

books with 84 touchdown passes...Connected on 219 of 372 passes for 3,332 yards and 22 TDs as a senior...On the ground, added 400 yards and five TDs in 2002...Passed for 1,850 yards and 17 touchdowns as a junior...Also standout basketball player...Made national news in the fall of 2005 after sharing his apartment with legendary musician Fats Domino in the days following Hurricane Katrina... Actually housed more than a dozen family and friends for a week following the storm.

						SSING						
	EAM	GP	GS	ATT	CMP	PCT	_	YDS/ATT		INT		ATING
	DAK	4	1	66	36	54.5	373	5.7	2	4	32	55.9
NFL TOTA	ALS	4	1	66	36	54.5	373	5.7	2	4	32	55.9
				2007 0	AME-BY	-GAME S	STATIS	TICS				
				PASS	ING					RU	SHING	
OPPONE	NT	ATT	CMP	YDS	TD	INT	LG	ATT	YE	s	AVG.	TD
9/9 DET				[Did Not Pl	ay						
9/16 @ D	EN			[Did Not Pl	ay						
9/23 CLE					Did Not Pl	ay						
9/30 @ M	IΑ				Did Not Pl	ay						
10/14 @ 9	SD				Did Not Pl	ay						
10/21 KC				[Did Not Pl	ay						
10/28 @ 7	TEN			[Did Not Pl	ay						
11/4 HOU	J			[Did Not Pl	ay						
11/11 CH	I			[Did Not Pl	ay						
11/18 @ I	MIN			[Did Not Pl	ay						
11/25 @ I	KC			[Did Not Pl	ay						
12/2 DEN		7	4	56	0	0	20	3		4	1.3	0
12/9 @ G	В		[Did Not	Play							
12/16 IND)	5	2	10	0	0	6	0		0	0	0
12/23 @ 3	JAX	23	7	83	1	3	19	2		0	0	0
12/30 SD		31	23	224	1	1	32	2 0		0	0	0
TOTAL		66	36	373	2	4	77	5		4	0.8	0

CAREER SINGLE GAME HIGHS

Passing Attempts: 31 (12/30/07) vs. SD Passing Completions: 23 (12/30/07) vs. SD Passing Yards: 224 (12/30/07) vs. SD

Passing Touchdowns: 1, twice, last (12/30/07) vs. SD

Longest Completion: 32 (12/30/07) vs. SD Rushing Attempts: 3 (12/2/07) vs. DEN Rushing Yards: 4 (12/2/07) vs. DEN Longest Rush: 4 (12/2/07) vs. DEN



TERDELL SANDS

90 DT

BORN: 10/31/79

6-7 NFL: 8

335

RAIDERS: 6

COLLEGE: TENNESSEE-CHATTANOOGA

Kansas City, 2001-02; Green Bay, 2003.

Signed by Raiders as a free agent in November, 2003.

PRO: Big, physical defensive lineman who has played in 59 games with 13 starts...Has two career sacks, one fumble recovery, one interception and has defensed eight passes...2007: Started a career high 11 games, providing consistent pressure up the middle...(9/9) vs. DET: Made one solo tackle...(9/23) vs. CLE: Assisted on one tackle...(9/30) @ MIA: Recorded one solo tackle and deflected a pass on third down to force a punt...(10/14) @ SD: Made one solo tackle and assisted on another...(10/21) vs. KC: Recorded one solo tackle...(10/28) @ TN: Recorded four solo tackles...(11/4) vs. HOU: Recorded three solo tackles and one assist...(11/11) vs. CHI: Had two solo tackles and an assist...(11/18) @ MIN: Assisted on one tackle...(11/25) @ KC: Assisted on one tackle...(12/2) vs. DEN: Made one solo tackle...(12/23) @ JAX: Had two solo tackles...(12/30) vs. SD: Recorded one solo tackle and one pass defended...2006: Played in all 16 games...Tallied a career season high 41 tackles (30 solo)...Four passes defensed, one sack and recorded his first NFL interception... (9/11) vs. SD: Registered eight tackles... (9/17) @ BAL: Recorded two tackles, defensed two passes...(10/1) vs. CLE: Assisted on two tackles...(10/8) @ SF: Had with four tackles...(10/15) @ DEN: Had three solo tackles and assisted on another...(10/22) vs. AZ: Intercepted his first NFL pass...(10/29) vs. PIT: Had two solo tackles...(11/6) @ SEA: Recorded two tackles...(11/12) vs. DEN: Made three tackles...(11/19) @ KC: Defensed one pass...(11/26) @ SD: Recorded one tackle...(12/3) vs. HOU: Posted four tackles and one sack...(12/10) @ CIN: Came up with five tackles...(12/17) vs. STL: Assisted on one tackle and had two solo takedowns...(12/31) @ NYJ: Recorded one tackle...2005: Played in the final nine games at DT and finished with seven tackles, including six solo stops...Also had one sack for minus-seven vards and one fumble recovery...Saw action on special teams as part of the kick block unit...Inactive for first seven games of the year...(11/6) @ KC: Saw his first action of the year at DT and recorded one solo tackle...(11/13) vs. DEN: Registered one solo tackle...(11/27) vs. MIA: Played at DT, recording one tackle and assisting on another...(12/4) @ SD: Collected a pair of solo tackles and his first sack (seven-yard loss)...(12/11) @ NYJ: Recorded a pair of tackles...(12/18) vs. CLE: Registered a pair of tackles and his first career fumble recovery...2004: Saw action in 15 games at DT and recorded 22 tackles (17) and two passes defensed...Also saw time on special teams...(9/19) vs. BUF: Registered two tackles...(10/3) @ HOU: Recorded one tackle and a pass defensed...(10/10) @ IND: Made one tackle...(10/17) vs. DEN: Recorded one tackle...(10/31) @ SD: Inactive...(12/5) vs. KC: Collected a season-high five tackles and one pass defensed...(12/12) @ ATL: Making two tackles...Also played on special teams...(12/19) vs. TN: Tallied three tackles...(1/2/05) vs. JAX: Recorded two tackles...2003: Started with Green Bay...Signed by Raiders (11/12)...Played in three games with one start...Inactive for first four games with the Raiders...(12/14) vs. BAL: Made his NFL debut and started at DT, making one tackle...(12/22) vs. GB: Played at DT, making two stops...(12/28) @ SD: Played at DT...2002: Allocated to Berlin Thunder for NFL Europe by Kansas City...Saw action in 10 games as a DT, logging 14 tackles (11), one sack and one pass defensed...Spent training camp with Kansas City before being

released before the regular season...Signed to Chiefs practice squad (9/10)...Released (9/19)...Signed by Green Bay to practice squad (11/20)...2001: Did not see action in training camp due to foot injury...Placed on the reserve/non-football injury list and missed the remainder of the season...Seventh round pick (243rd overall) by Kansas City in 2001 NFL Draft.

COLLEGE: Played and lettered one year (1999) at Tennessee-Chattanooga, recording 36 tackles (26), a sack, two passes defensed, two fumble recoveries and a forced fumble.

PERSONAL: Won four letters in football and basketball while attending Howard High School in Chattanooga, Tenn.....Played G, T, DE, DT and LB during his high school career...Three-time all-state and all-city selection...Nominated for Tennessee's "Mr. Football" Award as a senior...All-star performer at center and forward in basketball.

YEAR	TEAM	GP	GS SA	CKS Y	ARDS	FF	FR
2003	GB/OAK	4	0	0	0	0	0
2004	OAK	15	0	0	0	0	0
2005	OAK	9	0	1	7	0	0
2006	OAK	16	0	1	4	0	0
2007	OAK	16	11	0	0	0	0
NFL TO	TALS	60	11	2	11	0	0

CAREER SINGLE GAME HIGHS

Tackles: 8 (9/11/06) vs. SD

Sacks: 1, twice, last (12/3/06) vs. HOU Fumble Recoveries: 1 (12/18/05) vs. CLE Passes Defensed: 2 (9/17/06) @ BAL



JOSH SHAW

BORN: 9/7/79 6-3 RAIDERS: 2 NFL: 5

COLLEGE: MICHIGAN STATE

San Francisco, 2002; Miami, 2004-05. Signed by Raiders as free agent in April, 2007.

PRO: Defensive lineman who has seen NFL action by playing in nine games with nine tackles and one sack...2007: On Raiders practice squad from 9/9-10/28...(11/4) vs. HOU: Signed to active roster...Saw time at DT...Recorded one solo tackle and assisted on another...lnactive from 11/11-12/30...2006: Did not play in NFL after being released by Miami in final cutdown...2005: Spent five games on the Dolphins 53-man roster and was inactive for all five...Registered nine tackles in preseason with Miami...2004: In training camp with San Francisco before being waived...Signed to Dolphins practice squad on 10/20 where he remained for three games before being signed to the 53-man roster...Played in a reserve role in five games, dressed but did not play in one and was inactive for another...Totaled seven tackles, including a high of four (12/5) vs. Buffalo...2003: Spent time on practice squads of San Francisco (one week) and New Orleans (eight weeks) after being released by 49ers...2002: Spent the first nine games of the season on San Francisco's Reserve/Non-Football Injury list with a knee injury that he sustained in his senior season of college before being activated to the 53-man roster on 11/13...Went on to play in three games and was inactive for four...Registered

three tackles and a sack...Made NFL debut in a reserve role (12/1) vs. SEA...Recorded first NFL sack (12/21) @ AZ...Inactive for both playoff games following the season...Selected by San Francisco in the fifth round (172nd overall) of the 2002 Draft.

COLLEGE: Four-year letterman for Michigan (1998-01) who started his final three years...Played in 41 games, including 28 starts, and recorded 214 tackles, 24 stops for loss, three sacks and three interceptions...Started the first seven games as a senior and was credited with 54 tackles and two interceptions before sustaining an injury against Michigan, causing him to miss the remainder of the year...Still earned first team All-Big Ten accolades...Honorable mention All-Big Ten selection as a junior in 2000 when he posted 68 tackles, two sacks and a forced fumble...Shared the school's Outstanding Underclass Lineman Award as both a sophomore and junior...Majored in Merchandising Management.

PERSONAL: Attended Dillard High School in Ft. Lauderdale, Fla....Second team all-state selection and a first team All-Broward County choice as a senior in 1997...Notched more than 400 career tackles, including 35 sacks, during his career.



GREG SPIRES

94 DE

265

BORN: 8/12/74 6-1 RAIDERS: 1 NFI

NFL: 11

COLLEGE: FLORIDA STATE

New England, 1998-00; Cleveland, 2001; Tampa Bay, 2002-07. Signed by the Raiders as a free agent in May, 2008.

PRO: Productive veteran defensive lineman who joined the Raiders as free agent in 2008...Has played in 147 games with 94 starts...Has 39.5 sacks and forced 11 fumbles during his 10-year NFL career...2007: Played in 10 contests with eight starts and inactive for six others with Tampa Bay...Tallied 43 tackles, two sacks and one pass defensed...(9/9) @ SEA: Posted four tackles, one sack and one pass defensed...(9/16) vs. NO: Had four tackles...(9/23) vs. STL: Totaled five tackles...(9/30) @ CAR: Made three tackles...(10/7) @ IND: Had three stops...(10/14) vs. TEN: Finished with a seasonhigh seven tackles...(10/21) @ DET: Notched three tackles...(10/28) vs. JAX: Had seven tackles before leaving the contest with an injury...(11/4 - 12/16): Inactive...(12/23) @ SF: Returned from injury and posted three tackles...(12/30) vs. CAR: Tallied four tackles and one sack...Postseason: (1/6/08) vs. NYG: Had two tackles in NFC Wild Card Game...2006: Started all 16 contests for Buccaneers...Amassed 63 tackles, shared team lead with five sacks and added a pass defensed...(9/10) vs. BAL: Made three tackles...(9/17) @ ATL: Had two tackles...(9/24) vs. CAR: Had two tackles and one sack...(10/8) @ NO: Totaled four tackles...(10/15) vs. CIN: Notched four tackles...(10/22) vs. PHI: Finished with two tackles...(10/29) @ NYG: Totaled four tackles and one pass defensed...(11/5) vs. NO: Had four tackles...(11/13) @ CAR: Posted three tackles...(11/19) vs. WAS: Recorded four tackles...(11/23) @ DAL: Totaled two tackles...(12/3) @ PIT: Had two tackles...(12/10) vs. ATL: Led defensive line with eight tackles...(12/17) @ CHI: Tied his career high with nine tackles and added one sack...(12/24) @ CLE: Recorded two sacks and five tackles...(12/31) vs. SEA: Had one sack and five tackles...2005: Started all 16 contests and playoff game at LE for Tampa Bay...Second on the team with four sacks...Finished the season with 57 tackles, four sacks, one forced fumble and one pass defensed...Part of a defense that was the NFL's top-ranked total defense, marking the fourth consecutive season they've ranked in the top five and seventh time in the last nine years...(9/11) @ MIN: Part of a defense that limited the Vikings to just 33 rushing yards...(9/18) vs. BUF: Recorded one tackle and one pass de-

fensed...(9/25) @ GB: Posted three tackles and one sack...(10/2) vs. DET: Recorded three tackles...(10/16) vs. MIA: Posted a sack and a forced fumble which was returned for a touchdown...(10/30) @ SF: Recorded a season-high eight tackles...(11/13) vs. WAS: Notched one tackle before leaving the game with an injury...(11/20) @ ATL: Recorded six tackles...(11/27) vs. CHI: Had three tackles...(12/4) @ NO: Recorded six tackles and a sack...(12/11) @ CAR: Had four tackles...(12/17) @ NE: Notched five tackles...(12/24) vs. ATL: Recorded seven stops...(1/1/06) vs. NO: Posted his fourth sack of the season along with five tackles...Postseason: (1/7/06) vs. WAS: Totaled two tackles in the NFC Wild Card Game...2004: Named to USA Today's All-Joe Team...Started 16 games, 13 at defensive end and three at DT...Led defensive linemen and ranked sixth on the team with a career high 86 tackles...Ranked second on the team with a career high eight sacks...Tied for second on the team with three forced fumbles...Also had two fumble recoveries and one pass defensed...(9/12) @ WAS: Led defensive linemen with eight tackles...(9/19) vs. SEA: Registered five tackles and posted his first sack of the season...(9/26) @ OAK: Had five tackles...(10/3) vs. DEN: Registered six tackles...(10/10) @ NO: Posted three tackles and one pass defensed...Added a forced fumble that led to a touchdown...(10/18) @ STL; Led the defensive linemen with seven tackles and two sacks...Also added a forced fumble...(10/24) vs. CHI: Recorded three tackles...(11/7) vs. KC: Led the defensive linemen with nine tackles...(11/14) @ ATL: For the second consecutive week led the defensive linemen with nine tackles and had 0.5 sacks...(11/21) vs. SF: Finished with five tackles...(11/28) @ CAR: Notched three tackles and one sack...(12/5) vs. ATL: Posted three tackles and two fumble recoveries...(12/12) @ SD: Finished the game with three tackles and one sack...(12/19) vs. NO: Started first NFL game at DT, recording seven tackles, 1.5 sacks and one forced fumble...(12/26) vs. CAR: Totaled five tackles and one sack...(1/2/05) @ AZ: Registered five tackles...2003: Started 15 games at DE...Totaled 44 tackles, 3.5 sacks, two forced fumbles, one fumble recovery and four passes defensed...(9/8) @ PHI: Posted three tackles and two passes defensed...(9/14) vs. CAR: Recorded one tackle and two passes defensed...(9/21) @ ATL: Notched two tackles...(10/12) @ WAS: Recorded three tackles...(10/26) vs. DAL: Posted four tackles...(11/2) vs. NO: Notched four tackles...(11/24) vs. NYG: Had two tackles...(11/30) @ JAX: Notched a season high five tackles...(12/7) @ NO: Helped seal win by sacking QB and forcing a fumble late in the fourth quarter...Finished with three tackles...(12/14) vs. HOU: Recorded five tackles, career high 2.5 sacks and a forced fumble...(12/20) vs. ATL: Matched a season high with five tackles and added a fumble recovery...Placed on Injured Reserve 12/22 with a left shoulder injury...2002: Started all 16 regular season games at left defensive end in his first season with the Buccaneers after assuming starting role in the preseason...Started all three playoff games...Second on the team with two postseason sacks ...Added 11 tackles and two passes defensed in the playoffs...Totaled 47 tackles, 3.5 sacks, one forced fumble, one fumble recovery and one pass defensed...(9/8) vs. NO: Recorded nine tackles and 0.5 sacks...(9/15) @ BAL: Finished the game with three tackles...(9/23) vs. STL: Tallied one sack and one tackle...(10/6) @ ATL: Finished with two tackles and a pass defensed...(10/13) vs. CLE: Recorded four tackles...(10/27) @ CAR: Finished with three tackles...(11/3) vs. MIN: Finished the game with five tackles...(11/17) vs. CAR: Recorded a sack and a forced fumble to go along with three tackles...(12/1) @ NO: Notched three tackles and a fumble recovery...(12/8) vs. ATL: Recorded four tackles and one sack...(12/15) @ DET: Posted three tackles...(12/29) @ CHI: Finished with four tackles...Postseason: (1/12/03) vs. SF: Recorded four tackles and one sack in the NFC Divisional Playoff Game...(1/19/03) @ PHI: Had four tackles in NFC Championship Game...(1/26/03) vs. OAK: Three tackles, one sack and two passes defensed in Super Bowl XXXVII...2001: Played in 16 games, four starts, with Cleveland...Totaled 32 tackles, four sacks, one pass defensed, one forced fumble and one fumble recovery...(9/9) vs. SEA: Had one tackle and one pass defensed...(9/23) vs. DET: Notched two tackles and one sack...(10/21) vs. BAL: Recorded four tackles, one sack and one fumble recovery...(11/4) @ CHI: Recorded three tackles and one sack...(12/2) vs. TEN: Tallied three solo tackles and two QB pressures...(12/9) @ NE: Recorded four tackles...(12/16) vs. JAX: Had two solo tackles, one sack and one forced fumble...(12/30) @ TEN: Recorded five solo tackles...(1/6/02) @ PIT: Recorded three tackles...2000: Played in all 16 games and started two contests at defensive end for New England...Shared team lead with six sacks...Also totaled 17 tackles, one fumble recovery and three forced fumbles...(9/17) vs. MIN: Recorded 1.5 sacks on consecutive plays...(10/1) vs. DEN: Tallied one sack and one forced fumble...(10/8) vs. IND: Had two sacks for 10 yards and one forced fumble...(10/15) vs. NYJ: Made his second career start and recorded one tackle...(11/12) vs. CLE: Started his second game of the season and recorded three tackles and 0.5 sacks...(11/19) vs. CIN: Registered three tackles, one forced fumble and one sack...1999: Saw action as a defensive reserve in 11 games...Also saw limited action on the Patriots special teams unit...Finished with eight tackles, 0.5 sacks and two special teams tackles...(10/17) vs. MIA: Had his best game of the season with four tackles, 0.5 sacks and one special teams tackle...1998: Played in 15 regular season games with one start at right defensive end...Also played in one playoff contest...Finished with 22 total tackles (17 solo), three sacks for 26 yards and three passes defensed...(9/7) vs. DEN: Made one solo stop in his NFL debut...(11/18) vs. ATL: Had three solo stops and three passes defensed...(11/29) vs. BUF: Recorded his second sack...(12/20) vs. SF: Posted season-high four tackles and a sack...Postseason: (1/3/99) vs. JAX: Recorded two sacks in the AFC Wild Card Game.

COLLEGE: Four-year letterman at Florida State...Played linebacker, nose guard and defensive end during his career for the Seminoles...Career totals of 115 tackles and 18 sacks...Started eight out of nine games played during his senior year...Missed first three games while recovering from a fractured fibula...Totaled 32 tackles, 10 sacks, 14 tackles for loss and two forced fumbles...Selected second team All-ACC...As a junior, played in 11 games...Tallied 35 tackles, seven sacks and nine tackles for loss...Had career high 42 tackles as a sophomore defensive tackle ...Also registered five tackles for loss, one sack and two passes defensed...Saw limited action as a redshirt freshman with six tackles as a reserve nose guard.

PERSONAL: Attended Mariner (Cape Coral, Fla.) High School where he was a standout linebacker and fullback...Earned District Player of the Year and All-Region honors after rushing for more than 900 yards as a senior...Blocked three punts and averaged 11 tackles per game during his high school career.

YE	AR TE	EAM GP	GS	SACKS	YARDS	FF	FR	
199	98 NI	≣ 15	1	3.0	26.0	0	0	
199	99 NI	≣ 11	0	0.5	6.0	0	0	
200	00 NE	≣ 16	2	6.0	41.5	3	1	
200	01 CI	_E 16	4	4.0	25.0	1	1	
200	02 TE	3 16	16	3.5	22.0	1	1	
200	03 TE	3 15	15	3.5	15.5	2	1	
200	04 TE	3 16	16	8.0	56.5	3	2	
200	05 TE	3 16	16	4.0	15.0	1	0	
200	06 TE	3 16	16	5.0	33.0	0	0	
200	07 TE	3 10	8	2.0	12.0	0	0	
NF	L TOTALS	147	94	39.5	252.5	11	6	

CAREER SINGLE GAME HIGHS

Tackles: 9 (9/8/02) vs. NO **Sacks:** 2.5 (12/14/03) vs. HOU



TONY STEWART

86 TE

BORN: 8/9/79 6-5 RAIDERS: 2 NFL: 8

260

COLLEGE: PENN STATE

Philadelphia, 2001, Cincinnati, 2002-06. Signed by Raiders as a free agent in March, 2007.

PRO: Veteran performer who has contributed on offense and special teams...Has played in 68 games and started 23...Has 55 career receptions for 464 yards and three touchdowns...2007: A steady performer on special teams, totaling six tackles...(9/9) vs. DET: Saw time at TE and on special teams...(9/16) @ DEN: Saw time at TE and on special teams...(10/21) vs. KC: Saw time at TE and on special teams...Recorded one special teams tackle...(11/11) vs. CHI: Saw time at TE and on special teams...Recorded one special teams tackle...(11/18) @ MIN: Saw time at TE and on special teams...Had one special teams tackle...(12/16) vs. IND: Saw time at TE and on special teams...Recorded two special teams tackles...(12/30) vs. SD: Saw time at TE and on special teams...Recorded one special teams tackle...2006: Had three starts in Bengals TE rotation...Logged 14 catches for 120 yards, plus one touchdown...Averaged 8.6 yards a catch and added 14 special teams tackles (eight solo)...(9/24) @ PIT: His fourth-quarter recovery of a muffed punt set up TD that gave Bengals the win...(10/22) vs. CAR: Had two catches for 33 vards, including kev 19varder in fourth guarter that set up a Bengals first down on their winning TD drive...Also had four special teams tackles, highest game total by a Bengal on the season...(11/12) vs. SD: Made a one-handed, over-the-shoulder catch for 26 yards that set up a seven-yard TD run...(11/26) @ CLE: Had two catches for 15 yards...(12/18) @ IND: Had a fumble recovery on muffed punt in second quarter that set up 12-yard TD run and also made a solo tackle on kickoff coverage at Colts 18-yard line in fourth quarter...(12/24) @ DEN: Had a catch for seven yards, a special teams tackle and tipped a Broncos punt from the end zone in first quarter, setting up an 18-yard Bengals drive for a touchdown...(12/31) vs. PIT: Had two catches for four yards, including a five-yard TD that put Bengals ahead with less than three minutes to go...2005: Tied for seventh on the team in special teams tackles (11) and fifth in special teams snaps (230)...Played in 14 games, missing two because of back injury, breaking his streak of 40 straight Bengals games played...(10/25) @ CHI: Recorded two special teams tackles...(1/1/06) @ KC: Had two catches for 16 vards...Postseason: (1/8/06) vs. PIT: Led special teams with two tackles in Wild Card Game...2004: Played in every game for the second straight season, had career high nine starts and 10 catches for 48 yards with a TD...On special teams, had seven tackles and a forced fumble...(11/14) @ WAS: Recorded his first Bengals TD and second career score, grabbing a one-yard pass...2003: Broke into the lineup in his third pro season, playing in all 16 games with six starts...Achieved career high in receiving yards (212)...(9/28) @ CLE: Set single game career high in receptions (five) and yards (56)...(10/5) @ BUF: Tied his career high in receptions (five) and had 35 yards...2002: Spent preseason with Philadelphia and was on the inactive list for season opener (9/8) @ TEN...Waived on 9/11 and signed 9/12 to Philadelphia's practice squad...Signed from Eagles practice squad to Bengals 53-man roster on 11/23...(12/15) vs. JAX: Made Cincinnati playing debut, recorded a 6-yard reception...2001: Played in three games and started one...Had five catches for 52 yards...(11/29) @ KC: Made NFL debut and had two catches for 11 yards, including a 1-yard TD pass...First Eagle since Charlie Garner in 1994 to score a TD in his first game...(1/6) @ TB: First NFL start, caught three passes for 41 yards...Eagles fifth round (147th overall) pick in the 2001 NFL Draft.

COLLEGE: Two-year starter at Penn State...Finished with 59 receptions for 861 yards and three TDs...As a senior, became the first TE since 1979 to lead the Nittany Lions in receiving with 38 catches for 451 yards and two TDs...His 38 catches as a senior set a Penn State season record for a TE...Earned honorable mention All-America honors from Football News as a senior and earned a bid to the 2001 Hula Bowl.

PERSONAL: Born in Lohne, Germany, where he lived with his military family until age three... Attended high school in Allentown, Pa., earning All-American first team honors at Allentown Central Catholic....Father was in U.S. Army and mother is a native German...Fluent in German...Married with a son.

YEAR	TEAM	GP	GS	NO	YDS	AVG	LG	TD
2001	PHI	3	1	5	52	10.4	15	1
2002	PHI	3	0	1	6	6.0	6	0
2003	CIN	16	7	21	212	10.1	21	0
2004	CIN	16	9	10	48	4.8	9	1
2005	CIN	14	3	4	26	6.5	10	0
2006	CIN	16	3	14	120	8.6	26	1
2007	OAK	16	0	0	0	0.0	0	0
NFL TO	TALS	84	23	55	464	8.4	26	3

CAREER SINGLE HIGHS

Receptions: 5, twice, last (10/05/03) vs. BUF Receiving Yards: 56 (9/28/03) vs. CLE Receiving Touchdowns: 1 (12/31/06) vs. PIT Longest Reception: 19, (9/28/03) vs. CLE



ROBERT THOMAS

6-0 NFL: 7

55 I B

235

RAIDERS: 3 COLLEGE: UCLA

BORN: 7/17/80

COLLEGE: UCLA
St. Louis, 2002-04; Green Bay, 2005.

Signed by Raiders as a free agent in May, 2006

PRO: Former first round draft choice signed by Raiders during the 2006 offseason... Entered NFL as top pick by St. Louis in 2002...2007: Started 10 games for the Silver and Black at LB...Amassed 62 total tackles (51 solo) to rank fifth on the team and had two forced fumbles...(9/9) vs. DET: Saw time at LB and on special teams...(9/16) @ DEN: Saw time at LB and on special teams...(10/14) @ SD: Started at LB and led with eight solo tackles...Stopped Chargers RB on third-and-two to force a punt...(10/21) vs. KC: Recorded three solo tackles...(10/28) @ TEN: Had three solo tackles and assisted on another...(11/4) vs. HOU: Started at LB...Recorded a team-high nine solo tackles and assisted on two others...(11/11) vs. CHI: Had eight solo tackles and an assist...(11/18) @ MIN: Recorded three solo tackles and assisted on another....Forced a fumble that led to a K Sebastian Janikowski field goal...(11/25) @ KC: Had two solo tackles and two

assists...(12/2) vs. DEN: Recorded four solo tackles and assisted on another...Forced

RB to fumble, setting up TE Zach Miller's 13-yard touchdown reception...(12/9) @ GB: Had seven solo tackles and assisted on two others...(12/16) vs. IND: Recorded two solo tackles...(12/23) @ JAX: Had two solo tackles and assisted on another...2006: Played in all 16 games and contributed with solid play as reserve LB and special teams performer...Had 39 total tackles, one forced fumble and defensed one pass...Tied for second on the team with seven special teams tackles...(9/17) @ BAL: Recorded two tackles...(10/1) vs. CLE...Recorded two tackles and played on special teams...(10/8) @ SF: Recorded two tackles...(10/15) @ DEN: Recorded three tackles and recovered a fumble...(10/29) vs. PIT: Recorded five tackles and one special teams stop...Dropped Steelers ball carrier for a four-yard loss deep in Raiders territory to help thwart drive late in the game...(11/6) @ SEA: Recorded three tackles...(11/12) vs. DEN: Played at LB and had a tackle...(11/19) @ KC: Recorded two special teams tackles...(12/10) @ CIN: Recorded two tackles...(12/17) vs. STL: Recorded one tackle...(12/31) @ NYJ: Recorded three tackles...2005: Saw action in 10 games with nine starts for Green Bay before landing on Injured Reserve (12/6)...Finished with 51 tackles (30 solo), one interception (the first of his career) and one pass defensed...Also collected three special teams tackles...2004: Played in 14 regular season games, starting 11, and both playoff contests, finishing with 69 tackles (50) and two passes defensed...(9/12) vs. AZ: Led linebackers with 10 tackles (six)...(9/19) @ ATL: Made nine tackles (four)...(9/26) vs. NO: Made season high eight solo tackles...(12/12) @ CAR: Tied for team high with season high 11 tackles (nine)...(1/2/05) vs. NYJ: Made eight tackles (six)...2003: Played in 12 games, starting 11...Second among Rams linebackers with career high 102 tackles (63) with five tackles for loss, two sacks, four passes defensed, one forced fumble and one fumble recovery...(9/14) vs. SF: Racked up career high 16 tackles (10)...(9/21) @ SEA: Made first career sack and had seven tackles (five)...Missed final three-plus games of season with groin injury...2002: Played in 16 games, starting 10 at both OLB spots...Finished rookie season with 50 tackles (31), two passes defensed, one QB pressure and one forced fumble...(9/15) vs. NYG: Started first NFL contest at OLB, setting career high with eight tackles (five) and one for loss...(9/23) @ TB: Started at OLB, racking up six tackles (five) with one forced fumble...(12/30) vs. SF: Tallied seven tackles (four) in season finale...Selected by Rams in first round (31st overall) of 2002 NFL Draft.

COLLEGE: Three-year starter finished his career with 293 tackles (198), eight sacks for minus- 44 yards and 41 stops for losses of 124 yards...Semifinalist for Dick Butkus Award, presented to nation's top linebacker, in last two college seasons...As senior, earned consensus All-America first team honors...Semifinalist for Lombardi Award and finalist for the Dick Butkus Award...All-Pac 10 Conference first team choice and Defensive Player of the Year...Started all year at middle linebacker, leading Bruins with careerhigh 111 tackles (77), including 6.5 sacks for 36 yards, five passes defensed, two forced fumbles and 26 tackles for loss...Served as team tri-captain...Named UCLA's Defensive Most Valuable Player and was selected second team All-Pac 10 by conference's coaches...Led team with 88 tackles (69), including nine stops for loss while starting every game at middle linebacker...Forced six fumbles...As sophomore, started eight games at middle linebacker, recording 68 tackles (37) with 1.5 sacks for eight yards, four stops for loss, two passes defensed and forced one fumble...Made 26 tackles (15) with one forced fumble and one pass defensed...History major.

PERSONAL: Rated nation's No. 1 linebacker prospect as senior in 1997 at Imperial (Calif.) High...Made 600 tackles (213) with 32 sacks, seven interceptions, 16 forced fumbles, six fumble recoveries, four blocked punts, four blocked kicks and 21 passes defensed during his career...USA Today first team All-America...Parade All-America...As senior, had 93 solo tackles, 121 assists, 10 sacks, caused four fumbles, recovered two and made three interceptions... Led team to 11-1 record in 1997...Twice All-Imperial Valley and Defensive Player of the Year...Also earned three letters in baseball as a center-fielder and pitcher...Had career batting average of over .400 with 15 home runs...Attended Clements (Sugar Land, Texas) High for the fall term in his freshman

year...Father (Stan) played professional baseball for the Pirates (1964-69) and the Angels (1963-64)...Brother (Stan) played at University of Texas and was a first round draft choice of the Chicago Bears in 1991.

YEAR	TEAM	GP	GS SA	CKS	YDS	INT	FF	FR	
2002	STL	16	10	0	0	0	1	0	
2003	STL	12	11	2	20	0	1	1	
2004	STL	14	11	0	0	0	0	0	
2005	GB	10	0	0	0	1	0	0	
2006	OAK	16	0	0	0	0	1	1	
2007	OAK	14	10	0	0	0	2	0	
NFL TOT	ALS	82	51	2	20	1	5	2	

CAREER SINGLE GAME HIGHS

Tackles: 16 (9/14/03) vs. SF Interceptions: 1 (11/6/05) vs. PIT Return Yards: 24 (11/6/05) vs. PIT Passes Defensed: 2 (12/25/02) @ AZ Sacks: 1, twice, last (11/9/03) vs. BAL



MARQUES TUIASOSOPO 8 QB

BORN: 3/22/79 RAIDERS: 7 6-1 NFL: 8

COLLEGE: WASHINGTON

Raiders 2nd round pick in 2001. Raiders 2001-06; N.Y. Jets, 2007.

Signed by the Raiders as a free agent in June, 2008.

PRO: Returns to Raiders after spending 2007 with the N.Y. Jets...Entering his eighth season, seventh with the Raiders...2007: Jets No. 3 QB all season and didn't see action...2006: Saw action in two games as a reserve for the Raiders... (10/8) @ SF: Completed 4 of 9 passes for 52 yards and completed an eight-yard touchdown to TE Courtney Alexander...also ran one time for nine vards...(10/22) vs. AZ: Completed 2 of 4 passes for 16 yards and rushed three times for 20 yards with a fumble lost...2005: Suited up for all 16 games and saw action in one, started at QB @ NYJ (12/11)...Start was the second of his career...(12/11) @ NYJ: Completed 12 of 26 passes for 124 yards, a touchdown and two interceptions...Connected with WR Jerry Porter for a 20yard touchdown, the first of his career... Also ran the ball for 19 yards on two carries...2004: Suited up for all 16 games but did not see action as the primary backup to fellow QBs Rich Gannon and Kerry Collins...2003: Suited up for eight games before suffering a season-ending knee injury...Began the season as the backup to Gannon, but saw action when Gannon went down with a shoulder injury...Completed 55.5 percent of his passes for the season and threw for 324 yards in limited action...Earned his first career start in Week 9 at Detroit...(9/7) @ TEN: Played at QB, attempted one pass...(9/22) @ DEN: Played at QB, completing three of five passes for 35 yards with a long of 17 and one interception...(10/20) vs. KC: Saw the first extended action of his career, completing 16 of 28 passes for 224 yards, all personal single-game highs...Had a long of 35 yards and ran the ball four times for 20 yards with a long of eight...(11/2) @ DET: Started for the first time in his career, completing six of 11 passes for 65 yards with a long of 22...Ran the ball once for one yard before suffering a knee injury...Placed

on Injured Reserve (11/5)...2002: Dressed for all 16 games, handling the holding duties on PATs...Also the backup QB to the NFL's MVP, Gannon...2001: Suited up for all 16 games at quarterback...Completed three of four passes for 34 yards with a long of 15 (9/30) vs. SEA, the only game he played in the season...First completion was to WR James Jett, a nine-yarder...Had a long pass of 15 yards and also ran the ball one time for one yard...Inactive as third quarterback for the remainder of the season...Originally drafted in the second round (59th overall) by the Raiders in 2001.

COLLEGE: Two-year starter at guarterback for Washington...Played in 42 games, starting 25, and finished his career with 5,501 yards and 31 touchdowns on 418 of 761 passes (54.9 percent)...Only the Huard brothers, Damon (5,692 — 1992-95) and Brock (5,742 — 1996-98) had thrown for more yards in school history...Rushed for 1,374 yards and 20 touchdowns on 346 carries (4.0 avg.), breaking the previous school career record for quarterbacks of 854 yards...Gained 6,875 yards in total offense during his time with the Huskies, topping the Washington all-time record of 5,813 yards...Finished eighth in the voting for the Heisman Trophy, finalist for the Johnny Unitas Award and semifinalist for the Davey O'Brien National Quarterback Award as a senior...First team All-Pac 10 Conference pick and Offensive Player of the Year for second consecutive year after completing 170 of 323 passes (52.6) for 2,146 yards and 14 touchdowns...Rushed 126 times for 394 yards (3.1) and six scores...Gained 2,540 yards in total offense and accounted for 20 touchdowns...Led the team to eight come-from-behind victories in 2000... Against Oregon State, rallied the team four times in an eventual 33-30 victory, completing 20 of 32 attempts for 223 yards, including a 16-yard touchdown and scored the game-winning touchdown...Pulled out another last-second win, throwing a 22-yard game-winning touchdown pass with 0:17 remaining in a 31-28 triumph, finishing the day with 216 yards on 15 of 26 passing vs. Stanford...In Rose Bowl win over Purdue, completed 16 of 22 passes for 138 yards, including a touchdown and rushed 15 times for 75 yards and a score in a 34-24 victory...In 1999 as a junior, All-Pac 10 Conference selection after completing 171 of 295 passes for a career high 2,221 yards and 12 touchdowns...Second on the team with 138 carries for 541 rushing yards (3.9) and six scores...His 2,742 yards in total offense set a school season record, surpassing the previous mark of 2,502 yards...Completed 17 of 21 attempts for 211 yards and three touchdowns, including fourth quarter scoring throws of 24 and eight yards vs. Oregon...Threw for 300 yards on 10 of 22 attempts with a pair of touchdowns, including an 83-yarder, vs. Cal and connected on 19 of 32 passes for 302 yards and a 13-yard score and added a school game record (for quarterbacks) of 207 rushing yards on 22 carries with 10- and 30-yard scores to rally the team to a 35-30 triumph...His 509 yards in total offense broke the old school game record of 419 yards vs. Arizona State in 1989...Threw for 197 yards on 18 of 27 attempts and gained 30 rushing yards on 11 carries in Holiday Bowl against Kansas State...Appeared in every game as sophomore and finished with 484 yards and two touchdowns on 40 of 79 attempts (50.6)...Second on the team in rushing with 43 carries for 327 yards (7.6) and seven scores...Connected on five of seven passes for 43 yards and an 11-yard touchdown and had four runs for 11 yards and a rushing touchdown in Oahu Bowl against Air Force...Played in nine games in 1997, became the first true freshman to ever start a game (vs. Oregon) for the Huskies...Completed 37 of 64 passes (57.8) for 650 yards and three touchdowns... Fourth on the team with 39 carries for 112 yards (2.9) and a score...Completed 12 of 22 passes for 270 yards and a pair of touchdowns vs. Nebraska...Carried 16 times for 95 yards with a 42-yard touchdown and completed 15 of 30 throws for 261 yards and a 29-yard score in start against Oregon...Also saw action against Michigan State in Aloha Bowl...Business Administration major.

PERSONAL: Standout quarterback and defensive back at Woodinville (Washington) High...Selected Gatorade State Player of the Year for Washington...Three-year starter in football, basketball and baseball...Rushed for 1,045 yards (11.7) and 19 touchdowns, completed 35 of 75 passes for 679 yards, had four interceptions and two fumble re-

coveries as a safety his senior season...Returned a fumble 95 yards for a score as a junior...All-county pick in basketball as a junior and senior...Taken in the 28th round of the 1997 Major League Baseball Draft by Minnesota ...Father, Manu, played defensive line at UCLA and in the NFL for Seattle and San Francisco...Younger brother, Zach, was a former teammate at Washington while sister, Leslie, played for Washington's volleyball team and has trained with U.S. National team...A number of uncles and cousins also played college and pro sports...Married.

						RUS	HING						
	YE	AR	TE	AM	AT	T Y	/DS	AVG	LG	-	TD		
	20	01	OA	ιK		1	1	1.0	1		0		
	20	02	OA	ιK		2	-3	-1.5	-1		0		
	20	03	OA	ιK		6	22	3.7	8		0		
	20	04	OA	ιK		0	0	0.0	0		0		
	20	05	OA	ιK		2	19	9.5	10		0		
	20	06	OA	ιK		4	29	7.3	11		0		
	20	07	NY	'J		0	0	0.0	0		0		
	NF	L TO	TALS		1	5	68	4.5	11		0		
						PAS	SING						
YEAR	TEAM	GP	GS	ATT	CMP	PCT	YDS	YDS/	ATT	TD	INT	LG	RATING
2001	OAK	1	0	4	3	75.0	34		8.5	0	0	15	100.0
2002	OAK	3	0	0	0	0.0	0		0.0	0	0	0	-
2003	OAK	4	1	45	25	55.5	324		7.2	0	3	35	50.6
2004	OAK	0	0	0	0	0.0	0		0.0	0	0	0	-
2005	OAK	1	1	26	14	53.8	124		4.8	1	2	20t	47.6
2006	OAK	2	0	13	6	46.2	68		5.2	1	2	29	48.4
2007	NYJ	-	-	-	-	-	-		-	-	-	-	-
NFL TO	DTALS	11	2	88	48	54.5	550		6.25	2	7	35	48.0

CAREER SINGLE GAME HIGHS


Passing Attempts: 28 (10/20/03) vs. KC Passing Completions: 16 (10/20/03) vs. KC Passing Yards: 224 (10/20/03) vs. KC

Passing Touchdowns: 1, twice, last (10/08/06) @ SF

Longest Completion: 35 (10/20/03) vs. KC

Highest Completion Percentage: 75 (9/30/01) vs. SEA

Rushing Attempts: 4 (10/20/03) vs. KC Rushing Yards: 20 (10/20/03) vs. KC Longest Rush: 11 (10/08/06) @ SF



MICHAEL WADDELL

32 CB

BORN: 1/9/81

5-10 180

RAIDERS: 1 NFL: 5

COLLEGE: NORTH CAROLINA

Tennessee, 2004-07.

Signed with the Raiders as a free agent April, 2008.

PRO: Began NFL career in Tennessee and played four seasons for Titans...Has played in 32 games with five starts...2007: Did not play...2006: Spent the entire season on the reserve/non-football injury list after hurting his right knee during the offseason...2005: Played in all 16 games and recorded 17 total tackles (13 solo)...Also recorded one-half sack (0.5) and two pass deflections...(11/20) vs. JAX: Got only start of the season and recorded a season high five tackles...(9/18) vs. BAL: Entered the game as a nickel back and posted a tackle, with two passes defensed and a special teams tackle...(9/25) @ STL: Recorded four tackles and a special teams stop...(10/30) vs. OAK: Registered two tackles and shared a sack...(11/27) vs. SF: Had a team high four special teams tackles...2004: As a rookie, played in all 16 games with a career high four starts (12/5 @ IND, 12/13 vs. KC, 12/19 @ OAK and 12/25 vs. DEN)...Totaled 31 tackles, caught one interception, defensed two passes and a quarterback pressure...Key contributor on special teams, accounting for nine punt return for 54 yards (6.0 avg.), 17 kickoff returns for 342 yards (20.1) and nine special teams tackles...(9/11) @ MIA: Recorded two special teams tackles in his NFL debut...(9/19) vs. IND: Had a season high five kickoff returns for 81 yards...(10/31) vs. CIN: Returned four kickoffs for a career high 96 yards, had three punt returns for three yards and added a special teams tackle...(11/21) @ JAX: Saw first action at cornerback and had one tackle and a pass defensed, along with one special teams tackle and a punt return of eight vards...(12/5) @ IND: Received first NFL start at right cornerback and recorded seven tackles...(12/13) vs. KC: On "Monday Night Football," got his first NFL interception...(12/19) @ OAK: Tallied five tackles and returned a lateral for 18 yards on a punt return...(12/25) vs. DEN: Had a quarterback pressure to go along with a season and career high nine-tackles...Selected by the Titans with their second pick in the fourth round (124th overall) of the 2004 NFL Draft.

COLLEGE: Played in 44 games, 36 as a starting cornerback, at North Carolina...Finished his career with 152 tackles, 36 passes defensed, three interceptions for 49 yards and three blocked kicks...As a returner, tallied 329 yards and TD on 32 punt returns and had 19 kickoff returns for 580 yards and a TD...As a senior, played all 11 games with three starts and totaled 18 tackles, two passes defensed and two blocked kicks...Also set a school record and was tied for first in the nation with a 31.7-yard kickoff return average (15 returns for 475 yards and one touchdown) and recorded 159 yards on 11 punt returns (14.5)...As a junior, started first 10 before breaking his left fibula...Before the injury, posted 38 tackles, two interceptions and a team high eight pass breakups...Also had 72 yards on 11 punt returns... In sophomore year, started all 12 games and was named All-ACC after recording 54 tackles with 14 passes defensed, the fourth-highest single season total in school history...As a freshman, started all 11 games at CB and had 42 tackles...Also tied Errol Hood for sixth-best single season mark in UNC history with 12 breakups...Graduated with an African-American studies degree in August 2003.

PERSONAL: Named Parade All-American and second team All-USA Today as a senior at Richmond County High School (Rockingham, N.C.) as a running back and kick returner. Scored 32 touchdowns as a senior as team won back-to-back state championships...Also competed in track, basketball and baseball.

,	YEAR	TEAN	ı	GP	GS	SACKS	YDS	F	F I	FR	PD	INT	YDS
2	2004	TEN		16	4	0.0	0.0		0	0	2	1	0
2	2005	TEN		16	1	0.5	0.5		0	0	2	0	0
2	2006	TEN		DNP									
2	2007	TEN		DNP									
1	NFL TO	TALS		32	5	0.5	0.5		0	0	4	1	0
					PUNT R	ETURNS	;			KICK	OFF R	ETURN	IS
1	YEAR	TEAM	NO	FC	YDS	AVG	LG	TD	NO	YDS	AVG	LG	TD
2	2004	TEN	9	3	54	6.0	18	0	17	342	20.1	33	0
2	2005	TEN	-	-	-	-	-	-	-	-			
2	2006	DNP											
2	2007	DNP											
1	NFL TO	TALS	9	3	54	6.0	18	0	17	342	20.1	33	0

CAREER SINGLE GAME HIGHS

Tackles: 9 (12/25/04) vs. DEN Interceptions: 1 (12/13/04) vs. KC Sacks: 0.5 (10/30/05) vs. OAK Kickoff Return: 5 (9/19/04) vs. IND

Kickoff Return Yards: 96 (10/31/04) vs. CIN Long Kickoff Return: 33 (11/14/05) vs. CHI

Punt Returns: 4 (11/14/05) vs. CHI **Punt Return Yards:** 25 (11/14/05) vs. CHI



JOHN WADE

BORN: 1/25/75 6-5 RAIDERS: 1 NFL: 11

COLLEGE: MARSHALL

Jacksonville, 1998-02; Tampa Bay, 2003-07. Signed by the Raiders as a free agent in March, 2008.

PRO: Experienced offensive lineman signed by Raiders during offseason...Has played in 126 games, starting 106...Spent the past five seasons with the Tampa Bay Buccaneers...2007: Started all 16 games as Tampa Bay won the NFC South...Helped the Buccaneers average 117 yards per game on the ground (11th in the NFL)...2006: Started all 16 games at C for Tampa Bay...(9/17) @ ATL: Helped contribute to 311 passing yards... (10/8) @ NO: Helped contribute to 187 rushing yards and a 5.7 average...(10/15) vs. CIN: Started and helped the team rush for 126 yards in a win...(11/19) vs. WAS: Helped the Buccaneers rush for 181 yards...(12/24) @ CLE: Helped the team rush for 153 yards...2005: Started all 16 regular season games and one playoff game at C...One of five members of the offensive line that started all 16 games for the first time in franchise history and one of only three in the NFL...Provided blocking to allow for Williams to establish a new team record with six 100-yard rushing performances and a

franchise rookie record 1,178 rushing yards...(9/11) @ MIN...Helped the offense achieve a balanced offensive attack, totaling 199 passing and 146 rushing yards...(9/18) vs. BUF: Helped the team gain 191 yards on the ground and rush for two touchdowns...Led an offensive line that helped the Buccaneers control the clock for 38:50...(10/2) vs. DET: Helped provide time for QB to pass for 302 yards and two touchdowns...(10/16) vs. MIA: Helped RB rush for 127 yards and one touchdown...(11/13) vs. WAS: Helped lead the way for FB to rush for two touchdowns and a game-winning two-point conversion...(11/20) at ATL: Allowed RB to rush for 116 yards and one touchdown...(12/11) @ CAR: Helped RB to rush for 112 yards and two touchdowns...(12/24) vs. ATL: Allowed RB to rush for 150 yards and one touchdown...(1/1) vs. NO: Helped Bucs rush for 149 yards...Postseason: (1/7) vs. WAS: Started NFC Wild Card Game at C...2004: Started eight games at C before being placed on Injured Reserve on 11/10... Part of an offensive line that helped QB lead NFL in completion percentage and RB to rank among the NFC's Top-10 in rushing yards...Started at C in the season's first eight games before suffering a dislocated knee on Tampa Bay's first offensive play (11/7) vs. KC...2003: Started all 16 games at C...Member of an offensive line that was fifth in the NFL in fewest sacks allowed (23)...Part of an offense that reached all-time franchise season highs in total offense (340.8 ypg) and passing offense (237.8 ypg), while ranking in the League's Top-10 in both categories in the same year for just the second time in team history...Ranked 10th in total offense and sixth in passing offense, tving for the best final rankings in club history...A member of an offensive line that prevented QB from being sacked in a team record 160 consecutive pass attempts during the season...(9/8) @ PHI: Made his Buccaneer debut when he started at C...(10/6) vs. IND: Caused a fumble following an interception, leading to a 57-yard fumble return for a touchdown by WR...2002: Started all 16 games at C...Regained starting status after suffering from foot injuries the previous two seasons...(9/8) vs. IND: Started at C, marking his first start since 9/25/00 @ IND...(9/29) vs. NYJ: Helped the Jaguars rush for 223 yards, third most in franchise history...(10/20) @ BAL: Helped RB rush for 151 yards...(12/8) vs. CLE: Helped pave the way for RB to rush for 145 yards...2001: Played in 15 games, mostly on special teams...Suffered a stress fracture in his right foot during June pre-camp workouts...Missed training camp after undergoing surgery on 6/25...Inactive for season opener (9/9) vs. PIT...2000: Missed all four preseason games after suffering a stress fracture in his right foot early in training camp...Inactive for first two regular season games...Placed on Injured Reserve on 9/26 and missed remainder of season...1999: One of only four offensive players who started all 16 regular season games...(9/19) @ CAR: Started at C as team rushed for a club record 214 yards...Started both playoff games for second consecutive season...1998: Dressed, but did not play in the season opener and then was inactive for the next 10 games... Saw action in the final five games of the regular season, then started both playoff games...(11/29) @ CIN: Played for the first time in his NFL career on special teams...Postseason: (1/3/99) vs. NE: Made the first start of his NFL career at C in the AFC Wild Card Game...(1/10/99) @ NYJ: Made his second straight start and played the entire AFC Divisional Playoff Game...Fifth round pick (148th overall) by Jacksonville in 1998 NFL Draft.

COLLEGE: First player from Marshall ever selected to play in the Senior Bowl and the first to be chosen for the Blue-Gray Game since 1940...Started every game as a senior in 1997 as his team finished seventh in the nation with an average of 306.0 passing yards per game and 10th with an average of 445.2 yards of total offense...Named first team All-Mid-American Conference by Football News...Started all 15 games in 1996 as team won the Division I-AA National Championship...Was part of an offense that amassed 7,287 yards in total offense (485.8 per game)...Reserve C and G in 1995, making one start...Reserve guard in 1994...Redshirted as a freshman in 1993...Majored in Business Management.

PERSONAL: Lettered three times in football and baseball at Harrisonburg (Va.) High School... Selected first team All-District and second team all-state as a two-way lineman.



FRED WAKEFIELD 78 G/T

BORN: 9/17/78

6-7 NFL: 8

RAIDERS: 2

COLLEGE: ILLINOIS

Arizona, 2001-06.

Signed by Raiders as a free agent in March, 2007.

PRO: Versatile performer who has played on offense and defense during NFL career...Has played in 73 games, starting 49...Began his career in Arizona as an undrafted rookie free agent in 2001 and developed into a consistent contributor, starting 22 of 42 games at DE in his first three seasons...Saw action on the offensive line in 2005, then moved TE in 2006...2007: Missed the entire season with an injury after signing with Raiders as free agent during offseason...2006: Played in 16 games and started nine ... Moved to TE after playing on the offensive line in 2005...Used primarily as a blocking TE and recorded two receptions for 24 yards...(9/10) @ SF: Started season opener and saw action on offense and special teams...(10/22) @ OAK: Saw action at TE, also returned a kickoff seven yards and made one special teams tackle...(12/3) @ STL: Caught first career pass, and as a blocker, helped RB score three rushing touchdowns...(12/24) @ SF: Grabbed one pass for 19 yards...2005: Made the team after switching from DE to T in 2004 while on Injured Reserve...Inactive for the season opener (9/11) @ NYG, but saw action in the remaining 15 games...(10/2) vs. SF: Made his first start at RT...(10/9) vs. CAR: Made his second start at RT, did not allow a sack...(10/23) vs. TEN: Started on offensive line...(11/6) @ SEA: Credited with blocking the Seahawks final PAT...Started at RG for the next three contests...(1/1) @ IND: Saw action at RT...2004: Preseason foot injury resulted in being placed on Injured Reserve and missed the regular season...2003: Appeared in 10 games with five starts in first half of season as defensive lineman...Registered 33 tackles, one sack, one pass defensed, one fumble recovery and one forced fumble...(9/14) vs. SEA: Led Cards defensive line with five tackles and two hurries...(9/21) vs. GB: Inactive due to injury...(9/28) @ STL: Returned to action and posted five tackles and a pair of hurries...Inactive for the next five weeks...(12/7) @ SF: Returned to action in reserve role...(12/14) vs. CAR: Sacked QB in second quarter and forced a fumble... 2002: Started 15 of 16 games, making 44 tackles, three sacks, nine hurries, one forced fumble and five pass deflections...(9/8) @ WAS: Opened season at left defensive end, posting two tackles, including a seven-yard sack...(9/15) @ SEA: Posted three tackles in 24-13 win...(9/29) vs. NYG: Drew three holding penalties, including one that negated a 76-yard touchdown pass...(10/27) @ SF: Recorded four tackles and a hurry...(12/8) vs. DET: Deflected two fourth guarter passes at the line of scrimmage in overtime win...(12/29) @ DEN: Led Arizona's defensive linemen with six combined tackles, including a fiveyard first quarter sack in season finale...2001: Started final 12 games on the defensive line, recording 47 tackles and two quarterback sacks...Also contributed a team best 16 hurries, nine passes defensed and one interception return for touchdown...(9/23) vs. DEN: Saw action as a reserve, collected two assisted tackles in first NFL game in the season opener...(10/21) vs. KC: Logged first NFL start...Produced one tackle and three hurries from left end...(10/28) @ DAL: Recorded five tackles, one deflected pass at the line of scrimmage and one sack on the first play of the second half...(11/18) vs. DET: Notched a seven-yard sack in the third quarter to force Detroit to settle for a field goal...Later intercepted and returned a tipped pass 20 yards in the fourth quarter for first NFL touchdown...Added seven combined

tackles and three hurries...(12/2) @ OAK: Blocked a 41-yard field-goal attempt.

COLLEGE: Two-year starter at Illinois as defensive lineman ...Completed career with 151 tackles (94 solo) and his 21 sacks ranked third in school history...Also blocked six kicks...All-Big Ten Conference selection as senior at right defensive end.

PERSONAL: Three-time all-conference selection at Tuscola (III.) High School as offensive tackle and middle linebacker...Set school records with 360 career tackles...Also earned all-conference in basketball as a junior and senior...Second in conference 200-meter dash and competed in the Illinois finals with the 800-meter relay team and high jump (6-4) as a junior...Senior class president...Married with two children.



JAVON WALKER

17 WR

BORN: 10/14/78 RAIDERS: 1 6-3 215

NFL: 7

COLLEGE: FLORIDA STATE

Green Bay, 2002-05; Denver, 2006-07. Signed by the Raiders as a free agent in March, 2008.

PRO: Earned the first Pro Bowl selection with the Packers in 2004 after ranking third in the NFL with a career and team high 1,382 receiving yards while setting personal bests in receptions (89) and touchdown catches (12)... Has 11, 100-yard receiving games, including two in the postseason...Became just the third wide receiver since the 1970 AFL-NFL Merger to record both a touchdown run (72) and a touchdown reception (83) of at least 70 yards in the same season, doing so with Denver in 2006...2007: Played in eight games (five starts) and had 26 catches for 287 yards (11.0 avg.) for Denver ... Through the first three games, had 19 catches for 230 yards...(9/9) at BUF: Registered a game high nine catches for 119 yards in the season opener...Accounted for 34 yards on two catches on the team's first scoring drive of the game...Caught four balls for 51 yards, including three third-down catches for 43 yards, on the game's final drive culminating in game-winning 42-yard field goal...Made 21-yard catch on the game-winning drive, but returned to add three catches for 22 yards...Became the 15th Bronco receiver to post a 100-yard outing in a season opener and his 119 yards were tied for the eighthmost in such a game in team annals...(9/16) vs. OAK: Recorded eight catches for 101 yards...On consecutive plays in the second quarter, made a 20-yard catch and drew a pass interference call which moved the team 15 yards to set up touchdown...(9/23) vs. JAX: Made two catches for 10 vards...Declared inactive for the next seven games due to knee surgery...(11/25) @ CHI: Saw time at WR...(12/2) @ OAK: Added a seven-yard catch...(12/9) vs. KC: Declared inactive due to the knee injury...(12/13) @ HOU: Made two catches for 20 yards...(12/24) @ SD: Added two catches for 14 yards...His second catch of the night was his 250th career reception...(12/30) vs. MIN: Hauled in two passes for 16 yards...2006: In his first season with Denver, led the team with 69 catches for 1,084 yards (15.7.) with eight touchdowns, including an 83-yard scoring grab that marked the longest of his career...Started all 16 games for the first time and his 1,000yard receiving effort was the second of his career and marked the third-highest output by a player in his first year with the Broncos...Also rushed nine times for 123 vards...(9/10) @ STL: Caught three passes for a team-high 41 yards in the season opener...(9/17) vs. KC: Led the club with five catches for 79 yards, including a 24-yard reception in overtime that set up the winning field goal...Collected 21 yards on consecutive rushes in the third quarter to pick up a fourth-and-one and set up a field goal...(9/24) @ NE: Recorded three catches for 130 yards (43.3) with two touchdowns on "Sunday Night Football"...His 83-yard catch-and-run score against the Patriots was the team's longest play of the season...(10/15) vs. OAK: Tied for the club lead with four catches for a team-leading 75 yards, including a 54-yarder...(10/22) @ CLE: Caught a season-high nine passes for 107 yards...(11/5) @ PIT: Led the team with six catches for a season high 134 yards and a pair of receiving touchdowns to go with a 72-yard rushing touchdown, his first career rushing touchdown and the fifth-longest scoring run by a wide receiver since the 1970 AFL-NFL Merger...It also tied for the fourth-longest touchdown run in club history...(11/12) @ OAK: Hauled in a 39-yard touchdown...(11/23) @ KC: Led the team with six grabs for 55 yards on Thanksgiving...(12/17) @ AZ: Eclipsed the 1,000-yard receiving plateau for the year as he led the team with five catches for 84 yards, including a 54-yard touchdown grab...(12/24) vs. CIN: Made three catches for 52 yards, including a 39-yard touchdown...2005: Suffered an injury after making four catches for 27 yards during Green Bay's season opener (9/11) @ DET...The Packers placed him on Injured Reserve 9/23...2004: Earned first trip to the Pro Bowl after pacing Green Bay with career bests in catches (89), receiving yards (1,382) and touchdown receptions (12) in 16 regular season games (12 starts)...Ranked eighth in the League (fifth in NFC) in receptions, third in receiving yards and sixth (fourth) in touchdown catches...His 89 receptions ranked as the sixth-best single-season total in Packers history while he placed fifth in team annals for receiving yards (1,382) in a season...Posted an NFL-high 31 catches and 518 receiving yards on third downs while recording five, 100-yard receiving games, including four in a six-game span...Averaged 15.5 yards per catch on 89 grabs, the highest average by an NFL receiver with that many catches since David Boston averaged 16.3 yards on 98 receptions in 2001...(9/19) vs. CHI: Made his first start of the season and hauled in seven passes for 102 yards...(9/26) @ IND: Broke loose for a career high 11-catch, 200-yard, three-touchdown outing with receiving scores of 36, 79 and 12 yards...Yardage marked the 10th time a Packers receiver had 200 yards in a game...(10/11) vs. TN: On "Monday Night Football," made eight catches for 159 yards with one touchdown...(10/24) vs. DAL: Added eight catches for 129 yards (16.1) with a score...(11/14) vs. MIN: Made three grabs for 74 yards (24.7), including a 50-yard score...(12/5) @ PHI: Led the team with seven catches for 77 yards with one touchdown...(12/19) vs. JAX: Matched his career high 11 grabs to go along with 152 receiving yards (13.8)...(12/24) @ MIN: Made five catches for 90 yards with one touchdown... (1/2) @ CHI: Hauled in a 25-yard touchdown and finished with three receptions for 82 yards (27.3)...2003: Played in all 16 regular season games (three) for Green Bay in his second season with the club, leading the Packers with 716 receiving yards while placing third on the team with 41 catches...Ranked fourth in the NFC and led the team with nine touchdown catches...Ranked second in the NFL (minimum 25 receptions) with a 17.5 yards per reception average...(9/7) vs. MIN: In the season opener, caught five passes for 84 yards, including a 24-yard touchdown...(11/2) @ MIN: Posted the first two-touchdown outing of his career as part of a three-catch, 42-yard performance...(11/23) vs. SF: Caught a 66-yard touchdown pass...(11/27) @ DET: Registered 93 yards on three catches, including a 45-yard score, on Thanksgiving Day...(12/7) vs. CHI: Recorded a touchdown for the third consecutive week...(12/22) @ OAK: Notched his first regular season 100yard receiving performance when he made four catches for 124 yards (31.0) with two first-half touchdown catches on "Monday Night Football"...Caught the 343rd touchdown pass of Brett Favre's career to move the quarterback past Fran Tarkenton into second place on the NFL's all-time touchdown pass list... Postseason: (1/4) vs. SEA: In NFC Wild Card Game, recorded a career postseason-high 111 receiving yards on five catches in his first playoff start...(1/11) at PHI: In NFC Divisional Playoff Game, caught a 44-yard pass...2002: Played 15 regular season games (two starts) as a rookie and was inactive for the other contest...In addition to making 23 catches for 319 yards (13.9) with one touchdown, contributed 35 kickoff returns for 769 yards (22.0) to tie for the most kickoff returns by a rookie in team history...Added an 11-yard run, one special

teams tackle and four miscellaneous stops...(9/8) vs. ATL: Caught a touchdown in his first NFL game when he hauled in a 13-yard scoring pass...(1/4) vs. ATL: Became the first Packers rookie to record his first 100-yard game in his postseason debut when he led the team's receivers with five catches for 104 yards (20.8) in an NFC Wild Card Game... Selected by Green Bay in the first round (20th overall) of the 2002 NFL Draft.

COLLEGE: Played two seasons at Florida State after transferring from Jones County Junior College in Ellisville, Miss....Capped his FSU career with 65 receptions for 1,257 vards (19.3) with 10 touchdowns...Started all 11 games during his senior season in 2001 and paced the Seminoles with 45 grabs for 944 yards (21.0) with seven scores en route to garnering second team All-Atlantic Coast Conference accolades...Posted five, 100-yard receiving games to finish second in the conference in receiving yards per game (85.8)...In the 2002 Gator Bowl, established a Florida State bowl record with a career high 195 yards on four catches (48.8) in a 30-17 win over Virginia Tech...Won bowl MVP honors as he broke Fred Biletnikoff's school record of 192 receiving yards in the 1965 Gator Bowl...In 2000, appeared in nine games and placed fifth on FSU with 20 catches for 313 yards (15.7) with three touchdowns...Saw action in the National Championship Game against Oklahoma and caught one pass for 25 yards in FSU's Orange Bowl loss...Finished a stellar career at Jones County Junior College with 98 catches for 1,641 yards (16.7) with 15 touchdowns...Was chosen as a 1999 junior college All-America selection as he paced the Bobcats with 61 catches, 906 receiving yards and seven receiving touchdowns...Competed in football and track while attending junior college and at Florida State, competed in the triple jump and long jump events...Placed second in the Atlantic Coast Conference in the long jump as a junior...Majored in Social Science and Communications.

PERSONAL: Received honorable mention All-USA recognition from USA Today as a running back at St. Thomas More High School in Lafayette, La....Earned all-state honors and was selected Class 5A Player of the Year after amassing 1,900 yards with 29 rushing touchdowns in addition to 300 yards and four touchdowns receiving...Contributed three touchdowns on special teams...Earned four letters in track...Garnered All-America honors as the second-rated triple-iumper in the country while placing second in the state championships as a junior and senior... Was the runner-up in the state championship in the long jump as a senior... Earned a letter as a right fielder on the baseball team and was selected in the eighth round of the Major League Baseball 1997 free agent draft by the Florida Marlins...Competed for one full season and two summers in the Marlins minor league system.

			IG	ECEIVIN	R			
TD	LG	AVG	YDS	NO	GS	GP	TEAM	YEAR
1	30	13.9	319	23	2	15	GB	2002
9	66	17.5	716	41	3	16	GB	2003
12	79	15.5	1,382	89	12	16	GB	2004
0	9	6.8	27	4	1	1	GB	2005
8	83	15.7	1,084	69	16	16	DEN	2006
0	24	11.0	287	26	5	8	DEN	2007
30	83	15.1	3,815	252	39	72	OTALS	NFL TO
				SHING	RU			
	TD	LG	AVG	YDS	ATT	TEAM	YEAR -	
	0	11	11.0	11	1	ЗB	2002	
	0	1	0.5	1	2	ЗB	2003	
	0	0	0	0	0	ЗB	2004	
	0	0	0	0	0	ЗB	2005	
	1	72	13.7	123	9	DEN	2006 I	
	0	-1	-1.5	-3	2	DEN	2007 I	
	1	72	9.4	132	14	S	NFL TOTAL	
12 0 8 0	79 9 83 24 83 TD 0 0 0 0	15.5 6.8 15.7 11.0 15.1 LG 11 1 0 0 72 -1	1,382 27 1,084 287 3,815 AVG 11.0 0.5 0 0 13.7 -1.5	89 4 69 26 252 SHING YDS 11 1 0 0 123 -3	12 1 16 5 39 RU ATT 1 2 0 0 9 2	16 1 16 8 72 FEAM GB GB GB GB GB DEN DEN	GB GB DEN DEN OTALS YEAR - 2002 (2003 (2004 (2005 (2006 2007	2004 2005 2006 2007 NFL TO

CAREER SINGLE GAME HIGHS

Receptions: 11. twice, last (12/19/04) vs. JAC **Receiving Yards:** 200 (9/26/04) @ IND Receiving Touchdowns: 3 (9/26/04) @ IND Longest Reception: 83 (9/24/06) @ NE



ANDREW

BORN: 5/11/82 6-6 **RAIDERS: 4**

NFL: 4

COLLEGE: ARIZONA STATE

Raiders 3rd round pick in 2005.

PRO: Big, strong armed quarterback with NFL experience...2007: Did not see action or was inactive for 15 of Oakland's 16 games...(12/9) @ GB: Saw time at QB...Completed five of eight passes for 38 yards...2006: Saw significant action in his second season with the Raiders, starting eight of 12 games...(9/11) vs. SD: Completed two of five passes for 28 yards...(9/17) @ BAL: Completed 10 of 27 passes for 162 yards and had four carries for three yards...(10/1) vs. CLE: Made first NFL start at QB and completed nine of 23 passes for 68 yards, one interception and first career touchdown pass...(10/8) @ SF: Started at QB, completed 14 of 23 passes for 164 yards, one touchdown and two interceptions and had two carries for 11 yards...(10/15) @ DEN: Started at QB, completed 13 of 26 passes for 189 yards, one interception and one carry for zero yards...(10/22) vs. AZ: Started at QB, completed 17 of 30 passes for 263 yards, one touchdown, one interception and one carry for zero yards...(10/29) vs. PIT: Started at QB, completed five of 14 passes for 51 yards and one interception...(11/6) @ SEA: Started at QB, completed 16 of 35 passes for 166 yards, two carries for minus-one vard...(11/12) vs. DEN: Started at QB, completed 18 of 33 passes for 214 yards, one carry for zero yards...(11/19) @ KC: Saw action at QB, completed two of three passes for 15 yards...Dressed, but did not play for the next three games...(12/17) vs. STL: Saw action at QB, completed 14 of 20 passes for 131 yards and two interceptions...(12/23) vs. KC: Started at QB, completed 27 of 37 passes for 226 yards and two interceptions...2005: Inactive for all 16 games as the third QB in his rookie season...Completed 26 of 44 passes for 352 yards with one touchdown and two interceptions during preseason...Selected by the Raiders in the third round (69th overall) of the 2005 NFL Draft.

COLLEGE: Finished his career as one of the top QBs in Arizona State history, setting almost every school career and single season record for passing and total offense...Shattered the Pac-10 Conference record for career touchdown passes with 85, surpassing Pro Football Hall of Famer John Elway (77)...Finished fifth on the Pac-10's career charts for passing yards (10,617) and third for total offense (10,142)...Set ASU career record for passing yards, completions, attempts, touchdowns, interception percentage and total offense...Played in 48 games for the Sun Devils, starting 35...Two-time All-Pac 10 selection, earning second team honors as a senior in 2004 and an honorable mention following his junior year in 2003... Also named to the Freshman All-Pac 10 team in 2001...Recorded the top three single-season passing totals in school history and is the only Sun Devil QB to throw for more than 3,000 yards in a season...Threw four or more touchdown passes in 10 games and also had 14, 300-yard games, including eight with 400 yards or more...Finalist for the Johnny Unitas Golden Arm and semifinalist for the Davey O'Brien QB Awards as a senior in 2004, both of which go to the nation's top college QB...Passed for 3,150 yards on 244 of 426 attempts (57.3 percent) and a school

record 30 touchdowns...ASU's Most Valuable Offensive Player...As a junior, threw for 3,044 yards, completing 221 of 421 passes (52.5) and tossed 24 touchdowns...Set the Arizona State single-season passing yardage record with 3,877 yards as a sophomore in 2002, breaking Danny White's old mark (2,878) by nearly 1,000 yards...Began the season on the bench before moving into the starting lineup for the final 10 games...Also shattered school records for passing attempts (483) and completions (274) and his 28 touchdowns were one shy of the school record...Threw for a school and conference game record 536 yards and four touchdowns against Oregon, completing 31 of 53 passes...Co-recipient of the team's Most Valuable Offensive Player Award...Completed 38 of 86 passes (44.2) for 546 yards with three touchdowns as a freshman in 2001...Started the team's final two contests vs. Arizona and UCLA...Named to the Freshman All-Pac-10 Conference Team by The Sporting News...Redshirted in 2000...Communications major.

PERSONAL: Attended Grand Junction (Col.) High, where he was named honorable mention All-America by USA Today...Member of the Tacoma News Tribune's "Western 100" listing, ranked the 88th-best player in the nation by The Sporting News, second team All-West pick by the Orange County Register, PrepStar Top-100 Dream Team player as the nation's No. 8 quarterback...Max Emfinger listed him as a third team All-American for USA Today...Completed 193 of 361 passes for 2,789 yards and 24 touchdowns as a senior and hit on 131 of 261 throws for 2,116 yards and 21 touchdowns as a junior...All-Southwest League selection as a junior and senior...Earned all-conference honors in the Colorado Springs/Southwest League as a senior...Lettered three times in football, twice in basketball and once in track...Captained the football team during his senior year...Father, Randy, played baseball at Arizona State.

						PASSI	NG					
YEAR	TEAM	GP	GS	ATT	CMP	PCT	YDS	YDS/ATT	TD	INT	LG	RATING
2005	OAK	0	0	0	0	0	0	0.0	0	0	0	0.0
2006	OAK	12	8	276	147	53.3	1,677	6.1	3	13	51	55.8
2007	OAK	1	0	8	5	62.5	38	4.8	0	0	19	74.0
NFL TO	DTALS	13	8	284	152	53.5	1,715	6.0	3	13	51	56.3

CAREER SINGLE GAME HIGHS

Passing Attempts: 37 (12/23/06) vs. KC Passing Completions: 27 (12/23/06) vs. KC Passing Yards: 226 (12/23/06) vs. KC

Passing Touchdowns: 1, three times, last (10/29/06) vs. PIT

Longest Completion: 51 (10/15/06) @ DEN

Highest Completion Percentage: 83.1 (9/22/06) vs. AZ Rushing Attempts: 2, three times, last (11/6/2006) @ SEA

Rushing Yards: 12 (10/1/06) vs. CLE Longest Rush: 12 (10/1/06) vs. CLE



BORN: 8/6/79 RAIDERS: 2

6-7

72 T

NFL: 6

COLLEGE: NORTHWEST MISSOURI STATE

Houston, 2003-05; Tennessee, 2006. Signed by Raiders as free agent in November, 2007.

PRO: Versatile tackle with NFL srarting experience... 2007: Signed to Raiders roster in November, but didn't see action...2006: Signed by the Titans as a free agent in November... Played in seven games with Tennessee...2005: Saw action in 14 games playing primarily on special teams...2004: Started all 16 games for Texans at LT...2003: Drafted in the third round (75th pick overall) by Houston in the 2003 NFL Draft...Played in all 16 games, started two contests at tight end as rookie.

COLLEGE: Attended Northwest Missouri State...Saw action at both right and left offensive tackle for the Bearcats while playing in 50 games with 36 starts, including postseason play...As senior, started all 11 regular season games and two playoff contests at left tackle...Named first team All-America by The NFL Draft Report and first team All-Mid-America Intercollegiate Athletics Association...Posted 122 knockdowns and helped team yield just 15 sacks...As redshirt freshman, saw action as a reserve tackle in 11 games in the second of the Bearcats back-to-back Division II National Championship seasons.

PERSONAL: Lettered in football and basketball at Springfield (Mo.) Catholic High School.



BORN: 7/25/78

RAIDERS: 2

COLLEGE: FLORIDA

Acquired by Raiders in a trade in August, 2007.

GERARD WARREN

> 6-4 330 NFL: 8

Cleveland, 2001-04; Denver, 2005-06.

PRO: Top-three NFL overall pick who has played in 103 games, has 223 tackles, 26 sacks and six forced fumbles...2007: Made an immediate impression on the defensive line in his first season as a Raider after being acquired in trade with Denver...Played in 12 games for Raiders, starting in four and recorded 22 tackles, four sacks and one forced fumble...(9/9) vs. DET: Saw time at DT...(9/16) @ DEN: Made a huge impact at DT...Sacked QB in the end zone for a safety in the fourth guarter...Recorded two solo tackles...(9/23) vs. CLE: Started at DT...Had two solo tackles...Sacked QB in the first quarter and forced him to fumble, resulting in a 24-vard loss...(9/30) @ MIA: Started at DT...Sacked QB for a 13-yard loss on third down to force a punt...Recorded three solo tackles...(10/14-11/4): Inactive...(11/11) vs. CHI: Saw time at DT...Recorded two solo tackles...(11/18) @ MIN: Saw time at DT...Had one solo tackle and assisted on another...(11/25) @ KC: Saw time at DT...Recorded one quarterback hit...(12/2) vs. DEN: Saw time at DT...Assisted on one tackle...(12/9) @ GB: Saw time at DT...Had three solo tackles and one quarterback hit...(12/16) vs. IND: Started at DT...Recorded five solo tackles and one

sack...(12/23) @ JAX: Started at DT...Had one solo tackle...(12/30) vs. SD: Saw time at DT...Recorded one solo tackle and one pass defensed...2006: In his second season as a Bronco, started all 15 games played and missed one contest with a toe injury...Posted 51 tackles (32 solo), 2.5 sacks for 12 yards and two passes defensed while recording at least six tackles in a game three times during the season...(9/10) @ STL...Recorded six tackles (five) in the season opener (9/17) vs. KC...Lead unit with a season high eight tackles (four) in the home opener...(9/24) @ NE... Registered six tackles (four) on "Sunday Night Football"...(10/15) vs. OAK: Tallied a pair of tackles (one)...(10/22) @ CLE: Recorded a solo tackle before leaving the game after the first defensive series with a toe injury, which forced him to be inactive (10/29) vs. IND...(11/5) @ PIT: Returned to the lineup and assisted on a sack...(12/3) vs. SEA...Contributed five tackles (three) and a pass defensed on "Sunday Night Football"...(12/17) @ AZ: Recorded two solo stops, including a five-yard sack...(12/24) vs. CIN: Recorded six tackles (three)...(12/31) vs. SF: Collected a solo stop in the regular season finale...2005: In his first season with the Broncos after being acquired from Cleveland in an offseason trade...Started all 16 regular season games at DT...Placed second among Broncos defensive linemen with 42 tackles (22) while posting three sacks for 25 yards, three passes defensed and one forced fumble...Saw brief action as a lead blocker in goal-line situations during the year...In the postseason, made six tackles (four) in two games...(9/11) @ MIA: In his first start as a Bronco, recorded five tackles (two) and was inserted as a FB in goal-line situations...(9/26) vs. KC: Contributed four tackles (two) and a sack...(10/2) @ JAX: Recorded his second sack of the season...Added three tackles...(10/9) vs. WAS: Recorded five tackles...(10/16) vs. NE: Tallied three tackles...(11/13) @ OAK: Registered one tackle...Defensed one pass...And tipped a 45- yard field goal attempt...(11/20) vs. NYJ: Assisted on two tackles...(12/31) @ SD: Posted two tackles and one sack for a 10-yard loss... Postseason: (1/14/06) vs. NE: Had one tackle in an AFC Divisional Playoff Game...(1/22/06) vs. PIT: Made five tackles (two) in the AFC Championship Game...2004: Played in 13 games, starting all of them at DT...Recorded 38 tackles and four sacks for 26.5 yards...Also tallied a team and career high three forced fumbles...(9/12) vs. BAL: Left game with torn pectoral muscle...Injury forced him to miss the next four games...(10/17) vs. CIN: Recorded two tackles and a half sack...(10/24) vs. PHI: Posted four tackles and one sack for fourvard loss in overtime...(11/7) @ BAL: Grabbed two tackles and a forced fumble...(11/21) vs. NYJ: Recorded 1.5 sacks for eight yards...(12/5) vs. NE: Posted three tackles...Forced one fumble...(12/26) @ MIA: Recorded a season high seven tackles...2003: Played in all 16 games at DT...Recorded a career high 5.5 sacks...Also had 70 tackles, three pass break-ups and two fumble recoveries...(9/7) vs. IND: Recorded two tackles...(9/14) @ BAL: Had three tackles and a fumble recovery...(9/21) @ SF: Registered three tackles...(10/5) @ PIT: Recorded his first sack of the season...Also tallied three tackles...(10/12) @ OAK: Had six tackles...(10/19) vs. SD: Recorded three tackles...(11/16) vs. AZ: Had two tackles...Recovered a fumble...(11/23) vs. PIT: Recorded second sack of the season...Added seven tackles and had a career best two pass breakups...(12/8) vs. STL: Posted a half-sack...Finished with six tackles...(12/15) @ DEN: Recorded season high 10 tackles and also tallied a career high two sacks...(12/21) @ BAL: Collected one sack and added seven tackles...2002: Started all 16 regular season games at DT...Totaled 56 tackles, two sacks and three passes defensed...Recovered and caused two fumbles and had a blocked field goal attempt...(9/8) vs. KC: Recorded three tackles...(9/29) @ PIT: Registered season high eight tackles...(10/27) @ NYJ: Forced one fumble on one sack...(12/1) vs. CAR: Blocked a 22-yard field goal ...(12/15) vs. IND: Had one sack and forced and recovered a fumble...(12/29) vs. ATL: Posted three tackles and recovered a fumble...(1/5) @ PIT: Started and played in his first career playoff game...Recorded two tackles...2001: In his rookie season...Had a career high 83 tackles...Added five sacks and four pass breakups in 15 starts at DT...(9/9) vs. SEA: In his NFL debut, recorded first career sack and eight tackles...(10/21) vs. BAL: Racked another sack and recorded seven tackles...(11/14) @ CHI: Recorded two tackles and had two passes defensed...(12/9) @ NE: Recorded nine tackles and one sack...(12/16) vs. JAX: Posted one sack and had a career high 11 tackles...(1/6) @ PIT: Recorded another sack and had nine tackles...Cleveland's first round (third overall) pick in 2001 NFL Draft.

COLLEGE: Among top interior defensive linemen in the country as senior at Florida, where he posted 159 career tackles (91), 9.5 sacks for 61 yards and 30 tackles for losses (121 yards) in 35 games (22 starts)...First team All-Southeastern Conference as a junior, was rated the best defensive tackle in college football and an All-America Dream Team selection by The NFL Draft Report in 2000...Instrumental in the Gators SEC Championship victory against Auburn in 2000 and was the team's recipient of its Most Inspirational Player Award...As one of five team captains, started the first seven games of his junior season at left defensive tackle before switching to the right side for the final four contests...In his final year at Florida, he posted 76 tackles (45) along with 4.5 sacks (32 yards) and 12 tackles for losses...Led the Gators with 23 quarterback pressures (five resulted in interceptions) and added one forced fumble...As a sophomore, was named a second team All-SEC choice (coaches and AP)...A co-recipient of Florida's Best Effort Award, started 10 games (five at each DT position) and recorded 52 tackles, two sacks for 13 yards and 13 tackles for losses...Posted a team high 19 quarterback pressures and broke up three passes in 1999...As a redshirt freshman in 1998, played 10 games, recording 27 tackles (14) and two sacks for 13 yards...In 1997, played the first three games before being granted a medical redshirt due to a knee injury...Majored in Recreation Program Delivery.

PERSONAL: PrepStar's All-America Dream Team member and ranked among the nation's top-10 defensive linemen by that publication at Union County High in Lake Butler, Fla....Posted 36 career sacks and was tabbed a SuperPrep All-American...Named to Florida's prestigious Super Seniors Team and was a first team all-state (3A) selection for two seasons, helping Union County to three state titles and a 49-4 overall record...Also voted a second team All-American by *USA Today* and SuperPrep's Dixie Defensive Player of the Year.

YEAR TEAM GP GS SACKS FF FR 2001 CLE 15 15 5 0 0 2002 CLE 16 16 2 2 0 2003 CLE 16 15 5.5 0 0 2004 CLE 13 13 4 2 0 2005 DEN 16 15 3 1 0 2006 DEN 15 16 2.5 0 0 2007 OAK 12 5 4 1 0 NFL TOTALS 103 95 26 6 0							
2002 CLE 16 16 2 2 0 2003 CLE 16 15 5.5 0 0 2004 CLE 13 13 4 2 0 2005 DEN 16 15 3 1 0 2006 DEN 15 16 2.5 0 0 2007 OAK 12 5 4 1 0	YEAR	TEAM	GP	GS S	ACKS	FF	FR
2003 CLE 16 15 5.5 0 0 2004 CLE 13 13 4 2 0 2005 DEN 16 15 3 1 0 2006 DEN 15 16 2.5 0 0 2007 OAK 12 5 4 1 0	2001	CLE	15	15	5	0	0
2004 CLE 13 13 4 2 0 2005 DEN 16 15 3 1 0 2006 DEN 15 16 2.5 0 0 2007 OAK 12 5 4 1 0	2002	CLE	16	16	2	2	0
2005 DEN 16 15 3 1 0 2006 DEN 15 16 2.5 0 0 2007 OAK 12 5 4 1 0	2003	CLE	16	15	5.5	0	0
2006 DEN 15 16 2.5 0 0 2007 OAK 12 5 4 1 0	2004	CLE	13	13	4	2	0
2007 OAK 12 5 4 1 0	2005	DEN	16	15	3	1	0
	2006	DEN	15	16	2.5	0	0
NFL TOTALS 103 95 26 6 0	2007	OAK	12	5	4	1	0
	NFL TO	TALS	103	95	26	6	0

CAREER SINGLE GAME HIGHS

Tackles: 11 (12/16/01) vs. JAX **Sacks:** 2 (12/15/03) @ DEN

Passes Defensed: 2 (11/4/01) @ CHI



GREG WESLEY

22 s

BORN 3/19/78

6-2 2

RAIDERS: 1

NFL: 9

COLLEGE: ARKANSAS-PINE BLUFF

Kansas City, 2000-07.

Signed by Raiders as a free agent in July, 2008.

PRO: Veteran defensive back who has played in 118 games (103 starts)...Moved to free safety in 2005, starting 31 games the past three seasons...Topped 100 tackles in three of his first four NFL seasons...Has two, three-interception games...2007: Played in 15 games (one) on defense and on special teams...Part of a Chiefs pass defense that was fifth in the NFL...Produced 30 tackles (25 solo), three passes defended, a forced fumble and seven special teams stops...(9/9) @ HOU: Registered two tackles and two special teams takedowns...(9/16) @ CHI: Totaled one stop...(9/23) vs. MIN: Posted one tackle and a pass defensed and helped hold the Vikings to only 133 passing yards...(9/30) @ SD: Collected five tackles and a special teams stop...(10/7) vs. JAX: Compiled two tackles...(10/14) vs. CIN: Registered four tackles and one special teams stop...(11/4) vs. GB: Produced three tackles and one special teams stop...(11/11) vs. DEN: Delivered four tackles, one pass defensed, forced a fumble and added a special teams stop...(11/18) @ IND: Started at SS and posted one tackle in a game in which the Chiefs held the Colts to 150 passing vards...(12/2) vs. SD: Produced one tackle before leaving the game with an injury...(12/9) @ DEN: Collected two tackles...(12/16) vs. TEN: Inactive due to injury...(12/23) vs. DET: Tallied one tackle... (12/30) @ NYJ: Had one tackle...2006: Started 14 games at free safety and inactive for one contest...Registered 71 tackles (65) with two stops for loss, five passes defensed, two forced fumbles and a QB pressure...His three interceptions tied for second on the Chiefs...Had two special teams tackles and a forced fumble on special teams...(9/17) @ DEN: Compiled seven tackles and an interception...Helped Chiefs hold Broncos to only 173 passing yards...(10/15) @ PIT: Collected seven tackles...(10/22) vs. SD: Returned an interception 29 yards and forced a fumble on a kickoff return...(11/12) vs. MIA: Inactive due to injury suffered in prior week's game...(12/10) vs. BAL: Amassed eight tackles and a career high two forced fumbles...(12/17) @ SD: Posted six tackles and intercepted a pass...(12/23) @ OAK: Notched seven tackles with one for loss...Postseason: (1/6/07) @ IND: Delivered eight solo tackles...2005: Started 16 games at free safety...Second in the secondary and fourth on the team with 96 takedowns (58)...Had six interceptions and three pass defensed, a forced fumble and a QB pressure...His six interceptions ranked fourth in the AFC and seventh in the NFL...(9/26) @ DEN: Led team with 10 tackles...(10/16) @ WAS: Stopped the run with 10 takedowns...(10/21) @MIA: Returned an interception for 15 vards...(10/30) @ SD: Had interception and a return of 51 yards...(11/20) @ HOU: Forced a fumble...(11/27) vs. NE: Tied a career high with three interceptions...(12/17) @ NYG: Had eight tackles...2004: Played in 12 games (11 starts at strong safety) and was inactive for four games...Third on the Chiefs with 74 tackles (57)...Shared team interception lead with four...Had a career high four forced fumbles...(9/12) @ DEN: Forced a fumble to stop a drive at the KC 1-yard line...(9/19) vs. CAR: Inactive with a right hamstring strain...(9/26) vs. HOU: Forced a fumble...(10/24) vs. ATL: Had an interception...(10/31) vs. IND: Returned an interception for a career high 65 yards...(11/14) @ NE: Produced an interception...(12/19) vs. DEN: Forced a fumble that caused a touchback...(1/2/05): @ SD: Had a career game with 12 tackles, an interception and a forced fumble...2003: Started 16 games at strong safety...Named to the All-Joe Team by USA Today...Third on the club with 121 tackles (82), including three for a loss, 2.0 sacks (12.0 yards) and 10 passes defensed ... Also had one QB pressure...Tied for the team lead and for fourth in the AFC and seventh in the NFL with six interceptions (63 vards)...(9/7) vs. SD: Returned an interception for 16 yards...(9/28) @ BAL: Totaled 10 tackles and an interception...(10/12) @ GB: Recorded a team-high 13 tackles...(11/9) vs. CLE: Made an interception...(11/16) @ CIN: Tallied 10 tackles and a sack...(11/30) @ SD: Returned an interception for 27 yards...(12/30) @ MIN: Recorded a career high 14 tackles (nine) along with a sack and strip of QB and an interception...(12/28) vs. CHI: Picked off pass...Postseason: (1/1/04) vs. IND: Started the club's AFC Divisional Playoff Game, producing six tackles...2002: Started 13 games at strong safety...Inactive for three games due to injury...Finished with 82 tackles (55), including one behind the line...Also had six QB pressures, two passes defensed, one fumble recovery and a sack (minus-4 yards)...Tied for second in the AFC and fifth in the NFL with a team high six interceptions (170 yards – fifth highest single season total in Chiefs history)...(9/8) @ CLE: Led the team with 10 tackles...(9/29) vs. MIA: Recorded a career high three interceptions in the fourth quarter for a career best 71 return yards, including a return of 42 yards...His three interceptions in one game tied for the most in the NFL in 2002 and were the most in Chiefs history since CB Albert Lewis had three vs. ATL (9/1/91)...(10/6) @ NYJ: Had an interception before leaving in the second quarter with a shoulder injury...(10/13) @ SD: Streak of consecutive starts ended at 37 when placed on the inactive list for the game...(10/27) vs. OAK: Returned to the starting lineup... (12/1) vs. AZ: Amassed a career high three QB pressures and a 50-yard interception return...(12/8) vs. STL: Recorded a sack and returned an interception for 49 yards...(12/25) @ DEN: Recovered a fumble...(12/22) vs. SD: Suffered right hamstring strain...2001: Started all 16 games at strong safety...Third on team and topped all Chiefs defensive backs with 126 tackles (76)...Also added 2.0 sacks (minus-12 yards), five tackles for loss, two interceptions, six QB pressures, two fumble recoveries, a forced fumble and seven passes defensed...Also added four special teams stops...(9/9) vs. OAK: Produced a sack and strip...(9/30) @ WAS: Intercepted a pass...(10/21) @ AZ: Registered a season high 13 tackles...(11/25) vs. SEA: Had two QB pressures and a sack...(11/29) vs. PHI: Produced 13 tackles and returned an interception 13 yards...(12/30) @ JAX: Produced a team-high 10 tackles and two passes defensed...2000: Became first rookie to start all 16 games (all at strong safety) since Kevin Ross in 1984...Received the Mack Lee Hill Award as the Chiefs most outstanding rookie or first-year player...Compiled 101 tackles (83) to rank third on the team...Those 101 tackles were the fourth-highest total by a Chiefs rookie and the most by a KC rookie defensive back...Led the team with 11 passes defensed and tied for second with two interceptions...Also made a sack (minus-11 yards), a fumble recovery, two forced fumbles, three QB pressures and eight special teams tackles...(9/3) vs. IND: Started in his NFL debut and had eight tackles and a pass defensed...Became the first Chiefs rookie to start on Opening Day since Percy Snow in 1990 and was the first rookie safety to start the regular season opener for Kansas City since Gary Barbaro in 1976...(9/24) @ DEN: Registered his first NFL sack, which forced a fumble...(10/2) vs. SEA: Forced a fumble...(10/22) vs. STL: Picked off his first NFL pass and returned it 28 yards...(10/29) @ SEA: Amassed a career high three passes defensed and an interception...(12/4) @ NE: Recovered a fumble ...Kansas City's third round (85th overall pick) in 2000 NFL Draft.

COLLEGE: Played in 33 games (22 starts) at Arkansas-Pine Bluff, totaling 121 tackles (76), nine tackles for loss, eight interceptions for 88 yards, a fumble recovery, a forced fumble and 21 passes defensed...Also contributed a sack and 20 special teams stops...Started all 11 games at free safety and made 62 tackles (36) in 1999...Produced four interceptions for 68 yards and also added six tackles for loss

and five passes defensed...Second team All-Southwestern Conference performer in 1998 at free safety...In 11 starts, racked up 54 tackles (35), four interceptions, a forced fumble and 16 passes defensed...Joined the team as a walk-on in 1997...Had five tackles, a sack, a fumble recovery and 20 special teams tackles in his first season...Majored in Business Management.

PERSONAL: Exceptional prep athlete at England (Ark.) High School...All-league as two-way performer in football and was named to the All-Arkansas basketball team as a senior...Younger brother, Broderick Green, played running back at the University of Southern California.

Y	EAR	TEAM	GP	GS S	ACKS	YDS	FF	FR	PD	INT	YDS
20	000	KC	16	16	1.0	11.0	2	1	7	2	28
20	001	KC	16	16	2.0	12.0	1	2	7	2	44
20	002	KC	13	13	1.0	4.0	0	1	8	6	170
20	003	KC	16	16	2.0	12.0	1	0	12	6	63
20	004	KC	12	11	0.0	0.0	4	0	7	4	92
20	005	KC	16	16	0.0	0.0	1	0	8	6	106
20	006	KC	14	14	0.0	0.0	2	1	7	3	39
20	007	KC	15	1	0.0	0.0	1	0	3	0	0
N	FL TC	TALS	118	103	6.0	39.0	12	5	59	29	542

CAREER SINGLE GAME HIGHS

Tackles: 14 (12/20/03) vs. MIN

Interceptions: 3, twice, last (11/27/05) vs. NE

Return Yards: 71 (9/29/02) vs. MIA

Passes Defensed: 3, twice, last (12/28/03) vs. CHI

Forced Fumbles: 2 (12/10/06) vs. BAL.

Fumble Recoveries: 1, four times, last (12/15/02) @ DEN



SAM

COLLEGE: FRESNO STATE

Raiders 3rd round pick in 2003.

WILLIAMS **BORN: 7/28/80** 6-5 **RAIDERS: 6** NFL: 6

PRO: Athletic defender who has been a solid contributor to the Raiders defense...2007: Played in 11 games, starting four at outside linebacker for Raiders...Recorded 16 tackles, a pass defensed and a forced fumble...Missed five games due to injury...(9/9) vs. DET: Started at LB...Made three solo tackles...(9/16) @ DEN: Started at LB...Had four solo tackles and assisted on three others... (9/23) vs. CLE: Started at LB...Assisted on one tackle... (9/30) @ MIA: Started at LB...Recorded one pass defensed...(11/18) @ MIN: Saw time on special teams...Recorded one special teams tackle...(11/25) @ KC: Saw time at LB and on special teams...Assisted on one tackle...(12/2) vs. DEN: Saw time on special teams...(12/9) @ GB: Saw time on special teams...(12/16) vs. IND: Saw time at LB and on special teams...Recorded one solo tackle...Had one special teams tackle and forced KR to fumble...(12/23) @ JAX: Saw time at LB and on special teams...(12/30) vs. SD: Saw time at LB...Had one solo tackle...2006: Started 13 games for the Silver and Black...Posted 37 tackles, one sack and a fumble recovery for a touchdown...(9/11) vs. SD: Recorded three tackles...(9/17) @ BAL: Inactive...(10/1) vs. CLE: Recorded three tackles and first career touchdown on 30-vard fumble recovery...(10/8) @ SF: Recorded three tackles...(10/15) @ DEN: Started at LB. recorded two tackles...(10/29) vs. PIT: Started at LB, recorded three tackles and a special teams stop...(11/6) @ SEA: Made the starting lineup for the rest of the season and recorded four tackles and first career sack...(11/12) vs. DEN: Started at LB, recorded two tackles...(11/19) @ KC: Registered three tackles...(11/26) @ SD: Registered two tackles...(12/3) vs. HOU: Started at LB, recorded five tackles...(12/10) @ CIN: Registered four tackles...(12/17) vs. STL: Registered three tackles...(12/23) vs. KC: Started at LB...(12/31) @ NYJ: Started at LB...2005: Entered the season as a projected starter at OLB, but missed the entire season after suffering a torn ACL during training camp...Started in the first preseason game (8/13) @ SF at OLB, but injured his knee in practice the following week...Inactive for the last two preseason games before being placed on Injured Reserve (8/29)...2004: Saw action in nine games at LB and started four contests...Also contributed on special teams...Missed the first five contests due to a shoulder injury suffered in training camp...Received the Ed Block Courage Award, given annually to the player who has demonstrated tremendous courage while rehabilitating from injury...(10/17) vs. DEN: Saw first action of the season at LB and made two tackles...Also had one tackle on special teams...(10/24) vs. NO: Played at LB, making two tackles...(10/31) @ SD: Played at LB, making four tackles...(11/21) vs. SD: Made first career start at OLB and played on special teams...(11/28) @ DEN: Played at LB, recording six tackles and one pass defensed...(12/5) vs. KC: Started at OLB, recording two tackles and one pass defensed...(12/12) @ ATL: Started at OLB, recording four tackles and a pass defensed...(12/19) vs. TEN: Started at OLB, making six tackles, all solo stops...Inactive for the final two games of the season...2003: (9/22) @ DEN: Played for the first time in his career at DE after being inactive for first two regular season games...Also saw action on special teams before suffering a season-ending knee injury...Inactive for next seven games before being placed on Injured Reserve (11/17)...Selected by the Raiders in the third round (83rd overall) of the 2003 NFL Draft.

COLLEGE: Four-year letterman at Fresno State...Recorded 145 tackles with four sacks for minus-19 yards and 13 stops for losses of 36 yards in 45 games...All-Western Athletic Conference honorable mention as a senior after recording 60 tackles with six stops for losses of 11 yards and three quarterback QB pressures...Intercepted a pass and deflected six others...Also recovered two fumbles...Set up a score when he advanced a fumble recovery six yards, deflected a pass and had seven tackles with a pressure against Wisconsin...Posted a season high 11 tackles vs. Oregon while playing strongside LB...Batted away four passes, intercepted another for a two-yard return and was in on three solo tackles against Nevada and followed with 10 tackles and two stops for losses against San Jose State...Played in every game, starting the final seven contests at weakside OLB as a junior...Recorded 61 tackles, two sacks for minus-seven yards and four stops for losses of 11 yards...Caused a fumble...Blocked an extra point attempt and posted four hits against Colorado and picked off a pass to set up a score vs. Boise State...Collected three tackles and blocked a punt against Utah State and had six tackles in Silicon Valley Football Classic against Michigan State...Played in 10 games as a reserve OLB, seeing action mostly on special teams and recorded 16 tackles as a sophomore...Had a season high four tackles vs. Nevada...As a redshirt freshman, played in 11 games, collecting eight tackles...Sociology major.

PERSONAL: Attended Clayton Valley High in the Bay Area suburb of Concord... Recorded 138 tackles (79 solo) and five interceptions (two were returned for touchdowns) as a senior...Also had 10 deflected passes and two blocked PATs to help Ithe team to a 9-3 record (best in a decade)...First team All-Bay Valley Athletic League and All-Bay Area by the Oakland Tribune and named to the San Francisco-Metro all-star team by the San Francisco Examiner...Named Clayton Valley High's "Mr. Defense."

YEAR	TEAM	GP	GS SA	CKS	YDS	INT	FF	FR	
2003	OAK	0	0	0	0	0	0	0	
2004	OAK	9	0	0	0	0	0	0	
2005	OAK	0	0	0	0	0	0	0	
2006	OAK	15	13	1	4	0	0	1	
2007	OAK	11	4	0	0	0	0	0	
NFL TO	TALS	35	17	1	4	0	0	1	

CAREER SINGLE GAME HIGHS

Tackles: 6, twice, last (12/19/04) VS. TEN

Passes Defensed: 1, five times, last (9/30/07) @ MIA



GIBRIL WILSON

BORN: 11/12/1981 RAIDERS: 1 6-0 NFL: 5

Giants, 2004-07.

Signed by the Raiders as a free agent in March, 2008.

PRO: Key member of N.Y. Giants defense that won Super Bowl XLII...Has played in 52 games with 51 starts...Has amassed 378 tackles (296 solo), 23 passes defensed, 11 interceptions, six sacks, six forced fumbled and three fumble recoveries in his career...2007: Started in every game he was active for at safety...Recorded 92 tackles (78), seven passes defensed and four interceptions...Preserved the Giants Super Bowl XLII victory by batting down a pass on fourth-and-20...(9/9) @ DAL: Finished with nine tackles (seven) and an interception...(9/16) vs. GB: Registered six tackles (three) and an interception...(9/23) @ WAS: Finished with five tackles (four)...(9/30) vs. PHI: Led Giants with 10 tackles (seven)...Tight coverage of Eagles wide receivers help the Giants defense set a team record with 12 sacks...(10/7) vs. NYJ: Finished with seven tackles (four)...(10/15) @ ATL: Finished with three solo tackles...(10/21) vs. SF: Had seven tackles (three) and a QB hurry...(10/28) @ MIA: Started and finished with eight tackles (three) and a QB hurry...(11/11) vs. DAL: Started and finished with a team and season-high 14 tackles (nine) and an interception...Recorded his third interception of the season when he picked off pass in the second quarter...It was his third pick of the season, tying the career high he set as a rookie in 2004 and tying him for the team lead...(11/18) @ DET: Finished with three tackles (two), one QB hurry, two passes defensed and one interception...The interception was his team and career high fourth of the season...(11/25) vs. MIN: Started and finished with seven tackles (six)...(12/2-16): Inactive...(12/23) @ BUF: Returned to the starting lineup after missing three games with a knee injury...Recorded a team high eight tackles (four) and one pass defensed...(12/29) vs. NE: Finished with eight tackles (seven)...Postseason: (1/6/07) @ TB: Finished with five tackles (four) in NFC Wild Card Game...(1/13/07) @ DAL: Finished with a team-high 14 tackles (six solo) and one pass defensed in NFC Divisional Playoff Game...(1/20/07) @ GB: Finished with a team high eight tackles (six) and a pass defensed in NFC Championship Game...Nearly intercepted attempt in the first quarter...(2/3/07) vs. NE: Finished with six tackles (two), two QB hits and one pass defensed in Super Bowl XLII...Ended the Patriots last drive to preserve the Giants Super Bowl victory by breaking up a deep attempt on fourth-and-20...2006: Started 15 regular season games and the NFC Wild Card Game at SS...Finished the season second on the team with a career high 121 tackles (81), two interceptions, six passes defensed, three forced fumbles and two fumble recoveries...(9/17) @ PHI: Recorded nine solo tackles, one pass defensed and one forced fumble...Stopped RB for no gain on fourth-and-one in the fourth quarter...Made hit to force a fumble that was recovered by teammate in the fourth guarter to help spark the Giants comeback victory...(12/10) at CAR: Finished with six tackles (four) and two interceptions...Recorded both of his interceptions on the season in the third quarter of that game, when he intercepted two passes...(12/30) at WAS: Contributed eight tackles (six), one QB hit and one pass defensed...Broke up a key pass in the fourth quarter to end the Redskins final drive...2005: Started all 16 regular season games and the NFC Wild Card Game at SS...Led the team with 110 tackles (88) and had two interceptions, five passes defensed, three sacks and two forced fumbles...(9/11) vs. AZ: Finished with five tackles (four) and an interception...Intercepted a pass and returned it 17 yards...(11/20) vs. PHI: Recorded a team-high eight tackles (seven) and an interception...2004: Played in eight games with seven starts as a rookie...Tied for the team lead with three interceptions and recorded 55 tackles, three sacks, five passes defensed and one forced fumble...NFL Defensive Rookie of the Month for October...Missed the final seven games of the season due to a burner suffered (11/14) @ AZ...(11/7) vs. CHI: Had a team high nine tackles, a sack and a forced fumble...Recorded his third sack of the season when he stripped ball carrier to force a fumble...Fifth round (136th overall) pick by Giants in 2004 NFL Draft.

COLLEGE: Played in 26 games (20 starts) at Tennessee and recorded 196 tackles (138 solo) with 5.5 sacks for 28 yards, 13.5 stops for losses of 49 yards, two forced fumbles, a fumble recovery, three interceptions and 17 pass deflections...All-Southeastern Conference second team selection by the coaches in 2003...As a senior in 2003, started every game at strong safety and finished second on the team with 114 tackles (81), including three sacks for 13 yards and eight stops for losses of 30 yards...Played at San Francisco City College (2000-01) before transferring to Tennessee in 2002...Listed as the No. 2 defensive back and the No. 25 overall junior college prospect by Rivals.com and as the No. 2 safety junior college prospect by JCFootball.com 101...Named first team junior college All-American as a sophomore and All-Golden Gate Conference as a freshman and sophomore...Recorded 135 tackles, 9.5 sacks and five interceptions for the Rams...Helped CCSF win two national, state and conference titles...Sociology Major

PERSONAL: Was a prep star in the Bay Area, playing both defensive back and receiver at San Jose's Oak Grove High School...Made the All-San Jose Mercury News football squad in 1999...Also earned all-league honors as a two-way performer.

YEAR	TEAM	GP	GS SA	CKS	YDS	FF	FR	PD	INT	YDS
2004	NYG	8	7	3	11	1	0	2	3	39
2005	NYG	16	16	3	19	2	0	2	2	36
2006	NYG	15	15	0	0	3	2	8	2	25
2007	NYG	13	13	0	0	0	1	7	4	12
NFL TO	TALS	52	51	6	30	6	3	19	11	112

CAREER SINGLE GAME HIGHS

Interceptions: 2 (12/10/06) @ CAR Tackles: 15 (1/8/06) vs. CAR

Sacks: 1, six times, last (12/11/05) @ PHI

Passes Defensed: 2, seven times, last (11/18/07) @ DET



MARK WILSON

63

BORN: 11/11/80 RAIDERS: 3 6-7 32 NFL: 3

COLLEGE: CALIFORNIA

Washington, 2004.

Signed by Raiders as free agent in December, 2006.


PRO: Big, strong tackle with NFL experience...Began career with the Vikings...Appeared in two games in 2004...**2007**: Spent most of the season on the practice squad for the Raiders...Signed to active roster (12/30) vs. SD...**2006**: Signed to the Raiders practice squad (12/1)...Spent training camp and preseason with Minnesota...**2005**: Joined Vikings practice squad after being released by Washington...**2004**: (11/28) @ PIT: Made NFL debut and started...(1/2) vs. MIN: Played in his second NFL game...Selected in the fifth round (151st overall) by Washington in the 2004 NFL Draft.

COLLEGE: Named first team All-Pac 10 in his final year at University of California...Started the final 48 consecutive games for the Bears — best among all current Pac-10 offensive linemen and third nationally for most career starts...The streak started during his freshman year in 2000 and set a Cal record for an offensive lineman... Won the 2003 Brick Muller Award as the team's Most Valuable Offensive Lineman...Named first team Freshman All-American, first team All-Pac 10 by Football News...Also tabbed third team Freshman All-American by The Sporting News...American studies major.

PERSONAL: Prep Star All-American selection, rated as the No. 10 offensive line prospect in the West...Attended Fall River High School in McArthur, Calif....Ended his senior year with 16 receptions for 480 yards and two touchdowns at tight end.

2008 DRAFT CHOICES

1	Darren McFadden	RB	Arkansas
4	Tyvon Branch	СВ	Connecticut
4	Arman Shields	WR	Richmond
6	Trevor Scott	DE	Buffalo
7	Chaz Schilens	WR	San Diego State



TYVON BRANCH

33 св

BORN: 12/11/86 6-0


205

COLLEGE: CONNECTICUT

Raiders 4th round draft pick in 2008 (100th player taken).

COLLEGE: Played in 48 games with 31 starts in the secondary and was team's primary kick returner at UConn...Made 230 career tackles (133 solo) with 7.5 tackles for loss, including a half-sack...Intercepted three passes and broke up 18 more...Also returned 37 kickoffs for 980 yards (26.5 avg.) and a pair of scores...Helped UConn to the 2007 Big East Championship, its first ever, and a spot in the 2004 Motor City and the 2007 Meineke Car Care Bowls...Following his senior season, played in the Hula Bowl and was invited to the NFL Scouting Combine, where he topped all defensive backs with a 4.31 in the 40-yard dash...As a senior, started all 13 games, 12 of them at cornerback with one start at safety against West Virginia ... Named second-team All-Big East and the team's Special Teams MVP after leading the Big East in kickoff returns, running back 27 for 780 yards (28.9 avg.) with two touchdowns...The 780 yards are second-best in UConn history and the 28.9 average is a school record...Became the first Husky to ever return two kickoffs for touchdowns in the same season and one of just seven players in Big East history...Twice named Big East Special Teams Player of the Week...Also made 89 tackles on defense and in both punt and kickoff coverage...Returned a kickoff 97 yards for a touchdown against Rutgers and Akron...His 184 kickoff return yards against Rutgers set a school record and he also had a season-high 13 stops in UConn's 38-19 win over the Scarlet Knights... As a junior, started all 12 games at cornerback and led all UConn defensive backs with 79 tackles...Had 47 solo tackles, an interception and four pass break-ups while also both forcing and recovering two fumbles... Was one tackle off of a career high with his 10 against Pittsburgh...Responsible for two turnovers at Rutgers with an interception and a fumble recovery to accompany his team-high nine tackles...Appeared in all 11 games on both defense and special teams, starting the last five contests at cornerback as a sophomore...Had 42 tackles (21) while making half of a tackle for loss, two interceptions and breaking up four other passes...Made a career-high 11 stops against Louisville, which was second on the team...In his first start of the season, recorded nine tackles against Rutgers and intercepted a pass...Appeared in all 12 games as a freshman...Earned a start at cornerback at Georgia Tech, becoming the only true freshman to start a game all season...Returned 10 kickoffs for an average of 20.0 yards...Made 20 tackles, 12 solos...Had a career high four stops, all solo, against Buffalo to help UConn clinch a bowl spot...Exploratory major.

PERSONAL: Earned second team all-state honors at Cicero-North Syracuse High School...Named second team All-Central New York and second team all-area...A tailback and outside linebacker for the Northstars...Won the 2004 National Indoor Track Championship in the 60 meters (6.82)...Gatorade New York State Track Athlete of the Year...Finished first in the state in both the 100 and 200 meters as a senior, setting a school record with a 10.60 in the 100.



DARREN McFADDEN 20 RB


BORN: 8/27/87 6-2

COLLEGE: ARKANSAS

Raiders 1st round draft pick in 2008 (4th player taken).

COLLEGE: Two-time Heisman Trophy runner-up and two-time Doak Walker Award winner (nation's top running back) who shattered numerous school and Southeastern Conference records during his three seasons at Arkansas, establishing himself as one of the conference's elite all-time backs...In 38 games at Arkansas, carried 785 times for 4,590 yards (5.85 avg.) and 41 touchdowns...Caught 46 passes for 365 yards (7.9) and two scores, returned 38 kickoffs for 926 yards (24.4) and a touchdown...Completed 14-of-22 passes (63.6 percent) for 205 yards, seven touchdowns and one interception while recording five solo tackles with a fumble recovery... Totaled 268 points with 44 overall touchdowns and amassed 5,881 all-purpose yards (154.76 yards per game)...Ran for 100-plus vards in 22 games...By gaining 1,113 yards rushing in 2005, 1,647 in 2006 and a schoolrecord 1,830 yards in 2007, he joined Georgia's Herschel Walker (1980-82) as the only players in conference history to rush for more than 1,000 yards as a freshman, sophomore and junior...Consensus All-American as a junior while again winning the Doak Walker Award and finishing second in the Heisman Trophy race...Gained more than 100 yards rushing 10 times, as he broke his own school record with 1,830 yards and 16 touchdowns on 325 rushes (5.6)...Had 21 catches for 164 yards (7.8) and a score, hit on 6-of-11 throws (54.5) for 123 yards and four touchdowns, scoring 102 points...Finished the season with 102 points scored and gained 2,310 all-purpose yards (177.69 yards per game) to set a conference mark and break his own school season record of 2,058 in 2006...His 355 allpurpose yards vs. South Carolina in 2007 set a school record, breaking his own mark of 315 yards vs. South Carolina in 2006...His 321 yards rushing vs. South Carolina in 2007 topped the school record of 271 and tied the conference mark...His 325 runs in 2007 set the school's single-season record and his 4,590 yards rushing shattered previous school all-time record of 3,570 yards and rank second in SEC history behind Walker (5,259 in 33 games, 1980-82)...His average of 120.79 yards per game rushing placed him third on the SEC's career record list behind Walker (159.36 yards per game) and Florida's Emmitt Smith (126.71, 1987-89)... His 2007 total of 1,830 yards on the ground are surpassed only by Walker's 1,891 yards (1981) on the SEC single-season list...Ran for 41 touchdowns during his career, second in school history...Joined Walker (49, 1980-82), Kevin Faulk (46, 1995-98), Carnell Williams of Auburn (45, 2001-04), Dalton Hilliard (44, 1982-85), former Raider Bo Jackson of Auburn (43, 1982-85), Shaun Alexander of Alabama (41, 1996-99) and Charles Alexander (40, 1975-78) as the only players in SEC history to run for 40 or more touchdowns in a career...His 16 touchdown runs in 2007 tied for third on the school's single-season list...His 14 rushing touchdowns tied for seventh on the Arkansas all-time single season list...As a sophomore, his rushing yardage total of 1,647 on 284 attempts (5.8) was more than that of 54 of the 119 Division I-A teams (45.4 percent), while his 14 rushing touchdowns were better than 43 teams nationally (36.1)...Consensus All-American, Doak Walker Award winner and finished second in Heisman Trophy voting...Had 11 receptions for 149 yards (13.5) and a score while completing 7-of-9 passes (77.8 percent) for 69 yards and three touchdowns...Averaged 26.2 yards with a score on 10 kickoff returns and 147 all-purpose yards, scoring 98 points...Rushed for more than 100 yards eight times...Became the first sophomore to win the Doak Walker Award and by winning in 2006 and in 2007, joined Ricky Williams of Texas (1997-98) as the only player to win that honor twice...Was the first player to twice finish second in the voting for the Heisman Trophy (2006-07)...McFadden (1,647 yards in 2006 and 1,830 in 2007) and Felix Jones (1,168 in 2006 and 1.162 in 2007) became the first teammates in SEC history to run for more than 1,000 yards in consecutive seasons and the third tandem to accomplish that feat in one campaign...Set school freshman rushing records with 1,113 yards and 11 scores on 176 carries (6.3) in 2005...Caught 14 passes for 52 yards, returned 12 kickoffs for 348 yards (29.0) and averaged 137.5 all-purpose yards per game...All-American honorable mention by Pro Football Weekly and earned first team freshman All-American accolades...Conference Freshman of the Year by the Associated Press and the SEC's coaches.

PERSONAL: Attended Pulaski Oak Grove (Little Rock, Ark.) High and became the only player from Arkansas to be named to the Parade All-American team in 2004...Two-time allstate, all-area and all-South choice...Arkansas Democrat-Gazette's Offensive Player of the Year as a senior and was selected to their All-Arkansas squad...Atlanta Journal-Constitution's Super Southern 100 and participated in the 2005 Arkansas High School All-Star Game...Class 4A-Southeast Conference's Outstanding Back as a senior after rushing for 1,965 yards and 27 touchdowns on 184 carries... Averaged 10.7 yards per carry and scored three or more rushing touchdowns in six games during his final campaign...Also had three receptions for 67 yards and one score, completed 6-of-15 passes for 75 yards and two touchdowns as a quarterback and returned nine punts for 370 yards and three touchdowns...As a junior, rushed for a school record 2,027 yards and 19 touchdowns on 204 carries...Averaged 9.9 yards per attempt, leading his squad to an 8-4 record and a second place finish in the conference...Hauled in nine passes for 252 yards and two touchdowns as a junior and also earned 103 yards on 12 punt returns...In his sophomore campaign, rushed for 859 yards and 13 touchdowns on 109 carries...Had 12 receptions for 333 yards and five scores, returned 10 punts for 82 yards and 14 kickoffs for 372 vards...Totaled 4.871 vards rushing on 497 attempts in his prep career and averaged 9.8 yards per carry...In addition to football, he was a standout in baseball and track and field as a sprinter.



CHAZ **SCHILENS**

82 WR

BORN: 11/7/85

225

COLLEGE: SAN DIEGO STATE

Raiders 7th round draft pick in 2008 (226th player taken).

COLLEGE: Played in 39 games and caught 103 passes for 1,603 yards and seven touchdowns at San Diego State...Had at least 34 receptions in each of the last three college seasons...As a senior, caught 35 passes for 679 yards and three touchdowns while starting at wide receiver...Set school record with a 97-yard touchdown catch vs. Texas Christian...In 2006, started all 12 games at wide receiver and placed first in yards per catch (14.2 avg.) and second in receptions (34) and receiving yards (483)...Caught six passes for 67 yards

with a long of 20 vs. UTEP...First touchdown of the year came on a 49-yard reception against Air Force...Had five receptions for 69 yards vs. Cal Poly...Caught a 60-yard pass for a touchdown at Wyoming...Had season high seven receptions for 56 yards at New Mexico...Team's starting flanker as sophomore and also saw action on special teams, recording six tackles...Played in all 12 games, starting seven...First career 100-yard receiving game at Hawaii, logging eight catches for 119 yards and a touchdown...Had six catches for 85 yards, including his first career touchdown (20 yards) at Colorado State...Posted three catches against TCU, Ohio State and Air Force and had four catches for 42 yards at Utah...Had his first career reception in the third quarter against UCLA...Ended up with a pair of catches for 25 yards vs. the Bruins...Saw duty in three games as redshirt freshman in 2004...Anthropology major.

PERSONAL: An all-region pick in Arizona as a free safety and receiver at Highland (Gilbert, Ariz.) High School...Caught 35 passes for 648 yards...Recorded 53 tackles with six interceptions on defense...Credited with four pass break-ups and caused three fumbles...Also earned four varsity letters in baseball and was an all-region selection as an outfielder...Invited to Arizona state all-star football game...Selected in Major League Baseball Draft by the Detroit Tigers out of high school.



TREVOR SCOTT

91 DE

BORN: 8/30/84

6-5


255

COLLEGE: BUFFALO

Raiders 6th round draft pick in 2008 (169th player taken).

COLLEGE: Starter at defensive end in final two college seasons at the University of Buffalo after spending first two years as a tight end...Recorded 10 sacks as a senior, the most by a Bulls defender since the team joined the NCAA Division 1-A in 1999 and ranked fourth overall...Added 15 tackles for losses...In 2006, started all 12 games at defensive end and in only his first year playing the position, led the Bulls with nine sacks and also recorded 45 tackles...Awarded as the team's best defensive lineman after totaling a teambest 13.5 tackles for loss...Recorded two sacks at Northern Illinois and registered 1.5 sacks and recovered a fumble against Miami (Ohio)...Had two sacks and three guarterback hurries against Kent State...Earned two sacks and blocked a kick at Wisconsin...Recorded a season high eight tackles against Central Michigan...As sophomore, played in seven games as a reserve tight end and had eight catches for 55 vards...Had a career best six catches for 42 yards, including a season high 21-varder at Western Michigan...Had a catch for six yards at Syracuse and a catch for seven yards at Toledo...Added a pair of special teams tackles...As redshirt freshman in 2004, played in 10 games, highlighted by a 42-vard catch during the Bulls win over Central Michigan...Saw action in three of the four games in which Buffalo compiled 200-plus rushing yards vs. Central Florida, at Marshall and against Central Michigan...Recorded two tackles against Kent State, Central Michigan and at Connecticut...Sociology major.

PERSONAL: Two-time all-Northern selection at Potsdam (N.Y.) High while playing tight end and outside linebacker...Earned two letters and was twice a captain...Team MVP as a junior and senior and was a Watertown Daily Times first team selection...Also earned four letters in track and field and two in basketball...Caught the game-winning touchdown and two-point conversion in the final 30 seconds of a high school game with Potsdam to help his team win by a point.



ARMAN SHIELDS

34 WR

BORN: 7/10/85

6-1

195

COLLEGE: RICHMOND

Raiders 4th round draft pick in 2008 (125th player taken).

COLLEGE: Caught 160 passes for 1.930 yards to rank second in school history and ayeraged 12.0 yards per catch and scored 13 touchdowns during career at Richmond...Finished his Spiders career with seven 100-yard receiving performances in 37 games...In 2007, caught 14 passes for 125 yards and averaged 8.9 yards per catch as season was cut short due to injury...As a junior, second team All-Atlantic 10 selection...Reeled in a career high five touchdown passes...Ranked 47th in the country (fifth in the Atlantic-10) with 64.3 receiving yards per game and 29th nationally (seventh in the conference) with 5.4 receptions per game...In Richmond's season opening 13-0 win at Duke, caught five passes for 69 yards and a touchdown...Had a career best 41-yard kickoff return against Delaware...Also caught seven passes for 83 yards vs. the Blue Hens...Caught two touchdown passes and collected 124 yards receiving in a late season game at Villanova...Hauled eight passes in each of Richmond's final three games of the season...In 2005, helped an offense which scored 349 points, second-most all-time at Richmond...Recorded five, 100-plus yard receiving games...He was the first Spider to break the century mark five times in a season since 1992...Hauled in 62 catches for 842 yards and four touchdowns...His 62 catches ranked third on the Richmond all-time single season reception list...His 842 yards were sixth-best in a single-season at Richmond... Garnered a 14-catch game in the Spiders double-overtime win over Hofstra, the third highest single-game total in Spider history and the most since Walker Gillette's 20-catch game in 1968...Played in 10 games, starting three as redshirt freshman in 2004...Second on team with 30 receptions and 320 receiving yards... Tied for team lead with four receiving touchdowns.

PERSONAL: Earned All-Conference honors after leading Gonzaga College High in Washington D.C. to its first conference championship in 2002...Had 26 receptions for 350 yards and five touchdowns as a senior...Recorded 22 tackles, four pass break-ups and one interception for the conference's top-ranked defense...Also helped lead the track team to a conference title.

ROOKIE, FIRST-YEAR FREE AGENTS

JESSE BOONE

70 c

BORN: 1/28/82 6-5 300 UTAH

PRO: Spent the 2007 season on Raiders practice squad after signing with Silver and Black during training camp.

COLLEGE: Three-year starter who began his career at left tackle before moving to center...Second team all-conference...Academic All-MWC...Named to the preseason Rimington Trophy watch list, honoring the nation's best center.

PERSONAL: Both parents attended BYU... Father played football for BYU...Brother Aaron was a wide receiver at Kentucky and played in the NFL with Dallas (2003), Chicago (2004) and Carolina (2005)...Sister Amy played basketball and volleyball at George Mason.

DARRICK BROWN

39 DB

BORN: 2/18/84 6-4 200 MCNEESE STATE

COLLEGE: Played in all 12 games as a senior at McNeese State, recorded 32 tackles with one for loss...Played two seasons at wide receiver before switching to defensive back in his junior season...As a sophomore started five games and caught five passes for 160 yards and two touchdowns...As a freshman, had 11 catches for 157 yards and a touchdown...Standout track performer, won the Southland Conference title in triple jump in 2006...In 2005, won SLC indoor long jump title.

PERSONAL: All-district running back at Kentwood High in Tangipahoa, La....Gained 2,200 yards in his career...State prep MVP twice in track...Champion in long jump, triple jump and high jump

DERRICK GRAY

92 DE

BORN: 11/11/85 6-4 265 TEXAS SOUTHERN

COLLEGE: In senior season, was selected to the All-Southwestern Athletic Conference Second Team...In that season, he recorded 76 tackles, 24.5 tackles for loss and 9.5 sacks with three forced fumbles...Was chosen as a preseason All-Conference player entering last year.

PERSONAL: Hometown is Silver Springs, Md....Attended Kennedy High School.

GREYSON GUNHEIM

97 DE

BORN: 4/04/1986 6-5 265 WASHINGTON

COLLEGE: Played in 47 games at Washington, starting 41...Defensive captain in 2007...Finished season with 41 tackles, 11 for loss, 6.5 sacks and had one interception with a five-yard return...In 2006, earned All-Pac 10 Honorable Mention after posting 44 tackles and six sacks...In 2005, led team with five sacks and 11 tackles for loss...In 2004, was one of two freshmen to see action in all 11 games.

PERSONAL: Defensive Player of the Year by the Petaluma Argus Courier and first team All-Empire at running back...Rushed for 1,700 yards and 25 touchdowns...On defense, had 55 tackles with 11 sacks...Chosen as a scholar-athlete by the Northern California chapter of the National Football Foundation and College Hall of Fame.

MALIK JACKSON

49 LI

LOUISVILLE

BORN: 6/10/85 6-2 230

COLLEGE: Played in 48 games, starting 28...Recorded 138 tackles in four years with 10 sacks, one interception, three fumble recoveries and two forced fumbles...Second team All-Big East in 2006 after ranking second in conference in sacks with nine.

PERSONAL: Three-year letter winner and two-year starter at Dunwoody (Ga.) High...All-region and second team all-county honors as a defensive back.

DRISAN JAMES

13 WR

BORN: 1/1/85 5-11 185 BOISE STATE

PRO: Spent much of 2007 season on Raiders practice squad...Entered NFL with Chicago Bears after going undrafted last year.

COLLEGE: At Boise State, finished second on team with 33 catches for a team-best 554 yards and two touchdowns as a senior in 2006...Led the team in receiving yards per game (46.2) and yards per catch (16.8)...Also rushed seven times for 54 yards...Had a season high 125 yards receiving and a touchdown on three catches against Sacramento State...Caught four passes for 118 yards at San Jose State...Second team All-WAC in 2005...Tied for second on the team with 34 catches and 518 yards.

PERSONAL: Caught 35 passes for 659 yards and six touchdowns as a senior at Westview (Ariz.) High in leading the squad to a conference championship and the state playoffs...He was a two-time all-region selection at wide receiver and named to the 2001 West Valley Dream Team...Also excelled in track and field, winning conference championships in the 100- and 200-meter dashes and the high jump...High school football coach was current Raiders Assistant Coach George Martinez.

MAURICIO LOPEZ

73 סז

BORN: 3/19/80 6-1 330 ITESM MONTERREY

PRO: Was in Philadelphia's 2007 training camp...Spent past three seasons playing in NFL Europa...In 2007, recorded nine tackles (six solo) and one sack for the Cologne Centurions...Had three tackles for Cologne in 2006 and appeared in one game with the Amsterdam Admirals in 2005...Played three seasons for the Mexican National Team.

COLLEGE: Played defensive line Monterrey Tech in Monterrey, Mexico, where he helped the school win the 2000 and 2003 Borregos Championships.

PERSONAL: Born in Mexico City, Mexico.

JEFF OTIS

7 QB

BORN: 1/30/83 6-1 210 COLUMBIA

PRO: In Raiders training camp in 2007 and re-signed during 2008 offseason...Spent brief stint on Kansas City's practice squad in 2007...Allocated to NFLE in 2006 by Arizona.

COLLEGE: Left Columbia ranking second on the school's all-time passing list in yardage (4,666) and pass completions (429)...Earned the starting role in 2003 and responded by finishing third in the conference in per game passing average at 255.2 yards per contest and named his team's outstanding player...Seventh in Division I-AA in completions per game and finished third on Columbia's all-time single-season list with 217 completions.

PERSONAL: Competed in football and track at Christian Brothers College High School in St. Louis...Member of the Missouri East All-Star Team, All-West County selection and St. Louis Post Dispatch Super 30 nominee...Father Jim, played in NFL for St. Louis Cardinals.

LOUIS RANKIN

41 RE

BORN: 5/4/85 6-1 205 WASHINGTON

COLLEGE: Totaled 2,480 yards with 11 touchdown and a 5.1 yards per carry average at Washington...Also hauled in 205 receiving yards and two touchdowns...In 2007, totaled 1,294 yards, good for fifth in the Husky record books for season yardage...Named to All-Pac-10 second team...Third Washington running back to have two, 200-yard games in a career...Ranked second in Pac-10 in all purpose yards and second in Washington history with 2,396 yards.

PERSONAL: Scored 41 touchdowns as a senior, at Lincoln High in Stockton, the most in school history, second in California and fifth all-time in the San Joaquin Section...Added 2,245 rushing yards as a senior...First team all-state by CalHi Sports...Also was a member of Lincoln's basketball and track team.

MARCEL REECE

81 wr

BORN: 6/23/85 6-3 240 WASHINGTON

COLLEGE: Had 48 receptions for 980 yards and nine touchdowns at Washington...Started all 13 games as a senior and earned a team award for most improved offensive player...Set Washington record for longest play from scrimmage with a 98-yard touchdown reception vs. Arizona...Finished season with 39 receptions for 761 yards and eight touchdowns...At El Camino CC, helped lead Warriors to 11-1 record and a trip to California state semifinals.

PERSONAL: Attended Hesperia (Calif.) High...First team all-league performer in football, basketball and track...Had 41 receptions for 989 yards and 11 touchdowns in his senior season.

BRANDON RODD

50 (

BORN: 11/1/85 6-4 305 ARIZONA STATE

COLLEGE: Started all 36 games he played, 13 at left tackle as a senior and 23 at guard ... Earned All-Pac-10 honorable mention three times...Also excelled in the classroom, earning All-Academic Pac-10 in all of his four years...Was named to the 2007 preseason Lombardi Trophy watch list.

PERSONAL: Attended Aeia High in Hawaii...Two-time all-state football selection (2001 and 2002).

DARRELL STRONG

45 TE

BORN: 5/21/86 6-5 265 PITTSBURGH

COLLEGE: Totaled 64 catches with 783 yards and seven touchdowns at Pitt...As a senior starter at tight end, posted career highs in catches (29) and receiving yards (328)...Also tied career high in TDs (three)...Played in 10 games, making four starts as a junior and had 15 catches for 171 yards (11.4 avg.) with three TDs...Matched his career high with four catches vs. Toledo (51 yards)...Also had a one-yard TD catch vs. the Rockets...As a sophomore, played in all 11 games and started two in his first season at tight end...Had 16 receptions for 226 yards (14.1) and a TD...Had two, 2-point conversion catches...Scored his first TD with an eight-yard catch vs. South Florida...Played in all 12 games as a fresh-

man reserve receiver, making one start when Pitt opened in a four-receiver set at Notre Dame.

PERSONAL: Two-year starter for perennial Florida power Plantation High...All-Broward County and all-district honoree...Started at receiver as a junior and quarterback as a senior...Threw for 1,330 yards and 17 touchdowns as a senior...Completed 63-of-109 passes (.577)...Helped team to a two-year mark of 21-3 (.875) and back-to-back district championships and Florida 6A playoff berths...Selected to play in the prestigious Broward-Dade County All-Star Game...Lettered in basketball and track and field.

CHRIS WAGNER

43 TE

BORN: 6/14/85

6-6

255

S. DAKOTA STATE

COLLEGE: Ranked third on the team in receptions with 25 and added 249 yards with four touchdowns...In 2006, named to All-Great West team...Also lettered in basketball in 2005-06 season.

PERSONAL: Born in Brookings, S.D. and attended Brookings High School...Team captain for both football and basketball...Also competed in track.

TODD WATKINS

19 WR

BORN: 6/22/83

6-2

190

BYU

PRO: Taken in the seventh round of the 2006 NFL Draft by the Arizona Cardinals and spent most of his rookie season on the practice squad...Signed to Atlanta Falcons practice squad.

COLLEGE: Transferred to BYU from Norfolk State in 2004...During his first game at BYU, made a 50-yard catch against double coverage to set up a touchdown in a 20-17 win against Notre Dame...Totaled 52 receptions for 1,042 yards and six touchdowns in his first season...Averaged a Mountain West Conference record 94.7 receiving yards per game and 20 yards per reception...Named Sports Illustrated's best deep threat in the nation, first team All-MWC and Honorable Mention All-American...Finished his senior season with 40 receptions for 678 yards and a team-high nine touchdowns...In the Las Vegas Bowl against California, made five catches for 93 yards and a touchdown.

PERSONAL: Attended Helix High in San Diego, where he lettered in football, volleyball, soccer and track...Was the only athlete in 25 years at Helix High to letter in four different sports...High school teammates included New Orleans Saints running back Reggie Bush and San Francisco 49ers quarterback Alex Smith.

2008 RAIDERS ALPHABETICAL ROSTER

					ALL AGE	S AS OF JU	ULY 1, 2008)		
NO	NAME	POS	HT	WT	AGE	EXP	COLLEGE	HOMETOWN	HOW ACQ.
47 21	Alston, Jon Asomugha, Nnamdi	LB CB	6-0 6-2	225 210	29 31	3 6	Stanford California	Los Angeles, CA	FA-'07 D1-'03
27	Baker, Rashad	S	5-10	200	30	5	Tennessee	Los Angeles, CA Camden, NJ	WAI-'07
70	Boone, Jesse	č	6-5	300	30	1	Utah	Fillmore, UT	FA-'07
35	Bowie, John	CB	5-11	190	28	2	Cincinnati	Columbus, OH	D4-'07
33 39	Branch, Tyvon	S	6-0	205	25 28	R	Connecticut	Cicero, NY	D4-'08
57	Brown, Darrick Brown, Ricky	DB LB	6-4 6-2	200 235	28 28	R 3	McNeese State Boston College	Tangipahoa, LA Cincinnati, OH	FA-'08 FA-'06
56	Burgess, Derrick	DE	6-2	260	33	8	Mississippi	Greenbelt, MD	UFA-'05 PH
29	Bush, Michael	RB	6-1	245	28	1	Louisville	Louisville, KY	D4-'07
66	Carlisle, Cooper	G WB	6-5	295 200	34 30	9	Florida	McComb, MS	UFA-'07 DEN
18 59	Carter, Drew Condo, Jon	LS/LB	6-3 6-3	250	30	5 2	Ohio State Maryland	Solon, OH Philipsburg, PA	UFA-'08 CAR FA-'06
40	Cooper, Jarrod	S	6-1	215	34	8	Kansas State	Pearland, TX	FA-'04
89	Curry, Ronald	WR	6-2	210	33	7	North Carolina	Hampton, VA	D7-'02
38	Echemandu, Adimchin		5-10	225	31	5	California	Hawthorne, CA	FA-'08
58 50	Edwards, Kalimba	DE LB	6-6 6-4	265 240	32 30	7 4	South Carolina	East Point, GA Somerset, NJ	UFA-'08 FA-'05
31	Ekejiuba, Isaiah Eugene, Hiram	S	6-2	200	31	3	Virginia Louisiana Tech	Jeanerette, LA	FA- 05 FA-'06
25	Fargas, Justin	RB	6-1	220	32	6	Southern California	Sherman Oaks, CA	D3-'03
76	Gallery, Robert	G	6-7	325	31	5	Iowa	Masonville, IA	D1-'04
92	Gray, Derrick	DE	6-4	265	26	R	Texas Southern	Silver Spring, MD	FA-'08
74 36	Green, Cornell	T BB	6-6 6-0	315 230	35 32	9 6	Central Florida	St. Petersburg, FL	UFA-'07 TB UFA-'07 ATL
64	Griffith, Justin Grove, Jake	С	6-4	300	32	5	Mississippi State Virginia Tech	Magee, MS Forest, VA	D2-'04
97	Gunheim, Greyson	DE	6-5	265	26	Ř	Washington	Sebastopol, CA	FA-'08
23	Hall, DeAngelo	СВ	5-10	200	28	5	Virginia Tech	Chesapeake, VA	TR-'08 ATL
77	Harris, Kwame	T	6-7	325	30	5	Stanford	Newark, DE	UFA-'08
44	Hartwell, Edgerton	LB	6-1	240	34	8	Western Illinois	Las Vegas, NV	UFA-'08 ATL
75 15	Henderson, Mario Higgins, Johnnie Lee	T WR	6-7 5-11	300 185	27 28	2	Florida State UTEP	Lehigh Acres, FL Sweeny, TX	D3-'07 D3-'07
10	Holland, Jonathan	WR	6-1	195	27	2	Louisiana Tech	Archibald, LA	D7-'07
53	Howard, Thomas	LB	6-3	240	29	3	Texas-El Paso	Lubbock, TX	D2-'06
24	Huff, Michael	S	6-1	205	29	3	Texas	Irving, TX	D1-'06
48	Irons, Grant	LB	6-6	285	33	6	Notre Dame	The Woodlands, TX	FA-'08
49 13	Jackson, Malik James, Drisan	LB WR	6-2 5-11	230 185	27 27	R 1	Louisville Boise State	Dunwoody, GA Phoenix, AZ	FA-'08 FA-'08
11	Janikowski, Sebastian	K	6-2	250	34	9	Florida State	Daytona Beach, FL	D1-'00
37	Johnson, Chris	CB	6-1	200	32	6	Louisvile	Longview, TX	UFA-'07 KC
96	Joseph, William	DT	6-5	310	32	6	Miami (FL)	Miami, FL	FA-'08
93	Kelly, Tommy	DT P	6-6 6-2	300 225	31 35	5 9	Mississippi State Texas A&M	Jackson, MS	FA-'04 D5-'00
73	Lechler, Shane Lopez, Mauricio	DT	6-1	330	32	1	Monterrey Tech	Sealy, TX Mexico City, Mexico	FA-'08
85	Madsen, John	TE	6-5	240	29	3	Utah	West Valley City UT	FA-'06
20	McFadden, Darren	RB	6-2	210	24	R	Arkansas	N. Little Rock, AK	D1-'08
14	McFoy, Chris	WR	6-1	200	28	2	Southern California	Chino, CA	FA-'07
79 80	McQuistan, Paul Miller, Zach	G TE	6-6 6-5	315 255	29 26	3 2	Weber State Arizona State	Lebanon, OR Phoenix, AZ	D3-'06 D2-'07
51	Morris, Chris	C	6-4	305	29	3	Michigan State	Temperance, MI	D2-07 D7-'06
52	Morrison, Kirk	LB	6-2	240	30	4	San Diego State	Oakland, CA	D3-'05
46	O'Neal, Oren	RB	5-11	245	28	2	Arkansas State	Stuttgart, AR	D6-'07
7	Otis, Jeff	QB	6-1	210	29	1	Columbia	St. Louis, MO	FA-'08
41 81	Rankin, Louis Reece, Marcel	RB WR	6-1 6-3	205 240	27 27	R R	Washington Washington	Stockton, CA Hesperia, CA	FA-'08 FA-'08
98	Richardson, Jay	DE	6-6	280	28	2	Ohio State	Washington D.C.	D5-'07
60	Rodd, Brandon	G	6-4	305	26	R	Arizona State	Aiea, HI	FA-'08
26	Routt, Stanford	CB	6-1	195	28	4	Houston	Austin, TX	D2-'05
2 90	Russell, JaMarcus Sands, Terdell	QB DT	6-6 6-7	260 335	26 32	2 6	LSU Tenn. Chattanooga	Mobile, AL Chattanooga, TN	D1-'07 WAI-'03
82	Schilens, Chaz	WR	6-4	225	26	R	San Diego State	Mesa, AZ	D7-'08
91	Scott, Trevor	DE	6-5	255	27	R	Buffalo	Potsdam, NY	D6-'08
95	Shaw, Josh	DT	6-3	305	32	5	Michigan State	Ft. Lauderdale, FL	FA-'07
84	Shields, Arman	WR	6-1	195	27	R	Richmond	Washington, DC	D4-'08
94 86	Spires, Greg	DE TE	6-1 6-5	265 260	37 32	11 8	Florida State Penn State	Cape Coral, FL Allentown, PA	UFA-'08 (TB) UFA-'07 CIN
45	Stewart, Tony Strong, Darrell	TE	6-5	265	26	R	Pittsburgh	Fort Lauderdale, FL	FA-'08
55	Thomas, Robert	LB	6-0	235	32	7	UCLA	El Centro, CA	FA-'06
8	Tuiasosopo, Marques	QB	6-1	220	33	6	Washington	Woodinville, WA	UFA-08
32	Waddell, Michael	CB	5-10	180	31	.4	North Carolina	Elerbe, NC	FA-'08
71 43	Wade, John Wagner, Chris	C TE	6-5 6-6	300 255	37 27	11 B	Marshall South Dakota State	Harrisonburg, VA	UFA-'08 FA-'08
78	Wakefield, Fred	G/T	6-7	295	33	8	Illinois	Brookings, SD Tuscola, IL	UFA-'07 ARI
17	Walker, Javon	WR	6-3	215	33	7	Florida State	Lafayette, LA	FA-'08
16	Walter, Andrew	QB	6-6	230	30	4	Arizona State	Grand Junction, CO	D3-'05
72	Wand, Seth	T	6-7	330	32	6	NW Missouri State	Springfield, MO	FA-'07
61	Warren, Gerard	DT WR	6-4	330 190	33 29	8 1	Florida BYU	Lake City, FL	TR-'07 DEN
19 22	Watkins, Todd Wesley, Greg	WH S	6-3 6-2	190 205	30	9	Arkansas-Pine Bluff	La Mesa, CA England, AR	FA-'08 FA-'08
54	Williams, Sam	LB	6-5	260	31	6	Fresno State	Clayton, CA	D3-'03
28	Wilson, Gibril	S	6-0	210	30	5	Tennessee	San Jose, CA	UFA-'08 NYG
63	Wilson, Mark	Т	6-7	320	31	3	California	McArthur, CA	FA-'06

2008 RAIDERS NUMERICAL ROSTER

NO 2	NAME JaMarcus Russell	POS QB	HT 6-6	WT 260	DOB 8/9/85	EXP 2	COLLEGE LSU	HOMETOWN Mobile, AL
7	Jeff Otis	QB	6-1	210	1/30/83	1	Columbia	St. Louis, MO
8	Marques Tuiasosopo	QB	6-1	220	3/22/79	6	Washington	Woodinville, WA
9	Shane Lechler	P	6-2	225	8/7/76	9	Texas A&M	Sealy, TX
10 11	Jonathan Holland Sebastian Janikowski	WR K	6-1 6-2	195 250	2/18/85 3/2/78	2 9	Louisiana Tech Florida State	Archibald, LA Daytona Beach, FL
13	Drisan James	WR	5-11	250 185	1/1/85	1	Boise State	Phoenix, AZ
14	Chris McFoy	WR	6-1	200	8/14/83	2	Southern California	Chino, CA
15	Johnnie Lee Higgins	WR	5-11	185	9/8/83	2	UTEP	Sweeny, TX
16	Andrew Walter	QB	6-6	230	5/11/82	4	Arizona State	Grand Junction, CO
17	Javon Walker	WR WR	6-3	215	10/14/78	7 5	Florida State	Lafayette, LA
18 19	Drew Carter Todd Watkins	WR	6-3 6-2	200 190	9/5/81 6/22/83	1	Ohio State BYU	Solon, OH La Mesa, CA
20	Darren McFadden	RB	6-2	210	8/27/87	Ř	Arkansas	North Little Rock, AK
21	Nnamdi Asomugha	CB	6-2	210	7/6/81	6	California	Los Angeles, CA
22	Greg Wesley	S	6-2	205	3/19/78	9	Arkansas-Pine Bluff	England, AR
23 24	DeAngelo Hall	CB	5-10 6-1	200 205	11/19/83	5	Virginia Tech	Chesapeake, VA
25	Michael Huff Justin Fargas	S RB	6-1	220	3/6/83 1/25/80	3 6	Texas Southern California	Irving, TX Sherman Oaks, CA
26	Stanford Routt	CB	6-1	195	7/26/83	4	Houston	Austin, TX
27	Rashad Baker	S	5-10	200	2/22/82	5	Tennessee	Camden, NJ
28	Gibril Wilson	S	6-0	210	11/12/81	5	Tennessee	San Jose, CA
29	Michael Bush	RB S	6-1 6-2	245 200	6/16/84	1	Louisville	Louisville, KY
31 32	Hiram Eugene Michael Waddell	CB	6-2 5-10	180	11/24/80 1/9/81	3 4	Louisiana Tech North Carolina	Jeanerette, LA Elerbe, NC
33	Tyvon Branch	S	6-0	205	12/11/86	R	Connecticut	Cicero, NY
35	John Bowie	СВ	5-11	190	5/11/84	2	Cincinnati	Columbus, OH
36	Justin Griffith	RB	6-0	230	7/21/80	6	Mississippi State	Magee, MS
37	Chris Johnson	CB	6-1	200	9/25/79	6	Louisvile	Longview, TX
38 39	Adimchinobi Echemandu	RB DB	5-10 6-4	225	11/21/80	5 R	California	Hawthorne, CA
40	Darrick Brown Jarrod Cooper	S	6-4 6-1	200 215	2/18/84 3/31/78	8	McNeese State Kansas State	Tangipahoa, LA Pearland, TX
41	Louis Rankin	RB	6-1	205	5/4/85	Ř	Washington	Stockton, CA
43	Chris Wagner	TE	6-6	255	6/14/85	R	South Dakota State	Brookings, SD
44	Edgerton Hartwell	LB	6-1	240	5/27/78	8	Western Illinois	Las Vegas, LV
45	Darrell Strong	TE	6-5	265	5/21/86	R	Pittsburgh	Fort Lauderdale, FL
46 47	Oren O'Neal Jon Alston	RB LB	5-11 6-0	245 225	9/8/83 6/4/83	2	Arkansas State Stanford	Stuttgart, AR Los Angeles, CA
48	Grant Irons	LB	6-6	285	7/7/79	6	Notre Dame	The Woodlands, TX
49	Malik Jackson	LB	6-2	230	6/10/85	R	Louisville	Dunwood, GA
50	Isaiah Ekejiuba	LB	6-4	240	10/5/81	4	Virginia	Somerset, NJ
51 52	Chris Morris Kirk Morrison	C LB	6-4 6-2	305 240	2/2/83 2/19/82	3 4	Michigan State	Temperance, MI
52 53	Thomas Howard	LB	6-3	240	7/14/83	3	San Diego State Texas-El Paso	Oakland, CA Lubbock, TX
54	Sam Williams	LB	6-5	260	7/28/80	6	Fresno State	Clayton, CA
55	Robert Thomas	LB	6-0	235	7/17/80	7	UCLA	El Centro, CA
56	Derrick Burgess	DE	6-2	260	8/12/78	8	Mississippi	Greenbelt, MD
57	Ricky Brown	LB	6-2	235	12/27/83	3	Boston College	Cincinnati, OH
58 59	Kalimba Edwards Jon Condo	DE LS/LB	6-6 6-3	265 250	12/26/79 8/26/81	7 2	South Carolina Maryland	East Point, GA Philipsburg, PA
60	Brandon Rodd	G	6-4	305	11/1/85	Ř	Arizona State	Aiea, HI
61	Gerard Warren	DT	6-4	330	7/25/78	8	Florida	Lake City, FL
63	Mark Wilson	T	6-7	320	11/11/80	3	California	McArthur, CA
64 66	Jake Grove Cooper Carlisle	С	6-4 6-5	300 295	1/22/80 8/11/77	5	Virginia Tech Florida	Forest, VA
70	Jesse Boone	G C	6-5 6-5	300	8/11/77 1/28/82	9 1	Utah	McComb, MS Fillmore, UT
71	John Wade	Č	6-5	300	1/25/75	11	Marshall	Harrisonburg, VA
72	Seth Wand	T	6-7	330	8/6/79	6	NW Missouri State	Springfield, MO
73	Mauricio Lopez	DT	6-1	330	3/19/80	1	Monterrey Tech	Mexico City, Mexico
74	Cornell Green	T	6-6	315	8/25/76	9	Central Florida	St. Petersburg, FL
75 76	Mario Henderson Robert Gallery	T G	6-7 6-7	300 325	10/29/84 7/26/80	2 5	Florida State Iowa	Lehigh Acres, FL Masonville, IA
77	Kwame Harris	T	6-7	325	3/15/82	5	Stanford	Newark, DE
78	Fred Wakefield	G/T	6-7	295	9/17/78	8	Illinois	Tuscola, IL
79	Paul McQuistan	G	6-6	315	4/30/83	3	Weber State	Lebanon, OR
80	Zach Miller	TE	6-5	255	12/11/85	2	Arizona State	Phoenix, AZ
81 82	Marcel Reece Chaz Schilens	WR WR	6-3 6-4	240 225	6/23/85 11/7/85	R R	Washington San Diego State	Hesperia, CA Mesa, AZ
84	Arman Shields	WR	6-1	195	7/10/85	R	Richmond	Washington, DC
85	John Madsen	TE	6-5	240	5/9/83	3	Utah	West Valley City UT
86	Tony Stewart	TE	6-5	260	8/9/79	8	Penn State	Allentown, PA
89	Ronald Curry	WR	6-2	210	5/28/79	7	North Carolina	Hampton, VA
90	Terdell Sands	DT	6-7	335	10/31/79	6	Tenn. Chattanooga	Chattanooga, TN
91 92	Trevor Scott Derrick Gray	DE DE	6-5 6-4	255 265	8/30/84 11/11/85	R R	Buffalo Texas Southern	Potsdam, NY Silver Spring, MD
93	Tommy Kelly	DT	6-6	300	12/27/80	5	Mississippi State	Jackson, MS
94	Greg Spires	DE	6-1	265	8/12/74	11	Florida State	Cape Coral, FL
95	Josh Shaw	DT	6-3	305	9/7/79	5	Michigan State	Ft. Lauderdale, FL
96 97	William Joseph	DT DE	6-5 6-5	310 265	9/3/79 4/4/86	6 R	Miami (FL)	Miami, FL
97 98	Greyson Gunheim Jay Richardson	DE	6-5 6-6	280	4/4/86 1/27/84	н 2	Washington Ohio State	Sebastopol, CA Washington D.C.
50	oay monaradon	<i>5</i> L	00	200	1/21/04	_	55 Oldic	washington b.c.

2007 RAIDERS STATISTICS

	RAIDERS	OPPONENTS
FIRST DOWNS		
Rushing		
Passing		
Penalty		
3rd Down: Made/Att./%		82/210
4th Down: Made/Att./%		6/11
TOTAL NET YARDS	 .4717	5466
Avg. Per Game		341.6
Total Plays		
Avg. Per Play		
NET YARDS RUSHING		
Avg. Per Game		145.9
Total Rushes	508	
NET YARDS PASSING		
Avg. Per Game		195.8
Sacked/Yards Lost		27/186
Gross Yards		
Attempts/Completions		439/261
Pct. of Completions		59.5
Had Intercepted		
PUNTS/AVERAGE		
NET PUNTING AVG	73/41.1	
PENALTIES/YARDS		
FUMBLES/BALL LOST		19/8
TOUCHDOWNS		
Rushing		
Passing	17	
Returns	2	
TIME OF POSSESSION		28:51

SCORE BY PERIODS

Period	1	2	3	4	ОТ	Total
RAIDERS	43	75	69	96	0	283
Opponents	88	101	91	115	3	398

SCORING

Player	TDR	TDP	TDRt	PAT	FGS	TP
Janikowski	0	0	0	28/28	23/32	97
Porter	0	6	0	0	0	36
Curry	0	4	0	0	0	28
Fargas	4	0	0	0	0	24
Culpepper	3	0	0	0	0	18
Jordan	3	0	0	0	0	18
Miller	0	3	0	0	0	18
Dwight	0	2	0	0	0	12
Howard	0	0	2	0	0	12
Griffith	0	1	0	0	0	6
Madsen	0	1	0	0	0	6
Rhodes	1	0	0	0	0	6
Warren	0	0	0	0	0	2
RAIDERS	11	17	2	28/28	23/32	283
OPPONENTS	24	17	5	43/43	25/34	398

2-Point Conversions: RAIDERS 2-2; Opponents 1-3

Safety: RAIDERS 1; Opponents 0

						SING					Cools/	
Player	Atts.	Comp.	Yds.	Comp%	Yds/ Atl		TD%	Int	Int%	LG	Sack/ Lost	Rtg
McCown	190	111	1151	58.4	6.06		5.3	11	5.8	46t	14/92	69.4
Culpepper	186	108	1331	58.1	7.16		2.7	5	2.7	59	21/130	78.0
Russell	66	36	373	54.5	5.65	5 2	3.0	4	6.1	32t	6/40	55.9
Walter	8	5	38	62.5	4.75	5 0	0.0	0	0.0	19	0/0	74.0
Curry	1	0	0	0.0	0.00	0 (0.0	0	0.0	0	0/0	39.6
RAIDERS	451	260	2893	57.6	6.41	17	3.8	20	4.4	59	41/262	70.9
Opponents	439	261	3318	59.5	7.56	3 17	3.9	18	4.1	80t	27/186	78.9
		RECEIV	ING					KICI	KOFF RE	ETURN	s	
Player	No.	Yds.	Avg.	LG	TD	Player		No.	Yds.	Avg.	. LG	TD
Curry	55	717	13.0	49	4	Carr		59	1327	22.5	43	0
Porter	44	705	16.0	59	6	Rhodes	3	16	312	19.5	31	0
Miller	44	444	10.1	28	3	Dwight		1	30	30.0	30	0
					0	Griffith		1	11	11.0	11	0
Jordan	28	247	8.8	27	U	Braytor	1	1	6	6.0	6	0

Player	No.	Yds.	Avg.	LG	TD
Curry	55	717	13.0	49	4
Porter	44	705	16.0	59	6
Miller	44	444	10.1	28	3
Jordan	28	247	8.8	27	0
Griffith	26	165	6.3	29	1
Fargas	23	188	8.2	17	0
Rhodes	11	70	6.4	17	0
Madsen	8	102	12.8	39	1
M. Williams Th	M 7	90	12.9	24	0
Dwight	6	98	16.3	28t	2
Higgins	6	47	7.8	16	0
McFoy	1	19	19.0	19	0
O'Neal	1	1	1.0	1	0
RAIDERS	260	2893	11.1	59	17
OPPONENTS	261	3318	12.7	80t	17

RUSHING										
Player	No.	Yds.	Avg.	LG	TD					
Fargas	222	1009	4.5	48	4					
Jordan	144	549	3.8	33	3					
Rhodes	75	302	4.0	25	1					
McCown	29	143	4.9	24	0					
Culpepper	20	40	2.0	9	3					
Griffith	7	27	3.9	6	0					
Dwight	2	12	6.0	10	0					
Russell	5	4	0.8	7	0					
Higgins	2	3	1.5	8	0					
Curry	1	1	1.0	1	0					
Lechler	1	-4	-4.0	-4	0					
RAIDERS	508	2086	4.1	48	11					
OPPONENTS	486	2334	4.8	62t	24					

PUNT RETURNS						
Player	No.	FC	Yds.	Avg.	LG	TD
Higgins	20	6	103	5.2	54	0
Dwight	9	3	54	6.0	16	0
Carr	8	7	52	6.5	24	0
Asomugha	1	0	0	0.0	0	0
RAIDERS	38	16	209	5.5	54	0
Opponents	40	12	445	11.1	90t	2

		PUNTING				
ver	No	Yds. Avg.	Not	тв	In 20	L
yeı	NO.	rus. Avg.	Net	10	20	-
hler	73	3585 49 1	41 1	7	25	7

 Lechler
 73
 3585 49.1
 41.1
 7
 25
 70
 0

 RAIDERS
 73
 3585 49.1
 41.1
 7
 25
 70
 0
 Opponents 71 3044 42.9 39.4 2 28 62 0

Player	NO.	Yas.	Avg.	LG	טו	
Carr	59	1327	22.5	43	0	
Rhodes	16	312	19.5	31	0	
Dwight	1	30	30.0	30	0	
Griffith	1	11	11.0	11	0	
Brayton	1	6	6.0	6	0	
RAIDERS	78	1686	21.6	43	0	
Opponents	43	963	22.4	99t	1	
INTERCEPTIONS						

	INTERCEPTIONS				
Player	No.	Yds.	Avg.	LG	TD
Howard	6	172	28.7	66t	2
Morrison	4	94	23.5	45	0
Routt	3	31	10.3	31	0
Schweigert	2	10	5.0	10	0
Asomugha	1	10	10.0	10	0
Huff	1	4	4.0	4	0
Washington	1	0	0.0	0	0
RAIDERS	18	321	17.8	66t	2
OPPONENTS	20	143	7.2	37	0

		SACKS
Player	No.	Yds.
Clemons	8.0	54
Burgess	8.0	45
Warren	4.0	47
Sapp	2.0	16
Howard	1.0	0
Huff	1.0	0
Morrison	1.0	8
Richardson	1.0	8
RAIDERS	27.0	186
Opponents	41.0	262
I		

		FIELL	GUAL	3			
Player	1-19	20-29	30-39	40-49	50+	Total	
Janikowski	0/0	4/4	6/7	7/10	6/11	23/32	
RAIDERS	0/0	4/4	6/7	7/10	6/11	23/32	
Opponents	1/1	10/10	8/10	6/10	0/3	25/34	

2007 Single Game Bests

INDIVIDUAL

YARDS RUSHING Justin Fargas 9-30 at Miami **RUSHING ATTEMPTS**

Justin Fargas 12-2 vs. Denver

LONGEST RUN

Justin Fargas 9-30 at Miami

RUSHING TOUCHDOWNS

Daunte Culpepper 9-30 at Miami

YARDS PASSING

Daunte Culpepper 11-18 at Minnesota

PASS ATTEMPTS

Josh McCown

9-9 vs. Detroit PASS COMPLETIONS

Josh McCown 9-9 vs. Detroit

LONGEST COMPLETION

Culpepper to Porter 10-21 vs. Kansas City **TOUCHDOWN PASSES**

Josh McCown 12-2 vs. Denver

RECEPTIONS Ronald Curry

9-9 vs. Detroit RECEPTION YARDS

Ronald Curry 9-9 vs. Detroit

LONGEST RECEPTION

Jerry Porter 10-21 vs. Kansas City

TOUCHDOWN RECEPTIONS Jerry Porter

9-30 at Miami TOTAL YDS. FROM SCRIMMAGE SACKS Justin Fargas 9-30 at Miami

MOST FGS ATTEMPTED

Sebastian Janikowski 11-18 at Minnesota

MOST FGS MADE

Sebastian Janikowski 11-18 at Minnesota

LONGEST FG ATTEMPTED

Sebastian Janikowski 11-4 vs. Houston

LONGEST FG MADE

Sebastian Janikowski 11-25 at Kansas City 10-28 at Tennessee

MOST PUNTS

Shane Lechler 10-21 vs. Kansas City Shane Lechler

11-11 vs. Chicago PUNTING AVERAGE

Shane Lechler 10-28 at Tennessee

LONGEST PUNT

Shane Lechler 70 10-28 at Tennessee

LONGEST PUNT RETURN

Johnnie Lee Higgins 12-30 vs. San Diego LONGEST KICKOFF RETURN

Chris Carr

12-30 vs. San Diego

Chris Clemons 11-18 at Minnesota **Derrick Burgess**

11-25 at Kansas City INTERCEPTIONS

Stanford Routt 9-9 vs. Detroit 9-30 at Miami

Kirk Morrison 9-9 vs. Detroit

9-16 at Denver 9-23 vs. Cleveland

Thomas Howard 9-16 at Denver

9-23 vs Cleveland 9-30 at Miami

12-2 vs. Denver Fabian Washington

12-2 vs Denver LONGEST INT. RETURN

Thomas Howard 10-14 at San Diego

TEAM

OFFENSE TOTAL FIRST DOWNS

24 9-9 vs. Detroit FIRST DOWNS RUSHING 15 9-30 at Miami FIRST DOWNS PASSING 16 9-9 vs. Detroit

FIRST DOWNS BY PENALTY 4 11-4 vs Houston

TOTAL NET YARDS 396 9-23 vs. Clevland

OFFENSIVE PLAYS 70 10-18 at Minnesota

AVERAGE PER PLAY

6 9-30 at Miami YARDS RUSHING

299 9-30 at Miami RUSHING ATTEMPTS

49 9-30 at Miami

AVERAGE PER RUSH 6.1 9-30 at Miami

TOUCHDOWNS RUSHING 3 9-30 at Miami

NET YARDS PASSING 311 11-18 at Minnesota

PASS ATTEMPTS

40 9-9 vs. Detroit PASS COMPLETIONS

30 9-9 vs. Detroit AVERAGE PER COMPLETION

17.7 12-9 at Green Bay

COMPLETION PERCENTAGE 75% 9-9 vs. Detroit 12-23 at Jacksonville

TOUCHDOWNS PASSING

3 12-2 vs. Denver MOST POINTS SCORED 35 9-30 at Miami

TIME OF POSSESSION 36:17 9-23 vs. Clevland

3RD DN CONVERSION % 9 9-30 at Miami

DEFENSE

LEAST FIRST DOWNS ALLOWED

11 10-28 at Tennessee LEAST TOTAL YARDS ALLOWED

218 10-28 at Tennessee LEAST 1ST DOWNS ALLOWED BUSH

4 four times

9-9 vs. Detroit 9-23 vs. Cleveland 11-11 vs. Chicago 12-16 vs. Indianapolis

LEAST YARDS ALLOWED RUSHING

58 12-16 vs. Indianapolis LOWEST RUSHING AVG. ALLOWED 2.3 11-11 vs. Chicago

LEAST FIRST DOWNS ALLOWED PASS

3 10-28 at Tennessee LEAST NET YARDS ALLOWED PASSING

26 10-28 at Tennessee

LOWEST COMPLETION % ALLOWED

6 10-28 at Tennessee LOWEST 3RD DOWN CONV. % ALLOWED

1 11-18 at Minnesota

MOST SACKS

3 four times.

11-11 vs. Chicago

11-18 at Minnesota 11-25 at Kansas City

12-16 vs. Indianapolis

MOST INTERCEPTIONS

2 five times.

9-9 vs. Detroit 9-16 at Denver 9-23 vs. Cleveland

9-30 at Miami 12-2 vs. Denver

MOST FUMBLES RECOVERED

3 11-11 vs. Chicago LEAST TIME OF POSS, ALLOWED

23:43 9-23 vs. Clevland LEAST POINTS ALLOWED

12 10-21 vs. Kansas City LEAST TDS ALLOWED RUSH

0 twice

12-16 vs. Indianapolis 12-30 vs. San Diego

LEAST TDS ALLOWED PASS

0 six, last (12-2 vs. Denver)

LAST TIME BY, AGAINST RAIDERS

LAST TIME BY RAIDERS

100 YARDS RUSHING		
Dominic Rhodes	122 yards	12-30-07 vs. San Diego
100 YARDS RECEIVING		
Ronald Curry	120 yards	. 11-18-07 at Minnesota
300 YARDS PASSING		
Daunte Culpepper	344 yards	. 11-18-07 at Minnesota
AT LEAST FOUR TOUCHDOWNS S	CORED	
Harvey Williams	4 touchdowns	. 11-16-97 at San Diego
AT LEAST FIVE FIELD GOALS		· ·
Sebastian Janikowski	5 field goals	. 11-18-07 at Minnesota
THREE PASSES INTERCEPTED	-	
Rod Woodson	3 interceptions	. 9-29-02 vs. Tennessee
KICKOFF RETURN FOR TOUCHDO	OWN	
Doug Gabriel	85 yards	. 12-28-03 at San Diego
PUNT RETURN FOR TOUCHDOWN		
Phillip Buchanon	80 yards	. 12-28-03 at San Diego
INTERCEPTION RETURN FOR TOU	JCHDOWN	_
Thomas Howard	66 yards	. 10-14-07 at San Diego
FUMBLE RETURN FOR TOUCHDO		_
Kirk Morrison	35 yards	12-3-06 vs. Houston
SAFETY	•	
Gerard Warren	tackle in end zone	9-16-07 at Denver
BLOCKED PUNT		
Nnamdi Asomugha		11-7-04 at Carolina
BLOCKED FIELD GOAL		
Tommy Kelly		. 9-23-07 vs. Cleveland
• •		

LAST TIME AGAINST RAIDERS

100 YARDS RUSHING		
Fred Taylor	111 yards	12-23-07 vs. Jacksonville
100 YARDS RECEIVING	•	
Greg Jennings	100 yards	12-9-07 at Green Bay
300 YARDS PASSING		
Donovan McNabb	365 yards	9-25-05 vs. Philadelphia
FOUR TOUCHDOWNS SCORED		
LaDanian Tomlinson	4 touchdowns	10-14-07 at San Diego
FOUR FIELD GOALS		
Mike Nugent	4 field goals	12-11-05 at New York Jets
THREE PASSES INTERCEPTED		
Dwayne Harper		11-27-95 at San Diego
KICKOFF RETURN FOR TOUCHDO		
Joshua Cribbs	•• ; •• •• • • • • • • • • • • • • • •	9-23-07 vs. Cleveland
PUNT RETURN FOR TOUCHDOW		
T.J. Rushing	3	12-16-07 vs Indianapolis
INTERCEPTION RETURN FOR TO		
Clinton Hart	,	12-4-05 at San Diego
FUMBLE RETURN FOR TOUCHDO		
Jyles Tucker	8 yards	12-30-07 vs. San Diego
SAFETY		
James Williams	Tackle in end zone after fumble re	covery 12-16-00 at Seattle
BLOCKED PUNT		
Chris Hayes		1-6-02 vs. N.Y. Jets
BLOCKED FIELD GOAL		
Shaun Rogers		9-9-07 vs. Detroit

RAIDERS TEAM RECORDS

Due to player strikes, the 1982 season was reduced to nine games and the 1987 season was reduced to 15 games.

S	EΔ	S	٥	N

MOST POINTS SCORED 479 (2000)

FEWEST POINTS SCORED

168 (2006)

MOST POINTS ALLOWED 458 (1961)

FEWEST POINTS ALLOWED 175 (1973)

MOST SHUTOUTS

2 (1975) MOST SHUTOUTS AGAINST

3 (1981, 2006) MOST PLAYS

1,101 (1983)

MOST TOTAL YARDS 6,237 (2002)

MOST FIRST DOWNS

366 (2002) MOST TOUCHDOWNS 58 (1967, 2000)

MOST EXTRA POINTS

58 (1967)

MOST FIELD GOALS

35 (1993) MOST TDS, RUSHING

28 (1975)

MOST RUSHING ATTEMPTS 681 (1977)

MOST YARDS RUSHING 2,627 (1977)

BEST AVERAGE RUSHING 4.8 (1996, 2000)

MOST 1ST DOWNS, RUSHING

159 (1975) MOST PASSES ATTEMPTED

619 (2002)

MOST PASSES COMPLETED 418 (2002)

MOST YARDS PASSING 4,689 (2002) MOST OPP, YDS, LOST ON SACKS

666 (1967) **BEST PASSING PERCENTAGE**

67.6 (2002)

MOST PASSES HAD INT. 33 (1964)

MOST TDS. PASSING 36 (1969)

MOST FIRST DOWNS, PASSING 226 (2002)

MOST PASSES INTERCEPTED 35 (1963, 1975, 1980)

MOST YARDS, INTERCEPTIONS 501 (1980)

MOST SACKS

67 (1967) MOST PUNT RETURNS

71 (1985) MOST YARDS. PUNT RETURNS 792 (1985)

MOST KICKOFF RETURNS 83 (2004) 1.832 (2005)

MOST TDS, RETURNS

8 (1968) MOST FUMBLES

46 (1983) MOST FUMBLES LOST

25 (1983)

FEWEST FUMBLES LOST 9 (2002, 2005)

MOST PENALTIES

156 (1994, 1996) **MOST YARDS PENALIZED**

1,274 (1969)

MOST FIRST DOWNS, PENALTY MOST PASSING ATTEMPTS, OPP.

36 (1996) MOST PUNTS

98 (1981, 1998) HIGHEST PUNTING AVERAGE

49.1 (2007)

MOST SAFETIES, SEASON 3 (1981)

LOWEST AVG. ALLOWED ON KOR

15.8 (1977) FEWEST SACKS ALLOWED

27 (2001)

GAME

MOST POINTS SCORED

52 vs. Houston (12-22-63) vs. Carolina (12-24-00) vs. Tennessee (9-29-02)

MOST POINTS, OPPONENT

55 at Houston (9-6-61)

55 vs. San Diego (11-22-81) MOST TOUCHDOWNS

> 7 vs. N.Y. Jets (10-20-63) vs. Houston (12-22-63) vs. Tampa Bay (11-28-76) vs. Carolina (12-24-00)

vs. Tennessee (9-29-02)

MOST FIELD GOALS

5 vs. Denver (12-11-94) at San Diego (10-29-00) at Chicago (10-5-03)

MOST PLAYS

97 vs. Atlanta (11-20-75) MOST TOTAL YARDS

637 vs. Denver (10-25-64) MOST RUSHING ATTEMPTS

64 vs. Buffalo (11-28-77) MOST YARDS RUSHING

356 at Seattle (11-30-87) MOST FIRST DOWNS PASSING

21 at Pittsburgh (9-15-02) MOST PASSES INTERCEPTED

> 6 at Houston (9-7-73) 6 vs. L.A. (10-29-72)

MOST YARDS, INTERCEPTIONS 151 at Miami (12-2-84)

MOST FIRST DOWNS

34 vs. New Orleans (11-9-75) MOST YARDS, KICKOFF RETURNS | MOST FIRST DOWNS, PENALTY

8 at San Francisco (10-8-00)

MOST PENALTIES

20 at Denver (12-15-96)

MOST YARDS, RUSHING, OPP. 296 at New England (10-3-76)

MOST TOUCHDOWNS, RUSHING 5 at Indianapolis (9-10-00)

MOST FIRST DOWNS, RUSHING 21 at Green Bay (9-17-78)

BEST RUSHING AVERAGE

8.1 vs. Cleveland (10-1-06) MOST PASSING ATTEMPTS

65 at Pittsburgh (9-15-02) 63 vs. Washington (10-29-89)

MOST PASS COMPLETIONS 43 at Pittsburgh (9-15-02)

MOST PASSING YARDS

469 vs. Kansas City (11-3-68)

MOST TOUCHDOWNS PASSING

6 vs. Houston (12-22-63) 6 vs. Buffalo (10-19-69)

FEWEST RUSHING ATTEMPTS

7 vs. Buffalo (10-5-63)

MOST YARDS PENALIZED 186 at San Diego (11-15-87)

MOST PUNTS 16 vs. San Diego (10-11-98)

MOST YARDS PUNTING

709 vs. San Diego (10-11-98) BEST PUNTING AVERAGE

57.6 at Denver (9-6-81) **BEST PASSING PERCENTAGE**

89.5 at Denver (11-11-02) MOST PASSES HAD INTERCEPTED

7 vs. Denver (10-16-77) FEWEST YARDS RUSHING, OPP.

10 vs. N.Y. Jets (12-10-00) MOST YARDS PASSING, OPP.

504 vs. Kansas City (11-5-00)

FEWEST YARDS PASSING, OPP. -5 vs. Houston (12-3-06) MOST TOTAL YARDS, OPPONENT

593 at San Diego (11-10-85)

FEWEST TOTAL YARDS, OPPONENT 5 vs. Denver (9-10-67)

TOUCHDOWNS PASSING, OPP. 6 vs. San Diego (11-22-85)

TOUCHDOWNS RUSHING, OPP. 5 vs. San Diego (11-27-60) MOST SACKS

11 at Buffalo (10-15-67) 11 at Denver (11-5-67)

MOST SAFETIES

2 vs. San Diego (10-26-75) MOST YARDS PUNT RETURNS 225 vs. Buffalo (9-15-68)

MISCELLANEOUS

MOST CONSECUTIVE TIMES, FIRST PLACE FINISH

5 (1972-76)

MOST CONSECUTIVE GAMES WON

(Including Postseason Games)

17 (1976-77)

MOST GAMES WON, ONE SEASON (Including Postseason Games)

16 (1976) 15 (1980)

15 (1983)

MOST GAMES WON, SEASON

13 (1967)

13 (1976)

MOST CONSECUTIVE GAMES WON, ONE SEASON (Including Postseason Games)

13 (1976)

MOST CONSECUTIVE HOME GAMES WON

18 (1968-70) MOST CONSECUTIVE ROAD GAMES WON

9 (1967-68)

9 (1974-75) 9 (1976-77) MOST SEASONS LEADING LEAGUE IN SCORING

5 (1967-69, 1974, 1977)

MOST CONSECUTIVE SEASONS LEADING LEAGUE IN SCORING

3 (1967-69)

MOST POINTS OVERCOME TO WIN GAME

- 24 (Raiders vs. Chargers, 11-22-82, trailed 0-24, won 28-24)
- 24 (Raiders at Denver, 9-26-88, trailed 0-24, won 30-27 in OT)

MOST POINTS SINGLE QUARTER

31 (4th quarter — vs. Denver, 12-17-60) (4th guarter — vs. San Diego, 12-8-63)

MOST CONSECUTIVE GAMES SCORING

217 (1966-81)

MOST CONSECUTIVE GAMES SCORING, **TOUCHDOWNS**

97 (1966-73)

RAIDERS LEAGUE RECORDS

		(1960-2007)		Winning
	Won	Lost	Tied	Pct.
HOME	224	135	3	.625
AWAY	176	178	8	.497
Totals	400	313	11	.561

ORIGINAL AFL TEAM WIN-LOSS RECORDS

	(1	960-2007)			Winning
Rank 1.	Team OAKLAND RAIDERS	Won 400	Lost 313	Tied 11	Pct. .561
2.	Kansas City Chiefs	379	333	12	.532
3.	Denver Broncos	378	336	10	.529
4.	New England Patriots	366	349	9	.512
5.	San Diego Chargers	354	359	11	.497
6.	Tennessee Titans	350	368	6	.487
7.	Buffalo Bills	341	375	8	.476
8.	New York Jets	322	394	8	.450

RAIDERS INDIVIDUAL RECORDS

SERVICE

SEASONS ACTIVE

- 16 Tim Brown (1988-03)
- 15 Jim Otto (1960-74)
- 15 Art Shell (1968-82)
- 15 Gene Upshaw (1967-81)
- 14 Fred Biletnikoff (1965-78)
- 14 Cliff Branch (1972-85)
- 14 Dave Dalby (1972-85)
- 14 Ray Guy (1973-86)

GAMES CAREER

- 240 Tim Brown (1988-03)
- 217 Gene Upshaw (1967-81)
- 210 Jim Otto (1960-74)
- 207 Art Shell (1968-81)
- Ray Guy (1973-86)
- 206 Steve Wisniewski (1989-01)
- 205 Dave Dalby (1972-85)

CONSECUTIVE SEASONS, ACTIVE

- 16 Tim Brown (1988-03)
- 15 Jim Otto (1960-74)
- 15 Art Shell (1968-82)
- Gene Upshaw (1967-81)
- Fred Biletnikoff (1965-78)
- Cliff Branch (1972-85)
- 14 Dave Dalby (1972-85)
- 14 Ray Guy (1973-86)

CONSECUTIVE GAMES, CAREER

- 210 Jim Otto (1960-74)
- Gene Upshaw (1967-81)
- Ray Guy (1973-86)
- 205 Dave Dalby (1972-85)

CONSECUTIVE STARTS, CAREER

- 210 Jim Otto (1960-74)
- 207 Gene Upshaw (1967-81)

SCORING CAREER

MOST POINTS

- 863 George Blanda (1967-75) 395 PAT, 156 FG
- Chris Bahr (1980-88) 331 PAT. 162 FG
- S. Janikowski (2000-07) 271 PAT. 179 FG

MOST TOUCHDOWNS

- 104 Tim Brown (1988-03)
- 98 Marcus Allen (1982-92)

MOST EXTRA POINTS

- 395 George Blanda (1967-75)
- 331 Chris Bahr (1980-88)

MOST CONSECUTIVE EXTRA POINTS

201 George Blanda (1967-71)

MOST FIELD GOALS

- 179 S. Janikowski (2000-07)
- 162 Chris Bahr (1980-88)
- 156 George Blanda (1967-75)

MOST FIELD GOAL ATTEMPTS

249 George Blanda (1967-75)

249 Chris Bahr (1980-88)

SEASON

MOST POINTS

132 Jeff Jaeger (1993) 128 S. Janikowski (2002)

MOST TOUCHDOWNS

- 18 Marcus Allen (1984) 16 Art Powell (1963)
- 16 Pete Banaszak (1975)

MOST EXTRA POINTS

- 56 George Blanda (1967)
- 54 George Blanda (1968)

MOST FIELD GOALS

- 35 Jeff Jaeger (1993)
- 29 Jeff Jaeger (1991)
- 26 S. Janikowski (2002)

MOST FIELD GOAL ATTEMPTS

- 44 Jeff Jaeger (1993)
- 37 George Blanda (1969) 37 Chris Bahr (1980)

GAME

MOST POINTS

- 24 Art Powell
- (12-22-63 vs. Houston)
- 24 Marcus Allen (9-24-84 vs. San Diego)
- 24 Harvey Williams

(11-4-97 at San Diego) MOST TOUCHDOWNS

- 4 Art Powell
 - (12-22-63 vs. Houston)
- 4 Marcus Allen (9-24-84 vs. San Diego)
- 4 Harvey Williams (11-4-97 at San Diego)

MOST EXTRA POINTS

- 7 Mike Mercer (10-22-63 vs. New York)
- 7 Mike Mercer (12-22-63 vs. Houston)
- 7 Errol Mann
 - (11-28-76 vs. Tampa Bay)
- 7 Sebastian Janikowski (10-24-00 vs. Carolina)
- 7 Sebastian Janikowski

(9-29-02 vs. Tennessee) MOST FIELD GOALS

5 Jeff Jaeger

- (12-11-94 vs. Denver)
- 5 Sebastian Janikowski (10-29-00 at San Diego)
- 5 Sebastian Janikowski (10-5-03 at Chicago)
- 5 Sebastian Janikowski
- (11-18-07 @ Minnesota) 4 Mike Mercer
- (11-7-65 at Houston)
- 4 George Blanda (12-10-67 at Houston)
- 4 George Blanda (12-8-68 vs. Denver)
- 4 George Blanda (9-23-73 vs. Miami)

- 4 Errol Mann
- (10-9-77 at Cleveland) 4 Errol Mann
- (10-1-78 at Chicago)
- 4 Jim Breech (12-9-79 vs. Cleveland)
- 4 Chris Bahr (10-26-80 vs. Seattle)
- 4 Chris Bahr (10-6-85 vs. Kansas City)
- 4 Chris Bahr (10-23-83 at Dallas)
- 4 Jeff Jaeger (11-12-89 at San Diego)
- 4 Jeff Jaeger (9-29-91 vs. San Francisco)
- 4 Jeff Jaeger (1-2-94 vs. Denver)
- 4 Cole Ford (12-22-94 vs. Denver)
- 4 Sebastian Janikowski (10-24-04 vs. New Orleans)
- 4 Sebastian Janikowski (10-2-05 vs. Dallas)

LONGEST FIELD GOAL MADE

- 55 Sebastian Janikowski (11-2-03 at Detroit)
- Sebastian Janikowski (11-12-06 at Denver)
- George Fleming
- (10-2-61 vs. Denver) Jeff Jaeger
- (10-4-92 vs. N.Y. Giants) Sebastian Janikowski (10-29-00 at San Diego)
- 54 Sebastian Janikowski (10-28-07 at Tennessee) (11-25-07 at Kansas City)

LONGEST FIELD GOAL ATTEMPTED

- 64 Sebastian Janikowski
- (11-4-07 vs. Houston) 63 Chris Bahr
- (11-16-86 vs. Cleveland) 61 Sebastian Janikowski

(12-4-05 at San Diego) PASSING **CAREER**

MOST PASSES ATTEMPTED

- 2.481 Ken Stabler (1970-79)
- 2,448 Rich Gannon (1999-04)
- 2,248 Daryle Lamonica (1967-74)

MOST TOUCHDOWN PASSES

- 150 Ken Stabler (1970-79)
- 148 Daryle Lamonica (1967-74) 114 Rich Gannon (1999-04)

MOST PASSES COMPLETED

- 1,533 Rich Gannon (1999-04)
- 1.486 Ken Stabler (1970-79)
- 1,138 Daryle Lamonica (1967-74) MOST YARDS GAINED PASSING
- 19.078 Ken Stabler (1970-79) 17,585 Rich Gannon (1999-04)
- 16,655 Daryle Lamonica (1967-74)

MOST INTERCEPTIONS

- 143 Ken Stabler (1970-79)
- 115 Darvle Lamonica (1967-74)
- 86 Marc Wilson (1980-87)
- BEST PERCENTAGE (200 + ATTS.)

61.5 Rich Gannon (1999-04) 59.9 Ken Stabler (1970-79)

MOST CONSECUTIVE GAMES 300 OR MORE YARDS PASSING

6 Rich Gannon (1999-04)

SEASON

MOST PASSES ATTEMPTED

- 618 Rich Gannon (2002)
- 565 Kerry Collins (2005) 549 Rich Gannon (2001)
- MOST PASSES COMPLETED 418 Rich Gannon (2002)
- 361 Rich Gannon (2001) 304 Rich Gannon (1999)
- MOST YARDS PASSING
- 4,689 Rich Gannon (2002) 3,917 Jeff George (1997)
- 3,840 Rich Gannon (1999)
- MOST TOUCHDOWN PASSES 34 Darvle Lamonica (1969)
- Daryle Lamonica (1967)

29 Jeff George (1997) MOST INTERCEPTIONS

- 30 Ken Stabler (1978)
- 25 Ken Stabler (1979) BEST PERCENTAGE
- 67.6 Rich Gannon (2002)
- 66.7 Ken Stabler (1976)

65.8 Rich Gannon (2001)

MOST PASSES ATTEMPTED

64 Rich Gannon (9-15-02 at Pittsburgh)

Todd Marinovich (9-20-92 vs. Cleveland)

- MOST COMPLETIONS 43 Rich Gannon
 - (9-15-02 at Pittsburgh)
 - Rich Gannon (12-30-01 at Denver)

Jim Plunkett (9-12-85 at Kansas City)

- MOST YARDS GAINED PASSING 424 Jeff Hostetler
- (10-18-93 vs. San Diego) Cotton Davidson

(10-25-64 vs. Denver)

- MOST TOUCHDOWN PASSES 6 Tom Flores
 - (12-22-63 vs. Houston) 6 Daryle Lamonica (10-19-69 vs. Buffalo)

MOST CONSECUTIVE GAMES. TD PASS

- 25 Darvle Lamonica (1968-70) MOST INTERCEPTIONS
 - 7 Ken Stabler (10-16-77 vs. Denver)

6 Cotton Davidson (11-1-64 at San Diego)

BEST COMPLETION PCT. 91.7 Ken Stabler (11-12) (12-21-75 vs. Kansas City)

Ken Stabler (10-11) (12-17-72 vs. Chicago)

LONGEST PASS PLAY

- 99 Jim Plunkett to Cliff Branch TD (10-2-83 at Washington)
- 94 George Blanda to Warren Wells.TD (11-10-68 at Denver)

RUSHING CAREER

- MOST RUSHING ATTEMPTS
- 2,090 Marcus Allen (1982-92)
- 1,475 Mark van Eeghen (1974-81) 1.133 Clem Daniels (1961-67)

MOST YARDS RUSHING

- 8.545 Marcus Allen (1982-92)
- 5,907 Mark van Eeghen (1974-81) 5,103 Clem Daniels (1961-67)

MOST TOUCHDOWNS RUSHING

- 79 Marcus Allen (1982-92)
- 47 Pete Banaszak (1966-78)

35 Mark van Eeghen (1974-81) BEST AVG. PER RUSH (150+ ATTS)

- 5.4 Bo Jackson (1987-90)
- 5.1 Rich Gannon (1999-04)

4.9 Napoleon Kaufman (1995-00) MOST CONSECUTIVE GAMES.

100 OR MORE YARDS RUSHING 11 Marcus Allen (1985-86)

SEASON

MOST RUSHING ATTEMPTS

- 380 Marcus Allen (1985)
- 324 Mark van Eeghen (1977) 282 Harvey Williams (1994)
- MOST YARDS RUSHING
- 1,759 Marcus Allen (1985) 1,294 Napoleon Kaufman (1997)

1,273 Mark van Eeghen (1977) MOST TOUCHDOWNS RUSHING

16 Pete Banaszak (1975)

Marcus Allen (1984) 12 Marcus Allen (1990)

- BEST AVERAGE PER RUSH
 - 6.8 Bo Jackson (1987) 6.0 Charlie Smith (1968)

5.9 Clarence Davis (1971) 5.9 Rich Gannon (2000)

- GAME MOST RUSHING ATTEMPTS
 - 36 Mark van Eeghen (10-23-77 at N Y Jets)
 - 33 Marcus Allen (9-13-87 at Green Bay)

Justin Fargas

(12-2-07 vs. Denver)) MOST TOUCHDOWNS RUSHING

3 Pete Banaszak

3 Marcus Allen

- 3 Tony Teresa (11-4-60 vs. Boston)
- (11-23-75 at Washington) (12-21-75 vs. Kansas City)
- 3 Mark van Eeghen (10-14-79 vs. Atlanta)
- Booker Russell (10-25-79 vs. San Diego)
- (12-18-82 vs. L.A. Rams) (9-24-84 vs. San Diego) (12-2-84 at Miami)

(10-28-85 vs. San Diego)

- 3 Rich Gannon (9-10-00 at Indianapolis)
- 3 LaMont Jordan (10-23-05 vs. Buffalo)
- 3 Daunte Culpepper (9-30-07 at Miami)

MOST YARDS RUSHING

- 227 Napoleon Kaufman (10-19-97 vs. Denver)
- 221 Bo Jackson
- (11-30-87 at Seattle) Clem Daniels

(10-20-63 vs. New York)

- BEST AVERAGE PER RUSH 15.3 Napoleon Kaufman
- (12-19-99 vs. Tampa Bay)

14.6 Bo Jackson (12-16-90 vs. Cincinnati)

LONGEST RUN FROM SCRIMMAGE

- 92 Bo Jackson
- (11-5-89 vs. Cincinnati)
- 91 Bo Jackson (11-30-87 at Seattle)

89 Kenny Kina (11-12-80 vs. San Diego)

RECEIVING CAREER

- MOST PASS RECEPTIONS
- 1.070 Tim Brown (1988-03) 589 Fred Biletnikoff (1965-78) 501 Cliff Branch (1972-85)
- MOST YARDS GAINED 14,734 Tim Brown (1988-03)

8.974 Fred Biletnikoff (1965-78)

- 8,685 Cliff Branch (1972-85) MOST TOUCHDOWN RECEPTIONS
- 99 Tim Brown (1988-03)

76 Fred Biletnikoff (1965-78) 67 Cliff Branch (1972-85)

BEST AVG. GAIN PER CATCH (40+recs.)

23.7 Jessie Hester (1985-87) 23.3 Warren Wells (1967-70)

- 20.7 James Lofton (1987-88)
- MOST CONSECUTIVE GAMES.
- 100 OR MORE YARDS RECEIVING 3 Art Powell (1963, 64)
 - 3 Art Powell (1964) 3 Cliff Branch (1974)

3 Cliff Branch (1976) 3 Tim Brown (1999)

- **SEASON** MOST PASS RECEPTIONS
- 104 Tim Brown (1997)
- 95 Todd Christensen (1986) 92 Todd Christensen (1983)

92 Jerry Rice (2002) 91 Tim Brown (2001)

- 91 Charlie Garner (2002) MOST YARDS GAINED
- 1,408 Tim Brown (1997) 1,361 Art Powell (1964) 1.344 Tim Brown (1999)
- 1,342 Tim Brown (1995) MOST TOUCHDOWN RECEPTIONS
 - 16 Art Powell (1963) 14 Warren Wells (1969)

BEST AVG. PER CATCH (16+ RECS.)

26.8 Warren Wells (1969) 26.0 Mervyn Fernandez (1988)

GAME

MOST PASS RECEPTIONS

- 14 Tim Brown (12-21-97vs, Jacksonville)
- 12 Tim Brown (11-19-95 vs. Dallas)
- 12 Dave Casper
- (10-3-76 at New England) Art Powell
- (10-8-65 at Boston) Todd Christensen
- (10-16-86 vs. Kansas City) (11-2-86 vs. Denver) (11-20-86 at San Diego)
- 11 Tim Brown (1-2-94 vs. Denver) (9-22-96 vs. San Diego) (9-8-97 vs. Kansas City) (10-24-99 vs. N.Y. Jets)
- Jerry Rice
- (9-15-02 at Pittsburgh) Ronald Curry
- (12-23-06 vs. Kansas City)

MOST YARDS GAINED

247 Art Powell

(12-22-63 vs. Houston) 206 Art Powell (10-8-65 at Boston)

MOST TOUCHDOWN RECEPTIONS

- 4 Art Powell (12-2-63 vs. Houston)
- 3 Art Powell
- (12-8-63 vs. San Diego) 3 Fred Biletnikoff
- (11-10-68 at Denver)
- 3 Warren Wells
 - (12-7-69 vs. Cincinnati) (10-11-70 vs. Denver)
- 3 Raymond Chester (10-25-70 vs. Pittsburgh)
- 3 Cliff Branch (11-30-75 vs. Atlanta)
- 3 Bob Chandler
- (10-26-80 vs. Seattle) 3 Todd Christensen (11-16-83 at Seattle)
- (12-1-83 at San Diego) (10-26-86 at Houston)
- 3 Tim Brown (8-31-97 at Tennessee)

BEST AVERAGE GAIN PER CATCH (3+RECS.)

- 57.3 Clem Daniels (3 for 172) (9-15-63 vs. Buffalo)
- 48.3 Jessie Hester (4 for 193) (11-30-86 vs. Philadelphia)

PUNT RETURNS CAREER

MOST PUNT RETURNS

- 320 Tim Brown (1988-03)
- 168 Neal Colzie (1975-78)
- 148 George Atkinson (1968-77)

BEST AVG. PER RETURN (20+ RETS.)

- 12.6 Claude Gibson (1963-65)
- 11.9 Ron Smith (1974)

162 OAKLAND RAIDERS

MOST RETURN YARDS

3,272 Tim Brown (1988-03) 1.747 Neal Colzie (1975-78)

MOST TOUCHDOWNS

- 3 Claude Gibson (1963-65)
- 3 George Atkinson (1968-71) 3 Tim Brown (1988-03)
- 3 Phillip Buchanon (2002-03)

SEASON

- MOST PUNT RETURNS 62 Fulton Walker (1985)
 - 58 Greg Pruitt (1983)

MOST RETURN YARDS

- 692 Fulton Walker (1985) 666 Greg Pruitt (1983)
- MOST TOUCHDOWNS
 - 2 Claude Gibson (1963)
 - 2 George Atkinson (1968)
- 2 Desmond Howard (1998) 2 Phillip Buchanon (2003)

BEST AVERAGE PER RETURN (14+ RETS.)

- 14.4 Claude Gibson (1964)
- 13.9 Cle Montgomery (1984)

GAME

MOST PUNT RETURNS

- 9 Rodger Bird (9-10-67 vs. Denver)
- 9 Cle Montgomery (12-10-84 at Detroit)
- 8 Neal Colzie (10-5-75 at San Diego)
- 8 Desmond Howard (10-11-98 vs. San Diego)

MOST RETURN YARDS 205 George Atkinson

- (7-15-68 at Buffalo)
- 152 Cle Montgomery (12-10-84 at Detroit)

MOST TOUCHDOWNS

- Claude Gibson (11-3-63 vs. Kansas Citv)
- 1 Claude Gibson (12-22-63 vs. Houston)
- 1 Claude Gibson
- (9-12-65 vs. Kansas City) 1 George Atkinson
- (9-15-68 at Buffalo) 1 George Atkinson
- (10-13-68 vs. San Diego)
- 1 Alvin Wyatt (9-20-70 at Cincinnati) George Atkinson
- (9-16-73 at Minnesota)
- 1 Ted Watts
- (12-7-81 vs. Pittsburgh) 1 Grea Pruitt
- (10-2-83 at Washington)
- 1 Cle Montgomery (12-10-84 at Detroit)
- 1 Fulton Walker
- (11-30-86 vs. Philadelphia)
- Rick Calhoun (10-12-87 at Denver)
- Tim Brown
- (11-24-91 at Cincinnati)
- Tim Brown (12-12-93 vs. Seattle)

- 1 Desmond Howard (11-15-98 vs. Seattle) (12-13-98 at Buffalo)
- 1 Tim Brown
- (12-9-01 vs. Kansas City) 1 Phillip Buchanon
- (9-29-02 vs. Tennessee) 1 Terry Kirby
- (9-29-02 vs. Tennessee) 1 Phillip Buchanon (11-9-03 vs. N.Y. Jets) (12-28-03 at San Diego)

BEST AVERAGE PER RETURN (3+ RETS.)

- 42 3 Neal Colzie
- (11-2-75 at Denver) 41.0 George Atkinson (9-15-68 at Buffalo)

LONGEST PUNT RETURN

- 97 Grea Pruitt (10-2-83 at Washington)
 - Tim Brown (12-9-01 vs. Kansas Citv)

KICKOFF RETURNS CAREER

MOST KICKOFF RETURNS

- 201 Chris Carr (2005-07)
- 113 Bo Roberson (1962-65)
- 110 Desmond Howard (1997–98)

MOST RETURN YARDS

- 4,841 Chris Carr (2005-07)
- 2,791 Bo Roberson (1962-65)
- 2,358 Desmond Howard (1997-98)

MOST TOUCHDOWNS

- 2 Terry Kirby (2000-02)
- Bo Roberson (1962-65) 1 Jim Smith (1960)
- 1 Harold Hart (1974-75,78)
- 1 Ira Matthews (1979-81)
- 1 Arthur Whittington (1978-81)
- 1 Derrick Jensen (1979-86)
- 1 Tim Brown (1988-02) 1 Napoleon Kaufman (1995-00)
- 1 David Dunn (2000-01)
- 1 Doug Gabriel (2003)

BEST AVERAGE PER RETURN (20+ RETS.)

28.4 Jack Larscheid (1960-61) 27.1 Clarence Davis (1971-78)

SEASON

MOST KICKOFF RETURNS

- 73 Chris Carr (2005)
- 69 Chris Carr (2006)
- 59 Chris Carr (2007) 61 Desmond Howard (1997)

MOST YARDS RETURNED

- 1.762 Chris Carr (2006)
- 1,752 Chris Carr (2005) 1.327 Chris Carr (2007)
- 1.318 Desmond Howard (1997)

MOST TOUCHDOWNS

- Jim Smith (1960)
- Bo Roberson (1962)
- Harold Hart (1975)
- 1 Ira Matthews (1979)
- 1 Arthur Whittington (1980) Derrick Jensen (1980)
- Tim Brown (1988)

1 Napoleon Kaufman (1995)

- 1 David Dunn (2000)
- 1 Terry Kirby (2001)
- 1 Terry Kirby (2002)
- 1 Doug Gabriel (2003)

BEST AVERAGE PER RETURN

- 30.5 Harold Hart (1975) 28.4 Jack Larscheid (1960)

GAME

MOST KICKOFF RETURNS

- 10 Desmond Howard (10-26-97 at Seattle)
- 7 Bo Roberson
- (10-27-63 at San Diego) 7 Bo Roberson
- (12-22-63 vs. Houston) 7 Tim Brown
- (12-18-88 vs. Seattle) 7 Doug Gabriel (10-3-04 at Houston)
- (12-5-04 vs. Kansas City) 7 Chris Carr (12-31-05 vs. N.Y. Giants) (9-17-06 at Baltimore)

(10-8-06 at San Francisco)

- MOST RETURN YARDS 223 Desmond Howard (10-26-97 at Seattle)
 - 199 Doug Gabriel (10-3-04 at Houston)
 - 191 Chris Carr (11-6-05 at Kansas City)

180 Ira Matthews

(10-25-79 vs. San Diego)

- MOST TOUCHDOWNS 1 Jim Smith
 - (10-9-60 at Dallas) Bo Roberson
 - (9-30-62 vs. San Diego) Harold Hart
 - (9-22-75 at Miami) 1 Ira Matthews
 - (10-25-79 vs.San Diego) 1 Arthur Whittington
 - (11-9-80 vs. Cincinnati) 1 Derrick Jensen
 - (12-21-80 at N.Y.Giants) 1 Tim Brown
 - (9-4-88 vs. San Diego) Napoleon Kaufman
 - (10-22-95 vs. Indianapolis) 1 David Dunn
 - (11-26-00 vs Atlanta) 1 Terry Kirby

(11-11-01 at Seattle) 1 Doug Gabriel

(12-28-03 at San Diego) BEST AVG. PER RETURN (3+ ATTS.)

53.0 Harold Hart (10-25-79 vs. San Diego)

David Dunn 45.3 (11-26-00 vs. Atlanta) LONGEST KICKOFF RETURN

104 Ira Matthews (10-25-79 vs. San Diego)

102 Harold Hart (9-22-75 at Miami)

INTERCEPTIONS

CAREER

- MOST INTERCEPTIONS 39 Willie Brown (1967-78)
 - 39 Lester Hayes (1977-86)
 - 34 Terry McDaniel (1988-97)

MOST RETURN YARDS

- 636 Jack Tatum (1971-79)
- 624 Terry McDaniel (1988-97)
- 624 Dave Gravson (1965-70) MOST TOUCHDOWNS
 - 5 Terry McDaniel (1988-97)
 - 4 Dave Grayson (1965-70)
 - 4 Rod Martin (1977-88)
 - 4 Lester Hayes (1977-86) 4 Phillip Buchanon (2002-04)
 - 3 Burgess Owens (1980-82)
 - 3 Eddie Anderson (1987-97) 3 Eric Allen (1998-00)

SEASON

- MOST INTERCEPTIONS 13 Lester Haves (1980)
 - 10 Tommy Morrow (1962)

10 Dave Gravson (1968)

- MOST RETURN YARDS
- 273 Lester Haves (1980) 233 Eddie Anderson (1989)
- MOST TOUCHDOWNS 3 Eric Allen (2000)
 - 2 Dave Grayson (1965)
 - Gus Otto (1965) 2
 - Warren Powers (1967) 2 2 Jimmy Warren (1971)
 - 2 Lester Haves (1979) 2 Rod Martin (1983)
 - Eddie Anderson (1989)
 - 2 Terry McDaniel (1994) 2 Anthony Dorsett (2001)
 - 2 Rod Woodson (2002)

Phillip Buchanon (2003) 2 Thomas Howard (2007)

2

- GAME MOST INTERCEPTIONS
 - 3 Tommy Morrow (9-7-63 at Houston)
 - 3 Dave Grayson (10-26-69 at San Diego)
 - Willie Brown (10-29-72 vs .L.A. Rams)
 - 3 George Atkinson (10-6-74 at Cleveland) 3 Charles Phillips
 - (12-8-75 vs. Denver) Terry McDaniel

(10-9-94 at New England) 3 Rod Woodson (9-29-02 vs. Tennessee)

- MOST CONSECUTIVE GAMES, INTERCEPTIONS
- 8 Tommy Morrow (1962-63) 6 Lester Hayes (1980) MOST RETURN YARDS 151 Mike Haynes
 - (12-2-84 at Miami) 96 Tommy Morrow

(10-3-64 at Buffalo) MOST TOUCHDOWNS

1 By 40 players

LONGEST INTERCEPTION RETURN

- 102 Eddie Anderson
- (12-14-92 at Miami) 100 Chris Carr
- (10-29-06 vs. Plttsburgh) 98 Rod Woodson
- (11-11-02 at Denver) 97 Mike Havnes
- (12-2-84 at Miami)
- 94 Eric Turner (9-20-98 vs. Denver)

PUNTING

CAREER

- MOST PUNTS 1.049 Ray Guy (1973-86)
- 642 Jeff Gossett (1988-96)

592 Shane Lechler (2000-07)

- MOST YARDS PUNTING 44,493 Ray Guy (1973-86)
- 27.511 Shane Lechler (2000-07)

26.745 Jeff Gossett (1988-96)

- **BEST AVERAGE PER PUNT**
- 46.5 Shane Lechler (2000-07) 42.9 Leo Araguz (1996-99)

42.5 Ray Guy (1973-86)

SEASON

- MOST PUNTS 98 Leo Araguz (1998)
- 96 Shane Lechler (2003) 96 Ray Guy (1981)
- MOST YARDS PUNTING 4,503 Shane Lechler (2003)
- 4,256 Leo Araguz (1998) 4,189 Leo Araguz (1997)
- **BEST AVERAGE PER PUNT** 49.1 Shane Lechler (2007)
- 47.5 Shane Lechler (2006)

46.9 Shane Lechler (2003) 46.7 Shane Lechler (2004)

- **GAME** MOST PUNTS
 - 16 Leo Araguz (10-11-98 vs. San Diego)
 - Wayne Crow (9-11-60 vs. Houston)
 - 11 Mike Mercer (9-12-63 vs. Boston)

11 Mike Eischeid (11-20-66 at Denver)

11 Ray Guy (11-18-73 vs. Cleveland)

57.6 Ray Guy

BEST AVG. PER PUNT (3+ ATTS.) 59.0 Shane Lechler (12-24-05 at Denver)

(9-6-81 at Denver) 56.8 Shane Lechler

- (12-3-06 vs. Houston) LONGEST PUNT 77 Wayne Crow
 - (10-29-61 vs. N.Y.) 74 Ray Guy (10-30-77 at Denver)
 - 73 Shane Lechler (9-28-03 at San Diego)
 - 72 Mike Fischeid (12-10-68 vs. Denver)

www.raiders.com 163

Longest Plays in Raiders History

LONGEST RUNS			
Raiders 92 yards 91 yards 89 yards 88 yards 87 yards	Bo Jackson .11-5-89 vs. Cincinnati Bo Jackson .11-30-87 at Seattle Kenny King .10-12-80 vs. San Diego Bo Jackson .12-16-90 vs. Cincinnati (No TD) Jack Larschied .10-16-60 vs. Boston		
Opponents 95 yards 87 yards 86 yards 83 yards 82 yards	Tiki Barber .12-31-05 vs. New York Giants Paul Robinson .10-27-68 vs. Cincinnati Keith Lincoln .9-30-62 vs. San Diego Jess Phillips .11-2-69 at Cincinnati (No TD) Gene Mingo .1-5-62 at Denver		
Raiders	IONOLSI I ASS I LAIS		
99 yards 94 yards 93 yards 92 yards 90 yards	Jim Plunkett to Cliff Branch		
Opponents 92 yards 87 yards 86 yards 85 yards 80 yards	Len Dawson to Gloster Richardson		
Raiders	IONOLSI IILID OORIS		
55 yards 55 yards 55 yards 54 yards 54 yards 54 yards 54 yards 54 yards 54 yards 53 yards 52 yards 51 yards	Sebastian Janikowski 11-12-06 vs. Denver Sebastian Janikowski 11-2-03 at Detroit Sebastian Janikowski 11-8-07 at Minnesota Sebastian Janikowski 10-29-00 at San Diego Jeff Jaeger 10-4-92 vs. N.Y. Giants George Fleming 10-1-61 vs. Denver Sebastian Janikowski 10-28-07 at Tennessee Sebastian Janikowski 11-25-07 at Kansas City Jeff Jaeger 9-19-93 vs. Cleveland Jeff Jaeger 9-19-93 vs. Cleveland Jeff Jaeger 10-18-93 at Denver Jeff Jaeger 12-1-91 at San Diego Cole Ford 10-26-97 at Seattle Jeff Jaeger 12-1-91 at San Diego George Blanda 11-8-70 vs. Cleveland Chris Bahr 11-20-86 at San Diego Sebastian Janikowski 11-10-86 at San Diego Sebastian Janikowski 11-11-01 at Seattle Sebastian Janikowski 11-11-07 vs. Chicago Sebastian Janikowski 11-11-07 vs. Chicago Sebastian Janikowski 11-11-07 vs. New Crieans Jeff Jaeger 11-20-94 vs. New Orleans Jeff Jaeger 11-20-94 vs. New Orleans Jeff Jaeger 11-20-95 vs. Cansas City Chris Bahr 10-25-81 vs. Kansas City Chris Bahr 11-1-81 vs. New England Chris Bahr 11-24-02 at Arizona		
51 yards	Sebastian Janikowski		
Opponents 58 yards 57 yards 54 yards 54 yards 53 yards 53 yards 53 yards 53 yards 53 yards 53 yards	Nick Lowery .9-12-85 at Kansas City Michael Husted .12-19-93 vs. Tampa Bay George Blanda .12-9-62 at Houston Nick Lowery .11-6-83 at Kansas City Jim Turner .11-2-75 at Denver Norm Johnson .12-8-86 at Seattle John Kasay .9-12-93 at Seattle Jason Elam .11-22-99 at Denver (OT) John Hall .1-6-02 vs. N.Y. Jets		

LONGEST PUNTS

	LONGEST PUNTS
Raiders	W 0
77 yards	Wayne Crow
74 yards	Ray Guy
73 yards 72 yards	Shane Lechler
•	Wilke Lischeid
Opponents	14.00.75 - Alle 1-
75 yards 75 yards	John James
75 yards 74 yards	Craig Colquitt
74 yards	Ralf Mojsiejenko
74 yards	Matt Turk
,	LONGEST INTERCEPTION RETURNS
Raiders	
102 yards	Eddie Anderson
100 yards	Chris Carr
98 yards	Rod Woodson11-11-02 at Denver
97 yards	Mike Haynes12-2-84 at Miami
94 yards	Eric Turner
91 yards	Fred Williamson
Opponents	
102 yards	Donald Frank
100 yards	Tim Collier
87 yards	Rolland Lawrence
83 yards	Lloyd Burruss
B. M	LONGEST PUNT RETURNS
Raiders	Cross Druitt
97 yards 88 yards	Greg Pruitt
86 yards	George Atkinson
85 yards	Claude Gibson
82 yards	George Atkinson
78 yards	Rodger Bird
78 yards	Phillip Buchanon
Opponents	
90 yards	T.J. Rushing
90 yards	Darrien Gordon
88 yards	J.T. Smith
84 yards	Tamarick Vanover1-2-00 at Kansas City
76 yards	Gregg Garrity
76 yards	Dave Meggett
Daidana	LONGEST KICKOFF RETURNS
Raiders 104 yards	Ira Matthews
104 yards	Harold Hart9-22-75 at Miami
98 yards	Jim Smith
97 yards	Tim Brown9-4-88 vs. San Diego
96 yards	Terry Kirby9-15-02 at Pittsburgh
Opponents	
101 yards	Leon Burton
99 yards	Eddie Payton
99 yards	Joe Howard
99 yards	Josh Cribbs
95 yards	Joe Auer9-2-66 at Miami
	LONGEST FUMBLE RETURNS
Raiders	1 1 T 1
104 yards	Jack Tatum
96 yards	Charles Phillips
77 yards	Rod Martin
75 yards 75 yards	Archie Reese
•	, 101110 110000
Opponents 01 yards	Gary Spani 10.25.81 vs. Kanasa City
91 yards 81 yards	Gary Spani
80 yards	Bill Thompson
80 yards	James Hasty
,	in the second se

RAIDERS LEADERS BY YEARS

Due to a players strike, the 1982 regular season was reduced to nine games and the 1987 regular season was reduced to 15 games.

			PASSIN	NG	. .		
		Atts.	Comp.	Yds.	Pct.	TD	Int.
1960	Tom Flores	252	136	1738	54.0	12	12
1961	Tom Flores	366	190	2176	51.9	15	19
1962	Cotton Davidson	321	119	1977	37.0	7	23
1963	Tom Flores	247	113	2101	45.7	20	13
1964	Cotton Davidson	320	155	2497	48.4	21	19
1965	Tom Flores	269	122	1593	45.3	14	11
1966	Tom Flores	306	151	2638	49.4	24	14
1967 1968	Daryle Lamonica	425 416	220 206	3227 3245	51.8 49.5	30 25	23 15
1969	Daryle Lamonica Daryle Lamonica	426	200	3302	51.9	34	25
1970	Daryle Lamonica	356	179	2516	50.3	22	15
1971	Daryle Lamonica	242	118	1717	48.8	16	16
1972	Daryle Lamonica	281	149	1998	53.0	18	12
1973	Ken Stabler	260	163	1997	62.7	14	10
1974	Ken Stabler	310	178	2469	57.4	26	12
1975	Ken Stabler	293	171	2296	58.4	16	24
1976	Ken Stabler	291	194	2737	66.7	27	17
1977	Ken Stabler	294	169	2176	57.5	20	20
1978	Ken Stabler	406	237	2944	58.4	16	30
1979	Ken Stabler	498	304	3615	61.0	26	22
1980	Jim Plunkett	320	165	2299	51.6	18 14	16
1981 1982	Marc Wilson Jim Plunkett	366 261	173 152	2311 2035	47.3 58.2	14	19 15
1982	Jim Plunkett	379	230	2935	60.7	20	18
1984	Marc Wilson	282	153	2151	54.3	15	17
1985	Marc Wilson	388	193	2608	49.7	16	21
1986	Jim Plunkett	252	133	1986	52.8	14	9
1987	Marc Wilson	266	152	2070	57.1	12	8
1988	Jay Schroeder	256	113	1839	44.1	13	13
1989	Steve Beuerlein	217	108	1677	49.8	13	9
1990	Jay Schroeder	334	182	2849	54.5	19	9
1991	Jay Schroeder	357	189	2562	52.9	15	16
1992	Jay Schroeder	253	123	1476	48.6	11	11
1993 1994	Jeff Hostetler	419 454	236 263	3242 3334	56.2 57.9	14 20	10
1994	Jeff Hostetler Jeff Hostetler	286	172	1998	60.1	12	16 9
1996	Jeff Hostetler	402	242	2548	60.2	23	14
1997	Jeff George	521	290	3917	55.7	29	9
1998	Donald Hollas	260	135	1754	51.9	10	16
1999	Rich Gannon	515	304	3840	59.0	24	14
2000	Rich Gannon	473	284	3430	60.0	28	11
2001	Rich Gannon	548	361	3828	65.8	27	9
2002	Rich Gannon	618	418	4689	67.6	26	10
2003	Rich Gannon	225	125	1274	55.6	6	4
2004	Kerry Collins	513	289	3495	56.3	21	20
2005 2006	Kerry Collins Andrew Walter	565 276	302 147	3759 1677	53.5	20 3	12 13
2006	Josh McCown	190	111	1151	53.3 58.4	10	11
2007	JOSH MICCOWII	190			30.4	10	11
		N-	RUSHII		TD		
1960	Tony Teresa	No. 139	Yds. 608	Avg. 4.4	TD 6	LR 83	
1961	Wayne Crow	119	490	4.1	2	62	
1962	Clem Daniels	161	766	4.1	7	72	
1963	Clem Daniels	215	1099	5.1	3	74	
1964	Clem Daniels	173	824	4.7	2	42	
1965	Clem Daniels	219	953	4.0	5	57	
1966	Clem Daniels	204	801	3.9	7	64	
1967	Clem Daniels	130	575	4.4	4	52	
1968	Hewritt Dixon	206	865	4.2	2	28	
1969	Charlie Smith	177	600	3.4	2	23	
1970	Hewritt Dixon	197	861	4.4	1	39	

1971 1972 1973 1974 1975 1976 1977 1980 1981 1982 1983 1984 1985 1986 1987 1990 1991 1992 1993 1994 1995 1996 1997 1998 1999 2000 2001 2002 2003 2004 2006 2007	Marv Hubbard Marv Hubbard Marv Hubbard Marv Hubbard Pete Banaszak Mark van Eeghen Marcus Allen Marcus Al	181 219 193 188 187 233 324 270 223 222 170 160 266 275 380 208 200 223 173 125 162 187 156 282 255 150 272 217 242 232 211 182 159 112 272 2178	867 1100 903 865 672 1012 1273 1080 818 838 828 697 1014 1168 1759 759 754 831 950 698 590 729 591 983 1114 874 1294 921 936 1046 839 962 678 425 1025 659 1009	4.8 5.0 4.7 4.6 3.6 4.3 3.9 4.0 3.7 3.8 4.9 4.4 3.8 3.7 5.5 6 3.8 3.7 5.5 6 3.9 3.5 4.4 5.8 4.9 4.9 5.6 6 3.8 5.6 6 3.8 5.6 6 3.8 5.6 6 6 6 6 6 7 6 7 6 7 6 7 8 7 8 7 8 7 8	5 4 6 4 16 3 7 9 7 5 0 11 9 13 11 5 5 7 4 5 1 2 1 4 9 1 6 2 8 9 1 7 4 4 9 1 7 4 4 9 1 7 4 9 1 7 4 9 1 7 4 4 9 1 7 4 4 9 1 7 4 4 9 1 7 4 4 9 1 7 4 4 4 3 9 1 4 4 4 7 4 4 4 7 4 4 7 4 4 7 4 4 7 4 4 4 7 7 4 7 4 7	20 39 50 32 27 21 27 34 60 53 19 52 61 28 84 43 29 22 88 81 55 40 16 28 80 30 80 80 80 80 80 80 80 80 80 80 80 80 80
1960 1961 1962 1963 1964 1965 1966 1967 1969 1970 1971 1972 1973 1974 1975 1977 1978 1977 1981 1982 1983 1984 1985 1986 1987 1988 1989 1990 1991	Billy Lott Doug Asad Max Boydston Art Powell Art Powell Art Powell Art Powell Art Powell Hewritt Dixon Fred Biletnikoff Cliff Branch Cliff Branch Dave Casper Tode Christensen Todd Christensen Marcus Allen Tim Brown Mervyn Fernandez Mervyn Fernandez Ethan Horton	No. 49 36 30 73 76 52 53 59 61 54 45 61 58 48 60 51 53 48 62 59 49 52 42 92 80 82 95 51 43 57 52 53	RECEIVING Yds. 524 501 374 1304 1361 800 1026 563 1037 837 768 929 802 660 1092 893 691 584 852 844 786 674 510 1247 1007 987 1153 410 725 1069 839 650	Avg. 10.7 13.0 12.4 17.8 17.9 15.4 19.4 9.5 17.0 15.3 17.1 15.2 13.8 13.8 13.8 13.2 17.5 13.0 12.2 13.7 14.3 16.0 13.0 12.1 13.6 12.0 12.1 8.0 16.9 18.8 16.1 12.3	TD 1 2 0 16 11 12 6 12 7 9 7 4 13 9 10 6 9 6 10 4 4 12 7 6 8 0 5 9 5 5	LR 28 51 58 85 777 66 46 48 822 53 30 27 44 66 566 50 45 38 48 35 75 66 52

1992	Tim Brown	49	693	14.1	7	68				IN'	TERCEPTION	S		
1993	Tim Brown	80	1180	14.8	7	71				No.	Yds.	Avg.	TD	LR
1994	Tim Brown	89	1309	14.7	9	77	196	60	Eddie Macon	9	105	11.7	1	42
1995	Tim Brown	89	1342	15.1	10	80	196		Joe Cannavino	5	14	2.8	0	9
1996	Tim Brown	90	1104	12.3	9	42	196		Tom Morrow	10	141	14.1	0	36
1997	Tim Brown	104	1408	13.5	5	59 40	196		Tom Morrow	9	104	11.5	0	35
1998 1999	Tim Brown Tim Brown	81 90	1012 1344	12.5 14.9	9 6	49 47	196		Fred Williamson	6	40	6.7	0	28
2000	Tim Brown	76	1128	14.8	11	47 45	196		Warren Powers	5	56	11.2	0	12
2000	Tim Brown	91	1165	12.8	9	45 46	196		Warren Powers	5	88	17.6	0	35
2002	Jerry Rice	92	1211	13.2	7	75	196		Willie Brown	7	33	4.7	0	25
2002	Jerry Rice	63	869	13.8	2	47	196 196		Dave Grayson	10 8	195 132	19.5 16.5	1 1	54 76
2004	Jerry Porter	64	998	15.6	9	52	190		Dave Grayson Kent McCloughan	5	5	1.0	0	76 5
2005	Jerry Porter	76	942	12.4	5	49	197		Nemiah Wilson	5	70	14.0	0	22
2006	Ronald Curry	62	727	11.7	1	39	197		Jack Tatum	4	91	22.8	0	56
2007	Ronald Curry	55	717	13.0	4	49	197		George Atkinson	3	48	16.0	Õ	36
	•		SCORING				197		Alonzo Thomas	6	70	11.7	1	34
		TD	PAT	FG		Total	197		Alonzo Thomas	6	86	14.3	Ö	48
1960	Tony Teresa	10	0	0		60	197		Monte Johnson	4	40	10.0	0	22
1961	George Fleming	1	24	11		63	197	77	Jack Tatum	6	146	24.3	0	41
1962	Clem Daniels	8	0	0		48	197	78	Charles Phillips	6	121	20.2	1	42
1963	Art Powell	16	0	0		96	197	79	Lester Hayes	7	100	14.3	2	52
1964	Mike Mercer	0	34	15		79	198	80	Lester Hayes	13	273	21.0	1	62
1965	Clem Daniels	12	0	0		72	198		Odis McKinney	3	38	12.7	0	34
	Art Powell	12	0	0		72	198		Burgess Owens	4	56	14.0	0	35
1966	Mike Eischeid	0	37	11		70	198		Vann McElroy	8	68	8.5	0	28
1967	George Blanda	0	56	20		116	198		Mike Haynes	6	220	36.7	1	97
1968	George Blanda	0	54	21		117	198		Lester Hayes	4	27	6.8	1	27
1969	George Blanda	0	45	20		105	198		Vann McElroy	7	105	15.0	0 1	28
1970	George Blanda	0	36	16		84	198 198		Vann McElroy Mike Haynes	4 3	41 30	10.3 10.0	0	35 30
1971	George Blanda	0 0	41 44	15		86	190	00	Vann McElroy	3	17	5.7	0	13
1972 1973	George Blanda George Blanda	0	31	17 23		95 100	198	89	Eddie Anderson	5	233	46.6	2	87
1973	Cliff Branch	13	0	0		78	199		Eddie Anderson	3	19	16.3	0	15
1975	Pete Banaszak	16	0	0		96	100	00	Terry McDaniel	3	20	6.7	Õ	15
1976	Cliff Branch	12	0	0		72			Mike Harden	3	19	6.3	Ö	15
1977	Errol Mann	0	39	20		99	199	91	Ronnie Lott	8	52	6.5	Ö	27
1978	Errol Mann	Ö	33	12		66	199		Terry McDaniel	4	180	45.0	0	67
1979	Jim Breech	Ö	41	18		95	199	93	Terry McDaniel	5	87	17.4	1	36
1980	Chris Bahr	0	41	19		98	199	94	Terry McDaniel	7	103	14.7	2	35
1981	Chris Bahr	0	27	14		69	199		Terry McDaniel	6	46	7.7	1	42
1982	Marcus Allen	14	0	0		84	199		Terry McDaniel	5	150	30.0	1	56
1983	Chris Bahr	0	51	21		114	199	97	Eric Turner	2	45	22.5	0	29
1984	Marcus Allen	18	0	0		108			Lionel Washington	2	44	22.0	0	44
1985	Chris Bahr	0	40	20		100			James Trapp	2	24	12.5	0	25
1986	Chris Bahr	0	36	21		99	100	00	Lorenzo Lynch	2 5	6	3.0	0 1	6
1987	Chris Bahr	0 0	27	19		84	199	98	Charles Woodson Eric Allen	5 5	118 59	23.6 11.8	0	46 22
1988 1989	Chris Bahr	0	37 34	18 23		91 103	199	aa	Darrien Gordon	3	44	14.7	0	28
1990	Jeff Jaeger Jeff Jaeger	0	40	15		85	100	00	Eric Turner	3	43	14.3	Ö	24
1991	Jeff Jaeger	0	29	29		116			Eric Allen	3	33	11.0	Ö	31
1992	Jeff Jaeger	Ö	28	15		73	200	00	Eric Allen	6	145	24.2	3	50
1993	Jeff Jaeger	0	27	35		132			William Thomas	6	68	11.3	1	46
1994	Jeff Jaeger	Ö	31	22		97	200	01	Tory James	5	72	14.4	0	23
1995	Jeff Jaeger	0	22	18		61	200	02	Rod Woodson	8	225	28.1	2	98
1996	Cole Ford	0	36	24		108	200	03	Phillip Buchanon	6	176	29.3	2	83
1997	Cole Ford	0	33	13		72	200		Phillip Buchanon	3	69	23.0	1	37
	James Jett	12	0	0		72	200		Stuart Schweigert	2	35	17.5	0	33
1998	Greg Davis	0	31	17		82	200		Nnamdi Asomugha	8	59	7.4	1	24
1999	Michael Husted	0	30	20		90	200	07	Thomas Howard	6	172	28.7	2	66
2000	Sebastian Janikowski	0	46	22		112				PU	INT RETURN	5		
2001	Sebastian Janikowski	0	42	23		111				No.	Yds.	Avg.	TD	LR
2002	Sebastian Janikowski	0	50	26		128	196		Jack Larscheid	12	106	8.8	0	41
2003	Sebastian Janikowski	0	28	22		94	196		Charles Fuller	4	52	13.0	0	25
2004	Sebastian Janikowski	0	31	25		106	196		Bob Garner	20	162	8.1	0	25
2005 2006	Sebastian Janikowski Sebastian Janikowski	0 0	30 16	20 18		90 70	196		Claude Gibson	26	307	11.8	2	85
2006	Sebastian Janikowski	0	28	23		70 97	196		Claude Gibson	29	419	14.4	0	58
2007	Ocuasiian Janikuwski	U	20	23		31	196		Claude Gibson	31	357	11.8	1 0	58 42
							196 196		Rodger Bird Rodger Bird	37 46	323 612	8.7 13.3	0	42 78
							190	01	Houger Diru	40	012	13.3	U	10

1968								
	George Atkinson	36	490	13.6	2	86	1090 Stofon Adams 22 425 10.2 0	27
4000							1989 Stefon Adams 22 425 19.3 0	37
1969	George Atkinson	25	153	6.1	0	30	1990 Jamie Holland 32 655 20.5 0	87
1970	Alvin Wyatt	25	231	9.2	1	63	1991 Jamie Holland 22 421 19.1 0	27
1971	George Atkinson	20	159	8.0	0	34	1992 Alexander Wright 18 325 18.1 0	33
1972	George Atkinson	10	33	3.3	Ö	8		
							1993 Raghib Ismail 25 605 24.2 0	66
1973	George Atkinson	41	336	8.2	1	63	1994 Raghib Ismail 43 923 21.5 0	51
1974	Ron Smith	41	486	11.9	0	55	1995 Raghib Ismail 36 706 19.6 0	43
1975	Neal Colzie	48	655	13.6	0	64	1996 Carl Kidd 29 622 21.4 0	48
	Neal Colzie							
1976		41	448	10.9	0	32	1997 Desmond Howard 61 1318 21.6 0	45
1977	Neal Colzie	32	334	10.4	0	23	1998 Desmond Howard 49 1040 21.1 0	42
1978	Neal Colzie	47	310	6.6	0	24	1999 Napoleon Kaufman 42 831 19.8 0	48
1979	Ira Matthews	32	165	5.2	0	20		
								88
1980	Ira Matthews	48	421	8.8	0	34	2001 Terry Kirby 46 1066 23.2 1	90
1981	Ted Watts	35	284	8.1	1	52	2002 Marcus Knight 29 705 25.5 0	65
1982	Greg Pruitt	26	209	8.0	0	25	2003 Doug Gabriel 29 646 22.3 1	85
1983	Greg Pruitt	58	668	11.5	1	97		
					-		2004 Doug Gabriel 53 1140 21.5 0	64
1984	Greg Pruitt	53	473	8.9	0	38	2005 Chris Carr 73 1752 24.0 0	62
1985	Fulton Walker	62	692	11.2	0	32	2006 Chris Carr 69 1762 25.5 0	50
1986	Fulton Walker	49	440	9.0	1	70	2007 Chris Carr 59 1327 25.5 0	43
					-			43
1987	Chris Woods	26	189	7.3	0	34	PUNTING	
1988	Tim Brown	49	444	9.1	0	36		
1989	Stefon Adams	19	156	8.2	0	15		
1990	Tim Brown	34	295	8.7	Ö	39	1960 Wayne Crow 76 2958 38.9 72	
							1961 Wayne Crow 61 2613 42.8 77	
1991	Tim Brown	29	330	11.4	1	75	1962 Cotton Davidson 40 1569 39.2 64	
1992	Tim Brown	37	383	10.4	0	40	1963 Mike Mercer 75 3007 40.0 53	
1993	Tim Brown	40	465	11.6	1	74		
1994	Tim Brown	40	487	12.2	Ö	48	1964 Mike Mercer 58 2446 42.1 67	
							1965 Mike Mercer 75 3079 41.1 70	
1995	Tim Brown	36	364	10.1	0	38	1966 Mike Eischeid 64 2703 42.2 56	
1996	Tim Brown	32	272	8.5	0	36		
1997	Desmond Howard	27	210	7.8	0	31	1967 Mike Eischeid 76 3364 44.3 62	
1998					2	75	1968 Mike Eischeid 64 2788 43.6 72	
	Desmond Howard	45	541	12.0			1969 Mike Eischeid 69 2944 42.7 58	
1999	Darrien Gordon	42	397	9.5	0	78	1970 Mike Eischeid 79 3121 39.5 57	
2000	Darrien Gordon	29	258	8.9	0	36		
2001	David Dunn	19	169	8.9	Ō	23	1971 Jerry DePoyster 57 2013 39.4 56	
							1972 Jerry DePoyster 55 2031 36.9 57	
2002	Phillip Buchanon	15	178	14.0	1	83	1973 Ray Guy 69 3127 45.3 72	
2003	Phillip Buchanon	36	491	13.6	2	80		
2004	Phillip Buchanon	21	121	5.8	0	18		
2005		34	186	5.5	0	34	1975 Ray Guy 68 2979 43.8 64	
	Chris Carr						1976 Ray Guy 67 2785 41.6 66	
2006	Chris Carr	35	216	6.2	0	35	1977 Ray Guy 59 2552 43.3 74	
2007	Johnnie Lee Higgins	15	103	5.2	0	54		
	33						1978 Ray Guy 81 3462 42.7 69	
		VICUO	FF DETUNA		ŭ			
			FF RETURN				1979 Ray Guy 69 2939 42.6 71	
		KICKO No.	FF RETURN Yds.		TD	LR	1979 Ray Guy 69 2939 42.6 71	
1960	Jack Larscheid	No.	Yds.	Avg.	TD		1979 Ray Guy 69 2939 42.6 71 1980 Ray Guy 71 3099 43.6 66	
1960	Jack Larscheid	No. 30	Yds. 852	Avg. 28.4	TD 0	78	1979 Ray Guy 69 2939 42.6 71 1980 Ray Guy 71 3099 43.6 66 1981 Ray Guy 96 4195 43.7 69	
1961	George Fleming	No. 30 29	Yds. 852 588	Avg. 28.4 20.3	TD 0 0	78 36	1979 Ray Guy 69 2939 42.6 71 1980 Ray Guy 71 3099 43.6 66 1981 Ray Guy 96 4195 43.7 69 1982 Ray Guy 47 1839 39.1 57	
1961 1962	George Fleming Bo Roberson	No. 30 29 27	Yds. 852 588 748	Avg. 28.4 20.3 27.7	TD 0 0 1	78 36 87	1979 Ray Guy 69 2939 42.6 71 1980 Ray Guy 71 3099 43.6 66 1981 Ray Guy 96 4195 43.7 69 1982 Ray Guy 47 1839 39.1 57 1983 Ray Guy 79 3384 42.8 67	
1961	George Fleming	No. 30 29	Yds. 852 588	Avg. 28.4 20.3	TD 0 0	78 36	1979 Ray Guy 69 2939 42.6 71 1980 Ray Guy 71 3099 43.6 66 1981 Ray Guy 96 4195 43.7 69 1982 Ray Guy 47 1839 39.1 57 1983 Ray Guy 79 3384 42.8 67	
1961 1962 1963	George Fleming Bo Roberson Bo Roberson	No. 30 29 27 38	Yds. 852 588 748 809	Avg. 28.4 20.3 27.7 21.2	TD 0 0 1 0	78 36 87 58	1979 Ray Guy 69 2939 42.6 71 1980 Ray Guy 71 3099 43.6 66 1981 Ray Guy 96 4155 43.7 69 1982 Ray Guy 47 1839 39.1 57 1983 Ray Guy 79 3384 42.8 67 1984 Ray Guy 91 3809 41.9 63	
1961 1962 1963 1964	George Fleming Bo Roberson Bo Roberson Bo Roberson	No. 30 29 27 38 36	Yds. 852 588 748 809 975	Avg. 28.4 20.3 27.7 21.2 27.0	TD 0 0 1 0 0	78 36 87 58 59	1979 Ray Guy 69 2939 42.6 71 1980 Ray Guy 71 3099 43.6 66 1981 Ray Guy 96 4195 43.7 69 1982 Ray Guy 47 1839 39.1 57 1983 Ray Guy 79 3384 42.8 67 1984 Ray Guy 91 3809 41.9 63 1985 Ray Guy 89 3627 40.8 68	
1961 1962 1963 1964 1965	George Fleming Bo Roberson Bo Roberson Bo Roberson Larry Todd	No. 30 29 27 38 36 20	Yds. 852 588 748 809 975 461	Avg. 28.4 20.3 27.7 21.2 27.0 23.1	TD 0 0 1 0 0 0 0 0 0 0 0 0 0 0 0	78 36 87 58 59 50	1979 Ray Guy 69 2939 42.6 71 1980 Ray Guy 71 3099 43.6 66 1981 Ray Guy 96 4195 43.7 69 1982 Ray Guy 47 1839 39.1 57 1983 Ray Guy 79 3384 42.8 67 1984 Ray Guy 91 3809 41.9 63 1985 Ray Guy 89 3627 40.8 68 1986 Ray Guy 90 3620 40.2	
1961 1962 1963 1964 1965 1966	George Fleming Bo Roberson Bo Roberson Bo Roberson Larry Todd Pervis Atkins	No. 30 29 27 38 36 20 29	Yds. 852 588 748 809 975 461 608	Avg. 28.4 20.3 27.7 21.2 27.0 23.1 21.0	TD 0 0 1 0 0 0 0 0 0 0 0 0 0 0 0 0 0 0 0	78 36 87 58 59 50 35	1979 Ray Guy 69 2939 42.6 71 1980 Ray Guy 71 3099 43.6 66 1981 Ray Guy 96 4195 43.7 69 1982 Ray Guy 47 1839 39.1 57 1983 Ray Guy 79 3384 42.8 67 1984 Ray Guy 91 3809 41.9 63 1985 Ray Guy 89 3627 40.8 68 1986 Ray Guy 90 3620 40.2 64 1987 Stan Talley 56 2277 40.7 63	
1961 1962 1963 1964 1965	George Fleming Bo Roberson Bo Roberson Bo Roberson Larry Todd	No. 30 29 27 38 36 20	Yds. 852 588 748 809 975 461	Avg. 28.4 20.3 27.7 21.2 27.0 23.1	TD 0 0 0 1 0 0 0 0 0 0 0 0 0 0	78 36 87 58 59 50 35 29	1979 Ray Guy 69 2939 42.6 71 1980 Ray Guy 71 3099 43.6 66 1981 Ray Guy 96 4195 43.7 69 1982 Ray Guy 47 1839 39.1 57 1983 Ray Guy 79 3384 42.8 67 1984 Ray Guy 91 3809 41.9 63 1985 Ray Guy 89 3627 40.8 68 1986 Ray Guy 90 3620 40.2	
1961 1962 1963 1964 1965 1966	George Fleming Bo Roberson Bo Roberson Bo Roberson Larry Todd Pervis Atkins	No. 30 29 27 38 36 20 29	Yds. 852 588 748 809 975 461 608 405	Avg. 28.4 20.3 27.7 21.2 27.0 23.1 21.0	TD 0 0 1 0 0 0 0 0 0 0 0 0 0 0 0 0 0 0 0	78 36 87 58 59 50 35 29	1979 Ray Guy 69 2939 42.6 71 1980 Ray Guy 71 3099 43.6 66 1981 Ray Guy 96 4195 43.7 69 1982 Ray Guy 47 1839 39.1 57 1983 Ray Guy 79 3384 42.8 67 1984 Ray Guy 91 3809 41.9 63 1985 Ray Guy 89 3627 40.8 68 1986 Ray Guy 90 3620 40.2 64 1987 Stan Talley 56 2277 40.7 63 1988 Jeff Gossett 91 3804 41.8 58	
1961 1962 1963 1964 1965 1966 1967 1968	George Fleming Bo Roberson Bo Roberson Bo Roberson Larry Todd Pervis Atkins Dave Grayson George Atkinson	No. 30 29 27 38 36 20 29 19 32	Yds. 852 588 748 809 975 461 608 405 802	Avg. 28.4 20.3 27.7 21.2 27.0 23.1 21.0 21.3 25.1	TD 0 0 0 1 0 0 0 0 0 0 0 0 0 0 0 0 0 0 0	78 36 87 58 59 50 35 29	1979 Ray Guy 69 2939 42.6 71 1980 Ray Guy 71 3099 43.6 66 1981 Ray Guy 96 4195 43.7 69 1982 Ray Guy 47 1839 39.1 57 1983 Ray Guy 79 3384 42.8 67 1984 Ray Guy 91 3809 41.9 63 1985 Ray Guy 89 3627 40.8 68 1986 Ray Guy 90 3620 40.2 64 1987 Stan Talley 56 2277 40.7 63 1988 Jeff Gossett 91 3804 41.8 58 1989 Jeff Gossett 67 2711 40.5 60	
1961 1962 1963 1964 1965 1966 1967 1968 1969	George Fleming Bo Roberson Bo Roberson Bo Roberson Larry Todd Pervis Atkins Dave Grayson George Atkinson George Atkinson	No. 30 29 27 38 36 20 29 19 32 16	Yds. 852 588 748 809 975 461 608 405 802 382	Avg. 28.4 20.3 27.7 21.2 27.0 23.1 21.0 21.3 25.1 23.9	TD 0 0 0 1 0 0 0 0 0 0 0 0 0 0 0 0 0 0 0	78 36 87 58 59 50 35 29 60	1979 Ray Guy 69 2939 42.6 71 1980 Ray Guy 71 3099 43.6 66 1981 Ray Guy 96 4195 43.7 69 1982 Ray Guy 47 1839 39.1 57 1983 Ray Guy 79 3384 42.8 67 1984 Ray Guy 91 3809 41.9 63 1985 Ray Guy 89 3627 40.8 68 1986 Ray Guy 90 3620 40.2 64 1987 Stan Talley 56 2277 40.7 63 1988 Jeff Gossett 91 3804 41.8 58 1989 Jeff Gossett 91 3804 40.5 60 1990 Jeff Gossett 60 2315 38.6 57	
1961 1962 1963 1964 1965 1966 1967 1968 1969	George Fleming Bo Roberson Bo Roberson Larry Todd Pervis Atkins Dave Grayson George Atkinson George Atkinson	No. 30 29 27 38 36 20 29 19 32 16 23	Yds. 852 588 748 809 975 461 608 405 802 382 574	Avg. 28.4 20.3 27.7 21.2 27.0 23.1 21.0 21.3 25.1 23.9 25.0	TD 0 0 0 1 1 0 0 0 0 0 0 0 0 0 0 0 0 0 0	78 36 87 58 59 50 35 29 60 39	1979 Ray Guy 69 2939 42.6 71 1980 Ray Guy 71 3099 43.6 66 1981 Ray Guy 96 4195 43.7 69 1982 Ray Guy 47 1839 39.1 57 1983 Ray Guy 79 3384 42.8 67 1984 Ray Guy 91 3809 41.9 63 1985 Ray Guy 89 3627 40.8 68 1986 Ray Guy 90 3620 40.2 64 1987 Stan Talley 56 2277 40.7 63 1988 Jeff Gossett 91 3804 41.8 58 1989 Jeff Gossett 67 2711 40.5 60 1990 Jeff Gossett 60 2315 38.6 57 1991 Jeff Gossett 67 2961 44.2 61	
1961 1962 1963 1964 1965 1966 1967 1968 1969	George Fleming Bo Roberson Bo Roberson Bo Roberson Larry Todd Pervis Atkins Dave Grayson George Atkinson George Atkinson	No. 30 29 27 38 36 20 29 19 32 16	Yds. 852 588 748 809 975 461 608 405 802 382	Avg. 28.4 20.3 27.7 21.2 27.0 23.1 21.0 21.3 25.1 23.9	TD 0 0 0 1 0 0 0 0 0 0 0 0 0 0 0 0 0 0 0	78 36 87 58 59 50 35 29 60	1979 Ray Guy 69 2939 42.6 71 1980 Ray Guy 71 3099 43.6 66 1981 Ray Guy 96 4195 43.7 69 1982 Ray Guy 47 1839 39.1 57 1983 Ray Guy 79 3384 42.8 67 1984 Ray Guy 91 3809 41.9 63 1985 Ray Guy 89 3627 40.8 68 1986 Ray Guy 90 3620 40.2 64 1987 Stan Talley 56 2277 40.7 63 1988 Jeff Gossett 91 3804 41.8 58 1989 Jeff Gossett 67 2711 40.5 60 1990 Jeff Gossett 60 2315 38.6 57 1991 Jeff Gossett 67 2961 44.2 61	
1961 1962 1963 1964 1965 1966 1967 1968 1969 1970	George Fleming Bo Roberson Bo Roberson Larry Todd Pervis Atkins Dave Grayson George Atkinson George Atkinson Clarence Davis	No. 30 29 27 38 36 20 29 19 32 16 23 27	Yds. 852 588 748 809 975 461 608 405 802 382 574 734	Avg. 28.4 20.3 27.7 21.2 27.0 23.1 21.0 21.3 25.1 23.9 25.0 27.2	TD 0 0 0 1 0 0 0 0 0 0 0 0 0 0 0 0 0 0 0	78 36 87 58 59 50 35 29 60 39 62 44	1979 Ray Guy 69 2939 42.6 71 1980 Ray Guy 71 3099 43.6 66 1981 Ray Guy 96 4195 43.7 69 1982 Ray Guy 47 1839 39.1 57 1983 Ray Guy 79 3384 42.8 67 1984 Ray Guy 91 3809 41.9 63 1985 Ray Guy 89 3627 40.8 68 1986 Ray Guy 90 3620 40.2 64 1987 Stan Talley 56 2277 40.7 63 1988 Jeff Gossett 91 3804 41.8 58 1989 Jeff Gossett 67 2711 40.5 60 1990 Jeff Gossett 60 2315 38.6 57 1991 Jeff Gossett 67 2961 44.2 61 1992 Jeff Gossett 77 3255 42.3 56	
1961 1962 1963 1964 1965 1966 1967 1968 1969 1970 1971	George Fleming Bo Roberson Bo Roberson Bo Roberson Larry Todd Pervis Atkins Dave Grayson George Atkinson George Atkinson George Atkinson Clarence Davis Clarence Davis	No. 30 29 27 38 36 20 29 19 32 16 23 27 18	Yds. 852 588 748 809 975 461 608 405 802 382 574 734 464	Avg. 28.4 20.3 27.7 21.2 27.0 23.1 21.0 21.3 25.1 23.9 25.0 27.2 25.8	TD 0 0 0 1 1 0 0 0 0 0 0 0 0 0 0 0 0 0 0	78 36 87 58 59 50 35 29 60 39 62 44 49	1979 Ray Guy 69 2939 42.6 71 1980 Ray Guy 71 3099 43.6 66 1981 Ray Guy 96 4195 43.7 69 1982 Ray Guy 47 1839 39.1 57 1983 Ray Guy 79 3384 42.8 67 1984 Ray Guy 91 3809 41.9 63 1985 Ray Guy 91 3809 41.9 63 1986 Ray Guy 90 3620 40.2 64 1987 Stan Talley 56 2277 40.7 63 1988 Jeff Gossett 91 3804 41.8 58 1989 Jeff Gossett 67 2711 40.5 60 1990 Jeff Gossett 60 2315 38.6 57 1991 Jeff Gossett 67 2961 44.2 61 1992 Jeff Gossett 77 3255 42.3 56 1993 Jeff Gossett 71 <td></td>	
1961 1962 1963 1964 1965 1966 1967 1968 1969 1970 1971 1972 1973	George Fleming Bo Roberson Bo Roberson Bo Roberson Larry Todd Pervis Atkins Dave Grayson George Atkinson George Atkinson George Atkinson Clarence Davis Clarence Davis Clarence Davis	No. 30 29 27 38 36 20 29 19 32 16 23 27 18	Yds. 852 588 748 809 975 461 608 405 802 382 574 734 464 504	Avg. 28.4 20.3 27.7 21.2 27.0 23.1 21.0 21.3 25.1 23.9 25.0 27.2 25.8 26.5	TD 0 0 0 1 1 0 0 0 0 0 0 0 0 0 0 0 0 0 0	78 36 87 58 59 50 35 29 60 39 62 44 49 76	1979 Ray Guy 69 2939 42.6 71 1980 Ray Guy 71 3099 43.6 66 1981 Ray Guy 96 4195 43.7 69 1982 Ray Guy 47 1839 39.1 57 1983 Ray Guy 79 3384 42.8 67 1984 Ray Guy 91 3809 41.9 63 1985 Ray Guy 89 3627 40.8 68 1986 Ray Guy 90 3620 40.2 64 1987 Stan Talley 56 2277 40.7 63 1988 Jeff Gossett 91 3804 41.8 58 1989 Jeff Gossett 67 2711 40.5 60 1990 Jeff Gossett 60 2315 38.6 57 1991 Jeff Gossett 67 2961 44.2 61 1992 Jeff Gossett 77 3377 41.8 61 1994 Jeff Gossett 77 3377 43.9 65	
1961 1962 1963 1964 1965 1966 1967 1968 1969 1970 1971	George Fleming Bo Roberson Bo Roberson Bo Roberson Larry Todd Pervis Atkins Dave Grayson George Atkinson George Atkinson George Atkinson Clarence Davis Clarence Davis	No. 30 29 27 38 36 20 29 19 32 16 23 27 18	Yds. 852 588 748 809 975 461 608 405 802 382 574 734 464	Avg. 28.4 20.3 27.7 21.2 27.0 23.1 21.0 21.3 25.1 23.9 25.0 27.2 25.8	TD 0 0 0 1 1 0 0 0 0 0 0 0 0 0 0 0 0 0 0	78 36 87 58 59 50 35 29 60 39 62 44 49	1979 Ray Guy 69 2939 42.6 71 1980 Ray Guy 71 3099 43.6 66 1981 Ray Guy 96 4195 43.7 69 1982 Ray Guy 47 1839 39.1 57 1983 Ray Guy 79 3384 42.8 67 1984 Ray Guy 91 3809 41.9 63 1985 Ray Guy 89 3627 40.8 68 1986 Ray Guy 90 3620 40.2 64 1987 Stan Talley 56 2277 40.7 63 1988 Jeff Gossett 91 3804 41.8 58 1989 Jeff Gossett 67 2711 40.5 60 1990 Jeff Gossett 67 2911 40.5 60 1991 Jeff Gossett 67 2961 44.2 61 1992 Jeff Gossett 71 2971 41.8 61 1993 Jeff Gossett 77 3255 42.3 56 1994 Jeff Gossett 77 3377 43.9 65 1995 Jeff Gossett	
1961 1962 1963 1964 1965 1966 1967 1968 1969 1970 1971 1972 1973	George Fleming Bo Roberson Bo Roberson Bo Roberson Larry Todd Pervis Atkins Dave Grayson George Atkinson George Atkinson George Atkinson Clarence Davis Clarence Davis Clarence Davis	No. 30 29 27 38 36 20 29 19 32 16 23 27 18	Yds. 852 588 748 809 975 461 608 405 802 382 574 734 464 504	Avg. 28.4 20.3 27.7 21.2 27.0 23.1 21.0 21.3 25.1 23.9 25.0 27.2 25.8 26.5	TD 0 0 0 1 1 0 0 0 0 0 0 0 0 0 0 0 0 0 0	78 36 87 58 59 50 35 29 60 39 62 44 49 76 67	1979 Ray Guy 69 2939 42.6 71 1980 Ray Guy 71 3099 43.6 66 1981 Ray Guy 96 4195 43.7 69 1982 Ray Guy 47 1839 39.1 57 1983 Ray Guy 79 3384 42.8 67 1984 Ray Guy 91 3809 41.9 63 1985 Ray Guy 89 3627 40.8 68 1986 Ray Guy 90 3620 40.2 64 1987 Stan Talley 56 2277 40.7 63 1988 Jeff Gossett 91 3804 41.8 58 1989 Jeff Gossett 67 2711 40.5 60 1990 Jeff Gossett 67 2961 44.2 61 1992 Jeff Gossett 77 3255 42.3 56 1993 Jeff Gossett 71 2971 41.8 61 1994 Jeff Gossett 77 <td></td>	
1961 1962 1963 1964 1965 1966 1967 1968 1970 1971 1972 1973 1974	George Fleming Bo Roberson Bo Roberson Bo Roberson Larry Todd Pervis Atkins Dave Grayson George Atkinson George Atkinson Clarence Davis Clarence Davis Clarence Davis Harold Hart Harold Hart	No. 30 29 27 38 36 20 29 19 32 16 23 27 18 19 18	Yds. 852 588 748 809 975 461 608 405 802 382 574 734 464 504 466 518	Avg. 28.4 20.3 27.7 21.2 27.0 23.1 21.0 21.3 25.1 23.9 25.0 27.2 25.8 26.5 25.9 30.5	TD 0 0 0 1 0 0 0 0 0 0 0 0 0 0 0 0 1 1	78 36 87 58 59 50 35 29 60 39 62 44 49 76 67	1979 Ray Guy 69 2939 42.6 71 1980 Ray Guy 71 3099 43.6 66 1981 Ray Guy 96 4195 43.7 69 1982 Ray Guy 47 1839 39.1 57 1983 Ray Guy 79 3384 42.8 67 1984 Ray Guy 91 3809 41.9 63 1985 Ray Guy 89 3627 40.8 68 1986 Ray Guy 90 3620 40.2 64 1987 Stan Talley 56 2277 40.7 63 1988 Jeff Gossett 91 3804 41.8 58 1989 Jeff Gossett 67 2711 40.5 60 1990 Jeff Gossett 67 2711 40.5 60 1991 Jeff Gossett 77 3255 42.3 56 1993 Jeff Gossett 71 2971 41.8 61 1995 Jeff Gossett 77 <td></td>	
1961 1962 1963 1964 1965 1966 1967 1968 1969 1970 1971 1972 1973 1974 1975	George Fleming Bo Roberson Bo Roberson Bo Roberson Larry Todd Pervis Atkins Dave Grayson George Atkinson George Atkinson George Atkinson Clarence Davis Clarence Davis Clarence Davis Harold Hart Harold Hart Rick Jennings	No. 30 29 27 38 36 20 29 19 32 16 23 27 18 19 18 19 18	Yds. 852 588 748 809 975 461 608 405 802 382 574 734 464 504 466 518 417	Avg. 28.4 20.3 27.7 21.2 27.0 23.1 21.0 21.3 25.1 23.9 25.0 27.2 25.8 26.5 25.9 30.5 26.1	TD 0 0 1 1 0 0 0 0 0 0 0 0 0 0 0 0 0 0 0	78 36 87 58 59 50 35 29 60 39 62 44 49 76 67 102 55	1979 Ray Guy 69 2939 42.6 71 1980 Ray Guy 71 3099 43.6 66 1981 Ray Guy 96 4195 43.7 69 1982 Ray Guy 47 1839 39.1 57 1983 Ray Guy 79 3384 42.8 67 1984 Ray Guy 91 3809 41.9 63 1985 Ray Guy 91 3809 41.9 63 1986 Ray Guy 90 3620 40.2 64 1987 Stan Talley 56 2277 40.7 63 1988 Jeff Gossett 91 3804 41.8 58 1989 Jeff Gossett 91 3804 41.8 58 1989 Jeff Gossett 67 2711 40.5 60 1990 Jeff Gossett 67 2961 44.2 61 1992 Jeff Gossett 71 2971 41.8 61 1994 Jeff Gossett 75 3089 41.2 60 1995 Jeff Gossett 75 3089 41.2 60 1996 Jeff Gossett	
1961 1962 1963 1964 1965 1966 1967 1970 1971 1972 1973 1974 1975 1976	George Fleming Bo Roberson Bo Roberson Bo Roberson Larry Todd Pervis Atkins Dave Grayson George Atkinson George Atkinson Clarence Davis Clarence Davis Clarence Davis Harold Hart Harold Hart Harold Hart Harold Hart Carl Genrett	No. 30 29 27 38 36 20 29 19 32 16 23 27 18 19 18 17 16 21	Yds. 852 588 748 809 975 461 608 405 802 382 574 734 464 504 466 518 417 420	Avg. 28.4 20.3 27.7 21.2 27.0 23.1 21.0 21.3 25.1 23.9 25.0 27.2 25.8 26.5 25.9 30.5 26.1 20.0	TD 0 0 1 1 0 0 0 0 0 0 0 0 0 0 0 0 0 0 0	78 36 87 58 59 50 35 29 60 39 62 44 49 76 67 102 55 31	1979 Ray Guy 69 2939 42.6 71 1980 Ray Guy 71 3099 43.6 66 1981 Ray Guy 96 4195 43.7 69 1982 Ray Guy 47 1839 39.1 57 1983 Ray Guy 79 3384 42.8 67 1984 Ray Guy 91 3809 41.9 63 1985 Ray Guy 89 3627 40.8 68 1986 Ray Guy 90 3620 40.2 64 1987 Stan Talley 56 2277 40.7 63 1988 Jeff Gossett 91 3804 41.8 58 1989 Jeff Gossett 67 2711 40.5 60 1990 Jeff Gossett 67 2961 44.2 61 1992 Jeff Gossett 77 3255 42.3 56 1993 Jeff Gossett 77 3377 43.9 65 1995 Jeff Gossett 75 3089 41.2 60 1996 Jeff Gossett 75 3089 41.2 60 1997 Leo Araguz	
1961 1962 1963 1964 1965 1966 1967 1970 1971 1972 1973 1974 1975 1976 1977	George Fleming Bo Roberson Bo Roberson Bo Roberson Larry Todd Pervis Atkins Dave Grayson George Atkinson George Atkinson Clarence Davis Clarence Davis Clarence Davis Harold Hart Harold Hart Rick Jennings Carl Garrett Arthur Whittington	No. 30 29 27 38 36 20 29 19 32 16 23 27 18 19 18 17 16 21 23	Yds. 852 588 748 809 975 461 608 405 802 382 574 734 464 504 466 518 417 420 473	Avg. 28.4 20.3 27.7 21.2 27.0 23.1 21.0 21.3 25.1 23.9 25.0 27.2 25.8 26.5 25.9 30.5 26.1 20.0 20.6	TD 0 0 0 1 1 0 0 0 0 0 0 0 0 0 0 0 0 0 0	78 36 87 58 59 50 35 29 60 39 62 44 49 76 67 102 55 31	1979 Ray Guy 69 2939 42.6 71 1980 Ray Guy 71 3099 43.6 66 1981 Ray Guy 96 4195 43.7 69 1982 Ray Guy 47 1839 39.1 57 1983 Ray Guy 79 3384 42.8 67 1984 Ray Guy 91 3809 41.9 63 1985 Ray Guy 90 3620 40.2 64 1986 Ray Guy 90 3620 40.2 64 1987 Stan Talley 56 2277 40.7 63 1988 Jeff Gossett 91 3804 41.8 58 1989 Jeff Gossett 67 2711 40.5 60 1990 Jeff Gossett 67 2711 40.5 60 1991 Jeff Gossett 67 2961 44.2 61 1992 Jeff Gossett 77 3255 42.3 56 1993 Jeff Gossett 77 <td></td>	
1961 1962 1963 1964 1965 1966 1967 1970 1971 1972 1973 1974 1975 1976	George Fleming Bo Roberson Bo Roberson Bo Roberson Larry Todd Pervis Atkins Dave Grayson George Atkinson George Atkinson Clarence Davis Clarence Davis Clarence Davis Harold Hart Harold Hart Harold Hart Harold Hart Carl Genrett	No. 30 29 27 38 36 20 29 19 32 16 23 27 18 19 18 17 16 21 23 35	Yds. 852 588 748 809 975 461 608 405 802 382 574 734 464 504 466 518 417 420	Avg. 28.4 20.3 27.7 21.2 27.0 23.1 21.0 21.3 25.1 23.9 25.0 27.2 25.8 26.5 25.9 30.5 26.1 20.0 20.6 24.9	TD 0 0 1 1 0 0 0 0 0 0 0 0 0 0 0 0 0 0 0	78 36 87 58 59 50 35 29 60 39 62 44 49 76 67 102 55 31	1979 Ray Guy 69 2939 42.6 71 1980 Ray Guy 71 3099 43.6 66 1981 Ray Guy 96 4195 43.7 69 1982 Ray Guy 47 1839 39.1 57 1983 Ray Guy 79 3384 42.8 67 1984 Ray Guy 91 3809 41.9 63 1985 Ray Guy 89 3627 40.8 68 1986 Ray Guy 90 3620 40.2 64 1987 Stan Talley 56 2277 40.7 63 1988 Jeff Gossett 91 3804 41.8 58 1989 Jeff Gossett 67 2711 40.5 60 1990 Jeff Gossett 67 2961 44.2 61 1992 Jeff Gossett 77 3255 42.3 56 1993 Jeff Gossett 77 3377 43.9 65 1995 Jeff Gossett 75 3089 41.2 60 1996 Jeff Gossett 75 3089 41.2 60 1997 Leo Araguz	
1961 1962 1963 1964 1965 1966 1967 1970 1971 1972 1973 1974 1975 1976 1977	George Fleming Bo Roberson Bo Roberson Bo Roberson Larry Todd Pervis Atkins Dave Grayson George Atkinson George Atkinson Clarence Davis Clarence Davis Clarence Davis Harold Hart Harold Hart Rick Jennings Carl Garrett Arthur Whittington Ira Matthews	No. 30 29 27 38 36 20 29 19 32 16 23 27 18 19 18 17 16 21 23 35	Yds. 852 588 748 809 975 461 608 405 802 382 574 734 464 504 466 518 417 420 473 873	Avg. 28.4 20.3 27.7 21.2 27.0 23.1 21.0 21.3 25.1 23.9 25.0 27.2 25.8 26.5 25.9 30.5 26.1 20.0 20.6 24.9	TD 0 0 0 1 0 0 0 0 0 0 0 0 0 0 0 0 0 0 0	78 36 87 58 59 50 35 29 60 39 62 44 49 76 67 102 55 31 34 104	1979 Ray Guy 69 2939 42.6 71 1980 Ray Guy 71 3099 43.6 66 1981 Ray Guy 96 4195 43.7 69 1982 Ray Guy 47 1839 39.1 57 1983 Ray Guy 79 3384 42.8 67 1984 Ray Guy 91 3809 41.9 63 1985 Ray Guy 89 3627 40.8 68 1986 Ray Guy 90 3620 40.2 64 1987 Stan Talley 56 2277 40.7 63 1988 Jeff Gossett 91 3804 41.8 58 1989 Jeff Gossett 67 2711 40.5 60 1990 Jeff Gossett 67 2711 40.5 60 1991 Jeff Gossett 77 3255 42.3 56 1993 Jeff Gossett 71 2971 41.8 61 1994 Jeff Gossett 77 <td></td>	
1961 1962 1963 1964 1965 1966 1967 1978 1979 1971 1972 1973 1974 1975 1976 1977 1978	George Fleming Bo Roberson Bo Roberson Bo Roberson Larry Todd Pervis Atkins Dave Grayson George Atkinson George Atkinson George Atkinson Clarence Davis Clarence Davis Clarence Davis Harold Hart Harold Hart Rick Jennings Carl Garrett Arthur Whittington Ira Matthews Ira Matthews Ira Matthews	No. 30 29 27 38 36 20 29 19 32 16 23 27 18 19 18 19 18 27 27 27 27 28 29 29 29 29 29 29 29 29 29 29 29 29 29	Yds. 852 588 748 809 975 461 608 405 802 382 574 734 464 504 466 518 417 420 473 873 585	Avg. 28.4 20.3 27.7 21.2 27.0 23.1 21.0 21.3 25.1 23.9 25.0 27.2 25.8 26.5 25.9 30.5 26.1 20.0 20.6 24.9 20.2	TD 0 0 0 1 1 0 0 0 0 0 0 0 0 0 0 0 0 0 0	78 36 87 58 59 50 35 29 60 39 62 44 49 76 67 102 55 31 34 104 45	1979 Ray Guy 69 2939 42.6 71 1980 Ray Guy 71 3099 43.6 66 1981 Ray Guy 96 4195 43.7 69 1982 Ray Guy 47 1839 39.1 57 1983 Ray Guy 79 3384 42.8 67 1984 Ray Guy 91 3809 41.9 63 1985 Ray Guy 90 3620 40.2 64 1987 Stan Talley 56 2277 40.7 63 1988 Jeff Gossett 91 3804 41.8 58 1989 Jeff Gossett 91 3804 41.8 58 1989 Jeff Gossett 67 2711 40.5 60 1990 Jeff Gossett 67 2961 44.2 61 1992 Jeff Gossett 77 3255 42.3 56 1993 Jeff Gossett 71 2971 41.8 61 1994 Jeff Gossett 7	
1961 1962 1963 1964 1965 1966 1967 1970 1971 1972 1973 1974 1975 1976 1977 1978 1979 1980	George Fleming Bo Roberson Bo Roberson Bo Roberson Larry Todd Pervis Atkins Dave Grayson George Atkinson George Atkinson Clarence Davis Clarence Davis Clarence Davis Harold Hart Harold Hart Harold Hart Harold Hart Harold Hart Harhur Whittington Ira Matthews Arthur Whittington	No. 30 29 27 38 36 20 29 19 32 16 23 27 18 19 18 17 16 21 23 35 29 25	Yds. 852 588 748 809 975 461 608 405 802 382 574 734 464 504 466 518 417 420 473 873 585 563	Avg. 28.4 20.3 27.7 21.2 27.0 23.1 21.0 21.3 25.1 23.9 25.0 27.2 25.8 26.5 25.9 30.5 26.1 20.0 20.6 24.9 20.2 22.5	TD 0 0 0 1 1 0 0 0 0 0 0 0 0 0 1 0 0 0 0	78 36 87 58 59 50 35 29 60 39 62 44 49 76 67 102 55 31 34 104 45 47	1979 Ray Guy 69 2939 42.6 71 1980 Ray Guy 71 3099 43.6 66 1981 Ray Guy 96 4195 43.7 69 1982 Ray Guy 47 1839 39.1 57 1983 Ray Guy 79 3384 42.8 67 1984 Ray Guy 91 3809 41.9 63 1985 Ray Guy 89 3627 40.8 68 1986 Ray Guy 90 3620 40.2 64 1987 Stan Talley 56 2277 40.7 63 1988 Jeff Gossett 91 3804 41.8 58 1989 Jeff Gossett 67 2711 40.5 60 1990 Jeff Gossett 67 2711 40.5 60 1991 Jeff Gossett 67 2961 44.2 61 1992 Jeff Gossett 77 3255 42.3 56 1993 Jeff Gossett 75 <td></td>	
1961 1962 1963 1964 1965 1966 1967 1970 1971 1972 1973 1974 1975 1976 1977 1978 1979 1980	George Fleming Bo Roberson Bo Roberson Bo Roberson Larry Todd Pervis Atkins Dave Grayson George Atkinson George Atkinson Clarence Davis Harold Hart Harold Hart Harold Hart Harold Garrett Arthur Whittington Ira Matthews Arthur Whittington Greg Pruitt	No. 30 29 27 38 36 20 29 19 32 16 23 27 18 19 18 17 16 21 23 35 29 25 14	Yds. 852 588 748 809 975 461 608 405 802 382 574 734 464 504 466 518 417 420 473 873 585 563 371	Avg. 28.4 20.3 27.7 21.2 27.0 23.1 21.0 21.3 25.1 23.9 25.0 27.2 25.8 26.5 25.9 30.5 26.1 20.0 20.6 24.9 20.2 22.5 28.4	TD 0 0 0 1 0 0 0 0 0 0 0 0 0 0 0 0 0 0 0	78 36 87 58 59 50 35 29 60 39 62 44 49 76 67 102 55 31 34 104 45 47	1979 Ray Guy 69 2939 42.6 71 1980 Ray Guy 71 3099 43.6 66 1981 Ray Guy 96 4195 43.7 69 1982 Ray Guy 47 1839 39.1 57 1983 Ray Guy 79 3384 42.8 67 1984 Ray Guy 91 3809 41.9 63 1985 Ray Guy 89 3627 40.8 68 1986 Ray Guy 90 3620 40.2 64 1987 Stan Talley 56 2277 40.7 63 1988 Jeff Gossett 91 3804 41.8 58 1989 Jeff Gossett 67 2711 40.5 60 1990 Jeff Gossett 67 2711 40.5 60 1991 Jeff Gossett 67 2961 44.2 61 1992 Jeff Gossett 77 3255 42.3 56 1993 Jeff Gossett 77 <td></td>	
1961 1962 1963 1964 1965 1966 1967 1970 1971 1972 1973 1974 1975 1976 1977 1978 1979 1980	George Fleming Bo Roberson Bo Roberson Bo Roberson Larry Todd Pervis Atkins Dave Grayson George Atkinson George Atkinson Clarence Davis Clarence Davis Clarence Davis Harold Hart Harold Hart Harold Hart Harold Hart Harold Hart Harhur Whittington Ira Matthews Arthur Whittington	No. 30 29 27 38 36 20 29 19 32 16 23 27 18 19 18 17 16 21 23 35 29 25	Yds. 852 588 748 809 975 461 608 405 802 382 574 734 464 504 466 518 417 420 473 873 585 563	Avg. 28.4 20.3 27.7 21.2 27.0 23.1 21.0 21.3 25.1 23.9 25.0 27.2 25.8 26.5 25.9 30.5 26.1 20.0 20.6 24.9 20.2 22.5	TD 0 0 0 1 1 0 0 0 0 0 0 0 0 0 1 0 0 0 0	78 36 87 58 59 50 35 29 60 39 62 44 49 76 67 102 55 31 34 104 45 47	1979 Ray Guy 69 2939 42.6 71 1980 Ray Guy 71 3099 43.6 66 1981 Ray Guy 96 4195 43.7 69 1982 Ray Guy 47 1839 39.1 57 1983 Ray Guy 79 3384 42.8 67 1984 Ray Guy 91 3809 41.9 63 1985 Ray Guy 89 3627 40.8 68 1986 Ray Guy 90 3620 40.2 64 1987 Stan Talley 56 2277 40.7 63 1988 Jeff Gossett 91 3804 41.8 58 1989 Jeff Gossett 67 2711 40.5 60 1990 Jeff Gossett 67 2711 40.5 60 1991 Jeff Gossett 67 2961 44.2 61 1992 Jeff Gossett 77 3255 42.3 56 1993 Jeff Gossett 77 <td></td>	
1961 1962 1963 1964 1965 1966 1967 1968 1969 1970 1971 1972 1973 1974 1975 1976 1977 1978 1980 1980 1981	George Fleming Bo Roberson Bo Roberson Bo Roberson Larry Todd Pervis Atkins Dave Grayson George Atkinson George Atkinson Clarence Davis Clarence Davis Clarence Davis Harold Hart Harold Hart Rick Jennings Carl Garrett Arthur Whittington Ira Matthews Ira Matthews Arthur Whittington Greg Pruitt Cle Montgomery	No. 30 29 27 38 36 20 29 19 32 16 23 27 18 19 18 17 16 21 23 35 29 25 14 21	Yds. 852 588 748 809 975 461 608 405 802 382 574 734 464 504 466 518 417 420 473 873 585 563 371 464	Avg. 28.4 20.3 27.7 21.2 27.0 23.1 21.0 21.3 25.1 23.9 25.0 27.2 25.8 26.5 25.9 30.5 26.1 20.0 20.6 24.9 20.2 22.5 28.4 22.1	TD 0 0 0 1 1 0 0 0 0 0 1 1 0 0 0 0 0 0 0	78 36 87 58 59 50 35 29 60 39 62 44 49 76 67 102 55 31 34 104 45 47 55 48	1979 Ray Guy 69 2939 42.6 71 1980 Ray Guy 71 3099 43.6 66 1981 Ray Guy 96 4195 43.7 69 1982 Ray Guy 47 1839 39.1 57 1983 Ray Guy 79 3384 42.8 67 1984 Ray Guy 91 3809 41.9 63 1985 Ray Guy 89 3627 40.8 68 1986 Ray Guy 90 3620 40.2 64 1987 Stan Talley 56 2277 40.7 63 1988 Jeff Gossett 91 3804 41.8 58 1980 Jeff Gossett 67 2711 40.5 60 1990 Jeff Gossett 67 2711 40.5 60 1991 Jeff Gossett 67 2961 44.2 61 1992 Jeff Gossett 71 2971 41.8 61 1993 Jeff Gossett 77 <td></td>	
1961 1962 1963 1964 1965 1966 1967 1968 1969 1970 1971 1972 1973 1974 1975 1976 1977 1978 1979 1980 1981 1982 1983	George Fleming Bo Roberson Bo Roberson Bo Roberson Bo Roberson Larry Todd Pervis Atkins Dave Grayson George Atkinson George Atkinson Clarence Davis Clarence Davis Clarence Davis Harold Hart Harold Hart Rick Jennings Carl Garrett Arthur Whittington Ira Matthews Ira Matthews Arthur Whittington Greg Pruitt Cle Montgomery Dokie Williams	No. 30 29 27 38 36 20 29 19 32 16 23 27 18 19 18 19 23 27 18 19 18 17 16 21 23 35 29 25 14 21 24	Yds. 852 588 748 809 975 461 608 405 802 382 574 734 464 504 466 518 417 420 473 873 585 563 371 464 621	Avg. 28.4 20.3 27.7 21.2 27.0 23.1 21.0 21.3 25.1 23.9 25.0 27.2 25.8 26.5 25.9 30.5 26.1 20.0 20.6 24.9 20.2 22.5 28.4 22.1 25.9	TD 0 0 0 1 1 0 0 0 0 0 0 0 0 0 0 0 0 0 0	78 36 87 58 59 50 35 29 60 39 62 44 49 76 67 102 55 31 34 104 45 47 55 48	1979 Ray Guy 69 2939 42.6 71 1980 Ray Guy 71 3099 43.6 66 1981 Ray Guy 96 4195 43.7 69 1982 Ray Guy 47 1839 39.1 57 1983 Ray Guy 79 3384 42.8 67 1984 Ray Guy 91 3809 41.9 63 1985 Ray Guy 90 3620 40.2 64 1987 Stan Talley 56 2277 40.7 63 1988 Jeff Gossett 91 3804 41.8 58 1989 Jeff Gossett 91 3804 41.8 58 1989 Jeff Gossett 67 2711 40.5 60 1990 Jeff Gossett 67 2711 40.5 60 1991 Jeff Gossett 77 3255 42.3 56 1992 Jeff Gossett 77 3377 43.9 65 1995 Jeff Gossett 7	
1961 1962 1963 1964 1965 1966 1967 1970 1971 1972 1973 1974 1975 1976 1977 1978 1979 1980 1981 1982 1983 1984 1985	George Fleming Bo Roberson Bo Roberson Bo Roberson Bo Roberson Larry Todd Pervis Atkins Dave Grayson George Atkinson George Atkinson George Atkinson Clarence Davis Clarence Davis Clarence Davis Harold Hart Harold Hart Harold Hart Harold Hart Harold Hart Harold Hart Harbur Whittington Ira Matthews Ira Matthews Arthur Whittington Greg Pruitt Cle Montgomery Dokie Williams Fulton Walker	No. 30 29 27 38 36 20 29 19 32 16 23 27 18 19 18 17 16 21 23 35 29 25 14 21	Yds. 852 588 748 809 975 461 608 405 802 382 574 734 464 504 466 518 417 420 473 873 585 563 371 464 621 467	Avg. 28.4 20.3 27.7 21.2 27.0 23.1 21.0 21.3 25.1 23.9 25.0 27.2 25.8 26.5 25.9 30.5 26.1 20.0 20.6 24.9 20.2 22.5 28.4 22.1 25.9 22.2	TD 0 0 0 1 1 0 0 0 0 0 0 1 0 0 0 0 0 0 0	78 36 87 58 59 50 35 29 60 39 62 44 49 76 67 102 55 31 34 104 45 47 55 48 62 57	1979 Ray Guy 69 2939 42.6 71 1980 Ray Guy 71 3099 43.6 66 1981 Ray Guy 96 4195 43.7 69 1982 Ray Guy 47 1839 39.1 57 1983 Ray Guy 79 3384 42.8 67 1984 Ray Guy 91 3809 41.9 63 1985 Ray Guy 90 3620 40.2 64 1986 Ray Guy 90 3620 40.2 64 1987 Stan Talley 56 2277 40.7 63 1988 Jeff Gossett 91 3804 41.8 58 1989 Jeff Gossett 67 2711 40.5 60 1990 Jeff Gossett 67 2961 44.2 61 1991 Jeff Gossett 77 3255 42.3 56 1993 Jeff Gossett 77 3377 43.9 65 1995 Jeff Gossett 75 <td></td>	
1961 1962 1963 1964 1965 1966 1967 1970 1971 1972 1973 1974 1975 1976 1977 1978 1979 1980 1981 1982 1983 1984 1985 1986	George Fleming Bo Roberson Bo Roberson Bo Roberson Larry Todd Pervis Atkins Dave Grayson George Atkinson George Atkinson Clarence Davis Harold Hart Harold Hart Harold Hart Harold Hart Harold Hart Harbid Hart Harbid Hart Harbid Hart Harbid Hart Hick Jennings Carl Garrett Arthur Whittington Ira Matthews Ir	No. 30 29 27 38 36 20 29 19 32 16 23 27 18 19 18 17 16 21 23 35 29 25 14 21 24 21 27	Yds. 852 588 748 809 975 461 608 405 802 382 574 734 464 504 466 518 417 420 473 873 585 563 371 464 621 467 573	Avg. 28.4 20.3 27.7 21.2 27.0 23.1 21.0 21.3 25.1 25.0 27.2 25.8 26.5 25.9 30.5 26.1 20.0 20.6 24.9 20.2 22.5 28.4 22.1 25.9 22.2 21.2	TD 0 0 0 1 0 0 0 0 0 0 0 0 0 0 0 0 0 0 0	78 36 87 58 59 50 35 29 60 39 62 44 49 76 67 102 55 31 104 45 47 55 48 62 57 51	1979 Ray Guy 69 2939 42.6 71 1980 Ray Guy 71 3099 43.6 66 1981 Ray Guy 96 4195 43.7 69 1982 Ray Guy 47 1839 39.1 57 1983 Ray Guy 79 3384 42.8 67 1984 Ray Guy 91 3809 41.9 63 1985 Ray Guy 90 3620 40.2 64 1987 Stan Talley 56 2277 40.7 63 1988 Jeff Gossett 91 3804 41.8 58 1989 Jeff Gossett 91 3804 41.8 58 1989 Jeff Gossett 67 2711 40.5 60 1990 Jeff Gossett 67 2711 40.5 60 1991 Jeff Gossett 77 3255 42.3 56 1992 Jeff Gossett 77 3377 43.9 65 1995 Jeff Gossett 7	
1961 1962 1963 1964 1965 1966 1967 1970 1971 1972 1973 1974 1975 1976 1977 1978 1979 1980 1981 1982 1983 1984 1985	George Fleming Bo Roberson Bo Roberson Bo Roberson Bo Roberson Larry Todd Pervis Atkins Dave Grayson George Atkinson George Atkinson George Atkinson Clarence Davis Clarence Davis Clarence Davis Harold Hart Harold Hart Harold Hart Harold Hart Harold Hart Harold Hart Harbur Whittington Ira Matthews Ira Matthews Arthur Whittington Greg Pruitt Cle Montgomery Dokie Williams Fulton Walker	No. 30 29 27 38 36 20 29 19 32 16 23 27 18 19 18 17 16 21 23 35 29 25 14 21	Yds. 852 588 748 809 975 461 608 405 802 382 574 734 464 504 466 518 417 420 473 873 585 563 371 464 621 467	Avg. 28.4 20.3 27.7 21.2 27.0 23.1 21.0 21.3 25.1 23.9 25.0 27.2 25.8 26.5 25.9 30.5 26.1 20.0 20.6 24.9 20.2 22.5 28.4 22.1 25.9 22.2	TD 0 0 0 1 1 0 0 0 0 0 0 1 0 0 0 0 0 0 0	78 36 87 58 59 50 35 29 60 39 62 44 49 76 67 102 55 31 34 104 45 47 55 48 62 57	1979 Ray Guy 69 2939 42.6 71 1980 Ray Guy 71 3099 43.6 66 1981 Ray Guy 96 4195 43.7 69 1982 Ray Guy 47 1839 39.1 57 1983 Ray Guy 79 3384 42.8 67 1984 Ray Guy 91 3809 41.9 63 1985 Ray Guy 90 3620 40.2 64 1986 Ray Guy 90 3620 40.2 64 1987 Stan Talley 56 2277 40.7 63 1988 Jeff Gossett 91 3804 41.8 58 1989 Jeff Gossett 67 2711 40.5 60 1990 Jeff Gossett 67 2961 44.2 61 1991 Jeff Gossett 77 3255 42.3 56 1993 Jeff Gossett 77 3377 43.9 65 1995 Jeff Gossett 75 <td></td>	
1961 1962 1963 1964 1965 1966 1967 1970 1971 1972 1973 1974 1975 1976 1977 1978 1979 1980 1981 1982 1983 1984 1985 1986	George Fleming Bo Roberson Bo Roberson Bo Roberson Larry Todd Pervis Atkins Dave Grayson George Atkinson George Atkinson Clarence Davis Harold Hart Harold Hart Harold Hart Harold Hart Harold Hart Harbid Hart Harbid Hart Harbid Hart Harbid Hart Hick Jennings Carl Garrett Arthur Whittington Ira Matthews Ir	No. 30 29 27 38 36 20 29 19 32 16 23 27 18 19 18 17 16 21 23 35 29 25 14 21 24 21 27	Yds. 852 588 748 809 975 461 608 405 802 382 574 734 464 504 466 518 417 420 473 873 585 563 371 464 621 467 573	Avg. 28.4 20.3 27.7 21.2 27.0 23.1 21.0 21.3 25.1 25.0 27.2 25.8 26.5 25.9 30.5 26.1 20.0 20.6 24.9 20.2 22.5 28.4 22.1 25.9 22.2 21.2	TD 0 0 0 1 0 0 0 0 0 0 0 0 0 0 0 0 0 0 0	78 36 87 58 59 50 35 29 60 39 62 44 49 76 67 102 55 31 104 45 47 55 48 62 57 51	1979 Ray Guy 69 2939 42.6 71 1980 Ray Guy 71 3099 43.6 66 1981 Ray Guy 96 4195 43.7 69 1982 Ray Guy 47 1839 39.1 57 1983 Ray Guy 79 3384 42.8 67 1984 Ray Guy 91 3809 41.9 63 1985 Ray Guy 90 3620 40.2 64 1986 Ray Guy 90 3620 40.2 64 1987 Stan Talley 56 2277 40.7 63 1988 Jeff Gossett 91 3804 41.8 58 1989 Jeff Gossett 67 2711 40.5 60 1990 Jeff Gossett 67 2961 44.2 61 1991 Jeff Gossett 77 3255 42.3 56 1993 Jeff Gossett 77 3377 43.9 65 1995 Jeff Gossett 75 <td></td>	

RAIDERS SUPERLATIVES

	SEAS	ON	159	LaMont Jordan	9-16-07 at Denver
	1,000 YARD		158	Clem Daniels	12-22-63 vs. Houston
Yds.	Name	Year	156	Marcus Allen	12-5-82 vs. Seattle
1,759	Marcus Allen	1985	156	Marcus Allen	12-1-85 at Atlanta
1,294	Napoleon Kaufman	1997	156 155	Tyrone Wheatley Marcus Allen	10-22-00 vs. Seattle 12-2-84 at Miami
1,273	Mark van Eeghen	1977	152	Napoleon Kaufman	11-29-98 vs. Washington
1,168	Marcus Allen	1984	151	Mark van Eeghen	9-17-78 at Green Bay
1,114	Harvey Williams	1995	149	Larry Todd	11-7-65 at Houston
1,100	Marv Hubbard	1972	146	Charlie Smith	11-12-72 at Cincinnati
1,099	Clem Daniels	1963	146	Tyrone Wheatley	12-16-00 at Seattle
1,080	Mark van Eeghen	1978 2000	146	Justin Fargas	12-2-07 vs. Denver
1,046 1,025	Tyrone Wheatley	2005	144	Clem Daniels	12-20-64 vs. San Diego
1,025	LaMont Jordan Marcus Allen	1983	144	Bo Jackson	10-29-89 vs. Washington
1,012	Mark van Eeghen	1976	143	Marv Hubbard	12-5-71 at Atlanta
1,009	Justin Fargas	2007	143	Mark van Eeghen	10-23-77 at N.Y. Jets
.,000	1,000 YARDS		143	Mark van Eeghen	11-28-77 vs. Buffalo
Yds.	Name		143	Napoleon Kaufman	10-25-98 vs. Cincinnati
1,408	Tim Brown	Year 1997	141	Tony Teresa	11-13-60 vs. Buffalo
1,361	Art Powell	1964	140 139	Napoleon Kaufman	9-14-97 at Atlanta 9-13-98 vs. N.Y. Giants
1,344	Tim Brown	1999	139	Napoleon Kaufman Justin Fargas	11-25-07 at Kansas City
1,342	Tim Brown	1995	138	Kenny King	10-12-80 vs. San Diego
1,309	Tim Brown	1994	136	Kenny King	9-21-80 vs. Washington
1,304	Art Powell	1963	136	Marcus Allen	9-13-87 at Green Bay
1,260	Warren Wells	1968	136	Joe Aska	10-6-96 at N.Y. Jets
1,247	Todd Christensen	1983	135	Marcus Allen	11-17-85 vs. Cincinnati
1,211	Jerry Rice	2002	135	Marcus Allen	12-8-85 at Denver
1,180	Tim Brown	1993	135	Charlie Garner	12-28-02 vs. Kansas City
1,165	Tim Brown	2001	134	Arthur Whittington	11-5-78 at Kansas City
1,153	Todd Christensen	1986	134	Harvey Williams	11-5-95 at Cincinnati
1,139	Jerry Rice	2001	134	Zack Crockett	1-2-05 vs. Jacksonville
1,137 1,128	Warren Wells Tim Brown	1969 2000	133	Mark van Eeghen	11-21-76 at Philadelphia
1,111	Cliff Branch	1976	132 129	LaMont Jordan Bo Jackson	12-18-05 vs. Cleveland 12-10-90 at Detroit
1,104	Tim Brown	1996	128	Harvey Williams	10-30-94 vs. Houston
1,092	Cliff Branch	1974	128	LaMont Jordan	10-1-06 vs. Cleveland
1,069	Mervyn Fernandez	1989	127	Charlie Garner	9-8-02 vs. Seattle
1,037	Fred Biletnikoff	1968	126	Marcus Allen	1-2-83 at San Diego
1,026	Art Powell	1966	126	Marcus Allen	10-6-85 vs. Kansas City
1,012	Tim Brown	1998	126	Napoleon Kaufman	9-21-97 at N.Y. Jets
1,007	Todd Christensen	1984	126	LaMont Jordan	10-2-05 vs. Dallas
1,005	Randy Moss	2005	125	Marv Hubbard	9-24-72 at Green Bay
	3,000 YARD		123	Pete Banaszak	10-26-69 at San Diego
Yds.	Name	Year	123 122	Marcus Allen LaMont Jordan	12-23-85 at Rams 10-23-05 vs. Buffalo
4,689	Rich Gannon	2002	122	Clem Daniels	11-3-63 vs. Kansas City
3,917	Jeff George	1997	122	Mary Hubbard	10-15-72 vs. Buffalo
3,840	Rich Gannon	1999	122	Napoleon Kaufman	12-19-99 vs. Tampa Bay
3,828 3,759	Rich Gannon Kerry Collins	2001 2005	122	Dominic Rhodes	12-30-07 vs. San Diego
	Ken Stabler	1979	121	Mary Hubbard	12-2-73 at Houston
3,615 3,495	Kerry Collins	2004	121	LaMont Jordan	9-23-07 vs Cleveland
3,430	Rich Gannon	2000	120	Clarence Davis	11-16-75 vs. Cleveland
3,334	Jeff Hostetler	1994	119	Marcus Allen	11-10-85 at San Diego
3,302	Daryle Lamonica	1969	118	Charlie Smith	11-24-68 at Cincinnati
3,245	Daryle Lamonica	1968	118	Mary Hubbard	12-11-72 vs. N.Y. Jets
3,242	Jeff Hostetler	1993	118 117	Frank Hawkins Marv Hubbard	10-23-83 at Dallas 10-27-74 at San Francisco
3,227	Daryle Lamonica	1967	117	Bo Jackson	12-16-90 vs. Cincinnati
	SINGLE	GAME	117	Amos Zereoue	10-3-04 at Houston (Texans)
	100 YARDS	RUSHING	116	Clarence Davis	10-6-74 at Cleveland
Yds.	Name	Game	116	Mark van Eeghen	10-3-77 at Kansas City
227	Napoleon Kaufman	10-19-97 vs. Denver	116	Marcus Allen	9-12-82 at San Francisco
221	Bo Jackson	11-30-87 at Seattle	116	Napoleon Kaufman	9-22-96 vs. San Diego
200	Clem Daniels	10-20-63 vs. N.Y. Jets	116	Napoleon Kaufman	9-27-98 at Dallas
187	Clem Daniels	12-9-62 at Houston	115	Clem Daniels	9-26-65 vs. Houston
187	Hewritt Dixon	9-29-68 at Houston	115	Mary Hubbard	12-8-73 vs. Kansas City
179	Justin Fargas	9-30-07 at Miami	115	Mark van Eeghen	12-21-80 at N.Y. Giants
173	Marcus Allen	11-24-85 vs. Denver	115	Dominic Rhodes	12-23-07 at Jacksonville
167	Clem Daniels	10-25-64 vs. Denver	114 114	Mark van Eeghen	10-9-77 at Cleveland 12-10-89 vs. Phoenix
164	Hewritt Dixon	10-19-70 vs. Washington 9-28-97 vs. St. Louis	1113	Bo Jackson Clem Daniels	12-10-89 vs. Phoenix 10-8-65 at Boston
162 160	Napoleon Kaufman Harvey Williams	9-28-97 vs. St. Louis 10-8-95 vs. Seattle	112	Mark van Eeghen	12-11-77 vs. Minnesota
159	Bo Jackson	11-5-89 vs. Cincinnati		Napoleon Kaufman	10-26-97 at Seattle
100	DO GAGNOOTI	11-5-05 vs. Omcililati	–	poroon naamian	. 5 25 5. a. 50atilo

112	Tyrone Wheatley	11-5-00 vs. Kansas City	193	Jessie Hester	11-30-86 vs. Philadelphia
111	Marv Hubbard	11-10-74 vs. Detroit	190	Tim Brown	10-24-99 vs. N.Y. Jets
111	Marcus Allen	10-28-85 vs. San Diego	183	Tim Brown	12-5-93 at Buffalo
111	Tyrone Wheatley	12-19-99 vs. Tampa Bay	181	Art Powell	9-7-63 at Houston
110	Marcus Allen	11-25-84 vs. Indianapolis	179	Rod Barksdale	12-21-86 vs. Indianapolis
109	Marcus Allen	12-15-85 vs. Seattle	173	Tim Brown	1-2-94 vs. Denver
109	Napoleon Kaufman	11-16-97 at San Diego	173 173	Marcus Allen	10-7-84 vs. Seattle
109 109	Napoleon Kaufman Tyrone Wheatley	10-19-97 vs. Denver 11-16-03 vs. Minnesota	172	Todd Christensen Clem Daniels	11-20-86 at San Diego 9-15-63 vs. Buffalo
103	Wayne Crow	10-1-61 vs. Denver	172	Tim Brown	10-8-00 at San Francisco
107	Mary Hubbard	11-3-74 at Denver	167	Cliff Branch	10-10-76 at San Diego
107	Marcus Allen	10-21-84 at San Diego	164	Tim Brown	12-21-97 vs. Jacksonville
107	Marcus Allen	10-13-85 vs. New Orleans	163	Warren Wells	12-8-68 vs. Denver
107	Eric Dickerson	11-22-92 vs. Denver	163	Cliff Branch	11-7-76 at Chicago
107	Harvey Williams	10-23-94 vs. Atlanta	163	Tim Brown	11-2-97 at Carolina
106	Hewritt Dixon	10-25-70 vs. Pittsburgh	161	Tim Brown	11-19-95 vs. Dallas
105	Clarence Davis Marcus Allen	10-30-77 at Denver 9-19-83 vs. Miami	159	Jerry Rice Fred Biletnikoff	12-22-03 vs. Green Bay
105 104	Clem Daniels	11-15-64 vs. Houston	158 158	Todd Christensen	11-23-67 at Kansas City 11-2-86 vs. Denver
104	Clem Daniels	12-12-65 vs. N.Y. Jets	158	Tim Brown	8-31-97 at Tennessee
104	Clem Daniels	10-23-66 at N.Y. Jets	156	Tim Brown	10-31-93 vs. San Diego
104	Clem Daniels	11-13-66 at San Diego	156	Cliff Branch	9-16-79 at Seattle
104	Hewritt Dixon	9-15-68 at Buffalo	156	Tim Brown	10-1-95 at N.Y. Jets
104	Marcus Allen	9-14-86 at Washington	155	Cliff Branch	11-30-75 vs. Atlanta
104	Napoleon Kaufman	11-24-96 vs. Seattle	155	Dick Dorsey	12-2-62 at San Diego
104	Justin Fargas	11-4-07 vs. Houston	155	Mervyn Fernandez	10-23-88 at New Orleans
103	Clem Daniels	12-5-65 vs. Denver	155	Tim Brown	9-8-97 vs. Kansas City
103 103	Marv Hubbard Bo Jackson	10-4-71 at Cleveland	153 152	Tim Brown Warren Wells	9-21-97 at N.Y. Jets 11-30-69 at N.Y. Jets
103	Eric Dickerson	11-12-89 at San Diego 11-29-92 at San Diego	152	Art Powell	10-25-64 vs. Denver
102	Clarence Davis	10-3-77 at Kansas City	152	Todd Christensen	10-16-83 at Seattle
102	Kenny King	11-1-81 vs. New England	150	Art Powell	9-22-63 vs. Boston
102	Kenny King	12-7-81 vs. Pittsburgh	150	Tim Brown	12-3-95 vs. Kansas City
102	Marcus Allen	9-7-86 vs. Denver	148	Fred Biletnikoff	10-17-71 vs. Philadelphia
102	Marcus Allen	10-23-88 at New Orleans	148	James Jett	9-21-97 at N.Y. Jets
102	Tyrone Wheatley	9-26-04 vs. Tampa Bay	148	Jerry Porter	12-19-04 vs. Tennessee
101 101	Clem Daniels Charlie Smith	9-9-62 vs. N.Y. Titans 11-19-72 at Denver	147 145	Willie Gault Tim Brown	11-5-89 vs. Cincinnati 10-14-01 at Indianapolis
101	Marcus Allen	11-3-85 at Seattle	145	Fred Biletnikoff	11-3-68 vs. Kansas City
101	Harvey Williams	11-27-95 at San Diego	144	Jerry Rice	9-29-02 vs. Tennessee
			1		
100	Clarence Davis	11-6-77 vs. Seattle	144	Tim Brown	12-28-02 vs. Kansas Citv
100 100	Clarence Davis Booker Russell	11-6-77 vs. Seattle 11-25-79 at Denver	144 143	Tim Brown Art Powell	12-28-02 vs. Kansas City 11-29-64 at Denver
		11-25-79 at Denver 10-3-99 at Seattle	1		12-28-02 vs. Kansas City 11-29-64 at Denver 9-28-86 vs. San Diego
100	Booker Russell	11-25-79 at Denver	143 143 143	Art Powell Dokie Williams Tim Brown	11-29-64 at Denver 9-28-86 vs. San Diego 10-8-95 vs. Seattle
100 100	Booker Russell Tyrone Wheatley	11-25-79 at Denver 10-3-99 at Seattle 11-24-02 at Arizona	143 143 143 142	Art Powell Dokie Williams Tim Brown Jerry Porter	11-29-64 at Denver 9-28-86 vs. San Diego 10-8-95 vs. Seattle 11-20-05 at Washington
100 100	Booker Russell Tyrone Wheatley Charlie Garner	11-25-79 at Denver 10-3-99 at Seattle 11-24-02 at Arizona	143 143 143 142 141	Art Powell Dokie Williams Tim Brown Jerry Porter Art Powell	11-29-64 at Denver 9-28-86 vs. San Diego 10-8-95 vs. Seattle 11-20-05 at Washington 10-10-64 at N.Y. Jets
100 100	Booker Russell Tyrone Wheatley Charlie Garner CAREER	11-25-79 at Denver 10-3-99 at Seattle 11-24-02 at Arizona	143 143 143 142 141 141	Art Powell Dokie Williams Tim Brown Jerry Porter Art Powell Ronald Curry	11-29-64 at Denver 9-28-86 vs. San Diego 10-8-95 vs. Seattle 11-20-05 at Washington 10-10-64 at N.Y. Jets 12-5-04 vs. Kansas City
100 100 100 Gms. 22	Booker Russell Tyrone Wheatley Charlie Garner CAREER 100-YARD RUS Name Marcus Allen	11-25-79 at Denver 10-3-99 at Seattle 11-24-02 at Arizona TOTAL SHING GAMES Yrs. Played 1982-92	143 143 143 142 141 141 140	Art Powell Dokie Williams Tim Brown Jerry Porter Art Powell Ronald Curry Todd Christensen	11-29-64 at Denver 9-28-86 vs. San Diego 10-8-95 vs. Seattle 11-20-05 at Washington 10-10-64 at N.Y. Jets 12-5-04 vs. Kansas City 12-1-83 at San Diego
100 100 100 Gms. 22 14	Booker Russell Tyrone Wheatley Charlie Garner CAREER 100-YARD RUS Name Marcus Allen Clem Daniels	11-25-79 at Denver 10-3-99 at Seattle 11-24-02 at Arizona TOTAL SHING GAMES Yrs. Played 1982-92 1961-67	143 143 143 142 141 141	Art Powell Dokie Williams Tim Brown Jerry Porter Art Powell Ronald Curry	11-29-64 at Denver 9-28-86 vs. San Diego 10-8-95 vs. Seattle 11-20-05 at Washington 10-10-64 at N.Y. Jets 12-5-04 vs. Kansas City 12-1-83 at San Diego 12-26-98 vs. Kansas City
100 100 100 Gms. 22 14 14	Booker Russell Tyrone Wheatley Charlie Garner CAREER 100-YARD RUS Name Marcus Allen Clem Daniels Napoleon Kaufman	11-25-79 at Denver 10-3-99 at Seattle 11-24-02 at Arizona TOTAL SHING GAMES Yrs. Played 1982-92 1961-67 1995-00	143 143 143 142 141 141 140 140	Art Powell Dokie Williams Tim Brown Jerry Porter Art Powell Ronald Curry Todd Christensen Tim Brown	11-29-64 at Denver 9-28-86 vs. San Diego 10-8-95 vs. Seattle 11-20-05 at Washington 10-10-64 at N.Y. Jets 12-5-04 vs. Kansas City 12-1-83 at San Diego
100 100 100 Gms. 22 14 14 10	Booker Russell Tyrone Wheatley Charlie Garner CAREER 100-YARD RUS Name Marcus Allen Clem Daniels Napoleon Kaufman Marv Hubbard	11-25-79 at Denver 10-3-99 at Seattle 11-24-02 at Arizona 2 TOTAL 5HING GAMES Yrs. Played 1982-92 1961-67 1995-00 1969-75	143 143 143 142 141 141 140 140 138 138 138	Art Powell Dokie Williams Tim Brown Jerry Porter Art Powell Ronald Curry Todd Christensen Tim Brown James Jett Cliff Branch	11-29-64 at Denver 9-28-86 vs. San Diego 10-8-95 vs. Seattle 11-20-05 at Washington 10-10-64 at N.Y. Jets 12-5-04 vs. Kansas City 12-1-83 at San Diego 12-26-98 vs. Kansas City 11-21-93 at San Diego 12-74 vs. New England 9-19-82 at Atlanta
100 100 100 Gms. 22 14 14 10 8	Booker Russell Tyrone Wheatley Charlie Garner CAREER 100-YARD RUS Name Marcus Allen Clem Daniels Napoleon Kaufman Marv Hubbard Mark van Eeghen	11-25-79 at Denver 10-3-99 at Seattle 11-24-02 at Arizona 2 TOTAL 5HING GAMES Yrs. Played 1982-92 1961-67 1995-00 1969-75 1974-81	143 143 143 142 141 141 140 140 138 138 138	Art Powell Dokie Williams Tim Brown Jerry Porter Art Powell Ronald Curry Todd Christensen Tim Brown James Jett Cliff Branch Cliff Branch Fred Biletnikoff	11-29-64 at Denver 9-28-86 vs. San Diego 10-8-95 vs. Seattle 11-20-05 at Washington 10-10-64 at N.Y. Jets 12-5-04 vs. Kansas City 12-1-83 at San Diego 12-26-98 vs. Kansas City 11-21-93 at San Diego 12-1-74 vs. New England 9-19-82 at Atlanta 11-24-68 at Cincinnati
100 100 100 6ms. 22 14 14 10 8 7	Booker Russell Tyrone Wheatley Charlie Garner CAREER 100-YARD RUS Name Marcus Allen Clem Daniels Napoleon Kaufman Marv Hubbard Mark van Eeghen Bo Jackson	11-25-79 at Denver 10-3-99 at Seattle 11-24-02 at Arizona TOTAL SHING GAMES Yrs. Played 1982-92 1961-67 1995-00 1969-75 1974-81 1987-90	143 143 143 142 141 141 140 140 138 138 138 137 136	Art Powell Dokie Williams Tim Brown Jerry Porter Art Powell Ronald Curry Todd Christensen Tim Brown James Jett Cliff Branch Cliff Branch Fred Biletnikoff Warren Wells	11-29-64 at Denver 9-28-86 vs. San Diego 10-8-95 vs. Seattle 11-20-05 at Washington 10-10-64 at N.Y. Jets 12-5-04 vs. Kansas City 12-1-83 at San Diego 12-26-98 vs. Kansas City 11-21-93 at San Diego 12-1-74 vs. New England 9-19-82 at Atlanta 11-24-68 at Cincinnati
100 100 100 Gms. 22 14 14 10 8	Booker Russell Tyrone Wheatley Charlie Garner CAREER 100-YARD RUS Name Marcus Allen Clem Daniels Napoleon Kaufman Marv Hubbard Mark van Eeghen	11-25-79 at Denver 10-3-99 at Seattle 11-24-02 at Arizona 2 TOTAL 5HING GAMES Yrs. Played 1982-92 1961-67 1995-00 1969-75 1974-81	143 143 143 142 141 141 140 140 138 138 137 136 136	Art Powell Dokie Williams Tim Brown Jerry Porter Art Powell Ronald Curry Todd Christensen Tim Brown James Jett Cliff Branch Cliff Branch Fred Biletnikoff Warren Wells Dave Casper	11-29-64 at Denver 9-28-86 vs. San Diego 10-8-95 vs. Seattle 11-20-05 at Washington 10-10-64 at N.Y. Jets 12-5-04 vs. Kansas City 12-1-83 at San Diego 12-26-98 vs. Kansas City 11-21-93 at San Diego 12-1-74 vs. New England 9-19-82 at Atlanta 11-24-68 at Cincinnati 11-2-69 at Cincinnati 10-3-76 at New England
100 100 100 100 Gms. 22 14 14 10 8 7 7 7 5 5	Booker Russell Tyrone Wheatley Charlie Garner CAREER 100-YARD RUS Name Marcus Allen Clem Daniels Napoleon Kaufman Mark Van Eeghen Bo Jackson Tyrone Wheatley	11-25-79 at Denver 10-3-99 at Seattle 11-24-02 at Arizona 2 TOTAL 5HING GAMES Yrs. Played 1982-92 1961-67 1995-00 1969-75 1974-81 1987-90 1999-04	143 143 143 142 141 141 140 140 138 138 137 136 136	Art Powell Dokie Williams Tim Brown Jerry Porter Art Powell Ronald Curry Todd Christensen Tim Brown James Jett Cliff Branch Cliff Branch Fred Biletnikoff Warren Wells Dave Casper Todd Christensen	11-29-64 at Denver 9-28-86 vs. San Diego 10-8-95 vs. Seattle 11-20-05 at Washington 10-10-64 at N.Y. Jets 12-5-04 vs. Kansas City 12-1-83 at San Diego 12-26-98 vs. Kansas City 11-21-93 at San Diego 12-1-74 vs. New England 9-19-82 at Atlanta 11-24-68 at Cincinnati 11-2-69 at Cincinnati 10-3-76 at New England 12-18-83 vs. San Diego
100 100 100 100 Gms. 22 14 10 8 7 7 5 5	Booker Russell Tyrone Wheatley Charlie Garner CAREER 100-YARD RUS Name Marcus Allen Clem Daniels Napoleon Kaufman Mark van Eeghen Bo Jackson Tyrone Wheatley Clarence Davis Harvey Williams Hewritt Dixon	11-25-79 at Denver 10-3-99 at Seattle 11-24-02 at Arizona E TOTAL SHING GAMES Yrs. Played 1982-92 1961-67 1995-00 1969-75 1974-81 1987-90 1999-04 1971-78 1994-98 1966-70	143 143 143 142 141 141 140 140 138 138 137 136 136 136	Art Powell Dokie Williams Tim Brown Jerry Porter Art Powell Ronald Curry Todd Christensen Tim Brown James Jett Cliff Branch Cliff Branch Fred Biletnikoff Warren Wells Dawe Casper Todd Christensen Tim Brown	11-29-64 at Denver 9-28-86 vs. San Diego 10-8-95 vs. Seattle 11-20-05 at Washington 10-10-64 at N.Y. Jets 12-5-04 vs. Kansas City 12-1-83 at San Diego 12-26-98 vs. Kansas City 11-21-93 at San Diego 12-1-74 vs. New England 9-19-82 at Atlanta 11-24-68 at Cincinnati 11-2-69 at Cincinnati 10-3-76 at New England 9-18-83 vs. San Diego 9-18-94 at Denver
100 100 100 100 Gms. 22 14 10 8 7 7 5 5 4 4	Booker Russell Tyrone Wheatley Charlie Garner CAREER 100-YARD RUS Name Marcus Allen Clem Daniels Napoleon Kaufman Marv Hubbard Mark van Eeghen Bo Jackson Tyrone Wheatley Clarence Davis Harvey Williams Hewritt Dixon Kenny King	11-25-79 at Denver 10-3-99 at Seattle 11-24-02 at Arizona TOTAL SHING GAMES Yrs. Played 1982-92 1961-67 1995-00 1969-75 1974-81 1987-90 1999-04 1971-78 1994-98 1966-70 1980-85	143 143 143 142 141 141 140 138 138 137 136 136 136 136	Art Powell Dokie Williams Tim Brown Jerry Porter Art Powell Ronald Curry Todd Christensen Tim Brown James Jett Cliff Branch Fred Biletnikoff Warren Wells Dave Casper Todd Christensen Tim Brown Art Powell	11-29-64 at Denver 9-28-86 vs. San Diego 10-8-95 vs. Seattle 11-20-05 at Washington 10-10-64 at N.Y. Jets 12-5-04 vs. Kansas City 12-1-83 at San Diego 12-26-98 vs. Kansas City 11-21-93 at San Diego 12-1-74 vs. New England 9-19-82 at Atlanta 11-24-68 at Cincinnati 11-2-69 at Cincinnati 10-3-76 at New England 12-18-83 vs. San Diego 9-18-94 at Denver 9-13-64 vs. Boston
100 100 100 100 Gms. 22 14 14 10 8 7 7 5 5 4 4	Booker Russell Tyrone Wheatley Charlie Garner CAREER 100-YARD RUS Name Marcus Allen Clem Daniels Napoleon Kaufman Marv Hubbard Mark van Eeghen Bo Jackson Tyrone Wheatley Clarence Davis Harvey Williams Hewritt Dixon Kenny King Justin Fargas	11-25-79 at Denver 10-3-99 at Seattle 11-24-02 at Arizona TOTAL SHING GAMES Yrs. Played 1982-92 1961-67 1995-00 1969-75 1974-81 1987-90 1999-04 1971-78 1994-98 1966-70 1980-85 2003-07	143 143 143 142 141 141 140 140 138 138 137 136 136 136	Art Powell Dokie Williams Tim Brown Jerry Porter Art Powell Ronald Curry Todd Christensen Tim Brown James Jett Cliff Branch Cliff Branch Fred Biletnikoff Warren Wells Dawe Casper Todd Christensen Tim Brown	11-29-64 at Denver 9-28-86 vs. San Diego 10-8-95 vs. Seattle 11-20-05 at Washington 10-10-64 at N.Y. Jets 12-5-04 vs. Kansas City 12-1-83 at San Diego 12-26-98 vs. Kansas City 11-21-93 at San Diego 12-1-74 vs. New England 9-19-82 at Atlanta 11-24-68 at Cincinnati 11-2-69 at Cincinnati 10-3-76 at New England 9-18-83 vs. San Diego 9-18-94 at Denver
100 100 100 100 Gms. 22 14 10 8 7 7 5 5 4 4 4 6	Booker Russell Tyrone Wheatley Charlie Garner CAREER 100-YARD RUS Name Marcus Allen Clem Daniels Napoleon Kaufman Mark Van Eeghen Bo Jackson Tyrone Wheatley Clarence Davis Harvey Williams Hewritt Dixon Kenny King Justin Fargas LaMont Jordan	11-25-79 at Denver 10-3-99 at Seattle 11-24-02 at Arizona 2 TOTAL 5HING GAMES Yrs. Played 1982-92 1961-67 1995-00 1969-75 1974-81 1987-90 1999-04 1971-78 1994-98 1966-70 1980-85 2003-07 2005-07	143 143 143 144 141 140 140 138 138 137 136 136 136 136 135 135	Art Powell Dokie Williams Tim Brown Jerry Porter Art Powell Ronald Curry Todd Christensen Tim Brown James Jett Cliff Branch Fred Biletnikoff Warren Wells Dave Casper Todd Christensen Tim Brown Art Powell Cliff Branch Daryl Hobbs Jerry Porter	11-29-64 at Denver 9-28-86 vs. San Diego 10-8-95 vs. Seattle 11-20-05 at Washington 10-10-64 at N.Y. Jets 12-5-04 vs. Kansas City 12-1-83 at San Diego 12-26-98 vs. Kansas City 11-21-93 at San Diego 12-17-74 vs. New England 9-19-82 at Atlanta 11-24-68 at Cincinnati 11-2-69 at Cincinnati 10-3-76 at New England 12-18-83 vs. San Diego 9-18-94 at Denver 9-13-64 vs. Boston 10-24-76 vs. Green Bay 9-24-95 vs. Philadelphia 11-28-04 at Denver
100 100 100 6ms. 22 14 14 10 8 7 7 5 5 4 4 4 4 6 3	Booker Russell Tyrone Wheatley Charlie Garner CAREER 100-YARD RUS Name Marcus Allen Clem Daniels Napoleon Kaufman Marv Hubbard Mark van Eeghen Bo Jackson Tyrone Wheatley Clarence Davis Harvey Williams Hewritt Dixon Kenny King Justin Fargas LaMont Jordan Charlie Smith	11-25-79 at Denver 10-3-99 at Seattle 11-24-02 at Arizona TOTAL SHING GAMES Yrs. Played 1982-92 1961-67 1995-00 1969-75 1974-81 1987-90 1999-04 1971-78 1994-98 1966-70 1980-85 2003-07 2005-07 1968-74	143 143 143 144 141 141 140 140 138 138 137 136 136 136 135 135 135	Art Powell Dokie Williams Tim Brown Jerry Porter Art Powell Ronald Curry Todd Christensen Tim Brown James Jett Cliff Branch Cliff Branch Cliff Branch Fred Biletnikoff Warren Wells Dave Casper Todd Christensen Tim Brown Art Powell Cliff Branch Daryl Hobbs Jerry Porter Todd Christensen	11-29-64 at Denver 9-28-86 vs. San Diego 10-8-95 vs. Seattle 11-20-05 at Washington 10-10-64 at N.Y. Jets 12-5-04 vs. Kansas City 12-1-83 at San Diego 12-26-98 vs. Kansas City 11-21-93 at San Diego 12-1-74 vs. New England 9-19-82 at Atlanta 11-24-68 at Cincinnatii 11-2-69 at Cincinnatii 10-3-76 at New England 12-18-83 vs. San Diego 9-18-94 at Denver 9-13-64 vs. Boston 10-24-76 vs. Green Bay 9-24-95 vs. Philadelphia 11-28-04 at Denver 10-28-85 vs. San Diego
100 100 100 6ms. 22 14 10 8 7 7 5 5 4 4 4 6 3 3	Booker Russell Tyrone Wheatley Charlie Garner CAREER 100-YARD RUS Name Marcus Allen Clem Daniels Napoleon Kaufman Marv Hubbard Mark van Eeghen Bo Jackson Tyrone Wheatley Clarence Davis Harvey Williams Hewritt Dixon Kenny King Justin Fargas LaMont Jordan Charlie Smith Charlie Garner	11-25-79 at Denver 10-3-99 at Seattle 11-24-02 at Arizona R TOTAL SHING GAMES Yrs. Played 1982-92 1961-67 1995-00 1969-75 1974-81 1987-90 1999-04 1971-78 1994-98 1966-70 1980-85 2003-07 2005-07 1968-74 2001-03	143 143 143 144 141 141 140 140 138 138 138 137 136 136 136 135 135 135 135 135	Art Powell Dokie Williams Tim Brown Jerry Porter Art Powell Ronald Curry Todd Christensen Tim Brown James Jett Cliff Branch Cliff Branch Fred Biletnikoff Warren Wells Dave Casper Todd Christensen Tim Brown Art Powell Cliff Branch Daryl Hobbs Jerry Porter Todd Christensen Tim Gristensen Tim Brown	11-29-64 at Denver 9-28-86 vs. San Diego 10-8-95 vs. Seattle 11-20-05 at Washington 10-10-64 at N.Y. Jets 12-5-04 vs. Kansas City 12-1-83 at San Diego 12-26-98 vs. Kansas City 11-21-93 at San Diego 12-1-74 vs. New England 9-19-82 at Atlanta 1-24-468 at Cincinnati 11-2-69 at Cincinnati 11-2-69 at Cincinnati 10-3-76 at New England 2-18-83 vs. San Diego 9-18-94 at Denver 9-13-64 vs. Boston 10-24-76 vs. Green Bay 9-24-95 vs. Philadelphia 11-28-04 at Denver 10-28-85 vs. San Diego 12-3-89 vs. Denver
100 100 100 6ms. 22 14 14 10 8 7 7 5 5 4 4 4 4 6 3	Booker Russell Tyrone Wheatley Charlie Garner CAREER 100-YARD RUS Name Marcus Allen Clem Daniels Napoleon Kaufman Marv Hubbard Mark van Eeghen Bo Jackson Tyrone Wheatley Clarence Davis Harvey Williams Hewritt Dixon Kenny King Justin Fargas LaMont Jordan Charlie Smith	11-25-79 at Denver 10-3-99 at Seattle 11-24-02 at Arizona TOTAL SHING GAMES Yrs. Played 1982-92 1961-67 1995-00 1969-75 1974-81 1987-90 1999-04 1971-78 1994-98 1966-70 1980-85 2003-07 2005-07 1968-74	143 143 143 142 141 141 140 140 138 138 138 136 136 136 136 135 135 135 135 134 134	Art Powell Dokie Williams Tim Brown Jerry Porter Art Powell Ronald Curry Todd Christensen Tim Brown James Jett Cliff Branch Cliff Branch Fred Biletnikoff Warren Wells Dave Casper Todd Christensen Tim Brown Art Powell Cliff Branch Daryl Hobbs Jerry Porter Todd Christensen Mike Dyal Mervyn Fernandez	11-29-64 at Denver 9-28-86 vs. San Diego 10-8-95 vs. Seattle 11-20-05 at Washington 10-10-64 at N.Y. Jets 12-5-04 vs. Kansas City 12-1-83 at San Diego 12-26-98 vs. Kansas City 11-21-93 at San Diego 12-17-4 vs. New England 11-24-68 at Cincinnati 11-2-69 at Cincinnati 11-2-69 at Cincinnati 10-3-76 at New England 12-18-83 vs. San Diego 9-18-94 at Denver 9-13-64 vs. Boston 10-24-76 vs. Green Bay 9-24-95 vs. Philadelphia 11-28-04 at Denver 10-28-85 vs. San Diego 9-3-3-99 vs. Denver 9-23-90 vs. Pittsburgh
100 100 100 100 Gms. 22 14 10 8 7 7 5 5 4 4 4 6 3 3 2	Booker Russell Tyrone Wheatley Charlie Garner CAREER 100-YARD RUS Name Marcus Allen Clem Daniels Napoleon Kaufman Mark van Eeghen Bo Jackson Tyrone Wheatley Clarence Davis Harvey Williams Hewritt Dixon Kenny King Justin Fargas LaMont Jordan Charlie Smith Charlie Garner Eric Dickerson	11-25-79 at Denver 10-3-99 at Seattle 11-24-02 at Arizona 2 TOTAL 5HING GAMES Yrs. Played 1982-92 1961-67 1995-00 1969-75 1974-81 1987-90 1999-04 1971-78 1994-98 1966-70 1980-85 2003-07 2005-07 1968-74 2001-03 1992	143 143 143 144 141 141 140 138 138 138 137 136 136 136 135 135 135 135 135 135 135 135	Art Powell Dokie Williams Tim Brown Jerry Porter Art Powell Ronald Curry Todd Christensen Tim Brown James Jett Cliff Branch Cliff Branch Cliff Branch Fred Biletnikoff Warren Wells Dave Casper Todd Christensen Tim Brown Art Powell Cliff Branch Daryl Hobbs Jerry Porter Todd Christensen Mike Dyal Mervyn Fernandez Art Powell	11-29-64 at Denver 9-28-86 vs. San Diego 10-8-95 vs. Seattle 11-20-05 at Washington 10-10-64 at N.Y. Jets 12-5-04 vs. Kansas City 12-1-83 at San Diego 12-26-98 vs. Kansas City 11-21-93 at San Diego 12-1-74 vs. New England 9-19-82 at Atlanta 11-24-68 at Cincinnati 11-2-69 at Cincinnati 10-3-76 at New England 12-18-83 vs. San Diego 9-18-94 at Denver 9-13-64 vs. Boston 10-24-76 vs. Green Bay 9-24-95 vs. Philadelphia 11-28-03 vs. San Diego 12-3-89 vs. Denver 9-23-90 vs. Pittsburgh 9-18-66 vs. Kansas City
100 100 100 100 Gms. 22 14 14 10 8 7 7 5 5 5 4 4 4 6 3 3 2 2 2 1 1	Booker Russell Tyrone Wheatley Charlie Garner CAREER 100-YARD RUS Name Marcus Allen Clem Daniels Napoleon Kaufman Mark van Eeghen Bo Jackson Tyrone Wheatley Clarence Davis Harvey Williams Hewritt Dixon Kenny King Justin Fargas LaMont Jordan Charlie Smith Charlie Garner Eric Dickerson Dominic Rhodes Pete Banaszak Wayne Crow	11-25-79 at Denver 10-3-99 at Seattle 11-24-02 at Arizona 2 TOTAL 5HING GAMES Yrs. Played 1982-92 1961-67 1995-00 1969-75 1974-81 1987-90 1999-04 1971-78 1994-98 1966-70 1980-85 2003-07 2005-07 1968-74 2001-03 1992 2007 1966-78	143 143 143 144 141 141 140 138 138 138 136 136 136 135 135 135 135 135 135 135 135 135 133 133	Art Powell Dokie Williams Tim Brown Jerry Porter Art Powell Ronald Curry Todd Christensen Tim Brown James Jett Cliff Branch Cliff Branch Cliff Branch Cliff Branch Todd Christensen Tim Brown Art Powell Cliff Branch Daryl Hobbs Jerry Porter Todd Christensen Mike Dyal Mervyn Fernandez Art Powell Warren Wells	11-29-64 at Denver 9-28-86 vs. San Diego 10-8-95 vs. Seattle 11-20-05 at Washington 10-10-64 at N.Y. Jets 12-5-04 vs. Kansas City 12-1-83 at San Diego 12-26-98 vs. Kansas City 11-21-93 at San Diego 12-1-74 vs. New England 9-19-82 at Atlanta 11-24-68 at Cincinnati 11-2-69 at Cincinnati 11-2-69 at Cincinnati 10-3-76 at New England 21-18-83 vs. San Diego 9-18-94 at Denver 9-13-64 vs. Boston 10-24-76 vs. Green Bay 9-24-95 vs. Philadelphia 11-28-04 at Denver 10-28-85 vs. San Diego 12-3-89 vs. Denver 9-23-90 vs. Pittsburgh 9-18-66 vs. Kansas City 11-24-68 at Cincinnati
100 100 100 100 Gms. 22 14 14 10 8 7 7 5 5 4 4 4 6 6 3 3 2 2 1 1 1 1 1 1 1 1 1 1 1 1 1 1 1 1	Booker Russell Tyrone Wheatley Charlie Garner CAREER 100-YARD RUS Name Marcus Allen Clem Daniels Napoleon Kaufman Marv Hubbard Mark van Eeghen Bo Jackson Tyrone Wheatley Clarence Davis Harvey Williams Hewritt Dixon Kenny King Justin Fargas LaMont Jordan Charlie Garner Eric Dickerson Dominic Rhodes Pete Banaszak Wayne Crow Tony Teresa	11-25-79 at Denver 10-3-99 at Seattle 11-24-02 at Arizona 2 TOTAL SHING GAMES Yrs. Played 1982-92 1961-67 1995-00 1969-75 1974-81 1987-90 1999-04 1971-78 1994-98 1966-70 1980-85 2003-07 2005-07 1968-74 2001-03 1992 2007 1966-78 1996-78	143 143 143 144 141 141 140 138 138 138 137 136 136 136 135 135 135 135 135 135 135 135	Art Powell Dokie Williams Tim Brown Jerry Porter Art Powell Ronald Curry Todd Christensen Tim Brown James Jett Cliff Branch Cliff Branch Cliff Branch Fred Biletnikoff Warren Wells Dave Casper Todd Christensen Tim Brown Art Powell Cliff Branch Daryl Hobbs Jerry Porter Todd Christensen Mike Dyal Mervyn Fernandez Art Powell	11-29-64 at Denver 9-28-86 vs. San Diego 10-8-95 vs. Seattle 11-20-05 at Washington 10-10-64 at N.Y. Jets 12-5-04 vs. Kansas City 12-1-83 at San Diego 12-26-98 vs. Kansas City 11-21-93 at San Diego 12-1-74 vs. New England 9-19-82 at Atlanta 11-24-68 at Cincinnati 11-2-69 at Cincinnati 10-3-76 at New England 12-18-83 vs. San Diego 9-18-94 at Denver 9-13-64 vs. Boston 10-24-76 vs. Green Bay 9-24-95 vs. Philadelphia 11-28-03 vs. San Diego 12-3-89 vs. Denver 9-23-90 vs. Pittsburgh 9-18-66 vs. Kansas City
100 100 100 100 Gms. 22 14 14 10 8 7 7 5 5 4 4 4 6 3 3 2 2 1 1 1 1 1 1 1 1 1 1 1 1 1 1 1 1	Booker Russell Tyrone Wheatley Charlie Garner CAREER 100-YARD RUS Name Marcus Allen Clem Daniels Napoleon Kaufman Mark van Eeghen Bo Jackson Tyrone Wheatley Clarence Davis Harvey Williams Hewritt Dixon Kenny King Justin Fargas LaMont Jordan Charlie Smith Charlie Garner Eric Dickerson Dominic Rhodes Pete Banaszak Wayne Crow Tony Teresa Larry Todd	11-25-79 at Denver 10-3-99 at Seattle 11-24-02 at Arizona 2 TOTAL SHING GAMES Yrs. Played 1982-92 1961-67 1995-00 1969-75 1974-81 1987-90 1999-04 1971-78 1994-98 1966-70 1980-85 2003-07 2005-07 1968-74 2001-03 1992 2007 1966-78 1960-61 1960 1965-70	143 143 143 142 141 141 140 140 138 138 137 136 136 135 135 135 135 135 134 134 134 134 133 133 133 133	Art Powell Dokie Williams Tim Brown Jerry Porter Art Powell Ronald Curry Todd Christensen Tim Brown James Jett Cliff Branch Cliff Branch Cliff Branch Cliff Branch Tred Biletnikoff Warren Wells Dave Casper Todd Christensen Tim Brown Art Powell Cliff Branch Daryl Hobbs Jerry Porter Todd Christensen Mike Dyal Mervyn Fernandez Art Powell Warren Wells Tim Brown Jerry Rice Ronald Curry	11-29-64 at Denver 9-28-86 vs. San Diego 10-8-95 vs. Seattle 11-20-05 at Washington 10-10-64 at N.Y. Jets 12-5-04 vs. Kansas City 12-1-83 at San Diego 12-26-98 vs. Kansas City 11-21-93 at San Diego 12-1-74 vs. New England 9-19-82 at Atlanta 11-24-68 at Cincinnati 11-2-69 at Cincinnati 11-2-69 at Cincinnati 10-3-76 at New England 21-18-83 vs. San Diego 9-18-94 at Denver 9-13-64 vs. Boston 10-24-76 vs. Green Bay 9-24-95 vs. Philadelphia 11-28-04 at Denver 10-28-85 vs. San Diego 12-3-89 vs. Denver 9-23-90 vs. Pittsburgh 9-18-66 vs. Kansas City 11-24-68 at Cincinnati 9-9-01 at Kansas City 10-13-02 at San Diego 9-9-07 vs Detroit
100 100 100 100 Gms. 22 14 14 10 8 7 7 5 5 4 4 4 6 3 3 2 2 2 1 1 1 1 1 1 1 1 1 1 1 1 1 1 1	Booker Russell Tyrone Wheatley Charlie Garrer CAREER 100-YARD RUS Name Marcus Allen Clem Daniels Napoleon Kaufman Mark Van Eeghen Bo Jackson Tyrone Wheatley Clarence Davis Harvey Williams Hewritt Dixon Kenny King Justin Fargas LaMont Jordan Charlie Smith Charlie Garner Eric Dickerson Dominic Rhodes Pete Banaszak Wayne Crow Tony Teresa Larry Todd Arthur Whittington	11-25-79 at Denver 10-3-99 at Seattle 11-24-02 at Arizona 2 TOTAL 5HING GAMES Yrs. Played 1982-92 1961-67 1995-00 1969-75 1974-81 1987-90 1999-04 1971-78 1994-98 1966-70 1980-85 2003-07 2005-07 1968-74 2001-03 1992 2007 1966-78 1960-61 1960 1965-70 1978-81	143 143 143 142 141 140 140 138 138 137 136 136 136 135 135 135 135 134 134 133 133 133 133 133 133 133	Art Powell Dokie Williams Tim Brown Jerry Porter Art Powell Ronald Curry Todd Christensen Tim Brown James Jett Cliff Branch Cliff Branch Cliff Branch Fred Biletnikoff Warren Wells Dave Casper Todd Christensen Tim Brown Art Powell Cliff Branch Daryl Hobbs Jerry Porter Todd Christensen Mike Dyal Mervyn Fernandez Art Powell Warren Wells Tim Brown Jerry Rice Ronald Curry Art Powell	11-29-64 at Denver 9-28-86 vs. San Diego 10-8-95 vs. Seattle 11-20-05 at Washington 10-10-64 at N.Y. Jets 12-5-04 vs. Kansas City 12-1-83 at San Diego 12-26-98 vs. Kansas City 11-21-93 at San Diego 12-17-4 vs. New England 11-24-68 at Cincinnati 11-2-69 at Cincinnati 11-2-69 at Cincinnati 10-3-76 at New England 12-18-83 vs. San Diego 9-18-94 at Denver 9-13-64 vs. Boston 10-24-76 vs. Green Bay 9-24-95 vs. Philadelphia 11-28-04 at Denver 10-28-85 vs. San Diego 12-3-90 vs. Pittsburgh 9-18-66 vs. Kansas City 11-24-68 at Cincinnati 9-9-01 at Kansas City 10-13-02 at San Diego 9-9-07 vs Detroit 12-8-63 vs. San Diego
100 100 100 100 Gms. 22 14 14 10 8 7 7 5 5 4 4 4 6 3 3 2 2 1 1 1 1 1 1 1 1 1 1 1 1 1 1 1 1	Booker Russell Tyrone Wheatley Charlie Garner CAREER 100-YARD RUS Name Marcus Allen Clem Daniels Napoleon Kaufman Mark van Eeghen Bo Jackson Tyrone Wheatley Clarence Davis Harvey Williams Hewritt Dixon Kenny King Justin Fargas LaMont Jordan Charlie Smith Charlie Garner Eric Dickerson Dominic Rhodes Pete Banaszak Wayne Crow Tony Teresa Larry Todd	11-25-79 at Denver 10-3-99 at Seattle 11-24-02 at Arizona 2 TOTAL SHING GAMES Yrs. Played 1982-92 1961-67 1995-00 1969-75 1974-81 1987-90 1999-04 1971-78 1994-98 1966-70 1980-85 2003-07 2005-07 1968-74 2001-03 1992 2007 1966-78 1960-61 1960 1965-70 1978-81	143 143 142 141 140 140 140 138 138 138 136 136 136 135 135 135 135 134 134 134 133 133 133 133 133 133 133	Art Powell Dokie Williams Tim Brown Jerry Porter Art Powell Ronald Curry Todd Christensen Tim Brown James Jett Cliff Branch Cliff Branch Cliff Branch Fred Biletnikoff Warren Wells Dave Casper Todd Christensen Tim Brown Art Powell Cliff Branch Daryl Hobbs Jerry Porter Todd Christensen Mike Dyal Mervyn Fernandez Art Powell Warren Wells Tim Brown Jerry Rice Ronald Curry Art Powell Fred Biletnikoff	11-29-64 at Denver 9-28-86 vs. San Diego 10-8-95 vs. Seattle 11-20-05 at Washington 10-10-64 at N.Y. Jets 12-5-04 vs. Kansas City 12-1-83 at San Diego 12-26-98 vs. Kansas City 11-21-93 at San Diego 12-1-74 vs. New England 9-19-82 at Atlanta 11-24-68 at Cincinnati 11-2-69 at Cincinnati 10-3-76 at New England 12-18-83 vs. San Diego 9-18-94 at Denver 9-13-64 vs. Boston 10-24-76 vs. Green Bay 9-24-95 vs. Philadelphia 11-28-04 at Denver 10-28-85 vs. San Diego 12-3-89 vs. Denver 9-23-90 vs. Pittsburgh 9-18-66 vs. Kansas City 11-24-68 at Cincinnati 9-9-01 at Kansas City 10-13-02 at San Diego 9-9-07 vs Detroit 12-8-63 vs. San Diego 9-9-07 vs. Miami
100 100 100 100 Gms. 22 14 14 10 8 7 7 5 5 4 4 4 6 3 3 2 2 1 1 1 1 1 1 1 1 1 1 1 1 1 1 1 1	Booker Russell Tyrone Wheatley Charlie Garner CAREER 100-YARD RUS Name Marcus Allen Clem Daniels Napoleon Kaufman Marv Hubbard Mark van Eeghen Bo Jackson Tyrone Wheatley Clarence Davis Harvey Williams Hewritt Dixon Kenny King Justin Fargas LaMont Jordan Charlie Garner Eric Dickerson Dominic Rhodes Pete Banaszak Wayne Crow Tony Teresa Larry Todd Arthur Whittington Booker Russell	11-25-79 at Denver 10-3-99 at Seattle 11-24-02 at Arizona 2 TOTAL 5HING GAMES Yrs. Played 1982-92 1961-67 1995-00 1969-75 1974-81 1987-90 1999-04 1971-78 1994-98 1966-70 1980-85 2003-07 2005-07 1968-74 2001-03 1992 2007 1966-78 1960-61 1960 1965-70 1978-81	143 143 143 142 141 140 140 138 138 138 136 136 136 135 135 135 135 135 135 135 133 133 133	Art Powell Dokie Williams Tim Brown Jerry Porter Art Powell Ronald Curry Todd Christensen Tim Brown James Jett Cliff Branch Cliff Branch Cliff Branch Fred Biletnikoff Warren Wells Dave Casper Todd Christensen Tim Brown Art Powell Cliff Branch Daryl Hobbs Jerry Porter Todd Christensen Mike Dyal Mervyn Fernandez Art Powell Warren Wells Tim Brown Jerry Rice Ronald Curry Art Powell Fred Biletnikoff Cliff Branch	11-29-64 at Denver 9-28-86 vs. San Diego 10-8-95 vs. Seattle 11-20-05 at Washington 10-10-64 at N.Y. Jets 12-5-04 vs. Kansas City 12-1-83 at San Diego 12-26-98 vs. Kansas City 11-21-93 at San Diego 12-1-74 vs. New England 9-19-82 at Atlanta 11-24-68 at Cincinnati 11-2-69 at Cincinnati 11-2-69 at Cincinnati 10-3-76 at New England 21-18-83 vs. San Diego 9-18-94 at Denver 9-13-64 vs. Boston 10-24-76 vs. Green Bay 9-24-95 vs. Philadelphia 11-28-04 at Denver 10-28-85 vs. San Diego 12-3-89 vs. Denver 9-23-90 vs. Pittsburgh 9-18-66 vs. Kansas City 11-24-68 at Cincinnati 9-9-01 at Kansas City 10-13-02 at San Diego 9-9-07 vs Detroit 12-8-63 vs. San Diego 9-20-69 vs. Miami 9-23-75 vs. Baltimore
100 100 100 100 100 Gms. 22 14 11 10 8 7 7 5 5 4 4 4 4 6 3 3 2 2 2 1 1 1 1 1 1 1 1 1 1 1 1 1 1 1	Booker Russell Tyrone Wheatley Charlie Garner CAREER 100-YARD RUS Name Marcus Allen Clem Daniels Napoleon Kaufman Mark van Eeghen Bo Jackson Tyrone Wheatley Clarence Davis Harvey Williams Hewritt Dixon Kenny King Justin Fargas LaMont Jordan Charlie Smith Charlie Garner Eric Dickerson Dominic Rhodes Pete Banaszak Wayne Crow Tony Teresa Larry Todd Arthur Whittington Booker Russell Frank Hawkins	11-25-79 at Denver 10-3-99 at Seattle 11-24-02 at Arizona 2 TOTAL 5HING GAMES Yrs. Played 1982-92 1961-67 1995-00 1969-75 1974-81 1987-90 1999-04 1971-78 1994-98 1966-70 1980-85 2003-07 2005-07 1968-74 2001-03 1992 2007 1966-78 1960-61 1960-61 1960-70 1978-81 1978-79	143 143 144 142 141 140 140 138 138 137 136 136 136 135 135 135 134 134 134 133 133 133 133 133 133 133	Art Powell Dokie Williams Tim Brown Jerry Porter Art Powell Ronald Curry Todd Christensen Tim Brown James Jett Cliff Branch Cliff Branch Cliff Branch Cliff Branch Cliff Branch Twells Dave Casper Todd Christensen Tim Brown Art Powell Cliff Branch Daryl Hobbs Jerry Porter Todd Christensen Mike Dyal Mervyn Fernandez Art Powell Warren Wells Tim Brown Jerry Rice Ronald Curry Art Powell Fred Biletnikoff Cliff Branch James Lotfon	11-29-64 at Denver 9-28-86 vs. San Diego 10-8-95 vs. Seattle 11-20-05 at Washington 10-10-64 at N.Y. Jets 12-5-04 vs. Kansas City 12-1-83 at San Diego 12-26-98 vs. Kansas City 11-21-93 at San Diego 12-174 vs. New England 11-24-68 at Cincinnati 11-2-69 at Cincinnati 11-2-69 at Cincinnati 11-2-69 at Cincinnati 10-3-76 at New England 12-18-83 vs. San Diego 9-18-94 at Denver 9-13-64 vs. Boston 10-24-76 vs. Green Bay 9-24-95 vs. Philadelphia 11-28-04 at Denver 10-28-85 vs. San Diego 12-3-90 vs. Pittsburgh 9-18-66 vs. Kansas City 11-24-68 at Cincinnati 19-9-01 at Kansas City 10-13-02 at San Diego 9-9-07 vs Detroit 12-8-63 vs. San Diego 9-9-07 vs. Buffalo
100 100 100 100 100 6ms. 22 14 11 10 8 7 7 5 5 4 4 4 4 6 3 3 2 2 2 1 1 1 1 1 1 1 1 1 1 1 1 1 1 1	Booker Russell Tyrone Wheatley Charlie Garner CAREER 100-YARD RUS Name Marcus Allen Clem Daniels Napoleon Kaufman Mark van Eeghen Bo Jackson Tyrone Wheatley Clarence Davis Harvey Williams Hewritt Dixon Kenny King Justin Fargas LaMont Jordan Charlie Smith Charlie Garner Eric Dickerson Dominic Rhodes Pete Banaszak Wayne Crow Tony Teresa Larry Todd Arthur Whittington Booker Russell Frank Hawkins Joe Aska Zack Crockett Amos Zereoue	11-25-79 at Denver 10-3-99 at Seattle 11-24-02 at Arizona 2 TOTAL 5HING GAMES Yrs. Played 1982-92 1961-67 1995-00 1969-75 1974-81 1987-90 1999-04 1971-78 1994-98 1966-70 1980-85 2003-07 2005-07 1968-74 2001-03 1992 2007 1966-78 1960-61 1960 1965-70 1978-81 1978-79 1981-87 1995-97	143 143 142 141 140 140 140 138 138 138 136 136 135 135 135 135 134 134 134 133 133 133 133 133 133 133	Art Powell Dokie Williams Tim Brown Jerry Porter Art Powell Ronald Curry Todd Christensen Tim Brown James Jett Cliff Branch Cliff Branch Cliff Branch Cliff Branch Todd Christensen Tim Brown Art Powell Cliff Branch Daryl Hobbs Jerry Porter Todd Christensen Tim Brown Art Powell Cliff Branch Daryl Hobbs Jerry Porter Todd Christensen Mike Dyal Mervyn Fernandez Art Powell Warren Wells Tim Brown Jerry Rice Ronald Curry Art Powell Fred Biletnikoff Cliff Branch James Lofton Tim Brown	11-29-64 at Denver 9-28-86 vs. San Diego 10-8-95 vs. Seattle 11-20-05 at Washington 10-10-64 at N.Y. Jets 12-5-04 vs. Kansas City 12-1-83 at San Diego 12-26-98 vs. Kansas City 11-21-93 at San Diego 12-17-4 vs. New England 9-19-82 at Atlanta 11-24-68 at Cincinnati 11-2-69 at Cincinnati 10-3-76 at New England 12-18-83 vs. San Diego 9-18-94 at Denver 9-13-64 vs. Boston 10-24-76 vs. Green Bay 9-24-95 vs. Philadelphia 11-28-04 at Denver 10-28-85 vs. San Diego 12-3-89 vs. Denver 9-23-90 vs. Pittsburgh 9-18-66 vs. Kansas City 11-24-68 at Cincinnati 9-9-01 at Kansas City 10-13-02 at San Diego 9-9-07 vs Detroit 12-8-63 vs. San Diego 9-20-69 vs. Miami 9-23-75 vs. Baltimore 12-6-87 vs. Buffalo 11-20-94 vs. New Orleans
100 100 100 100 Gms. 22 14 14 10 8 7 7 5 5 4 4 4 6 3 3 2 2 1 1 1 1 1 1 1 1 1 1 1 1 1 1 1 1	Booker Russell Tyrone Wheatley Charlie Garner CAREER 100-YARD RUS Name Marcus Allen Clem Daniels Napoleon Kaufman Mark Van Eeghen Bo Jackson Tyrone Wheatley Clarence Davis Harvey Williams Hewritt Dixon Kenny King Justin Fargas LaMont Jordan Charlie Garner Eric Dickerson Dominic Rhodes Pete Banaszak Wayne Crow Tony Teresa Lary Todd Arthur Whittington Booker Russell Frank Hawkins Joe Aska Zack Crockett	11-25-79 at Denver 10-3-99 at Seattle 11-24-02 at Arizona 2 TOTAL SHING GAMES Yrs. Played 1982-92 1961-67 1995-00 1969-75 1974-81 1987-90 1999-04 1971-78 1994-98 1966-70 1980-85 2003-07 2005-07 1968-74 2001-03 1992 2007 1966-78 1966-78 1966-79 1978-81 1978-79 1981-87 1978-79 1981-87	143 143 143 142 141 140 140 138 138 138 136 136 136 135 135 135 135 135 135 133 133 133 133	Art Powell Dokie Williams Tim Brown Jerry Porter Art Powell Ronald Curry Todd Christensen Tim Brown James Jett Cliff Branch Cliff Branch Cliff Branch Fred Biletnikoff Warren Wells Dave Casper Todd Christensen Tim Brown Art Powell Cliff Branch Daryl Hobbs Jerry Porter Todd Christensen Mike Dyal Mervyn Fernandez Art Powell Warren Wells Tim Brown Jerry Rice Ronald Curry Art Powell Fred Biletnikoff Cliff Branch James Lofton Tim Brown Dokie Williams	11-29-64 at Denver 9-28-86 vs. San Diego 10-8-95 vs. Seattle 11-20-05 at Washington 10-10-64 at N.Y. Jets 12-5-04 vs. Kansas City 12-1-83 at San Diego 12-26-98 vs. Kansas City 11-21-93 at San Diego 12-1-74 vs. New England 9-19-82 at Atlanta 11-24-68 at Cincinnati 11-2-69 at Cincinnati 11-2-69 at Cincinnati 11-2-69 at Cincinnati 10-3-76 at New England 9-19-34 vs. Boston 10-24-76 vs. Green Bay 9-24-95 vs. Philadelphia 11-28-04 at Denver 10-28-85 vs. San Diego 12-3-89 vs. Denver 9-23-90 vs. Pittsburgh 9-18-66 vs. Kansas City 11-24-68 at Cincinnati 9-9-01 at Kansas City 11-24-68 at San Diego 9-9-07 vs Detroit 12-8-63 vs. San Diego 9-90-7 vs Detroit 12-8-75 vs. Baltimore 12-6-87 vs. Buffalo 11-20-94 vs. New Orleans 9-8-85 vs. N.Y. Jets
100 100 100 100 100 6ms. 22 14 11 10 8 7 7 5 5 4 4 4 4 6 3 3 2 2 2 1 1 1 1 1 1 1 1 1 1 1 1 1 1 1	Booker Russell Tyrone Wheatley Charlie Garner CAREER 100-YARD RUS Name Marcus Allen Clem Daniels Napoleon Kaufman Mark van Eeghen Bo Jackson Tyrone Wheatley Clarence Davis Harvey Williams Hewritt Dixon Kenny King Justin Fargas LaMont Jordan Charlie Smith Charlie Garner Eric Dickerson Dominic Rhodes Pete Banaszak Wayne Crow Tony Teresa Larry Todd Arthur Whittington Booker Russell Frank Hawkins Joe Aska Zack Crockett Amos Zereoue	11-25-79 at Denver 10-3-99 at Seattle 11-24-02 at Arizona 2 TOTAL 5HING GAMES Yrs. Played 1982-92 1961-67 1995-00 1969-75 1974-81 1987-90 1999-04 1971-78 1994-98 1966-70 1980-85 2003-07 2005-07 1968-74 2001-03 1992 2007 1966-78 1960-61 1960 1965-70 1978-81 1978-79 1981-87 1995-97 1999-04 2004	143 143 142 141 140 140 140 138 138 138 136 136 135 135 135 135 134 134 134 133 133 133 133 133 133 133	Art Powell Dokie Williams Tim Brown Jerry Porter Art Powell Ronald Curry Todd Christensen Tim Brown James Jett Cliff Branch Cliff Branch Cliff Branch Fred Biletnikoff Warren Wells Dave Casper Todd Christensen Tim Brown Art Powell Cliff Branch Daryl Hobbs Jerry Porter Todd Christensen Mike Dyal Mervyn Fernandez Art Powell Warren Wells Tim Brown Jerry Rice Ronald Curry Art Powell Fred Biletnikoff Cliff Branch James Lofton Tim Brown Dokie Williams Willie Gault Jerry Rice	11-29-64 at Denver 9-28-86 vs. San Diego 10-8-95 vs. Seattle 11-20-05 at Washington 10-10-64 at N.Y. Jets 12-5-04 vs. Kansas City 12-1-83 at San Diego 12-26-98 vs. Kansas City 11-21-93 at San Diego 12-17-4 vs. New England 9-19-82 at Atlanta 11-24-68 at Cincinnati 11-2-69 at Cincinnati 10-3-76 at New England 12-18-83 vs. San Diego 9-18-94 at Denver 9-13-64 vs. Boston 10-24-76 vs. Green Bay 9-24-95 vs. Philadelphia 11-28-04 at Denver 10-28-85 vs. San Diego 12-3-89 vs. Denver 9-23-90 vs. Pittsburgh 9-18-66 vs. Kansas City 11-24-68 at Cincinnati 9-9-01 at Kansas City 10-13-02 at San Diego 9-9-07 vs Detroit 12-8-63 vs. San Diego 9-20-69 vs. Miami 9-23-75 vs. Baltimore 12-6-87 vs. Buffalo 11-20-94 vs. New Orleans
100 100 100 100 Gms. 22 14 14 10 8 7 7 5 5 4 4 4 6 3 3 2 2 1 1 1 1 1 1 1 1 1 1 1 1 1 1 1 1	Booker Russell Tyrone Wheatley Charlie Garner CAREER 100-YARD RUS Name Marcus Allen Clem Daniels Napoleon Kaufman Marv Hubbard Mark van Eeghen Bo Jackson Tyrone Wheatley Clarence Davis Harvey Williams Hewritt Dixon Kenny King Justin Fargas LaMont Jordan Charlie Garner Eric Dickerson Dominic Rhodes Pete Banaszak Wayne Crow Tony Teresa Larry Todd Arthur Whittington Booker Russell Frank Hawkins Joe Aska Zack Crockett Amos Zereoue By 27 Backs Name	11-25-79 at Denver 10-3-99 at Seattle 11-24-02 at Arizona 2 TOTAL SHING GAMES Yrs. Played 1982-92 1961-67 1995-00 1969-75 1974-81 1987-90 1999-04 1971-78 1994-98 1966-70 1980-85 2003-07 2005-07 1968-74 2001-03 1992 2007 1966-78 1966-78 1966-70 1978-81 1978-79 1981-87 1995-97 1999-04 2004 RECEIVING	143 143 143 142 141 140 140 138 138 138 136 136 136 135 135 135 135 135 135 135 132 132 132 132 132 132 132 131 131 131	Art Powell Dokie Williams Tim Brown Jerry Porter Art Powell Ronald Curry Todd Christensen Tim Brown James Jett Cliff Branch Cliff Branch Cliff Branch Fred Biletnikoff Warren Wells Dave Casper Todd Christensen Tim Brown Art Powell Cliff Branch Daryl Hobbs Jerry Porter Todd Christensen Mike Dyal Mervyn Fernandez Art Powell Warren Wells Tim Brown Jerry Rice Ronald Curry Art Powell Fred Biletnikoff Cliff Branch James Lofton Tim Brown Dokie Williams Willie Gault Jerry Rice James Lofton	11-29-64 at Denver 9-28-86 vs. San Diego 10-8-95 vs. Seattle 11-20-05 at Washington 10-10-64 at N.Y. Jets 12-5-04 vs. Kansas City 12-1-83 at San Diego 12-26-98 vs. Kansas City 11-21-93 at San Diego 12-1-74 vs. New England 9-19-82 at Atlanta 11-24-68 at Cincinnati 11-26-93 at Cincinnati 11-28-94 at Denver 9-13-64 vs. Boston 10-24-76 vs. Green Bay 9-24-95 vs. Philadelphia 11-28-94 at Denver 10-28-85 vs. San Diego 12-3-89 vs. Denver 9-23-90 vs. Pittsburgh 9-18-66 vs. Kansas City 11-24-68 at Cincinnati 9-9-01 at Kansas City 10-13-02 at San Diego 9-20-69 vs. Miami 9-23-75 vs. Buffalo 11-20-94 vs. New Orleans 9-8-85 vs. N.Y. Jets 9-10-89 vs. San Diego 11-18-01 vs. San Diego 11-18-88 vs. LA. Rams
100 100 100 100 100 6ms. 22 14 11 10 8 7 7 5 5 4 4 4 4 6 3 3 2 2 2 1 1 1 1 1 1 1 1 1 1 1 1 1 1 1	Booker Russell Tyrone Wheatley Charlie Garner CAREER 100-YARD RUS Name Marcus Allen Clem Daniels Napoleon Kaufman Mark Van Eeghen Bo Jackson Tyrone Wheatley Clarence Davis Harvey Williams Hewritt Dixon Kenny King Justin Fargas LaMont Jordan Charlie Smith Charlie Garner Eric Dickerson Dominic Rhodes Pete Banaszak Wayne Crow Tony Teresa Larry Todd Arthur Whittington Booker Russell Frank Hawkins Joe Aska Zack Crockett Amos Zereoue By 27 Backs 100 YARDS Name Art Powell	11-25-79 at Denver 10-3-99 at Seattle 11-24-02 at Arizona 2 TOTAL SHING GAMES Yrs. Played 1982-92 1961-67 1995-00 1969-75 1974-81 1987-90 1999-04 1971-78 1994-98 1966-70 1980-85 2003-07 2005-07 1968-74 2001-03 1992 2007 1966-78 1960-61 1960 1965-70 1978-81 1978-79 1981-87 1995-97 1991-87 1995-97 1991-87 1995-97 1999-04 2004 RECEIVING Game 12-22-63 vs. Houston	143 143 143 142 141 140 140 138 138 138 137 136 136 136 135 135 135 135 135 135 135 132 132 132 132 132 132 132 131 131 131	Art Powell Dokie Williams Tim Brown Jerry Porter Art Powell Ronald Curry Todd Christensen Tim Brown James Jett Cliff Branch Cliff Branch Cliff Branch Cliff Branch Great Dave Casper Todd Christensen Tim Brown Art Powell Cliff Branch Daryl Hobbs Jerry Porter Todd Christensen Mike Dyal Mervyn Fernandez Art Powell Warren Wells Tim Brown Jerry Rice Ronald Curry Art Powell Fred Biletnikoff Cliff Branch James Lofton Tim Brown Dokie Williams Willie Gault Jerry Rice James Lofton Mervyn Fernandez	11-29-64 at Denver 9-28-86 vs. San Diego 10-8-95 vs. Seattle 11-20-05 at Washington 10-10-64 at N.Y. Jets 12-5-04 vs. Kansas City 12-1-83 at San Diego 12-26-98 vs. Kansas City 11-21-93 at San Diego 12-174 vs. New England 9-19-82 at Atlanta 11-24-68 at Cincinnati 11-2-69 at Cincinnati 11-2-69 at Cincinnati 11-2-69 at Cincinnati 11-3-64 vs. San Diego 9-18-94 at Denver 9-13-64 vs. Boston 10-24-76 vs. Green Bay 9-24-95 vs. Philadelphia 11-28-04 at Denver 10-28-85 vs. San Diego 12-3-89 vs. Denver 9-23-90 vs. Pittsburgh 9-18-66 vs. Kansas City 11-24-68 at Cincinnati 9-9-01 at Kansas City 11-24-68 at Cincinnati 1-3-02 at San Diego 9-20-69 vs. Miami 9-3-75 vs. Baltimore 12-6-87 vs. San Diego 9-20-69 vs. Miami 9-23-75 vs. Buffalo 11-20-94 vs. New Orleans 9-8-85 vs. N.Y. Jets 9-10-89 vs. San Diego 11-18-01 vs. San Diego 9-18-88 vs. L.A. Rams 10-7-90 at Buffalo
100 100 100 100 Gms. 22 14 14 10 8 7 7 5 5 4 4 4 6 3 3 2 2 1 1 1 1 1 1 1 1 1 1 1 1 1 1 1 1	Booker Russell Tyrone Wheatley Charlie Garner CAREER 100-YARD RUS Name Marcus Allen Clem Daniels Napoleon Kaufman Marv Hubbard Mark van Eeghen Bo Jackson Tyrone Wheatley Clarence Davis Harvey Williams Hewritt Dixon Kenny King Justin Fargas LaMont Jordan Charlie Garner Eric Dickerson Dominic Rhodes Pete Banaszak Wayne Crow Tony Teresa Larry Todd Arthur Whittington Booker Russell Frank Hawkins Joe Aska Zack Crockett Amos Zereoue By 27 Backs Name	11-25-79 at Denver 10-3-99 at Seattlle 11-24-02 at Arizona R TOTAL SHING GAMES Yrs. Played 1982-92 1961-67 1995-00 1969-75 1974-81 1987-90 1999-04 1971-78 1994-98 1966-70 1980-85 2003-07 2005-07 1968-74 2001-03 1992 2007 1966-78 1960-61 1960 1965-70 1978-81 1978-81 1978-79 1981-87 1995-97 1999-04 2004 RECEIVING Game 12-22-63 vs. Houston 10-8-65 at Boston	143 143 143 142 141 140 140 138 138 138 136 136 136 135 135 135 135 135 135 135 132 132 132 132 132 132 132 131 131 131	Art Powell Dokie Williams Tim Brown Jerry Porter Art Powell Ronald Curry Todd Christensen Tim Brown James Jett Cliff Branch Cliff Branch Cliff Branch Fred Biletnikoff Warren Wells Dave Casper Todd Christensen Tim Brown Art Powell Cliff Branch Daryl Hobbs Jerry Porter Todd Christensen Mike Dyal Mervyn Fernandez Art Powell Warren Wells Tim Brown Jerry Rice Ronald Curry Art Powell Fred Biletnikoff Cliff Branch James Lofton Tim Brown Dokie Williams Willie Gault Jerry Rice James Lofton	11-29-64 at Denver 9-28-86 vs. San Diego 10-8-95 vs. Seattle 11-20-05 at Washington 10-10-64 at N.Y. Jets 12-5-04 vs. Kansas City 12-1-83 at San Diego 12-26-98 vs. Kansas City 11-21-93 at San Diego 12-1-74 vs. New England 9-19-82 at Atlanta 11-24-68 at Cincinnati 11-26-93 at Cincinnati 11-28-94 at Denver 9-13-64 vs. Boston 10-24-76 vs. Green Bay 9-24-95 vs. Philadelphia 11-28-94 at Denver 10-28-85 vs. San Diego 12-3-89 vs. Denver 9-23-90 vs. Pittsburgh 9-18-66 vs. Kansas City 11-24-68 at Cincinnati 9-9-01 at Kansas City 10-13-02 at San Diego 9-20-69 vs. Miami 9-23-75 vs. Buffalo 11-20-94 vs. New Orleans 9-8-85 vs. N.Y. Jets 9-10-89 vs. San Diego 11-18-01 vs. San Diego 11-18-88 vs. LA. Rams

172 OAKLAND RAIDERS www.raiders.com 173

129	Randy Moss	10-22-06 vs. Arizona	112
129	Hewritt Dixon	10-16-66 at Kansas City	112
129	Malcolm Barnwell	9-16-84 at Kansas City	112
128	Fred Biletnikoff	10-31-71 vs. Kansas City	112
128 128	Bob Chandler Cliff Branch	12-21-81 at San Diego 12-18-82 vs. L.A. Rams	112 112
128	James Lofton	11-8-87 at Minnesota	111
127	Art Powell	12-15-63 vs. Denver	111
127	Warren Wells	9-27-70 at San Diego	111
127	Tim Brown	12-24-95 vs. Denver	111
127	Tim Brown	9-13-98 vs. N.Y. Giants	110
127	Randy Moss	9-18-05 vs. Kansas City	110
126	Cliff Branch	12-3-79 at New Orleans	110
126	Tim Brown Warren Wells	11-4-96 vs. Denver	110
125 125	Cliff Branch	11-3-68 vs. Kansas City 11-17-74 vs. San Diego	110 110
125	Cliff Branch	11-23-80 at Philadelphia	110
125	Mervyn Fernandez	12-24-89 at N.Y. Giants	110
125	Raghib Ismail	10-22-95 vs. Indianapolis	109
125	Tim Brown	11-30-97 vs. Miami	109
124	Cliff Branch	10-13-74 at San Diego	109
124	Dave Casper	9-12-76 vs. Pittsburgh	109
124	Todd Christensen	10-25-87 vs. Seattle	109
124 123	Mervyn Fernandez	9-24-89 at Denver	109
123	Charles Hardy Cliff Branch	12-4-60 vs. L.A. Chargers 10-20-80 at Pittsburgh	109 109
123	Ethan Horton	11-17-91 vs. Seattle	109
123	Randy Moss	10-2-05 vs. Dallas	109
123	Jerry Porter	10-30-05 at Tennessee	109
122	Derrick Ramsey	11-21-81 vs. San Diego	108
122	Dokie Williams	12-2-84 at Miami	108
122	Steve Smith	9-26-88 at Denver	108
122	Tim Brown	1-2-00 at Kansas City	108
122	Tim Brown	11-13-00 at Denver	107
121	Art Powell	10-16-64 at Boston	107
121 121	Fred Biletnikoff Tim Brown	11-24-74 vs. Denver 9-26-99 vs. Chicago	107 107
120	Todd Christensen	9-24-84 vs. San Diego	107
120	Tim Brown	9-22-96 vs. San Diego	107
120	Ronald Curry	11-18-07 at Minnesota	107
119	Fred Biletnikoff	10-4-69 at Miami	107
119	Mervyn Fernandez	12-10-89 vs. Phoenix	106
118	Fred Biletnikoff	10-24-65 vs. Boston	106
118	Warren Wells	10-27-68 vs. Cincinnati	106
118	Jerry Rice	9-28-03 vs. San Diego	106
117 117	James Jett Willie Gault	11-28-93 at Cincinnati 12-22-90 at Minnesota	106 105
117	Tim Brown	11-14-99 vs. San Diego	105
117	Andre Rison	11-13-00 at Denver	105
117	Tim Brown	11-25-01 at N.Y. Giants	105
117	Jerry Porter	10-6-02 at Buffalo	105
116	Tim Brown	10-18-93 at Denver	104
116	Tony Teresa	9 -11-60 vs. Houston	104
116	Art Powell	12-12-65 vs. N.Y. Jets	104
116	Art Powell	11-24-66 vs. Buffalo 10-22-73 at Denver	104 104
116 116	Fred Biletnikoff Mike Siani	10-22-73 at Denver	104
116	Todd Christensen	9-12-85 at Kansas City	104
116	Rickey Dudley	11-9-97 vs. New Orleans	104
116	James Jett	9-20-98 vs. Denver	104
116	Randy Moss	12-31-05 vs. N.Y. Giants	103
115	Bo Roberson	10-16-64 at Boston	103
115	Fred Biletnikoff	11-22-70 vs. San Diego	103
115	Cliff Branch	11-13-77 vs. Houston	102
114	Billy Cannon	9-17-67 vs. Boston	102
114 114	Todd Christensen Fred Biletnikoff	11-13-83 vs. Denver	102 102
114	Tim Brown	11-5-72 at Kansas City 11-28-88 at Seattle	102
114	Sam Graddy	9-20-92 vs. Cleveland	102
114	Tim Brown	10-7-01 vs. Dallas	101
113	Warren Wells	12-15-68 at San Diego	101
113	Fred Biletnikoff	9-20-70 at Cincinnati	101
113	Fred Biletnikoff	11-23-75 at Washington	101
113	Dokie Williams	11-16-86 vs. Cleveland	101
113	James Lofton	10-9-88 vs. Miami	100
113	Mervyn Fernandez	12-18-88 vs. Seattle	100 100
113 113	Tim Brown	10-31-99 vs. Miami 12-8-02 at San Diego	100
113	Jerry Rice Jerry Porter	10-24-04 vs. New Orleans	100
112	Clem Daniels	10-30-66 at Boston	
112	Cliff Branch	12-6-76 vs. Cincinnati	
174 (OAKLAND RAIDERS	3	

Dave Casper 11-5-78 at Kansas City Calvin Muhammad 10-2-83 at Washington Todd Christensen 11-10-85 at San Diego James Lofton 12-13-87 at Kansas City James Jett 10-13-96 vs. Detroit Charlie Garner 9-7-03 at Tennessee Mike Siani 9-17-72 at Pittsburgh Mike Siani 9-16-73 at Minnesota Cliff Branch 12-12-82 at Kansas City Mervyn Fernandez 10-1-89 vs. Seattle Billy Cannon 10-10-64 at N.Y. Jets 12-7-67 vs. N.Y. Jets Fred Biletnikoff Fred Biletnikoff 11-9-69 vs. Denver Raymond Chester 10-19-70 vs. Washington Cliff Branch 11-28-76 vs. Tampa Bay Jerry Rice 11-24-02 at Arizona Tim Brown 9-28-03 vs. San Diego Ronald Curry 11-28-04 at Denver Hewritt Dixon 11-25-64 vs. Denver Clem Daniels 11-7-65 at Houston Art Powell 10-23-66 at N.Y. Jets Billy Cannon 11-20-66 at Denver Art Powell 12-11-66 vs. Denver Fred Biletnikoff 10-22-67 at Boston Fred Biletnikoff 11-17-68 vs. N.Y. Jets Fred Biletnikoff 11-26-70 at Detroit Cliff Branch 9-16-79 at Seattle Todd Christensen 12-1-85 at Atlanta Tim Brown 12-26-99 at San Diego 11-3-74 at Denver Cliff Branch 10-21-79 at N.Y. Jets Mark van Eeghen Willie Gault 12-18-88 vs. Seattle Jerry Rice 12-30-01 at Denver Bo Roberson 11-11-62 vs. Houston Fred Biletnikoff 10-6-68 vs. Boston Raymond Chester 10-25-70 vs. Pittsburgh 9-10-78 at San Diego Morris Bradshaw Dokie Williams 11-9-86 at Dallas Mervyn Fernandez 10-28-91 at Kansas City 12-18-94 at Seattle Tim Brown Tim Brown 10-26-97 at Seattle Warren Wells 9-21-68 at Miami Tim Brown 12-8-91 vs. Buffalo Rickey Dudley 9-28-97 vs. St. Louis 12-20-98 at San Diego James Jett Ronald Curry 12-23-06 vs. Kansas City Jack Larscheid 9-11-60 vs. Houston Warren Wells 11-16-69 vs. San Diego Fred Biletnikoff 11-11-73 vs. Pittsburgh Todd Christensen 9-28-86 vs. San Diego Rickey Dudley 12-8-98 at Baltimore Alexander Wright 12-19-93 vs. Tampa Bay Art Powell 9-2-66 at Miami Dave Casper 10-10-76 at San Diego Marcus Allen 10-30-83 vs. Seattle Todd Christensen 12-21-86 vs. Indianapolis Mervyn Fernandez 10-2-88 vs. Cincinnati Tim Brown 9-13-92 at Cincinnati Tim Brown 12-6-98 vs. Miami Doug Jolley 12-8-02 at San Diego Cliff Branch 10-31-76 vs. Denver Sam Graddy 9-9-91 at Houston Jerry Rice 11-11-02 at Denver Warren Wells 12-7-69 vs. Cincinnati Cliff Branch 11-10-74 vs. Detroit Marcus Allen 9-7-86 at Denver Willie Gault 10-2-88 vs. Cincinnati Mervyn Fernandez 11-19-89 at Houston Tim Brown 12-17-95 at Seattle 10-29-67 vs. San Diego Clem Daniels Warren Wells 10-19-69 vs. Buffalo Dave Casper 10-3-77 at Kansas City Willie Gault 12-10-90 at Detroit Doug Gabriel 10-23-05 vs. Buffalo 9-10-78 at San Diego Dave Casper Napoleon Kaufman 10-5-97 vs. San Diego Courtney Anderson 9-25-05 at Philadelphia Doug Gabriel 12-31-05 vs. N.Y. Giants

			348	Jim Plunkett
	100-YARD RECE		348	Rich Gannon
Gms.	Name	Yrs. Played	346	
43	Tim Brown	1988-03		Marc Wilson
22	Cliff Branch	1972-85	345	Kerry Collins
21	Fred Biletnikoff	1965-78	344	Daryle Lamonica
17	Art Powell	1963-66	344	Daunte Culpepper
14	Todd Christensen	1979-88	343	Ken Stabler
13	Warren Wells	1967-70	343	Kerry Collins
11	Mervyn Fernandez	1987-92	342	Ken Stabler
9	Jerry Rice	2001-04	342	Ken Stabler
6	Willie Gault	1988-93	342	Rich Gannon
6	Dave Casper	1974-80,1984	342	Rich Gannon
6	James Jett	1993-02	340	Rich Gannon
6	Jerry Porter	2000-06	339	Ken Stabler
5	Dokie Williams	1983-87	339	Marc Wilson
5	James Lofton	1987-88	339	Kerry Collins
5	Randy Moss	2005-06	338	Jeff Hostetler
4	Clem Daniels	1961-67	337	Cotton Davidson
3	Billy Cannon	1964-69	337	Marc Wilson
3	Mike Siani	1972-77	336	Daryle Lamonica
3	Marcus Allen	1982-92	335	Vince Evans
3	Rickey Dudley	1996-00	334	Rich Gannon
5	Ronald Curry	2002-07	333	Daryle Lamonica
2	Raymond Chester	1970-72,1978-81	333	Jeff Hostetler
2	Hewritt Dixon	1966-70	332	Marc Wilson
2	Bo Roberson	1962-65	332	Rich Gannon
2	Sam Graddy	1989-92	331	Kerry Collins
2	Doug Gabriel	2003-06	328	Rich Gannon
1	Morris Bradshaw	1974-81	324	Jay Schroeder
1	Bob Chandler	1980-82	324	Rich Gannon
1	Dick Dorsey	1962	322	Jim Plunkett
1	Charles Hardy	1960-62	321	Jim Plunkett
1	Jack Larscheid	1960-61	319	Jeff Hostetler
1	Derrick Ramsey	1978-82	318	Jim Plunkett
1	Tony Teresa	1960	318	Marc Wilson
1	Mark van Eeghen	1974-81	317	Dan Pastorini
1	Calvin Muhammad	1982-83	316	Daryle Lamonica
1	Malcolm Barnwell	1981-84	315	Cotton Davidson
1	Jessie Hester	1985-87	314	Marc Wilson
1	Rod Barksdale	1986	313	Daryle Lamonica
i	Steve Smith	1987-93	313	Ken Stabler
1	Mike Dyal	1989-90	313	Jim Plunkett
i	Ethan Horton	1987, 1989-93	313	RIch Gannon
1	Alexander Wright	1992-94	313	Josh McCown
i	Daryl Hobbs	1993-95	311	Daryle Lamonica
i	Raghib Ismail	1993-95	311	Rich Gannon
1	Nanoleon Kaufman		310	Jeff Hostetler
1	Napoleon Kaufman Andre Rison	1995-00	310 310	Jeff Hostetler Jeff Hostetler
1	Andre Rison	1995-00 2000		
1 1	Andre Rison Doug Jolley	1995-00 2000 2002-03	310	Jeff Hostetler Rich Gannon
1	Andre Rison Doug Jolley Charlie Garner	1995-00 2000 2002-03 2001-03	310 310	Jeff Hostetler
1 1 1	Andre Rison Doug Jolley Charlie Garner Courtney Anderson	1995-00 2000 2002-03	310 310 310	Jeff Hostetler Rich Gannon Kerry Collins
1 1 1	Andre Rison Doug Jolley Charlie Garner Courtney Anderson By 49 Receivers	1995-00 2000 2002-03 2001-03 2004-06	310 310 310 309	Jeff Hostetler Rich Gannon Kerry Collins Marc Wilson
1 1 1 241	Andre Rison Doug Jolley Charlie Garner Courtney Anderson By 49 Receivers 300 YARDS	1995-00 2000 2002-03 2001-03 2004-06	310 310 310 309 307	Jeff Hostetler Rich Gannon Kerry Collins Marc Wilson Ken Stabler
1 1 1	Andre Rison Doug Jolley Charlie Garner Courtney Anderson By 49 Receivers 300 YARDS Name	1995-00 2000 2002-03 2001-03 2004-06 PASSING Game	310 310 310 309 307 305	Jeff Hostetler Rich Gannon Kerry Collins Marc Wilson Ken Stabler Rich Gannon
1 1 1 241 Yds.	Andre Rison Doug Jolley Charlie Garner Courtney Anderson By 49 Receivers 300 YARDS	1995-00 2000 2002-03 2001-03 2004-06 PASSING Game 10-31-93 vs. San Diego	310 310 310 309 307 305 304	Jeff Hostetler Rich Gannon Kerry Collins Marc Wilson Ken Stabler Rich Gannon Ken Stabler
1 1 1 241 Yds. 424 419	Andre Rison Doug Jolley Charlie Garner Courtney Anderson By 49 Receivers 300 YARDS Name Jeff Hostetler Cotton Davidson	1995-00 2000 2002-03 2001-03 2004-06 PASSING Game 10-31-93 vs. San Diego 10-25-64 vs. Denver	310 310 310 309 307 305 304 304	Jeff Hostetler Rich Gannon Kerry Collins Marc Wilson Ken Stabler Rich Gannon Ken Stabler Jeff George
1 1 1 241 Yds. 424 419 407	Andre Rison Doug Jolley Charlie Garner Courtney Anderson By 49 Receivers 300 YARDS Name Jeff Hostetler Cotton Davidson Tom Flores	1995-00 2000 2002-03 2001-03 2004-06 PASSING Game 10-31-93 vs. San Diego 10-25-64 vs. Denver 12-22-63 vs. Houston	310 310 310 309 307 305 304 304 303	Jeff Hostetler Rich Gannon Kerry Collins Marc Wilson Ken Stabler Rich Gannon Ken Stabler Jeff George Jim Plunkett
1 1 1 241 Yds. 424 419 407 403	Andre Rison Doug Jolley Charlie Garner Courtney Anderson By 49 Receivers 300 YARDS Name Jeff Hostetler Cotton Davidson Tom Flores Rich Gannon	1995-00 2000 2002-03 2001-03 2004-06 PASSING Game 10-31-93 vs. San Diego 10-25-64 vs. Denver 12-22-63 vs. Houston 9-15-02 at Pittsburgh	310 310 310 309 307 305 304 304 303 303	Jeff Hostetler Rich Gannon Kerry Collins Marc Wilson Ken Stabler Rich Gannon Ken Stabler Jeff George Jim Plunkett Jim Plunkett
1 1 1 241 Yds. 424 419 407 403 395	Andre Rison Doug Jolley Charlie Garner Courtney Anderson By 49 Receivers 300 YARDS Name Jeff Hostetler Cotton Davidson Tom Flores Rich Gannon Todd Marinovich	1995-00 2000 2002-03 2001-03 2004-06 PASSING 10-31-93 vs. San Diego 10-25-64 vs. Denver 12-22-63 vs. Houston 9-15-02 at Pittsburgh 9-20-92 vs. Cleveland	310 310 310 309 307 305 304 304 303 303 303	Jeff Hostetler Rich Gannon Kerry Collins Marc Wilson Ken Stabler Rich Gannon Ken Stabler Jeff George Jim Plunkett Jim Plunkett Jeff George Rich Gannon
1 1 1 241 Yds. 424 419 407 403 395 382	Andre Rison Doug Jolley Charlie Garner Courtney Anderson By 49 Receivers 300 YARDS Name Jeff Hostetler Cotton Davidson Tom Flores Rich Gannon Todd Marinovich Rich Gannon	1995-00 2000 2002-03 2001-03 2004-06 PASSING Game 10-31-93 vs. San Diego 10-25-64 vs. Denver 12-22-63 vs. Houston 9-15-02 at Pittsburgh 9-20-92 vs. Cleveland 11-13-00 at Denver	310 310 310 309 307 305 304 304 303 303 303 303	Jeff Hostetler Rich Gannon Kerry Collins Marc Wilson Ken Stabler Rich Gannon Ken Stabler Jeff George Jim Plunkett Jim Plunkett Jeff George Rich Gannon Tom Flores
1 1 1 1 241 Yds. 424 419 407 403 395 382 381	Andre Rison Doug Jolley Charlie Garner Courtney Anderson By 49 Receivers 300 YARDS Name Jeff Hostetler Cotton Davidson Tom Flores Rich Gannon Todd Marinovich Rich Gannon Rich Gannon	1995-00 2000 2002-03 2001-03 2004-06 PASSING Game 10-31-93 vs. San Diego 10-25-64 vs. Denver 12-22-63 vs. Houston 9-15-02 at Pittsburgh 9-20-92 vs. Cleveland 11-13-00 at Denver 9-29-02 vs. Tennessee	310 310 310 309 307 305 304 304 303 303 303 303	Jeff Hostetler Rich Gannon Kerry Collins Marc Wilson Ken Stabler Rich Gannon Ken Stabler Jeff George Jim Plunkett Jim Plunkett Jeff George Rich Gannon
1 1 1 1 241 Yds. 424 419 407 403 395 382 381 380	Andre Rison Doug Jolley Charlie Garner Courtney Anderson By 49 Receivers 300 YARDS Name Jeff Hostetler Cotton Davidson Tom Flores Rich Gannon Todd Marinovich Rich Gannon Rich Gannon Jay Schroeder	1995-00 2000 2002-03 2001-03 2004-06 PASSING 10-31-93 vs. San Diego 10-25-64 vs. Denver 12-22-63 vs. Houston 9-15-02 at Pittsburgh 9-20-92 vs. Cleveland 11-13-00 at Denver 9-29-02 vs. Tennessee 9-13-92 at Cincinnati	310 310 310 309 307 305 304 304 303 303 303 303	Jeff Hostetler Rich Gannon Kerry Collins Marc Wilson Ken Stabler Rich Gannon Ken Stabler Jeff George Jim Plunkett Jim Plunkett Jeff George Rich Gannon Tom Flores
1 1 1 1 241 Yds. 424 419 407 403 395 382 381 380 375	Andre Rison Doug Jolley Charlie Garner Courtney Anderson By 49 Receivers 300 YARDS Name Jeff Hostetler Cotton Davidson Tom Flores Rich Gannon Todd Marinovich Rich Gannon Rich Gannon Jay Schroeder Steve Beuerlein	1995-00 2000 2002-03 2001-03 2004-06 PASSING Game 10-31-93 vs. San Diego 10-25-64 vs. Denver 12-22-63 vs. Houston 9-15-02 at Pittsburgh 9-20-92 vs. Cleveland 11-13-00 at Denver 9-29-02 vs. Tennessee 9-13-92 at Cincinnati 9-18-88 vs. L.A. Rams	310 310 310 309 307 305 304 304 303 303 303 302 301	Jeff Hostetler Rich Gannon Kerry Collins Marc Wilson Ken Stabler Rich Gannon Ken Stabler Jeff George Jim Plunkett Jim Plunkett Jeff George Rich Gannon Tom Flores
1 1 1 241 Yds. 424 419 407 403 395 382 381 380 375 374	Andre Rison Doug Jolley Charlie Garner Courtney Anderson By 49 Receivers 300 YARDS Name Jeff Hostelter Cotton Davidson Tom Flores Rich Gannon Todd Marinovich Rich Gannon Rich Gannon Jay Schroeder Steve Beuerlein Jeff George	1995-00 2000 2002-03 2001-03 2004-06 PASSING Game 10-31-93 vs. San Diego 10-25-64 vs. Denver 12-22-63 vs. Houston 9-15-02 at Pittsburgh 9-20-92 vs. Cleveland 11-13-00 at Denver 9-29-02 vs. Tennessee 9-13-92 at Cincinnati 9-18-88 vs. L.A. Rams 9-21-97 vs. N.Y. Jets	310 310 310 309 307 305 304 304 303 303 303 302 301 Gms.	Jeff Hostetler Rich Gannon Kerry Collins Marc Wilson Ken Stabler Rich Gannon Ken Stabler Jeff George Jim Plunkett Jeff George Rich Gannon Tom Flores 300-YARD PAS Name Rich Gannon
1 1 1 241 Yds. 424 419 407 403 395 382 381 380 375 374 372	Andre Rison Doug Jolley Charlie Garner Courtney Anderson By 49 Receivers 300 YARDS Name Jeff Hostetler Cotton Davidson Tom Flores Rich Gannon Todd Marinovich Rich Gannon Rich Gannon Jay Schroeder Steve Beuerlein Jeff George Jim Plunkett	1995-00 2000 2002-03 2001-03 2004-06 PASSING 10-31-93 vs. San Diego 10-25-64 vs. Denver 12-22-63 vs. Houston 9-15-02 at Pittsburgh 9-20-92 vs. Cleveland 11-13-00 at Denver 9-29-02 vs. Tennessee 9-13-92 at Cincinnati 9-18-88 vs. L.A. Rams 9-21-97 vs. N.Y. Jets 10-2-83 at Washington	310 310 310 309 307 305 304 304 303 303 303 302 301 Gms. 20	Jeff Hostetler Rich Gannon Kerry Collins Marc Wilson Ken Stabler Rich Gannon Ken Stabler Jeff George Jim Plunkett Jim Plunkett Jim Plunkett Jeff George Rich Gannon Tom Flores 300-YARD PAS
1 1 1 241 Yds. 424 419 407 403 395 382 381 380 375 374	Andre Rison Doug Jolley Charlie Garner Courtney Anderson By 49 Receivers 300 YARDS Name Jeff Hostetler Cotton Davidson Tom Flores Rich Gannon Todd Marinovich Rich Gannon Rich Gannon Jay Schroeder Steve Beuerlein Jeff George Jim Plunkett Kerry Collins	1995-00 2000 2002-03 2001-03 2004-06 5 PASSING Game 10-31-93 vs. San Diego 10-25-64 vs. Denver 12-22-63 vs. Houston 9-15-02 at Pittsburgh 9-20-92 vs. Cleveland 11-13-00 at Denver 9-29-02 vs. Tennessee 9-13-92 at Cincinnati 9-18-88 vs. L.A. Rams 9-21-97 vs. N.Y. Jets 10-2-83 at Washington 12-19-04 vs. Tennessee	310 310 310 309 307 305 304 304 303 303 303 303 302 301 Gms. 20	Jeff Hostetler Rich Gannon Kerry Collins Marc Wilson Ken Stabler Rich Gannon Ken Stabler Jeff George Jim Plunkett Jim Plunkett Jim Plunkett Jeff George Rich Gannon Tom Flores 300-YARD PAS Name Rich Gannon Daryle Lamonica
1 1 1 241 Yds. 424 419 407 403 395 382 381 380 375 374 372 371	Andre Rison Doug Jolley Charlie Garner Courtney Anderson By 49 Receivers 300 YARDS Name Jeff Hostetler Cotton Davidson Tom Flores Rich Gannon Todd Marinovich Rich Gannon Rich Gannon Jay Schroeder Steve Beuerlein Jeff George Jim Plunkett	1995-00 2000 2002-03 2001-03 2001-03 2004-06 8 PASSING 10-31-93 vs. San Diego 10-25-64 vs. Denver 12-22-63 vs. Houston 9-15-02 at Pittsburgh 9-20-92 vs. Cleveland 11-13-00 at Denver 9-29-02 vs. Tennessee 9-13-92 at Cincinnatii 9-18-88 vs. L.A. Rams 9-21-97 vs. N.Y. Jets 10-2-83 at Washington 12-19-04 vs. Tennessee 10-27-68 at Cincinnatii	310 310 310 309 307 305 304 303 303 303 303 302 301 Gms. 20 10	Jeff Hostetler Rich Gannon Kerry Collins Marc Wilson Ken Stabler Rich Gannon Ken Stabler Jeff George Jim Plunkett Jim Plunkett Jim Plunkett Joer George Rich Gannon Tom Flores 300-YARD PAS Name Rich Gannon Daryle Lamonica Jim Plunkett
1 1 1 1 241 Yds. 424 419 407 403 395 382 381 380 375 374 372 371 368	Andre Rison Doug Jolley Charlie Garner Courtney Anderson By 49 Receivers 300 YARDS Name Jeff Hostetler Cotton Davidson Tom Flores Rich Gannon Todd Marinovich Rich Gannon Rich Gannon Jay Schroeder Steve Beuerlein Jeff George Jim Plunkett Kerry Collins Daryle Lamonica Marc Wilson	1995-00 2000 2002-03 2001-03 2001-03 2004-06 8 PASSING 10-31-93 vs. San Diego 10-25-64 vs. Denver 12-22-63 vs. Houston 9-15-02 at Pittsburgh 9-20-92 vs. Cleveland 11-13-00 at Denver 9-29-02 v s. Tennessee 9-13-92 at Cincinnati 9-18-88 vs. L.A. Rams 9-21-97 vs. N.Y. Jets 10-2-83 at Washington 12-19-04 vs. Tennessee 10-27-68 at Cincinnati 11-2-86 vs. Denver	310 310 310 309 307 305 304 303 303 303 303 302 301 Gms. 20 10 8	Jeff Hostetler Rich Gannon Kerry Collins Marc Wilson Ken Stabler Rich Gannon Ken Stabler Plich George Jim Plunkett Jeff George Rich Gannon Tom Flores 300-YARD PAS Name Rich Gannon Daryle Lamonica Jim Plunkett Ken Stabler
1 1 1 1 241 Yds. 424 419 407 403 395 382 381 380 375 374 372 371 368 367 366	Andre Rison Doug Jolley Charlie Garner Courtney Anderson By 49 Receivers 300 YARDS Name Jeff Hostelter Cotton Davidson Tom Flores Rich Gannon Todd Marinovich Rich Gannon Rich Gannon Jay Schroeder Steve Beuerlein Jeff George Jim Plunkett Kerry Collins Daryle Lamonica Marc Wilson Jim Plunkett	1995-00 2000 2002-03 2001-03 2004-06 8 PASSING Game 10-31-93 vs. San Diego 10-25-64 vs. Denver 12-22-63 vs. Houston 9-15-02 at Pittsburgh 9-20-92 vs. Cleveland 11-13-00 at Denver 9-29-02 vs. Tennessee 9-13-92 at Cincinnati 9-18-88 vs. L.A. Rams 9-21-97 vs. N.Y. Jets 10-2-83 at Washington 12-19-04 vs. Tennessee 10-27-68 at Cincinnati 11-2-86 vs. Denver 11-30-86 vs. Philadelphia	310 310 310 309 307 305 304 303 303 303 303 302 301 Gms. 20 10 10 8	Jeff Hostetler Rich Gannon Kerry Collins Marc Wilson Ken Stabler Rich Gannon Ken Stabler Jeff George Jim Plunkett Jim Plunkett Jim Plunkett Jeff George Rich Gannon Tom Flores 300-YARD PA: Name Rich Gannon Daryle Lamonica Jim Plunkett Ken Stabler Marc Wilson Kerry Collins
1 1 1 1 241 Yds. 424 419 407 403 395 382 381 380 375 374 372 371 368 367	Andre Rison Doug Jolley Charlie Garner Courtney Anderson By 49 Receivers 300 YARDS Name Jeff Hostetler Cotton Davidson Tom Flores Rich Gannon Todd Marinovich Rich Gannon Rich Gannon Jay Schroeder Steve Beuerlein Jeff George Jim Plunkett Kerry Collins Daryle Lamonica Marc Wilson Jim Plunkett Daryle Lamonica	1995-00 2000 2002-03 2001-03 2001-03 2004-06 8 PASSING Game 10-31-93 vs. San Diego 10-25-64 vs. Denver 12-22-63 vs. Houston 9-15-02 at Pittsburgh 9-20-92 vs. Cleveland 11-13-00 at Denver 9-29-02 vs. Tennessee 9-13-92 at Cincinnatii 9-18-88 vs. L.A. Rams 9-21-97 vs. N.Y. Jets 10-2-83 at Washington 12-19-04 vs. Tennessee 10-27-68 at Cincinnatii 11-2-86 vs. Denver 11-30-86 vs. Philadelphia 10-11-70 vs. Denver	310 310 310 309 307 305 304 304 303 303 303 302 301 Gms. 20 10 10 8	Jeff Hostetler Rich Gannon Kerry Collins Marc Wilson Ken Stabler Rich Gannon Ken Stabler Jeff George Jim Plunkett Jim Plunkett Jim Plunkett Jeff George Rich Gannon Tom Flores 300-YARD PAS Name Rich Gannon Daryle Lamonica Jim Plunkett Ken Stabler Marc Wilson
1 1 1 1 241 Yds. 424 419 407 403 395 381 380 375 374 372 371 368 367 368 367 368 363	Andre Rison Doug Jolley Charlie Garner Courtney Anderson By 49 Receivers 300 YARDS Name Jeff Hostetler Cotton Davidson Tom Flores Rich Gannon Todd Marinovich Rich Gannon Rich Gannon Jus Schroeder Steve Beuerlein Jeff George Jim Plunkett Kerry Collins Daryle Lamonica Marc Wilson Jim Plunkett Daryle Lamonica Jim Plunkett Daryle Lamonica Jim Plunkett	1995-00 2000 2002-03 2001-03 2001-03 2004-06 8 PASSING 10-31-93 vs. San Diego 10-25-64 vs. Denver 12-22-63 vs. Houston 9-15-02 at Pittsburgh 9-20-92 vs. Cleveland 11-13-00 at Denver 9-29-02 v s. Tennessee 9-13-92 at Cincinnati 9-18-88 vs. L.A. Rams 9-21-97 vs. N.Y. Jets 10-2-83 at Washington 12-19-04 vs. Tennessee 10-27-68 at Cincinnati 11-2-86 vs. Denver 11-30-86 vs. Philadelphia 10-11-70 vs. Denver 9-24-84 vs. San Diego	310 310 310 310 309 307 305 304 304 303 303 303 302 301 Gms. 20 10 8 8 8 7	Jeff Hostetler Rich Gannon Kerry Collins Marc Wilson Ken Stabler Rich Gannon Ken Stabler Jeff George Jim Plunkett Jim Plunkett Jim Plunkett Jeff George Rich Gannon Tom Flores 300-YARD PAS Name Rich Gannon Daryle Lamonica Jim Plunkett Ken Stabler Marc Wilson Kerry Collins Jeff Hostetler Cotton Davidson
1 1 1 241 Yds. 424 419 407 403 395 381 380 375 374 372 371 368 367 368 366 364	Andre Rison Doug Jolley Charlie Garner Courtney Anderson By 49 Receivers 300 YARDS Name Jeff Hostetler Cotton Davidson Tom Flores Rich Gannon Todd Marinovich Rich Gannon Rich Gannon Jay Schroeder Steve Beuerlein Jeff George Jim Plunkett Kerry Collins Daryle Lamonica Marc Wilson Jim Plunkett Daryle Lamonica Jim Plunkett Laryle Lamonica Jim Plunkett Ken Stabler	1995-00 2000 2002-03 2001-03 2004-06 5 PASSING Game 10-31-93 vs. San Diego 10-25-64 vs. Denver 12-22-63 vs. Houston 9-15-02 at Pittsburgh 9-20-92 vs. Cleveland 11-13-00 at Denver 9-29-02 vs. Tennessee 9-13-92 at Cincinnati 9-18-88 vs. L.A. Rams 9-21-97 vs. N.Y. Jets 10-2-83 at Washington 12-19-04 vs. Tennessee 10-27-68 at Cincinnati 11-2-86 vs. Denver 11-30-86 vs. Philadelphia 10-11-70 vs. Denver 9-24-84 vs. San Diego 10-21-79 at N.Y. Jets	310 310 310 309 307 305 304 303 303 303 302 301 Gms. 20 10 10 8 8 7 6	Jeff Hostetler Rich Gannon Kerry Collins Marc Wilson Ken Stabler Rich Gannon Ken Stabler Jeff George Jim Plunkett Jeff George Rich Gannon Tom Flores 300-YARD PAS Name Rich Gannon Daryle Lamonica Jim Plunkett Ken Stabler Marc Wilson Kerry Collins Jeff Hostetler
1 1 1 1 241 Yds. 424 419 407 403 382 381 380 375 374 371 368 367 366 364 363 360	Andre Rison Doug Jolley Charlie Garner Courtney Anderson By 49 Receivers 300 YARDS Name Jeff Hostetler Cotton Davidson Tom Flores Rich Gannon Todd Marinovich Rich Gannon Rich Gannon Jus Schroeder Steve Beuerlein Jeff George Jim Plunkett Kerry Collins Daryle Lamonica Marc Wilson Jim Plunkett Daryle Lamonica Jim Plunkett Daryle Lamonica Jim Plunkett	1995-00 2000 2002-03 2001-03 2001-03 2004-06 8 PASSING Game 10-31-93 vs. San Diego 10-25-64 vs. Denver 12-22-63 vs. Houston 9-15-02 at Pittsburgh 9-20-92 vs. Cleveland 11-13-00 at Denver 9-29-02 vs. Tennessee 9-13-92 at Cincinnati 19-18-88 vs. L.A. Rams 9-21-97 vs. N.Y. Jets 10-2-83 at Washington 12-19-04 vs. Tennessee 10-27-68 at Cincinnati 11-2-86 vs. Denver 11-30-86 vs. Philadelphia 10-11-70 vs. Denver 9-24-84 vs. San Diego 10-21-79 at N.Y. Jets 10-20-02 vs. San Diego	310 310 310 309 307 305 304 304 303 303 303 302 301 Gms. 20 10 10 8 8 7 6 4 3	Jeff Hostetler Rich Gannon Kerry Collins Marc Wilson Ken Stabler Rich Gannon Ken Stabler Jeff George Jim Plunkett Jim Plunkett Jim Plunkett Jeff George Rich Gannon Tom Flores 300-YARD PA: Name Rich Gannon Daryle Lamonica Jim Plunkett Ken Stabler Marc Wilson Kerry Collins Jeff Hostetler Cotton Davidson Jay Schroeder
1 1 1 1 241 Yds. 424 419 407 403 395 382 381 380 375 374 372 371 368 367 368 367 368 364 363 360 361	Andre Rison Doug Jolley Charlie Garner Courtney Anderson By 49 Receivers 300 YARDS Name Jeff Hostetler Cotton Davidson Tom Flores Rich Gannon Todd Marinovich Rich Gannon Rich Gannon Jay Schroeder Steve Beuerlein Jeff George Jim Plunkett Kerry Collins Daryle Lamonica Marc Wilson Jim Plunkett Ken Stabler Rich Gannon	1995-00 2000 2002-03 2001-03 2004-06 5 PASSING Game 10-31-93 vs. San Diego 10-25-64 vs. Denver 12-22-63 vs. Houston 9-15-02 at Pittsburgh 9-20-92 vs. Cleveland 11-13-00 at Denver 9-29-02 vs. Tennessee 9-13-92 at Cincinnati 9-18-88 vs. L.A. Rams 9-21-97 vs. N.Y. Jets 10-2-83 at Washington 12-19-04 vs. Tennessee 10-27-68 at Cincinnati 11-2-86 vs. Denver 11-30-86 vs. Philadelphia 10-11-70 vs. Denver 9-24-84 vs. San Diego 10-21-79 at N.Y. Jets	310 310 310 309 307 305 304 304 303 303 303 302 301 Gms. 20 10 10 8 8 7 6 4 3 3	Jeff Hostetler Rich Gannon Kerry Collins Marc Wilson Ken Stabler Rich Gannon Ken Stabler Jeff George Jim Plunkett Jeff George Rich Gannon Tom Flores 300-YARD PAS Name Rich Gannon Daryle Lamonica Jim Plunkett Ken Stabler Marc Wilson Kerry Collins Jeff Hostetler Cotton Davidson Jay Schroeder Jeff George

12-8-68 vs. Denver

12-18-88 vs. Seattle

11-11-02 at Denver

12-3-67 at San Diego | 87

10-24-99 vs. N.Y. Jets

10-24-04 vs. New Orleans

Kerry Collins	11-28-04 at Denver
Jeff Hostetler	9-18-94 at Denver
Cotton Davidson	10-16-64 vs. Boston
Marc Wilson	12-6-87 vs. Buffalo
Daryle Lamonica	12-17-67 vs. N.Y. Jets
Vince Evans	10-22-95 vs. Indianapolis
Rich Gannon	10-27-02 at Kansas City
Daryle Lamonica	11-30-69 at N.Y. Jets
Jeff Hostetler	10-8-95 vs. Seattle
Marc Wilson	10-21-84 at San Diego
Rich Gannon	10-13-02 at St. Louis
Kerry Collins	12-31-05 vs. N.Y. Giants
Rich Gannon	12-8-02 at San Diego
Jay Schroeder	10-2-88 vs. Cincinnati
Rich Gannon	1-2-00 at Kansas City
Jim Plunkett	12-18-83 vs. San Diego
Jim Plunkett	11-28-82 at Cincinnati
Jeff Hostetler	12-5-94 at San Diego
Jim Plunkett	12-18-82 vs. L.A. Rams
Marc Wilson	10-23-83 at Dallas
Dan Pastorini	9-7-80 at Kansas City
Daryle Lamonica	10-29-67 vs. San Diego
Cotton Davidson	9-15-63 vs. Buffalo
Marc Wilson	9-28-86 vs. San Diego
Daryle Lamonica	10-19-69 vs. Buffalo
Ken Stabler Jim Plunkett	10-22-73 at Denver
Rich Gannon	9-16-84 at Kansas City
Josh McCown	12-30-01 at Denver 9-9-07 vs. Detroit
Daryle Lamonica	11-17-68 vs. N.Y. Jets
Rich Gannon	11-18-01 vs. San Diego
Jeff Hostetler	1-2-94 vs. Denver
Jeff Hostetler	11-20-94 vs. New Orleans
Rich Gannon	10-8-00 at San Francisco
Kerry Collins	11-13-05 vs. Denver
Marc Wilson	
Marc Wilson Ken Stabler	10-7-84 vs. Seattle 9-10-78 at San Diego
Marc Wilson	10-7-84 vs. Seattle
Marc Wilson Ken Stabler	10-7-84 vs. Seattle 9-10-78 at San Diego
Marc Wilson Ken Stabler Rich Gannon Ken Stabler Jeff George	10-7-84 vs. Seattle 9-10-78 at San Diego 9-12-04 at Pittsburgh
Marc Wilson Ken Stabler Rich Gannon Ken Stabler	10-7-84 vs. Seattle 9-10-78 at San Diego 9-12-04 at Pittsburgh 10-28-73 at Baltimore
Marc Wilson Ken Stabler Rich Gannon Ken Stabler Jeff George	10-7-84 vs. Seattle 9-10-78 at San Diego 9-12-04 at Pittsburgh 10-28-73 at Baltimore 11-2-97 at Carolina
Marc Wilson Ken Stabler Rich Gannon Ken Stabler Jeff George Jim Plunkett	10-7-84 vs. Seattle 9-10-78 at San Diego 9-12-04 at Pittsburgh 10-28-73 at Baltimore 11-2-97 at Carolina 12-12-82 at Kansas City 9-12-85 at Kansas City 9-13-98 vs. N.Y. Giants
Marc Wilson Ken Stabler Rich Gannon Ken Stabler Jeff George Jim Plunkett Jim Plunkett	10-7-84 vs. Seattle 9-10-78 at San Diego 9-12-04 at Pittsburgh 10-28-73 at Baltimore 11-2-97 at Carolina 12-12-82 at Kansas City 9-12-85 at Kansas City
Marc Wilson Ken Stabler Rich Gannon Ken Stabler Jeff George Jim Plunkett Jim Plunkett Jeff George	10-7-84 vs. Seattle 9-10-78 at San Diego 9-12-04 at Pittsburgh 10-28-73 at Baltimore 11-2-97 at Carolina 12-12-82 at Kansas City 9-12-85 at Kansas City 9-13-98 vs. N.Y. Giants
Marc Wilson Ken Stabler Rich Gannon Ken Stabler Jeff George Jim Plunkett Jim Plunkett Jeff George Rich Gannon Tom Flores	10-7-84 vs. Seattle 9-10-78 at San Diego 9-12-04 at Pittsburgh 10-28-73 at Baltimore 11-2-97 at Carolina 12-12-82 at Kansas City 9-12-85 at Kansas City 9-13-98 vs. N.Y. Giants 12-2-01 vs. Arizona 10-16-66 at Kansas City
Marc Wilson Ken Stabler Rich Gannon Ken Stabler Jeff George Jim Plunkett Jim Plunkett Jeff George Rich Gannon Tom Flores	10-7-84 vs. Seattle 9-10-78 at San Diego 9-12-04 at Pittsburgh 10-28-73 at Baltimore 11-2-97 at Carolina 12-12-82 at Kansas City 9-12-85 at Kansas City 9-13-98 vs. N.Y. Giants 12-2-01 vs. Arizona 10-16-66 at Kansas City
Marc Wilson Ken Stabler Rich Gannon Ken Stabler Jeff George Jim Plunkett Jim Plunkett Jim Plunkett Jeff George Rich Gannon Tom Flores 300-YARD PAS Name	10-7-84 vs. Seattle 9-10-78 at San Diego 9-12-04 at Pittsburgh 10-28-73 at Baltimore 11-2-97 at Carolina 12-12-82 at Kansas City 9-12-85 at Kansas City 9-13-98 vs. N.Y. Giants 12-2-01 vs. Arizona 10-16-66 at Kansas City
Marc Wilson Ken Stabler Rich Gannon Ken Stabler Jeff George Jim Plunkett Jim Plunkett Jeff George Rich Gannon Tom Flores 300-YARD PAS Name Rich Gannon	10-7-84 vs. Seattle 9-10-78 at San Diego 9-12-04 at Pittsburgh 10-28-73 at Baltimore 11-2-97 at Carolina 12-12-82 at Kansas City 9-13-98 vs. N.Y. Giants 12-2-01 vs. Arizona 10-16-66 at Kansas City SSING GAMES Yrs. Played 1999-04
Marc Wilson Ken Stabler Rich Gannon Ken Stabler Jeff George Jim Plunkett Jim Plunkett Jeff George Rich Gannon Tom Flores 300-YARD PAS Name Rich Gannon Daryle Lamonica	10-7-84 vs. Seattle 9-10-78 at San Diego 9-12-04 at Pittsburgh 10-28-73 at Baltimore 11-2-97 at Carolina 12-12-82 at Kansas City 9-12-85 at Kansas City 9-13-98 vs. N.Y. Giants 12-2-01 vs. Arizona 10-16-66 at Kansas City SSING GAMES Yrs. Played 1999-04 1967-74
Marc Wilson Ken Stabler Rich Gannon Ken Stabler Jeff George Jim Plunkett Jim Plunkett Jim Plunkett Jeff George Rich Gannon Tom Flores 300-YARD PAS Name Rich Gannon Daryle Lamonica Jim Plunkett	10-7-84 vs. Seattle 9-10-78 at San Diego 9-12-04 at Pittsburgh 10-28-73 at Baltimore 11-2-97 at Carolina 12-12-82 at Kansas City 9-13-98 vs. N.Y. Giants 12-2-01 vs. Arizona 10-16-66 at Kansas City SING GAMES Yrs. Played 1999-04 1967-74 1978-86
Marc Wilson Ken Stabler Rich Gannon Ken Stabler Jeff George Jim Plunkett Jim Plunkett Jeff George Rich Gannon Tom Flores 300-YARD PAS Name Rich Gannon Daryle Lamonica Jim Plunkett Ken Stabler	10-7-84 vs. Seattle 9-10-78 at San Diego 9-12-04 at Pittsburgh 10-28-73 at Baltimore 11-2-97 at Carolina 12-12-82 at Kansas City 9-12-85 at Kansas City 9-13-98 vs. N.Y. Giants 12-2-01 vs. Arizona 10-16-66 at Kansas City SSING GAMES Yrs. Played 1999-04 1967-74 1978-86 1970-79
Marc Wilson Ken Stabler Rich Gannon Ken Stabler Jeff George Jim Plunkett Jim Plunkett Jim Plunkett Jeff George Rich Gannon Tom Flores 300-YARD PAS Name Rich Gannon Daryle Lamonica Jim Plunkett Ken Stabler Marc Wilson	10-7-84 vs. Seattle 9-10-78 at San Diego 9-12-04 at Pittsburgh 10-28-73 at Baltimore 11-2-97 at Carolina 12-12-82 at Kansas City 9-12-85 at Kansas City 9-13-98 vs. N.Y. Giants 12-2-01 vs. Arizona 10-16-66 at Kansas City SSING GAMES Yrs. Played 1999-04 1967-74 1978-86 1970-79 1980-87
Marc Wilson Ken Stabler Rich Gannon Ken Stabler Jeff George Jim Plunkett Jim Plunkett Jim Plunkett Jeff George Rich Gannon Tom Flores 300-YARD PAS Name Rich Gannon Daryle Lamonica Jim Plunkett Ken Stabler Marc Wilson	10-7-84 vs. Seattle 9-10-78 at San Diego 9-12-04 at Pittsburgh 10-28-73 at Baltimore 11-2-97 at Carolina 12-12-82 at Kansas City 9-13-98 vs. N.Y. Giants 12-2-01 vs. Arizona 10-16-66 at Kansas City SSING GAMES Yrs. Played 1999-04 1967-74 1978-86 1970-79 1980-87 2004-05
Marc Wilson Ken Stabler Rich Gannon Ken Stabler Jeff George Jim Plunkett Jim Plunkett Jim Plunkett Jeff George Rich Gannon Tom Flores 300-YARD PAS Name Rich Gannon Daryle Lamonica Jim Plunkett Ken Stabler Marc Wilson Kerry Collins Jeff Hostetler	10-7-84 vs. Seattle 9-10-78 at San Diego 9-12-04 at Pittsburgh 10-28-73 at Baltimore 11-2-97 at Carolina 12-12-82 at Kansas City 9-12-85 at Kansas City 9-13-96 vs. N.Y. Giants 12-2-01 vs. Arizona 10-16-66 at Kansas City SSING GAMES Yrs. Played 1999-04 1967-74 1978-86 1970-79 1980-87 2004-05 1993-95
Marc Wilson Ken Stabler Rich Gannon Ken Stabler Jeff George Jim Plunkett Jim Plunkett Jim Plunkett Jeff George Rich Gannon Tom Flores 300-YARD PAS Name Rich Gannon Daryle Lamonica Jim Plunkett Ken Stabler Marc Wilson Kerry Collins Jeff Hostetler Cotton Davidson	10-7-84 vs. Seattle 9-10-78 at San Diego 9-12-04 at Pittsburgh 10-28-73 at Baltimore 11-2-97 at Carolina 12-12-82 at Kansas City 9-12-85 at Kansas City 9-13-98 vs. N.Y. Giants 12-2-01 vs. Arizona 10-16-66 at Kansas City SSING GAMES Yrs. Played 1999-04 1967-74 1978-86 1970-79 1980-87 2004-05 1993-95 1962-69
Marc Wilson Ken Stabler Rich Gannon Ken Stabler Jeff George Jim Plunkett Jim Plunkett Jim Plunkett Jeff George Rich Gannon Tom Flores 300-YARD PAS Name Rich Gannon Daryle Lamonica Jim Plunkett Ken Stabler Marc Wilson Kerry Collins Jeff Hostetler Cotton Davidson Jay Schroeder	10-7-84 vs. Seattle 9-10-78 at San Diego 9-12-04 at Pittsburgh 10-28-73 at Baltimore 11-2-97 at Carolina 12-12-82 at Kansas City 9-13-98 vs. N.Y. Giants 12-2-01 vs. Arizona 10-16-66 at Kansas City SSING GAMES Yrs. Played 1999-04 1967-74 1978-86 1970-79 1980-87 2004-05 1993-95 1962-69 1988-92
Marc Wilson Ken Stabler Rich Gannon Ken Stabler Jeff George Jim Plunkett Jim Plunkett Jim Plunkett Jeff George Rich Gannon Tom Flores 300-YARD PAS Name Rich Gannon Daryle Lamonica Jim Plunkett Ken Stabler Marc Wilson Kerry Collins Jeff Hostetler Cotton Davidson Jay Schroeder Jeff George	10-7-84 vs. Seattle 9-10-78 at San Diego 9-12-04 at Pittsburgh 10-28-73 at Baltimore 11-2-97 at Carolina 12-12-82 at Kansas City 9-12-85 at Kansas City 9-13-98 vs. N.Y. Giants 12-2-01 vs. Arizona 10-16-66 at Kansas City SSING GAMES Yrs. Played 1999-04 1967-74 1978-86 1970-79 1980-87 2004-05 1993-95 1962-69 1988-92 1997-98
Marc Wilson Ken Stabler Rich Gannon Ken Stabler Jeff George Jim Plunkett Jim Plunkett Jim Plunkett Jeff George Rich Gannon Tom Flores 300-YARD PAS Name Rich Gannon Daryle Lamonica Jim Plunkett Ken Stabler Marc Wilson Kerry Collins Jeff Hostetler Cotton Davidson Jay Schroeder Jeff George Tom Flores	10-7-84 vs. Seattle 9-10-78 at San Diego 9-12-04 at Pittsburgh 10-28-73 at Baltimore 11-2-97 at Carolina 12-12-82 at Kansas City 9-13-98 vs. N.Y. Giants 12-2-01 vs. Arizona 10-16-66 at Kansas City SSING GAMES Yrs. Played 1999-04 1967-74 1978-86 1970-79 1980-87 2004-05 1993-95 1962-69 1988-92
Marc Wilson Ken Stabler Rich Gannon Ken Stabler Jeff George Jim Plunkett Jim Plunkett Jim Plunkett Jeff George Rich Gannon Tom Flores 300-YARD PAS Name Rich Gannon Daryle Lamonica Jim Plunkett Ken Stabler Marc Wilson Kerry Collins Jeff Hostetler Cotton Davidson Jay Schroeder Jeff George Tom Flores Dan Pastorini	10-7-84 vs. Seattle 9-10-78 at San Diego 9-12-04 at Pittsburgh 10-28-73 at Baltimore 11-2-97 at Carolina 12-12-82 at Kansas City 9-13-98 vs. N.Y. Giants 12-2-01 vs. Arizona 10-16-66 at Kansas City 5SING GAMES Yrs. Played 1999-04 1967-74 1978-86 1970-79 1980-87 2004-05 1993-95 1962-69 1988-92 1997-98 1996-66 1980
Marc Wilson Ken Stabler Rich Gannon Ken Stabler Jeff George Jim Plunkett Jim Plunkett Jim Plunkett Jeff George Rich Gannon Tom Flores 300-YARD PAS Name Rich Gannon Daryle Lamonica Jim Plunkett Ken Stabler Marc Wilson Kerry Collins Jeff Hostetler Cotton Davidson Jay Schroeder Jeff George Tom Flores	10-7-84 vs. Seattle 9-10-78 at San Diego 9-12-04 at Pittsburgh 10-28-73 at Baltimore 11-2-97 at Carolina 12-12-82 at Kansas City 9-12-85 at Kansas City 9-13-98 vs. N.Y. Giants 12-2-01 vs. Arizona 10-16-66 at Kansas City SSING GAMES Yrs. Played 1999-04 1967-74 1978-86 1970-79 1980-87 2004-05 1993-95 1962-69 1988-92 1997-98 1960-66
Marc Wilson Ken Stabler Rich Gannon Ken Stabler Jeff George Jim Plunkett Jim Plunkett Jim Plunkett Jeff George Rich Gannon Tom Flores 300-YARD PAS Name Rich Gannon Daryle Lamonica Jim Plunkett Ken Stabler Marc Wilson Kerry Collins Jeff Hostetler Cotton Davidson Jay Schroeder Jeff George Tom Flores Dan Pastorini Steve Beuerlein	10-7-84 vs. Seattle 9-10-78 at San Diego 9-12-04 at Pittsburgh 10-28-73 at Baltimore 11-2-97 at Carolina 12-12-82 at Kansas City 9-12-85 at Kansas City 9-13-98 vs. N.Y. Giants 12-2-01 vs. Arizona 10-16-66 at Kansas City SSING GAMES Yrs. Played 1999-04 1967-74 1978-86 1970-79 1980-87 2004-05 1993-95 1962-69 1988-92 1997-98 1960-66 1980 1988-90
Marc Wilson Ken Stabler Rich Gannon Ken Stabler Jeff George Jim Plunkett Jim Plunkett Jim Plunkett Jeff George Rich Gannon Tom Flores 300-YARD PAS Name Rich Gannon Daryle Lamonica Jim Plunkett Ken Stabler Marc Wilson Kerry Collins Jeff Hostetler Cotton Davidson Jay Schroeder Jeff George Tom Flores Dan Pastorini Steve Beuerlein Todd Marinovich	10-7-84 vs. Seattle 9-10-78 at San Diego 9-12-04 at Pittsburgh 10-28-73 at Baltimore 11-2-97 at Carolina 12-12-82 at Kansas City 9-12-85 at Kansas City 9-13-98 vs. N.Y. Giants 12-2-01 vs. Arizona 10-16-66 at Kansas City SSING GAMES Yrs. Played 1999-04 1967-74 1978-86 1970-79 1980-87 2004-05 1993-95 1962-69 1988-92 1997-98 1960-66 1980 1988-90 1988-90 1988-90 1998-90 1998-90 1998-90 1998-95 2007
Marc Wilson Ken Stabler Rich Gannon Ken Stabler Jeff George Jim Plunkett Jim Plunkett Jim Plunkett Jeff George Rich Gannon Tom Flores 300-YARD PAS Name Rich Gannon Daryle Lamonica Jim Plunkett Ken Stabler Marc Wilson Kerry Collins Jeff Hostetler Cotton Davidson Jay Schroeder Jeff George Tom Flores Dan Pastorini Steve Beuerlein Todd Marinovich Vince Evans Daunte Culpepper Josh McCown	10-7-84 vs. Seattle 9-10-78 at San Diego 9-12-04 at Pittsburgh 10-28-73 at Baltimore 11-2-97 at Carolina 12-12-82 at Kansas City 9-13-98 vs. N.Y. Giants 12-2-01 vs. Arizona 10-16-66 at Kansas City SSING GAMES Yrs. Played 1999-04 1967-74 1978-86 1970-79 1980-87 2004-05 1993-95 1962-69 1988-92 1997-98 1960-66 1980 1998-90 1991-92 1987-95
Marc Wilson Ken Stabler Rich Gannon Ken Stabler Jeff George Jim Plunkett Jim Plunkett Jim Plunkett Jeff George Rich Gannon Tom Flores 300-YARD PAS Name Rich Gannon Daryle Lamonica Jim Plunkett Ken Stabler Marc Wilson Kerry Collins Jeff Hostetler Cotton Davidson Jay Schroeder Jeff George Tom Flores Dan Pastorini Steve Beuerlein Todd Marinovich Vince Evans Daunte Culpepper	10-7-84 vs. Seattle 9-10-78 at San Diego 9-12-04 at Pittsburgh 10-28-73 at Baltimore 11-2-97 at Carolina 12-12-82 at Kansas City 9-12-85 at Kansas City 9-13-98 vs. N.Y. Giants 12-2-01 vs. Arizona 10-16-66 at Kansas City SSING GAMES Yrs. Played 1999-04 1967-74 1978-86 1970-79 1980-87 2004-05 1993-95 1962-69 1988-92 1997-98 1960-66 1980 1988-90 1988-90 1988-90 1998-90 1998-90 1998-90 1998-95 2007
Marc Wilson Ken Stabler Rich Gannon Ken Stabler Jeff George Jim Plunkett Jim Plunkett Jim Plunkett Jeff George Rich Gannon Tom Flores 300-YARD PAS Name Rich Gannon Daryle Lamonica Jim Plunkett Ken Stabler Marc Wilson Kerry Collins Jeff Hostetler Cotton Davidson Jay Schroeder Jeff George Tom Flores Dan Pastorini Steve Beuerlein Todd Marinovich Vince Evans Daunte Culpepper Josh McCown	10-7-84 vs. Seattle 9-10-78 at San Diego 9-12-04 at Pittsburgh 10-28-73 at Baltimore 11-2-97 at Carolina 12-12-82 at Kansas City 9-12-85 at Kansas City 9-13-98 vs. N.Y. Giants 12-2-01 vs. Arizona 10-16-66 at Kansas City SSING GAMES Yrs. Played 1999-04 1967-74 1978-86 1970-79 1980-87 2004-05 1993-95 1962-69 1988-92 1997-98 1960-66 1980 1988-90 1998-92 1987-95 2007 2007
Marc Wilson Ken Stabler Rich Gannon Ken Stabler Jeff George Jim Plunkett Jim Plunkett Jim Plunkett Jeff George Rich Gannon Tom Flores 300-YARD PAS Name Rich Gannon Daryle Lamonica Jim Plunkett Ken Stabler Marc Wilson Kerry Collins Jeff Hostetler Cotton Davidson Jay Schroeder Jeff George Tom Flores Dan Pastorini Steve Beuerlein Todd Marinovich Vince Evans Daunte Culpepper Josh McCown	10-7-84 vs. Seattle 9-10-78 at San Diego 9-12-04 at Pittsburgh 10-28-73 at Baltimore 11-2-97 at Carolina 12-12-82 at Kansas City 9-12-85 at Kansas City 9-13-98 vs. N.Y. Giants 12-2-01 vs. Arizona 10-16-66 at Kansas City SSING GAMES Yrs. Played 1999-04 1967-74 1978-86 1970-79 1980-87 2004-05 1993-95 1962-69 1988-92 1997-98 1960-66 1980 1988-90 1988-90 1988-90 1998-90 1998-90 1998-90 1998-95 2007

11-20-86 at San Diego

9-28-03 vs. San Diego

9-25-05 at Philadelphia

11-18-07 at Minnesota

12-5-04 vs. Kansas City

9-12-76 vs. Pittsburgh

12-16-79 vs. Seattle

12-2-02 vs. N.Y. Jets

11-24-02 at Arizona

11-28-04 at Denver

10-10-76 at San Diego

12-13-87 at Kansas City

9-9-01 at Kansas City

9-7-86 at Denver

9-21-68 at Miami

9-16-79 at Seattle

354

354

352

352

350

349

Daryle Lamonica

Jay Schroeder

Rich Gannon

Rich Gannon

Kerry Collins

Daryle Lamonica

RAIDERS IN PROFESSIONAL FOOTBALL HALL OF FAME



JIM OTTO

C Miami (Fla.)
15 Years Joined Raiders: AFL Draft, 1959

Inducted into Pro Football Hall of Fame on Aug. 2, 1980...The only All-League center the American Football League ever had (1960-69)...Chosen to Hall of Fame AFL All-Star Team of the Decade...Named the All-American Football Conference center for three more seasons, 1970-72...Started in 210 consecutive league games, most in Raiders history...Including preseason, postseason and all-star games, he played in 308 games as a Raider...Last of the original Raiders...Participated in nine AFL All-Star Games and in the first three AFC-NFC Pro Bowls...During his 15-year career, the Raiders won seven division championships and the AFL Championship in 1967...Twice winner of the Gorman Award (1968 and 1971) as "Player Who Best Exemplifies the Pride and Spirit of the Oakland Raiders"...Selected to AFL-NFL 25-year All-Star Team...Third AFL player inducted into Hall of Fame...Elected to the Hall of Fame in his first year of eligibility...Rejoined Raiders front office in special projects in 1995.

GEORGE BLANDA QB-K Kentucky 26 Years Joined Raiders: Trade, Houston, 1967

Inducted into Pro Football Hall of Fame on Aug. 1, 1981...The only player to celebrate a Silver Anniversary in pro football, ending his NFL career in 1975 with an all-time high 26 seasons...Set an NFL record with 2,002 points...Completed 1,911 passes in career for 26,920 yards and threw for 236 touchdowns...Played in 224 straight games, 340 overall...Raiders all-time scoring leader with 863 points...Led NFL eight times in extra points scored in a season, including 64 in 1961...Missed only 16 of 959 extra point attempts in 26 years...Kicked 335 field goals, including nine of 50 yards or more...Named 1970 Player of the Year for quarterbacking and kicking feats...Winner of 1970 Gorman Award as "Player Who Best Exemplifies the Pride and Spirit of the Oakland Raiders"...Set Raider single-season scoring record with 117 points in 1968...Played in 11 championship games, seven with Raiders...Played on three AFL Championship teams, one with Oakland and two with Houston...Named to AFL-NFL 25-year All-Star Team...Chosen for the Hall of Fame in his first year of eligibility.

WILLIE BROWN CB Grambling 16 Years Joined Raiders: Trade, Denver, 1967

Inducted into Pro Football Hall of Fame on July 28, 1984...Shares Raider all-time lead in interceptions with 39...All-Pro seven times, played in five AFL All-Star Games and four NFL Pro Bowls...Named to All-Time AFL team at cornerback in 1969...Played in three AFL and six AFC Championship Games with Raiders, plus Super Bowls II and XI...Set Super Bowl record with 75-yard interception return for touchdown against Minnesota in Super Bowl XI...Had two other postseason interception returns for touchdowns — against Miami in 1970 and Pittsburgh in 1973...Intercepted at least one pass for NFL-record 16 straight seasons...Intercepted 54

passes in career, with 472 return yards, two touchdowns in league play...Tied NFL record with four interceptions against N.Y. Jets on November 15, 1964...Played in 205 games...MVP in 1965 AFL All-Star Game...Winner of 1968 Gorman Award as "Player Who Best Exemplifies the Pride and Spirit of the Oakland Raiders"...Raiders defensive captain for 10 years...Selected to AFL-NFL 25-year All-Star team...Chosen to the Hall of Fame in first year of eligibility...Originally signed as free agent by Houston Oilers, played four seasons with Denver Broncos...Served as Raiders defensive backfield coach from 1979-88...Head football coach at Long Beach State in 1991 and at L.A. Jordan High School in 1994...Inducted to Louisiana Sports Hall of Fame in 1992 and into Mississippi Sports Hall of Fame in 1994...Rejoined Raiders in 1995 as Director of Squad Development and returned to on-field coaching, tutoring Raider cornerbacks.

GENE UPSHAW

G Texas A&I

15 Years Joined Raiders: 1st round draft choice, 1967

Inducted into Pro Football Hall of Fame on Aug. 8, 1987...All-Pro or All-Conference eight times, played in six Pro Bowls and one AFL All-Star Game...Games played (217) is second-most in team history...Missed only one league game in career...207 consecutive league games and starts are both second on Raider list...First player in NFL history to participate in Super Bowls in three different decades (after 1967,1976 and 1980 seasons)...Holds Raider all-time record with 24 playoff game starts...Offensive team captain for nine years (1973-81)...Only second guard inducted into Pro Football Hall of Fame...During 15-year active pro career, the Raiders made 11 playoff appearances, won eight division titles, one AFL Championship, two AFC titles and two World Championships of Professional Football...Named to AFL-NFL 25-year All-Star, NFL 75th Anniversary All-Time and All-Monday Night Teams...Chosen to the Hall of Fame in first year of eligibility...Currently Executive Director of NFL Players Association.

FRED BILETNIKOFF WR Florida State 14 Years Joined Raiders: 2nd round draft choice, 1965

Inducted into Pro Football Hall of Fame on July 30, 1988...No. 2 all-time in history of Silver and Black with 598 career catches...Ranked fourth on the NFL all-time receiving list at time of retirement...Also No. 2 among all-time Raiders in receiving yards (8,974) and receiving touchdowns (76)...Also caught 70 passes for 1,167 yards and 10 touchdowns in postseason games, ranking second on all-time NFL list upon retirement...Played in three AFL title games, five AFC Championships and Super Bowls II and XI...MVP in Super Bowl XI with four catches for 79 yards...Held NFL record of 10 straight seasons with 40 or more receptions (1967-76)...Raiders leading receiver for six consecutive seasons (1968-73)...Led NFL in receiving with 61 catches in 1971, then led AFC in 1972 with 58...All-AFL in 1969, All-AFC in 1970, 1972 and 1973...Played in two AFL All-Star Games and four Pro Bowls...Played in 190 games in 14 seasons...Had 21, 100-yard receiving games...Had four, 100-yard receiving games in playoffs...Never played in a losing season with the Raiders...Originally selected in the second round of the 1965 AFL Draft after record-setting collegiate career at Florida State...Named to Walter Camp All-Century Team...Rejoined Raiders as wide receivers coach in 1989...Award in his name goes to nation's top collegiate wide receiver...Was Raiders wide receivers coach from 1989-94, handled quality control from 1995-96 and returned to coach receivers in 1997 until retiring from coaching following the 2006 season.

ART SHELL

T Maryland-Eastern Shore 15 Years Joined Raiders: 3rd round draft choice, 1968

Inducted into Pro Football Hall of Fame on Aug. 5. 1989...All-American Football Conference selection six straight years from 1973-78...All-Pro in 1973, 1974 and 1977...Played in 207 league games, fourth-highest in history of Silver and Black...Selected to play in eight Pro Bowls, second-most of any Raider player, during career which spanned three decades...Played in 23 postseason contests, including eight AFL-AFC Championships and Raider victories in Super Bowls XI and XV...Credited with near-perfect performance in Raiders Super Bowl XI victory over Minnesota, limiting Vikings highly regarded defensive end Jim Marshall to no tackles, sacks or assists during 32-14 win...Played in first 156 games before missing five games due to preseason injury...Launched another streak of 51 straight games...Named to NFL All-Monday Night Team...Originally selected in third round of the 1968 AFL draft after stellar career as a two-way lineman at Maryland State-Eastern Shore...Raiders offensive line coach after retiring as a player in 1982 until 1988, when he became head coach of the Silver and Black...Served as head coach of the Raiders until 1994 and re-ioined the Silver and Black as head coach in 2006...Also served as NFL assistant with Kansas City and Atlanta and was the NFL's Senior Vice President for Football Operations and Development.

TED HENDRICKS LB Miami (Fla.) 15 Years Joined Raiders: Free Agent, 1975

Inducted into Pro Football Hall of Fame on Aug. 4, 1990...Played in every game during his 15 NFL seasons, including nine with Silver and Black...Played in 131 consecutive league games with Raiders, 215 in career, most by any linebacker in NFL history...Member of all three Raider teams that won the World Championship of Professional Football (1976, 1980 and 1983 teams)...Intercepted 26 passes for 332 yards and one touchdown while recovering 16 opponents fumbles...Shares NFL record for most safeties in pro career with four...Also shares postseason NFL record for most opponent's fumbles recovered in career with four...Scored three touchdowns in career — on a fumble recovery, interception return and return of blocked punt...Named All-AFC seven times, All-NFC once and played in eight AFC-NFC Pro Bowls...Second round pick in the 1969 draft by Baltimore Colts...Was a member of Baltimore's Super Bowl V Championship team...Played for Colts before being traded to Green Bay in 1974, then joined Raiders as free agent in 1975...Three-time All-America linebacker/defensive end at the University of Miami...Named to the NFL 75th Anniversary All-Time team in 1994.

AL DAVIS Scout, Assistant Coach, Head Coach, League Commissioner, Owner Joined Raiders: 1963

Inducted into Pro Football Hall of Fame on Aug. 1, 1992...Went from assistant coach of the Los Angeles, now San Diego Chargers, to head coach and general manager of the Raiders, to Commissioner of the American Football League and to principal owner and chief executive officer of the Raiders, transforming the failing franchise into pro football's winningest team...In first season in Oakland, team went 10-4 in 1963 with Davis being named Coach of the Year by AP, UPI, Sports Illustrated, Sporting News and his fellow coaches...Became the first sports figure ever honored by the Chamber of Commerce as Oakland's Young Man of the Year...In 1966, became Commissioner of the AFL at 36 and was acclaimed nationally as the driving force who

brought on the historic merger between the NFL and AFL...He played a vital role in the development of the game as a participant in the prestigious NFL Competition Committee and the NFL Owners Executive Committee...Has been chosen by a record eight Pro Football Hall of Fame inductees to present them at the Canton, Ohio ceremony — Lance Alworth, Jim Otto, George Blanda, Willie Brown, Gene Upshaw. Fred Biletnikoff. Art Shell and Ted Hendricks...Became the first recipient of the NFL Players Association's Retired Players Award of Excellence "for his contributions to the men who played the game" in 1991...As a member of the Executive Committee of the NFL Management Council, Davis was a major factor in achieving a collective bargaining agreement with the players...Was offensive end coach of the Los Angeles Chargers from 1960-62, before being named Raiders head coach/general manager at age 33...He attended Wittenberg College and Syracuse, earning a degree in English while playing football, basketball and baseball in 1950...Named line coach at Adelphi College in New York...His innovative technical football articles published in the leading coaching magazines gained him wide acclaim...Went into the U.S. Army, being assigned as head football coach at Ft. Belvoir, Va....There he molded a national power service team and capped one season by defeating Marvland, national collegiate football champions, in a squad game...On the staff of the Baltimore Colts in 1954, at age 24, concentrating on player personnel...During 1955-56. served as line coach and chief recruiter at The Citadel...Then spent three years at USC as line coach and in 1959, was also defensive coordinator.

MIKE HAYNES

CB Arizona State 14 Years Joined Raiders: Trade, New England, 1983

Inducted into Pro Football Hall of Fame on July 26, 1997...Made nine Pro Bowl appearances in pro career...Credited with 46 career interceptions while playing with the Raiders and New England...Totaled 688 yards in interception returns and returned two interceptions for touchdowns in pro career...Tied for Raiders lead with three interceptions in 1988...Played in 43 consecutive games with Raiders before missing action in mid-season in 1986...Led league in return yards in 1984 with 220 yards on six interception returns, including single longest interception return of 97 yards at Miami...Had 13 career interceptions as a Raider...Joined Raiders in midseason 1983, played in final five league games plus three playoff wins...Had interception as Raiders downed Redskins in Super Bowl XVIII...Came to Raiders in trade with New England...Played out option with Patriots in 1982, completing seven seasons with New England...Made 58 consecutive starts with Patriots from 1976-79...Patriots top interceptor from 1976-78...New England's all-time punt return leader with 1,159 yards on 111 returns, a 10.4-yard average...Had two punt return touchdowns as a rookie in 1976, with runs of 89 and 62 yards...Also blocked and returned a field goal attempt for 65-yard touchdown in 1980...Fifth player and first defensive back taken in 1976 draft by New England...AFC Rookie of Year...All-Pro in 1978, 1982, 1984 and 1985 and All-Conference eight times...Named to NFL All-Time Team...All-America defensive back as junior and senior at Arizona State...Named MVP in 1976 Japan Bowl and 1973 Fiesta Bowl...Two-year letterman in track, winning conference long jump title one year and runner-up the other...Now is the NFL's Vice President of Player and Employee Development.

ERIC DICKERSON

RB Southern Methodist 14 Years Joined Raiders: Trade, Indianapolis, 1992

Inducted into Pro Football Hall of Fame on Aug. 7, 1999...Played 11 National Football League seasons and made six Pro Bowl appearances in pro career...Began NFL career as first round pick, second selection overall, by L.A. Rams in 1983...Also

played for Indianapolis Colts (1987-91), Raiders (1992) and Atlanta Falcons (1993)...Led Raiders in rushing in 1992 with 729 yards...Played 11 seasons, 146 games...All-America, one of the best college runners in NCAA history...Rushed for 4,450 yards in four seasons at SMU...Holds NFL rookie-season records for most rushing attempts — 390; most yards rushing — 1,808; most touchdowns rushing — 18...Set NFL records for rushing yards in a season — 2,105; 100-yard rushing performances — 12; and combined yards from scrimmage — 2,244 in 1984...Retired from NFL ranked third in career rushing yardage — 13,259...Gained a playoff-record 248 yards rushing in 1985 NFC Divisional Playoff Game...In 1987, traded from Rams to Colts in blockbuster deal that also involved the Bills...Recorded a then-record seven consecutive seasons with 1,000 yards rushing...Named NFL Player of the Year, 1984; NFL Offensive Player of the Year, 1986...All-Pro 1983, 1984, 1986, 1987 and 1988...All-NFC 1983, 1984 and 1986...All-AFC 1987 and 1988...Born in Sealy, Texas.

HOWIE LONG DE-DT Villanova 13 Years Joined Raiders: 2nd round draft choice, 1981

Inducted into Pro Football Hall of Fame on July 29, 2000...Played 13 National Football League seasons, all with the Raiders, and made eight Pro Bowl appearances in pro career...Moved into starting role with the Raiders beginning in the fifth game of the strike-shortened 1982 season...Just the second Raider defensive lineman to make a Pro Bowl...First or second team All-Pro choice in 1983, 1984, 1985, 1986 and 1989, was also named All-AFC four times...In 1985, posted 10 sacks, with at least one in eight games and was selected as Raider Lineman's Club Defensive Lineman of the Year by his teammates...Although he missed much of the 1988 season due to injury, he still managed to record three sacks and intercept the first pass of his career, which he returned 73 yards in a game against Houston...Member of the NFL's All-Decade team of the 1980s, recorded 84 career sacks, not including 7.5 sacks in 1981 before the sack was an official NFL stat...Raiders second round pick in 1981 NFL Draft and the 48th player selected overall...Four-year letterman at Villanova and MVP in the 1980 Blue-Gray Game...Is a studio host for NFL pregame show on FOX.

RONNIE LOTT DB Southern California 14 Years Joined Raiders: Free Agent, 1991

Inducted into Pro Football Hall of Fame on July 29, 2000...Played 14 National Football League seasons — including two with the Raiders — and made 10 Pro Bowl appearances in pro career at three positions — cornerback, free safety and strong safety...Named All-Pro eight times, All-NFC six times, and All-AFC once, selected to play in 10 Pro Bowls and was named to the NFL's 75th Anniversary Team...In his first NFL season, led a young secondary that helped the 49ers to win Super Bowl XVI...Became the second rookie in NFL history to return three interceptions for touchdowns and finished second to Lawrence Taylor for Rookie of the Year honors...Used at both left and right cornerback positions and as a free and strong safety during his 14-year career...In 1986, played 14 games at the free safety position before an injury sidelined him for the final two games of the season...Still led the league with a career-most 10 interceptions, recorded 77 tackles, three forced fumbles and two sacks...During his career with the 49ers (1981-90), Los Angeles Raiders (1991-92) and the New York Jets (1993-94), recorded 63 career interceptions and twice led the league...Surpassed the 1,000-career tackle mark in 1993 and had five seasons of at least 100 tackles...In his 10 seasons with the 49ers, San Francisco won eight NFC Western Division titles and four Super Bowls...In 20 playoff contests (all starts), he recorded nine interceptions, 89 tackles, one forced fumble, one fumble recovery and two touchdowns...San Francisco 49ers first round draft pick and the eighth player chosen overall in the 1981 NFL Draft following All-American college career at Southern California.

DAVE CASPER

TE Notre Dame

10 Years Joined Raiders: 2nd round draft choice, 1974

Inducted into Pro Football Hall of Fame on Aug. 3, 2002...Played 11 seasons in the NFL, seven-and-a-half with the Raiders...During that time, named All-Pro and All-AFC four times and was selected to play in four Pro Bowls...Traded to the Houston Oilers for a first round and two second round draft picks midway through 1980 season, finished the season with 56 receptions and was named to his fifth Pro Bowl...In 1984, after a brief stint with the Minnesota Vikings, returned to the Raiders, finishing his career with 378 receptions for 5,216 yards and 52 touchdowns...Outstanding play contributed to Raiders success and 32-14 victory over Vikings in Super Bowl XI...Outstanding blocker as well as receiver. . . Caught the game winning 10-yard touchdown pass in 1977 double-overtime AFC playoff game. . . The catch is referred to as "Ghost to the Post," in reference to his 42-yard reception that set up the tying field goal at the end of regulation...All-America as an offensive tackle in 1972 and an All-America tight end in 1973 at Notre Dame...Second round pick by the Raiders in the 1974 NFL Draft... "The Ghost" is now a Bay Area insurance executive.

MARCUS ALLEN

RB Southern California 16 Years Joined Raiders: 1st round draft choice, 1982

Inducted into Pro Football Hall of Fame on Aug. 3, 2003...The 10th player selected in the 1982 NFL Draft...Played 16 NFL seasons, including 11 with the Los Angeles Raiders...Gained 12,243 yards rushing, 5,411 yards receiving and scored 145 touchdowns...1981 Heisman Trophy winner while at Southern California and NFL Rookie of the Year in 1982...During his 11 seasons with the Raiders, named to the Pro Bowl five times and added a sixth appearance in 1994, as a member of the Kansas City Chiefs...Was the Raiders leading rusher seven consecutive years...Led the Raiders in receptions with 51 in 1987...Named MVP in Super Bowl XVIII when the Raiders defeated the Washington Redskins 38-9 after rushing for 191 yards and scored two touchdowns, one a Super Bowl record 74-yarder...In 1985, named NFL MVP after leading the league with 1,759 rushing yards on 380 carries for a 4.6 yards per carry average and 11 touchdowns...Also caught 67 passes for 555 yards and scored an additional three touchdowns...In 1995, made NFL history when he became the first player in league history to rush for over 10,000 yards and catch passes for 5,000 more...Completed 12-of-27 passes for 282 yards and six touchdowns during his career...In 15 career playoff games, carried the ball 267 times for 1,347 yards and 11 touchdowns, averaging 5.0 yards per carry...Also added 52 catches for 522 yards and two receiving touchdowns...At the time of his retirement following the 1997 season, held the single-season record for most rushing and receiving yards combined (2,314), second in consecutive 100-yard games and was third in career-combined yardage.

JAMES LOFTON

WR Stanford

16 Years Joined Raiders: Trade, Green Bay, 1987

Inducted into Pro Football Hall of Fame on Aug. 3, 2003...Traded to the Raiders in 1987 and played two seasons for the Silver and Black...Later spent four seasons with the Buffalo Bills and also played for the L.A. Rams and Philadelphia Eagles in final NFL season...Entered NFL as No. 1 draft pick of Green Bay in 1978 and spent

eight seasons with Packers...In 16 seasons, caught 764 passes for 14,004 yards—an 18.3-yard average per catch...Recorded more than 50 catches in a season nine times...His 14,004 career-reception yardage mark was an NFL best at the time of his retirement, while his 43 games with 100 or more yards receiving ranked third...First NFL player to score a touchdown in 1970s, 1980s and 1990s...Named All-Pro four times, All-NFC three times and selected to play in eight Pro Bowls...In 1991, at age 35, became the oldest player in league history to record 1,000 receiving yards in a season and recorded a career-best 220 receiving yards in a game against the Cincinnati Bengals...In 13 playoff game appearances, caught 41 passes for 759 yards and eight touchdowns, including a seven-reception game in Super Bowl XXVI...In three of those playoff games, recorded 100-yard plus performances...Won NCAA long jump title as a senior at Stanford...In his first year coaching wide receivers for the Raiders as serving the same capacity for San Diego.

BOB BROWN

T 10 Years Nebraska Joined Raiders: Trade, L.A. Rams, 1971

Inducted into Pro Football Hall of Fame on Aug. 8, 2004...Played 10 pro seasons, his final three with the Raiders...First round draft pick (second overall) in the 1964 draft by the Philadelphia Eagles...Named first team All-NFL seven times...Earned NFL/NFC Offensive Lineman of the Year three times...Elected to six Pro Bowls — three with Eagles, two with Rams, and one with Raiders...Named to the NFL's All-Decade team of the 1960s...All-NFL seven of his 10 seasons with the Philadelphia Eagles (1964-68), L.A. Rams (1969-70) and Oakland Raiders (1971-73)...Two of the three years he did not make the All-NFL team, he was named second team All-NFL...In 1969, after five consecutive all-league seasons with the Eagles, was traded to Los Angeles and that year the Rams offensive line set an NFL record for protecting the passer...Voted college football's Lineman of the Year in 1963 by the Washington, D.C. Touchdown Club...All-America guard at Nebraska, was also drafted in the first round in 1964 by the Denver Broncos of the then-rival American Football League.

JOHN MADDEN Head Coach Cal Poly, San Luis Obispo Joined Raiders: 1967

Inducted into Pro Football Hall of Fame on Aug. 5, 2006...Assistant Coach with Allan Hancock College, 1960-61; Head Coach with Allan Hancock College, 1962-63; Assistant Coach with San Diego State, 1964-66; Assistant Coach with The Oakland Raiders, 1967-68; Head Coach with the Raiders, 1969-78...Regular season record: 103-32-7...Postseason record: 9-7...Overall record: 112-39-7...His .759 winning percentage during regular season ranks highest among coaches with 100 career victories...One of the youngest head coaches in history when Raiders hired him in 1969 at age 32...AFL Coach of the Year, 1969...Under Madden, Oakland never suffered losing record...Led Raiders to Super Bowl XI...Team won 17 straight games between 1976-77 seasons, one short of NFL record at the time....Lead pro football analyst for NBC after also holding the same position for ABC's "Monday Night Football," Fox and CBS.

RAIDERS ALL-LEAGUE PERFORMERS

1960—Center Jim Otto

1961—Center Jim Otto

1962—Center Jim Otto, defensive back Fred Williamson.

1963—Center Jim Otto, wide receiver Art Powell, running back Clem Daniels, defensive back Fred Williamson.

1964—Center Jim Otto, wide receiver Art Powell.

1965—Center Jim Otto, wide receiver Art Powell, defensive back Dave Grayson.

1966—Center Jim Otto, guard Wayne Hawkins, defensive back Kent McCloughan.

1967—Center Jim Otto, guard Gene Upshaw, tackle Harry Schuh, tight end Billy Cannon, quarterback Daryle Lamonica, running back Hewritt Dixon, defensive end Ben Davidson, defensive tackle Tom Keating, linebacker Dan Conners, defensive back Kent McCloughan.

1968 —Center Jim Otto, guard Gene Upshaw, running back Hewritt Dixon, defensive tackle Dan Birdwell, linebacker Dan Conners, defensive backs Willie Brown, Dave Grayson.

1969—Center Jim Otto, guard Gene Upshaw, tackle Harry Schuh, wide receivers Fred Biletnikoff, Warren Wells, quarterback Daryle Lamonica, defensive backs Willie Brown, Dave Grayson, linebacker Dan Conners, defensive tackle Tom Keating.

1970—ALL PRO: Center Jim Otto, guard Gene Upshaw, cornerback Willie Brown, wide receiver Fred Biletnikoff. **ALL CONFERENCE:** Otto, Upshaw, Brown, Biletnikoff, quarterback Daryle Lamonica, running back Hewritt Dixon, wide receiver Warren Wells, defensive tackle Tom Keating, tackle Harry Schuh.

1971—ALL PRO: Center Jim Otto, cornerback Willie Brown, tackle Bob Brown. **ALL CONFERENCE:** Otto, W. Brown, B. Brown, tight end Raymond Chester, guard Gene Upshaw, kick return specialist Clarence Davis.

1972—ALL PRO: Wide receiver Fred Biletnikoff, tackle Bob Brown, guard Gene Upshaw, cornerback Willie Brown. **ALL CONFERENCE:** Biletnikoff, B. Brown, Upshaw, W. Brown, center Jim Otto, tight end Raymond Chester.

1973 —ALL PRO: Tackle Art Shell, cornerback Willie Brown, punter Ray Guy. ALL CONFERENCE: Shell, W. Brown, Guy, wide receiver Fred Biletnikoff, quarterback Ken Stabler. 1974—ALL PRO: Wide receiver Cliff Branch, tackle Art Shell, guard Gene Upshaw, quarterback Ken Stabler, punter Ray Guy. ALL CONFERENCE: Branch, Shell, Upshaw, Stabler, Guy, defensive tackle Otis Sistrunk, linebacker Phil Villapiano, safety Jack Tatum.

1975—ALL PRO: Wide receiver Cliff Branch, punter Ray Guy. **ALL CONFERENCE:** Branch, Guy, tackle Art Shell, linebacker Phil Villapiano, safety Jack Tatum.

1976—ALL PRO: Wide receiver Cliff Branch, tight end Dave Casper, punter Ray Guy. **ALL CONFERENCE:** Branch, Casper, Guy, linebacker Ted Hendricks, tackle Art Shell.

1977—ALL PRO: Wide receiver Cliff Branch, tight end Dave Casper, punter Ray Guy, tackle Art Shell, guard Gene Upshaw. **ALL CONFERENCE:** Casper, Branch, Guy, Shell, Upshaw, kicker Errol Mann, safety Jack Tatum.

1978—ALL PRO: Tight end Dave Casper, punter Ray Guy. ALL CONFERENCE: Casper, Guy, tackle Art Shell.

1979—ALL PRO: Tight ends Dave Casper, Ray Chester. **ALL CONFERENCE:** Casper, Chester.

1980—ALL PRO: Cornerback Lester Hayes, linebacker Ted Hendricks. ALL CONFERENCE: Hayes. Hendricks. punter Ray Guv.

1981—ALL PRO: Cornerback Lester Hayes. **ALL CONFERENCE:** Hayes, linebackers Ted Hendricks and Rod Martin.

1982—ALL PRO: Running back Marcus Allen, cornerback Lester Hayes, linebacker Ted Hendricks, linebacker Rod Martin. **ALL CONFERENCE:** Allen, Hayes, Hendricks, Martin.

1983—ALL PRO: Tight end Todd Christensen, defensive end Howie Long, linebacker Rod Martin. **ALL CONFERENCE:** Christensen, Long, Martin, cornerback Lester Hayes.

1984—ALL PRO: Tight end Todd Christensen, defensive end Howie Long, linebacker Rod Martin, cornerbacks Mike Haynes and Lester Hayes. **ALL CONFERENCE:** Long, Martin, Haynes, running back Marcus Allen, tackle Henry Lawrence.

1985—ALL PRO: Running back Marcus Allen, tight end Todd Christensen, defensive end Howie Long, cornerback Mike Haynes. **ALL CONFERENCE:** Allen, Christensen, Long, Haynes, linebacker Matt Millen.

1986—ALL PRO: Tight end Todd Christensen, middle guard Bill Pickel, defensive end Howie Long. **ALL CONFERENCE:** Christensen, Pickel, Long, safety Vann McElroy.

1987—ALL CONFERENCE: Tight end Todd Christensen, safety Vann McElroy.

1988—ALL PRO: Kick returner Tim Brown. ALL CONFERENCE: Defensive end Greg Townsend.

1989—ALL CONFERENCE: Running back Bo Jackson, defensive end Greg Townsend.
1990—ALL PRO: Guard Steve Wisniewski, defensive end Greg Townsend. ALL CONFERENCE: Townsend, Wisniewski.

1991—ALL PRO: Punter Jeff Gossett, kicker Jeff Jaeger, safety Ronnie Lott, guard Steve Wisniewski, defensive end Greg Townsend, center Don Mosebar, kick returner Tim Brown.

ALL CONFERENCE: Brown, Jaeger, Lott, Townsend, Wisniewski.

1992—ALL PRO: Guard Steve Wisniewski, cornerback Terry McDaniel. ALL CONFER-ENCE: McDaniel. Wisniewski.

1993—ALL PRO: Guard Steve Wisniewski, defensive end Anthony Smith, kick returner Raghib Ismail. **ALL CONFERENCE:** Cornerback Terry McDaniel, Wisniewski, Ismail, wide receiver Tim Brown, defensive end Howie Long.

1994—ALL PRO: Cornerback Terry McDaniel, defensive tackle Chester McGlockton, guard Steve Wisniewski. **ALL CONFERENCE:** Wide receiver Tim Brown, McDaniel, McGlockton, Wisniewski.

1995—ALL PRO: Cornerback Terry McDaniel, defensive tackle Chester McGlockton, guard Steve Wisniewski. **ALL CONFERENCE:** Wide receiver Tim Brown, McDaniel, McGlockton, defensive end Pat Swilling, Wisniewski.

1996—ALL PRO: Cornerback Terry McDaniel, defensive tackle Chester McGlockton, guard Steve Wisniewski, ALL CONFERENCE: Wide receiver Tim Brown, McGlockton, Wisniewski.

1997—ALL PRO: Wide receiver Tim Brown; defensive tackle Chester McGlockton, guard Steve Wisniewski, ALL CONFERENCE: Brown, McGlockton, Wisniewski.

1998—ALL PRO: Defensive tackle Darrell Russell, ALL CONFERENCE: Russell,

1999—ALL PRO: Defensive tackle Darrell Russell, cornerback Charles Woodson. ALL CONFERENCE: Russell, Woodson, center Barret Robbins, wide receiver Tim Brown, linebacker Greg Biekert.

2000—ALL PRO: Quarterback Rich Gannon, punter Shane Lechler, guard Steve Wisniewski, cornerback Charles Woodson, linebacker Willliam Thomas, tackle Lincoln Kennedy. **ALL CONFERENCE:** Gannon, Wisniewski, Woodson.

2001—ALL PRO: Quarterback Rich Gannon, tackle Lincoln Kennedy, punter Shane Lechler, cornerback Charles Woodson. **ALL CONFERENCE:** Gannon, Lechler, Woodson.

2002 — **ALL PRO:** Defensive tackle Rod Coleman, quarterback Rich Gannon, tackle Lincoln Kennedy, defensive tackle John Parrella, wide receiver Jerry Rice, center Barret Robbins, safety Rod Woodson. **ALL CONFERENCE:** Gannon, Kennedy, Woodson.

2003 — ALL PRO: Punter Shane Lechler.

2004 — ALL PRO: Punter Shane Lechler.

2005 — ALL PRO: Defensive end Derrick Burgess. ALL CONFERENCE: Burgess.

2006 — ALL PRO: Cornerback Nnamdi Asomugha.

2007 — ALL PRO: Punter Shane Lechler. ALL CONFERENCE: Lechler.

RAIDERS IN THE PRO BOWL

Marcus Allen	DD	5	(1000 04 05 06* 07)
Fred Biletnikoff			
Cliff Branch			
Bob Brown	.1	1	(1971^)
			(1988,91,93,94,95,96,97,99,01)
Willie Brown	.CB	4	(1970,71,72,73)
Derrick Burgess			
Dave Casper			
Raymond Chester			
Todd Christensen	.TE	5	(1983,84,85,86,87)
Dave Dalby	.C	1	(1977)
Hewritt Dixon	.RB	1	(1970)
Rich Gannon	.QB	4	(1999,00,01,02)
Kevin Gogan	.G	1	(1994)
Jeff Gossett	.P	1	(1991)
Bay Guy	Р	7	(1973,74,75,76,77,78,80)
Lester Hayes			
Mike Haynes			
Ted Hendricks			
Ethan Horton			
Jeff Hostetler	.QB	1	(1994)
Mary Hubbard			
Bo Jackson			
Jeff Jaeger	.K	1	(1991)
Lincoln Kennedy			
Kenny King	.RB	1	(1980*)
Daryle Lamonica	.QB	2	(1970,72)
Henry Lawrence	.T	2	(1983,84)
Shane Lechler	.P	3	(2001,04, 07)
Howie Long	.DE	8	(1983,84,85,86,87,89,92,93)
Ronnie Lott			
Rod Martin			
Terry McDaniel			
Vann McElroy	S	2	(1983 84)
Chester McGlockton	DT	4	(1994 95 96 97)
Matt Millen			
Max Montoya			
Don Mosebar			
Jim Otto			(1966,90,91)
Greg Pruitt	.U	3	(1970,71,72)
Jerry Rice			
Barret Robbins	.C	1	(2002*)
Darrell Russell			
Harry Schuh	.T	1	(1970)
Art Shell	.T	8	(1972,73,74,75,76,77,78,80)
Otis Sistrunk	.DT	1	(1974)
Ken Stabler	.QB	4	(1973,74,76*,77)
Jack Tatum	.S	3	(1973,74,75*)
Greg Townsend			
Gene Upshaw			
Mark van Eeghen			
Phil Villapiano	I B	4	(1973 74 75 76)
Warren Wells	W/R		(1970)
Stave Wieniowski	G	Ω	(1990,91,92*,93,94*,95,97,00)
Charles Woodson	CB		(1990,91,92 ,93,94 ,93,97,00) - (1998,99,00,01)
Rod Woodson			
	.ა	1	(∠∪∪∠)
*Selected but did not play			

^{*}Selected but did not play

COACH OF THE YEAR

Another tribute to the unparalleled success of the Raider organization is the selection of five head coaches as "Coach of the Year."

Al Davis1963
John Rauch1967
John Madden
Tom Flores
Art Shell

RAIDERS IN AFL ALL-STAR GAME

George Atkinson	CB	2	(1968,69)
Fred Biletnikoff	WR	2	(1967,69)
Dan Birdwell	DT	1	(1968)
George Blanda	K	1	(1967)
Willie Brown	CB	3	(1967,68,69)
Billy Cannon	TE	1	(1969)
Dan Conners	LB	3	(1966,67,68)
Dave Costa	DT	1	(1963)
Clem Daniels	RB	4	(1963,64,65,66)
Ben Davidson	DE	3	(1966,67,68)
Cotton Davidson	QB	1	(1963)
Hewritt Dixon	RB	3	(1966,67,68)
Tom Flores	QB	1	(1966)
Dave Grayson	CB-S	3	(1965,66,69)
Wayne Hawkins	G	5	(1963,64,65,66,67)
Tom Keating			
Daryle Lamonica			
Isaac Lassiter	DE	1	(1966)
Archie Matsos	LB	1	(1963)
Kent McCloughan			
Alan Miller			
Gus Otto	LB	1	(1969)
			(1961,62,63,64,65,66,67,68,69)
Art Powell			
Harry Schuh	T	2	(1967,69)
Gene Upshaw			
Warren Wells			
Fred Williamson			,
Nemiah Wilson			,
*Selected but did not r			(/

^{*}Selected but did not play

INDIVIDUAL SUPER BOWL RECORDS HELD BY RAIDERS

MOST INTERCEPTIONS (GAME)

3 Rod Martin (XV)
MOST PASS INTERCEPTIONS (CAREER)

*3 Rod Martin (XV, XVIII)

LOWEST INTERCEPTION PERCENTAGE (CAREER)
* 0.00 Jim Plunkett (XV, XVIII)

HIGHEST AVERAGE GAIN (CAREER) 9.6 Marcus Allen (XVIII)

* Shares record

RAIDERS POSTSEASON RESULTS

WON 25, LOST 18

12/31/67	W	40-7	HOUSTON (AFL Championship)	(53,330)
1/14/68	L	14-33	GREEN BAY (SB II in Miami)	
12/22/68	W	41-6	KANSAS CITY (AFL Playoff)	(53,357)
12/29/68	L	23-27	at N.Y. Jets (AFL Championship)	
12/21/69	W	56-7	HOUSTON (AFL Playoff)	(53,539)
1/4/70	L	7-17	KANSAS CITY (AFL Championship)	(54,544)
12/27/70	W	21-14	MIAMI (AFC Playoff)	(54,401)
1/3/71	L	17-27	at Baltimore (AFC Championship)	
12/23/72	L	7-13	at Pittsburgh (AFC Playoff)	(50,350)
12/22/73	W	33-14	PITTSBURGH (AFC Playoff)	(53,662)
12/30/73	L	10-27	at Miami (AFC Championship)	(80,047)
12/21/74	W	28-26	MIAMI (AFC Playoff)	(54,020)
12/29/74	L	13-24	PITTSBURGH (AFC Championship)	(54,004)
12/28/75	W	31-28	CINCINNATI (AFC Playoff)	(53,994)
1/4/76	L	10-16	at Pittsburgh (AFC Championship)	(49,103)
12/18/76	W	24-21	NEW ENGLAND (AFC Playoff)	(54,037)
12/26/76	W	24-7	PITTSBURGH (AFC Championship)	(53,821)
1/9/77	W	32-14	MINNESOTA (SB XI in Pasadena)	(103,424)
12/24/77	W	37-31	at Baltimore (OT) (AFC Playoff)	(60,763)
1/1/78	L	17-20	at Denver (AFC Championship)	(75,044)
12/28/80	W	27-7	HOUSTON (AFC Wild Card Playoff)	(54,539)
1/4/81	W	14-12	at Cleveland (AFC Playoff)	
1/11/81	W	34-27	at San Diego (AFC Championship)	(52,675)
1/25/81	W	27-10	PHILADELPHIA (SB XV in New Orleans)	(75,500)
1/8/83	W	27-10	CLEVELAND (AFC Playoff, Round 1)	
1/15/83	L	14-17	N.Y. JETS (AFC Playoff, Round 2)	
1/1/84	W	38-10	PITTSBURGH (AFC Playoff)	(92,434)
1/8/84	W	30-14	SEATTLE (AFC Championship)	(92,335)
1/22/84	W	38-9	WASHINGTON (SB XVIII in Tampa)	(72,920)
12/22/84	L	7-13	at Seattle (AFC Wild Card Playoff)	
1/5/86	L	20-27	NEW ENGLAND (AFC Playoff)	
1/13/91		20-10	CINCINNATI (AFC Playoff)	
1/20/91	L	3-51	at Buffalo (AFC Championship)	
12/28/91	L	6-10	at Kansas City (AFC Wild Card Playoff)	
1/9/94	W	42-24	DENVER (AFC Wild Card Playoff)	
1/15/94	L	23-29	at Buffalo (AFC Playoff)	(80,290)
1/6/01	W	27-0	MIAMI (AFC Playoff)	
1/14/01	L	3-16	BALTIMORE (AFC Championship)	
1/12/02	W	38-24	N.Y. JETS (AFC Wild Card)	(61,503)
1/19/02	L	13-16	at New England (OT)(AFC Playoff)	
1/12/03	W	30-10	N.Y. JETS (AFC Playoff)	(62,207)
1/19/03	W	41-24	TENNESSEE (AFC Championship)	
1/26/03	L	21-48	TAMPA BAY (SB XXXVII in San Diego)	(67,603)

RAIDERS POSTSEASON TEAM RECORDS

GAME

Most Points Scored 56 vs. Houston (12-21-69)

Most Points, Opponent

51 at Buffalo (1-20-91)

Most Points Scored, Quarter 28 vs. Houston (12-21-69)

Most Touchdowns

8 vs. Houston (12-21-69) Most Field Goals

4 vs. Houston (12-31-67)

4 vs. Pittsburgh (12-22-73)

Most Plays

89 at Baltimore (OT) (12-24-77)

Most Total Yards

510 vs. Cleveland (1-8-83) Most Rushing Attempts

55 vs. Pittsburgh (12-22-73)

Most Yards Rushing

266 vs. Minnesota (1-9-77) Most Touchdowns, Rushing

4 vs. Pittsburgh (1-1-84)

Most First Downs, Rushing

14 vs. Pittsburgh (12-22-73)

Best Rushing Average 7.0 vs. Washington (1-22-84)

Most Passing Attempts

47 at N.Y. Jets (12-29-68)

Most Pass Completions

Most Pass Completions
29 vs. Tennessee (1-19-03)

Most Yards Passing

393 at N.Y. Jets (12-29-68)

GAI

Best Passing Percentage 82.4 vs. Pittsburgh (12-22-73) Most Touchdowns Passing

6 vs. Houston (12-21-69) Most Passes Had Intercepted

6 at Buffalo (1-20-91) Most First Downs Passing

17 at Baltimore (OT) (12-24-77)

Most Passes Intercepted

5 vs. Seattle (1-8-84)

5 vs. Tampa Bay (1-26-03) Most Yards, Interceptions

98 vs. Miami (1-6-01)

Most First Downs
28 at Baltimore (OT) (12-24-77)

Most First Downs, Penalty

3 vs. Cincinnati (12-28-75)3 at Baltimore (12-24-77)

3 at Denver (1-1-78)

3 vs. Miami (1-6-01) 3 vs. Tennessee (1-19-03)

Most Penalties

14 vs. Houston (12-21-69)14 vs. Tennessee (1-19-03)

Most Yards Penalized

127 vs. Tennessee (1-19-03)

Most Punts

9 at New England (1-19-02)

9 vs. Houston (12-28-90)9 at Cleveland (1-4-81)

Most Yards Punting

460 vs. Houston (12-28-80)

Best Punting Average

56.0 at San Diego (1-11-81) Most Yards Punting, Opponent

280 at New England (1-19-02) Most Yards Passing, Opponent 351 at San Diego (1-11-81)

Most Total Yards, Opponent 434 at San Diego (1-11-81)

Most TDs Passing, Opponent 3 at N.Y. Jets (12-29-68)

3 vs. Denver (1-9-94)

Most TDs Rushing, Opponent 4 at Buffalo (1-20-91)

Fewest Points Scored, Opponent 0 vs. Miami (1-6-01)

Fewest First Downs, Opponent 10 vs. Miami (1-6-01)

Fewest Total Yards, Opponent 146 vs. Houston (12-31-67)

Fewest Yards Rushing, Opponent 28 vs. Houston (12-21-69)

Fewest Yards Passing, Opponent

26 vs. Miami (12-30-73) Most Punts, Opponent

13 at Baltimore (OT) (12-24-77)

Most Sacks

6 vs. Houston (12-21-69)

6 at Baltimore (OT) (12-24-77)

6 vs. Cleveland (1-8-83)

6 vs Washington (1-22-84)

RAIDERS POSTSEASON INDIVIDUAL RECORDS

SERVICE

Games, Career

- 24 Gene Upshaw (1967-81)
- 23 Art Shell (1968-82)
- 23 Dave Dalby (1972-85)
- 22 Cliff Branch (1972-85)
- 22 Ray Guy (1973-86)

Starts, Career

- 24 Gene Upshaw (1967-81)
- 18 Fred Biletnikoff (1965-78)
- 18 Cliff Branch (1972-85)
- 18 Art Shell (1968-82)
- 17 Dave Dalby (1972-85)17 Ted Hendricks (1975-83)

SCORING

CAREER

Most Points

- 99 George Blanda (1967-75)42 PAT, 19 FG
- 78 Chris Bahr (1980-88) 33 PAT, 15 FG

Most Touchdowns

10 Fred Biletnikoff (1965-78)

10 Marcus Allen (1982-92)

Most Extra Points

33 Chris Bahr (1980-88)

Most Field Goals

- 19 George Blanda (1967-75)
- 15 Chris Bahr (1980-88)

Most Field Goal Attempts

- 33 George Blanda (1967-75)
- 19 Chris Bahr (1980-88)

GAME

Most Points

- 18 Fred Biletnikoff (12-22-68 vs. Kansas City)
- 18 Dave Casper (12-24-77 at Baltimore (OT))
- 18 Napoleon McCallum (1-9-94 vs. Denver)

Most Touchdowns

- 3 Fred Biletnikoff (12-22-68 vs. Kansas City)
- 3 Dave Casper (12-24-77 at Baltimore (OT))

3 Napoleon McCallum (1-9-94 vs. Denver)

42 George Blanda (1967-75) Most Extra Points

- 8 George Blanda (12-21-69 vs. Houston)
- 5 George Blanda (12-22-68 vs. Kansas City)
- 5 Chris Bahr (1-1-84 vs. Pittsburgh)
- 5 Chris Bahr (1-22-84 vs. Washington)
- 5 Sebastian Janikowski (1-19-03 vs. Tennessee)

Most Field Goals

- 4 George Blanda (12-31-67 vs. Houston)
- 4 George Blanda (12-22-73 vs. Pittsburgh)

Longest Field Goal

- 49 Jeff Jaeger (1-13-91 vs. Cincinnati)
- 48 George Blanda (1-3-71 at Baltimore)

47 Chris Bahr (12-28-80 vs. Houston)

PASSING

CAREER

Most Passes Attempted

- 325 Ken Stabler (1970-79)
- 272 Jim Plunkett (1978-86)
- 238 Daryle Lamonica (1967-74)

Most Passes Completed

- 188 Ken Stabler (1970-79)
- 162 Jim Plunkett (1978-86) 136 Rich Gannon (1999-04)

Most Touchdown Passes

- 19 Ken Stabler (1970-79)
- 18 Daryle Lamonica (1967-74)
- 11 Jim Plunkett (1978-86)
- 11 Rich Gannon (1999-04)

 Most Yards Gained Passing
- 2,398 Ken Stabler (1970-79) 2,293 Jim Plunkett (1978-86)
- 2,293 Jim Plunkett (1978-86) 1,748 Daryle Lamonica (1967-74)

Most Interceptions

- 12 Jim Plunkett (1978-86)
- 11 Ken Stabler (1970-79)

8 Rich Gannon (1999-04) **Best Percentage**

- (90 or more Attempts) 63.6 Rich Gannon (1999-04)
- 59.6 Jim Plunkett (1978-86)
- 57.8 Ken Stabler (1970-79)

GAME

Most Passes Attempted

- 47 Daryle Lamonica (12-29-68 at N.Y. Jets)
- 44 Rich Gannon

(1-26-03 vs. Tampa Bay) Most Passes Completed

- 29 Rich Gannon (1-19-03 vs. Tennessee)
- 24 Jim Plunkett
- (1-8-83 vs. Cleveland) 24 Rich Gannon (1-26-03 vs. Tampa Bay)
- 23 Rich Gannon

(1-12-02 vs. N.Y. Jets)

- Most Touchdown Passes
 6 Daryle Lamonica
 (12-21-69 vs. Houston)
 - 5 Daryle Lamonica (12-22-68 vs. Kansas City)

Best Percentage

- 82.4 Ken Stabler (12-22-73 vs. Pittsburgh)
- 79.3 Rich Gannon (1-12-02 vs. N.Y. Jets) 76.5 Darvle Lamonica

(12-21-69 vs. Houston) Most Interceptions

- 5 Rich Gannon (1-26-03 vs. Tampa Bav)
- 4 Todd Marinovich (12-28-91 at Kansas City) 3 George Blanda

(1-3-71 at Baltimore)

- 3 Daryle Lamonica (1-4-70 vs. Kansas City)
- 3 Ken Stabler (12-29-74 vs. Pittsburgh)
- 3 Jim Plunkett
- (1-15-83 vs. N.Y. Jets) 3 Marc Wilson
- (1-5-86 vs. New England)

Most Yards Gained Passing 401 Daryle Lamonica

- (12-29-68 at N.Y. Jets)
- 386 Jim Plunkett (1-8-83 vs. Cleveland)
- 347 Daryle Lamonica (12-22-68 vs. Kansas City)

Longest Play

- 86 Jeff Hostetler to
 - Tim Brown TD (1-15-94 at Buffalo)
- 82 Daryle Lamonica to Rod Sherman TD (12-27-70 vs. Miami)

RUSHING

CAREER

- Most Rushing Attempts
 163 Mark van Eeghen (1974-81)
- 157 Marcus Allen (1982-92)

128 Clarence Davis (1971-78)

- Most Yards Rushing
- 933 Marcus Allen (1982-92) 579 Mark van Eeghen (1974-81)

506 Clarence Davis (1971-78)

- Most Touchdowns Rushing
- 8 Marcus Allen (1982-92)5 Pete Banaszak (1966-78)

4 Mark van Eeghen (1974-81) Best Average Per Rush

- (90 or more Attempts)
- 5.9 Marcus Allen (1982-92)
- 3.9 Clarence Davis (1971-78)

3.7 Pete Banaszak (1966-78)

GAME

- Most Rushing Attempts
- 25 Marcus Allen (1-8-84 vs. Seattle)
- 22 Mark van Eeghen(12-26-76 vs. Pittsburgh)22 Marcus Allen

(1-5-86 vs. New England)

- Most Yards Rushing
 191 Marcus Allen
- (1-22-84 vs. Washington) 158 Charlie Garner
- (1-12-02 vs. N.Y. Jets) 15 Marcus Allen

(1-8-84 vs. Seattle) Most Touchdowns Rushing

- Napoleon McCallum (1-9-94 vs. Denver)
 Napoleon McCallum (1-15-94 at Buffalo)
- 2 Marv Hubbard (12-22-73 vs. Pittsburgh)

- 2 Pete Banaszak (1-9-77 vs. Minnesota)
- 2 Mark van Eeghen (1-4-81 at Cleveland)
- 2 Marcus Allen (1-8-83 vs. Cleveland)
- 2 Marcus Allen (1-1-84 vs. Pittsburgh)
- 2 Frank Hawkins (1-8-84 vs. Seattle)
- 2 Marcus Allen (1-22-84 vs. Washington)

Best Average Per Rush (Minimum 6 rushes)

- 12.8 Bo Jackson (1-13-91 vs. Cincinnati)
- 10.5 Charlie Garner (1-12-02 vs. N.Y. Jets)
- 9.6 Marcus Allen

(1-22-84 vs. Washington) Longest Run From Scrimmage

- 80 Charlie Garner (1-12-02 vs. N.Y. Jets)
- 74 Marcus Allen (1-22-84 vs. Washington)
- 69 Hewritt Dixon

(12-31-67 vs. Houston) RECEIVING

- CAREER Most Pass Receptions
- 73 Cliff Branch (1972-85)
- 70 Fred Biletnikoff (1965-78)
- 36 Marcus Allen (1982-92)

 Most Yards Gained
- 1,289 Cliff Branch (1972-85) 1,167 Fred Biletnikoff (1965-78)
- 526 Tim Brown (1988-03)

 Most Touchdown Receptions
- 10 Fred Biletnikoff (1965-78)7 Dave Casper (1974-

80,84)

86 Tim Brown

5 Cliff Branch (1972-85) Longest Pass Reception

(1-15-94 at Buffalo) Best Average Per Catch

(15 or more receptions) 17.7 Cliff Branch (1974-85)

17.1 Raymond Chester (1970-72, 78-81)

GAME

- Most Pass Receptions
 9 Tim Brown
 (1-19-03 vs. Tennessee)
 - 9 Jerry Rice (1-12-02 vs. N.Y. Jets)9 Fred Biletnikoff
 - (12-18-76 vs. New England) 9 Cliff Branch

(12-29-74 vs. Pittsburgh) Most Yards Gained

190 Fred Biletnikoff (12-29-68 at N.Y. Jets)

186 Cliff Branch Most Yards Returned Most Yards Returned 481 Carl Garrett (1976-77) (12-29-74 vs. Pittsburgh) 98 Tory James 183 Jerry Rice 343 Clarence Davis (1971-78) (1-6-01 vs. Miami) (1-12-02 vs. N.Y. Jets) Best Average Per Return 75 Willie Brown Most Touchdown Receptions (10 or more returns) (1-9-77 vs. Minnesota) 3 Fred Biletnikoff 30.0 Carl Garrett (1976-77) **Most Touchdowns** (12-22-68 vs. Kansas Citv) 27.9 George Atkinson 1 George Atkinson 3 Dave Casper (1968-77)(12-21-69 vs. Houston) (12-24-77 at Baltimore (OT)) **Most Touchdowns** Willie Brown Longest Pass Reception None (12-27-70 vs. Miami) 86 Tim Brown Willie Brown GAME (1-15-94 at Buffalo) (12-22-73 vs. Pittsburgh) Most Kickoff Returns Best Average Gain Per Catch 1 Willie Brown 8 Marcus Knight (3 or more receptions) (1-9-77 vs. Minnesota) (1-26-03 vs. Tampa Bay) 37.0 James Jett Lester Haves 5 Carl Garrett (1-9-94 vs. Denver) (12-28-80 vs. Houston) (12-24-77 at Baltimore (OT)) 28.7 Tim Brown Lester Hayes 4 by Several Players (1-1-84 vs. Pittsburgh) (1-9-94 vs. Denver) Most Yards Returned Jack Squirek **PUNT RETURNS** 169 Carl Garrett (1-22-84 vs. Washington) CAREER (12-24-77 at Baltimore (OT)) 1 Tory James **Most Punt Returns** 119 Carl Garrett (1-6-01 vs. Miami) 18 Neal Colzie (1975-78) (12-18-76 vs. Longest Interception Return 13 George Atkinson (1968-77) New England) 90 Tory James Most Touchdowns 13 Greg Pruitt (1982-84) (1-6-01 vs. Miami) Most Yards Returned None 75 Willie Brown Best Average Per Return 221 Neal Colzie (1975-78) (1-9-77 vs. Minnesota) 101 Greg Pruitt (1982-84) (3 or more ret.) **Most Touchdowns** 37.0 Carl Garrett (1-1-78 at **PUNTING** CAREER None Denver) Best Average Per Return 33.8 Carl Garrett (12-24-77 at Most Punts (10 or more returns) Baltimore (OT)) 111 Ray Guy (1973-86) 12.3 Neal Colzie (1975-78) Longest Kickoff Return 42 Mike Eischeid (1966-71) 8.0 Rodger Bird (1967-71) 62 Carl Garrett (1-1-78 at **Most Yards Punting** 4,695 Ray Guy (1973-86) Denver) **GAME** 52 George Atkinson (1-4-70 1,797 Mike Eischeid (1966-71) **Most Punt Returns** vs. Kansas City) Best Average Per Punt 5 Rodger Bird 42.8 Mike Eischeid (1966-71) INTERCEPTIONS (12-31-67 vs. Houston) 42.3 Ray Guy (1973-86) 5 Neal Colzie CAREER **GAME** (12-24-77 at Baltimore (OT)) Most Interceptions 5 Greg Pruitt 8 Lester Hayes (1977-86) Most Punts (1-1-84 vs. Pittsburgh) 7 Willie Brown (1967-77) 9 Shane Lechler Most Yards Returned Most Yards Returned (1-19-02 at New England) 64 Neal Colzie 196 Willie Brown (1967-77) 9 Ray Guy 98 George Atkinson (1968-77) (12-28-75 vs. Cincinnati) (1-4-81 at Cleveland) 53 Neal Colzie **Most Touchdowns** 9 Ray Guy (12-18-76 vs. New England) 3 Willie Brown (1967-77) (12-28-80 vs. Houston) **Most Touchdowns** 2 Lester Hayes (1977-86) Most Yards Punting George Atkinson (1968-77) None 460 Ray Guy Best Average Per Return 1 Tory James (2002) (12-28-80 vs. Houston) (3 or more returns) 374 Ray Guy **GAME** 17.7 Neal Colzie (12-24-77 at Baltimore (OT)) Most Interceptions (12-18-76 vs. New England) Best Avg. Per Punt (3+ punts) 3 Rod Martin 16.0 Neal Colzie (1-25-81 vs. Philadelphia) 56.0 Ray Guy (12-28-75 vs. Cincinnati) (1-11-81 at San Diego) 2 Jack Tatum Longest Punt Return 51.0 Ray Guy (1-4-76 vs. Pittsburgh) 37 George Atkinson (12-28-80 vs. Houston) 2 Lester Hayes (12-23-72 at Pittsburgh) **Longest Punt** (1-28-80 vs. Houston) 25 Neal Colzie 71 Ray Guy 2 Lester Hayes (1-11-81 at San Diego) (1-1-77 vs. Minnesota) (1-4-81 at Cleveland) 66 Ray Guy **KICKOFF RETURNS** 2 Mike Davis (12-28-80 vs. Houston) CAREER (1-8-84 vs. Seattle) Most Kickoff Returns 2 Tory James 16 Carl Garrett (1976-77) (1-6-01 vs. Miami)

16 Clarence Davis (1971-78)

RAIDERS MONDAY NIGHT RECORD

			1970-2007 (36-23-1)	
10/19/70	W	34-20	WASHINGTON	
10/4/71	W	34-20	at Cleveland(84	
10/9/72	W	34-0	at Houston	
12/11/72 10/22/73	W T	24-16 23-23	NEW YORK JETS	
9/16/74	Ĺ	20-23 20-21	at Buffalo	
9/22/75	w	31-21	at Miami	7,020)
12/8/75	W	17-10	DENVER	1.037)
9/20/76	W	24-21	at Kansas City	
12/6/76	W	35-20	CINCINNATI	1,037)
10/3/77	W	37-28	at Kansas City(63	
11/28/77	W	34-13	BUFFALO(54	
11/13/78	W	34-21 13-3	at Cincinnati	
10/8/79 12/3/79	W	42-35	MIAMI(54 at New Orleans(71	
10/20/80	W	45-34	at Pittsburgh	
1/17/80	W	19-17	at Seattle(64	
12/1/80	W	9-3	DENVER	
9/14/81	W	36-10	at Minnesota(48	
12/7/81	W	30-27	PITTSBURGH	
12/21/81	L	10-23	at San Diego(52	
11/22/82	W	28-24	SAN DIEGO	
9/19/83	W	27-14	MIAMI	
9/24/84 11/12/84	W L	33-30 14-17	SAN DIEGO(80 at Seattle(64	
12/10/84	W	24-3	at Detroit(70	
10/28/85	W	34-21	SAN DIEGO(72	
12/23/85	W	16-6	at L.A. Rams	
2/8/86	L	0-37	at Seattle(64	
10/12/87	L	14-30	at Denver	
11/30/87	W	37-14	at Seattle(64	
9/26/88	W	30-27	at Denver (OT)	
11/28/88 10/9/89	L W	27-35 14-7	at Seattle(62	
11/19/90	W	13-10	at New York Jets	
12/10/90	W	38-31	at Detroit(80	
10/28/91	Ľ	21-24	at Kansas City(77	
12/16/91	Ĺ	0-27	at New Orleans(68	
9/28/92	L	7-28	at Kansas City	, 622)
12/14/92	L	7-20	at Miami(72	
10/18/93	W	23-20	at Denver(75	
9/5/94	L	14-44	at San Francisco(69	
12/5/94	W	24-17 0-27	at San Diego(63	
10/16/95 11/27/95	L	0-27 6-12	at Denver	
10/21/96	W	23-14	at San Diego(62	
11/4/96	Ľ	21-22	DENVER	
12/9/96	W	26-7	KANSAS CITY(61	
9/8/97	L	27-28	KANSAS CITY	
11/24/97	L	3-31	at Denver	,953)
11/22/99	L	21-27	at Denver (OT)	
11/13/00	L	24-27	at Denver	
11/5/01	W	38-28	DENVER(62	
11/11/02 12/2/02	W	34-10 26-20	at Denver	
9/22/03	L	10-31	at Denver(76	
10/20/03	Ĺ	10-31	KANSAS CITY(62	
12/22/03	Ē	7-41	GREEN BAY(62	
9/11/06	L	0-27	SAN DIEGO	2,578)
11/6/06	L	0-16	at Seattle(67	',816)

RAIDERS SHUTOUT VICTORIES

(LEAGUE GAMES ONLY)

		,
12/16/62		BOSTON PATRIOTS
9/10/67		DENVER BRONCOS
11/24/68		
9/26/71	34-0	
10/9/72		at Houston Oilers
11/4/73	42-0	
9/29/74	17-0	at Pittsburgh Steelers
10/5/75		at San Diego Chargers
		SAN DIEGO CHARGERS
12/12/76		
9/18/77		SAN DIEGO CHARGERS
9/8/85		NEW YORK JETS
9/13/87		at Green Bay Packers
9/15/91		INDIANAPOLIS COLTS
10/18/92		
11/22/92		DENVER BRONCOS
12/19/99		TAMPA BAY BUCCANEERS
12/28/02	24-0	KANSAS CITY CHIEFS

OVERTIME GAME RESULTS

Won 14, Lost 17

			Woll 14, Lost 17
11/23/75	 .W	26-23	at Washington
11/30/75	 .W	37-34	ATLANTA
12/24/77	 .W	37-31	at Baltimore (AFC Playoff)
10/1/78	 .W	25-19	at Chicago
9/14/80	 .L	24-30	at San Diego
10/28/84	 .L	19-22	DENVER
11/10/85	 .L	34-40	at San Diego
11/24/85	 .W	31-28	DENVER
12/8/85	 .W	17-14	at Denver
11/20/86	 .W	37-31	at San Diego
11/30/86	 .L	27-33	PHILADELPHIA
9/26/88	 .W	30-27	at Denver
12/3/89	 .W	16-13	DENVER
10/13/91	 .W	23-20	at Seattle
12/8/91	 .L	27-30	BUFFALO
9/13/92	 .L	21-24	at Cincinnati
1/2/94	 .W	33-30	DENVER
10/16/94	 .L	17-20	at Miami
9/17/95	 .L	17-23	at Kansas City
11/10/96	 .L	17-20	at Tampa Bay
11/17/96	 .L	13-16	MINNESOTA
8/31/97	 .L	21-24	at Tennessee
11/22/99	 .L	21-27	at Denver
1/2/00	 .W	41-38	at Kansas City
10/8/00	 .W	34-28	at San Francisco
12/2/01	 .L	31-34	ARIZONA
1/19/02	 .L	13-16	at New England (AFC Playoff)
10/20/02	 .L	21-27	SAN DIEGO
11/3/02	 .L	20-23	SAN FRANCISCO
9/28/03	 .W	34-31	SAN DIEGO
11/9/03	 .L	24-27	NEW YORK JETS
9/16/07	 .L	20-23	at Denver

RAIDERS ATTENDANCE RECORDS

TOTAL ATTENDANCE—HOME AND AWAY

	League	Games	Total	Total	Total	1
Year	Home	Away	Preseason	Postseas	on Games	Total
1960	87,281	94,010	48,643		19	209,934
1961	53,582	114,083	35,736		19	203,401
1962	76,893	133,081	49,053		19	259,027
1963	122,048	163,013	58,710		19	343,771
1964	127,369	185,249	80,152		19	372,770
1965	147,081	231,468	88,544		19	467,093
1966	253,508	229,605	104,144		18	587,257
1967	276,498	296,833	121,708	128,876	21	823,915
1968	328,705	287,007	209,469	115,984	21	941,165
1969	371,714	301,976	213,235	108,083	21	995,008
1970	381,418	378,080	333,790	110,769	22	1,204,037
1971	382,755	438,141	335,309		20	1,156,205
1972	379,522	405,628	351,940	50,350	21	1,187,440
1973	396,604	357,000	336,441	133,709	22	1,233,754
1974	376,541	428,572	266,455	108,024	22	1,179,592
1975	377,380	381,744	316,225	103,097	22	1,178,446
1976	375,013	407,915	253,139	211,282	23	1,247,349
1977	379,878	453,905	329,692	135,807	22	1,299,282
1978	435,225	515,731	220,527		20	1,171,483
1979	436,560	510,588	227,684		21	1,174,832
1980	394,682	531,815	186,011	262,187	24	1,374,695
1981	391,913	520,920	192,072		20	1,104,905
1982	227,193	269,997	228,717	147,934	15	873,841
1983	420,776	517,409	198,309	257,689	23	1,394,183
1984	560,181	541,835	216,908	64,910	21	1,383,834
1985	562,446	528,767	219,063	89,289	21	1,399,567
1986	560,081	520,717	213,923		20	1,294,721
1987	429,813*	441,488**	208,530		19***	1,079,831
1988	459,841	541,288	223,589		20	1,224,718
1989	423,641	563,263	165,596		20	1,152,500
1990	476,581	577,187	257,850	173,120	23	1,484,783
1991	521,600	530,509	242,663	77,191	22	1,371,963
1992	431,495	535,471	217,126		20	1,184,092
1993	399,076	548,340	265,725	148,090	23	1,361,231
1994	421,756	558,455	257,895		21	1,238,106
1995	423,376	556,666	209,046		20	1,189,088
1996	425,018	530,488	220,575		21	1,176,081
1997	375,499	514,622	171,339		20	1,061,460
1998	386,548	529,419	185,001		20	1,100,968
1999	497,041	634,089	186,426		20	1,131,130
2000	462,515	536,140	185,380	124,782	22	1,308,817
2001	472,091	563,480	266,369	121,795	23	1,423,735
2002	485,092	559,050	207,225	192,354	23	1,443,721
2003	440,063	535,730	193,686		20	1,169,479
2004	405,936	551,687	172,423		20	1,130,046
2005	418,450	595,011	200,161		20	1,213,622
2006	467,964	571,742	244,374		21	1,284,080
2007 *Include	472,876	560,974	218,849		20	1,252,699

^{*}Includes two games played with replacement players

^{**}Includes one game played with replacement players

^{***} Includes three games played with replacement players

AVERAGE HOME	LEVCILE	CAME TICKET	COLINITS
AVERAGE HUNG	LEAGUE	GAIVIE LICKEL	COUNTS

	AVERAGE HOME LEAG	UE GAME TICKET COUNTS
1960	9,612	Kezar Stadium (4)
	10,006	Candlestick Park (3)
1961	7,655	Candlestick Park (7)
1962	10,985	Frank Youell Field (7)
1963	17,435	Frank Youell Field (7)
1964	18,196	Frank Youell Field (7)
1965	21,012	Frank Youell Field (7)
1966	36,215	Oakland Coliseum (7)
1967	39,450	Oakland Coliseum (7)
1968	46,958	Oakland Coliseum (7)
1969	53,102	Oakland Coliseum (7)
1970	54,488	Oakland Coliseum (7)
1971	54,679	Oakland Coliseum (7)
1972	54,217	Oakland Coliseum (7)
1973	56,658	Oakland Coliseum (6); Cal Berkeley (1)
1974	53,792	Oakland Coliseum (7)
1975	53,911	Oakland Coliseum (7)
1976	53,573	Oakland Coliseum (7)
1977	54,268	Oakland Coliseum (7)
1978	54,403	Oakland Coliseum (8)
1979	54,570	Oakland Coliseum (8)
1980	49,335	Oakland Coliseum (8)
1981	48,989	Oakland Coliseum (8)
1982	56,798	Los Angeles Memorial Coliseum (4)
1983	52,597	Los Angeles Memorial Coliseum (8)
1984	70,023	Los Angeles Memorial Coliseum (8)
1985	70,306	Los Angeles Memorial Coliseum (8)
1986	70,010	Los Angeles Memorial Coliseum (8)
1987	53,727*	Los Angeles Memorial Coliseum (8)
1988	57,480	Los Angeles Memorial Coliseum (8)
1989	52,955	Los Angeles Memorial Coliseum (8)
1990	59,580	Los Angeles Memorial Coliseum (8)
1991	65,200	Los Angeles Memorial Coliseum (8)
1992	53,937	Los Angeles Memorial Coliseum (8)
1993	49,885	Los Angeles Memorial Coliseum (8)
1994	52,719	Los Angeles Memorial Coliseum (8)
1995	52,922	Oakland-Alameda County Coliseum (8)
1996	53,127	Oakland-Alameda County Coliseum (8)
1997	46,938	Oakland-Alameda County Coliseum (8)
1998	48,319	Network Associates Coliseum (8)
1999	49,768	Network Associates Coliseum (8)
2000	57,814	Network Associates Coliseum (8)
2001	59,011	Network Associates Coliseum (8)
2001	60,037	Network Associates Coliseum (8)
2002		Network Associates Coliseum (8)
2003	55,008 50,742	Network Associates Coliseum (8)
2004		McAfee Coliseum (8)
	52,306 58,406	McAfee Coliseum (8)
2006	58,496	()
2007	59,110	McAfee Coliseum (8)

^{*}Includes two games played with replacement players.

HOME RECORDS BY STADIUM						
	WON	LOST	TIED	PCT.		
Kezar Stadium (1960)	2	2	0	.500		
Candlestick Park (1960-61)	2	8	0	.200		
Frank Youell Field (1962-65)	17	16	0	.515		
McAfee Coliseum (1966-81, 1995-06)	138	78	3	.630		
Memorial Stadium, Berkeley (1973)	1	0	0	1.000		
Los Angeles Memorial Coliseum (1982-94)	64	36	0	.640		
TOTAL	222	129	3	.641		

LEAGUE GAME RECORDS

	HOME	AWAY			
92,496	Denver	1986	90,129	Washington	2005
92,488	San Francisco	1991	84,285	Cleveland	1971
92,488	Dallas	1992	83,102	New Orleans	1971
92,487	San Francisco	1985	82,094	Kansas City	1972
92,469	Denver	1984	81,503	Cleveland	1977
90,016	Denver	1989	80,638	Detroit	1981
87,291	Pittsburgh	1984	80,332	Buffalo	1990
	NFL TEAMS AT RAIDERS	:		RAIDERS AT NFL CITIES	
61,595	Arizona	2006	58,814	Arizona	2002
55,175	Atlanta	2000	70,616	Atlanta	2004
45,398	Baltimore (Ravens)	2003	70744	Baltimore (Ravens)	2006
86,746	Buffalo `	1991	80,332	Buffalo `	1990
60,637	Carolina	2000	73,518	Carolina	2004
86,011	Chicago	1987	66,950	Chicago	1993
59,012	Cincinnati	1985	65,882	Cincinnati	2006
70,030	Cleveland	1986	84,285	Cleveland	1971
92,488	Dallas	1992	65,070	Dallas	1983
92,496	Denver	1986	76,753	Denver	2003
61,547	Detroit	2007	80,638	Detroit	1981
62,298 54,705	Green Bay Houston (Oilers)	2003 1971	59,872 62,425	Green Bay Houston (Oilers)	1999 1991
49,603	Houston (Texans)	2007	70,741	Houston (Texans)	2004
62,000	Indianapolis	2007	57,230	Indianapolis	2004
46,433	Jacksonville	1996	82,094	Kansas City	1972
68,771	Kansas City	1986	71.039	L.A. Rams	1977
86,203	St. Louis Rams	1991	80,047	Miami	1975
74,121	Miami (at Berkeley)	1973	64,080	Minnesota	1999
56,653	Minnesota	2003	61,279	New England	1976
62,552	New England	2002	83,102	New Orleans	1971
56,269	New Orleans	1985	78,756	New York Giants	2001
73,318	New York Giants	1986	78,039	New York Jets	2006
62,632	New York Jets	2000	71,252	Philadelphia	1980
60,117	Philadelphia	1986	62,260	Pittsburgh	2002
87,291	Pittsburgh	1984	49,051	St. Louis (Cardinals)	1973
80,674	San Diego San Francisco	1984 1991	66,070 67.968	St. Louis (Rams) San Diego	2002 2002
92,488 81,201	San Francisco Seattle	1985	69,357	San Diego San Francisco	1994
60,874	Tampa Bay	2004	68,681	Seattle	2000
61,934	Tennessee	2004	48.300	Tampa Bay	1996
56,763	Washington	1989	68,809	Tennessee	2003
55,766		.000	90,129	Washington	2005
			1 ' ' '	3	

POSTSEASON GAME RECORDS

	HOME		AWAY			
92,488	Cincinnati	1990	103,424	Minnesota (SB XI)	1976	
92,434	Pittsburgh	1983	80,632	at Buffalo	1990	
92,335	Seattle	1983	80,290	at Buffalo	1993	
90,888	N.Y. Jets	1982	80,047	at Miami	1973	
89,289	New England	1985	79,473	at Cleveland	1980	
			77,191	at Kansas City	1991	
	NFL TEAMS AT RAIDERS	;				
62,748	Baltimore	2000		RAIDERS AT NFL CITIES		
92,488	Cincinnati	1990	60,763	at Baltimore	1977	
57,246	Cleveland	1982	80,632	at Buffalo	1990	
67,800	Denver	1993	79,473	at Cleveland	1980	
54,539	Houston	1980	75,044	at Denver	1977	
54,544	Kansas City	1969	77,191	at Kansas City	1991	
61,998	Miami	2000	75,105	at Miami	1973	
89,289	New England	1985	62,627	at N.Y. Jets	1968	
90,688	New York Jets	1982	50,350	at Pittsburgh	1972	
92,434	Pittsburgh	1983	52,675	at San Diego	1980	
92,335	Seattle	1983	64,910	at Seattle	1984	
62,554	Tennessee	2002	60,292	at New England	2001	

PRESEASON Vs. ALL OPPONENTS

Opponent	1st Met	W	L	Т	Win Pct.
Arizona Cardinals	1976	7	3	0	.700
Atlanta Falcons	1974	3	1	0	.750
Buffalo Bills	1960	5	1	0	.833
Chicago Bears	1977	4	4	0	.500
Cleveland Browns	1982	1	3	0	.250
Dallas Cowboys	1972	16	9	0	.640
Denver Broncos	1961	7	4	0	.636
Detroit Lions	1974	4	1	0	.800
Green Bay Packers	1970	5	3	0	.625
Houston Texans	2005	0	1	0	.000
Indianapolis Colts	1968	2	4	0	.333
Kansas City Chiefs	1960	1	8	0	.111
Miami Dolphins	1984	0	3	0	.000
Minnesota Vikings	1973	1	3	0	.250
New England Patriots	1960	6	5	1	.545
New Orleans Saints	1990	2	1	0	.667
New York Jets	1960	7	2	0	.778
Philadelphia Eagles	1970	3	2	0	.600
Pittsburgh Steelers	1970	1	2	0	.333
St. Louis Rams	1970	11	7	0	.611
San Diego Chargers	1960	7	7	0	.500
San Francisco 49ers	1967	18	17	0	.514
Seattle Seahawks	1976	2	4	0	.333
Tampa Bay Buccaneers	1998	0	1	0	.000
Tennessee Titans	1961	5	4	0	.556
Washington Redskins	1980	1	4	0	.200
TOTALS		119	104	1	.534

Preseason Results

			1960 (2-3)
7/31	L	13-20	DALLAS TEXANS (Kezar)(12,000)
8/13	W	23-17	N.Y. Titans at Sacramento(9,551)*
8/19	L	17-24	L.A. CHARGERS (Kezar)
8/24	W	26-21	at Buffalo(17,071)
8/28	L	14-28	Boston at Amherst, Mass (3,500)
			1961 (1-3)
8/3	L	17-35	Houston at Honolulu(12,500)
8/10	L	21-48	Denver at Spokane
8/27	L	7-35	at San Diego(10,436)
9/4	W	49-12	DENVER (Candlestick)(6,300)
			1962 (1-4)
8/4	L	3-13	Dallas Texans at Atlanta (8,000)
8/11	W	21-20	Boston at Providence, R.I (9,000)
8/18	L	6-22	Dallas Texans at Midland, Texas (10,000)
8/26	L	27-33	SAN DIEGO (Youell)
8/31	L	12-41	Denver at Stockton

			1963 (3-2)
8/4	W	24-17	BOSTON (Youell)
8/11	W	35-19	DENVER (Youell)
8/17	Ĺ	21-35	Kansas City at Seattle(13,500)
8/23	W	43-16	NEW YORK JETS (Youell)(8,317)
-	L	3-13	at San Diego(17,517)
8/31	L	3-13	at San Diego(17,517)
			1964 (3-2)
8/9	L	14-21	KANSAS CITY (Youell) (11,118)
8/14	W	20-7	at Denver
8/23	W	34-31	BUFFALO (Youell)
8/29	W	34-20	Houston at Las Vegas (8,500)
	L	10-24	
9/5	L	10-24	at San Diego(16,746)
			1965 (3-2)
8/7	W	10-3	at San Diego
8/14	L	17-27	Denver at Salt Lake City(18,000)
8/22	W	23-6	KANSAS CITY (Youell)
8/28	L	17-46	San Diego at Portland, Ore (15,234)
9/4	W	30-20	Denver at Sacramento
9/4	VV	30-20	Deriver at Sacramento(14,550)
			1966 (2-2)
8/2	L	17-26	at Houston(36,935)
8/13	W	17-7	at San Diego(17,097)
8/20	Ĺ	10-21	Boston at Anaheim(36,038)
8/28	W	52-21	at Denver
0/20	**	32-21	
			1967 (2-3)
8/5	W	24-23	SAN DIEGO(24,855)*
8/12	W	24-7	HOUSTON(23,647)*
8/19	L	0-48	Kansas City at Portland, Ore(13,352)*
8/27	L	17-21	Denver at North Platte, Neb (6,600)
9/3	Ĺ	10-13	SAN FRANCISCO(53,254)
0,0	_	10 10	(' '
			1968 (3-2)
8/3	L	12-14	BALTIMORE(51,154)*
8/10	W	37-7	SAN DIEGO(38,922)*
8/24	L	21-31	at Kansas City(43,769)*
9/1	W	26-19	at San Francisco (Kezar)(57,593)
9/7	W	00.7	
-, -		23-7	Denver at Portland, Ore
	**	23-7	Denver at Portland, Ore(18,031)*
- /-			1969 (2-3)
8/2	L	17-23	1969 (2-3) Kansas City at Birmingham, Ala (21,000)*
8/9	L L	17-23 30-34	1969 (2-3)
	L	17-23	1969 (2-3) Kansas City at Birmingham, Ala (21,000)*
8/9	L L	17-23 30-34	1969 (2-3) Kansas City at Birmingham, Ala (21,000)* BALTIMORE
8/9 8/16	L L L	17-23 30-34 7-10	1969 (2-3) Kansas City at Birmingham, Ala(21,000)* BALTIMORE(51,246)* at San Diego(35,940)*
8/9 8/16 8/25	L L L	17-23 30-34 7-10 24-6	1969 (2-3) Kansas City at Birmingham, Ala
8/9 8/16 8/25 8/31	L L W W	17-23 30-34 7-10 24-6 42-28	1969 (2-3) Kansas City at Birmingham, Ala(21,000)* BALTIMORE(51,246)* at San Diego(35,940)* NEW YORK JETS(52,927)* SAN FRANCISCO(52,122) 1970 (2-4)
8/9 8/16 8/25 8/31	L L W W	17-23 30-34 7-10 24-6 42-28	1969 (2-3) Kansas City at Birmingham, Ala
8/9 8/16 8/25 8/31 8/8 8/17	L L W W	17-23 30-34 7-10 24-6 42-28 21-33 30-19	1969 (2-3) Kansas City at Birmingham, Ala
8/9 8/16 8/25 8/31 8/8 8/17 8/22	L L W W	17-23 30-34 7-10 24-6 42-28 21-33 30-19 23-34	1969 (2-3) Kansas City at Birmingham, Ala
8/9 8/16 8/25 8/31 8/8 8/17	L L W W	17-23 30-34 7-10 24-6 42-28 21-33 30-19	1969 (2-3) Kansas City at Birmingham, Ala
8/9 8/16 8/25 8/31 8/8 8/17 8/22	L L W W	17-23 30-34 7-10 24-6 42-28 21-33 30-19 23-34	1969 (2-3) Kansas City at Birmingham, Ala
8/9 8/16 8/25 8/31 8/8 8/17 8/22 8/30	L L W W	17-23 30-34 7-10 24-6 42-28 21-33 30-19 23-34 7-37	1969 (2-3) Kansas City at Birmingham, Ala
8/9 8/16 8/25 8/31 8/8 8/17 8/22 8/30 9/6	L L W W	17-23 30-34 7-10 24-6 42-28 21-33 30-19 23-34 7-37 31-17	1969 (2-3) Kansas City at Birmingham, Ala. (21,000)* BALTIMORE (51,246)* at San Diego (35,940)* NEW YORK JETS (52,927)* SAN FRANCISCO (52,122) 1970 (2-4) BALTIMORE (53,519) at Philadelphia (50,853) at L.A. Rams (67,497) GREEN BAY (53,395) at San Francisco (55,521) PITTSBURGH (53,005)
8/9 8/16 8/25 8/31 8/8 8/17 8/22 8/30 9/6 9/12	L L W W	17-23 30-34 7-10 24-6 42-28 21-33 30-19 23-34 7-37 31-17 6-20	1969 (2-3) Kansas City at Birmingham, Ala
8/9 8/16 8/25 8/31 8/8 8/17 8/22 8/30 9/6 9/12	L L W W L W L	17-23 30-34 7-10 24-6 42-28 21-33 30-19 23-34 7-37 31-17 6-20	1969 (2-3) Kansas City at Birmingham, Ala
8/9 8/16 8/25 8/31 8/8 8/17 8/22 8/30 9/6 9/12	L L W W L W L W	17-23 30-34 7-10 24-6 42-28 21-33 30-19 23-34 7-37 31-17 6-20 24-25 41-20	1969 (2-3) Kansas City at Birmingham, Ala
8/9 8/16 8/25 8/31 8/8 8/17 8/22 8/30 9/6 9/12	L L W W L W L	17-23 30-34 7-10 24-6 42-28 21-33 30-19 23-34 7-37 31-17 6-20	1969 (2-3) Kansas City at Birmingham, Ala
8/9 8/16 8/25 8/31 8/8 8/17 8/22 8/30 9/6 9/12	L L W W L W L W	17-23 30-34 7-10 24-6 42-28 21-33 30-19 23-34 7-37 31-17 6-20 24-25 41-20	1969 (2-3) Kansas City at Birmingham, Ala

1963 (3-2)

8/28	W	17-13	at Green Bay(56,263)*	8/11	W	41-10	SAN FRANCISCO	(, ,
9/4	W	34-28	SAN FRANCISCO(53,696)*	8/19	L	14-35	at New England	,
9/11	W	24-3	Baltimore at Jacksonville, Fla(50,212)*	8/25	W	48-21	BUFFALO	(52,440)*
			1972 (4-2)				1980 (2-2)	
8/5	W	31-24	NEW ENGLAND(53,661)*	8/9	L	14-33	at San Francisco	(55.585)
8/14	W	16-0	BALTIMORE(53,627)*	8/16	W	31-29	NEW ENGLAND	
8/19	W	34-9	at L.A. Rams(60,762)*	8/23	Ĺ	17-34	at Washington	
-, -				8/30	W	24-23	PHILADELPHIA	
8/26	W	31-13	BUFFALO (Berkeley)(60,046)	0,00	**	24 20		
9/3	L	21-34	at San Francisco				1981 (2-2)	
9/9	L	10-16	at Dallas(62,607)*	8/8	W	17-16	ATLANTA	
	_		1973 (4-1-1)	8/15	L	14-34	at Green Bay	
8/5	Т	17-17	at New England(43,914)*	8/22	L	21-23	at New England	
8/11	W	27-26	DALLAS(53,723)*	8/29	W	21-7	SAN FRANCISCO	(51,192)*
8/18	W	16-3	L.A. RAMS (Berkeley)				1982 (2-2)	
8/25	L	10-34	MINNESOTA (Berkeley)(57,515)	0/1/4	۱۸/	1714		(61.065)
9/1	W	23-17	SAN FRANCISCO	8/14	W	17-14	at San Francisco	
9/8	W	17-7	at Buffalo(70,128)	8/21	L	16-30	at Detroit	• • •
•			1074 /5 11					
0./0	14/	07.7	1974 (5-1)	8/29	W	24-3	GREEN BAY	
8/3	W	27-7	DALLAS(41,049)*	9/4	L	10-37	CLEVELAND	(53,460)*
8/10	W	28-16	ATLANTA (Berkeley)				1983 (1-3)	
8/16	W	41-10	at Detroit	8/6	W	26-23 (OT)	SAN FRANCISCO	(41 337)*
8/24	L	14-25	PHILADELPHIA(53,077)*	8/13	Ĺ	17-20	at New York Jets	
9/2	W	20-19	at San Francisco	8/20	Ĺ	21-27	CHICAGO	
9/7	W	31-6	NEW YORK JETS (Berkeley)(55,417)	·			at Cleveland	
			1975 (5-1)	8/26	L	17-20	at Cleveland	(64,486)"
8/10	W	34-0	DETROIT (Berkeley)				1984 (1-3)	
-				8/4	L	10-13	at San Francisco	(61,361)*
8/17	W	24-21	PITTSBURGH (Berkeley)(57,937)	8/10	W	21-20	at Washington	(55,415)*
8/23	W	22-7	at Atlanta(43,151)*	8/19	L	23-29	MIAMI	(47.060)
8/30	W	40-21	SAN FRANCISCO(52,866)*	8/24	Ĺ	14-20	NEW YORK JETS	(, ,
9/5	W	31-20	at Dallas(41,117)*	σ ₁ = .	_			(00,01=)
9/11	L	0-6	at L.A. Rams(68,630)*				1985 (1-3)	
			1976 (5-1)	8/10	L	21-28	SAN FRANCISCO	
7/31	W	27-14	DALLAS(52,391)*	8/18	L	9-14	WASHINGTON	(56,939)
8/7	W	20-9	St. Louis at Phoenix, Ariz	8/24	L	17-23	MIAMI	(55,414)*
8/13	W	41-17	at NY Jets (Yankee Stadium)	8/30	W	26-7	at Cleveland	(44,926)*
	L		, , , , , , , , , , , , , , , , , , , ,				1986 (2-2)	
8/21		14-23	L.A. RAMS	0/10		0-32	at San Francisco	(61.004)
8/29	W	14-9	at San Francisco (52,704)	8/10	L W			
9/4	W	45-28	SEATTLE(51,487)*	8/16		24-19	DALLAS	, ,
			1977 (4-2)	8/22	W	24-10	NEW ENGLAND	(- , /
8/8	W	40-0	HOUSTON(51,777)*	8/28	L	22-25	CLEVELAND	(57,780)*
8/13	L	13-20	CHICAGO				1987 (1-3)	
8/18	Ĺ	10-12	at Seattle(62,187)*	8/15	L	16-42	SAN FRANCISCO	(53.838)*
8/27	W	35-7	SAN DIEGO(52,346)*	8/22	L	3-7	BUFFALO	(, ,
9/3	W	33-0	SAN FRANCISCO(53,442)*	8/30	W	34-10	at Dallas	` ' '.
9/9	W	21-0	at L.A. Rams(57,031)*	9/5	i	17-20	CHICAGO	
3/3	VV	21-0	, ,	5/5	_	17-20		(50,002)
			1978 (2-2)				1988 (1-3)	
8/5	W	14-13	at Chicago(54,758)*	8/6	L	10-24	at San Francisco	
8/12	L	7-21	NEW ENGLAND(53,335)*	8/13	L	17-27	DALLAS	(50,071)
8/20	W	31-14	at San Francisco	8/20	L	27-45	WASHINGTON	(45,982)*
8/26	L	3-28	L.A. RAMS	8/26	W	37-22	Chicago	(63,079)*
		-	,				1989 (0-4)	, , ,
7/00	141	00.40	1979 (3-2)	0/40		7.07		(00.700)+
7/28	W	20-13	Dallas at Canton, Ohio(20,648)	8/12	L	7-37	SAN FRANCISCO	(36,739)*
8/4	L	14-20	at Los Angeles(54,575)					*Night Game
								3

8/19	L	20-27	DALLAS(39,154)*	8/29	L	14-21	ARIZONA
8/26	L	21-23	Houston at Oakland				1999 (3-1)
9/2	L	38-41	CHICAGO(39,061)	0/7	۱۸/	10.17	at St. Louis
			1990 (4-1)	8/7 8/15	W	18-17 10-3	DALLAS(45,449)
8/5	L	10-17	New Orleans at London, England (63,106)*	-, -			
8/11	W	23-13	at San Francisco(66,455)*	8/30	L M	7-41	SAN FRANCISCO
8/18	W	16-14		9/3	W	14-21	ARIZONA(42,076)
-, -		-	DALLAS(31,120)				2000 (3-1)
8/24	W	20-3	at Chicago	8/5	L	17-31	at St. Louis
9/1	W	34-7	SAN DIEGO	8/13	W	21-20	at Dallas
			1991 (3-2)	8/18	W	23-17	DETROIT(32,365)
7/27	L	17-24	SAN FRANCISCO(51,513)	8/24	W	20-0	SEATTLE(32,012)
8/3	L	17-19	Miami at Tokyo, Japan				2001 (3-2)
8/12	W	13-10	at Dallas	8/4	W	21-14	DALLAS(37,978)*
8/17	W	13-10	CHICAGO(35,538)	8/11	W	10-7	at Arizona
8/23	W	17-7	at San Diego(48,509)*				at San Francisco
			1992 (1-3)	8/19	L	17-20 6-21	\ ', ', ',
8/8	L	10-24	at San Francisco(52,505)*	8/27	L		Dallas at Mexico City, Mexico (88,309)*
8/15	L		at L.A. Rams	8/31	W	24-13	GREEN BAY(38,783)*
-		16-19 (OT) 23-27	WASHINGTON(53,424)				2002 (2-2)
8/22	L W	-		8/8	L	6-20	at Dallas(62,836)*
8/29	VV	30-26	HOUSTON(50,084)	8/15	L	14-24	at Tennessee(68,531)*
			1993 (2-3)	8/24	W	17-10	SAN FRANCISCO(40,120)*
7/31	W	19-3	vs. Green Bay at Canton, Ohio(23,863)	8/29	W	31-3	ARIZONA
8/8	L	0-27	vs. San Francisco at Palo Alto (82,908)				2003 (1-3)
8/14	L	7-13	at Dallas	8/8	W	7-6	ST. LOUIS
8/20	L	7-18	at Indianapolis	8/14	L	7-6 10-14	at San Francisco
8/28	W	20-19	at L.A. Rams			6-21	MINNESOTA(37.411)*
			1994 (4-1)	8/22	L		(- , ,
7/31	W	25 22 (OT)	Denver at Barcelona, Spain (37,406)*	8/28	L	13-52	at Dallas
8/7	W	25-22 (OT) 27-19	at Dallas				2004 (3-1)
8/13	L	17-27	at Pittsburgh	8/14	W	30-33	at San Francisco(63,854)*
8/20	W	29-20	at L.A. Rams	8/21	L	20-21	DALLAS(35,000)*
8/27	W	24-23	at Houston	8/28	W	17-16	at Arizona(35,070)*
0/21	VV	24-23		9/2	W	28-24	ST. LOUIS(38,499)*
			1995 (3-1)***				2005 (1-3)
8/5	W	27-14	at Dallas	8/13	L	13-21	at San Francisco(61,446)*
8/12	W	27-22	ST. LOUIS	8/20	Ĺ	17-19	at Houston
8/18	L	17-20	at Minnesota(45,306)*	8/26	Ĺ	16-17	ARIZONA(36,408)*
8/25	W	32-24	NEW ENGLAND at Palo Alto(51,709)*	9/1	W	13-6	NEW ORLEANS(32,191)*
			1996 (2-3)	3/1	VV	13-0	
7/27	L	34-35	at Dallas				2006 (4-1)
8/2	W	26-3	at Arizona	8/6	W	16-10	Philadelphia at Canton, Ohio (22,200)*
8/8	L	19-24	SEATTLE(38,219)	8/14	W	16-13	at Minnesota(63,278)*
8/15	L	6-27	at Atlanta(30,553)*	8/20	W	23-7	SAN FRANCISCO(47,849)*
	W	<u> </u>) (·	8/25	W	21-3	DETROIT(43,889)*
8/23	VV	44-27	N.Y. JETS(40,795)*	8/31	L	7-30	at Seattle(67,158)*
			1997 (2-2)				2007 (2-2)
8/3	W	34-27	at Dallas	8/11	W	27-23	ARIZONA(39,911)*
8/8	L	24-37	GREEN BAY(42,956)	8/18	L	21-26	at San Francisco
8/16	W	18-16	NEW ORLEANS	8/24	W	20-10	ST. LOUIS(44,131)*
8/22	L	13-15	at Arizona	8/30	L	14-19	at Seattle(66,700)*
			1998 (2-2)	0/30	_	14-13	at ocatile(00,700)
8/8	W	16-3	at Dallas				
8/16	W	27-21	at Green Bay(60,067)				*Night Game
8/24	L	7-41	TAMPA BAY(32,017)*				***First season of Raiders return to Oakland
0,27	_	7 71					i not obacon of rialdoro fotam to daniand

LEAGUE GAMES Vs. ALL OPPONENTS

Opponent	1st Met	W	L	Т	Win Pct.
Arizona Cardinals	1973	5	2	0	.714
Atlanta Falcons	1971	7	4	0	.636
Baltimore Ravens	1996	1	3	0	.250
Buffalo Bills	1960	19	15	0	.558
Carolina Panthers	1997	2	1	0	.667
Chicago Bears	1972	6	6	0	.500
Cincinnati Bengals	1968	17	8	0	.680
Cleveland Browns	1970	10	7	0	.588
Dallas Cowboys	1974	6	3	0	.677
Denver Broncos	1960	54	37	2	.593
Detroit Lions	1970	6	4	0	.600
Green Bay Packers	1972	5	5	0	.500
Houston Texans	2004	0	3	0	.000
Indianapolis Colts	1971	7	4	0	.636
Jacksonville Jaguars	1996	1	3	0	.250
Kansas City Chiefs	1960	43	50	2	.462
Miami Dolphins	1966	16	11	1	.727
Minnesota Vikings	1973	8	4	0	.666
New England Patriots	1960	14	13	1	.518
New Orleans Saints	1971	5	4	1	.556
New York Giants	1973	7	3	0	.700
New York Jets	1960	19	14	2	.576
Philadelphia Eagles	1971	4	5	0	.444
Pittsburgh Steelers	1970	8	8	0	.500
St. Louis Rams	1972	7	4	0	.636
San Diego Chargers	1960	54	40	2	.574
San Francisco 49ers	1970	6	4	0	.600
Seattle Seahawks	1977	27	23	0	.540
Tampa Bay Buccaneers	1976	5	1	0	.833
Tennessee Titans	1960	23	18	0	.561
Washington Redskins	1970	7	3	0	.700
TOTALS		400	313	11	.561

LEAGUE SEASON RESULTS

1960 ([6-8]
LIGHTON	1 /1/

9/11	L	22-37	HOUSTON (Kezar)(12,703)
9/16	L	16-34	DALLAS (Kezar)(8,021)*
9/25	W	14-13	at Houston (Jeppesen)(12,241)
10/2	L	14-31	at Denver(18,372)
10/9	W	20-19	at Dallas Texans (Cotton Bowl)(21,000)
10/16	W	27-14	BOSTON (Kezar)(11,500)
10/23	L	9-38	at Buffalo
10/28	W	28-27	at N.Y. Titans (Polo Grounds) (10,000)*

11/4	L	28-34	at Boston (Boston U.)(8,446)*
11/13	W	20-7	BUFFALO (Kezar)(8,800)
11/27	L	28-52	at L.A. Chargers (Coliseum)(15,075)
12/4	L	17-41	L.A. CHARGERS (Candlestick) (12,061)
12/11	L	28-31	N.Y. TITANS (Candlestick) (9,037)
12/17	W	48-10	DENVER (Candlestick)(5,159)
			1961 (2-12)
9/9	L	0-55	at Houston (Jeppesen)(16,231)*
9/17	L	0-44	at San Diego (Balboa) (20,216)
9/24	L	35-42	DALLAS TEXANS (Candlestick) (6,737)
10/1	W	33-19	DENVER (Candlestick)(8,361)
10/15	L	24-27	at Denver
10/22	L	10-41	SAN DIEGO (Candlestick) (12,014)
10/29	L	6-14	N.Y. TITANS (Candlestick)
11/5	W	31-22	at Buffalo(17,027)
11/11	L	12-23	at N.Y. Titans (Polo Grounds)(16,811)*
11/17	L	17-20	at Boston (Boston U.)(18,169)*
11/26	L	11-43	at Dallas Texans (Cotton Bowl)(14,500)
12/3	L	21-26	BUFFALO (Candlestick) (6,500)
12/10	L	21-35	BOSTON (Candlestick)(6,500)
12/17	L	16-47	HOUSTON (Candlestick) (4,821)
			1962 (1-13)
9/9	L	17-28	N.Y. TITANS (Youell)
9/23	L	16-26	DALLAS TEXANS (Youell)(12,500)
9/30	L	33-42	SAN DIEGO (Youell)(13,000)
10/5	L	7-44	at Denver(22,452)*
10/14	L	6-23	DENVER
10/20	L	6-14	at Buffalo
10/26	L	16-26	at Boston (Boston U.)
11/4	L	21-31	at N.Y. Titans (Polo Grounds)(18,247)
11/11	L	20-28	HOUSTON (Youell)(11,000)
11/18	L	6-10	BUFFALO (Youell)
11/25	L	7-35	at Dallas Texans (Cotton Bowl)(13,557)
12/2	L	21-31	at San Diego (Balboa)(17,874)
12/9	L	17-32	at Houston (Jeppesen) (27,400)
12/16	W	20-0	BOSTON (Youell)(8,000)
			1963 (10-4)
9/7	W	35-13	at Houston (Jeppesen) (24,749)*
9/15	W	35-17	BUFFALO (Youell)(17,568)
9/22	L	14-20	BOSTON (Youell)
9/28	L	7-10	at N.Y. Jets (Polo Grounds)(17,100)*
10/5	L	0-12	at Buffalo(24,846)*
10/11	L	14-20	at Boston (Fenway)
10/20	W	49-26	N.Y. JETS (Youell)
10/27	W	34-33	at San Diego (Balboa)(30,182)
11/3	W	10-7	KANSAS CITY (Youell)
11/8	W	22-7	at Kansas City (Municipal)(24,879)*
11/24	W	26-10	at Denver(14,763)
12/8	W	41-27	SAN DIEGO (Youell)
12/15	W	35-31	DENVER (Youell)
12/22	W	52-49	HOUSTON (Youell)(17,401)

*Night game

202 OAKLAND RAIDERS

			1964 (5-7-2)	11/5	W	21-17	at Denver(29,043)
9/13	L	14-17	BOSTON (Youell)(21,126)	11/19	W	31-17	MIAMI
9/19	L	28-42	at Houston (Jeppesen)(26,482)*	11/23	W	44-22	at Kansas City
9/27	Ĺ	9-21	KANSAS CITY (Youell)(18,163)	12/3	W	41-21	at San Diego
10/3	L	20-23	at Buffalo(36,451)*	12/10	W	19-7	at Houston (Rice)(36,375)
				12/17	W	38-29	N.Y. JETS(53,011)
10/10	L	13-35	at N.Y. Jets	·			
10/16	Т	43-43	at Boston (Fenway)	12/24	W	28-21	BUFFALO(30,738)
10/25	W	40-7	DENVER (Youell)(17,858)				POSTSEASON (1-1)
11/1	L	17-31	at San Diego (Balboa)(25,557)	12/31	W	40-7	HOUSTON (AFL Championship)(53,330)
11/8	L	7-42	at Kansas City(21,023)	1/14	L	14-33	Green Bay (SB II at Miami)(75,546)
11/15	W	20-10	HOUSTON (Youell)(16,375)				1968 (12-2)
11/22	W	35-26	N.Y. JETS (Youell)(15,589)	9/15	W	48-6	at Buffalo
11/29	T	20-20	at Denver(15,958)	9/21	W	47-21	at Miami
12/6	W	16-13	BUFFALO (Youell)(18,134)	9/29	W	24-15	at Houston(46,098)
12/20	W	21-20	SAN DIEGO (Youell)	10/6	W	41-10	BOSTON(40,036)
				10/0	L	14-23	SAN DIEGO(53,257)
0/40	147	07.40	1965 (8-5-1)	·			
9/12	W	37-10	KANSAS CITY (Youell)(18,569)	10/20	L	10-24	at Kansas City (50,015)
9/19	L	6-17	SAN DIEGO (Youell)(21,406)	10/27	W	31-10	CINCINNATI(37,083)
9/26	W	21-17	HOUSTON (Youell)(18,116)	11/3	W	38-21	KANSAS CITY(53,357)
10/3	L	12-17	at Buffalo	11/10	W	43-7	at Denver(50,002)
10/8	W	24-10	at Boston (Fenway)(24,824)*	11/17	W	43-32	N.Y. JETS
10/16	T	24-24	at N.Y. Jets	11/24	W	34-0	at Cincinnati (Nippert)(27,116)
10/24	W	30-21	BOSTON (Youell)(20,585)	11/28	W	13-10	BUFFALO
10/31	L	7-14	at Kansas City(18,354)	12/8	W	33-27	DENVER(47,754)
11/7	W	33-21	at Houston (Rice)(35,729)	12/15	W	34-27	at San Diego(40,698)
11/14	L	14-17	BUFFALO (Youell)				POSTSEASON (1-1)
11/21	W	28-20	at Denver(30,369)	12/22	W	41-6	KANSAS CITY (AFL Playoff)(53,357)
12/5	W	24-13	DENVER (Youell)	12/29	L	23-27	at N.Y. Jets (AFL Championship)(62,627)
12/12	W	24-14	N.Y. JETS (Youell)	: =, =0	_	_0	
12/12	L	14-24	at San Diego (Balboa)				1969 (12-1-1)
12/13	L	14-24		9/14	W	21-17	HOUSTON(49,361)
			1966 (8-5-1)	9/20	W	20-17	MIAMI
9/2	W	23-14	at Miami (Orange Bowl)(26,776)*	9/28	W	38-23	at Boston (Boston College)(19,069)
9/10	L	0-31	at Houston (Rice)(31,763)*	10/4	Т	20-20	at Miami
9/18	L	10-32	KANSAS CITY(50,746)	10/12	W	24-14	at Denver(49,511)
9/25	L	20-29	SAN DIEGO	10/19	W	50-21	BUFFALO
10/9	W	21-10	MIAMI	10/26	W	24-12	at San Diego(54,008)
10/16	W	34-13	at Kansas City	11/2	L	17-31	at Cincinnati(27,927)
10/23	W	24-21	at N.Y. Jets	11/9	W	41-10	DENVER(54 416)
10/30	L	21-24	at Boston (Fenway) (26,941)	11/16	W	21-16	SAN DIEGO(54,372)
11/6	W	38-23	HOUSTON	11/23	W	27-24	at Kansas City
11/13	W	41-19	at San Diego (Balboa) (26,230)	11/30	W	27-14	at N.Y. Jets
11/20	W	17-3	at Denver(26,703)	12/7	W	37-17	CINCINNATI(54,427)
11/24	L	10-31	BUFFALO	12/13	W	10-6	KANSAS CITY
	_		, ,	12/13	VV	10-0	POSTSEASON (1-1)
12/3	T	28-28	N.Y. JETS	10/01	۱۸/	FC 7	· ·
12/11	W	28-10	DENVER	12/21	W	56-7	HOUSTON (AFL Playoff)
			1967 (13-1)	1/4/70	L	7-17	KANSAS CITY (AFL Championship) (54,544)
9/10	W	51-0	DENVER				1970 (8-4-2)
9/17	W	35-7	BOSTON(26,289)	9/20	L	21-31	at Cincinnati
10/1	W	23-21	KANSAS CITY(50,268)	9/27	Т	27-27	at San Diego(42,109)
10/7	L	14-27	at N.Y. Jets	10/3	L	13-20	at Miami(57,540)*
10/15	W	24-20	at Buffalo	10/11	W	35-23	DENVER
10/22	W	48-14	at Boston (Fenway)	,			(0.1,100)
10/22	W	51-10	SAN DIEGO(53,474)				*Night game
10/23	V V	31-10	UNIN DIEGO(33,474)				i tigin guino

10/19	W	34-20	WASHINGTON(54,471)*	11/4	W	42-0	N.Y. GIANTS(53,964)
10/25	W	31-14	PITTSBURGH(54,423)	11/11	L	9-17	PITTSBURGH(53,987)
11/1	Т	17-17	at Kansas City(51,334)	11/18	L	3-7	CLEVELAND(53,889)
11/8	W	23-20	CLEVELAND(54,463)	11/25	W	31-3	SAN DIEGO(53,562)
11/15	W	24-19	at Denver(50,959)	12/2	W	17-6	at Houston(25,801)
11/22	W	20-17	SAN DIEGO	12/8	W	37-7	KANSAS CITY(53,061)
11/26	L	14-28	at Detroit (Tiger Stadium)(56,597)	12/16	W	21-17	DENVER(54,020)
12/6	W	14-13	at N.Y. Jets(62,905)				POSTSEASON (1-1)
12/12	W	20-6	KANSAS CITY(54,496)	12/22	W	33-14	PITTSBURGH (AFC Playoff)(53,662)
12/20	L	7-38	SAN FRANCISCO(54,535)	12/30	L	10-27	at Miami (AFC Championship)(80,047)
			POSTSEASON (1-1)				1974 (12-2)
12/27	W	21-14	MIAMI (AFC Playoff)(54,401)	9/16	L	20-21	at Buffalo(80,020)*
1/3/71	L	17-27	at Baltimore (AFC Championship)(56,368)	9/10	W	27-7	KANSAS CITY
			1971 (8-4-2)	9/29	W	17-0	at Pittsburgh
9/19	L	6-20	at New England (Schaefer)(55,405)	10/6	W	40-24	at Cleveland
9/26	W	34-0	at San Diego(54,084)	10/0	W	14-10	at San Diego
-	W	34-0 34-20	at Cleveland(84,084)	10/13	W	30-27	CINCINNATI(40,539)
10/4 10/10		27-16	, , , , , , , , , , , , , , , , , , ,	10/20	W	35-24	at San Francisco
	W	_	at Denver(51,200)				
10/17	W	34-10	PHILADELPHIA(54,615)	11/3	W	28-17	at Denver(51,706)
10/24	W	31-27	CINCINNATI	11/10	W	35-13	DETROIT(54,020)
10/31	T	20-20	KANSAS CITY(54,715)	11/17	W	17-10	SAN DIEGO(53,880)
11/7	T	21-21	at New Orleans (Tulane)(83,102)	11/24	L	17-20	DENVER(54,020)
11/14	W	41-21	HOUSTON	12/1	W	41-26	NEW ENGLAND(54,020)
11/21	W	34-33	SAN DIEGO(54,681)	12/8	W	7-6	at Kansas City(76,711)
11/28	L	14-37	BALTIMORE	12/14	W	27-23	DALLAS(54,020)*
12/5	L	14-23	at Atlanta(58,850)				POSTSEASON (1-1)
12/12	L	14-16	at Kansas City(51,215)	12/21	W	28-26	MIAMI (AFC Playoff)
12/19	W	21-13	DENVER	12/29	L	13-24	PITTSBURGH (AFC Championship)(54,004)
			1972 (10-3-1)				1975 (11-3)
9/17	L	28-34	at Pittsburgh(50,141)	9/22	W	31-21	at Miami
9/24	W	20-14	at Green Bay(56,263)	9/28	W	31-20	at Baltimore(41,023)
10/1	Т	17-17	SAN DIEGO	10/5	W	6-0	at San Diego(34,147)
10/9	W	34-0	at Houston(51,378)*	10/12	L	10-42	at Kansas City
10/15	W	28-16	BUFFALO	10/19	L	10-14	at Cincinnati(56,058)
10/22	L	23-30	DENVER	10/26	W	25-0	SAN DIEGO(53,791)
10/29	W	45-17	L.A. RAMS	11/2	W	42-17	at Denver(52,868)
11/5	L	14-27	at Kansas City(82,094)	11/9	W	48-10	NEW ORLEANS(53,764)
11/12	W	20-14	at Cincinnati	11/16	W	38-17	CLEVELAND(53,944)
11/19	W	37-20	at Denver(51,656)	11/23	W	26-23 (OT)	at Washington
11/26	W	26-3	KANSAS CITY (54,801)	11/30	W	37-34 (OT)	Atlanta(53,804)
12/3	W	21-19	at San Diego(54,611)	12/8	W	17-10	DENVER(54.037)*
12/11	W	24-16	N.Y. JETS	12/14	L	26-27	HOUSTON
12/17	W	28-21	CHICAGO(54,711)	12/21	W	28-20	KANSAS CITY(54,020)
,	••		POSTSEASON (0-1)	:=,=:	••		POSTSEASON (1-1)
12/23	L	7-13	at Pittsburgh (AFC Playoff)(50,350)	12/28	W	31-28	CINCINNATI (AFC Playoff)(53,994)
12,20	_	, .0		1/4/76	Ľ	10-16	at Pittsburgh (AFC Championship) (49,103)
			1973 (9-4-1)	174770	_	10 10	
9/16	L	16-24	at Minnesota				1976 (13-1)
9/23	W	12-7	MIAMI (Berkeley)	9/12	W	31-28	PITTSBURGH(52,718)
9/30	L	3-16	at Kansas City	9/20	W	24-21	at Kansas City(63,225)*
10/7	W	17-10	at St. Louis(49,051)	9/26	W	14-13	at Houston(45,426)
10/14	W	27-17	at San Diego(52,630)	10/3	L	17-48	at New England(59,837)
10/22	Т	23-23	at Denver(51,270)*				15D 1.
10/28	W	34-21	at Baltimore(59,008)				*Night game

10/10	W	27-17	at San Diego(52,546)	9/23	L	7-35	at Kansas City(69,308)
10/17	W	17-10	at Denver(63,532)	9/30	W	27-3	DENVER
10/24	W	18-14	GREEN BAY(53,751)	10/8	W	13-3	MIAMI
10/31	W	19-6	DENVER(53,805)	10/14	W	50-19	ATLANTA(54,446)
11/7	W	28-27	at Chicago(57,359)	10/21	L	19-28	at N.Y. Jets(60,372)
11/14	W	21-10	KANSAS CITY	10/25	W	45-22	SAN DIEGO
11/21	W	26-7	at Philadelphia(65,990)	11/4	W	23-10	SAN FRANCISCO
11/28	W	49-16	TAMPA BAY	11/11	L	17-31	at Houston
12/6	W	35-20	CINCINNATI(54,037)*	11/18	L	21-24	KANSAS CITY
12/12	W	24-0	SAN DIEGO	11/25	W	14-10	at Denver(75,103)
12/12	•••	24 0	POSTSEASON (3-0)	12/3	W	42-35	at New Orleans
12/18	W	24-21	NEW ENGLAND (AFC Playoff)(54,037)	12/9	W	19-14	CLEVELAND(54,583)
12/16	W	24-7	PITTSBURGH (AFC Championship)(53,821)	12/16	L	24-29	SEATTLE(54,538)
			Minnesota (SB XI at Pasadena) (103,424)	12/10	L	24-29	
1/9/77	W	32-14					1980 (11-5)
			1977 (11-3)	9/7	W	27-14	at Kansas City(57,055)
9/18	W	24-0	SAN DIEGO	9/14	L	24-30 (OT)	at San Diego(52,675)
9/25	W	16-7	at Pittsburgh	9/21	W	24-21	WASHINGTON(47,335)
10/3	W	37-28	at Kansas City	9/28	L	7-24	at Buffalo
10/9	W	26-10	at Cleveland(81,503)	10/5	L	17-31	KANSAS CITY
10/16	L	7-30	DENVER	10/12	W	38-24	SAN DIEGO(49,009)
10/23	W	28-27	at N.Y. Jets	10/20	W	45-34	at Pittsburgh
10/30	W	24-14	at Denver(75,086)	10/26	W	33-14	SEATTLE(51,141)
11/6	W	44-7	SEATTLE(54.027)	11/2	W	16-10	MIAMI
11/13	W	34-29	HOUSTON(54,598)	11/9	W	28-17	CINCINNATI(46,070)
11/13	L	7-12	at San Diego(52,127)	11/17	W	19-17	at Seattle
11/20	W		BUFFALO(54,598)*	11/23	L	7-10	at Philadelphia
		34-13	at L.A. Rams(71,039)			9-3	
12/4	L	14-20	, , ,	12/1	W		DENVER
12/11	W	35-13	MINNESOTA(54,598)	12/7	L	13-19	DALLAS(54,578)
12/18	W	21-20	KANSAS CITY(54,499)	12/14	W	24-21	at Denver(75,103)
			POSTSEASON (1-1)	12/21	W	33-17	at N.Y. Giants
12/24	W	37-31 (OT)	at Baltimore (AFC Playoff)(60,763)				POSTSEASON (4-0)
1/1/78	L	17-20	at Denver (AFC Championship)(75,044)	12/28	W	27-7	HOUSTON (AFC Wild Card Playoff) (54,539)
			1978 (9-7)	1/4/81	W	14-12	at Cleveland (AFC Playoff)(79,473)
9/3	L	6-14	at Denver(75,092)	1/11/81	W	34-27	at San Diego (AFC Championship)(52,675)
9/10	W	21-20	at San Diego	1/25/81	W	27-10	Philadelphia (SB XV at New Orleans) (75,500)
9/17	W	28-3	at Green Bay				1981 (7-9)
9/24	Ľ	14-21	NEW ENGLAND(53,500)*	9/6	L	7-9	at Denver(75,123)
10/1	W	25-19 (OT)	at Chicago(57,359)	9/14	W	36-10	at Minnesota(48.446)*
10/1	W	21-17	HOUSTON(54,468)	9/20	W	20-10	SEATTLE(47,141)
-				=			• • • • • • • • • • • • • • • • • • • •
10/15	W	28-6	KANSAS CITY(54,422)	9/27	L	0-16	at Detroit(80,638)
10/22	L	7-27	at Seattle	10/4	L	0-17	DENVER
10/29	L	23-27	SAN DIEGO(54,599)	10/11	L	0-27	at Kansas City
11/5	W	20-10	at Kansas City	10/18	W	18-16	TAMPA BAY
11/13	W	34-21	at Cincinnati (56,524)*	10/25	L	17-28	KANSAS CITY(45,783)
11/19	W	29-17	DETROIT(54,422)	11/1	W	27-17	NEW ENGLAND(46,796)
11/26	L	16-17	SEATTLE(54.599)	11/8	L	16-17	at Houston(53,465)
12/3	L	6-21	DENVER	11/15	W	33-17	at Miami(67,531)
12/10	L	6-23	at Miami(75,419)	11/22	L	21-55	SAN DIEGO(54,568)
12/17	W	27-20	MINNESOTA(54,599)	11/29	W	32-31	at Seattle(64,750)
			1979 (9-7)	12/7	W	30-27	PITTSBURGH(54,555)*
9/2	W	24-17	at L.A. Rams(63,925)	12/13	L	6-23	CHICAGO(45,825)
			,	12/21	L	10-23	at San Diego(52,975)*
9/9	L	10-30	at San Diego(52,413)	•			
9/16	L	10-27	at Seattle(64,761)				*Night game

			1982 (8-1)				1985 (12-4)
9/12	W	23-17	at San Francisco	9/8	W	31-0	N.Y. JETS(61,009)
9/19	W	38-14	at Atlanta(59,719)	9/12	L	20-36	at Kansas City(74,359)*
11/22	W	28-24	SAN DIEGO (L.A. Coliseum)	9/22	L	10-34	SAN FRANCISCO(92,487)
11/28	L	17-31	at Cincinnati	9/29	W	35-20	at New England(60,793)
12/5	W	28-23	SEATTLE(52,250)	10/6	W	19-10	KANSAS CITY(61,409)
12/12	W	21-16	at Kansas City(37,043)	10/13	W	23-13	NEW ORLEANS(56,269)
12/18	W	37-31	L.A. RAMS	10/20	W	21-20	at Cleveland(79,833)
12/26	W	27-10	DENVER(54,107)	10/28	W	34-21	SAN DIEGO(72,022)*
1/2/83	W	41-34	at San Diego	11/3	L	3-33	at Seattle
			POSTSEASON (1-1)	11/10	L	34-40 (OT)	at San Diego(60,142)
1/8/83	W	27-10	CLEVELAND (AFC Playoff Round 1) (57,246)	11/17	W	13-6	CINCINNATI(59,012)
1/15/83	L	14-17	N.Y. JETS (AFC Playoff Round 2)(90,688)	11/24	W	31-28 (OT)	DENVER
., ,				12/1	W	34-24	at Atlanta
0/4	147	00.40	1983 (12-4)	12/8	W	17-14 (OT)	at Denver
9/4	W	20-10	at Cincinnati	12/15	W	13-3	SEATTLE(81,201)
9/11	W	20-6	HOUSTON(43,609)	12/23	W	16-6	at L.A. Rams
9/19	W	27-14	MIAMI(60,696)*	, _ 0	•••		POSTSEASON (0-1)
9/25	W	22-7	at Denver(75,103)	1/5/86	L	20-27	NEW ENGLAND (AFC Playoff) (89,289)
10/2	L	35-37	at Washington	1/0/00	_	20 21	
10/9	W	21-20	KANSAS CITY(46,596)				1986 (8-8)
10/16	L	36-38	at Seattle(64,880)	9/7	L	36-38	at Denver(75,898)
10/23	W	40-38	at Dallas(65,070)*	9/14	L	6-10	at Washington(55,622)
10/30	L	21-34	SEATTLE(54,562)	9/21	L	9-14	N.Y. GIANTS(73,318)
11/6	W	28-20	at Kansas City(77,865)	9/28	W	17-13	SAN DIEGO(67,147)
11/13	W	22-20	DENVER(57,562)	10/5	W	24-17	at Kansas City(78,671)
11/20	W	27-24	at Buffalo	10/12	W	14-10	SEATTLE(73,055)
11/27	W	27-12	N.Y. GIANTS(49,103)	10/19	W	30-28	at Miami(75,284)
12/1	W	42-10	at San Diego(49,956)*	10/26	W	28-17	at Houston(46,459)
12/11	L	24-34	ST. LOUIS	11/2	L	10-21	DENVER(92,496)
12/18	W	30-14	SAN DIEGO	11/9	W	17-13	at Dallas(63,147)
			POSTSEASON (3-0)	11/16	W	27-14	CLEVELAND(70,030)
1/1/84	W	38-10	PITTSBURGH (AFC Divisional Playoff) (92,434)	11/20	W	37-31 (OT)	at San Diego(60,692)*
1/8/84	W	30-14	SEATTLE (AFC Championship)(92,335)	11/30	L	27-33 (OT)	PHILADELPHIA(60,117)
1/22/84	W	38-9	Washington (SB XVIII at Tampa)(72,920)	12/8	L	0-37	at Seattle(64,944)*
			1984 (11-5)	12/14	L	17-20	KANSAS CITY(68,771)
9/2	W	24-14	at Houston(52,678)	12/21	L	24-30	INDIANAPOLIS(55,147)
9/9	W	28-7	GREEN BAY(54,057)				1987 (5-10)
9/9 9/16	W	22-20	at Kansas City	9/13	W	20-0	at Green Bay(56,999)
9/10	W	33-30	SAN DIEGO(80,674)*	9/20	W	27-7	DETROIT(50,999)
9/24	L	13-16	at Denver(75,100)	10/4	W	35-17	KANSAS CITY
	W	28-14	SEATTLE(80,929)	•	L VV	14-30	at Denver
10/7	W		MINNESOTA(54,323)	10/12	L		SAN DIEGO(33,492)
10/14		23-20	(- ,)	10/18	L	17-23	SEATTLE(59,010)
10/21	W	44-37	at San Diego	10/25	L	13-35	(,,
10/28	L	19-22 (OT)	DENVER(92,469)	11/1	Ŀ	23-26	at New England(61,000)
11/4	L	6-17	at Chicago(65,790)	11/8	L	20-31	at Minnesota
11/12	L	14-17	at Seattle	11/15	L	14-16	at San Diego(61,970)
11/18	W	17-7	KANSAS CITY(61,015)	11/22	L	17-23	DENVER(68,116)
11/25	W	21-7	INDIANAPOLIS(49,423)	11/30	W	37-14	at Seattle(64,640)*
12/2	W	45-34	at Miami(75,151)	12/6	W	34-21	BUFFALO
12/10	W	24-3	at Detroit	12/13	L	10-16	at Kansas City(70,219)
12/16	L	7-13	PITTSBURGH(87,291)	12/20	L	17-24	CLEVELAND(51,019)
			POSTSEASON (0-1)	12/27	L	3-6	CHICAGO(86,011)
12/22	L	7-13	at Seattle (AFC Wild Card Playoff)(64,910)				*Night game

210 OAKLAND RAIDERS

							DOCTOF 4 CON (4.4)
0/4	147	04.40	1988 (7-9)	1/10/01	14/	00.10	POSTSEASON (1-1)
9/4	W	24-13	SAN DIEGO(45,171)	1/13/91	W	20-10	CINCINNATI (AFC Playoff) (92,488)
9/11	L	35-37	at Houston(47,305)	1/20/91	L	3-51	at Buffalo (AFC Championship)(80,632)
9/18	L	17-22	L.A. RAMS				1991 (9-7)
9/26	W	30-27 (OT)	at Denver	9/1	L	17-47	at Houston
10/2	L	21-45	CINCINNATI(45,584)	9/8	W	16-13	DENVER
10/9	L	14-24	MIAMI(55,178)	9/15	W	16-0	INDIANAPOLIS(42,008)
10/16	W	27-17	at Kansas City(78,516)	9/22	L	17-21	at Atlanta(59,241)
10/23	L	6-20	at New Orleans	9/29	W	12-6	SAN FRANCISCO(92,488)
10/30	W	17-10	(, ,	10/6	L	13-21	SAN DIEGO
11/6	W	13-3	at San Diego(60,786)* at San Francisco(64,523)	10/13	W	23-20 (OT)	at Seattle(64,605)*
11/13	W L	9-3 6-12	ATLANTA(48,108)	10/20	W	20-17	L.A. RAMS
11/20			, ,	10/28	L	21-24	at Kansas City(77,870)*
11/28	L W	27-35 21-20	at Seattle	11/10	W	17-16	at Denver
12/4	L	21-20	at Buffalo	11/17	W	31-7	SEATTLE(50,302)
12/11 12/18	L	37-43	SEATTLE	11/24	W	38-14	at Cincinnati
12/10	L	37-43		12/1	W	9-7	at San Diego(61,610)*
			1989 (8-8)	12/8	L	27-30 (OT)	BUFFALO
9/10	W	40-14	SAN DIEGO	12/16	L	0-27	at New Orleans(68,625)*
9/17	L	19-24	at Kansas City(77,649)	12/22	L	21-27	KANSAS CITY(67,012)
9/24	L	21-31	at Denver(76,055)				POSTSEASON (0-1)
10/1	L	20-24	SEATTLE(48,002)	12/28	L	6-10	at Kansas City (AFC Wild Card Playoff)(77,191)
10/9	W	14-7	at N.Y. Jets				1992 (7-9)
10/15	W	20-14	KANSAS CITY(44,131)	9/6	L	13-17	at Denver
10/22	L	7-10	at Philadelphia	9/13	L	21-24 (OT)	at Cincinnati
10/29	W	37-24	WASHINGTON	9/20	L	16-28	CLEVELAND(48,537)
11/5	W	28-7	CINCINNATI	9/28	L	7-27	at Kansas City
11/12	L	12-14	at San Diego(62,257)*	10/4	W	13-10	N.Y. GIANTS
11/19	L	7-23	at Houston	10/11	W	20-3	BUFFALO
11/26	W	24-21	NEW ENGLAND	10/18	W	19-0	at Seattle
12/3	W	16-13 (OT)	DENVER(90,016)	10/25	L	13-28	DALLAS(92,488)
12/10	W	16-14	PHOENIX(46,053)	11/8	L	10-31	at Philadelphia
12/17	L	17-23	at Seattle(64,632)*	11/15	W	20-3	SEATTLE(58,564)
12/24	L	17-34	at N.Y. Giants(77,073)	11/22	W	24-0	DENVER
			1990 (12-4)	11/29	L	3-27	at San Diego(62,350)
9/9	W	14-9	DENVER	12/6	W	28-7	KANSAS CITY(45,227)
9/16	W	17-13	at Seattle(64,531)	12/14	L	7-20	at Miami(72,220)*
9/23	W	20-3	PITTSBURGH	12/20	L	14-36	SAN DIEGO
9/30	W	24-10	CHICAGO(81,237)	12/26	W	21-20	at Washington
10/7	L	24-38	at Buffalo(80,332)*				1993 (10-6)
10/14	W	24-17	SEATTLE(51,101)	9/5	W	24-7	MINNESOTA(45,136)
10/21	W	24-9	at San Diego(62,565)	9/12	W	17-13	at Seattle
11/4	L	7-9	at Kansas City(77,937)	9/19	1	16-19	CLEVELAND(49,101)
11/11	L	16-29	GREEN BAY	10/3	L	9-24	at Kansas City
11/19	W	13-10	at Miami	10/10	W	24-20	N.Y. JETS
11/25	L	24-27	KANSAS CITY(65,303)	10/18	W	23-20	at Denver
12/2	W	23-20	at Denver	10/31	L	23-30	SAN DIEGO
12/10	W	38-31	at Detroit	11/7	W	16-14	at Chicago
12/16	W	24-7	CINCINNATI	11/14	L	20-31	KANSAS CITY(67,800)
12/22	W	28-24	at Minnesota(63,314)	11/21	W	12-7	at San Diego
12/30	W	17-12	SAN DIEGO(64,445)	11/28	L	10-16	at Cincinnati
				12/5	W	25-24	at Buffalo
				7.5			*Night game
							raight game

12/12	W	27-23	SEATTLE(38,540)	11/24	W	27-21	at Seattle(55,057)
12/19	W	27-20	TAMPA BAY(42,453)	12/1	W	17-7	MIAMI
12/26	L	0-28	at Green Bay(59,507)	12/9	W	26-7	KANSAS CITY(61,587)*
1/2/94	W	33-30 (OT)	DENVER	12/15	L	19-24	at Denver(75,896)
			POSTSEASON (1-1)	12/22	L	21-28	SEATTLE(47,357)
1/9/94	W	42-24	DENVER (AFC Wild Card Playoff) (67,800)				1997 (4-12)
1/15/94	L	23-29	at Buffalo (AFC Playoff)(80,290)	8/31	L	21-24 (OT)	at Tennessee
			1994 (9-7)	9/8	Ĺ	27-28	KANSAS CITY
9/5	1	14-44	at San Francisco(69,357)*	9/14	W	36-31	at Atlanta(47,922)
9/11	Ĺ	9-38	SEATTLE(48,040)	9/21	L	22-23	at N.Y. Jets
9/18	w	48-16	at Denver	9/28	W	35-17	ST. LOUIS
9/25	L	24-26	SAN DIEGO(56.037)	10/5	L	10-25	SAN DIEGO(42,600)
10/9	W	21-17	at New England	10/19	W	28-25	DENVER
10/16	L	17-20 (OT)	at Miami(74,207)	10/15	L	34-45	at Seattle
10/10	W	30-17	ATLANTA(43,190)	11/2	Ĺ	14-38	at Carolina
10/23	W	17-14	HOUSTON(43,221)	11/9	L	10-13	NEW ORLEANS
11/6	L	3-13	at Kansas City(43,221)	11/16	W	38-13	
-				·			at San Diego(65,714)*
11/13	W	20-17	at L.A. Rams	11/24	L	3-31	at Denver
11/20	W	24-19	NEW ORLEANS	11/30	L	16-34	
11/27	L	3-21	PITTSBURGH(60,399)	12/7	L	0-30	at Kansas City
12/5	W	24-17	at San Diego(63,604)*	12/14	L	21-22	SEATTLE(40,124)
12/11	W	23-13	DENVER	12/21	L	9-20	JACKSONVILLE
12/18	W	17-16	at Seattle(65,991)*				1998 (8-8)
12/24	L	9-19	KANSAS CITY(67,642)	9/6	L	8-28	at Kansas City(79,765)
			1995 (8-8)***	9/13	W	20-17	N.Y. GIANTS
9/3	W	17-7	SAN DIEGO	9/20	L	17-34	DENVER
9/10	W	20-8	at Washington	9/27	W	13-12	at Dallas
9/17	L	17-23 (OT)	at Kansas City(79,359)	10/4	W	23-20	at Arizona
9/24	W	48-17	PHILADELPHIA(50,101)	10/11	W	7-6	SAN DIEGO(42,467)
10/1	W	47-10	at N.Y. Jets	10/25	W	27-10	CINCINNATI
10/8	W	34-14	SEATTLE(50,732)	11/1	W	31-18	at Seattle(66,246)*
10/16	L	0-27	at Denver(75,964)*	11/8	L	10-13	at Baltimore
10/22	W	30-17	INDIANAPOLIS(54,444)	11/15	W	20-17	SEATTLE(51,527)
11/5	W	20-17	at Cincinnati	11/22	L	14-40	at Denver
11/12	W	17-13	at N.Y. Giants	11/29	L	19-29	WASHINGTON
11/19	Ĺ	21-34	DALLAS(54,444)	12/6	Ĺ	17-27	MIAMI
11/27	Ĺ	6-12	at San Diego(63,177)*	12/13	Ĺ	21-44	at Buffalo
12/3	Ē	23-29	KANSAS CITY(54,444)	12/20	W	17-10	at San Diego(60,716)
12/10	Ĺ	10-29	PITTSBURGH(54.444)	12/26	L	24-31	KANSAS CITY(52,679)
12/17	Ē	10-44	at Seattle(66,127)*	12,20	_	2.0.	
12/24	Ĺ	28-31	DENVER	- 4			1999 (8-8)
12/24	_	2001	,	9/12	L	24-28	at Green Bay(59,872)
			1996 (7-9)	9/19	W	22-17	at Minnesota(64,080)
9/1	L	14-19	at Baltimore	9/26	W	24-17	CHICAGO(50,458)
9/8	L	3-19	at Kansas City(79,523)	10/3	L	21-22	at Seattle(66,400)*
9/15	W	17-3	JACKSONVILLE	10/10	L	13-16	DENVER (55,704)
9/22	L	34-40	SAN DIEGO	10/17	W	20-14	at Buffalo(71,113)
9/29	L	17-19	at Chicago(66,944)	10/24	W	24-23	N.Y. JETS
10/6	W	34-13	at N.Y. Jets	10/31	L	9-16	MIAMI
10/13	W	37-21	DETROIT(50,125)	11/14	W	28-9	SAN DIEGO
10/21	W	23-14	at San Diego(62,583)*	11/22	L	21-27 (OT)	at Denver(75,870)*
11/4	L	21-22	DENVER	11/28	L	34-37	KANSAS CITY(48,632)
11/10	L	17-20 (OT)	at Tampa Bay				*Night Game
11/17	L	13-16 (OT)	MINNESOTA(47,175)*				***First season of Raiders return to Oakland
		` '	, ,				i not occorr of rialders return to Carland

12/5	W	30-21	SEATTLE(44,716)	11/3	L	20-23(OT)	SAN FRANCISCO(62,660)
12/9	L	14-21	at Tennessee(66,357)*	11/11	W	34-10	at Denver(76,643)*
12/19	W	45-0	TAMPA BAY	11/17	W	27-20	NEW ENGLAND
12/26	L	20-23	at San Diego(63,846)	11/24	W	41-20	at Arizona
1/2	W	41-38 (OT)	at Kansas City(79,026)	12/2	W	26-20	N.Y. JETS(62,257)*
			2000 (12-4)	12/8	W	27-7	at San Diego(67,968)
9/3	W	9-6	SAN DIEGO	12/15	L	17-23	at Miami
9/10	W	38-31	at Indianapolis	12/22	W	28-16	DENVER
9/17	L	24-33	DENVER	12/28	W	24-0	KANSAS CITY(62,078)
9/24	W	36-10	CLEVELAND(45.702)				POSTSEASON (2-1)
10/8	W	34-28 (OT)	at San Francisco	1/12/03	W	30-10	N.Y. JETS (AFC Playoff)
10/15	W	20-17	at Kansas City	1/19/03	W	41-24	TENNESSEE (AFC Championship) (62,544)
10/22	W	31-3	SEATTLE(57.490)	1/26/03	L	21-48	TAMPA BAY (SB XXXVII at San Diego)(67,603)
10/29	W	15-13	at San Diego(66,659)*				2003 (4-12)
11/5	W	49-31	KANSAS CITY(62,428)	9/7	L	20-25	at Tennessee(68,809)*
11/13	Ľ	24-27	at Denver	9/14	W	23-20	CINCINNATI
11/19	W	31-22	at New Orleans(64,900)	9/22	Ľ	10-31	at Denver
11/13	W	41-14	ATLANTA(55,175)	9/28	W	34-31	SAN DIEGO (OT)
12/3	L	20-21	at Pittsburgh(55,811)	10/5	L	21-24	at Chicago(61,099)
12/3	W	31-7	N.Y. JETS(62,632)*	10/3	L	7-13	at Cleveland
12/16	L	24-27	at Seattle(68,681)	10/20	L	10-17	KANSAS CITY(62,391)*
•	W		CAROLINA	•			
12/24	VV	52-9		11/2	L	13-23	at Detroit
1/0/01	14/	07.0	POSTSEASON (1-1)	11/9	L	24-27	· ,
1/6/01	W	27-0	MIAMI (AFC Divisional Playoff)	11/16	W	28-18	MINNESOTA(56,653)
1/14/01	L	3-16	BALTIMORE (AFC Championship)(62,748)	11/23	L	24-27	at Kansas City
			2001 (10-6)	11/30	L	8-22	DENVER
9/9	W	27-24	at Kansas City(78,844)	12/7	L	7-27	at Pittsburgh(53,079)
9/23	L	15-18	at Miami(73,404)	12/14	W	20-12	BALTIMORE
9/30	W	38-14	SEATTLE(54,629)	12/22	L	7-41	GREEN BAY
10/7	W	28-21	DALLAS(61,535)	12/28	L	14-21	at San Diego(62,222)
10/14	W	23-18	at Indianapolis				2004 (5-11)
10/28	W	20-10	at Philadelphia	9/12	L	21-24	at Pittsburgh
11/5	W	38-28	DENVER	9/19	W	13-10	BUFFALO
11/11	L	27-34	at Seattle(67,231)*	9/26	W	30-20	TAMPA BAY(60,874)*
11/18	W	34-24	SAN DIEGO	10/3	L	17-30	at Houston
11/25	W	28-10	at N.Y. Giants	10/10	L	14-35	at Indianapolis
12/2	Ĺ	31-34 (OT)	ARIZONA(46,601)	10/17	L	3-31	DENVER
12/9	W	28-26	KANSAS CITY(60.784)	10/24	Ĺ	26-31	NEW ORLEANS
12/15	W	13- 6	at San Diego(67,349)*	10/31	Ĺ	14-42	at San Diego(66,210)
12/10	Ľ	10-13	TENNESSEE(61,934)*	11/7	W	27-24	at Carolina
12/30	Ĺ	17-23	at Denver	11/21	Ľ	17-23	SAN DIEGO(46,905)
1/6/02	Ĺ	22-24	N.Y. JETS(62,011)	11/28	W	25-24	at Denver
1/0/02	_	22-2 4	POSTSEASON (1-1)	12/5	1	27-34	KANSAS CITY(51,292)
1/12/02	\٨/	38-24	N.Y. JETS (AFC Wild Card Playoff) (61,503)	12/12	Ĺ	10-35	at Atlanta(70,616)
1/12/02		13-16(OT)	at New England (AFC Divisional Playoff) (60,292)*	12/12	W	40-35	TENNESSEE
1/19/02	L	13-10(01)		12/19	L	30-31	at Kansas City
			2002 (11-5)			6-13	JACKSONVILLE(41,112)
9/8	W	31-17	SEATTLE(53,260)	1/2	L	0-13	, , ,
9/15	W	30-17	at Pittsburgh				2005 (4-12)
9/29	W	52-25	TENNESSEE(58,719)	9/8	L	20-30	at New England(68,756)*
10/6	W	49-31	at Buffalo	9/18	L	17-23	KANSAS CITY(62,273)*
10/13	L	13-28	at St. Louis	9/25	L	20-23	at Philadelphia(67,735)
10/20	L	21-27(OT)	SAN DIEGO(60,974)				
10/27	L	10-20	at Kansas City				*Night Game

10/2 10/16 10/23 10/30 11/6 11/13 11/20 11/27 12/4 12/11	W L W L L L	19-13 14-27 38-17 34-25 23-27 17-31 16-13 21-33 10-34 10-26	DALLAS .(62,400) SAN DIEGO .(52,666) BUFFALO .(42,779) at Tennessee .(69,149) at Kansas City .(79,033) DENVER .(62,779) at Washington .(90,129) MIAMI .(49,097) at San Diego .(66,436)* at New York Jets .(77,561)
12/18 12/24 12/31	L L L	7-9 3-22 21-30	CLEVELAND
12/31	L	21-30	
9/11 9/17 10/01 10/08 10/15 10/22 10/29 11/06 11/12 11/19 11/26 12/03 12/10 12/17 12/23 12/31	L L L W W L L L L	0-27 6-28 21-24 20-34 3-13 22- 9 20-13 0-16 13-17 13-17 14-21 14-23 10-27 0-20 9-20 3-23	2006 (2-14) SAN DIEGO (62,578)* at Baltimore (70,744) CLEVELAND (61,426) at San Francisco (68,368) at Denver (76,691)* ARIZONA (61,595) PITTSBURGH (62,385) at Seattle (67,816)* DENVER (62,094) at Kansas City (78,097) at San Diego (66,105) HOUSTON (46,276) at Cincinnati (65,882) ST. LOUIS (50,164) KANSAS CITY (61,446)* at New York Jets (78,039)
9/9 9/16 9/23 9/30 10/14 10/21 10/28 11/04 11/11 11/18 11/25 12/2 12/9 12/16 12/23 12/30	L W L L L L L L	21-36 20-23 26-24 35-17 14-28 10-12 9-13 17-24 6-17 22-29 20-17 34-20 7-38 14-21 11-49 17-30	2007 (4-12) DETROIT (61,547) at Denver (76,784) CLEVELAND (51,075) at Miami (70,621) at San Diego (67,523) KANSAS CIYTY (62,240) at Tennessee (69,143) HOUSTON (49,603) CHICAGO (62,715) at Minnesota (62,960) at Kansas City (76,210) DENVER (61,990) at Green Bay (70,828) INDIANAPOLIS (62,000) at Jacksonville (66,905) SAN DIEGO (61,706)

*Night Game

OPPONENTS BY SERIES

(Leagu	e Games Only)	1977	-at Oakland 34, Buffalo 13
RAIDE	RS vs *ARIZONA	1980	-at Buffalo 24, Oakland 7
	s lead series, 5-2	1983	-Los Angeles 27, at Buffalo 24
1973	-Oakland 17, at St. Louis 10	1987	-at Los Angeles 34, Buffalo 21
1983	-St. Louis 34, at Los Angeles 24	1988	-at Buffalo 37, Los Angeles 21
1989	-at Los Angeles 16, Phoenix 14	1990	-at Buffalo 38, Los Angeles 24
1998	-Oakland 23, at Arizona 20	1991	-Buffalo 30, at Los Angeles 27 (OT)
2001	-Arizona 34, at Oakland 31 (OT)	1992	-at Los Angeles 20, Buffalo 3
2002	-Oakland 41, at Arizona 20	1993	-Los Angeles 25, at Buffalo 24
2006	-at Oakland 22, Arizona 9	1998	-at Buffalo 44, Oakland 21
	nise in St. Louis prior to 1988; known	1999	-Oakland 20, at Buffalo 14
	enix Cardinals prior to 1994.	2002	-Oakland 49, at Buffalo 31
	RS vs. ATLANTA	2004	-at Oakland 13, Buffalo 10
	s lead series, 7-4	2005	-at Oakland 38, Buffalo 17
1971	-at Atlanta 24, Oakland 13	RAIDE	ERS vs. CAROLINA
1975	-at Oakland 37, Atlanta 34 (OT)		s lead series, 2-1
1979	-at Oakland 50, Atlanta 19	1997	-at Carolina 38, Oakland 14
1982	-Los Angeles 38, at Atlanta 14	2000	-at Oakland 52, Carolina 9
1985	-Los Angeles 36, at Atlanta 14 -Los Angeles 34, at Atlanta 24	2004	-Oakland 27, at Carolina 24
1988	-Atlanta 12, at Los Angeles 6	PAIDI	ERS vs. CHICAGO
1991	-at Atlanta 21, Los Angeles 17	Tie seri	
1994	-at Los Angeles 30, Atlanta 17	1972	-at Oakland 28, Chicago 21
1997	-Oakland 36, at Atlanta 31	1976	-Oakland 28, at Chicago 27
2000	-at Oakland 41, Atlanta 14	1978	-Oakland 25, at Chicago 19 (OT)
2004	-at Atlanta 35, Oakland 10	1981	-Chicago 23, at Oakland 6
	ERS vs. BALTIMORE	1984	-at Chicago 17, Los Angeles 6
	ore lead series, 3-1	1987	-Chicago 6, at Los Angeles 3
	•	1990	-at Los Angeles 24, Chicago 10
1996 1998	-at Baltimore 19, Oakland 14 -at Baltimore 13, Oakland 10	1993	-Los Angeles 16, at Chicago 14
2003	-at Oakland 20, Baltimore 12	1996	-at Chicago 19, Oakland 17
2006	-at Baltimore 28, Oakland 6	1999	-at Oakland 24, Chicago 17
	·	2003	-at Chicago 24, Oakland 21
	RS vs. BUFFALO	2007	Chicago 17, at Oakland 6
	s lead series, 19-15		ERS vs. CINCINNATI
1960	-at Buffalo 38, Oakland 9 at Oakland 20, Buffalo 7		s lead series, 17-8
1961	-Oakland 31, at Buffalo 22	1968	-at Oakland 31, Cincinnati 10
1001	Buffalo 26, at Oakland 21		Oakland 34, at Cincinnati 0
1962	-at Buffalo 14, Oakland 6	1969	-at Cincinnati 31, Oakland 17
1002	Buffalo 10, at Oakland 6		at Oakland 37, Cincinnati 17
1963	-at Oakland 35, Buffalo 17	1970	-at Cincinnati 31, Oakland 21
.000	at Buffalo 12, Oakland 0	1971	-at Oakland 31, Cincinnati 27
1964	-at Buffalo 23, Oakland 20	1972	-Oakland 20, at Cincinnati 14
	at Oakland 16, Buffalo 13	1974	-at Oakland 30, Cincinnati 27
1965	-at Buffalo 17, Oakland 12	1975	-at Cincinnati 14, Oakland 10
.000	Buffalo 17, at Oakland 14	1976	-at Oakland 35, Cincinnati 20
1966	-Buffalo 31, at Oakland 10	1978	-Oakland 34, at Cincinnati 21
1967	-Oakland 24, at Buffalo 20	1980	-at Oakland 28, Cincinnati 17
	at Oakland 28, Buffalo 21	1982	-at Cincinnati 31, Los Angeles 17
1968	-Oakland 48, at Buffalo 6	1983	-Los Angeles 20, at Cincinnati 10
	at Oakland 13, Buffalo 10	1985	-at Los Angeles 13, Cincinnati 6
1969	-at Oakland 50, Buffalo 21	1988	-Cincinnati 45, at Los Angeles 21
1972	-at Oakland 28, Buffalo 16	1989	-at Los Angeles 28, Cincinnati 7
1974	-at Buffalo 21, Oakland 20	1990	-at Los Angeles 24, Cincinnati 7

1991	-Los Angeles 38, at Cincinnati 14	1969	-Oakland 24, at Denver 14	1998	-Denver 34, at Oakland 17	1991	-at Los Angeles 16, Indianapolis 0
1992	-at Cincinnati 24, Los Angeles 21 (OT)		at Oakland 41, Denver 10		at Denver 40, Oakland 14	1995	-at Oakland 30, Indianapolis 17
1993	-at Cincinnati 16, Los Angeles 10	1970	-at Oakland 35, Denver 23	1999	-Denver 16, at Oakland 13	2000	-Oakland 38, at Indianapolis 31
1995	-Oakland 20, at Cincinnati 17		Oakland 24, at Denver 19	0000	at Denver 27, Oakland 21 (OT)	2001	-Oakland 23, at Indianapolis 18
1998	-at Oakland 27, Cincinnati 10	1971	-Oakland 27, at Denver 16	2000	-Denver 33, at Oakland 24	2004	-at Indianapolis 35, Oakland 14
2003	-at Oakland 23, Cincinnati 20		at Oakland 21, Denver 13	0004	at Denver 27, Oakland 24	2007	-Indianapolis 21, at Oakland 14
2006	-at Cincinnati 27, Oakland 10	1972	-Denver 30, at Oakland 23	2001	-at Oakland 38, Denver 28		chise in Baltimore prior to 1984.
RAID	ERS vs. CLEVELAND		Oakland 37, at Denver 20	0000	at Denver 23, Oakland 17	I	ERS vs. JACKSONVILLE
Raider	s lead series, 10-7	1973	-at Denver 23, Oakland 23	2002	-Oakland 34, Denver 10	Jacks	onville leads series, 3-1
1970	-at Oakland 23, Cleveland 20		at Oakland 21, Denver 17	0000	at Oakland 28, Denver 16	1996	-at Oakland 17, Jacksonville 3
1971	-Oakland 34, at Cleveland 20	1974	-Oakland 28, at Denver 17	2003	-at Denver 31, Oakland 10	1997	-Jacksonville 20, at Oakland 9
1973	-Cleveland 7, at Oakland 3		Denver 20, at Oakland 17	0004	Denver 22, Oakland 8	2004	-Jacksonville 13, at Oakland 6
1974	-Oakland 40, at Cleveland 24	1975	-Oakland 42, at Denver 17	2004	-Denver 31, at Oakland 3	2007	-at Jacksonville 49, Oakland 11
1975	-at Oakland 38, Cleveland 17		at Oakland 17, Denver 10	0005	Oakland 25, at Denver 24	RAID	ERS vs. *KANSAS CITY
1977	-Oakland 26, at Cleveland 10	1976	-Oakland 17, at Denver 10	2005	-Denver 31, at Oakland 17	Kansa	s City leads series, 50-43-2
1979	-at Oakland 19, Cleveland 14		at Oakland 19, Oakland 6	0000	at Denver 22, Oakland 3	1960-	Dallas 34, at Oakland 16
1985	-Los Angeles 21, at Cleveland 20	1977	-Denver 30, at Oakland 7	2006	-at Denver 13, Oakland 3		Oakland 20, at Dallas 19
1986	-at Los Angeles 27, Cleveland 14		Oakland 24, at Denver 14	0007	Denver 17, at Oakland 13	1961	-Dallas 42, at Oakland 35
1987	-Cleveland 24, at Los Angeles 17	1978	-at Denver 14,Oakland 6	2007	-at Denver 23, Oakland 20 (OT)		at Dallas 43, Oakland 11
1992	-Cleveland 28, at Los Angeles 16		Denver 21, at Oakland 6		at Oakland 34, Denver 20	1962	-Dallas 26, at Oakland 16
1993	-Cleveland 19, at Los Angeles 16	1979	-at Oakland 27, Denver 3		ERS vs. DETROIT		at Dallas 35, Oakland 7
2000	-at Oakland 36, Cleveland 10		Oakland 14, at Denver 10		rs lead series, 6-4	1963	-at Oakland 10, Kansas City 7
2003	-at Cleveland 13, Oakland 7	1980	-at Oakland 9, Denver 3	1970	-at Detroit 28, Oakland 14		Oakland 22, at Kansas City 7
2005	-Cleveland 9, at Oakland 7		Oakland 24, at Denver 21	1974	-at Oakland 35, Detroit 13	1964	-Kansas City 21, at Oakland 9
2006	-Cleveland 24, at Oakland 21	1981	-at Denver 9, Oakland 7	1978	-at Oakland 29, Detroit 17		at Kansas City 42, Oakland 7
2007	-at Oakland 26, Cleveland 24		Denver 17, at Oakland 0	1981	-at Detroit 16, Oakland 0	1965	-at Oakland 37, Kansas City 10
RAID	ERS vs. DALLAS	1982	-at Los Angeles 27, Denver 10	1984	-Los Angeles 24, at Detroit 3		at Kansas Clty 14, Oakland 7
	s lead series, 6-3	1983	-Los Angeles 22, at Denver 7	1987	-at Los Angeles 27, Detroit 7	1966	-Kansas City 32, at Oakland 10
1974	-at Oakland 27, Dallas 23		at Los Angeles 22, Denver 20	1990	-Los Angeles 38, at Detroit 31		Oakland 34, at Kansas City 13
1980	-Dallas 19, at Oakland 13	1984	-at Denver 16, Los Angeles 13	1996	-at Oakland 37, Detroit 21	1967	-at Oakland 23, Kansas City 21
1983	-Los Angeles 40, at Dallas 38		Denver 22, at Los Angeles 19 (OT)	2003	-at Detroit 23, Oakland 13		Oakland 44, at Kansas City 22
1986	-Los Angeles 17, at Dallas 13	1985	-at Los Angeles 31, Denver 28 (OT)	2007	-Detroit 36, at Oakland 21	1968	-at Kansas City 24, Oakland 10
1992	-Dallas 28, at Los Angeles 13		Los Angeles 17, at Denver 14 (OT)	RAID	ERS vs. GREEN BAY		at Oakland 38, Kansas City 21
1995	-Dallas 34, at Oakland 21	1986	-at Denver 38, Los Angeles 36	Tie se	ries, 5-5	1969	-Oakland 27, at Kansas City 24
1998	-Oakland 13, at Dallas 12		Denver 21, at Los Angeles 10	1972	-at Oakland 20, at Green Bay 14		at Oakland 10, Kansas City 6
2001	-at Oakland 28, Dallas 21	1987	-at Denver 30, Los Angeles 14	1976	-at Oakland 18, Green Bay 14	1970	-Oakland 17, at Kansas City 17
2005	-at Oakland 19, Dallas 13		Denver 23, at Los Angeles 17	1978	-Oakland 28, at Green Bay 3		at Oakland 20, Kansas City 6
RAID	ERS vs. DENVER	1988	-Los Angeles 30, at Denver 27 (OT)	1984	-at Los Angeles 28, Green Bay 7	1971	-at Oakland 20, Kansas City 20
	s lead series, 54-39-2	1000	at Los Angeles 21, Denver 20	1987	-Los Angeles 20, at Green Bay 0		at Kansas City 16, Oakland 14
1960	-at Denver 31, Oakland 14	1989	-at Denver 31, Los Angeles 21	1990	-Green Bay 29, at Los Angeles 16	1972	-at Kansas City 27, Oakland 14
1000	at Oakland 48, Denver 10	1000	at Los Angeles 16, Denver 13 (OT)	1993	-at Green Bay 28, Los Angeles 0		at Oakland 26, Kansas City 3
1961	-at Oakland 33, Denver 19	1990	-at Los Angeles 14, Denver 9	1999	-at Green Bay 28, Oakland 24	1973	-at Kansas City 16, Oakland 3
	at Denver 27, Oakland 24	1001	Los Angeles 23, at Denver 20	2003	-Green Bay 41, at Oakland 7		at Oakland 37, Kansas City 7
1962	-at Denver 44, Oakland 7	1991	-at Los Angeles 16, Denver 13	2007	-at Green Bay 38, Oakland 7	1974	-at Oakland 27, Kansas City 7
.002	Denver 23, at Oakland 6	1000	Los Angeles 17, at Denver 16	RAID	ERS vs. HOUSTON		Oakland 7, at Kansas City 6
1963	-Oakland 26, at Denver 10	1992	-at Denver, 17, Los Angeles 13		on leads series, 3-0	1975	-at Kansas City 42, Oakland 10
.000	at Oakland 35, Denver 31	1000	at Los Angeles 24, Denver 0	2004	-at Houston 30, Oakland 17		at Oakland 28, Kansas City 20
1964	-at Oakland 40, Denver 7	1993	-Los Angeles 23, at Denver 20	2006	-Houston 23, at Oakland 14	1976	-Oakland 24, at Kansas City 21
	at Denver 20, Oakland 20	1004	at Los Angeles 33, Denver 30 (OT)	2007	-Houston 24, at Oakland 17		at Oakland 21, Kansas City 10
1965	-Oakland 28, at Denver 20	1994	-Los Angeles 48, at Denver 16	RΔID	ERS vs. *INDIANAPOLIS	1977	-Oakland 37, at Kansas City 28
. 500	at Oakland 24, Denver 13	1005	at Los Angeles 23, Denver 13		rs lead series, 7-4		at Oakland 21, Kansas City 20
1966	-Oakland 17, at Denver 3	1995	-at Denver 27, Oakland 0	1971	-Baltimore 37, at Oakland 14	1978	-at Oakland 28, Kansas City 6
. 500	at Oakland 28, Denver 10	1000	Denver 31, at Oakland 28	1973	-Oakland 34, at Baltimore 21		Oakland 20, at Kansas City 10
1967	-at Oakland 51, Denver 0	1996	-Denver 22, at Oakland 21	1975	-Oakland 31, at Baltimore 20	1979	-at Kansas City 35, Oakland 7
.507	Oakland 21, at Denver 17	1007	at Denver 24, Oakland 19	1975	-at Los Angeles 21, Indianapolis 7		Kansas City 24, at Oakland 21
1968	-Oakland 43, at Denver 7	1997	-at Oakland 28, Denver 25	1986	-Indianapolis 30, at Los Angeles 24	1980	-Oakland 27, at Kansas City 14
. 500	at Oakland 33, Denver 27		at Denver 31, Oakland 3	1300	a.a.iapolio oo, at Los Aligeles 24		Kansas City 31, at Oakland 17
	,	1				1	

1981	-at Kansas City 27, Oakland 0
	Kansas City 28, at Oakland 17
1982	-Los Angeles 21, at Kansas City 16
1983	-at Los Angeles 21, Kansas City 20
	Los Angeles 28, at Kansas City 20
1984	-Los Angeles 22, at Kansas City 20
	at Los Angeles 17, Kansas City 7
1985	-at Kansas City 36, Los Angeles 20
	at Los Angeles 19, Kansas City 10
1986	-Los Angeles 24, at Kansas City 17
1000	Kansas City 20, at Los Angeles 17
1987	-at Los Angeles 35, Kansas City 17
1307	at Kansas City 16, Los Angeles 10
1000	
1988	-Los Angeles 27, at Kansas City 17
4000	at Los Angeles 17, Kansas City 10
1989	-at Kansas City 24, Los Angeles 19
	at Los Angeles 20, Kansas City 14
1990	-at Kansas City 9, Los Angeles 7
	Kansas City 27, at Los Angeles 24
1991	-at Kansas City 24, Los Angeles 21
	Kansas City 27, at Los Angeles 21
1992	-at Kansas City 27, Los Angeles 7
	at Los Angeles 28, Kansas City 7
1993	-at Kansas City 24, Los Angeles 9
	Kansas Clty 31, at Los Angeles 20
1994	-at Kansas City 13, Los Angeles 3
	Kansas City 19, at Los Angeles 9
1995	-at Kansas City 23, Oakland 17 (OT)
	Kansas City 29, at Oakland 23
1996	-at Kansas City 19, Oakland 3
	at Oakland 26, Kansas City 7
1997	-Kansas City 28, at Oakland 27
	at Kansas City 30, Oakland 0
1998	-at Kansas City 28, Oakland 8
	Kansas City 31, at Oakland 24
1999	-Kansas City 37, at Oakland 34
	Oakland 41, at Kansas City 38 (OT)
2000	-Oakland 20, at Kansas City 17
	at Oakland 49, Kansas City 31
2001	-Oakland 27, at Kansas City 24
	at Oakland 28, Kansas City 26
2002	-at Kansas City 20, Oakland 10
	at Oakland 24, Kansas City 0
2003	-Kansas City 17, at Oakland 10
2000	at Kansas City 27, Oakland 24
2004	-Kansas City 34, at Oakland 27
2004	at Kansas City 31, Oakland 30
2005	-Kansas City 23, at Oakland 17
2000	
2006	at Kansas City 27, Oakland 23 -at Kansas City 17, Oakland 13
2006	
2007	Kansas City 20, at Oakland 9
2007	-Kansas City 12, at Oakland 10
*K~~~	Oakland 20, at Kansas City 17
	n as Dallas Texans prior to 1963.
	ERS vs. MIAMI
Raide	rs lead series, 15-12-1

Raiders lead series, 15-12-1

-Oakland 23, at Miami 14 at Oakland 21, Miami 10

1967	-at Oakland 31, Miami 17
1968	-Oakland 47, at Miami 21
1969	-at Oakland 20, Miami 17
	-Oakland 20, at Miami 20
1970	-at Miami 20, Oakland 13
1973	-at Oakland 12, Miami 7
1975	-Oakland 31, at Miami 21
1978	-at Miami 23, Oakland 6
1979	-at Oakland 13, Miami 3
1980	-at Oakland 16, Miami 10
1981	-Oakland 33, at Miami 17
1983	-at Los Angeles 27, Miami 14
1984	-Los Angeles 45, at Miami 34
1986	-Los Angeles 30, at Miami 28
1988	-Miami 24, at Los Angeles 14
1990	-Los Angeles 13, at Miami 10
1992	-at Miami 20, Los Angeles 7
1994	-at Miami 20, Los Angeles 17 (OT)
1996	-at Oakland 17, Miami 7
1997	-Miami 34, at Oakland 16
1998	-Miami 27, at Oakland 17
1999 2001	-Miami 18, Oakland 9
2001	-at Miami 18, Oakland 15 -at Miami 23, Oakland 17
2002	-Miami 33, at Oakland 21
2007	Oakland 35, at Miami 17
	ERS vs. MINNESOTA
	rs lead series, 8-4
1973	-at Minnesota 24, Oakland 16
1977	-at Oakland 35, Minnesota 13
1978	-at Oakland 27, Minnesota 20
1981	-Oakland 36, at Minnesota 10
1984	-at Los Angeles 23, Minnesota 20
1987	-at Minnesota 31, Los Angeles 20
1990	-Los Angeles 28, at Minnesota 24

1993 -at Los Angeles 24. Minnesota 7 1996 -Minnesota 16, at Oakland 13 (OT) -Oakland 22, at Minnesota 17 1999 2003 -at Oakland 28, Minnesota 18 2007 -at Minnesota 29, Oakland 22

RAIDERS vs. *NEW ENGLAND

Raiders	s lead series, 14-13-1
1960	-at Oakland 27, Boston 14
	at Boston 34, Oakland 28
1961	-at Boston 20, Oakland 17
	Boston 35, at Oakland 21
1962	-at Boston 26, Oakland 16
	at Oakland 20, Boston 0
1963	-Boston 20, at Oakland 14
	at Boston 20, Oakland 14
1964	-Boston 17, at Oakland 14
	Oakland 43, at Boston 43
1965	-Oakland 24, at Boston 10
	at Oakland 30, Boston 21
1966	-at Boston 24, Oakland 21
1967	-at Oakland 35, Boston 7

Oakland 48, at Boston 14

1968	-at Oakland 41, Boston 10					
1969	-Oakland 38, at Boston 23					
1971	-at New England 20, Oakland 6					
1974	-at Oakland 41, New England 26					
1976	-at New England 48, Oakland 17					
1978	-New England 21, at Oakland 14					
1981	-at Oakland 27, New England 17					
1985	-Los Angeles 35, at New England 20					
1987	-at New England 26, Los Angeles 23					
1989	-at Los Angeles 24, New England 21					
1994	-Los Angeles 21, at New England 17					
2002	-at Oakland 27, New England 20					
2005	-at New England 30, Oakland 20					
*Franchise in Boston prior to 1971.						
DAIDEDS WA NEW ADJEANS						

RAIDERS vs. NEW ORLEANS

Raiders lead series, 5-4-1 1971 -Oakland 21, at New Orleans 21 1975 -at Oakland 48. New Orleans 10 1979 -Oakland 42, at New Orleans 35 1985 -at Los Angeles 23, New Orleans 13 1988 -at New Orleans 20, Los Angeles 6 1991 -at New Orleans 27, Los Angeles 0 1994 -at Los Angeles 24, New Orleans 19 1997 -New Orleans 13, at Oakland 10 2000 -Oakland 31, at New Orleans 22 2004 -New Orleans 31, at Oakland 26

RAIDERS vs. NEW YORK GIANTS

Raiders lead series, 7-3

-at Oakland 42, NY Giants 0 1980 -Oakland 33, at NY Giants 17 1983 -at Los Angeles 27, NY Giants 12 1986 -NY Giants 14, at Los Angeles 9 1989 -at NY Giants 34. Los Angeles 17 1992 -at Los Angeles 13, NY Giants 10 1995 -Oakland 17, at NY Giants 13 1998 -at Oakland 20, NY Giants 17 -Oakland 28, at NY Giants 10 2001 2005 -NY Giants 30, at Oakland 21

RAIDERS vs. *NEW YORK JETS Raiders lead series, 19-14-2

1960 -Oakland 28, at NY Titans 27 NY Titans 31, at Oakland 28 1961 -NY Titans 14, at Oakland 6 at NY Titans 23, Oakland 12 -NY Titans 28. at Oakland 17 1962 at NY Titans 31, Oakland 21 1963 -at NY Jets 10, Oakland 7 at Oakland 49. NY Jets 26 1964 -at NY Jets 35, Oakland 13 at Oakland 35. NY Jets 26 1965 -Oakland 24, at NY Jets 24 at Oakland 24, NY Jets 14 1966 -Oakland 24, at NY Jets 21 at Oakland 28, NY Jets 28 1967 -at NY Jets 27, Oakland 14 at Oakland 38. NY Jets 29 -at Oakland 43, NY Jets 32

-Oakland 27, at NY Jets 14 1970 -Oakland 14 at NY Jets 13 1972 -at Oakland 24, NY Jets 16 1977 -Oakland 28, at NY Jets 27 1979 -at NY Jets 28. Oakland 19 1985 -at Los Angeles 31, NY Jets 0 1989 -Los Angeles 14, at NY Jets 7 1993 -at Los Angeles 24. NY Jets 20 1995 -Oakland 47, at NY Jets 10 1996 -Oakland 34, at NY Jets 13 1997 -at NY Jets 23, Oakland 22 1999 -at Oakland 24, NY Jets 23 2000 -at Oakland 31. NY Jets 7 2001 -NY Jets 24, at Oakland 22 2002 -at Oakland 26. NY Jets 20 2003 -NY Jets 27, at Oakland 24 2005 -at NY Jets 26, Oakland 10 -at NY Jets 23, Oakland 3 *Known as NY Titans prior to 1963. RAIDERS vs. PHILADELPHIA

Philadelphia leads series, 5-4

-at Oakland 34, Philadelphia 10 1976 -Oakland 26. at Philadelphia 7

1980 -at Philadelphia 10, Oakland 7

1986 -Philadelphia 33, at Los Angeles 27 (OT) -at Philadelphia 10, Los Angeles 7

1989 1992 -at Philadelphia 31, Los Angeles 10

1995 -at Oakland 48. Philadelphia 17

2001 -Oakland 20, at Philadelphia 10 2005 -at Philadelphia 23, Oakland 20

RAIDERS vs. PITTSBURGH

Raiders lead series 9-8

1970 -at Oakland 31. Pittsburgh 14 1972 -at Pittsburgh 34, Oakland 28 1973 -Pittsburgh 17, at Oakland 9 1974 -Oakland 17, at Pittsburgh 0 1976 -at Oakland 31, Pittsburgh 28 1977 -Oakland 16, at Pittsburgh 7 1980 -Oakland 45, at Pittsburgh 34 1981 -at Oakland 30, Pittsburgh 27 1984 -Pittsburgh 13, at Los Angeles 7 1990 -at Los Angeles 20, Pittsburgh 3 -Pittsburgh 21, at Los Angeles 3 1994 1995 -Pittsburgh 29, at Oakland 10 2000 -at Pittsburgh 21. Oakland 20 2002 -Oakland 30, at Pittsburgh 17 2003 -at Pittsburgh 27, Oakland 7

RAIDERS vs. *ST. LOUIS

Raiders lead series, 7-4

2006

-at Oakland 45, Los Angeles 17 1977 -at Los Angeles 20, Oakland 14 1979 -Oakland 24, at Los Angeles 17

-at Pittsburgh 24, Oakland 21

-at Oakland 20, Pittsburgh 13

-at Los Angeles 37, L.A. Rams 31 1982 1985 -Los Angeles 16, at L.A. Rams 6

-L.A. Rams 22, at Los Angeles 17

1991	-at Los Angeles 20, L.A. Rams 17
1994	-Los Angeles 20, at L.A. Rams 17
1997	-at Oakland 35, St. Louis 17
2002	-at St. Louis 28, Oakland 13
2006	-St. Louis 20, at Oakland 0
*Franc	thise in Los Angeles prior to 1995.
RAID	ERS vs. *SAN DIEGO
Raide	rs lead series, 56-38-2
1960	-at Los Angeles 52, Oakland 28

Los Angeles 41, at Oakland 17 1961 - at San Diego 44, Oakland 0 San Diego 41, at Oakland10 1962 -San Diego 42, at Oakland 33 at San Diego 31, Oakland 21 1963 -Oakland 34, at San Diego 33 at Oakland 41, San Diego 27 -San Diego 31, at Oakland 17 at Oakland 21 San Diego 20 -San Diego 17, at Oakland 6 1965 at San Diego 24, Oakland 14 1966 -San Diego 29, at Oakland 20 Oakland 41, at San Diego19 1967 -at Oakland 51, San Diego 10 Oakland 41, at San Diego 21 -San Diego 23, at Oakland 14 1968 Oakland 34, at San Diego 27 -Oakland 24, at San Diego 12 at Oakland 21, San Diego 16 1970 -Oakland 27, at San Diego 27 at Oakland 20, San Diego17 1971 -Oakland 34, at San Diego 0 at Oakland 34, San Diego 33 1972 -at Oakland 17, San Diego 17 Oakland 21, at San Diego 19 1973 -Oakland 27, at San Diego 17 at Oakland 31, San Diego 3 -Oakland 14, at San Diego 10 at Oakland 17, San Diego 10 1975 -Oakland 6, at San Diego 0 at Oakland 25, San Diego 0 -Oakland 27, at San Diego 17 at Oakland 24, San Diego 0 1977 -at Oakland 24, San Diego 0 at San Diego 12, Oakland 7 1978 -Oakland 21, at San Diego 20 San Diego 27, at Oakland 23 -at San Diego 30, Oakland 10 1979 at Oakland 45, San Diego 22 1980 -at San Diego 30, Oakland 24 (OT) at Oakland 38, San Diego 24 -San Diego 55, at Oakland 21 1981 at San Diego 23, Oakland 10 1982 -at Los Angeles 28, San Diego 24 Los Angeles 41, at San Diego 34 1983 -Los Angeles 42, at San Diego 10 at Los Angeles 30, San Diego 14 1984 -at Los Angeles 33, San Diego 30 Los Angeles 44, at San Diego 37 -at Los Angeles 34, San Diego 21 1985

at San Diego 40, Los Angeles 34 (OT)

1986	-at Los Angeles 17, San Diego 13 Los Angeles 37, at San Diego 31 (OT
1987	-San Diego 23, at Los Angeles 17
1988	at San Diego 16, Los Angeles 14 -at Los Angeles 24, San Diego 13
1989	Los Angeles 13, at San Diego 3 -at Los Angeles 40, San Diego 14
1990	at San Diego 14, Los Angeles 12 -Los Angeles 24, at San Diego 9
1991	at Los Angeles 17, San Diego 12 -San Diego 21, at Los Angeles 13
1992	Los Angeles 9, at San Diego 7 -at San Diego 27, Los Angeles 3 at San Diego 36, Los Angeles 14
1993	-San Diego 30, at Los Angeles 23 Los Angeles 12, at San Diego 7
1994	-San Diego 26, at Los Angeles 24 Los Angeles 24, at San Diego 17
1995	-at Oakland 17, San Diego 7 at San Diego 12, Oakland 6
1996	-San Diego 40, at Oakland 34 Oakland 32, at San Diego 14
1997	-San Diego 25, at Oakland 10 Oakland 38, at San Diego 13
1998	-at Oakland 7, San Diego 6 Oakland 17, at San Diego 10
1999	-at Oakland 28, San Diego 9 at San Diego 23, Oakland 20
2000	-at Oakland 9, San Diego 6 Oakland 15, at San Diego 13
2001	-at Oakland 34, San Diego 24 Oakland 13, at San Diego 6
2002	-San Diego 27, at Oakland 21 (OT) Oakland 27, at San Diego 7
2003	-at Oakland 34, San Diego 31 at San Diego 21, Oakland 14
2004	-at San Diego 42, Oakland 14 San Diego 23, at Oakland 17
2005	-San Diego 27, at Oakland 14 at San Diego 34, Oakland 10
2006	-San Diego 27, at Oakland 0 at San Diego 21, Oakland 14
2007	at Can Diago 21, Caldand 14

*Franchise in Los Angeles prior to 1961. **RAIDERS vs. SAN FRANCISCO**

-at San Diego 28, Oakland 14

San Diego 30, at Oakland 17

2007

Raiders lead series, 6-5 1970 -San Francisco 38, at Oakland 7 1974 -Oakland 35, at San Francisco 24 1979 -at Oakland 23, San Francisco 10 1982 -Los Angeles 23, at San Francisco 17 1985 -San Francisco 34, at Los Angeles 10 1988 -Los Angeles 9, at San Francisco 3 1991 -at Los Angeles 12, San Francisco 6 1994 -at San Francisco 44, Los Angeles 14 2000 -Oakland 34, at San Francisco 28 (OT) 2002 -San Francisco 23, at Oakland 20 (OT) 2006 -at San Francisco 34, Oakland 20

RAIDERS vs. SEATTLE

Raiders lead series, 27-23

	lead series, 27-23
1977	-at Oakland 44, Seattle 7
1978	-at Seattle 27, Oakland 7
	Seattle 17, at Oakland 16
1979	-at Seattle 27, Oakland 10
	Seattle 29, at Oakland 24
1980	-at Oakland 33, Seattle14
	Oakland 19, at Seattle 17
1981	-at Oakland 20, Seattle 10
	Oakland 32, at Seattle 31
1982	-at Los Angeles 28, Seattle 23
1983	-at Seattle 38, Los Angeles 36
1000	Seattle 34, at Los Angeles 21
1984	-at Los Angeles 28, Seattle 14
1304	at Seattle 17, Los Angeles 14
1985	-at Seattle 33, Los Angeles 3
1965	
1000	at Los Angeles 13, Seattle 3
1986	-at Los Angeles 14, Seattle 10
1007	at Seattle 37, Los Angeles 0
1987	-Seattle 35, at Los Angeles 13
1000	Los Angeles 37, at Seattle 14
1988	-at Seattle 35, Los Angeles 27
4000	Seattle 43, at Los Angeles 37
1989	-Seattle 24, at Los Angeles 20
	at Seattle 23, Los Angeles 17
1990	-Los Angeles 17, at Seattle 13
1001	at Los Angeles 24, Seattle 17
1991	-Los Angeles 23, at Seattle 20 (OT)
1000	at Los Angeles 31, Seattle 7
1992	-Los Angeles 19, at Seattle 0
	at Los Angeles 20, Seattle 3
1993	-Los Angeles 17, at Seattle 13
	at Los Angeles 27, Seattle 23
1994	-Seattle 38, at Los Angeles 9
	Los Angeles 17, at Seattle 16
1995	-at Oakland 34, Seattle 10
	at Seattle 44, Oakland 10
1996	-Oakland 27, at Seattle 21
	Seattle 28, at Oakland 21
1997	-at Seattle 45, Oakland 34
	Seattle 22, at Oakland 21
1998	-Oakland 31, at Seattle 18
	at Oakland 20, Seattle 17
1999	-at Seattle 22, Oakland 21
	at Oakland 30, Seattle 21
2000	-at Oakland 31, Seattle 3
	at Seattle 27, Oakland 24
2001	-at Oakland 38, Seattle 14
	at Seattle 34, Oakland 27
2002	-at Oakland 31, Seattle 17
2006	-at Seattle 16, Oakland 0

RAIDERS vs. TAMPA BAY

Raiders lead series, 5-1

1976	-at Oakiand 49, Tampa Bay 16
1981	-at Oakland 18, Tampa Bay 16
1993	-at Los Angeles 27, Tampa Bay 20
1996	-at Tampa Bay 20, Oakland 17 (OT)
1999	-at Oakland 45, Tampa Bay 0
2004	-at Oakland 30 ,Tampa Bay 20

RAIDERS vs. *TENNESSEE

Raiders lead series, 23-18

Halders	iead series, 23-18
1960	-Houston 37, at Oakland 22
	Oakland 14, at Houston 13
1961	-at Houston 55, Oakland 0
	Houston 47, at Oakland 16
1962	-Houston 28, at Oakland 20
	at Houston 32, Oakland 17
1963	-Oakland 24, at Houston 13
	at Oakland 52, Houston 49
1964	-at Houston 42, Oakland 28
	at Oakland 20, Houston 10
1965	-at Oakland 21, Houston 17
	Oakland 33, at Houston 21
1966	-at Houston 31, Oakland 0
	at Oakland 38, Houston 23
1967	-Oakland 19, at Houston 7
1968	-Oakland 24, at Houston15
1969	-at Oakland 21, Houston 17
1971	-at Oakland 41, Houston 21
1972	-Oakland 34, at Houston 0
1973	-Oakland 17, at Houston 6
1975	-Houston 27, at Oakland 26
1976	-Oakland 14, at Houston 13
1977	-at Oakland 34, Houston 29
1978	-at Oakland 21, Houston 17
1979	-at Houston 31, Oakland 17
1981	-at Houston 17, Oakland 16
1983	-at Los Angeles 20, Houston 6
1984	-Los Angeles 24, at Houston 14
1986	-Los Angeles 28, at Houston 17
1988	-at Houston 38, Los Angeles 35
1989	-at Houston 23, Los Angeles 7
1991	-at Houston 47, Los Angeles 17
1994	-at Los Angeles 17, Houston 14
1997	-at Tennessee 24, Oakland 21(OT)
1999	-at Tennessee 21, Oakland 14
2001	-Tennessee 13, at Oakland 10
2002	-at Oakland 52, Tennessee 25
2003	-at Tennessee 25, Oakland 20
2004	-at Oakland 40, Tennessee 35
2005	-Oakland 34, at Tennessee 25
2007	at Tennessee 13, Oakland 9
*Known	as Houston Oilers prior to 1997.

RAIDERS vs. WASHINGTON

Raiders lead series, 7-3							
1970	-at Oakland 34, Washington 20						
1975	-Oakland 26, at Washington 23						
1980	-at Oakland 24, Washington 21						
1983	-at Washington 37, Los Angeles 35						
1986	-at Washington 10, Los Angeles 6						
1989	-at Los Angeles 37, Washington 24						
1992	-Los Angeles 21, at Washington 20						
1995	-Oakland 20, at Washington 8						
1998	-Washington 29, at Oakland 19						
2005	-Oakland 16, at Washington 13						

YEARLY STANDINGS

3

11 0

CHAMPIONSHIP GAME: Kansas City 31, Buffalo 7 SUPER BOWL I: Green Bay 35, Kansas City 10

213

		M	ERI	CAN	I FO	OTBALL	LE	AGI	JE			
1960												
_				ISION	_	_				IVISION	_	
Team Houston	W 10	L 4	T 0	Pts 379	Opp 285	Team	W	L 4	T 0	Pts 373	Opp	
New York	7	7	0	382	285 399	Los Angeles Dallas	10 8	6	0	362	336 253	
Buffalo	5	8	1	296	303	Raiders	6	8	ŏ	319	388	
Boston	5	9	0	286	349	Denver	4	9	1	309	393	
CHAMPIONS	SHIP G	AME: I	Houst	on 24, Lo	os Angele	es 16						
1961 EASTERN DIVISION WESTERN DIVISION												
Team	W	L	N DIV	Pts	Орр	Team	w	WESIE	KN D T	Pts	Орр	
Houston	10	3	i	513	242	San Diego	12	2	Ö	396	219	
Boston	9	4	1	413	313	Dallas	6	8	0	334	343	
New York	7	7	0	301	390	Denver	3	11	0	251	432	
Buffalo CHAMPIONS	6 SHIP G	8 ∆ME∙ I	0 Houst	294	342 an Diego	Raiders	2	12	0	237	458	
CHAMPION	JI III G	AIVIL. I	iousii	JII 10, 3	•	962						
	E/	STER	N DIV	ISION	•	702		WESTE	RN D	IVISION		
Team	W	L	Ţ	Pts	Opp	Team	W	L	Ţ	Pts	Opp	
Houston	11	3 4	0	387	270	Dallas	11	3	0	389	233	
Boston Buffalo	9 7	6	1	346 309	295 272	Denver San Diego	7 4	7 10	0	353 314	334 392	
New York	5	9	0	278	423	Raiders	1	13	Õ	213	370	
CHAMPIONS	SHIP G	AME: I	Dallas	20, Hou	ston 17 (
					11	963						
				ISION	_					IVISION		
Team	W	L	Ţ	Pts	Opp	Team	W	L	T	Pts	Opp	
Boston* Buffalo*	7 7	6 6	1	304 327	291 257	San Diego Raiders	11 10	3 4	0 0	399 363	256 288	
Houston	6	8	Ó	302	372	Kansas City	5	7	2	347	263	
New York	5	8	1	249	399	Denver	2	11	1	301	473	
*Boston wor						_						
CHAMPIONS	SHIP G	AME: \$	San Di	iego 51,								
	E/	STER	N DIV	ISION	1	964		WESTE	RN D	IVISION		
Team	w	L	Т	Pts	Орр	Team	W	Ĺ	Т	Pts	Орр	
Buffalo	12	2	0	400	242	San Diego	8	5	1	341	300	
Boston	10 5	3 8	1	365 278	297 315	Kansas City	7	7 7	0 2	366 303	306 350	
New York Houston	5 4	10	1 0	310	355	Raiders Denver	5	11	1	3 03 240	438	
CHAMPIONS							_	• • •	•	210	100	
					1	965						
Toom	W EA	ASTER L	N DIV T	ISION Pts	0	Toom	w	_	RN D	IVISION Pts	0	
Team Buffalo	10	3	1	313	Opp 226	Team San Diego	9	L 2	3	340	Opp 227	
New York	5	8	i	285	303	Raiders	8	5	ĭ	298	239	
Boston	4	8	2	244	302	Kansas City	7	5	2	322	285	
Houston	4	10	0	298	429	Denver	4	10	0	303	392	
CHAMPIONS	SHIP G	AME: I	Buffalo	o 23, Sar	Ü							
	E/	CTEP	N DIV	ISION	1	966		WEST	ם ואם:	IVISION		
Team	W	L	T	Pts	Орр	Team	w	WES1E	T	Pts	Орр	
Buffalo	9	4	1	358	255	Kansas City	11	2	1	448	276	
Boston	8	4	2	315	283	Raiders	8	5	1	315	288	
New York	6	6	2	322	312	San Diego	7	6	1	335	284	
Houston Miami	3	11	0	335	396	Denver	4	10	0	196	381	

|--|

	E	ASTEF	RN DIV	/ISION		WESTERN DIVISION						
Team	W	L	Т	Pts	Орр	Team	W	L	Т	Pts	Орр	
Houston	9	4	1	258	199	Raiders	13	1	0	468	233	
New York	8	5	1	371	329	Kansas City	9	5	0	408	254	
Buffalo	4	10	0	237	285	San Diego	8	5	1	360	352	
Miami	4	10	0	219	407	Denver	3	11	0	256	409	
Boston	3	10	1	280	389							
CHAMPIONSHIP GAME: Raiders 40, Houston 7												

1968

	E	ASTEF	RN DI		WESTERN DIVISION						
Team	W	L	T	Pts	Орр	Team	W	L	T	Pts	Орр
New York	11	3	0	419	280	Raiders*	12	2	0	453	233
Houston	7	7	0	303	248	Kansas City*	12	2	0	371	170
Miami	5	8	1	276	355	San Diego	9	5	0	382	310
Boston	4	10	0	229	406	Denver	5	9	0	255	404
Buffalo	1	12	1	199	367	Cincinnati	3	11	0	215	329

*Raiders won playoff game 41-6

CHAMPIONSHIP GAME: NY Jets 27, Raiders 23 SUPER BOWL III: NY Jets 16, Baltimore 7

SUPER BOWL II: Green Bay 33, Raiders 14

1969

	E/	ASIEF	WESTERN DIVISION								
Team	W	L	T	Pts	Орр	Team	W	L	Т	Pts	Орр
New York	10	4	0	353	269	Raiders	12	1	1	377	242
Houston	6	6	2	278	279	Kansas City	11	3	0	359	177
Boston	4	10	0	266	316	San Diego	8	6	0	288	276
Buffalo	4	10	0	230	359	Denver	5	8	1	297	344
Miami	3	10	1	233	332	Cincinnati	4	9	1	280	367
DI AVOEE, Kanana Oita 40, NV, Into O											

PLAYOFF: Kansas City 13, NY Jets 6 PLAYOFF: Raiders 56, Houston 7

CHAMPIONSHIP GAME: **Kansas City 17, Raiders 7** SUPER BOWL IV: Kansas City 23, Minnesota 7

NATIONAL FOOTBALL LEAGUE

1970

A				ERENCE	•	NATIONAL CONFERENCE Western Division					
	VV	esterr/	ועוט ו	sion				weste	rn Div	ision	
Team	W	L	Т	Pts	Opp	Team	W	L	Т	Pts	Opp
Raiders	8	4	2	300	293	San Francisco	10	3	1	352	267
Kansas City	7	5	2	272	244	Los Angeles	9	4	1	325	202
San Diego	5	6	3	282	278	Atlanta	4	8	2	206	261
Denver	5	8	1	253	264	New Orleans	2	11	1	172	347
	C	entral	Divis	ion			С	entral	Divisi	on	
Cincinnati	8	6	0	312	255	Minnesota	12	2	0	335	143
Cleveland	7	7	0	286	265	Detroit	10	4	0	347	202
Pittsburgh	5	9	0	210	272	Chicago	6	8	0	256	261
Houston	3	10	1	217	352	Green Bay	6	8	0	196	293
	E	astern	Divis	sion			Е	astern	Divisi	ion	
Baltimore	11	2	1	321	234	Dallas	10	4	0	299	221
Miami	10	4	0	297	228	NY Giants	9	5	0	301	270
NY Jets	4	10	0	255	286	St. Louis	8	5	1	325	228
Buffalo	3	10	1	204	337	Washington	6	8	0	297	314
Boston	2	12	0	149	361	Philadelphia	3	10	1	241	332
4 = 0 = 1 1 1 10 =					D	0: : .: .:					

AFC PLAYOFFS: Raiders 21, Miami 14; Baltimore 17, Cincinnati 0

AFC CHAMPIONSHIP: Baltimore 27, Raiders 17

NFC PLAYOFFS: Dallas 5, Detroit 0; San Francisco 17, Minnesota 14

NFC CHAMPIONSHIP: Dallas 17, San Francisco 10

SUPER BOWL V: Baltimore 16. Dallas 13

- 1	971	
	7/	

NATIONAL CONFEDENCE

A	AMERICAN CONFERENCE									NATIONAL CONFERENCE				
	V	estern/	Divi	sion		Western Division								
Team	W	L	Т	Pts	Орр	Team	W	L	Т	Pts	Орр			
Kansas City	10	3	1	302	208	San Francisco	9	5	0	300	216			
Raiders	8	4	2	344	278	Los Angeles	8	5	1	313	260			
San Diego	6	8	0	311	341	Atlanta	7	6	1	274	277			
Denver	4	9	1	203	275	New Orleans	4	8	2	266	347			
	С	entral	Divis	ion			Central Division							
Cleveland	9	5	0	285	273	Minnesota	11	3	0	245	139			
Pittsburgh	6	8	0	246	292	Detroit	7	6	1	341	286			
Houston	4	9	1	251	330	Chicago	6	8	0	185	276			
Cincinnati	4	10	0	284	265	Green Bay	4	8	2	274	298			
	Е	astern	Divis	ion			Ea	astern	Divisi	on				
Miami	10	3	1	315	174	Dallas	11	3	0	406	222			
Baltimore	10	4	0	313	140	Washington	9	4	1	276	190			
New England	6	8	0	238	325	Philadelphia	6	7	1	221	302			
NY Jets	6	8	0	212	299	St. Louis	4	9	1	231	279			
Buffalo	1	13	0	184	394	NY Giants	4	10	0	228	362			

AFC PLAYOFFS: Miami 27, Kansas City 24 (2 OT); Baltimore 20, Cleveland 3

AFC CHAMPIONSHIP: Miami 21, Baltimore 0

NFC PLAYOFFS: San Francisco 24, Washington 20; Dallas 20, Minnesota 12

NFC CHAMPIONSHIP: Dallas 14, San Francisco 3

AMEDICAN CONFEDENCE

SUPER BOWL VI: Dallas 24. Miami 3

1972

					-	,, <u>,</u>						
Α	MERI	CAN (CONF	ERENC	Ε		NAT	ONAL	CONF	ERENC	Έ	
	W	estern	Divi	sion		Western Division						
Team	W	L	Т	Pts	Орр	Team	W	L	Т	Pts	Орр	
Raiders	10	3	1	365	248	San Francisco	8	5	1	353	249	
Kansas City	8	6	0	287	254	Atlanta	7	7	0	269	274	
Denver	5	9	0	325	350	Los Angeles	6	7	1	291	286	
San Diego	4	9	1	264	344	New Orleans	2	11	1	215	361	
	C	entral	Divis	ion		Central Division						
Pittsburgh	11	3	0	343	175	Green Bay	10	4	0	304	226	
Cleveland	10	4	0	268	249	Detroit	8	5	1	339	290	
Cincinnati	8	6	0	299	229	Minnesota	7	7	0	301	252	
Houston	1	13	0	164	380	Chicago	4	9	1	225	275	
	E	astern	Divis	sion			E	astern l	Divisi	on		
Miami	14	0	0	385	171	Washington	11	3	0	336	218	
NY Jets	7	7	0	367	324	Dallas	10	4	0	319	240	
Baltimore	5	9	0	235	252	NY Giants	8	6	0	331	247	
Buffalo	4	9	1	257	377	St. Louis	4	9	1	193	303	
New England	3	11	0	192	446	Philadelphia	2	11	1	145	352	

AFC PLAYOFFS: Pittsburgh 13, Raiders 7; Miami 20, Cleveland 14

AFC CHAMPIONSHIP: Miami 21, Pittsburgh 17

NFC PLAYOFFS: Dallas 30, San Francisco 28; Washington 16, Green Bay 3

NFC CHAMPIONSHIP: Washington 26, Dallas 3 SUPER BOWL VII: Miami 14, Washington 7 1973

Α	MER	ICAN	CON	FERENC	E	NATIONAL CONFERENCE					E		
	W	esteri/	n Div	ision		Western Division							
Team	W	L	Т	Pts	Орр	Team	W	L	Т	Pts	Орр		
Raiders	9	4	1	292	175	Los Angeles	12	2	0	388	178		
Denver	7	5	2	354	296	Atlanta	9	5	0	318	224		
Kansas City	7	5	2	231	192	New Orleans	5	9	0	163	312		
San Diego	2	11	1	188	386	San Francisco	5	9	0	262	319		
	С	entral	Divi	sion		Central Division							
Cincinnati	10	4	0	286	231	Minnesota	12	2	0	296	168		
Pittsburgh	10	4	0	347	210	Detroit	6	7	1	271	247		
Cleveland	7	5	2	234	255	Green Bay	5	7	2	202	259		
Houston	1	13	0	199	447	Chicago	3	11	0	195	334		
	E	astern	Divi	sion			Eastern Division						
Miami	12	2	0	343	150	Dallas	10	4	0	382	203		
Buffalo	9	5	0	259	230	Washington	10	4	0	325	198		
New England	5	9	0	258	300	Philadelphia	5	8	1	310	393		
Baltimore	4	10	0	226	341	St. Louis	4	9	1	286	365		
NY Jets	4	10	0	240	306	NY Giants	2	11	1	226	362		

AFC PLAYOFFS: Raiders 33, Pittsburgh 14; Miami 34, Cincinnati 16

AFC CHAMPIONSHIP: Miami 27, Raiders 10

NFC PLAYOFFS: Minnesota 27, Washington 20; Dallas 27, Los Angeles 16

NFC CHAMPIONSHIP: Minnesota 27, Dallas 10 SUPER BOWL VIII: Miami 24, Minnesota 7

1974

,		ICAN (Vester		ERENCE	E	NATIONAL CONFERENCE Western Division					Έ
Team	W	L	Т	Pts	Opp	Team	W	L	Т	Pts	Opp
Raiders	12	2	0	355	228	Los Angeles	10	4	0	263	181
Denver	7	6	1	302	294	San Francisco	6	8	0	226	236
Kansas City	5	9	0	233	293	New Orleans	5	9	0	166	263
San Diego	5	9	0	212	285	Atlanta	3	11	0	111	271
	С	entral	Divis	ion			С	entral	Divisi	on	
Pittsburgh	10	3	1	305	189	Minnesota	10	4	0	310	195
Cincinnati	7	7	0	283	259	Detroit	7	7	0	256	270
Houston	7	7	0	236	282	Green Bay	6	8	0	210	206
Cleveland	4	10	0	251	344	Chicago	4	10	0	152	279
	E	astern	Divis	sion			E	astern	Divisi	on	
Miami	11	3	0	327	216	St. Louis	10	4	0	285	218
Buffalo	9	5	0	264	244	Washington	10	4	0	320	196
New England	d 7	7	0	348	289	Dallas	8	6	0	297	235
NY Jets	7	7	0	279	300	Philadelphia	7	7	0	242	217
Baltimore	2	12	0	190	329	NY Giants	2	12	0	195	299

AFC PLAYOFFS: Raiders 28, Miami 26; Pittsburgh 32, Buffalo 14

AFC CHAMPIONSHIP: Pittsburgh 24, Raiders 13

NFC PLAYOFFS: Minnesota 30, St Louis 14; Los Angeles 19, Washington 10

NFC CHAMPIONSHIP: Minnesota 14, Los Angeles 10

SUPER BOWL IX: Pittsburgh 16, Minnesota 6

- 1	0	7	5

Α	AMERICAN CONFERENCE									NATIONAL CONFERENCE				
	V	estern/	Divis	sion		Western Division								
Team	W	L	Т	Pts	Орр	Team	W	L	Т	Pts	Орр			
Raiders	11	3	0	375	255	Los Angeles	12	2	0	312	135			
Denver	6	8	0	254	307	San Francisco	5	9	0	255	286			
Kansas City	5	9	0	282	341	Atlanta	4	10	0	240	289			
San Diego	2	12	0	189	345	New Orleans	2	12	0	165	360			
	С	entral	Divis	ion			С	entral	Divisi	on				
Pittsburgh	12	2	0	373	162	Minnesota	12	2	0	377	180			
Cincinnati	11	3	0	340	246	Detroit	7	7	0	245	262			
Houston	10	4	0	293	226	Chicago	4	10	0	191	379			
Cleveland	3	11	0	218	372	Green Bay	4	10	0	226	285			
	Е	astern	Divis	ion			Eastern Division							
Baltimore	10	4	0	395	269	St. Louis	11	3	0	356	276			
Miami	10	4	0	357	222	Dallas	10	4	0	350	268			
Buffalo	8	6	0	420	355	Washington	8	6	0	325	276			
New England	3	11	0	258	358	NY Giants	5	9	0	216	306			
NY Jets	3	11	0	258	433	Philadelphia	4	10	0	225	302			

AFC PLAYOFFS: Raiders 31, Cincinnati 28; Pittsburgh 28, Baltimore 10

AFC CHAMPIONSHIP: Pittsburgh 16, Raiders 10

NFC PLAYOFFS: Dallas 17, Minnesota 14; Los Angeles 35, St. Louis 23

NFC CHAMPIONSHIP: Dallas 37, Los Angeles 7 SUPER BOWL X: Pittsburgh 21, Dallas 17

1976

						770						
Δ.	MERI	CAN (CONF	ERENCE		NATIONAL CONFERENCE						
	W	estern	Divis	sion		Western Division						
Team	W	L	Т	Pts	Орр	Team	W	L	Т	Pts	Opp	
Raiders	13	1	0	350	237	Los Angeles	10	3	1	351	190	
Denver	9	5	0	315	206	San Francisco	8	6	0	270	190	
San Diego	6	8	0	248	285	Atlanta	4	10	0	172	312	
Kansas City	5	9	0	290	376	New Orleans	4	10	0	253	346	
Tampa Bay	0	14	0	125	412	Seattle	2	12	0	229	429	
	C	entral	Divis	ion		Central Division						
Team	W	L	Т	Pts	Орр	Team	W	L	Т	Pts	Opp	
Pittsburgh	10	4	0	342	138	Minnesota	11	2	1	305	176	
Cincinnati	10	4	0	335	210	Chicago	7	7	0	253	216	
Cleveland	9	5	0	267	287	Detroit	6	8	0	262	220	
Houston	5	9	0	222	273	Green Bay	5	9	0	218	299	
	E	astern	Divis	ion			Ea	astern	Divisi	on		
Team	W	L	Т	Pts	Орр	Team	W	L	Т	Pts	Орр	
Baltimore	11	3	0	417	246	Dallas	11	3	0	296	194	
New England	111	3	0	376	236	Washington	10	4	0	291	217	
Miami	6	8	0	263	264	St. Louis	10	4	0	309	267	
NY Jets	3	11	0	169	383	Philadelphia	4	10	0	165	286	
Buffalo	2	12	0	245	363	NY Giants	3	11	0	170	250	

AFC PLAYOFFS: Raiders 24, New England 21; Pittsburgh 40, Baltimore 14

AFC CHAMPIONSHIP: Raiders 24, Pittsburgh 7

NFC PLAYOFFS: Minnesota 35, Washington 20; LA Rams 14, Dallas 12

NFC CHAMPIONSHIP: Minnesota 24, LA Rams 13 SUPER BOWL XI: Raiders 32, Minnesota 14 1977

		ICAN Vester		FERENC	E	NATIONAL CONFERENCE Western Division						
Team	W	L	Т	Pts	Opp	Team	W	L	Т	Pts	Opp	
Denver	12	2	0	274	148	Los Angeles	10	4	0	302	146	
Raiders	11	3	0	351	230	Atlanta	7	7	0	179	129	
San Diego	7	7	0	222	205	San Francisco	5	9	0	220	260	
Seattle	5	9	0	282	373	New Orleans	3	11	0	232	336	
Kansas City	2	12	0	225	349							
-	C	entral	Divis	sion		Central Division						
Pittsburgh	9	5	0	283	243	Minnesota	9	5	0	231	227	
Houston	8	6	0	299	230	Chicago	9	5	0	255	253	
Cincinnati	8	6	0	238	235	Detroit	6	8	0	183	252	
Cleveland	6	8	0	269	267	Green Bay	4	10	0	134	219	
						Tampa Bay	2	12	0	103	223	
	E	asterr	Divi	sion			E	astern	Divisi	on		
Baltimore	10	4	0	295	221	Dallas	12	2	0	345	212	
Miami	10	4	0	313	197	Washington	9	5	0	196	189	
New England	9 b	5	0	278	217	St. Louis	7	7	0	272	287	
NY Jets	3	11	0	191	300	Philadelphia	5	9	0	220	207	
Buffalo	3	11	0	160	313	NY Giants	5	9	0	181	265	

AFC PLAYOFFS: Raiders 37, Baltimore 31; Denver 34, Pittsburgh 21

AFC CHAMPIONSHIP: Denver 20, Raiders 17

NFC PLAYOFFS: Dallas 37, Chicago 7; Minnesota 14, Los Angeles 7

NFC CHAMPIONSHIP: Dallas 23, Minnesota 6 SUPER BOWL XII: Dallas 27, Denver 10

1978

Į.	MER	ICAN (CONF	ERENC	E	NATIONAL CONFERENCE						
	W	estern	Divis	sion		Western Division						
Team	W	L	Т	Pts	Орр	Team	W	L	Т	Pts	Орр	
Denver	10	6	0	282	198	Los Angeles	12	4	0	316	245	
Raiders	9	7	0	311	283	Atlanta*	9	7	0	240	290	
Seattle	9	7	0	345	358	New Orleans	7	9	0	281	298	
San Diego	9	7	0	355	309	San Francisco	2	14	0	219	350	
Kansas City	4	12	0	243	327							
	С	entral	Divisi	on		Central Division						
Pittsburgh	14	2	0	356	195	Minnesota	8	7	1	294	306	
Houston*	10	6	0	283	298	Green Bay	8	7	1	249	269	
Cleveland	8	8	0	334	356	Detroit	7	9	0	290	300	
Cincinnati	4	12	0	252	284	Chicago	7	9	0	253	274	
						Tampa Bay	5	11	0	241	259	
	E	astern	Divis	ion			E	astern	Divisi	on		
New England	d 11	5	0	358	286	Dallas	12	4	0	384	208	
Miami*	11	5	0	372	254	Philadelphia*	9	7	0	270	250	
NY Jets	8	8	0	359	364	Washington	8	8	0	273	283	
Buffalo	5	11	0	302	354	St. Louis	6	10	0	248	296	
Baltimore	5	11	0	239	421	NY Giants	6	10	0	264	298	

AFC WILD CARD PLAYOFF: Houston 17, Miami 9

AFC PLAYOFFS: Pittsburgh 33, Denver 10; Houston 31, New England 14

AFC CHAMPIONSHIP: Pittsburgh 34, Houston 5

NFC WILD CARD PLAYOFF: Atlanta 14, Philadelphia 13

NFC PLAYOFFS: Dallas 27, Atlanta 20; Los Angeles 34, Minnesota 10

NFC CHAMPIONSHIP: Dallas 28, Los Angeles 0 SUPER BOWL XIII: Pittsburgh 35, Dallas 31

1979

Α	MERI	CAN C	ONF	ERENCE		NATIONAL CONFERENCE						
	W	estern/	Divis	sion		Western Division						
Team	W	L	Т	Pts	Орр	Team	W	L	Т	Pts	Орр	
San Diego	12	4	0	411	246	Los Angeles	9	7	0	323	309	
Denver*	10	6	0	289	262	New Orleans	8	8	0	370	360	
Seattle	9	7	0	378	372	Atlanta	6	10	0	300	388	
Raiders	9	7	0	365	337	San Francisco	2	14	0	308	416	
Kansas City	7	9	0	238	262							
	С	entral	Divis	ion		Central Division						
Pittsburgh	12	4	0	416	262	Tampa Bay	10	6	0	273	237	
Houston*	11	5	0	362	331	Chicago*	10	6	0	306	249	
Cleveland	9	7	0	359	352	Minnesota	7	9	0	259	337	
Cincinnati	4	12	0	337	421	Green Bay	5	11	0	246	316	
						Detroit	2	14	0	219	365	
	E	astern	Divis	ion		Eastern Division						
Mlami	10	6	0	341	257	Dallas	11	5	0	371	313	
New England	9	7	0	411	326	Philadelphia*	11	5	0	339	282	
NY Jets	8	8	0	337	383	Washington	10	6	0	348	295	
Buffalo	7	9	0	268	279	NY Giants	6	10	0	237	323	
Baltimore	5	11	0	271	351	St. Louis	5	11	0	307	358	

AFC WILD CARD PLAYOFF: Houston 13, Denver 7

AFC PLAYOFFS: Houston 17, San Diego 14; Pittsburgh 34, Miami 14

AFC CHAMPIONSHIP: Pittsburgh 27, Houston 13

NFC WILD CARD PLAYOFF: Philadelphia 27, Chicago 17

NFC PLAYOFFS: Tampa Bay 24, Philadelphia 17; L.A. Rams 21, Dallas 19

NFC CHAMPIONSHIP: Los Angeles 9, Tampa Bay 0 SUPER BOWL XIV: Pittsburgh 31, L.A. Rams 19

1980

A		CAN C		ERENCE		NATIONAL CONFERENCE Western Division						
Team	W	L	Т	Pts	Opp	Team	W	L	Т	Pts	Орр	
San Diego	11	5	0	418	327	Atlanta	12	4	0	305	272	
Raiders*	11	5	0	364	306	Los Angeles*	11	5	0	424	289	
Kansas City	8	8	0	319	336	San Francisco	6	10	0	320	415	
Denver	8	8	0	310	323	New Orleans	1	15	0	291	487	
Seattle	4	12	0	291	408							
	C	entral	Divis	ion		Central Division						
Cleveland	11	5	0	357	310	Minnesota	9	7	0	317	308	
Houston*	11	5	0	295	251	Detroit	9	7	0	334	272	
Pittsburgh	9	7	0	352	313	Chicago	7	9	0	304	264	
Cincinnati	6	10	0	244	312	Tampa Bay	5	10	1	271	341	
						Green Bay	5	10	1	231	371	
	E	astern	Divis	sion			Ea	astern	Divisi	on		
Buffalo	11	5	0	320	260	Philadelphia	12	4	0	384	222	
New England	1 10	6	0	441	325	Dallas*	12	4	0	454	311	
Miami	8	8	0	266	305	Washington	6	10	0	261	293	
Baltimore	7	9	0	355	387	St. Louis	5	11	0	299	350	
NY Jets	4	12	0	302	395	NY Giants	4	12	0	249	425	

AFC WILD CARD PLAYOFF: Raiders 27, Houston 7

AFC PLAYOFFS: Raiders 14, Cleveland 12; San Diego 20, Buffalo 14

AFC CHAMPIONSHIP: Raiders 34, San Diego 27

NFC WILD CARD PLAYOFF: Dallas 34, LA Rams 13

NFC PLAYOFFS: Philadelphia 31, Minnesota 16; Dallas 30, Atlanta 27

NFC CHAMPIONSHIP: Philadelphia 20, Dallas 7

SUPER BOWL XV: Raiders 27, Philadelphia 10

	-	
- 1	ж	. 1

	1701											
				ERENC	E	N.				RENCE		
	V	Vester	n Divi	sion			W	estern	Divisi	on		
Team	W	L	Т	Pts	Opp	Team	W	L	Т	Pts	Opp	
San Diego	10	6	0	478	390	San Francisco	13	3	0	357	250	
Denver	10	6	0	321	289	Atlanta	7	9	0	426	355	
Kansas City	9	7	0	343	290	Los Angeles	6	10	0	303	351	
Raiders	7	9	0	273	343	New Orleans	4	12	0	207	378	
Seattle	6	10	0	322	388							
	С	entral	Divis	ion			C	entral	Divisi	on		
Cincinnati	12	4	0	421	304	Tampa Bay	9	7	0	315	268	
Pittsburgh	8	8	0	356	297	Detroit	8	8	0	397	322	
Houston	7	9	0	281	355	Green Bay	8	8	0	324	361	
Cleveland	5	11	0	276	375	Minnesota	7	9	0	325	369	
						Chicago	6	10	0	253	324	
	E	astern	Divis	sion			E	astern	Divisi	on		
Miami	11	4	1	345	275	Dallas	12	4	0	367	277	
NY Jets*	10	5	1	355	287	Philadelphia*	10	6	0	368	221	
Buffalo*	10	6	0	311	276	NY Giants*	9	7	0	295	257	
Baltimore	2	14	0	259	533	Washington	8	8	0	347	349	
New England	d 2	14	0	322	370	St. Louis	7	9	0	315	408	
AFC WILD C	ARD P	LAYOF	FF: Bu	ıffalo 31,	NY Jets :	27						
AFC PLAYOR	FFS: S	an Die	an 41	Miami 3	88 (OT) · C	Cincinnati 28 Buffs	alo 21					

AFC PLAYOFFS: San Diego 41, Miami 38 (OT); Cincinnati 28, Buffalo 21

AFC CHAMPIONSHIP: Cincinnati 27, San Diego 7

NFC PLAYOFFS: San Francisco 38, NY Giants 24; Dallas 38, Tampa Bay 0 NFC WILD CARD PLAYOFF: NY Giants 27, Philadelphia 21

NFC CHAMPIONSHIP: San Francisco 28, Dallas 27 SUPER BOWL XVI: San Francisco 26, Cincinnati 21

1982

						702						
A	AMERICAN CONFERENCE NATIONAL CONFERENCE											
	We	esterr	n Divis	sion			,	Weste	rn Div	ision		
Team	W	L	Т	Pts	Opp	Team	W	L	Т	Pts	Opp	
Raiders	8	1	0	260	200	Atlanta	5	4	0	183	199	
San Diego*	6	3	0	288	221	New Orleans	4	5	0	129	160	
Seattle	4	5	0	127	147	San Francisco	3	6	0	209	206	
Kansas City	3	6	0	176	184	LA Rams	2	7	0	200	250	
Denver	2	7	0	148	226							
Central Division Central Division												
Cincinnati	7	2	0	232	177	Green Bay	5	3	1	226	169	
Pittsburgh*	6	3	0	204	146	Tampa Bay*	5	4	0	158	178	
Cleveland*	4	5	0	140	182	Minnesota*	5	4	0	187	198	
Houston	1	8	0	136	245	Detroit*	4	5	0	181	176	
						Chicago	3	6	0	141	174	
	Ea	stern	Divis	ion			Ea	stern	Divisi	on		
Miami	7	2	0	198	131	Washington	8	1	0	190	128	
NY Jets*	6	3	0	245	166	Dallas*	6	3	0	226	145	
New England	l* 5	4	0	143	157	St. Louis*	5	4	0	135	170	
Buffalo	4	5	0	150	154	NY Giants	4	5	0	164	160	
Baltimore	0	8	1	113	236	Philadelphia	3	6	0	191	195	
AFC 1ST RO	UND P	LAYO	FFS: I	Raiders	27, Clev	eland 10; Miami 2	6, New	/ Engla	and 13	; San Di	ego 31,	

Pittsburgh 28; NY Jets 44, Cincinnati 17

AFC 2ND ROUND PLAYOFFS: NY Jets 17, Raiders 14; Miami 34, San Diego 13

AFC CHAMPIONSHIP: Miami 17, NY Jets 0

NFC 1ST ROUND PLAYOFFS: Washington 31, Detroit 7; Green Bay 41, St. Louis 16; Dallas 30,

Tampa Bay 17; Minnesota 30, Atlanta 24

NFC 2ND ROUND PLAYOFFS: Dallas 37, Green Bay 26; Washington 21, Minnesota 7

NFC CHAMPIONSHIP: Washington 31, Dallas 17

SUPER BOWL XVII: Washington 27, Miami 17

					19	983					
Δ.	MERI	CAN (CONF	ERENCI	E		NATI	ONAL	CONF	FERENC	E
	W	estern	Divis	sion			,	Wester	n Divi	ision	
Team	W	L	Т	Pts	Орр	Team	W	L	Т	Pts	Орр
Raiders	12	4	0	442	338	San Francisco	10	6	0	432	293
Seattle*	9	7	0	403	397	LA Rams*	9	7	0	361	344
Denver*	9	7	0	302	327	New Orleans	8	8	0	319	337
Kansas City	6	10	0	386	367	Atlanta	7	9	0	370	389
San Diego	6	10	0	358	462						
	C	entral	Divisi	on			C	entral [Divisio	on	
Pittsburgh	10	6	0	355	303	Detroit	9	7	0	347	286
Cleveland	9	7	0	356	342	Chicago	8	8	0	311	301
Cincinnati	7	9	0	346	302	Green Bay	8	8	0	429	439
Houston	2	14	0	288	460	Minnesota	8	8	0	316	348
						Tampa Bay	2	14	0	241	380
	Ea	astern	Divis	ion			Ea	astern	Divisi	on	
Miami	12	4	0	389	250	Washington	14	2	0	541	332
Buffalo	8	8	0	283	351	Dallas*	12	4	0	479	360
New England	8 b	8	0	274	289	St. Louis	8	7	1	374	428
Baltimore	7	9	0	264	354	Philadelphia	5	11	0	233	322
NY Jets	7	9	0	313	331	NY Giants	3	12	1	267	347
AEC WILD C	VDU D	IVVO	E . Q	ottlo 21	Donvor 7						

AFC WILD CARD PLAYOFF: Seattle 31, Denver 7

AFC PLAYOFFS: Seattle 27, Miami 20; Raiders 38, Pittsburgh 10

AFC CHAMPIONSHIP: **Raiders 30, Seattle 14**NFC WILD CARD PLAYOFF: LA Rams 24, Dallas 17

NFC PLAYOFFS: Washington 51, LA Rams 7; San Francisco 24, Detroit 23

NFC CHAMPIONSHIP: Washington 24, San Francisco 21

SUPER BOWL XVIII: Raiders 38, Washington 9

					1	984					
Α	MERI	CAN C	ONF	ERENCE		N	IATIC	NAL C	ONFE	RENCE	:
	W	esterr/	Divis	sion			W	estern/	Divis	ion	
Team	W	L	Т	Pts	Opp	Team	W	L	Т	Pts	Opp
Denver	13	3	0	353	241	San Francisco	15	1	0	475	227
Seattle*	12	4	0	418	282	LA Rams*	10	6	0	346	316
Raiders*	11	5	0	368	278	New Orleans	7	9	0	298	361
Kansas City	8	8	0	314	324	Atlanta	4	12	0	281	382
San Diego	7	9	0	394	413						
· ·	C	entral	Divisi	ion			С	entral l	Divisio	on	
Pittsburgh	9	7	0	.387	310	Chicago	10	6	0	325	248
Cincinnati	8	8	0	339	339	Green Bay	8	8	0	390	309
Cleveland	5	11	0	250	297	Tampa Bay	6	10	0	335	380
Houston	3	13	0	240	437	Detroit	4	11	1	283	408
						Minnesota	3	13	0	276	484
	E	astern	Divis	ion			E	astern	Divisi	on	
Miami	14	2	0	513	298	Washington	11	5	0	426	310
New England	9	7	0	362	352	NY Giants*	9	7	0	299	301
NY Jets	7	9	0	332	364	St. Louis	9	7	0	423	345
Indianapolis	4	12	0	239	414	Dallas	9	7	0	308	308
Buffalo .	2	14	0	250	454	Philadelphia	6	9	1	278	320
. = 0 \ \ \ \ \ \ \ \ \ \ \ \ \ \ \ \ \ \						_ '					

AFC WILD CARD PLAYOFF: Seattle 13, Raiders 7

AFC PLAYOFFS: Miami 31, Seattle 10; Pittsburgh 24, Denver 17

AFC CHAMPIONSHIP: Miami 45, Pittsburgh 28

NFC WILD CARD PLAYOFF: NY Giants 16, LA Rams 13

NFC PLAYOFFS: San Francisco 21, NY Giants 10; Chicago 23, Washington 19

NFC CHAMPIONSHIP: San Francisco 23; Chicago 0

SUPER BOWL XIX: San Francisco 38, Miami 16

1985

A		CAN (ERENCI	■	NATIONAL CONFERENCE Western Division						
Team	W	L	Т	Pts	Орр	Team	W	L	Т	Pts	Opp	
Raiders	12	4	0	354	308	LA Rams	11	5	0	340	277	
Denver	11	5	0	380	329	San Francisco*	10	6	0	411	263	
Seattle	8	8	0	349	303	New Orleans	5	11	0	294	401	
San Diego	8	8	0	467	435	Atlanta	4	12	0	282	452	
Kansas City	6	10	0	317	360							
-	C	entral	Divisi	ion			С	entral l	Divisio	on		
Cleveland	8	8	0	287	294	Chicago	15	1	0	456	198	
Cincinnati	7	9	0	441	437	Green Bay	8	8	0	337	355	
Pittsburgh	7	9	0	379	355	Minnesota	7	9	0	346	359	
Houston	5	11	0	284	412	Detroit	7	9	0	307	366	
						Tampa Bay	2	14	0	294	443	
	E	astern	Divis	ion			E	astern	Divisi	on		
Miami	12	4	0	428	320	Dallas	10	6	0	357	333	
NY Jets*	11	5	0	393	264	NY Giants*	10	6	0	399	283	
New England ³	* 11	5	0	362	290	Washington	10	6	0	297	312	
Indianapolis	5	11	0	320	386	Philadelphia	7	9	0	286	310	
Buffalo	2	14	0	200	381	St. Louis	5	11	0	278	414	
AFC WILD C	ARD P	OYA I	FF: Ne	w Engla	nd 26 N	Y .lets 14						

AFC WILD CARD PLAYOFF: New England 26, NY Jets 14

AFC PLAYOFFS: Miami 24, Cleveland 21; New England 27, Raiders 20

AFC CHAMPIONSHIP: New England 31, Miami 14

NFC WILD CARD PLAYOFF: NY Giants 21, San Francisco 3

NFC PLAYOFFS: Chicago 21, NY Giants 0; LA Rams 20, Dallas 0

NFC CHAMPIONSHIP: Chicago 24, LA Rams 0 SUPER BOWL XX: Chicago 46, New England 10

_	_	_	_
-1	0	R	ō

А		ICAN (/esterr			NATIONAL CONFERENCE Western Division						
Team	W	L	Т	Pts	Opp	Team	W	L	Т	Pts	Opp
Denver	11	5	0	378	327	San Francisco	10	5	1	374	247
Kansas City*	10	6	0	358	326	LA Rams*	10	6	0	309	267
Seattle	10	6	0	366	293	Atlanta	7	8	1	280	280
Raiders	8	8	0	323	346	New Orleans	7	9	0	288	287
San Diego	4	12	0	335	396						
	С	entral	Divisi	ion			С	entral l	Divisio	on	
Cleveland	12	4	0	391	310	Chicago	14	2	0	352	187
Cincinnati	10	6	0	409	394	Minnesota	9	7	0	398	273
Pittsburgh	6	10	0	307	336	Detroit	5	11	0	277	326
Houston	5	11	0	274	329	Green Bay	4	12	0	254	418
						Tampa Bay	2	14	0	239	473
	Е	astern	Divis	ion			E	astern	Divisi	on	
New England	11	5	0	412	307	NY Giants	14	2	0	371	236
NY Jets*	10	6	0	364	386	Washington*	12	4	0	368	296
Miami	8	8	0	430	405	Dallas	7	9	0	346	337
Buffalo	4	12	0	287	348	Philadelphia	5	10	1	256	312
Indianapolis	3	13	0	229	400	St. Louis	4	11	1	218	351
AFC WILD CA	ARD F	PI AYO	FF: N	Lets 35	Kansas	City 15					

AFC WILD CARD PLAYOFF: NY Jets 35, Kansas City 15

AFC PLAYOFFS: Cleveland 23, NY Jets 20: Denver 22, New England 17

AFC CHAMPIONSHIP: Denver 23, Cleveland 10

NFC WILD CARD PLAYOFFS: Washington 19, LA Rams 7

NFC PLAYOFFS: Washington 27, Chicago 13; NY Giants 49, San Francisco 3

NFC CHAMPIONSHIP: NY Giants 17, Washington 0

SUPER BOWL XXI: NY Giants 39, Denver 20

					1	987							
Α	MER	CAN (CONF	ERENCI	Ε		NATI	ONAL	CONF	ERENC	E		
	W	estern	Divis	sion			,	Wester	n Divi	sion			
Team	W	L	Т	Pts	Орр	Team	W	L	Т	Pts	Орр		
Denver	10	4	1	379	288	San Francisco	13	2	0	459	253		
Seattle*	9	6	0	371	314	New Orleans*	12	3	0	422	283		
San Diego	8	7	0	253	317	LA Rams	6	9	0	317	361		
Raiders	5	10	0	301	289	Atlanta	3	12	0	205	436		
Kansas City	4	11	0	273	388								
	C	entral	Divisi	ion			Central Division						
Cleveland	10	5	0	390	239	Chicago	11	4	0	356	282		
Houston*	9	6	0	345	349	Minnesota*	8	7	0	336	335		
Pittsburgh	8	7	0	285	299	Green Bay	5	9	1	255	300		
Cincinnati	4	11	0	285	370	Tampa Bay	4	11	0	286	360		
						Detroit	4	11	0	269	384		
	E	astern	Divis	ion			Е	astern	Divisi	ion			
Indianapolis	9	6	0	300	238	Washington	11	4	0	379	285		
New England	8	7	0	320	293	Dallas	7	8	0	340	348		
Miami	8	7	0	362	335	St. Louis	7	8	0	362	368		
Buffalo	7	8	0	270	305	Philadelphia	7	8	0	337	380		
NY Jets	6	9	0	334	360	NY Giants	6	9	0	280	312		
AFC WILD CA	RD P	LAYOF	F: Ho	ouston 23	3. Seattle	20							

AFC WILD CARD PLAYOFF: Houston 23, Seattle 20

AFC PLAYOFFS: Cleveland 38, Indianapolis 21; Denver 34, Houston 10

AFC CHAMPIONSHIP: Denver 38, Cleveland 33

NFC WILD CARD PLAYOFF: Minnesota 44, New Orleans 10

NFC PLAYOFFS: Minnesota 36, San Francisco 24; Washington 21, Chicago 17

NFC CHAMPIONSHIP: Washington 17, Minnesota 10 SUPER BOWL XXII: Washington 42, Denver 10

					1	988					
Α	MER	ICAN (CONF	ERENCI	E	N	IATIO	NAL CO	ONFE	RENCE	
	٧	Vester	n Divi	sion			W	estern	Divis	ion	
Team	W	L	Т	Pts	Орр	Team	W	L	Т	Pts	Орр
Seattle	9	7	0	339	329	San Francisco	10	6	0	369	294
Denver	8	8	0	327	352	LA Rams*	10	6	0	407	293
Raiders	7	9	0	335	369	New Orleans	10	6	0	312	283
San Diego	6	10	0	231	332	Atlanta	5	11	0	244	315
Kansas City	4	11	1	254	320						
	С	entral	Divisi	ion			C	entral D	Divisio	on	
Cincinnati	12	4	0	448	329	Chicago	12	4	0	312	215
Cleveland*	10	6	0	304	288	Minnesota*	11	5	0	406	233
Houston*	10	6	0	424	365	Tampa Bay	5	11	0	261	350
Pittsburgh	5	11	0	336	421	Detroit	4	12	0	220	313
						Green Bay	4	12	0	240	315
	E	astern	Divis	ion			E	astern [Divisi	on	
Buffalo*	12	4	0	329	237	Philadelphia	10	6	0	379	319
Indianapolis	9	7	0	354	315	NY Giants	10	6	0	359	304
New England	9	7	0	250	284	Washington	7	9	0	345	387
NY Jets	8	7	1	372	354	Phoenix	7	9	0	344	398
Miami	6	10	0	319	380	Dallas	3	13	0	265	381
AFC WILD CA	ARD F	LAYO	FF: Ho	ouston 2	4. Clevela	and 23					

AFC PLAYOFFS: Cincinnati 21, Seattle 13: Buffalo 17, Houston 10 AFC CHAMPIONSHIP: Cincinnati 21. Buffalo 10 NFC WILD CARD PLAYOFF: Minnesota 28, LA Rams 17 NFC PLAYOFFS: Chicago 20, Philadelphia 12; San Francisco 34, Minnesota 9 NFC CHAMPIONSHIP: San Francisco 28, Chicago 3

SUPER BOWL XXIII: San Francisco 20, Cincinnati 16

1989

					-						
Α	MERI	CAN (CONF	ERENCI	E		NAT	ONAL	CONF	ERENC	Έ
	W	esterr	Divis	sion			,	Wester	n Divi	sion	
Team	W	L	Т	Pts	Орр	Team	W	L	Т	Pts	Opp
Denver	11	5	0	362	226	San Francisco	14	2	0	442	253
Kansas City	8	7	1	318	286	LA Rams*	11	5	0	426	344
Raiders	8	8	0	315	286	New Orleans	9	7	0	386	301
Seattle	7	9	0	241	327	Atlanta	3	13	0	279	437
San Diego	6	10	0	266	290						
	C	entral	Divisi	ion			C	entral l	Divisio	on	
Cleveland	9	6	1	334	254	Minnesota	10	6	0	351	275
Houston*	9	7	0	365	412	Green Bay	10	6	0	362	356
Pittsburgh*	9	7	0	265	326	Detroit	7	9	0	312	364
Cincinnati	8	8	0	404	285	Chicago	6	10	0	358	377
						Tampa Bay	5	11	0	320	419
	Ea	astern	Divis	ion			E	astern	Divisi	on	
Buffalo	9	7	0	409	317	NY Giants	12	4	0	348	252
Indianapolis	8	8	0	298	301	Philadelphia*	11	5	0	342	274
Miami	8	8	0	331	379	Washington	10	6	0	386	308
New England	5	11	0	297	391	Phoenix	5	11	0	258	377
NY Jets	4	12	0	253	411	Dallas	1	15	0	204	393
AEC WILD CA	A DD	I AVO	FF. Dit	tehurah	26 House	ton 23 (OT)					

AFC WILD CARD PLAYOFF: Pittsburgh 26, Houston 23 (OT)

AFC PLAYOFFS: Cleveland 34, Buffalo 30; Denver 24, Pittsburgh 23

AFC CHAMPIONSHIP: Denver 37, Cleveland 21

NFC WILD CARD PLAYOFF: L.A. Rams 21, Philadelphia 7

NFC PLAYOFFS: LA Rams 19, NY Giants 13; San Francisco 41, Minnesota 13

NFC CHAMPIONSHIP: San Francisco 30, LA Rams 3 SUPER BOWL XXIV: San Francisco 55, Denver 10

-	-	

Α	MER	ICAN (CONF	ERENCE	Ε		NAT	ONAL	CONF	ERENC	E
	W	/esterr	Divi	sion			,	Wester	n Divi	sion	
Team	W	L	Т	Pts	Opp	Team	W	L	Т	Pts	Opp
Raiders	12	4	0	337	268	San Francisco	14	2	0	353	239
Kansas City*	11	5	0	369	257	New Orleans*	8	8	0	274	275
Seattle	9	7	0	306	286	LA Rams	5	11	0	345	412
San Diego	6	10	0	315	281	Atlanta	5	11	0	348	365
Denver	5	11	0	331	374						
	С	entral	Divis	ion			C	entral	Divisio	n	
Cincinnati	9	7	0	360	352	Chicago	11	5	0	348	280
Houston*	9	7	0	405	307	Tampa Bay	6	10	0	264	367
Pittsburgh	9	7	0	292	240	Detroit	6	10	0	373	413
Cleveland	3	13	0	228	462	Green Bay	6	10	0	271	347
						Minnesota	6	10	0	351	326
	Е	astern	Divis	ion			E	astern	Divisi	on	
Buffalo	13	3	0	428	263	NY Giants	13	3	0	335	211
Miami*	12	4	0	336	242	Philadelphia*	10	6	0	396	299
Indianapolis	7	9	0	281	353	Washington*	10	6	0	381	301
NY Jets	6	10	0	295	345	Dallas	7	9	0	244	308
New England	1 1	15	0	181	446	Phoenix	5	11	0	268	396
AFC WILD CA	ARD F	PLAYO	FFS: I	Miami 17,	, Kansas	City 16; Cincinnat	i 41, F	loustor	า 14		

AFC PLAYOFFS: Buffalo 44, Miami 34; Raiders 20, Cincinnati 10

AFC CHAMPIONSHIP: Buffalo 51, Raiders 3

NFC WILD CARD PLAYOFFS: Washington 20, Philadelphia 6; Chicago 16, New Orleans 6

NFC PLAYOFFS: San Francisco 28, Washington 10; NY Giants 31, Chicago 3

NFC CHAMPIONSHIP: NY Giants 15, San Francisco 13

SUPER BOWL XXV: NY Giants 20, Buffalo 19

					1	991					
Al	MER	ICAN (CONF	ERENCE			NAT	ONAL	CONF	ERENC	Ε
	V	estern/	Divis	sion			,	Wester	n Divi	sion	
Team	W	L	Т	Pts	Орр	Team	W	L	Т	Pts	Орр
Denver	12	4	0	304	235	New Orleans	12	4	0	339	295
Kansas City*	10	6	0	322	252	Atlanta*	10	6	0	361	338
Raiders*	9	7	0	298	297	San Francisco	10	6	0	393	239
Seattle	7	9	0	276	261	LA Rams	3	13	0	234	390
San Diego	4	12	0	274	342						
	С	entral	Divisi	ion		Central Division					
Houston	11	5	0	386	251	Detroit	12	4	0	339	295
Pittsburgh	7	9	0	292	344	Chicago*	11	5	0	299	269
Cleveland	6	10	0	293	298	Minnesota	8	8	0	301	306
Cincinnati	3	13	0	.263	435	Green Bay	4	12	0	273	313
						Tampa Bay	3	13	0	199	365
	Е	astern	Divis	ion			E	astern	Divisi	on	
Buffalo	13	3	0	458	318	Washington	14	2	0	485	244
NY Jets*	8	8	0	314	293	Dallas*	11	5	0	342	310
Miami	8	8	0	343	349	Philadelphia	10	6	0	285	244
New England	6	10	0	211	305	NY Giants	8	8	0	281	297
Indianapolis	1	15	0	143	381	Phoenix	4	12	0	196	344

AFC WILD CARD PLAYOFFS: Kansas City 10, Raiders 6; Houston 17, NY Jets 10

AFC PLAYOFFS: Denver 26, Houston 24; Buffalo 37, Kansas 14

AFC CHAMPIONSHIP: Buffalo 10, Denver 7

NFC WILD CARD PLAYOFFS: Atlanta 27, New Orleans 20; Dallas 17, Chicago 13

NFC PLAYOFFS: San Francisco 20, Washington 13; Dallas 34, Philadelphia 10.

NFC CHAMPIONSHIP: Dallas 30, San Francisco 20 SUPER BOWL XXVII: Dallas 52, Buffalo 17

NFC PLAYOFFS: Washington 24, Atlanta 7; Detroit 38, Dallas 6

NFC CHAMPIONSHIP: Washington 31, Detroit 10 SUPER BOWL XXVI: Washington 37, Buffalo 24

1992											
Δ	MER	ICAN (CONF	ERENCE	•		NATI	ONAL	CONF	ERENC	E
		esterr/	n Divi	sion				Wester	n Divi	sion	
Team	W	L	Т	Pts	Opp	Team	W	L	Т	Pts	Opp
San Diego	11	5	0	335	241	San Francisco	14	2	0	431	236
Kansas City*	10	6	0	348	282	New Orleans*	12	4	0	330	202
Denver	8	8	0	262	329	Atlanta	6	10	0	327	414
Raiders	7	9	0	249	281	LA Rams	6	10	0	313	383
Seattle	2	14	0	140	312						
	С	entral	Divis	ion			C	entral l	Divisio	on	
Pittsburgh	11	5	0	299	225	Minnesota	11	5	0	374	249
Houston*	10	6	0	352	258	Green Bay	9	7	0	276	296
Cleveland	7	9	0	272	275	Detroit	5	11	0	267	365
Cincinnati	5	11	0	274	364	Chicago	5	11	0	295	361
						Tampa Bay	5	11	0	273	332
	E	astern	Divis	ion			Ea	astern	Divisi	on	
Miami	11	5	0	340	281	Dallas	13	3	0	409	243
Buffalo*	11	5	0	381	283	Philadelphia*	11	5	0	354	245
Indianapolis	9	7	0	216	302	Washington*	9	7	0	300	255
NY Jets	4	12	0	220	315	NY Giants	6	10	0	306	367
New England	2	14	0	205	363	Phoenix	4	12	0	243	332
AFC WILD CA	ARD F	PLAYO	FFS: S	San Diego	o 17, Kar	nsas City 0; Buffalo	o 41, F	Houstor	n 38 (C	OT)	
AFC PLAYOF	FS: B	uffalo :	24, Pi	ttsburgh 3	3; Miami	31, San Diego 0					
AFC CHAMP	IONSI	HIP:Bu	ffalo 2	29, Miami	10						
NFC WILD C	ARD F	PLAYO	FFS: \	Washingt	on 24, M	innesota 7; Philac	lelphia	36, Ne	ew Orle	eans 20	

AMERICAN CONFERENCE NATIONAL CONFERENCE Western Division Western Division Opp Opp Team L Т Pts Team Т Pts Kansas City 11 San Francisco Raiders* New Orleans Denver* Atlanta San Diego LA Rams Seattle **Central Division Central Division** Detroit Houston Minnesota* Pittsburgh* Cleveland Green Bay* Cincinnati Chicago Tampa Bay **Eastern Division Eastern Division** Buffalo Dallas Miami NY Giants* NY Jets Philadelphia New England 5 Phoenix Indianapolis 4 Washington AFC WILD CARD PLAYOFFS: Raiders 42, Denver 24; Kansas City 27, Pittsburgh 24 (OT) AFC PLAYOFFS: Buffalo 29, Raiders 23; Kansas City 28, Houston 20 AFC CHAMPIONSHIP: Buffalo 30, Kansas City 13

NFC WILD CARD PLAYOFFS: Green Bay 28, Detroit 24; NY Giants 17, Minnesota 10

NFC PLAYOFFS: San Francisco 44, NY Giants 3; Dallas 27, Green Bay 17

NFC CHAMPIONSHIP: Dallas 38, San Francisco 21

SUPER BOWL XXVIII: Dallas 30, Buffalo 13

					1	994					
A	MER	CAN (CONF	ERENCE	Ξ		NAT	IONAL	CONF	ERENC	Ε
	W	esterr	n Divis	sion				Wester	n Divi	ision	
Team	W	L	Т	Pts	Opp	Team	W	L	Т	Pts	Opp
San Diego	11	5	0	381	306	San Francisco	13	3	0	505	296
Kansas City*	9	7	0	319	298	New Orleans	7	9	0	348	407
Raiders	9	7	0	303	327	Atlanta	7	9	0	317	385
Denver	7	9	0	347	396	LA Rams	4	12	0	286	365
Seattle	6	10	0	287	323						
	C	entral	Divisi	on				Centra	I Divis	sion	
Pittsburgh	12	4	0	316	234	Minnesota	10	6	0	356	314
Cleveland*	11	5	0	340	204	Green Bay*	9	7	0	382	287
Cincinnati	3	13	0	276	406	Detroit*	9	7	0	357	342
Houston	2	14	0	226	352	Chicago*	9	7	0	271	307
						Tampa Bay	6	10	0	251	351
	E	astern	Divis	ion				Easter	n Divis	sion	
Miami	10	6	0	389	327	Dallas	12	4	0	414	248
New England	d*10	6	0	351	312	NY Giants	9	7	0	279	305
Indianapolis	8	8	0	307	320	Arizona	8	8	0	235	267
Buffalo	7	9	0	340	356	Philadelphia	7	9	0	308	308
NY Jets	6	10	0	264	320	Washington	3	13	0	320	412
AFC WILD C	ARD P	LAYO	FFS: N	/liami 27	, Kansas	City, 17; Clevelar	nd 20,	New E	ngland	113	
AFC PLAYOR	FFS: P	ittsbur	gh 29	, Clevela	nd 9; Sar	n Diego 22, Miami	21				
AFC CHAMP	IONS	HIP: Sa	an Die	go 17, Pi	ttsburgh	13					
NFC WILD C	ARD F	PLAYO	FFS: (Green Ba	y 16, De	troit 12; Chicago 3	35, Mir	nnesota	เ 18		
NFC PLAYOR	FFS: S	an Fra	encisc	o 44, Chi	cago 15;	Dallas 35, Green	Bay 9)			
NFC CHAMP	IONS	HIP: S	an Fra	ncisco 3	8, Dallas	28					
SUPER BOW	/L XXI)	K: San	Franc	isco 49,	San Dieg	jo 26					

						779					
Al	MER	ICAN (CONF	FERENCE			NATI	ONAL	CONF	ERENC	E
	٧	Vestern	Divi	sion			,	Wester	n Divi	sion	
Team	W	L	Т	Pts	Opp	Team	W	L	Т	Pts	Орр
Kansas City	13	3	0	358	241	San Francisco	11	5	0	457	258
San Diego*	9	7	0	321	323	Atlanta*	9	7	0	362	349
Raiders	8	8	0	348	332	New Orleans	7	9	0	319	348
Seattle	8	8	0	363	366	St. Louis	7	9	0	309	418
Denver	8	8	0	388	345	Carolina	7	9	0	289	325
	C	entral	Divis	ion				Centra	l Divis	ion	
Pittsburgh	11	5	0	407	327	Green Bay	11	5	0	404	314
Cincinnati	7	9	0	349	374	Detroit*	10	6	0	436	336
Houston	7	9	0	348	324	Chicago	9	7	0	392	366
Cleveland	5	11	0	289	356	Minnesota	8	8	0	412	385
Jacksonville	4	12	0	275	404	Tampa Bay	7	9	0	238	335
	Е	astern	Divis	sion			- 1	Easteri	n Divis	sion	
Buffalo	10	6	0	350	335	Dallas	12	4	0	435	291
Indianapolis*	9	7	0	331	316	Philadelphia*	10	6	0	318	338
Miami*	9	7	0	398	332	Washington	6	10	0	326	359
New England	6	10	0	294	377	NY Giants	5	11	0	300	340
NY Jets	3	13	0	233	384	Arizona	4	12	0	275	422
AEC WILD CA	ם חם		EC.	Buffalo 27	Miami	22: Indianapolic 2	Son	Diogo	20		

1005

AFC WILD CARD PLAYOFFS: Buffalo 37, Miami 22; Indianapolis 35, San Diego 20

AFC PLAYOFFS: Pittsburgh 40, Buffalo 21; Indianapolis 10, Kansas City 7

AFC CHAMPIONSHIP: Pittsburgh 20, Indianapolis 16

NFC WILD CARD PLAYOFFS: Philadelphia 58, Detroit 37; Green Bay 37, Atlanta 20

NFC PLAYOFFS: Green Bay 27, San Francisco 17; Dallas 30, Philadelphia 11

NFC CHAMPIONSHIP: Dallas 30, Green Bay 27 SUPER BOWL XXX: Dallas 27, Pittsburgh 17

					11	996					
Al	MEF	RICAN C	ONF	ERENC		N/	ATIOI	NAL CO	ONFER	RENCE	
	٧	Vestern	Divis	sion			W	estern	Divisi	on	
Team	W	L	Т	Pts	Орр	Team	W	L	Т	Pts	Орр
Denver	13	3	0	391	275	Carolina	12	4	0	367	218
Kansas City	9	7	0	297	300	San Francisco*	12	4	0	398	257
San Diego	8	8	0	310	376	St. Louis	6	10	0	303	409
Raiders	7	9	0	340	293	Atlanta	3	13	0	309	461
Seattle	7	9	0	317	376	New Orleans	3	13	0	229	339
	(Central I	Divisi	on			C	entral l	Divisio	on	
Pittsburgh	10	6	0	344	257	Green Bay	13	3	0	456	210
Jacksonville*	9	7	0	325	335	Minnesota*	9	7	0	298	315
Cincinnati	8	8	0	372	369	Chicago	7	9	0	283	305
Houston	8	8	0	345	319	Tampa Bay	6	10	0	221	293
Baltimore	4	10	0	371	441	Detroit	5	11	0	302	368
	Е	Eastern	Divis	ion			E	astern	Divisi	on	
New England	11	5	0	418	313	Dallas	10	6	0	286	250
Buffalo*	10	6	0	319	266	Philadelphia*	10	6	0	363	341
Indianapolis*	9	7	0	317	334	Washington	9	7	0	364	312
Miami	8	8	0	339	325	Arizona	7	9	0	300	397
NY Jets	1	15	0	279	454	NY Giants	6	10	0	242	297
AFC WILD CA	RD	PLAYOF	FS: J	acksonv	ille 30, Bu	uffalo 27; Pittsburg	h 42,	Indiana	apolis	14	
AFC PLAYOFI	=S: 、	Jackson	ville 3	0, Denve	er 27; Nev	w England 28, Pitts	sburg	h 3			
AFC CHAMPI	SNC	SHIP: Ne	w En	gland 20	. Jacksor	nville 6	·				

NFC WILD CARD PLAYOFFS: Dallas 40, Minnesota 15; San Francisco 14, Philadelphia 0

NFC PLAYOFFS: Green Bay 35, San Francisco 14; Carolina 26, Dallas 17

NFC CHAMPIONSHIP: Green Bay 30, Carolina 13

SUPER BOWL XXXI: Green Bay 35, New England 21

- 19	99	7
------	----	---

Α		CAN (esterr		ERENCE sion					CONF rn Divi	ERENC sion	E
Team	W	L	Т	Pts	Opp	Team	W	L	Т	Pts	Opp
Kansas City	13	3	0	375	272	San Francisco	13	3	0	375	265
Denver*	12	4	0	472	287	Carolina	7	9	0	265	314
Seattle	8	8	0	365	362	Atlanta	7	9	0	320	361
Raiders	4	12	0	324	419	New Orleans	6	10	0	237	327
San Diego	4	12	0	266	425	St. Louis	5	11	0	299	359
	C	entral	Divisi	ion			(Centra	l Divis	ion	
Pittsburgh	11	5	0	372	307	Green Bay	13	3	0	422	282
Jacksonville*	11	5	0	394	318	Tampa Bay*	10	6	0	299	263
Tennessee	8	8	0	333	310	Detroit*	9	7	0	379	306
Cincinnati	7	9	0	355	405	Minnesota*	9	7	0	354	359
Baltimore	6	9	1	326	345	Chicago	4	12	0	263	421
	Ea	stern	Divis	ion			Ea	astern	Division	on	
New England	10	6	0	369	289	NY Giants	10	5	1	307	265
Miami*	9	7	0	339	327	Washington	8	7	1	327	289
NY Jets	9	7	0	348	287	Philadelphia	6	9	1	317	372
Buffalo	6	10	0	255	367	Dallas	6	10	0	304	314
Indianapolis	3	13	0	313	401	Arizona	4	12	0	283	379
	DD D	1 41/0			1			4 - 8 4 1			

AFC WILD CARD PLAYOFFS: Denver 42, Jacksonville 17; New England 17, Miami 3

AFC PLAYOFFS: Pittsburgh 7, New England 6; Denver 14, Kansas City 10

AFC CHAMPIONSHIP: Denver 24, Plttsburgh 21

NFC WILD CARD PLAYOFFS: Minnesota 23, NY Giants 22; Tampa Bay 20, Detroit 10

NFC PLAYOFFS: Green Bay 21, Tampa Bay 7; San Francisco 38, Minnesota 22

NFC CHAMPIONSHIP: Green Bay 23, San Francisco 10

SUPER BOWL XXXII: Denver 31, Green Bay 24

1998

Α	MER	ICAN (CONF	ERENCE			NAT	IONAL	CONF	ERENC	Έ
	٧	Vesterr	ı Divi	sion				Wester	n Divi	sion	
Team	W	L	Т	Pts	Opp	Team	W	L	Т	Pts	Opp
Denver	14	2	0	501	309	Atlanta	14	2	0	442	289
Raiders	8	8	0	288	356	San Francisco*	12	4	0	479	328
Seattle	8	8	0	372	310	New Orleans	6	10	0	305	359
Kansas City	7	9	0	327	363	Carolina	4	12	0	336	413
San Diego	5	11	0	241	342	St. Louis	4	12	0	285	378
	C	entral	Divis	ion			С	entral l	Divisio	n	
Jacksonville	11	5	0	392	338	Minnesota	15	1	0	556	296
Tennessee	8	8	0	330	320	Green Bay*	11	5	0	408	319
Pittsburgh	7	9	0	263	303	Tampa Bay	8	8	0	314	295
Baltimore	6	10	0	269	335	Detroit	5	11	0	306	378
Cincinnati	3	13	0	268	452	Chicago	4	12	0	276	368
	Е	astern	Divis	sion			E	astern	Division	on	
NY Jets	12	4	0	416	266	Dallas	10	6	0	381	275
Miami*	10	6	0	321	265	Arizona*	9	7	0	325	378
Buffalo*	10	6	0	400	333	NY Giants	8	8	0	287	309
New England	l* 9	7	0	337	329	Washington	6	10	0	319	421
Indianapolis	3	13	0	310	444	Philadelphia	3	13	0	161	344
AFC WILD CA	ARD I	PLAYO	FFS:	Miami 24,	Buffalo	17; Jacksonville 25	, Nev	v Engla	nd 10		

AFC PLAYOFFS: Denver 38, Miami 3; NY Jets 34, Jacksonville 24

AFC CHAMPIONSHIP: Denver 23, NY Jets 10

NFC WILD CARD PLAYOFFS: Arizona 20, Dallas 7; San Francisco 30, Green Bay 27

NFC PLAYOFFS: Atlanta 20, San Francisco 18; Minnesota 41, Arizona 21

NFC CHAMPIONSHIP: Atlanta 30, Minnesota 27 (OT)

SUPER BOWL XXXIII: Denver 34, Atlanta 19

						777					
Α	MER	ICAN (CONF	ERENC	E		NAT	ONAL	CONF	ERENC	E
	W	estern/	Divis	sion			,	Wester	n Divi	sion	
Team	W	L	Т	Pts	Opp	Team	W	L	Т	Pts	Opp
Seattle	9	7	0	338	298	St. Louis	13	3	0	442	289
Kansas City	9	7	0	390	322	Carolina	8	8	0	421	381
Raiders	8	8	0	390	329	Atlanta	5	11	0	285	380
San Diego	8	8	0	269	316	San Francisco	4	12	0	295	453
Denver	6	10	0	314	318	New Orleans	3	13	0	260	434
	С	entral	Divis	ion			C	entral I	Divisio	on	
Jacksonville	14	2	0	396	217	Tampa Bay	11	5	0	270	235
Tennessee*	13	3	0	392	324	Minnesota*	10	6	0	399	335
Baltimore	8	8	0	324	277	Detroit*	8	8	0	322	323
Pittsburgh	6	10	0	317	320	Green Bay	8	8	0	357	341
Cincinnati	4	12	0	283	460	Chicago	6	10	0	272	341
Cleveland	2	14	0	217	437						
	E	astern	Divis	ion			E	astern	Divisi	on	
Indianapolis	13	3	0	423	333	Washington	10	6	0	443	377
Buffalo*	11	5	0	320	229	Dallas*	8	8	8	352	276
Miami*	9	7	0	326	336	NY Giants	7	9	0	299	358
NY Jets	8	8	0	308	309	Arizona	6	10	0	245	382
New England	8	8	0	299	284	Philadelphia	5	11	0	272	357
A E C MILL D CA	DD F	N AVOI	TC. 1		- 00 Du	Hala 10, Miami 00	Coott	10 17			

1000

AFC WILD CARD PLAYOFFS: Tennessee 22, Buffalo 16; Miami 20, Seattle 17

AFC PLAYOFFS: Jacksonville 62, Miami 7; Tennessee 19, Indianapolis 16

AFC CHAMPIONSHIP: Tennessee 33, Jacksonville 14

NFC WILD CARD PLAYOFFS: Washington 27, Detroit 13; Minnesota 27, Dallas 10

NFC PLAYOFFS: St. Louis 49, Minnesota 37; Tampa Bay 13, Washington 13

NFC CHAMPIONSHIP: St. Louis 11, Tampa Bay 6 SUPER BOWL XXXIII: St. Louis 23, Tennessee 16

					2	000					
Α	MER	ICAN (CONF	ERENCE			NATI	ONAL	CONF	ERENC	E
	W	esterr/	Divi	sion			,	Wester	n Divi	sion	
Team	W	L	Т	Pts	Орр	Team	W	L	Т	Pts	Орр
Raiders	12	4	0	479	299	New Orleans	10	6	0	354	305
Denver*	11	5	0	485	369	St. Louis*	10	6	0	540	471
Kansas City	7	9	0	355	354	Carolina	7	9	0	310	310
Seattle	6	10	0	320	405	San Francisco	6	10	0	388	422
San Diego	1	15	0	269	440	Atlanta	4	12	0	252	413
	С	entral	Divis	ion			C	entral l	Divisio	on	
Tennessee	13	3	0	346	191	Minnesota	11	5	0	397	371
Baltimore*	12	4	0	333	165	Tampa Bay*	10	6	0	388	269
Pittsburgh	9	7	0	321	255	Green Bay	9	7	0	353	323
Jacksonville	7	9	0	367	327	Detroit	9	7	0	307	307
Cincinnati	4	12	0	185	359	Chicago	5	11	0	216	355
Cleveland	3	13	0	161	419						
	Е	astern	Divis	ion			Ea	astern	Divisi	on	
Miami	11	5	0	323	226	NY Giants	12	4	0	328	246
Indianapolis*	10	6	0	429	326	Philadelphia*	11	5	0	351	245
NY Jets	9	7	0	321	321	Washington	8	8	0	281	269
Buffalo	8	8	0	315	350	Dallas	5	11	0	294	361
New England	5	11	0	276	338	Arizona	3	13	0	210	443

AFC WILD CARD PLAYOFFS: Baltimore 21, Denver 3; Miami 23, Indianapolis 17(OT)

AFC PLAYOFFS: Raiders 27, Miami 0; Baltimore 24, Tennessee 10

AFC CHAMPIONSHIP: Baltimore 16, Raiders 3

NFC WILD CARD PLAYOFFS: New Orleans 31, St. Louis 28; Philadelphia 21, Tampa Bay 3

NFC PLAYOFFS: Minnesota 34, New Orleans 16; NY Giants 20, Philadelphia 10

NFC CHAMPIONSHIP: NY Giants 41, Minnesota 0 SUPER BOWL XXXV: Baltimore 34, NY Giants 7 2001

Α	MERI	CAN (CONF	ERENCE			NATI	ONAL	CONF	ERENC	Έ
	W	esterr	n Divi	sion			1	Wester	n Divi	sion	
Team	W	L	Т	Pts	Opp	Team	W	L	Т	Pts	Opp
Raiders	10	6	0	399	327	St. Louis	14	2	0	503	273
Seattle	9	7	0	301	324	San Francisco*	12	4	0	409	282
Denver	8	8	0	340	339	New Orleans	7	9	0	333	409
Kansas City	6	10	0	320	344	Atlanta	7	9	0	291	377
San Diego	5	11	0	332	321	Carolina	1	15	0	253	410
	Ce	entral	Divis	ion			C	entral I	Divisio	on	
Pittsburgh	13	3	0	352	212	Chicago	13	3	0	338	203
Baltimore*	10	6	0	303	265	Green Bay*	12	4	0	390	266
Cleveland	7	9	0	285	319	Tampa Bay*	9	7	0	324	280
Tennessee	7	9	0	336	388	Minnesota	5	11	0	290	390
Jacksonville	6	10	0	294	286	Detroit	2	14	0	270	424
Cincinnati	6	10	0	226	309						
	Ea	stern	Divis	ion			Ea	astern	Divisi	on	
New England	l 11	5	0	371	272	Philadelphia	11	5	0	343	208
Miami*	11	5	0	344	290	Washington	8	8	0	256	303
NY Jets*	10	6	0	308	295	NY Giants	7	9	0	294	321
Indianapolis	6	10	0	413	486	Arizona	7	9	0	295	343
Buffalo	3	13	0	265	420	Dallas	5	11	0	246	338
A E O VAUL D O		1 41/0				1 04 D III	O 84:				

AFC WILD CARD PLAYOFFS: Raiders 38, NY Jets 24; Baltimore 20, Miami 3

AFC PLAYOFFS: New England 16, Raiders 13 (OT); Pittsburgh 27, Baltimore 10

AFC CHAMPIONSHIP: New England 24, Pittsburgh 17

NFC WILD CARD PLAYOFFS: Philadelphia 31, Tampa Bay 9; Green Bay 25, San Francisco 15

NFC PLAYOFFS: Philadelphia 33, Chicago 19; St. Louis 45, Green Bay 17

NFC CHAMPIONSHIP: St. Louis 29, Philadelphia 24

SUPER BOWL XXXVI: New England 20, St. Louis 17

•	^	~	•	
2	u	u	Z	

					_						
A		ICAN C Vestern		ERENCE sion		NATIONAL CONFERENCE Western Division					
Team	W	L	Т	Pts	Opp	Team	W	L	Т	Pts	Opp
Raiders	11	5	0	450	304	San Francisco	10	6	0	367	351
Denver	9	7	0	392	344	St. Louis	7	9	0	316	369
San Diego	8	8	0	333	367	Seattle	7	9	0	355	369
Kansas City	8	8	0	467	399	Arizona	5	11	0	262	417
	Е	astern	Divis	sion			Е	astern	Divisi	on	
NY Jets	9	7	0	359	336	Philadelphia	12	4	0	415	241
New England	9	7	0	381	346	NY Giants*	10	6	0	320	279
Miami	9	7	0	378	301	Washington	7	9	0	307	365
Buffalo	8	8	0	379	397	Dallas	5	11	0	217	329
	N	lorther	n Div	ision		Northern Division					
Pittsburgh	10	5	1	390	345	Green Bay	12	4	0	398	328
Cleveland*	9	7	0	344	320	Minnesota	6	10	0	390	442
Baltimore	7	9	0	316	354	Chicago	4	12	0	281	379
Cincinnati	2	14	0	279	456	Detroit	3	13	0	306	451
	S	Souther	n Div	ision			So	outhern	Divis	sion	
Tennessee	11	5	0	367	324	Tampa Bay	12	4	0	346	196
Indianapolis*	10	6	0	349	313	Atlanta*	9	6	1	402	314
Jacksonville	6	10	0	328	315	New Orleans	9	7	0	432	388
Houston	4	12	0	213	356	Carolina	7	9	0	258	302

AFC WILD CARD PLAYOFFS: NY Jets 41, Indianapolis 0; Pittsburgh 36, Cleveland 33

AFC PLAYOFFS: Tennessee 34, Pittsburgh 31; Raiders 30, NY Jets 10

AFC CHAMPIONSHIP: Raiders 41, Tennessee 24

NFC WILD CARD PLAYOFFS: Atlanta 27, Green Bay 7; San Francisco 39, NY Giants 38

NFC PLAYOFFS: Philadelphia 20, Atlanta 6; Tampa Bay 31, San Francisco 6

NFC CHAMPIONSHIP: Tampa Bay 27, Philadelphia 10 SUPER BOWL XXXVII: **Tampa Bay 48, Raiders 21**

2003											
Al	MERI	CAN C	ONF	ERENCE		N	IATIO	NAL C	ONFE	RENCE	
	W	estern/	Divis	sion			W	estern	Divisi	on	
Team	W	L	Т	Pts	Орр	Team	W	L	Т	Pts	Орр
Kansas City	13	3	0	484	332	St. Louis	12	4	0	447	328
Denver*	10	6	0	381	301	Seattle*	10	6	0	404	327
Raiders	4	12	0	270	379	San Francisco	7	9	0	384	337
San Diego	4	12	0	313	441	Arizona	4	12	0	225	452
	E	astern	Divis	ion			E	astern	Divisi	on	
New England	l 14	2	0	348	238	Philadelphia	12	4	0	374	287
Miami	10	6	0	311	261	Dallas*	10	6	0	289	260
Buffalo	6	10	0	243	279	Washington	5	11	0	287	372
NY Jets	6	10	0	283	299	NY Giants	4	12	0	243	387
	N	orther	n Divi	sion			N	orthern	Divi	sion	
Baltimore	10	6	0	391	281	Green Bay	10	6	0	442	307
Cincinnati	8	8	0	346	384	Minnesota	9	7	0	416	353
Pittsburgh	6	10	0	300	327	Chicago	7	9	0	283	346
Cleveland	5	11	0	254	322	Detroit	5	11	0	270	379
	S	outher	n Divi	ision			S	outherr	n Divi	sion	
Indianapolis	12	4	0	447	336	Carolina	11	5	0	325	304
Tennessee*	12	4	0	435	324	New Orleans	8	8	0	340	326
Jacksonville	5	11	0	276	331	Tampa Bay	7	9	0	301	264
	_		_				_		_		

Atlanta

5 11

0

422

380 AFC WILD CARD PLAYOFFS: Tennessee 20, Baltimore 17; Indianapolis 41, Denver 10

AFC PLAYOFFS: New England 17, Tennessee 14; Indianapolis 38, Kansas City 31

AFC CHAMPIONSHIP: New England 24, Indianapolis 14

5 11 0

Houston

NFC WILD CARD PLAYOFFS: Carolina 29, Dallas 10; Green Bay 33, Seattle 27

NFC PLAYOFFS: Carolina 29, St. Louis 23; Philadelphia 20, Green Bay 17

255

NFC CHAMPIONSHIP: Carolina 14, Philadelphia 3 SUPER BOWL XXXVIII: New England 32, Carolina 29

					004					
MER	ICAN (CONF	ERENC	E	N	ATIO	NAL C	ONFE	RENCE	
V	esterr/	Divis	sion			W	estern	Divisi	on	
W	L	Т	Pts	Орр	Team	W	L	Т	Pts	Opp
12	4	0	446	313	Seattle	9	7	0	371	373
10	6	0	381	304	St. Louis*	8	8	0	319	392
7	9	0	483	435	Arizona	6	10	0	284	322
5	11	0	320	442	San Francisco	2	14	0	259	452
Е	astern	Divis	ion			E	astern	Divisi	on	
1 14	2	0	437	260	Philadelphia	13	3	0	386	260
10	6	0	333	261	NY Giants	6	10	0	303	347
9	7	0	395	284	Dallas	6	10	0	293	405
4	12	0	275	354	Washington	6	10	0	240	265
N	orther	n Divi	sion			N	orthern	Divi	sion	
15	1	0	372	251	Green Bay	10	6	0	424	380
9	7	0	317	268	Minnesota*	8	8	0	405	395
8	8	0	374	372	Detroit	6	10	0	296	350
4	12	0	276	390	Chicago	5	11	0	231	331
S	outher	n Div	ision			S	outher	n Divi	sion	
12	4	0	522	351	Atlanta	11	5	0	340	337
9	7	0	261	280	New Orleans	8	8	0	348	405
7	9	0	309	339	Carolina	7	9	0	355	339
5	11	0	344	439	Tampa Bay	5	11	0	301	304
	W W 12 10 7 5 E 1 14 10 9 4 N 15 9 8 4 S 12 9 7	Westerr W L 12 4 10 6 7 9 5 11 Eastern 14 2 10 6 9 7 4 12 Norther 15 1 9 7 8 8 4 12 Souther 12 4 9 7 7 9	Western Divis W L T 12 4 0 10 6 0 7 9 0 5 11 0 Eastern Divis 14 2 0 10 6 0 9 7 0 4 12 0 Northern Divi 15 1 0 9 7 0 8 8 0 4 12 0 Southern Divi 12 4 0 9 7 0 7 9 0	Western Division W	Western Division W	Western Division W L T Pts Opp Team 12 4 0 446 313 Seattle 10 6 0 381 304 St. Louis* 7 9 0 483 435 Arizona 5 11 0 320 442 San Francisco Eastern Division 10 6 0 333 261 NY Giants 9 7 0 395 284 Dallas 9 7 0 395 284 Dallas Northern Division 15 1 0 372 251 Green Bay 9 7 0 317 268 Minnesota* 8 8 0 374 372 Detroit 4 12 0 276 390 Chicago Southern Division 12 4 0 522 351 Atlanta	MERICAN CONFERENCE Western Division W	MATIONAL CONFERENCE Western Division Western Statistic Stati	MERICAN CONFERENCE Western Division Uestern Division Seattle 9 7 0 0 0 0 0 0 0 0 0 0 0 0 0 0 0 0 0 0	MATIONAL CONFERENCE Western Division Western

2004

AFC WILD CARD PLAYOFFS: New York Jets 20, San Diego 17 (OT); Indianapolis 49, Denver 24

AFC PLAYOFFS: Pittsburgh 20, New York Jets 17 (OT); New England 20, Indianapolis 3

AFC CHAMPIONSHIP: New England 41, Pittsburgh 27

NFC WILD CARD PLAYOFFS: St. Louis 27, Seattle 20; Minnesota 31, Green Bay 17

NFC PLAYOFFS: Atlanta 47, St. Louis 17; Philadelphia 27, Minnesota 14

NFC CHAMPIONSHIP: Philadelphia 27, Atlanta 10 SUPER BOWL XXXIX: New England 24, Philadelphia 21 2005

Α		ICAN (/esterr		ERENCE sion	E			ONAL Weste		ERENC sion	E
Team	W	L	Т	Pts	Opp	Team	W	L	Т	Pts	Opp
Denver	13	3	0	395	258	Seattle	13	3	0	452	271
Kansas City	10	6	0	403	325	St. Louis	6	10	0	363	429
San Diego	9	7	0	418	312	Arizona	5	11	0	311	387
Raiders	4	12	0	290	383	San Francisco	4	12	0	239	428
	Eastern Division								Divisi	on	
New England	l 10	6	0	379	338	NY Giants	11	5	0	422	314
Miami	9	7	0	318	317	Washington*	10	6	0	359	293
Buffalo	5	11	0	271	367	Dallas	9	7	0	325	308
NY Jets	4	12	0	240	355	Philadelphia	6	10	0	310	388
	N	orther	n Div	ision		·	N	ortheri	n Divi	sion	
Cincinnati	11	5	0	421	350	Chicago	11	5	0	260	202
Pittsburgh	11	5	0	389	258	Minnesota	9	7	0	306	344
Baltimore	6	10	0	265	299	Detroit	5	11	0	254	345
Cleveland	6	10	0	232	301	Green Bay	4	12	0	298	344
	S	outher	n Div	rision		•	S	outher	n Divi	sion	
Indianapolis	14	2	0	439	247	Tampa Bay	11	5	0	300	274
Jacksonville*	12	4	0	361	269	Carolina*	11	5	0	391	259
Tennessee	4	12	0	299	421	Atlanta	8	8	0	351	341
Houston	2	14	0	260	431	New Orleans	3	13	0	235	398

AFC WILD CARD PLAYOFFS: New England 38, Jacksonville 3; Pittsburgh 31, Cincinnati 17

AFC PLAYOFFS: Denver 27, New England 13; Pittsburgh 21, Indianapolis 18

AFC CHAMPIONSHIP: Pittsburgh 34, Denver 17

NFC WILD CARD PLAYOFFS: Washington 17, Tampa Bay 10; Carolina 23, New York Giants 0

NFC PLAYOFFS: Seattle 20, Washington 10; Carolina 29, Chicago 21

NFC CHAMPIONSHIP: Seattle 34, Carolina 14 SUPER BOWL XL: Pittsburgh 21, Seattle 10

2006

					_						
Α		ICAN (Vesterr		ERENCE	■	NATIONAL CONFERENCE Western Division					
Team	w	I	T	Pts	Орр	Team	w	I	T	Pts	Орр
San Diego	14	2	0	492	303	Seattle	9	7	0	335	341
Kansas City*	9	7	0	331	315	St. Louis	8	8	0	367	381
Denver	9	7	0	319	305	San Francisco	7	9	0	298	412
Raiders	2	14	Õ	168	332	Arizona	5	11	0	314	389
	_	astern	-			71120110	-	astern	-		000
New England		4	0	385	237	Philadelphia	10	6	0	398	323
NY Jets*	10	6	0	316	295	Dallas*	9	7	0	425	350
Buffalo	7	9	0	300	311	NY Giants*	8	8	0	355	362
Miami	6	10	0	260	283	Washington	5	11	0	312	307
	No	orthern	Divis	sion			No	orthern	Divis	sion	
Baltimore	13	3	0	353	201	Chicago	13	3	0	427	255
Cincinnati	8	8	0	373	331	Green Bay	8	8	0	301	366
Pittsburgh	8	8	0	353	315	Minnesota	6	10	0	282	327
Cleveland	4	12	0	238	356	Detroit	3	13	0	305	398
	S	outher	n Div	rision			S	outher	n Divi	ision	
Indianapolis	12	4	0	427	360	New Orleans	10	6	0	413	322
Tennessee	8	8	0	324	400	Carolina	8	8	0	270	305
Jacksonville	8	8	0	371	274	Atlanta	7	9	0	292	328
Houston	6	10	0	267	366	Tampa Bay	4	12	0	211	353
VEC MILD CV	ו חם		EEQ. I	ndianana	dic 22 K	aneae City 8: Now	Engla	nd 27	Now \	Vork lote	- 16

AFC WILD CARD PLAYOFFS: Indianapolis 23, Kansas City 8; New England 37, New York Jets 16

AFC PLAYOFFS: Indianapolis 15, Baltimore 6; New England 24, San Diego 21

AFC CHAMPIONSHIP: Indianapolis 38, New England 34

NFC WILD CARD PLAYOFFS: Seattle 21, Dallas 20; Philadelphia 23, New York Giants 20

NFC PLAYOFFS: New Orleans 27, Philadelphia 24; Chicago 27, Seattle 24 (OT)

NFC CHAMPIONSHIP: Chicago 39, New Orleans 14

SUPER BOWL XLI: Indianapolis 29, Chicago 17

-	_	-	_

ı		ICAN (ERENC	E T	NATIONAL CONFERENCE Western Division					
Team	w	L	Т	Pts	Орр	Team	W	L	Т	Pts	Opp
San Diego	11	5	0	412	284	Seattle	10	6	0	393	291
Denver	7	9	0	320	409	Arizona	8	8	0	404	399
Kansas City	4	12	0	226	335	San Francisco	5	11	0	219	364
Raiders	4	12	0	283	398	St. Louis	3	13	0	263	438
	Е	astern	Divis	ion			Ea	astern	Divisi	on	
New England	16	0	0	589	274	Dallas	13	3	0	455	325
Buffalo	7	9	0	252	354	NY Giants*	10	6	0	373	351
NY Jets	4	12	0	268	355	Washington*	9	7	0	334	310
Miami	1	15	0	267	427	Philadelphia	8	8	0	336	300
	N	orther	n Divi	sion		Northern Division					
Pittsburgh	10	6	0	393	269	Green Bay	13	3	0	435	291
Cleveland	10	6	0	402	382	Minnesota	8	8	0	365	311
Cincinnati	7	9	0	380	297	Detroit	7	9	0	346	344
Baltimore	5	11	0	275	384	Chicago	7	9	0	334	348
	s	outher	n Divi	ision			So	outher	n Divis	sion	
Indianapolis	13	3	0	450	284	Tampa Bay	9	7	0	334	270
Jacksonville*	11	5	0	411	409	Carolina	7	9	0	267	347
Tennessee*	10	6	0	301	335	New Oreans	7	9	0	379	388
Houston	8	8	0	379	398	Atlanta	4	12	0	259	414
AFC WILD C	ARD F	PLAYOF	F: Ja	cksonvil	le 31, Pitt	sburgh 29; San Di	ego 1	7, Tem	messe	ee 6	
AFC PLAYOR	FS: N	lew En	gland	31, Jack	sonville 2	20; San Diego 28,	Indiar	napolis	24		
AFC CHAMP	IONS	HIP: Ne	ew En	gland 21	, San Die	go 12					
NFC WILD C	NFC WILD CARD PLAYOFF: Seattle 35, Washington 14; NY Giants 24, Tampa Bay 14										
				,		aiants 21, Dallas 1	,		,		
NFC CHAMP			•								
	SUPER BOWL XLII: NY Giants 17, New England 14										
CO. LILDOW	_ /\L		iaiito	. , , , , , , , , , , , , , , , , , , ,	Lingiana	• •					

ALL-TIME RAIDERS COACHES

BUGEL, Joe	Western Kentucky	
CALLAHAN, Bill	Illinois Benedictine	
CONKRIGHT, Red	Oklahoma	
DAVIS, AI	Syracuse	
ERDELATZ, Eddie	St. Mary's	
FELDMAN, Marty	Stanford	
FLORES, Tom	Pacific	
GRUDEN, Jon	Dayton	
KIFFIN, Lane	Fresno State	
MADDEN, John	Cal Poly, San Luis Obispo	
RAUCH, John	Georgia	
SHANAHAN, Mike	Eastern Illinois	
	Maryland State	
	Oregon	
WHITE, Mike	California	
	ASSISTANT COACHES	
ADAMS, Tim	Air Force	
ADOLPH, Dave	Akron	
AVEZZANO, Joe	Florida State	
BAYLESS, Martin	Bowling Green	
BILETNIKOFF, Fred	Florida State	
BOGHOSIAN, Sam	UCLA	
BRESNAHAN, Chuck	Navy	

DDC/A/AL AACH		1070 00 1005 00
	Grambling	
	ldaho	
	. Illinois Benedictine	
	Brockport State	
COE, Charles	. Kansas State	
	UCLA	
	Pittsburgh	
	Purdue	
	Oklahoma	
	Oregon	
	. San Diego State	
DAISHER, Ted	Western Michigan	
DeFILIPPO, John	James Madison	
	Notre Dame	
	. Penn State	
EATMAN, Irv	UCLA	2006
	East Tennessee State	
	San Diego State	
	Long Beach State	
	Weber State	
	Stanford	
	Western Carolina	
	Pacific	
	Houston	
	San Diego State	
	Utah	
	. Citadel	
	. St. Mary's	
	Davidson	
GIEMONT, Garrett	Fullerton College	
	Hobart	
	Villanova	
	San Jose State	
	North Carolina A&T	
	. Pacific (Ore.)	
	. Michigan	
	. Indiana of Pennsylvania	
	Florida	
	Pacific	
	North Carolina Central	
	McNeese State	
	Boston College	
	UCLA	
	. Jersey City State	
JONES, Pat	Arkansas	
	Northeast Oklahoma	
	Nevada	
	La Verne	
	. Sacramento State	
	Miami (Ohio)	
	. Washington	
	Stanford	
	Nevada	
	Alabama	
	Mt. Union	
	Cal Poly, San Luis Obispo	
	. Notre Dame	
	. Ohio State	
	Southern California	
	Harvard	
,		

- 1			
	MARTINDALE. Don	.Defiance College	.2004-08
	MARTINEZ George	Northwestern Oklahoma State	2006-08
		Pittsburgh	
	VIC CABE, RICHARD	.Pilisburgri	. 1969-70
		.Eastern Washington	
	McKINNEY, Odis	.Colorado	.1990-94
	MEYERS, Bill	.Stanford	.1993-97
		.Washington & Lee	
		.Washington State	
	WISCHAK, BOD	.Army1973-74, 1979-	87, 1994
	MOORE, Myrel	.California-Davis	.1978-79
	MORTON, John	.Western Michigan	.1998-04
		.Southern Connecticut	
i	VORVELL lav	.lowa	2002-03
		.La Verne1978-86,	
	PAGAC, Fred	.Ohio State	.2001-06
	PAGANO, Chuck	.Wyoming	.2005-06
	PEFTE Skip	.Kansas	1998-06
		.Penn State	
	DETERO Florid	San Francisco State	1005 00
		.Alabama	
	POLONCHEK, John	.Michigan State	.1967-71
	RATHMAN, Tom	.Nebraska	.2007-08
		.Georgia	
		.Michigan State	
		.Long Beach State	
	ROACH, Paul	.Black Hills State	.1972-74
	ROBINSON, John	.Oregon	1975
		LSU	
		.Western State (Colo.)	
	ROLL, Brad	.Stephen F. Austin	2008
	ROSS, Robin	.Washington State	.1999-00
	ROWEN, Keith	.Stanford	.1997-98
		.Southwestern Oklahoma State	
		Brigham Young	
		Lehigh	
	SCANNELLA. Joe	Lenian19/2-//.	1987-93
;	SCHNEIDER, Brian	.Colorado State	.2007-08
;	SCHNEIDER, Brian		.2007-08
:	SCHNEIDER, Brian	.Colorado State	.2007-08 .1995-97
:	SCHNEIDER, BrianSHAFER, SteveSHAW, David	Colorado State	.2007-08 .1995-97 .1998-01
;	SCHNEIDER, Brian SHAFER, Steve SHAW, David SHAW, Willie	Colorado State Utah State Stanford New Mexico	.2007-08 .1995-97 .1998-01 .1998-99
:	SCHNEIDER, Brian SHAFER, Steve SHAW, David SHAW, Willie SHELL, Art	Colorado State Utah State Stanford New Mexico Maryland State	.2007-08 .1995-97 .1998-01 .1998-99
:	SCHNEIDER, Brian SHAFER, Steve SHAW, David SHAW, Willie SHELL, Art SHINNICK, Don	Colorado State .Utah State .Stanford .New Mexico .Maryland State .UCLA	.2007-08 .1995-97 .1998-01 .1998-99 .1983-89
:	SCHNEIDER, Brian SHAFER, Steve SHAW, David SHAW, Willie SHELL, Art SHINNICK, Don SHOOP, John	Colorado State Utah State Stanford New Mexico Maryland State UCLA University of the South	.2007-08 .1995-97 .1998-01 .1998-99 .1983-89 .1973-77
:	SCHNEIDER, Brian SHAFER, Steve SHAW, David SHAW, Willie SHELL, Art SHINNICK, Don SHOOP, John	Colorado State Utah State Stanford New Mexico Maryland State UCLA University of the South	.2007-08 .1995-97 .1998-01 .1998-99 .1983-89 .1973-77
:	SCHNEIDER, Brian SHAFER, Steve SHAW, David SHAW, Willie SHELL, Art SHINNICK, Don SHOOP, John SIMS, Darryl	Colorado State Utah State Stanford New Mexico Maryland State UCLA University of the South Wisconsin	.2007-08 .1995-97 .1998-01 .1998-99 .1983-89 .1973-77 .2005-06
	SCHNEIDER, Brian SHAFER, Steve SHAW, David SHAW, Willie SHELL, Art SHINNICK, Don SHOOP, John SIMS, Darryl SKIPPER, Kelly	Colorado State Utah State Stanford New Mexico Maryland State UCLA University of the South Wisconsin Fresno State	.2007-08 .1995-97 .1998-01 .1998-99 .1983-89 .1973-77 .2005-06 2006
	SCHNEIDER, Brian SHAFER, Steve SHAW, David SHAW, Willie SHELL, Art SHINNICK, Don SHOOP, John SIMS, Darryl SKIPPER, Kelly SLATER, Jackie	Colorado State .Utah State .Stanford .New Mexico .Maryland State .UCLA .University of the South .Wisconsin .Fresno State .Jackson State	.2007-08 .1995-97 .1998-01 .1998-99 .1983-89 .1973-77 .2005-06 2006
	SCHNEIDER, Brian SHAFER, Steve SHAW, David SHAW, Willie SHELL, Art SHINNICK, Don SHOOP, John SIMS, Darryl SKIPPER, Kelly SLATER, Jackie SPENCER, Kevin	Colorado State .Utah State .Stanford .New Mexico .Maryland State .UCLA .University of the South .Wisconsin .Fresno State .Jackson State .Springfield	.2007-08 .1995-97 .1998-01 .1998-99 .1983-89 .1973-77 .2005-06 2006 2006
	SCHNEIDER, Brian SHAFER, Steve SHAW, David SHAW, Willie SHELL, Art SHINNICK, Don SHOOP, John SIMS, Darryl SKIPPER, Kelly SSLATER, Jackie SPENCER, Kevin SPENCER, Oliver	Colorado State .Utah State .Stanford .New Mexico .Maryland State .UCLA .University of the South .Wisconsin .Fresno State .Jackson State .Springfield .Kansas	.2007-08 .1995-97 .1998-01 .1998-99 .1983-89 .1973-77 .2005-06 2006 2006 2006 1995-97
	SCHNEIDER, Brian SHAFER, Steve SHAW, David SHAW, Willie SHELL, Art SHINNICK, Don SHOOP, John SIMS, Darryl SKIPPER, Kelly SSLATER, Jackie SPENCER, Kevin SPENCER, Oliver	Colorado State .Utah State .Stanford .New Mexico .Maryland State .UCLA .University of the South .Wisconsin .Fresno State .Jackson State .Springfield	.2007-08 .1995-97 .1998-01 .1998-99 .1983-89 .1973-77 .2005-06 2006 2006 2006 1995-97
	SCHNEIDER, Brian SHAFER, Steve SHAW, David SHAW, Willie SHELL, Art SHINNICK, Don SHOOP, John SIMS, Darryl SKIPPER, Kelly SLATER, Jackie SPENCER, Kevin SPENCER, Oliver STANTON, Jack	Colorado State Utah State Stanford New Mexico Maryland State UCLA University of the South Wisconsin Fresno State Jackson State Springfield Kansas North Carolina State	.2007-08 .1995-97 .1998-01 .1998-99 .1983-89 .1973-77 .2005-06 2006 2006 .1995-97 .1962-79 .1989-94
	SCHNEIDER, Brian SHAFER, Steve SHAW, David SHAW, Willie SHELL, Art SHINNICK, Don SHOOP, John SIMS, Darryl SKIPPER, Kelly SLATER, Jackie SPENCER, Kevin SPENCER, Oliver STANTON, Jack STEVENS, Gary	Colorado State Utah State Stanford New Mexico Maryland State UCLA University of the South Wisconsin Fresno State Jackson State Springfield Kansas North Carolina State John Carroll	.2007-08 .1995-97 .1998-01 .1998-99 .1983-89 .1973-77 .2005-06 2006 2006 2006 1995-97 .1962-79 .1989-94
	SCHNEIDER, Brian SHAFER, Steve SHAW, David SHAW, David SHAW, Willie SHELL, Art SHINNICK, Don SHOOP, John SIMS, Darryl SKIPPER, Kelly SLATER, Jackie SPENCER, Kevin SPENCER, Oliver STANTON, Jack STEVENS, Gary SUMNER, Charles	Colorado State .Utah State .Stanford .New Mexico .Maryland State .UCLA .University of the South .Wisconsin .Fresno State .Jackson State .Springfield .Kansas .North Carolina State .John Carroll .William & Mary .1963-68, 1979-83,	.2007-08 .1995-97 .1998-01 .1998-98 .1983-88 .1973-77 .2005-06 2006 2006 2006 2006 1995-97 .1962-79 .1989-94 .1998-00
	SCHNEIDER, Brian SHAFER, Steve SHAW, David SHAW, David SHAW, Willie SHELL, Art SHINNICK, Don SHOOP, John SIMS, Darryl SKIPPER, Kelly SLATER, Jackie SPENCER, Kevin SPENCER, Oliver STANTON, Jack STEVENS, Gary SUMNER, Charles SWEENEY, Jim	Colorado State .Utah State .Stanford .New Mexico .Maryland State .UCLA .University of the South .Wisconsin .Fresno State .Jackson State .Springfield .Kansas .North Carolina State .John Carroll .William & Mary .Portland State	.2007-08 .1995-97 .1998-01 .1998-98 .1983-88 .1973-77 .2005-06 2006 2006 2006 1995-97 .1962-79 .1989-94 .1998-00 1987-88
	SCHNEIDER, Brian SHAFER, Steve SHAW, David SHAW, David SHAW, Willie SHELL, Art SHINNICK, Don SHOOP, John SIMS, Darryl SKIPPER, Kelly SLATER, Jackie SPENCER, Kevin SPENCER, Oliver STANTON, Jack STEVENS, Gary SUMNER, Charles SWEENEY, Jim FURNER, Chris	Colorado State .Utah State .Stanford .New Mexico .Maryland State .UCLA .University of the South .Wisconsin .Fresno State .Jackson State .Springfield .Kansas .North Carolina State .John Carroll .William & Mary .Portland State .Long Beach State	.2007-08 .1995-97 .1998-01 .1998-99 .1998-99 .1973-77 .2005-06 2006 2006 2006 .1995-97 .1962-79 .1989-04 .1978-88 .1978 .2002-05
	SCHNEIDER, Brian SHAFER, Steve SHAFER, Steve SHAW, David SHAW, Willie SHELL, Art SHINNICK, Don SHOOP, John SIMS, Darryl SKIPPER, Kelly SLATER, Jackie SPENCER, Kevin SPENCER, Kevin SPENCER, Oliver STANTON, Jack STEVENS, Gary SUMNER, Charles SWEENEY, Jim FURNER, Chris FILLMAN, Rusty	Colorado State Utah State Stanford New Mexico Maryland State UCLA University of the South Wisconsin Fresno State Jackson State Springfield Kansas North Carolina State John Carroll William & Mary Portland State Long Beach State Northern Arizona	.2007-08 .1995-97 .1998-01 .1998-98 .1973-77 .2005-06 2006 2006 2006 1995-97 .1995-97 .1998-94 1978 1978 2002-05
	SCHNEIDER, Brian SHAFER, Steve SHAFER, Steve SHAW, David SHAW, Willie SHELL, Art SHINNICK, Don SHOOP, John SIMS, Darryl SKIPPER, Kelly SLATER, Jackie SPENCER, Kevin SPENCER, Kevin SPENCER, Oliver STANTON, Jack STEVENS, Gary SUMNER, Charles SWEENEY, Jim FURNER, Chris FILLMAN, Rusty	Colorado State Utah State Stanford New Mexico Maryland State UCLA University of the South Wisconsin Fresno State Jackson State Springfield Kansas North Carolina State John Carroll William & Mary Portland State Long Beach State Northern Arizona	.2007-08 .1995-97 .1998-01 .1998-98 .1973-77 .2005-06 2006 2006 2006 1995-97 .1995-97 .1998-94 1978 1978 2002-05
	SCHNEIDER, Brian SHAFER, Steve SHAW, David SHAW, Willie SHELL, Art SHINNICK, Don SHOOP, John SIMS, Darryl SKIPPER, Kelly SLATER, Jackie SPENCER, Kevin SPENCER, Oliver STANTON, Jack STEVENS, Gary SUMNER, Charles SWEENEY, Jim TURNBER, Chris TILLMAN, Rusty TRESTMAN, Marc	Colorado State Utah State Stanford New Mexico Maryland State UCLA University of the South Wisconsin Fresno State Jackson State Springfield Kansas North Carolina State John Carroll William & Mary Portland State Long Beach State Northern Arizona Morehead State	.2007-08 .1995-97 .1998-91 .1998-93 .1998-93 .1973-77 .2005-06
	SCHNEIDER, Brian SHAFER, Steve SHAW, David SHAW, David SHAW, Willie SHELL, Art SHINNICK, Don SHOOP, John SIMS, Darryl SKIPPER, Kelly SLATER, Jackie SPENCER, Kevin SPENCER, Kevin SPENCER, Oliver STANTON, Jack STEVENS, Gary SUMNER, Charles SWEENEY, Jim TURNER, Chris TILLMAN, Rusty TRESTMAN, Marc JRBANIK, Bill	Colorado State Utah State Stanford New Mexico Maryland State UCLA University of the South Wisconsin Fresno State Jackson State Springfield Kansas North Carolina State John Carroll William & Mary Portland State Long Beach State Northern Arizona Morehead State Ohio State 1989-	.2007-08 .1995-97 .1998-91 .1998-93 .1998-93 .1973-77 .2005-06 2006 2006 2006 2006 2006 2006 2006 1998-94 1978 2002-05 1998-97 2002-05
	SCHNEIDER, Brian SHAFER, Steve SHAW, David SHAW, David SHAW, Willie SHELL, Art SHINNICK, Don SHOOP, John SIMS, Darryl SKIPPER, Kelly SLATER, Jackie SPENCER, Kevin SPENCER, Gliver STANTON, Jack STEVENS, Gary SUMNER, Charles SWEENEY, Jim FURNER, Chris FILLMAN, Rusty FRESTMAN, Marc JRBANIK, Bill WALSH, Bill	Colorado State .Utah State .Stanford .New Mexico .Maryland State .UCLA .University of the South .Wisconsin .Fresno State .Jackson State .Springfield .Kansas .North Carolina State .John Carroll .William & Mary .Portland State .Long Beach State .Northern Arizona .Morehead State .Ohio State .1989 .San Jose State	.2007-08 .1995-97 .1998-91 .1998-93 .1998-93 .1973-77 .2005-06 2006 .2007-08 2006 .1995-97 .1962-79 .1989-94 .1978 .2002-05 .1996-97 .2001-03 .2001-03
	SCHNEIDER, Brian SHAFER, Steve SHAW, David SHAW, Willie SHELL, Art SHINNICK, Don SHOOP, John SIMS, Darryl SKIPPER, Kelly SLATER, Jackie SPENCER, Kevin SPENCER, Kevin SPENCER, Oliver STANTON, Jack STEVENS, Gary SUMNER, Charles SWEENEY, Jim FURNER, Chris FILLMAN, Rusty FRESTMAN, Marc JRBANIK, Bill WALSH, Bill WALSH, Bill WALSH, SIII	Colorado State Utah State Stanford New Mexico Maryland State UCLA University of the South Wisconsin Fresno State Jackson State Springfield Kansas North Carolina State John Carroll William & Mary Portland State Long Beach State Northern Arizona Morehead State Ohio State 1989- San Jose State U.C. Santa Barbara 1982-	.2007-08 .1995-97 .1998-01 .1998-98 .1998-99 .1983-89 .1973-77 .2005-06 200
	SCHNEIDER, Brian SHAFER, Steve SHAW, David SHAW, Willie SHELL, Art SHINNICK, Don SHOOP, John SIMS, Darryl SKIPPER, Kelly SLATER, Jackie SPENCER, Kevin SPENCER, Kevin SPENCER, Oliver STANTON, Jack STEVENS, Gary SUMNER, Charles SWEENEY, Jim FURNER, Chris FILLMAN, Rusty FRESTMAN, Marc JRBANIK, Bill WALSH, Bill WALSH, Tom WARD. Lorenzo	Colorado State Utah State Stanford New Mexico Maryland State UCLA University of the South Wisconsin Fresno State Jackson State Springfield Kansas North Carolina State John Carroll William & Mary Portland State Long Beach State Northern Arizona Morehead State Ohio State San Jose State U.C. Santa Barbara 1982- Alabama	.2007-08 .1995-97 .1998-91 .1998-93 .1998-93 .1973-77 .2005-06 2006 2006 2006 2006 1995-97 .1962-79 .1989-94 1978 2002-05 1996-97 .2001-03 906 906 2002-05 2002-05 996 996 996 996 996 996 996 997 2006
	SCHNEIDER, Brian SHAFER, Steve SHAW, David SHAW, Willie SHELL, Art SHINNICK, Don SHOOP, John SIMS, Darryl SKIPPER, Kelly SLATER, Jackie SPENCER, Kevin SPENCER, Kevin SPENCER, Oliver STANTON, Jack STEVENS, Gary SUMNER, Charles SWEENEY, Jim FURNER, Chris FILLMAN, Rusty FRESTMAN, Marc JRBANIK, Bill WALSH, Bill WALSH, Tom WARD. Lorenzo	Colorado State Utah State Stanford New Mexico Maryland State UCLA University of the South Wisconsin Fresno State Jackson State Springfield Kansas North Carolina State John Carroll William & Mary Portland State Long Beach State Northern Arizona Morehead State Ohio State 1989- San Jose State U.C. Santa Barbara 1982-	.2007-08 .1995-97 .1998-91 .1998-93 .1998-93 .1973-77 .2005-06 2006 2006 2006 2006 1995-97 .1962-79 .1989-94 1978 2002-05 1996-97 .2001-03 906 906 2002-05 2002-05 996 996 996 996 996 996 996 997 2006
	SCHNEIDER, Brian SHAFER, Steve SHAW, David SHAW, Willie SHELL, Art SHINNICK, Don SHOOP, John SIMS, Darryl SKIPPER, Kelly SLATER, Jackie SPENCER, Kevin SPENCER, Oliver STANTON, Jack STEVENS, Gary SUMNER, Charles SWEENEY, Jim FURNER, Chris FILLMAN, Rusty FRESTMAN, Marc JRBANIK, Bill WALSH, Bill WALSH, Tom WARD, Lorenzo WARREN, Jimmy	Colorado State Utah State Stanford New Mexico Maryland State UCLA University of the South Wisconsin Fresno State Jackson State Springfield Kansas North Carolina State John Carroll William & Mary Portland State Long Beach State Northern Arizona Morehead State Ohio State San Jose State U.C. Santa Barbara Illinois	.2007-08 .1995-97 .1998-91 .1998-93 .1998-93 .1973-77 .2005-06
	SCHNEIDER, Brian SHAFER, Steve SHAW, David SHAW, David SHAW, Willie SHELL, Art SHINNICK, Don SHOOP, John SIMS, Darryl SKIPPER, Kelly SLATER, Jackie SPENCER, Kevin SPENCER, Kevin SPENCER, Oliver STANTON, Jack STEVENS, Gary SUMNER, Charles SWEENEY, Jim TURNER, Chris TILLMAN, Rusty TRESTMAN, Marc JRBANIK, Bill WALSH, Tom WARD. Lorenzo WARREN, Jimmy WAUFLE, Mike	Colorado State Utah State Stanford New Mexico Maryland State UCLA University of the South Wisconsin Fresno State Jackson State Springfield Kansas North Carolina State John Carroll William & Mary Portland State Long Beach State Northern Arizona Morehead State Ohio State 1989- San Jose State U.C. Santa Barbara Illinois Utah State	.2007-08 .1995-97 .1998-91 .1998-98 .1998-98 .1973-77 .2005-06 2006 2006 .1995-97 .1962-79 .1989-94 .1978 .2002-05 .1996-97 .2001-03 .2001-03 .2001-03 .90, 1997 1966 2006
	SCHNEIDER, Brian SHAFER, Steve SHAW, David SHAW, Willie SHELL, Art SHINNICK, Don SHOOP, John SIMS, Darryl SKIPPER, Kelly SLATER, Jackie SPENCER, Kevin SPENCER, Kevin SPENCER, Oliver STANTON, Jack STEVENS, Gary SUMNER, Charles SWEENEY, Jim TURNER, Chris TILLMAN, Rusty TRESTMAN, Marc JRBANIK, Bill WALSH, Bill WALSH, Bill WALSH, Bill WARREN, Jimmy WAUFLE, Mike WHITE, Mike	Colorado State Utah State Stanford New Mexico Maryland State UCLA University of the South Wisconsin Fresno State Jackson State Jackson State Springfield Kansas North Carolina State John Carroll William & Mary 1963-68, 1979-83, Portland State Long Beach State Northern Arizona Morehead State Ohio State 1989- San Jose State U.C. Santa Barbara Alabama Illinois Utah State California	.2007-08 .1995-97 .1998-01 .1998-98 .1983-89 .1973-77 .2005-06 2006 2006 2006 2006 2095-97 .1998-94 .1998-00 .1997-8 .2002-05 .1996-97 .2001-03 .2006 2006
	SCHNEIDER, Brian SHAFER, Steve SHAW, David SHAW, Willie SHELL, Art SHINNICK, Don SHOOP, John SIMS, Darryl SKIPPER, Kelly SLATER, Jackie SPENCER, Kevin SPENCER, Cliver STANTON, Jack STEVENS, Gary SUMNER, Charles SWEENEY, Jim FURNER, Chris FILLMAN, Rusty FRESTMAN, Marc JRBANIK, Bill WALSH, Bill WALSH, Tom WARD. Lorenzo WARREN, Jimmy WAUFLE, Mike WHITTINGHAM, Fred	Colorado State Utah State Stanford New Mexico Maryland State UCLA University of the South Wisconsin Fresno State Jackson State Springfield Kansas North Carolina State John Carroll William & Mary Portland State Northern Arizona Morehead State Ohio State San Jose State U.C. Santa Barbara Alabama Illinois Utah State California Cal Poly, San Luis Obispo	.2007-08 .1995-97 .1998-01 .1998-98 .1998-99 .1983-89 .1973-77 .2005-06 200
	SCHNEIDER, Brian SHAFER, Steve SHAW, David SHAW, David SHAW, Willie SHELL, Art SHINNICK, Don SHOOP, John SIMS, Darryl SKIPPER, Kelly SLATER, Jackie SPENCER, Kevin SPENCER, Oliver STANTON, Jack STEVENS, Gary SUMNER, Charles SWEENEY, Jim FURNER, Chris FILLMAN, Rusty FRESTMAN, Marc JRBANIK, Bill WALSH, Bill WALSH, Tom WARD. Lorenzo WARREN, Jimmy WAUFLE, Mike WHITTINGHAM, Fred WHITTINGHAM, Fred WHITTINGHAM, Fred	Colorado State Utah State Stanford New Mexico Maryland State UCLA University of the South Wisconsin Fresno State Jackson State Springfield Kansas North Carolina State John Carroll William & Mary Portland State Long Beach State Northern Arizona Morehead State Ohio State San Jose State U.C. Santa Barbara Alabama Illinois Utah State California Cal Poly, San Luis Obispo Southern Methodist	.2007-08 .1995-97 .1998-91 .1998-93 .1998-93 .1973-77 .2005-06 2006
	SCHNEIDER, Brian SHAFER, Steve SHAW, David SHAW, David SHAW, Willie SHELL, Art SHINNICK, Don SHOOP, John SIMS, Darryl SKIPPER, Kelly SLATER, Jackie SPENCER, Kevin SPENCER, Kevin SPENCER, Oliver STANTON, Jack STEVENS, Gary SUMNER, Charles SWEENEY, Jim TURNER, Chris IILLMAN, Rusty TRESTMAN, Marc JRBANIK, Bill WALSH, Bill WALSH, Bill WALSH, Tom WARD. Lorenzo WARREN, Jimmy WAUFLE, Mike WHITTINGHAM, Fred WHITTINGHAM, Fred WHITTINGTON, Arthur WILLSEY, Ray	Colorado State Utah State Stanford New Mexico Maryland State UCLA University of the South Wisconsin Fresno State Jackson State Springfield Kansas North Carolina State John Carroll William & Mary Portland State Long Beach State Northern Arizona Morehead State U.C. Santa Barbara Jillinois Utah State California Cal Poly, San Luis Obispo Southern Methodist Callfornia	.2007-08 .1995-97 .1998-01 .1998-98 .1998-98 .1973-77 .2005-06 2006 2006 2006 1995-97 .1962-79 .1998-94 .1978 1978 1996 2006 2006 2006 2006 2006 2006 1998-98
	SCHNEIDER, Brian SHAFER, Steve SHAW, David SHAW, David SHAW, Willie SHELL, Art SHINNICK, Don SHOOP, John SIMS, Darryl SKIPPER, Kelly SLATER, Jackie SPENCER, Kevin SPENCER, Kevin SPENCER, Oliver STANTON, Jack STEVENS, Gary SUMNER, Charles SWEENEY, Jim TURNER, Chris IILLMAN, Rusty TRESTMAN, Marc JRBANIK, Bill WALSH, Bill WALSH, Bill WALSH, Tom WARD. Lorenzo WARREN, Jimmy WAUFLE, Mike WHITTINGHAM, Fred WHITTINGHAM, Fred WHITTINGTON, Arthur WILLSEY, Ray	Colorado State Utah State Stanford New Mexico Maryland State UCLA University of the South Wisconsin Fresno State Jackson State Springfield Kansas North Carolina State John Carroll William & Mary Portland State Long Beach State Northern Arizona Morehead State U.C. Santa Barbara Jillinois Utah State California Cal Poly, San Luis Obispo Southern Methodist Callfornia	.2007-08 .1995-97 .1998-01 .1998-98 .1998-98 .1973-77 .2005-06 2006 2006 2006 1995-97 .1962-79 .1998-94 .1978 1978 1996 2006 2006 2006 2006 2006 2006 1998-98
	SCHNEIDER, Brian SHAFER, Steve SHAW, David SHAW, Willie SHELL, Art SHINNICK, Don SHOOP, John SIMS, Darryl SKIPPER, Kelly SLATER, Jackie SPENCER, Kevin SPENCER, Kevin SPENCER, Gliver STANTON, Jack STEVENS, Gary SUMNER, Charles SWEENEY, Jim TURNER, Chris TILLMAN, Rusty TRESTMAN, Marc JRBANIK, Bill WALSH, Bill WALSH, Bill WALSH, Bill WARREN, Jimmy WAUFLE, Mike WHITTINGHAM, Fred WHITTINGHAM, Fred WHITTINGHAM, Fred WHISON, Mike	Colorado State Utah State Stanford New Mexico Maryland State UCLA University of the South Wisconsin Fresno State Jackson State Springfield Kansas North Carolina State John Carroll William & Mary Portland State Long Beach State Northern Arizona Morehead State U.C. Santa Barbara Jllinois Utah State California Cal Poly, San Luis Obispo Southern Methodist California California California California California California California California California Washington State	.2007-08 .1995-97 .1998-01 .1998-98 .1998-98 .1993-97 .2006-06 2006
	SCHNEIDER, Brian SHAFER, Steve SHAW, David SHAW, David SHAW, Willie SHELL, Art SHINNICK, Don SHOOP, John SIMS, Darryl SKIPPER, Kelly SLATER, Jackie SPENCER, Kevin SPENCER, Cliver STANTON, Jack STEVENS, Gary SUMNER, Charles SWEENEY, Jim FURNER, Chris FILLMAN, Rusty FRESTMAN, Marc JRBANIK, Bill WALSH, Bill WALSH, Bill WALSH, Bill WALSH, Jimmy WAUFLE, Mike WHITTINGHAM, Fred WHITTINGHAM, Fred WHITTINGHAM, Fred WHLSEY, Ray WILSON, Mike WOOD, Dick	Colorado State Utah State Stanford New Mexico Maryland State UCLA University of the South Wisconsin Fresno State Jackson State Springfield Kansas North Carolina State John Carroll William & Mary Portland State Northern Arizona Morehead State U.C. Santa Barbara Jase State U.C. Santa Barbara Alabama Illinois Utah State California Cal Poly, San Luis Obispo Southern Methodist California Washington State Auburn	.2007-08 .1995-97 .1998-01 .1998-98 .1998-99 .1983-89 .1973-77 .2005-06 2006 2006 2006 2006 2006 2006 2006 2006 2006 1962-79 1966 1969-97 2006 2006 2006 2006 1969-97 2006 20
	SCHNEIDER, Brian SHAFER, Steve SHAW, David SHAW, David SHAW, Willie SHELL, Art SHINNICK, Don SHOOP, John SIMS, Darryl SKIPPER, Kelly SLATER, Jackie SPENCER, Kevin SPENCER, Cliver STANTON, Jack STEVENS, Gary SUMNER, Charles SWEENEY, Jim FURNER, Chris FILLMAN, Rusty FRESTMAN, Marc JRBANIK, Bill WALSH, Bill WALSH, Bill WALSH, Bill WALSH, Jimmy WAUFLE, Mike WHITTINGHAM, Fred WHITTINGHAM, Fred WHITTINGHAM, Fred WHLSEY, Ray WILSON, Mike WOOD, Dick	Colorado State Utah State Stanford New Mexico Maryland State UCLA University of the South Wisconsin Fresno State Jackson State Springfield Kansas North Carolina State John Carroll William & Mary Portland State Long Beach State Northern Arizona Morehead State U.C. Santa Barbara Jllinois Utah State California Cal Poly, San Luis Obispo Southern Methodist California California California California California California California California California Washington State	.2007-08 .1995-97 .1998-01 .1998-98 .1998-99 .1983-89 .1973-77 .2005-06 2006 2006 2006 2006 2006 2006 2006 2006 2006 1962-79 1966 1969-97 2006 2006 2006 2006 1969-97 2006 20

ALL-TIME RAIDERS PLAYERS

|--|

	—A—		
ACKERMAN, Rick	Memphis State	DT	1984, 1987
ADAMS, Sam	Texas A&M	DT	2002
ADAMS, Stanley	Memphis State	.LB	1984
ADAMS, Stefon	East Carolina	DB	1986-89
ADKISSON, James	South Carolina	TE	2005-06
AGAJANIAN, Ben	. New Mexico	K	1962
AIKENS, Carl	Northern Illinois	.WR	1987
ALEXANDER, Elijah	Kansas State	.LB	2000-01
ALEXANDER, Mike	. Penn State	.WR	1989
ALLEN, Dalva	Houston	.DE	1962-64
ALLEN, Eric	Arizona State	.DB	1998-01
ALLEN, Jackie	Baylor	.DB	1969
ALLEN, Marcus	Southern California	.RB	1982-92
ALSTON, John	Stanford	.LB	2007
ALZADO, Lyle	Yankton	.DE	1982-85
AMEY, Vince	Arizona State	.DB	1998
ANDERSON, Courtney	San Jose State	.TE	2004-06
ANDERSON, Eddie	Fort Valley State	.DB	1987-97
ANDERSON, Marques	UCLA	.DB	2004
ARAGUZ, Leo	Stephen F. Austin	P	1996-99
ARCHER, Dan	Oregon	T	1967
ARMSTRONG, Ramon	Texas Christian	T	1960
ARMSTRONG, Trace	Florida	.DE	2001-03
ASAD, Doug	Northwestern	.TE	1960-61
ASHMORE, Darryl	Northwestern	.G-T	1998-01
ASOMUGHA, Nnamdi	California	.DB	2003-07
ASKA, Joe	Central Oklahoma	.RB	1995-97
ATKINS, Larry	UCLA	.LB	2003
ATKINS, Pervis	New Mexico State	.WR	1965-66
ATKINSON, George	Morris Brown	.DB	1968-77
	—B—		
BADGER, Brad	_	G-T	2002-06
BAHR, Chris			
BAKER. Rashad			
BALDWIN, Keith			
BALL, Eric			
BALL, Jerry			
BANASZAK, Pete			
*	Colorado		
BANKSTON, Warren			
BANSAVAGE, Al			
BARBEE, Joe			
BARKSDALE, Rod			
BARNES, Jeff			
BARNES, Larry			
BARNES, Pat			
BARNES, Rodrigo			
BARNWELL, Malcolm			
DANINVVELL, IVIAICOITT	viigiilla UtilUtt	rvvn	1901-84

DARRETT I	- O		
BARRETT, Jan			
BARTLEWSKI, Rich			
BARTON, Eric	,		
BATES, Patrick			
BELCHER, Kevin			
BELL, Anthony	•		
BELL, Greg			
BELL, Joe	Norfolk State	DE	
BELL, Nick			
BELWAY, Brian	Calgary	DE	1987
BENDER, Wes	Southern California	RB	1994
BENSON, Duane	Hamline	LB	1967-71
BENSON, Tom	Oklahoma	LB	1989-92
BERNS, Rick	Nebraska	RB	1982-83
BESS, Rufus	South Carolina State	DB	1979
BESSILLIEU, Don	Georgia Tech	DB	1983, 1985
BEUERLEIN, Steve	Notre Dame	QB	1988-90
BIEKERT, Greg	Colorado	LB	1993-01
BILETNIKOFF, Fred			
BIRD, Rodger			
BIRDWELL, Dan			
BISHOP, Sonny			
BLACK, Barry			
BLANDA, George			
BLANKENSHIP, Greg			
BONNESS. Rik	•		
BOOTHE. Kevin			
BOWIE, John			
BOYD, Greg			
BOYDSTON, Max	•		
BOYNTON, George			
BRABHAM, Cary			
BRACELIN, Greg			
BRADSHAW, Morris			
BRANCH, Calvin			
BRANCH, Cliff			,
BRANTON, Gene			
BRAVO, Alex			
BRAYTON, Tyler			
BREECH, Jim			
BREWINGTON, Jim			
BRIGHAM, Jeremy	_		
BROMELL. Lorenzo			
BROOKS, Aaron			
BROOKS, Bobby	•		
BROOKS, Bucky			
BROUGHTON, Willie			
BROWN, Bob			
BROWN, Charles			
BROWN, Derek			
BROWN, Doug			
BROWN, Larry			
BROWN, Ricky			
BROWN, Ron	•		
DITOWN, HOII		∪∟	1907-08

BROWN, Ron	Arizona State	DB	1990
BROWN, Tim	Notre Dame	WR	
BROWN, Willie	Grambling	DB	
BROWNE, Jim	Boston College	RB	1987
BROWNER, Keith	•		
BROWNING, Dave			
BRUCE, Aundray	•		
BRUNSON, Larry			
BRYANT, Tony			
BRYANT, Warren			
BUCHANAN, Ray	•		
BUCHANON, Phillip			
BUCHANON, William	, ,		
BUCZKOWSKI, Bob			
BUDNESS, Bill	•		
BUEHLER, George			
BUIE, Drew			
BUNCH, Jarrad			
BURCH, Gerald	•		
BURGESS, Derrick	•		
BURTON, Ron			
BUTCHER, Paul	•		
BYRD, Darryl	IIIInois	LB	1983-84, 1987
	-c-		
CALDWELL, Tony	Washington	LB	
CALHOUN, Rick	Cal State-Fullerton	RB	
CAMARILLO, Rich	Washington	P	1996
CAMPBELL, Joe	Maryland	DE	
CAMPBELL, Stan	lowa State	G	1962
CANNAVINO, Joe	Ohio State	DB	
CANNON, Billy	Louisiana State	TE	
CARLISLE, Cooper	Florida	G	2007
CARR, Chetti	Northwest Oklahoma	WR	1987
CARR, Chris	Boise State	CB	
CARRINGTON, Darren	Northern Arizona	DB	1996
CARROLL, Joe	Pittsburgh	LB	
CARTER, Louis	Maryland	RB	
CARTER, Perry	•		
CARTER, Russell			
CASH, Kerry			
CASPER. Dave			
CAVALLI. Carmen			,
CELOTTO, Mario			
CHANDLER. Bob			
CHAPMAN, Ted			
CHARLES, Mike	•		
CHESTER, Raymond			
CHRISTENSON, Brandon	_		
CHRISTENSEN, Todd			
CHURCHWELL, Hansen			
CLARK, Danny			
CLAY, John			
CLINE Tank	_		
CLINE, Tony	viidIIII	UE	1970-75

CONDO, Jon	,		
COLEMAN, Kenyon			
COLEMAN, Rod			
COLZIE, Neal			
COLLINS, Kerry			
COLLINS, Mo			
COLLONS, Ferric			
COMBS, Derek			
CONNERS, Dan			
CONWAY, Brett			
COOLBAUGH, Bob			
COOPER, Chris			
COOPER, Earl			
COOPER, Jarrod			
COPELAND, Horace			
CORMIER, Joe			
COSTA, Dave			
COSTELLO, Joe			
CRAIG, Dobie	.Howard Payne	.WR	1962-63
CRAIG, Roger	.Nebraska	.RB	1991
CROCKETT, Zack	.Florida State	.RB	1999-06
CROW, Wayne	.California	.RB-DB	1960-61
CRUDUP, Derrick	.Oklahoma	.DB	1989, 1991
CULPEPPER, DAUNTE	.Central Florida	.QB	
CUNNINGHAM, Rick	.Texas A & M	т	1996-98
CURRY, Ronald	.North Carolina	.WR	2002-07
	_D _		
DALBY D	LICLA	0.0	4070.05
DALBY, Dave			
DALUISO, Brad	.UCLA	.K	2001
DALUISO, Brad	.UCLA	.K	2001
DALUISO, Brad	.UCLA	.K .RB .DT	2001 1961-67 1966
DALUISO, Brad DANIELS, Clemon DANIELS, David DAVIDSON, Ben	.UCLA	.K	2001 1961-67 1966 1964-71
DALUISO, Brad DANIELS, Clemon DANIELS, David DAVIDSON, Ben DAVIDSON, Cotton	.UCLA	.K .RB .DTDE	2001 1961-67 1966 1964-71 1962-69
DALUISO, Brad DANIELS, Clemon DANIELS, David DAVIDSON, Ben DAVIDSON, Cotton DAVIS, Bruce	.UCLA .Prairie View .Florida A&M .Washington .Baylor .UCLA	.K .RB .DT .DE .QB	2001 1961-67 1966 1964-71 1962-69 1979-87
DALUISO, Brad DANIELS, Clemon DANIELS, David DAVIDSON, Ben DAVIDSON, Cotton DAVIS, Bruce DAVIS, Clarence	.UCLA .Prairie View .Florida A&M .Washington .Baylor .UCLA .Southern California	.K	2001 1961-67 1966 1964-71 1962-69 1979-87 1971-78
DALUISO, Brad DANIELS, Clemon DANIELS, David DAVIDSON, Ben DAVIDSON, Cotton DAVIS, Bruce DAVIS, Clarence DAVIS, Greg	.UCLA .Prairie View .Florida A&M .Washington .Baylor .UCLA .Southern California .The Citadel	.K	2001 1961-67 1966 1964-71 1962-69 1979-87 1971-78
DALUISO, Brad DANIELS, Clemon DANIELS, David DAVIDSON, Ben DAVIDSON, Cotton DAVIS, Bruce DAVIS, Clarence DAVIS, Greg DAVIS, James	.UCLA .Prairie View .Florida A&M .Washington .Baylor .UCLA .Southern California .The Citadel .Southern	.K	20011961-6719661964-711962-691979-871971-781998
DALUISO, Brad DANIELS, Clemon DANIELS, David DAVIDSON, Ben DAVIDSON, Cotton DAVIS, Bruce DAVIS, Clarence DAVIS, Greg DAVIS, James DAVIS, Mike	.UCLA .Prairie View .Florida A&M .Washington .Baylor .UCLA .Southern California .The Citadel .Southern .Colorado	.K	20011961-671964-711962-691971-7819981982-871978-85
DALUISO, Brad DANIELS, Clemon DANIELS, David DAVIDSON, Ben DAVIDSON, Cotton DAVIS, Bruce DAVIS, Clarence DAVIS, Greg DAVIS, James DAVIS, Mike DAVIS, Scott	.UCLA .Prairie View .Florida A&M .Washington .Baylor .UCLA .Southern California .The Citadel .Southern .Colorado .Illinois	.K	20011961-671964-711962-691971-7819981982-871978-85 1988-91,1994
DALUISO, Brad DANIELS, Clemon DANIELS, David DAVIDSON, Ben DAVIDSON, Cotton DAVIS, Bruce DAVIS, Clarence DAVIS, Greg DAVIS, James DAVIS, Mike DAVIS, Scott DAVISON, Jerone	.UCLA .Prairie View .Florida A&M .Washington .Baylor .UCLA .Southern California .The Citadel .Southern .Colorado .Illinois .Arizona State	.K	20011961-671964-711962-691971-7819981982-871978-85 1988-91,19941996-97
DALUISO, Brad DANIELS, Clemon DANIELS, David DAVIDSON, Ben DAVIDSON, Cotton DAVIS, Bruce DAVIS, Clarence DAVIS, Greg DAVIS, James DAVIS, Mike DAVIS, Scott DAVISON, Jerone DENNERY, Mike	.UCLA .Prairie View .Florida A&M .Washington .Baylor .UCLA .Southern California .The Citadel .Southern .Colorado .Illinois .Arizona State .Southern Mississippi	.K .RB .DT .DE .QB .T .RB .K .DB .DB	20011961-671964-711962-691971-7819981982-871978-85 1988-91,19941996-97
DALUISO, Brad DANIELS, Clemon DANIELS, David DAVIDSON, Ben DAVIDSON, Cotton DAVIS, Bruce DAVIS, Clarence DAVIS, Greg DAVIS, James DAVIS, Mike DAVIS, Scott DAVISON, Jerone DENNERY, Mike DEPOYSTER, Jerry	.UCLA .Prairie View .Florida A&M .Washington .Baylor .UCLA .Southern California .The Citadel .Southern .Colorado .Illinois .Arizona State .Southern Mississippi .Wyoming	.K .RB .DT .DE .QB .T .RB .K .DB .DB .DE	20011961-671964-711962-691971-7819981982-871978-85 1988-91,19941996-971971-72
DALUISO, Brad DANIELS, Clemon DANIELS, David DAVIDSON, Ben DAVIDSON, Cotton DAVIS, Bruce DAVIS, Clarence DAVIS, Greg DAVIS, James DAVIS, James DAVIS, Scott DAVISON, Jerone DENNERY, Mike DePOYSTER, Jerry DESKINS, Don	.UCLA .Prairie View .Florida A&M .Washington .Baylor .UCLA .Southern California .The Citadel .Southern .Colorado .Illinois .Arizona State .Southern Mississippi .Wyoming .Michigan	K RB DT DE QB T RB K LB LB K .	20011961-671964-711962-691971-7819981982-871978-85 1988-91,19941996-971971-72
DALUISO, Brad DANIELS, Clemon DANIELS, David DAVIDSON, Ben DAVIDSON, Cotton DAVIS, Bruce DAVIS, Clarence DAVIS, Greg DAVIS, James DAVIS, James DAVIS, Scott DAVISON, Jerone DENNERY, Mike DEPOYSTER, Jerry DESKINS, Don DICKERSON, Andy	.UCLA .Prairie View .Florida A&M .Washington .Baylor .UCLA .Southern California .The Citadel .Southern .Colorado .Illinois .Arizona State .Southern Mississippi .Wyoming .Michigan .California Lutheran	.K .RB .DT .DE .QB .T .RB .K .DB .DB .DE .RB .LB	20011961-671964-711962-691971-7819981982-871978-85 1988-91,19941996-971971-7219601987
DALUISO, Brad DANIELS, Clemon DANIELS, David DAVIDSON, Ben DAVIDSON, Cotton DAVIS, Bruce DAVIS, Clarence DAVIS, Greg DAVIS, James DAVIS, James DAVIS, Scott DAVISON, Jerone DENNERY, Mike DEPOYSTER, Jerry DESKINS, Don DICKERSON, Andy DICKERSON, Eric	.UCLA .Prairie View .Florida A&M .Washington .Baylor .UCLA .Southern California .The Citadel .Southern .Colorado .Illinois .Arizona State .Southern Mississippi .Wyoming .Michigan .California Lutheran .Southern Methodist	.K .RB .DT .DE .QB .T .RB .K .DB .DB .DE .RB .LB .K	20011961-671964-711962-691971-7819981982-871978-85 1988-91,19941996-971971-7219601987
DALUISO, Brad DANIELS, Clemon DANIELS, David DAVIDSON, Ben DAVIDSON, Cotton DAVIS, Bruce DAVIS, Clarence DAVIS, Greg DAVIS, James DAVIS, James DAVIS, Scott DAVISON, Jerone DENNERY, Mike DEPOYSTER, Jerry DESKINS, Don DICKERSON, Andy DICKERSON, Eric DICKEY, Eldridge	.UCLA .Prairie View .Florida A&M .Washington .Baylor .UCLA .Southern California .The Citadel .Southern .Colorado .Illinois .Arizona State .Southern Mississippi .Wyoming .Michigan .California Lutheran .Southern Methodist .Tennessee State	.K .RB .DT .DE .QB .T .RB .K .DB .DB .DE .RB .LB .K .G	20011961-671964-711962-691971-7819981982-871978-85 1988-91,19941996-971971-721960198719921968-71
DALUISO, Brad DANIELS, Clemon DANIELS, David DAVIDSON, Ben DAVIDSON, Cotton DAVIS, Bruce DAVIS, Clarence DAVIS, Greg DAVIS, James DAVIS, James DAVIS, Scott DAVISON, Jerone DENNERY, Mike DEPOYSTER, Jerry DESKINS, Don DICKERSON, Eric DICKEY, Eldridge DICKINSON, Bo	.UCLA .Prairie View .Florida A&M .Washington .Baylor .UCLA .Southern California .The Citadel .Southern .Colorado .Illinois .Arizona State .Southern Mississippi .Wyoming .Michigan .California Lutheran .Southern Methodist .Tennessee State .Southern Mississippi	.K .RB .DT .DE .QB .T .RB .K .DB .DB .DE .RB .LB .K .G	
DALUISO, Brad DANIELS, Clemon DANIELS, David DAVIDSON, Ben DAVIDSON, Cotton DAVIS, Bruce DAVIS, Clarence DAVIS, Greg DAVIS, James DAVIS, Mike DAVIS, Scott DAVISON, Jerone DENNERY, Mike DEPOYSTER, Jerry DESKINS, Don DICKERSON, Eric DICKEY, Eldridge DICKINSON, Bo DIEHL, John	.UCLA .Prairie View .Florida A&M .Washington .Baylor .UCLA .Southern California .The Citadel .Southern .Colorado .Illinois .Arizona State .Southern Mississippi .Wyoming .Michigan .California Lutheran .Southern Methodist .Tennessee State .Southern Mississippi .Virginia	.K .RB .DT .DE .QB .T .RB .K .DB .DB .DE .RB .LB .LB .K .G .G .RB	
DALUISO, Brad DANIELS, Clemon DANIELS, David DAVIDSON, Ben DAVIDSON, Cotton DAVIS, Bruce DAVIS, Clarence DAVIS, Greg DAVIS, James DAVIS, James DAVIS, Scott DAVISON, Jerone DENNERY, Mike DEPOYSTER, Jerry DESKINS, Don DICKERSON, Eric DICKEY, Eldridge DICKINSON, Bo DIEHL, John DiNAPOLI, Gennaro	.UCLA .Prairie View .Florida A&M .Washington .Baylor .UCLA .Southern California .The Citadel .Southern .Colorado .Illinois .Arizona State .Southern Mississippi .Wyoming .Michigan .California Lutheran .Southern Methodist .Tennessee State .Southern Mississippi .Virginia .Virginia Tech	.K .RB .DT .DE .QB .T .RB .K .DB .DB .DE .RB .LB .K .G .G .RB .WR .RB	
DALUISO, Brad DANIELS, Clemon DANIELS, David DAVIDSON, Ben DAVIDSON, Cotton DAVIS, Bruce DAVIS, Clarence DAVIS, Greg DAVIS, James DAVIS, Mike DAVIS, Scott DAVISON, Jerone DENNERY, Mike DEPOYSTER, Jerry DESKINS, Don DICKERSON, Andy DICKERSON, Eric DICKEY, Eldridge DICKINSON, Bo DIEHL, John DiNAPOLI, Gennaro DITTRICH, John	.UCLA .Prairie View .Florida A&M .Washington .Baylor .UCLA .Southern California .The Citadel .Southern .Colorado .Illinois .Arizona State .Southern Mississippi .Wyoming .Michigan .California Lutheran .Southern Methodist .Tennessee State .Southern Mississippi .Virginia .Virginia Tech .Wisconsin	.K .RB .DT .DE .QB .T .RB .K .DB .DB .DE .RB .LB .K .G .G .RB .WR .RB	
DALUISO, Brad DANIELS, Clemon DANIELS, David DAVIDSON, Ben DAVIDSON, Cotton DAVIS, Bruce DAVIS, Clarence DAVIS, Greg DAVIS, James DAVIS, James DAVIS, Scott DAVISON, Jerone DENNERY, Mike DEPOYSTER, Jerry DESKINS, Don DICKERSON, Eric DICKEY, Eldridge DICKINSON, Bo DIEHL, John DiNAPOLI, Gennaro DITTRICH, John DIXON, Hewritt	.UCLA .Prairie View .Florida A&M .Washington .Baylor .UCLA .Southern California .The Citadel .Southern .Colorado .Illinois .Arizona State .Southern Mississippi .Wyoming .Michigan .California Lutheran .Southern Methodist .Tennessee State .Southern Mississippi .Virginia .Virginia Tech .Wisconsin .Florida A&M	.K .RB .DT .DE .QB .T .RB .K .DB .DB .DE .RB .LB .K .G .G .RB .WR .RB	
DALUISO, Brad DANIELS, Clemon DANIELS, David DAVIDSON, Ben DAVIDSON, Cotton DAVIS, Bruce DAVIS, Clarence DAVIS, Greg DAVIS, James DAVIS, James DAVIS, Scott DAVISON, Jerone DENNERY, Mike DEPOYSTER, Jerry DESKINS, Don DICKERSON, Andy DICKERSON, Eric DICKEY, Eldridge DICKINSON, Bo DIEHL, John DINAPOLI, Gennaro DITTRICH, John DIXON, Hewritt DIXON, Ernest	.UCLA .Prairie View .Florida A&M .Washington .Baylor .UCLA .Southern California .The Citadel .Southern .Colorado .Illinois .Arizona State .Southern Mississippi .Wyoming .Michigan .California Lutheran .Southern Methodist .Tennessee State .Southern Mississippi .Virginia .Virginia Tech .Wisconsin .Florida A&M .South Carolina	.K .RB .DT .DE .QB .T .RB .K .DB .DB .DE .RB .LB .K .G .G .RB .WR .RB	
DALUISO, Brad DANIELS, Clemon DANIELS, David DAVIDSON, Ben DAVIDSON, Cotton DAVIS, Bruce DAVIS, Clarence DAVIS, Greg DAVIS, James DAVIS, Mike DAVIS, Scott DAVISON, Jerone DENNERY, Mike DEPOYSTER, Jerry DESKINS, Don DICKERSON, Andy DICKERSON, Eric DICKEY, Eldridge DICKINSON, Bo DIEHL, John DINAPOLI, Gennaro DITTRICH, John DIXON, Hewritt DIXON, Ernest DIXON, Rickey	.UCLA .Prairie View .Florida A&M .Washington .Baylor .UCLA .Southern California .The Citadel .Southern .Colorado .Illinois .Arizona State .Southern Mississippi .Wyoming .Michigan .California Lutheran .Southern Methodist .Tennessee State .Southern Mississippi .Virginia .Virginia Tech .Wisconsin .Florida A&M .South Carolina .Oklahoma	.K .RB .DT .DE .QB .T .RB .K .DB .DB .DE .RB .LB .K .G .G .RB .WR .RB	
DALUISO, Brad DANIELS, Clemon DANIELS, David DAVIDSON, Ben DAVIDSON, Cotton DAVIS, Bruce DAVIS, Clarence DAVIS, Greg DAVIS, James DAVIS, James DAVIS, Scott DAVISON, Jerone DENNERY, Mike DEPOYSTER, Jerry DESKINS, Don DICKERSON, Andy DICKERSON, Eric DICKEY, Eldridge DICKINSON, Bo DIEHL, John DINAPOLI, Gennaro DITTRICH, John DIXON, Hewritt DIXON, Ernest	.UCLA .Prairie View .Florida A&M .Washington .Baylor .UCLA .Southern California .The Citadel .Southern .Colorado .Illinois .Arizona State .Southern Mississippi .Wyoming .Michigan .California Lutheran .Southern Methodist .Tennessee State .Southern Mississippi .Virginia .Virginia Tech .Wisconsin .Florida A&M .South Carolina .Oklahoma	.K .RB .DT .DE .QB .T .RB .K .DB .DB .DE .RB .LB .K .G .G .RB .WR .RB	

	Dittalance	DD	0000.00
DORSETT, Anthony	•		
DORSEY, Dick			
DOTSON, AI	_		
DOUGHERTY, Bob	•		
DREISBACH, Scott	•		
DUDLEY, Rickey			
DUFAULT, Paul	New Hampshire	C-G	
DUFF, John	New Mexico	TE-DE	
DUNN, David	Fresno State	WR-KR	
DWIGHT, Tim	lowa	WR	
DYAL, Mike	Texas A&I	TE	
DYSON, Matt	Michigan	DT-LB	
	—E—		
E400N 1.1	-	T-F	1000
EASON, John			
EASY, Omar			
ECHEMANDU, Adimchinobi			
EDMONDS, Bobby Joe			
EDWARDS, Lloyd	_		
EISCHEID, Mike			
EKEJIUBA, Isaiah	Virginia	LB	
ELLIS, Craig	San Diego State	RB	
ELLIS, Jim	Boise State	LB	
ELLISON, Glenn	Arkansas	RB	
ELLISON, Riki	Southern California	LB	
ENIS. Hunter	Texas Christian	QB	1962
ENYART, Bill			
EUGENE, Hiram	•		
EVANS, Vince			
LVANO, VIIICE		QD	
	_F _		
FAIRBAND, Bill	Colorado		
FARGAS, Justin	Colorado	RB	
FARGAS, Justin	. Colorado	RB DB	
FARGAS, Justin	. Colorado	RB DB	
FARGAS, Justin FELLOWS, Ron FENNER, Derrick FERNANDEZ, Mervyn	. Colorado	RB	
FARGAS, Justin	. Colorado	RB	
FARGAS, Justin FELLOWS, Ron FENNER, Derrick FERNANDEZ, Mervyn	. Colorado	. RB	
FARGAS, Justin	. Colorado	. RB	
FARGAS, Justin FELLOWS, Ron FENNER, Derrick FERNANDEZ, Mervyn FICCA, Dan FIELDS, George	. Colorado	. RB	
FARGAS, Justin FELLOWS, Ron FENNER, Derrick FERNANDEZ, Mervyn FICCA, Dan FIELDS, George FINNERAN, Garry FITZPATRICK, James	. Colorado	RB	
FARGAS, Justin FELLOWS, Ron FENNER, Derrick FERNANDEZ, Mervyn FICCA, Dan FIELDS, George FINNERAN, Garry FITZPATRICK, James FLEMING, George	. Colorado . Southern California . Missouri . North Carolina . San Jose State . Southern California . Bakersfield J.C Southern California . Southern California . Southern California . Washington	. RB	
FARGAS, Justin FELLOWS, Ron FENNER, Derrick FERNANDEZ, Mervyn FICCA, Dan FIELDS, George FINNERAN, Garry FITZPATRICK, James FLEMING, George FLEMISTER, Zeron	Colorado Southern California Missouri North Carolina San Jose State Southern California Bakersfield J.C. Southern California Southern California Washington Iowa	RB	
FARGAS, Justin FELLOWS, Ron FENNER, Derrick FERNANDEZ, Mervyn FICCA, Dan FIELDS, George FINNERAN, Garry FITZPATRICK, James FLEMING, George FLEMISTER, Zeron FLORES, Tom	Colorado Southern California Missouri North Carolina San Jose State Southern California Bakersfield J.C. Southern California Southern California Washington Iowa Pacific	RB	
FARGAS, Justin FELLOWS, Ron FENNER, Derrick FERNANDEZ, Mervyn FICCA, Dan FIELDS, George FINNERAN, Garry FITZPATRICK, James FLEMING, George FLEMISTER, Zeron FLORES, Tom FOLSTON, James	Colorado Southern California Missouri North Carolina San Jose State Southern California Bakersfield J.C. Southern California Southern California Washington Iowa Pacific Northeast Louisiana	. RB	
FARGAS, Justin FELLOWS, Ron FENNER, Derrick FERNANDEZ, Mervyn FICCA, Dan FIELDS, George FINNERAN, Garry FITZPATRICK, James FLEMING, George FLEMISTER, Zeron FLORES, Tom FOLSTON, James FORD, Cole	Colorado Southern California Missouri North Carolina San Jose State Southern California Bakersfield J.C. Southern California Southern California Washington Iowa Pacific Northeast Louisiana Southern California	RB	
FARGAS, Justin FELLOWS, Ron FENNER, Derrick FERNANDEZ, Mervyn FICCA, Dan FIELDS, George FINNERAN, Garry FITZPATRICK, James FLEMING, George FLEMISTER, Zeron FLORES, Tom FOLSTON, James FORD, Cole FOSCHI, John Paul	Colorado Southern California Missouri North Carolina San Jose State Southern California Bakersfield J.C. Southern California Southern California Washington Iowa Pacific Northeast Louisiana Southern California Georgia Tech	. RB	
FARGAS, Justin FELLOWS, Ron FENNER, Derrick FERNANDEZ, Mervyn FICCA, Dan FIELDS, George FINNERAN, Garry FITZPATRICK, James FLEMING, George FLEMISTER, Zeron FLORES, Tom FOLSTON, James FORD, Cole FOSCHI, John Paul FOSTER, Ron	Colorado Southern California Missouri North Carolina San Jose State Southern California Bakersfield J.C. Southern California Southern California Washington Iowa Pacific Northeast Louisiana Southern California Georgia Tech Cal State-Northridge	. RB	
FARGAS, Justin FELLOWS, Ron FENNER, Derrick FERNANDEZ, Mervyn FICCA, Dan FIELDS, George FINNERAN, Garry FITZPATRICK, James FLEMING, George FLEMISTER, Zeron FLORES, Tom FOLSTON, James FORD, Cole FOSCHI, John Paul FOSTER, Ron FRANCIS, Carlos	Colorado Southern California Missouri North Carolina San Jose State Southern California Bakersfield J.C. Southern California Southern California Washington Iowa Pacific Northeast Louisiana Southern California Georgia Tech Cal State-Northridge Texas Tech	. RB	
FARGAS, Justin FELLOWS, Ron FENNER, Derrick FERNANDEZ, Mervyn FICCA, Dan FIELDS, George FINNERAN, Garry FITZPATRICK, James FLEMING, George FLEMISTER, Zeron FLORES, Tom FOLSTON, James FORD, Cole FOSCHI, John Paul FOSTER, Ron FRANCIS, Carlos FRANKLIN, Keith	Colorado Southern California Missouri North Carolina San Jose State Southern California Bakersfield J.C. Southern California Southern California Washington Iowa Pacific Northeast Louisiana Southern California Georgia Tech Cal State-Northridge Texas Tech South Carolina	.RB	
FARGAS, Justin FELLOWS, Ron FENNER, Derrick FERNANDEZ, Mervyn FICCA, Dan FIELDS, George FINNERAN, Garry FITZPATRICK, James FLEMING, George FLEMISTER, Zeron FLORES, Tom FOLSTON, James FORD, Cole FOSCHI, John Paul FOSTER, Ron FRANCIS, Carlos FRANKLIN, Keith FRANK, Donald	Colorado Southern California Missouri North Carolina San Jose State Southern California Bakersfield J.C. Southern California Southern California Washington Iowa Pacific Northeast Louisiana Southern California Georgia Tech Cal State-Northridge Texas Tech South Carolina Winston-Salem	. RB	
FARGAS, Justin FELLOWS, Ron FENNER, Derrick FERNANDEZ, Mervyn FICCA, Dan FIELDS, George FINNERAN, Garry FITZPATRICK, James FLEMING, George FLEMISTER, Zeron FLORES, Tom FOLSTON, James FORD, Cole FOSCHI, John Paul FOSTER, Ron FRANCIS, Carlos FRANKLIN, Keith FRANK, Donald FRANKS, Elvis	Colorado Southern California Missouri North Carolina San Jose State Southern California Bakersfield J.C. Southern California Southern California Washington Iowa Pacific Northeast Louisiana Southern California Georgia Tech Cal State-Northridge Texas Tech South Carolina Winston-Salem Morgan State	.RB	
FARGAS, Justin FELLOWS, Ron FENNER, Derrick FERNANDEZ, Mervyn FICCA, Dan FIELDS, George FINNERAN, Garry FITZPATRICK, James FLEMING, George FLEMISTER, Zeron FLORES, Tom FOLSTON, James FORD, Cole FOSCHI, John Paul FOSTER, Ron FRANCIS, Carlos FRANKLIN, Keith FRANK, Donald FRANKS, Elvis FREDRICKSON, Rob	Colorado Southern California Missouri North Carolina San Jose State Southern California Bakersfield J.C. Southern California Southern California Washington Iowa Pacific Northeast Louisiana Southern California Georgia Tech Cal State-Northridge Texas Tech South Carolina Winston-Salem Morgan State Michigan State	.RB	
FARGAS, Justin FELLOWS, Ron FENNER, Derrick FERNANDEZ, Mervyn FICCA, Dan FIELDS, George FINNERAN, Garry FITZPATRICK, James FLEMING, George FLEMISTER, Zeron FLORES, Tom FOLSTON, James FORD, Cole FOSCHI, John Paul FOSTER, Ron FRANCIS, Carlos FRANKLIN, Keith FRANK, Donald FRANKS, Elvis FREDRICKSON, Rob FREEMAN, Mike	Colorado Southern California Missouri North Carolina San Jose State Southern California Bakersfield J.C. Southern California Southern California Washington Iowa Pacific Northeast Louisiana Southern California Georgia Tech Cal State-Northridge Texas Tech South Carolina Winston-Salem Morgan State Michigan State Arizona	. RB	
FARGAS, Justin FELLOWS, Ron FENNER, Derrick FERNANDEZ, Mervyn FICCA, Dan FIELDS, George FINNERAN, Garry FITZPATRICK, James FLEMING, George FLEMISTER, Zeron FLORES, Tom FOLSTON, James FORD, Cole FOSCHI, John Paul FOSTER, Ron FRANCIS, Carlos FRANKLIN, Keith FRANK, Donald FRANKS, Elvis FREDRICKSON, Rob FREEMAN, Mike FREEMAN, Russell	Colorado Southern California Missouri North Carolina San Jose State Southern California Bakersfield J.C. Southern California Southern California Washington Iowa Pacific Northeast Louisiana Southern California Georgia Tech Cal State-Northridge Texas Tech South Carolina Winston-Salem Morgan State Michigan State Arizona Georgia Tech	.RB	
FARGAS, Justin FELLOWS, Ron FENNER, Derrick FERNANDEZ, Mervyn FICCA, Dan FIELDS, George FINNERAN, Garry FITZPATRICK, James FLEMING, George FLEMISTER, Zeron FLORES, Tom FOLSTON, James FORD, Cole FOSCHI, John Paul FOSTER, Ron FRANCIS, Carlos FRANKLIN, Keith FRANK, Donald FRANKS, Elvis FREDRICKSON, Rob FREEMAN, Mike	Colorado Southern California Missouri North Carolina San Jose State Southern California Bakersfield J.C. Southern California Southern California Washington Iowa Pacific Northeast Louisiana Southern California Georgia Tech Cal State-Northridge Texas Tech South Carolina Winston-Salem Morgan State Michigan State Arizona Georgia Tech	.RB	

FULCHER, Mondriel	Miami	TE	
FULLER, Charles	San Francisco State	RB	1961-62
	_G _		
GABRIEL, Doug	•	WD	0000 05
GAINER, Derrick			
GALLEGOS, Chon			
GALLERY, Robert			
GAMACHE, Vince			
GANNON, Rich	Delaware	QB	1999-04
GARNER, Bob	Fresno State	DB	1961-62
GARNER, Charlie	Tennessee	RB	2001-03
GARRETT, Carl	New Mexico Highlands	RB	1976-77
GAULT, Willie	•		
GBAJA-BIAMILA, Akbar			
GEORGE, Jeff	•		
GESEK, John			
,			
GIBSON, Claude			
GIBSON, Derrick			
GILBERT, Sean	•		
GILLETT, Fred	9		
GINN, Hubie			
GIPSON, Tom	North Texas State	DT	
GLOVER, Andrew	Grambling	TE	1991-96
GLOVER, La'Roi	San Diego State	DT	1996
GOGAN, Kevin	Washington	G	1994-96
GOLDSTEIN, Alan			
GOLIC, Bob			
GOLSTEYN, Jerry			
GOLTZ, Rick			
GOODLOW, Darryl			
GORDON, Alex			
GORDON, Alex			
,			,
GOSSETT, Jeff			
GRADDY, Sam			
GRAHAM, Aaron			
GRAHAM, Derrick			
GRAHAM, Jeff			
GRANT, DeLawrence			
GRAVES, Rory	Ohio State	T	1988-91
GRAYSON, David	Oregon	DB	1965-70
GREEN, Charley	Wittenberg	QB	
GREEN, Cornell			
GREENWOOD, David			
GRIFFITH, Justin			
GRIMES, Phil			
GROSSART, Kyle			
	_		
GROVE, Jake	_		
GUY, Louie	* *		
GUY, Ray	Southern Mississippi	K	1973-86
	—H—		
HAGBERG, Roger	Minnesota	RB	1965-69
HALL, Tim			
HALL, Willie			
,			

LIAMUTON Dabba	On the are Minatoriani	DE	0004.05
HAMILTON, Bobby			
HANNAH, Charley			
HARDEN, Mike			
HARDMAN, Cedrick			
HARDY, Charles			
HARDY, David			
HARKEY, Lance			
HARLOW, Pat			
HARRIS, James	•		
HARRIS, John			
HARRIS, Johnnie			
HARRIS, Napoleon			
HARRISON, Dwight			
HARRISON, Nolan			
HARRISON, Rob			
HART, Harold			
HART, Roy			
HARVEY, James			
HARVEY, Richard	Tulane	.LB	.1998-99
HASSELBECK, Don	Colorado	.TE	1983
HASTY, James		.DB	2001
HAWKINS, Clarence	Florida A&M	.RB	1979
HAWKINS, Frank	Nevada, Reno	.RB	.1981-87
HAWKINS, Mike	Texas A&I	.LB	1982
HAWKINS, Wayne	Pacific	.G	.1960-70
HAWTHORNE, Anntaj	Wisconsin	.DT	.2005-06
HAYES, Lester	Texas A&M	.DB	.1977-86
HAYNES, Mike	Arizona State	.DB	.1983-89
HEINRICH, Don		.QB	1962
HENDERSON, Mario			
HENDRICKS, Ted			
HERMANN, Dick			
HEROCK, Ken			
HESTER, Jessie			
HETHERINGTON, Chris			
HIGGINS, Johnnie Lee			
HIGHSMITH, Don			
HILGER, Rusty			
HILL, Greg			
HILL. Kenny			
HILL, Madre			
HILL, Renaldo			
HILL, Rod	9		
HINTON, Marcus			
HIPP, I.M.			
HOBBS, Daryl			
, ,			
HOBERT, Billy Joe			
,			
HOLLAND, Jamie			
HOLLAS, Donald			
HOLLOWAY, Brian			
HOLMBERG, Rob			
HOLMES, Lester			
HOPKINS, Jerry	exas A&M	.LB	1968

HORTON, Ethan	North Carolina	RB-TE1987, 1989-93
HOSKINS, Derrick	Southern Mississippi	DB1992-95
HOSTETLER. Jeff	West Virginia	QB1993-96
	•	WR1997-98
	•	LB
		QB1999-01
, ,		RB1969-75
		RB1973-74
		. LB
		S
		G-T
HUMM, David	Nebraska	QB1975-79, 1983-84
HUNLEY, Ricky	Arizona	LB1989-90
HUNTLEY, Kevin	Kansas State	DE
HUSTED, Michael	Virginia	K1999
	-I-	
IOANE Junior		DT
		LB
	•	
,		DE
ISMAIL, Raghib	Notre Dame	WR1993-95
	_J _	
JACKSON, Bo	Auburn	RB1987-90
JACKSON, Bobby	New Mexico State	RB1964
JACKSON, Grady	Knoxville	DT1997-01
		LB1987
		DB1978-82
	•	LB1966
		DB1977
,		DB1987
*		T1963-64
		K1989-95
		DT1961
		K
		DB
		K
		DT2005
		DE1961-64
		T1994-96
JENKINS, Ronney	Northern Arizona	RB
JENNINGS, Brandon	Texas A&M	DB2000-02
JENNINGS, Rick	Maryland	WR1976-77
JENSEN, Derrick	Texas Arlington	RB-TE1979-86
JENSEN, Russ	California Lutheran	QB1985
JETT, James	West Virginia	WR1993-02
JIMERSON, A.J	Norfolk State	LB-DE1990-91
JOHNSON, Chris	Louisville	DB
JOHNSON, Eric	Nebraska	LB-DB
JOHNSON, Kevin	Texas Southern	DT1997
		LB1973-80
		QB2003
		TE
		LB
		DB1964
*		DE1996-00; 2006
	emple	DE1996-00; 2006
256 OAKLAND RAIDERS		

JOLLEY, Doug	Brigham Young	TE	2002-04
JONES, Calvin	Nebraska	RB	1994-95
JONES, David	Delaware State	TE	1992
JONES, Horace	Louisville	DE	1971-75
JONES, Jim	Washington	LB	1961
JONES, Mike	Missouri	LB	1991-96
JONES, Sean			
JONES, Willie			
JORDAN, Charles			
JORDAN, LaMont	=		
JORDAN, Randy			
JORDAN, Shelby			
JOYNER, L.C			
JUNKIN, Trey	Louisiana Tech	TE	1985-89, 1996
	—К—		
KAUFMAN, Napoleon	Washington	RB	1995-00
KEATING, Tom			
KELLY, Joe			
KELLY, Tommy			
	* *		
KENNEDY, Lincoln			
KENT, Greg			
KEYES, Bob	•		
KIDD, Carl			
KIMMEL, Jamie	•		
KING, Emanuel			
KING, Joe			
KING, Kenny			
KING, Linden			
KINLAW, Reggie	Oklahoma	DT	1979-84
KIRBY, Terry	Virginia	RB	2000-02
KLEIN, Dick	lowa	T	1963-64
KLINGER, David	Houston	QB	1996-97
KNIGHT, Marcus	Michigan	WR	2001-02
KOCH, Pete			
KOCOUREK, Dave	Wisconsin	TE	1967-68
KOEGEL, Warren			
KOHN, Tim			
KORVER, Kelvin			
KOWALCZYK, Walt	, ,		
KOY, Ted	•		
KRAKOSKI, Joe			
KRUSE, Bob			
KUNZ, Terry	•		
KWALICK, Ted			
KYSAR, Jeff	Arizona State		1995-96
	-L-		
LACHEY, Jim	Ohio State	T	1988
LAMONICA, Daryle			
LAND, Dan	=		
LANIER, Ken	Florida State	T	1993
LARSCHIED, Jack	Pacific	RB	1960-61
LARSON, Paul	California	QB	1960
LASKEY, Bill	Michigan	LB	1966-70
LASSITER, Issac	_		
,	<u> </u>		idore com 257

LATHAN, Greg			
LAWRENCE, Henry			
LAWRENCE, Larry	lowa	QB	1974-75
LECHLER, Shane	Texas A&M	P	
LEE, ReShard	Middle Tennessee State	RB	
LEE, Zeph	Southern California	RB-DB	1987-89
LEKKERKERKER, Brad	California-Davis	T	
LEVITT, Chad	Cornell	RB	
LEWIS, Albert			
LEWIS, Bill			
LEWIS, Garry			
LEWIS, Harold			
LEWIS, Tahaun			
LILES, Alva			
LLOYD, Doug			
LOCKETT, Wade			
LOCKLIN, Billy Ray			
LOFTON, James			
LONG, Howie			
LOTT, Billy			
LOTT, Billy			
,			
LOUDERBACK, Tom			
LOVE, Clarence			
LYNCH, Lorenzo			
LYONS, Lamar	Washington	DB	
	-M-		
MACON, Ed	Pacific	DB	1960
MacKINNON, Jacque	Colgate	TE	
MADSEN, John	Utah	TE	2006-07
MANN, Errol			
MANOUKIAN, Don	Stanford	G	1960
MARINOVICH, Marv			
MARINOVICH, Todd			
MARSH, Curt			
MARTIN, Rod			
MARTIN. Tee			
MARTINI, Rich			
MARVIN, Mickey			
MARYLAND, Russell			
MASON, Lindsey			
MATSOS, Arch			
MATTHEWS, Ira			
MATUSZAK, John			
MAXWELL, Tom			
MAYBERRY, Doug			
McCALL, Joe	•		
McCALLUM, Napoleon	•		
McCLANAHAN, Randy			
McCLOUGHAN, Kent			
McCOLL, Milt			
McCOWN, Josh	O I I Ot-t-	OD.	0007
	Lamar	LB	
McCOY, Larry	Lamar	LB	

McDANIEL, Terry	Tennessee	DB	1988-97
McELROY, Reggie			
McELROY, Vann			
McFARLAN, Nyle	Brigham Young	DE	1960
McFOY, Chris			
McGLOCKTON, Chester			
McKENZIE, Reggie			
McKINNEY, Odis			
McLEMORE, Chris			
McMATH, Herb			
McMILLEN, Dan			
McMILLIN, Jim			
McMURTRY. Chuck			
McRAE. Charles			
McQUISTAN, Paul			
MEDLIN, Dan			
MENDENHALL, Terry			
MERCER, Mike			
MERRILL, Mark			
MICKELL, Darren			
MICKENS, Terry			
MIDDLETON, Frank			
MILLEN, Matt			
MILLER, Alan			
MILLER, Bill			,
MILLER, Derek			
MILLER. Zach	Arizona State	TF	2007
MILLS, John Henry			
	Wake Forest	LB-TE	1997-98
MILLS, John Henry	Wake Forest	LB-TE DB	1997-98
MILLS, John Henry	Wake Forest	LB-TE DB K	1997-98 1999 1964-65
MILLS, John Henry MINCY, Charles MINGO, Gene MIRALDI, Dean MIRER, Rick	. Wake Forest . Washington . None . Utah . Notre Dame	. LB-TE	1997-98 1999 1964-65 1987 2002-03
MILLS, John Henry MINCY, Charles MINGO, Gene MIRALDI, Dean	. Wake Forest . Washington . None . Utah . Notre Dame	. LB-TE	1997-98 1999 1964-65 1987 2002-03
MILLS, John Henry MINCY, Charles MINGO, Gene MIRALDI, Dean MIRER, Rick	. Wake Forest	.LB-TE	1997-98 1999 1964-65 1987 2002-03 1964-66
MILLS, John Henry MINCY, Charles MINGO, Gene MIRALDI, Dean MIRER, Rick MIRICH, Rex MISCHAK, Bob	. Wake Forest	.LB-TE	
MILLS, John Henry MINCY, Charles MINGO, Gene MIRALDI, Dean MIRER, Rick MIRICH, Rex MISCHAK, Bob MITCHELL, Tom	. Wake Forest . Washington . None . Utah . Notre Dame . Northern Arizona . U.S. Military Academy . Bucknell	.LB-TE .DB .K .G .QB .DT .TE-G	
MILLS, John Henry MINCY, Charles MINGO, Gene MIRALDI, Dean MIRER, Rick MIRICH, Rex MISCHAK, Bob MITCHELL, Tom MIX, Ron	Wake Forest Washington None Utah Notre Dame Northern Arizona U.S. Military Academy Bucknell Southern California	.LB-TE	
MILLS, John Henry MINCY, Charles MINGO, Gene MIRALDI, Dean MIRER, Rick MIRICH, Rex MISCHAK, Bob MITCHELL, Tom MIX, Ron MOFFETT, Tim	. Wake Forest . Washington . None . Utah . Notre Dame . Northern Arizona . U.S. Military Academy . Bucknell . Southern California . Mississippi	.LB-TE	
MILLS, John Henry MINCY, Charles MINGO, Gene MIRALDI, Dean MIRER, Rick MIRICH, Rex MISCHAK, Bob MITCHELL, Tom MIX, Ron MOFFETT, Tim MONTALBO, Mel	. Wake Forest . Washington . None . Utah . Notre Dame . Northern Arizona . U.S. Military Academy . Bucknell . Southern California . Mississippi . Utah State	.LB-TE	
MILLS, John Henry MINCY, Charles MINGO, Gene MIRALDI, Dean MIRER, Rick MIRICH, Rex MISCHAK, Bob MITCHELL, Tom MIX, Ron MOFFETT, Tim MONTALBO, Mel MONTEZ, Alfred	. Wake Forest . Washington . None . Utah . Notre Dame . Northern Arizona . U.S. Military Academy . Bucknell . Southern California . Mississippi . Utah State . Western New Mexico	.LB-TE	
MILLS, John Henry MINCY, Charles MINGO, Gene MIRALDI, Dean MIRER, Rick MIRICH, Rex MISCHAK, Bob MITCHELL, Tom MIX, Ron MOFFETT, Tim MONTALBO, Mel MONTEZ, Alfred MONTGOMERY, Cle	Wake Forest Washington None Utah Notre Dame Northern Arizona U.S. Military Academy Bucknell Southern California Mississippi Utah State Western New Mexico Abilene Christian	.LB-TE .DB .K .G .QB .DT .TE-G .TE .T .WR .DB .QB	
MILLS, John Henry MINCY, Charles MINGO, Gene MIRALDI, Dean MIRER, Rick MIRICH, Rex MISCHAK, Bob MITCHELL, Tom MIX, Ron MOFFETT, Tim MONTALBO, Mel MONTEZ, Alfred MONTGOMERY, Cle MONTGOMERY, Tyrone	Wake Forest Washington None Utah Notre Dame Northern Arizona U.S. Military Academy Bucknell Southern California Mississippi Utah State Western New Mexico Abilene Christian Mississippi	LB-TE .DB .K .G .QB .DT .TE-G .TE .T .WR .DB .QB .QB	
MILLS, John Henry MINCY, Charles MINGO, Gene MIRALDI, Dean MIRER, Rick MIRICH, Rex MISCHAK, Bob MITCHELL, Tom MIX, Ron MOFFETT, Tim MONTALBO, Mel MONTEZ, Alfred MONTGOMERY, Cle MONTGOMERY, Tyrone MONTOYA, Max	Wake Forest Washington None Utah Notre Dame Northern Arizona U.S. Military Academy Bucknell Southern California Mississippi Utah State Western New Mexico Abilene Christian Mississippi UCLA	.LB-TE .DB .K .G .QB .DT .TE-G .TE .T .WR .DB .QB .RB-WR .RB	
MILLS, John Henry MINCY, Charles MINGO, Gene MIRALDI, Dean MIRER, Rick MIRICH, Rex MISCHAK, Bob MITCHELL, Tom MIX, Ron MOFFETT, Tim MONTALBO, Mel MONTEZ, Alfred MONTGOMERY, Cle MONTGOMERY, Tyrone MONTOYA, Max MOODY, Keith	Wake Forest Washington None Utah Notre Dame Northern Arizona U.S. Military Academy Bucknell Southern California Mississippi Utah State Western New Mexico Abilene Christian Mississippi UCLA Syracuse	LB-TE DB K G QB DT TE-G TE T WR DB QB RB-WR RB-WR G DB	
MILLS, John Henry MINCY, Charles MINGO, Gene MIRALDI, Dean MIRER, Rick MIRICH, Rex MISCHAK, Bob MITCHELL, Tom MIX, Ron MOFFETT, Tim MONTALBO, Mel MONTEZ, Alfred MONTGOMERY, Cle MONTGOMERY, Tyrone MONTOYA, Max MOODY, Keith MOORE, Bob	Wake Forest Washington None Utah Notre Dame Northern Arizona U.S. Military Academy Bucknell Southern California Mississippi Utah State Western New Mexico Abilene Christian Mississippi UCLA Syracuse Stanford	.LB-TE .DB .K .G .QB .DT .TE-G .TE .T .WR .DB .QB .RB-WR .RB .G .DB	
MILLS, John Henry MINCY, Charles MINGO, Gene MIRALDI, Dean MIRER, Rick MIRICH, Rex MISCHAK, Bob MITCHELL, Tom MIX, Ron MOFFETT, Tim MONTALBO, Mel MONTEZ, Alfred MONTGOMERY, Cle MONTGOMERY, Tyrone MONTOYA, Max MOODY, Keith MOORE, Bob MOORE, Manfred	Wake Forest Washington None Utah Notre Dame Northern Arizona U.S. Military Academy Bucknell Southern California Mississippi Utah State Western New Mexico Abilene Christian Mississippi UCLA Syracuse Stanford Southern California	.LB-TE .DB .K .G .QB .DT .TE-G .TE .T .WR .DB .QB .RB-WR .RB .G .DB .TE .RB	
MILLS, John Henry MINCY, Charles MINGO, Gene MIRALDI, Dean MIRER, Rick MIRICH, Rex MISCHAK, Bob MITCHELL, Tom MIX, Ron MOFFETT, Tim MONTALBO, Mel MONTEZ, Alfred MONTGOMERY, Cle MONTGOMERY, Tyrone MONTOYA, Max MOODY, Keith MOORE, Bob MOORE, Manfred MORANT, Johnnie	Wake Forest Washington None Utah Notre Dame Northern Arizona U.S. Military Academy Bucknell Southern California Mississippi Utah State Western New Mexico Abilene Christian Mississippi UCLA Syracuse Stanford Southern California Syracuse	.LB-TE .DB .K .G .QB .DT .TE-G .TE .T .WR .DB .QB .RB-WR .RB .G .DB .TE .RB	
MILLS, John Henry MINCY, Charles MINGO, Gene MIRALDI, Dean MIRER, Rick MIRICH, Rex MISCHAK, Bob MITCHELL, Tom MIX, Ron MOFFETT, Tim MONTALBO, Mel MONTEZ, Alfred MONTGOMERY, Cle MONTGOMERY, Tyrone MONTOYA, Max MOODY, Keith MOORE, Bob MOORE, Manfred MORANT, Johnnie MORRIS, Chris	Wake Forest Washington None Utah Notre Dame Northern Arizona U.S. Military Academy Bucknell Southern California Mississippi Utah State Western New Mexico Abilene Christian Mississippi UCLA Syracuse Stanford Southern California Syracuse Michigan State	.LB-TE .DB .K .G .QB .DT .TE-G .TE .T .WR .DB .QB .RB-WR .RB .G .DB .TE .RB	
MILLS, John Henry MINCY, Charles MINGO, Gene MIRALDI, Dean MIRER, Rick MIRICH, Rex MISCHAK, Bob MITCHELL, Tom MIX, Ron MOFFETT, Tim MONTALBO, Mel MONTEZ, Alfred MONTGOMERY, Cle MONTGOMERY, Tyrone MONTOYA, Max MOODY, Keith MOORE, Bob MOORE, Manfred MORANT, Johnnie MORRIS, Chris MORRIS, Riley	Wake Forest Washington None Utah Notre Dame Northern Arizona U.S. Military Academy Bucknell Southern California Mississippi Utah State Western New Mexico Abilene Christian Mississippi UCLA Syracuse Stanford Southern California Syracuse Michigan State Florida A&M	LB-TE .DB .K .G .QB .DT .TE-G .TE .T .WR .DB .QB .RB-WR .RB .G .DB .TE .RB .WR .C	
MILLS, John Henry MINCY, Charles MINGO, Gene MIRALDI, Dean MIRER, Rick MIRICH, Rex MISCHAK, Bob MITCHELL, Tom MIX, Ron MOFFETT, Tim MONTALBO, Mel MONTEZ, Alfred MONTGOMERY, Cle MONTGOMERY, Tyrone MONTOYA, Max MOODY, Keith MOORE, Bob MOORE, Manfred MORANT, Johnnie MORRIS, Chris MORRIS, Riley MORRISON, Dave	Wake Forest Washington None Utah Notre Dame Northern Arizona U.S. Military Academy Bucknell Southern California Mississippi Utah State Western New Mexico Abilene Christian Mississippi UCLA Syracuse Stanford Southern California Syracuse Michigan State Florida A&M Southwest Texas State	LB-TE .DB .K .G .QB .DT .TE-G .TE .T .WR .DB .QB .RB-WR .RB .G .DB .TE .RB .WR .C .DE	
MILLS, John Henry MINCY, Charles MINGO, Gene MIRALDI, Dean MIRER, Rick MIRICH, Rex MISCHAK, Bob MITCHELL, Tom MIX, Ron MOFFETT, Tim MONTALBO, Mel MONTEZ, Alfred MONTGOMERY, Cle MONTGOMERY, Tyrone MONTOYA, Max MOODY, Keith MOORE, Bob MOORE, Manfred MORANT, Johnnie MORRIS, Chris MORRISON, Dave MORRISON, Kirk	Wake Forest Washington None Utah Notre Dame Northern Arizona U.S. Military Academy Bucknell Southern California Mississippi Utah State Western New Mexico Abilene Christian Mississippi UCLA Syracuse Stanford Southern California Syracuse Michigan State Florida A&M Southwest Texas State San Diego State	LB-TE .DB .K .G .QB .DT .TE-G .TE .T .WR .DB .QB .RB-WR .RB .G .DB .TE .RB .WR .C .DE .DB	
MILLS, John Henry MINCY, Charles MINGO, Gene MIRALDI, Dean MIRER, Rick MIRICH, Rex MISCHAK, Bob MITCHELL, Tom MIX, Ron MOFFETT, Tim MONTALBO, Mel MONTEZ, Alfred MONTGOMERY, Cle MONTGOMERY, Tyrone MONTOYA, Max MOODY, Keith MOORE, Bob MOORE, Manfred MORANT, Johnnie MORRIS, Chris MORRIS, Riley MORRISON, Dave MORRISON, Kirk MORROW, Tom	Wake Forest Washington None Utah Notre Dame Northern Arizona U.S. Military Academy Bucknell Southern California Mississippi Utah State Western New Mexico Abilene Christian Mississippi UCLA Syracuse Stanford Southern California Syracuse Michigan State Florida A&M Southwest Texas State San Diego State Southern Month Southern Mississippi	LB-TE .DB .K .G .QB .DT .TE-G .TE .T .WR .DB .QB .RB-WR .RB .G .DB .TE .RB .WR .C .DE .DB .LB .DB	
MILLS, John Henry MINCY, Charles MINGO, Gene MIRALDI, Dean MIRER, Rick MIRICH, Rex MISCHAK, Bob MITCHELL, Tom MIX, Ron MOFFETT, Tim MONTALBO, Mel MONTEZ, Alfred MONTGOMERY, Cle MONTGOMERY, Tyrone MONTOYA, Max MOODY, Keith MOORE, Bob MOORE, Manfred MORANT, Johnnie MORRIS, Chris MORRIS, Riley MORRISON, Dave MORROW, Tom MORROW, Tom MORTON, Mike	Wake Forest Washington None Utah Notre Dame Northern Arizona U.S. Military Academy Bucknell Southern California Mississippi Utah State Western New Mexico Abilene Christian Mississippi UCLA Syracuse Stanford Southern California Syracuse Michigan State Florida A&M Southwest Texas State San Diego State Southern Mississippi North Carolina	LB-TE .DB .K .G .QB .DT .TE-G .TE .T .WR .DB .QB .RB-WR .RB .G .DB .TE .RB .WR .C .DE .DB .LB .DB	
MILLS, John Henry MINCY, Charles MINGO, Gene MIRALDI, Dean MIRER, Rick MIRICH, Rex MISCHAK, Bob MITCHELL, Tom MIX, Ron MOFFETT, Tim MONTALBO, Mel MONTEZ, Alfred MONTGOMERY, Cle MONTGOMERY, Tyrone MONTOYA, Max MOODY, Keith MOORE, Bob MOORE, Manfred MORANT, Johnnie MORRIS, Chris MORRIS, Riley MORRISON, Dave MORROW, Tom MORTON, Mike MOSEBAR, Don	Wake Forest Washington None Utah Notre Dame Northern Arizona U.S. Military Academy Bucknell Southern California Mississippi Utah State Western New Mexico Abilene Christian Mississippi UCLA Syracuse Stanford Southern California Syracuse Michigan State Florida A&M Southwest Texas State San Diego State Southern Mississippi North Carolina Southern California	LB-TE .DB .K .G .QB .DT .TE-G .TE .T .WR .DB .QB .RB-WR .RB .G .DB .TE .RB .WR .C .DE .DB .LB .DB .LB .DB .LB .C-G-T	
MILLS, John Henry MINCY, Charles MINGO, Gene MIRALDI, Dean MIRER, Rick MIRICH, Rex MISCHAK, Bob MITCHELL, Tom MIX, Ron MOFFETT, Tim MONTALBO, Mel MONTEZ, Alfred MONTGOMERY, Cle MONTGOMERY, Tyrone MONTOYA, Max MOODY, Keith MOORE, Bob MOORE, Manfred MORANT, Johnnie MORRIS, Chris MORRIS, Riley MORRISON, Dave MORROW, Tom MORROW, Tom MORTON, Mike	Wake Forest Washington None Utah Notre Dame Northern Arizona U.S. Military Academy Bucknell Southern California Mississippi Utah State Western New Mexico Abilene Christian Mississippi UCLA Syracuse Stanford Southern California Syracuse Michigan State Florida A&M Southwest Texas State San Diego State Southern Mississippi North Carolina Southern California	LB-TE .DB .K .G .QB .DT .TE-G .TE .T .WR .DB .QB .RB-WR .RB .G .DB .TE .RB .WR .C .DE .DB .LB .DB .LB .DB .LB .C-G-T	

		_	
MOSS, Winston			
MOSTARDI, Rich			
MRAZ, Mark			
MUELLER, Vance			
MUHAMMAD, Calvin			
MUIRBROOK, Shay	Brigham Young	LB	1997
MURANSKY, Ed			
MURDOCK, Jesse	California Western	RB	1963
MUSTAFAA, Najee	Georgia Tech	DB	1995
MYLES, Toby	Jackson State	G-T	2000-01
	—N—		
NASH, Keyon	==	DR	2004
NEDNEY, Joe			
NELSON, Bob			
NEWBERRY, Jeremy			
NEWMAN, Anthony	9		
NICKLAS, Pete	•		
NOBLE, Mike			
NORRIS, Jim			
NOVSEK, Joe	Tulsa	DE	1962
	-0-		
OATS, Carleton	Florida A&M	DT	1965-72
OGAS, Dave	San Diego State	LB	1968
OGLESBY, Paul	UCLA	Т	1960
OLIVER, Ralph	Southern California	LB	1968-69
OSBORNE, Chuck			
OSBORNE, Clancy			
O'NEAL, Oren			
O'STEEN, Dwayne			
OTTO, Gus			
OTTO, Gus			
OWENS, Burgess			
OWLING, Burgess			1300-02
DALMED II III	_P_	^	0007
PALMER, Jonathan			
PAPAS, Nick			
PARILLI, Babe	•		
PARKER, Andy			
PARKS, Nate			
PARRELLA, John			
PASTORINI, Dan			
PATTEN, Joel	Duke	Г	1991
PATTERSON, Elvis			
PATTISON, Mark	Washington	WR	1986
PEAR, Dave	Washington	DT	1979-80
PEAT, Todd	Northern Illinois	G	0, 1992-93
PEETE, Rodney	Southern California	QB	2000-01
PERRY, Gerald			
PERRY, Mario			
PERRYMAN, Raymond			
PETERS, Volney			
PETERSON, Calvin			
PHILLIPS, Charles			
PHILLIPS, IIVIN	Arkansas rech	סע	1983

PHILLIPS, Jess	Michigan State	RB1975
PHILYAW, Charles	Texas Southern	DE1976-79
PICKEL, Bill	Rutgers	DT-DF 1983-90
PICKENS, Bruce	_	
PIERSON, Shurron		
PITTS. Frank		
-,		
PLUNKETT, Jim		
POOLE, Tyrone	Fort Valley State	CB
POPE, Marquez	Fresno State	DB2000-01
PORTER, Jerry	West Virginia	WR2000-07
PORTER, Kerry		RB
POWELL, Art	9	
POWELL. Charlie		
POWERS, Warren		
PREBOLA, Gene		
PRICE, Dennis		
PRIOR, Anthony		DB1998
PROUT, Bob	Knox College	DB1974
PRUITT, Greg	Oklahoma	RB1982-84
PYLE, Palmer		
PYLES, David	•	
FILLS, David	, ,	
	-Q-	
QUEEN, Jeff	Morgan State	RB-TE1972-73
	—R—	
RAE, Mike		
RAMSEY, Derrick		
RATHMAN, Tom	Nebraska	RB1994
RAY, Marcus	Michigan	DB1999
REDMOND,J.R	Arizona State	RB2003-04
REESE, Archie		
REGENT, Shawn		
REINFELDT, Mike		
REYNOLDS, Billy	•	
REYNOLDS, M.C		
RHODES, Dominic		
RICHARDSON, Jay	Ohio State	DE
RICE, Floyd	Alcorn A&M	LB1976-77
RICE, Harold		
RICE, Jerry		
RICE, Ken		
RICH, Randy		
RIDDICK, Louis		
RIDDLE, Ryan		
RIDLEHUBER, Preston	Georgia	RB1968
RIEHM, Chris	Ohio State	G1986-88
RIEVES, Charles	Houston	LB1962-63
RISON, Andre		
RITCHIE, Jon		
RIVERA, Hank		
	•	
RIVERS, David		
ROBBINS, Austin		
ROBBINS, Barret		
ROBERSON, Bo	Cornell	WR1962-65

DODEDTO OU		D.T.	
ROBERTS, Cliff			
ROBINSON, Greg			
ROBINSON, Jerry			
ROBINSON, Johnny			
ROBISKIE, Terry			
RODERICK, John			
RODRIGUEZ, Mike			
ROEDEL, Herb	.Marquette	.G	1961
ROMANO, Jim	.Penn State	.C	1982-84
ROMANOWSKI, Bill	.Boston College	.LB	2002-03
ROSENSTEIL, Bob	.Eastern Illinois	.TE	1997
ROTHER, Tim			
ROUTT, Stanford	.Houston	.CB	2005-07
ROWE. Dave			
RUBKE, Karl			
RUSSELL, Booker			
RUSSSELL, JaMarcus			
RUSSELL, Darrell			
NUOSELL, Darrell		.טו-טב	1997-01
	_s _		
SABAL, Ron			
SANDS, Terdell	.Tennessee Chattanooga	.DT	2003-07
SANTIAGO, O.J	.Kent State	.TE	2003
SAPP, Warren	.Miami (Fla.)	.DT	2004-07
SCHMAUTZ, Ray	.San Diego State	.LB	1966
SCHROEDER, Jay	.UCLA	.QB	1988-92
SCHUH, Harry	Memphis State	Т	1965-70
3011011, Hally			
SCHWEIGERT, Stuart	.Purdue	.S	2004-07
SCHWEIGERT, Stuart	.Purdue	.S	2004-07 2002-03
SCHWEIGERT, StuartSCOTT, CareySEALE, Sam	.Purdue	.S	2004-07 2002-03 34-87, 1992
SCHWEIGERT, Stuart SCOTT, Carey SEALE, Sam SEILER, Paul	.Purdue .Kentucky State .Western State (Col.) .Notre Dame	.S	2004-07 2002-03 34-87, 1992 1971-73
SCHWEIGERT, Stuart SCOTT, Carey SEALE, Sam SEILER, Paul SHABAZZ, Sideeq	.Purdue .Kentucky State .Western State (Col.) .Notre Dame .New Mexico State	.S	2004-07 2002-03 34-87, 1992 1971-73 2003
SCHWEIGERT, Stuart SCOTT, Carey SEALE, Sam SEILER, Paul SHABAZZ, Sideeq SHAW, Glenn	.Purdue .Kentucky State .Western State (Col.) .Notre Dame .New Mexico State .Kentucky	.S	2004-07 2002-03 84-87, 1992 1971-73 2003 1963-64
SCHWEIGERT, Stuart SCOTT, Carey SEALE, Sam SEILER, Paul SHABAZZ, Sideeq SHAW, Glenn SHAW, Terrance	.Purdue .Kentucky State .Western State (Col.) .Notre Dame .New Mexico State .Kentucky .Stephen F. Austin	.S	2004-07 2002-03 34-87, 1992 1971-73 2003 1963-64 2002-03
SCHWEIGERT, Stuart SCOTT, Carey SEALE, Sam SEILER, Paul SHABAZZ, Sideeq SHAW, Glenn SHAW, Terrance SHEDD, Kenny	.Purdue .Kentucky State .Western State (Col.) .Notre Dame .New Mexico State .Kentucky .Stephen F. Austin .Northern Iowa	.S	2004-07 2002-03 34-87, 1992 1971-73 2003 1963-64 2002-03 1996-99
SCHWEIGERT, Stuart SCOTT, Carey SEALE, Sam SEILER, Paul SHABAZZ, Sideeq SHAW, Glenn SHAW, Terrance SHEDD, Kenny SHELL, Art	.Purdue .Kentucky State .Western State (Col.) .Notre Dame .New Mexico State .Kentucky .Stephen F. Austin .Northern Iowa .Maryland State	.S	2004-07 2002-03 1971-73 2003 1963-64 2002-03 1968-82
SCHWEIGERT, Stuart SCOTT, Carey SEALE, Sam SEILER, Paul SHABAZZ, Sideeq SHAW, Glenn SHAW, Terrance SHEDD, Kenny SHELL, Art SHERMAN, Rod	.Purdue .Kentucky State .Western State (Col.) .Notre Dame .New Mexico State .Kentucky .Stephen F. Austin .Northern Iowa .Maryland State .Southern California	.S	2004-07 2002-03 1971-73 2003 1963-64 2002-03 1968-82 1968-82 1969-71
SCHWEIGERT, Stuart SCOTT, Carey SEALE, Sam SEILER, Paul SHABAZZ, Sideeq SHAW, Glenn SHAW, Terrance SHEDD, Kenny SHELL, Art SHERMAN, Rod SHIPP, Jackie	.Purdue .Kentucky State .Western State (Col.) .Notre Dame .New Mexico State .Kentucky .Stephen F. Austin .Northern Iowa .Maryland State .Southern California .Oklahoma	.S	2004-07 2002-03 84-87, 1992 1971-73 2003 1963-64 2002-03 1996-99 1968-82 87, 1969-71
SCHWEIGERT, Stuart SCOTT, Carey SEALE, Sam SEILER, Paul SHABAZZ, Sideeq SHAW, Glenn SHAW, Terrance SHEDD, Kenny SHELL, Art SHERMAN, Rod SHIPP, Jackie SHIRKEY, George	.Purdue .Kentucky State .Western State (Col.) .Notre Dame .New Mexico State .Kentucky .Stephen F. Austin .Northern Iowa .Maryland State .Southern California .Oklahoma .Stephen F. Austin	.S	2004-07 2002-03 84-87, 1992 1971-73 2003 1963-64 2002-03 1996-99 1968-82 67, 1969-71 1989 1962
SCHWEIGERT, Stuart SCOTT, Carey SEALE, Sam SEILER, Paul SHABAZZ, Sideeq SHAW, Glenn SHAW, Terrance SHEDD, Kenny SHELL, Art SHERMAN, Rod SHIPP, Jackie SHIRKEY, George SIANI, Mike	.Purdue .Kentucky State .Western State (Col.) .Notre Dame .New Mexico State .Kentucky .Stephen F. Austin .Northern Iowa .Maryland State .Southern California .Oklahoma .Stephen F. Austin	.S	2004-07 2002-03 84-87, 1992 1971-73 2003 1963-64 2002-03 1996-99 1968-82 67, 1969-71 1989 1962
SCHWEIGERT, Stuart SCOTT, Carey SEALE, Sam SEILER, Paul SHABAZZ, Sideeq SHAW, Glenn SHAW, Terrance SHEDD, Kenny SHELL, Art SHERMAN, Rod SHIPP, Jackie SHIRKEY, George SIANI, Mike SIMPSON, Jack	.Purdue .Kentucky State .Western State (Col.) .Notre Dame .New Mexico State .Kentucky .Stephen F. Austin .Northern Iowa .Maryland State .Southern California .Oklahoma .Stephen F. Austin .Villanova .Mississispi	.S	2004-07 2002-03 1971-73 2003 1963-64 2002-03 1968-82 1968-82 1969-71 1989 1962
SCHWEIGERT, Stuart SCOTT, Carey SEALE, Sam SEILER, Paul SHABAZZ, Sideeq SHAW, Glenn SHAW, Terrance SHEDD, Kenny SHELL, Art SHERMAN, Rod SHIPP, Jackie SHIRKEY, George SIANI, Mike SIMPSON, Jack SIMPSON, Willie	.Purdue .Kentucky State .Western State (Col.) .Notre Dame .New Mexico State .Kentucky .Stephen F. Austin .Northern Iowa .Maryland State .Southern California .Oklahoma .Stephen F. Austin .Villanova .Mississippi .San Francisco State	.S	2004-07 2002-03 1971-73 2003 1963-64 2002-03 1968-82 1969-71 1989 1962 1972-77 1962-64
SCHWEIGERT, Stuart SCOTT, Carey SEALE, Sam SEILER, Paul SHABAZZ, Sideeq SHAW, Glenn SHAW, Terrance SHEDD, Kenny SHELL, Art SHERMAN, Rod SHIPP, Jackie SHIRKEY, George SIANI, Mike SIMPSON, Jack SIMPSON, Willie SIMS, Barry	.Purdue .Kentucky State .Western State (Col.) .Notre Dame .New Mexico State .Kentucky .Stephen F. Austin .Northern Iowa .Maryland State .Southern California .Oklahoma .Stephen F. Austin .Villanova .Mississippi .San Francisco State .Utah	.S	2004-07 2002-03 1971-73 2003 1963-64 2002-03 1968-82 1969-71 1989 1962-64 1962-64 1999-07
SCHWEIGERT, Stuart SCOTT, Carey SEALE, Sam SEILER, Paul SHABAZZ, Sideeq SHAW, Glenn SHAW, Terrance SHEDD, Kenny SHELL, Art SHERMAN, Rod SHIPP, Jackie SHIRKEY, George SIANI, Mike SIMPSON, Jack SIMPSON, Willie SIMS, Barry SISTRUNK, Otis	.Purdue .Kentucky State .Western State (Col.) .Notre Dame .New Mexico State .Kentucky .Stephen F. Austin .Northern Iowa .Maryland State .Southern California .Oklahoma .Stephen F. Austin .Villanova .Mississippi .San Francisco State .Utah .None	.S	2004-07 2002-03 1971-73 2003 1963-64 2002-03 1968-82 1969-71 1962 1972-77 1962-64 1999-07
SCHWEIGERT, Stuart SCOTT, Carey SEALE, Sam SEILER, Paul SHABAZZ, Sideeq SHAW, Glenn SHAW, Terrance SHEDD, Kenny SHELL, Art SHERMAN, Rod SHIPP, Jackie SHIRKEY, George SIANI, Mike SIMPSON, Jack SIMPSON, Willie SIMS, Barry	.Purdue .Kentucky State .Western State (Col.) .Notre Dame .New Mexico State .Kentucky .Stephen F. Austin .Northern Iowa .Maryland State .Southern California .Oklahoma .Stephen F. Austin .Villanova .Mississippi .San Francisco State .Utah .None	.S	2004-07 2002-03 1971-73 2003 1963-64 2002-03 1968-82 1969-71 1962 1972-77 1962-64 1999-07
SCHWEIGERT, Stuart SCOTT, Carey SEALE, Sam SEILER, Paul SHABAZZ, Sideeq SHAW, Glenn SHAW, Terrance SHEDD, Kenny SHELL, Art SHERMAN, Rod SHIPP, Jackie SHIRKEY, George SIANI, Mike SIMPSON, Jack SIMPSON, Willie SIMS, Barry SISTRUNK, Otis SKREPENAK, Greg SLAUGHTER, Chad	.Purdue .Kentucky State .Western State (Col.) .Notre Dame .New Mexico State .Kentucky .Stephen F. Austin .Northern Iowa .Maryland State .Southern California .Oklahoma .Stephen F. Austin .Villanova .Mississippi .San Francisco State .Utah .None .Michigan .Alcorn State	.S	2004-072002-031971-7320031963-642002-031968-821969-7119891962-641992-071992-051992-05
SCHWEIGERT, Stuart SCOTT, Carey SEALE, Sam SEILER, Paul SHABAZZ, Sideeq SHAW, Glenn SHAW, Terrance SHEDD, Kenny SHELL, Art SHERMAN, Rod SHIPP, Jackie SHIRKEY, George SIANI, Mike SIMPSON, Jack SIMPSON, Willie SIMS, Barry SISTRUNK, Otis SKREPENAK, Greg SLAUGHTER, Chad	.Purdue .Kentucky State .Western State (Col.) .Notre Dame .New Mexico State .Kentucky .Stephen F. Austin .Northern Iowa .Maryland State .Southern California .Oklahoma .Stephen F. Austin .Villanova .Mississippi .San Francisco State .Utah .None .Michigan .Alcorn State	.S	2004-072002-031971-7320031963-642002-031968-821969-7119891962-641992-071992-051992-05
SCHWEIGERT, Stuart SCOTT, Carey SEALE, Sam SEILER, Paul SHABAZZ, Sideeq SHAW, Glenn SHAW, Terrance SHEDD, Kenny SHELL, Art SHERMAN, Rod SHIPP, Jackie SHIRKEY, George SIANI, Mike SIMPSON, Jack SIMPSON, Willie SIMS, Barry SISTRUNK, Otis SKREPENAK, Greg SLAUGHTER, Chad SLIGH, Richard	.Purdue .Kentucky State .Western State (Col.) .Notre Dame .New Mexico State .Kentucky .Stephen F. Austin .Northern Iowa .Maryland State .Southern California .Oklahoma .Stephen F. Austin .Villanova .Mississippi .San Francisco State .Utah .None .Michigan .Alcorn State .North Carolina College	.S	2004-072002-031971-7320031963-642002-031968-821969-7119621962-641992-051992-051992-061967
SCHWEIGERT, Stuart SCOTT, Carey SEALE, Sam SEILER, Paul SHABAZZ, Sideeq SHAW, Glenn SHAW, Terrance SHEDD, Kenny SHELL, Art SHERMAN, Rod SHIPP, Jackie SHIRKEY, George SIANI, Mike SIMPSON, Jack SIMPSON, Willie SIMS, Barry SISTRUNK, Otis SKREPENAK, Greg SLAUGHTER, Chad SLIGH, Richard SLOUGH, Greg	.Purdue .Kentucky State .Western State (Col.) .Notre Dame .New Mexico State .Kentucky .Stephen F. Austin .Northern Iowa .Maryland State .Southern California .Oklahoma .Stephen F. Austin .Villanova .Mississippi .San Francisco State .Utah .None .Michigan .Alcorn State .North Carolina College .Southern California	.S	2004-072002-031971-7320031963-642002-031968-821969-7119621962-641999-071992-952002-061967
SCHWEIGERT, Stuart SCOTT, Carey SEALE, Sam SEILER, Paul SHABAZZ, Sideeq SHAW, Glenn SHAW, Terrance SHEDD, Kenny SHELL, Art SHERMAN, Rod SHIPP, Jackie SHIRKEY, George SIANI, Mike SIMPSON, Jack SIMPSON, Willie SIMS, Barry SISTRUNK, Otis SKREPENAK, Greg SLAUGHTER, Chad SLIGH, Richard SLOUGH, Greg	.Purdue .Kentucky State .Western State (Col.) .Notre Dame .New Mexico State .Kentucky .Stephen F. Austin .Northern Iowa .Maryland State .Southern California .Oklahoma .Stephen F. Austin .Villanova .Mississippi .San Francisco State .Utah .None .Michigan .Alcorn State .North Carolina College .Southern California	.S	2004-072002-0334-87, 19921971-7320031963-642002-031968-821969-7119621962-641992-952002-06196719671991-97
SCHWEIGERT, Stuart SCOTT, Carey SEALE, Sam SEILER, Paul SHABAZZ, Sideeq SHAW, Glenn SHAW, Terrance SHEDD, Kenny SHELL, Art SHERMAN, Rod SHIPP, Jackie SHIRKEY, George SIANI, Mike SIMPSON, Jack SIMPSON, Willie SIMS, Barry SISTRUNK, Otis SKREPENAK, Greg SLAUGHTER, Chad SLIGH, Richard SLOUGH, Greg SMITH, Anthony SMITH, Bubba	.Purdue .Kentucky State .Western State (Col.) .Notre Dame .New Mexico State .Kentucky .Stephen F. Austin .Northern Iowa .Maryland State .Southern California .Oklahoma .Stephen F. Austin .Villanova .Mississippi .San Francisco State .Utah .None .Michigan .Alcorn State .North Carolina College .Southern California .Arizona .Michigan State	.S	2004-072002-031971-7320031963-642002-031968-821969-7119621962-641992-9519621972-791962-06196719671967
SCHWEIGERT, Stuart SCOTT, Carey SEALE, Sam SEILER, Paul SHABAZZ, Sideeq SHAW, Glenn SHAW, Terrance SHEDD, Kenny SHELL, Art SHERMAN, Rod SHIPP, Jackie SHIRKEY, George SIANI, Mike SIMPSON, Jack SIMPSON, Willie SIMS, Barry SISTRUNK, Otis SKREPENAK, Greg SLAUGHTER, Chad SLIGH, Richard SLOUGH, Greg SMITH, Anthony SMITH, Bubba SMITH, Charles	.Purdue .Kentucky State .Western State (Col.) .Notre Dame .New Mexico State .Kentucky .Stephen F. Austin .Northern Iowa .Maryland State .Southern California .Oklahoma .Stephen F. Austin .Villanova .Mississippi .San Francisco State .Utah .None .Michigan .Alcorn State .North Carolina College .Southern California .Arizona .Michigan State	.S	2004-072002-031971-7320031963-642002-031968-821969-711962-641992-951992-952002-0619671991-971968-74
SCHWEIGERT, Stuart SCOTT, Carey SEALE, Sam SEILER, Paul SHABAZZ, Sideeq SHAW, Glenn SHAW, Terrance SHEDD, Kenny SHELL, Art SHERMAN, Rod SHIPP, Jackie SHIRKEY, George SIANI, Mike SIMPSON, Jack SIMPSON, Willie SIMS, Barry SISTRUNK, Otis SKREPENAK, Greg SLAUGHTER, Chad SLIGH, Richard SLOUGH, Greg SMITH, Anthony SMITH, Bubba SMITH, Charles SMITH, Charles SMITH, Charles	.Purdue .Kentucky State .Western State (Col.) .Notre Dame .New Mexico State .Kentucky .Stephen F. Austin .Northern Iowa .Maryland State .Southern California .Oklahoma .Stephen F. Austin .Villanova .Mississippi .San Francisco State .Utah .None .Michigan .Alcorn State .North Carolina College .Southern California .Arizona .Michigan State	.S	2004-072002-03 34-87, 19921971-7320031963-642002-031968-82 67, 1969-7119621962-6419621992-952002-0619671991-971968-741968-741968-74
SCHWEIGERT, Stuart SCOTT, Carey SEALE, Sam SEILER, Paul SHABAZZ, Sideeq SHAW, Glenn SHAW, Terrance SHEDD, Kenny SHELL, Art SHERMAN, Rod SHIPP, Jackie SHIRKEY, George SIANI, Mike SIMPSON, Jack SIMPSON, Willie SIMS, Barry SISTRUNK, Otis SKREPENAK, Greg SLAUGHTER, Chad SLIGH, Richard SLOUGH, Greg SMITH, Anthony SMITH, Bubba SMITH, Charles SMITH, James	.Purdue .Kentucky State .Western State (Col.) .Notre Dame .New Mexico State .Kentucky .Stephen F. Austin .Northern Iowa .Maryland State .Southern California .Oklahoma .Stephen F. Austin .Villanova .Mississippi .San Francisco State .Utah .None .Michigan .Alcorn State .North Carolina College .Southern California .Arizona .Michigan State .Utah .Nore	.S	2004-072002-031971-7320031963-642002-031968-821969-7119621962-641992-051992-0519671991-971968-741968-741968-7419611960
SCHWEIGERT, Stuart SCOTT, Carey SEALE, Sam SEILER, Paul SHABAZZ, Sideeq SHAW, Glenn SHAW, Terrance SHEDD, Kenny SHELL, Art SHERMAN, Rod SHIPP, Jackie SHIRKEY, George SIANI, Mike SIMPSON, Jack SIMPSON, Willie SIMS, Barry SISTRUNK, Otis SKREPENAK, Greg SLAUGHTER, Chad SLIGH, Richard SLOUGH, Greg SMITH, Anthony SMITH, Bubba SMITH, Charles SMITH, Charles SMITH, Charles	.Purdue .Kentucky State .Western State (Col.) .Notre Dame .New Mexico State .Kentucky .Stephen F. Austin .Northern Iowa .Maryland State .Southern California .Oklahoma .Stephen F. Austin .Villanova .Mississippi .San Francisco State .Utah .None .Michigan .Alcorn State .North Carolina College .Southern California .Arizona .Michigan State	.S	2004-072002-031971-7320031963-642002-031968-821969-7119621962-641992-9519621972-79196719671971-721968-741968-7419601960

SMITH, Kenny			
SMITH, Kevin			
SMITH, Ron			
SMITH, Steve			
SMITH, Travian			
SMITH, Willie	3		
SOMMER, Mike			
SPENCER, Ollie			
SPIVEY, Mike	.Colorado	.DB	1980
SQUIREK, Jack			
STABLER, Ken	.Alabama	.QB	1970-79
STALLS, Dave	.Northern Colorado	.DT	1983, 1985
STARKS, Duane	.Miami	.CB	
STEINFORT, Fred	.Boston College	.K	1976
STEMKE, Kevin	.Wisconsin	.P	
STEPHENS, Rich	.Tulsa	.G-T	1992-96
STEWART, Joe	.Missouri	.WR	1978-79
STEWART, Tony	.Penn State	.TE	
STINCHCOMB, Matt	.Georgia	.T	1999-03
STOKES, Barry			
STONE, Jack			
STONE, John			
STONE, Ron			
STRACHAN, Steve	•		
STREIGEL, Bill	0		
STUBBLEFIELD, Dana			
SVIHUS, Bob			
Ovii 100, Bob	.oodinon odmonia		
SWEENEY Steve	California	WR	1973
SWEENEY, Steve			
SWLLING, Pat	.Georgia Tech	.DE	1995-96, 1998
SWLLING, Pat	.Georgia Tech	.DE	1995-96, 1998
SWLLING, Pat	.Georgia Tech	.DE	1995-96, 1998
SWLLING, Pat	.Georgia Tech	.DE	1995-96, 1998 1999 1975-83
SWLLING, Pat SWORD, Sam SYLVESTER, Steve TALLEY, Stan	.Georgia Tech	.DE	
SWLLING, Pat SWORD, Sam SYLVESTER, Steve TALLEY, Stan TATUM, Jack	.Georgia Tech	.DE	1995-96, 1998 1999 1975-83 1987 1971-79
SWLLING, Pat SWORD, Sam SYLVESTER, Steve TALLEY, Stan TATUM, Jack TAUTOLO, John	.Georgia Tech .Michigan .Notre DameTexas Christian .Ohio State .UCLA	.DE	1995-96, 1998 1999 1975-83 1987 1971-79 1987
SWLLING, Pat SWORD, Sam SYLVESTER, Steve TALLEY, Stan TATUM, Jack TAUTOLO, John TAVES, Josh	.Georgia Tech .Michigan .Notre DameTexas Christian .Ohio State .UCLA .Northeastern	.DE	
SWLLING, Pat SWORD, Sam SYLVESTER, Steve TALLEY, Stan TATUM, Jack TAUTOLO, John TAVES, Josh TAYLOR, Billy	.Georgia Tech .Michigan .Notre DameTexas Christian .Ohio State .UCLA .Northeastern .Texas Tech	.DE	1995-96, 1998 1999 1975-83 1987 1971-79 1987 2000-01
SWLLING, Pat SWORD, Sam SYLVESTER, Steve TALLEY, Stan TATUM, Jack TAUTOLO, John TAVES, Josh TAYLOR, Billy TAYLOR, Malcolm	.Georgia Tech .Michigan .Notre Dame .Texas Christian .Ohio State .UCLA .Northeastern .Texas Tech .Tennessee State	.DE	1995-96, 1998 1999 1975-83 1987 1971-79 1987 2000-01 1982 1987-88
SWLLING, Pat SWORD, Sam SYLVESTER, Steve TALLEY, Stan TATUM, Jack TAUTOLO, John TAVES, Josh TAYLOR, Billy TAYLOR, Malcolm TAYLOR, Travis	.Georgia Tech .Michigan .Notre Dame	.DE	1995-96, 1998 1999 1975-83 1987 1987 1987 2000-01 1982 1987-88 2007
SWLLING, Pat SWORD, Sam SYLVESTER, Steve TALLEY, Stan TATUM, Jack TAUTOLO, John TAVES, Josh TAYLOR, Billy TAYLOR, Malcolm TAYLOR, Travis TEAL, Willie	.Georgia Tech .Michigan .Notre Dame .Texas Christian .Ohio State .UCLA .Northeastern .Texas Tech .Tennessee State .Florida .Louisiana State	.DE	1995-96, 1998 1999 1975-83 1987 1987 1987 2000-01 1982 1987-88 2007 1987
SWLLING, Pat SWORD, Sam SYLVESTER, Steve TALLEY, Stan TATUM, Jack TAUTOLO, John TAVES, Josh TAYLOR, Billy TAYLOR, Malcolm TAYLOR, Travis TEAL, Willie TERESA, Tony	Georgia Tech Michigan Notre Dame T— T— Texas Christian Ohio State UCLA Northeastern Texas Tech Tennessee State Florida Louisiana State San Jose State	.DE	
SWLLING, Pat SWORD, Sam SYLVESTER, Steve TALLEY, Stan TATUM, Jack TAUTOLO, John TAVES, Josh TAYLOR, Billy TAYLOR, Malcolm TAYLOR, Travis TEAL, Willie TERESA, Tony TERRELL, David	Georgia Tech Michigan Notre Dame T— T— Texas Christian Ohio State UCLA Northeastern Texas Tech Tennessee State Florida Louisiana State San Jose State Texas-El Paso	.DE	
SWLLING, Pat SWORD, Sam SYLVESTER, Steve TALLEY, Stan TATUM, Jack TAUTOLO, John TAVES, Josh TAYLOR, Billy TAYLOR, Malcolm TAYLOR, Travis TEAL, Willie TERESA, Tony TERRELL, David THOMAS, Robert	Georgia Tech Michigan Notre Dame T— T— Texas Christian Ohio State UCLA Northeastern Texas Tech Tennessee State Florida Louisiana State San Jose State Texas-El Paso UCLA	.DE	
SWLLING, Pat SWORD, Sam SYLVESTER, Steve TALLEY, Stan TATUM, Jack TAUTOLO, John TAVES, Josh TAYLOR, Billy TAYLOR, Malcolm TAYLOR, Travis TEAL, Willie TERESA, Tony TERRELL, David THOMAS, Robert THOMAS, Skip	Georgia Tech Michigan Notre Dame T— Texas Christian Ohio State UCLA Northeastern Texas Tech Tennessee State Florida Louisiana State San Jose State Texas-El Paso UCLA Southern California	.DE	
SWLLING, Pat SWORD, Sam SYLVESTER, Steve TALLEY, Stan TATUM, Jack TAUTOLO, John TAVES, Josh TAYLOR, Billy TAYLOR, Malcolm TAYLOR, Travis TEAL, Willie TERESA, Tony TERRELL, David THOMAS, Robert THOMAS, Skip THOMAS, William	Georgia Tech Michigan Notre Dame T— Texas Christian Ohio State UCLA Northeastern Texas Tech Tennessee State Florida Louisiana State San Jose State Texas-El Paso UCLA Southern California Texas A&M	.DE	. 1995-96, 1998 1999 1975-83 1987 1987 2000-01 1982
SWLLING, Pat SWORD, Sam SYLVESTER, Steve TALLEY, Stan TATUM, Jack TAUTOLO, John TAVES, Josh TAYLOR, Billy TAYLOR, Malcolm TAYLOR, Travis TEAL, Willie TERESA, Tony TERRELL, David THOMAS, Robert THOMAS, Skip THOMAS, William THOMS, Art	Georgia Tech Michigan Notre Dame T— Texas Christian Ohio State UCLA Northeastern Texas Tech Tennessee State Florida Louisiana State San Jose State Texas-El Paso UCLA Southern California Texas A&M Syracuse	.DE	. 1995-96, 1998 1999 1975-83 1987 1987 2000-01 1982
SWLLING, Pat SWORD, Sam SYLVESTER, Steve TALLEY, Stan TATUM, Jack TAUTOLO, John TAVES, Josh TAYLOR, Billy TAYLOR, Malcolm TAYLOR, Travis TEAL, Willie TERESA, Tony TERRELL, David THOMAS, Robert THOMAS, Skip THOMAS, William THOMS, Art TILLMON, Tony	Georgia Tech Michigan Notre Dame T— Texas Christian Ohio State UCLA Northeastern Texas Tech Tennessee State Florida Louisiana State San Jose State Texas-El Paso UCLA Southern California Texas A&M Syracuse Texas	.DE	. 1995-96, 1998 1999 1975-83 1987 1987
SWLLING, Pat SWORD, Sam SYLVESTER, Steve TALLEY, Stan TATUM, Jack TAUTOLO, John TAVES, Josh TAYLOR, Billy TAYLOR, Travis TEAL, Willie TERESA, Tony TERRELL, David THOMAS, Robert THOMAS, Skip THOMAS, William THOMS, Art TILLMON, Tony TODD, Larry	Georgia Tech Michigan Notre Dame —T— Texas Christian Ohio State UCLA Northeastern Texas Tech Tennessee State Florida Louisiana State San Jose State Texas-El Paso UCLA Southern California Texas A&M Syracuse Texas Arizona State	.DE	. 1995-96, 1998 1999 1975-83 1987 1971-79 1987 2000-01 1987
SWLLING, Pat SWORD, Sam SYLVESTER, Steve TALLEY, Stan TATUM, Jack TAUTOLO, John TAVES, Josh TAYLOR, Billy TAYLOR, Travis TEAL, Willie TERESA, Tony TERRELL, David THOMAS, Robert THOMAS, Skip THOMAS, William THOMS, Art TILLMON, Tony TODD, Larry TONGUE, Reggie	Georgia Tech Michigan Notre Dame T— Texas Christian Ohio State UCLA Northeastern Texas Tech Tennessee State Florida Louisiana State San Jose State Texas-El Paso UCLA Southern California Texas A&M Syracuse Texas Arizona State Oregon State	.DE	. 1995-96, 1998 1999 1975-83 1987 1971-79 1987 2000-01 1987
SWLLING, Pat SWORD, Sam SYLVESTER, Steve TALLEY, Stan TATUM, Jack TAUTOLO, John TAVES, Josh TAYLOR, Billy TAYLOR, Malcolm TAYLOR, Travis TEAL, Willie TERESA, Tony TERRELL, David THOMAS, Robert THOMAS, Skip THOMAS, William THOMS, Art TILLMON, Tony TODD, Larry TONGUE, Reggie TOOMAY, Pat	Georgia Tech Michigan Notre Dame T— Texas Christian Ohio State UCLA Northeastern Texas Tech Tennessee State Florida Louisiana State San Jose State Texas-El Paso UCLA Southern California Texas A&M Syracuse Texas Arizona State Oregon State Wanderbilt	.DE	. 1995-96, 1998 1999 1975-83 1971-79 1987 2000-01 1987-88 2007 1987 1960 2004 2006-07 1972-77 2000-01 1987
SWLLING, Pat SWORD, Sam SYLVESTER, Steve TALLEY, Stan TATUM, Jack TAUTOLO, John TAVES, Josh TAYLOR, Billy TAYLOR, Travis TEAL, Willie TERESA, Tony TERRELL, David THOMAS, Robert THOMAS, Skip THOMAS, William THOMS, Art TILLMON, Tony TODD, Larry TONGUE, Reggie TOOMAY, Pat TORAN, Stacey	Georgia Tech Michigan Notre Dame T— Texas Christian Ohio State UCLA Northeastern Texas Tech Tennessee State Florida Louisiana State San Jose State Texas-El Paso UCLA Southern California Texas A&M Syracuse Texas Arizona State Oregon State Vanderbilt Notre Dame	.DE	. 1995-96, 1998 1999 1975-83 1987 1971-79 1987 2000-01 1982 1987
SWLLING, Pat SWORD, Sam SYLVESTER, Steve TALLEY, Stan TATUM, Jack TAUTOLO, John TAVES, Josh TAYLOR, Billy TAYLOR, Malcolm TAYLOR, Travis TEAL, Willie TERESA, Tony TERRELL, David THOMAS, Robert THOMAS, Skip THOMAS, William THOMS, Art TILLMON, Tony TODD, Larry TONGUE, Reggie TOOMAY, Pat	Georgia Tech Michigan Notre Dame T— Texas Christian Ohio State UCLA Northeastern Texas Tech Tennessee State Florida Louisiana State San Jose State Texas-El Paso UCLA Southern California Texas A&M Syracuse Texas Arizona State Oregon State Vanderbilt Notre Dame	.DE	. 1995-96, 1998 1999 1975-83 1987 1971-79 1987 2000-01 1982 1987
SWLLING, Pat SWORD, Sam SYLVESTER, Steve TALLEY, Stan TATUM, Jack TAUTOLO, John TAVES, Josh TAYLOR, Billy TAYLOR, Travis TEAL, Willie TERESA, Tony TERRELL, David THOMAS, Robert THOMAS, Skip THOMAS, William THOMS, Art TILLMON, Tony TODD, Larry TONGUE, Reggie TOOMAY, Pat TORAN, Stacey	Georgia Tech Michigan Notre Dame T— Texas Christian Ohio State UCLA Northeastern Texas Tech Tennessee State Florida Louisiana State San Jose State Texas-El Paso UCLA Southern California Texas A&M Syracuse Texas Arizona State Oregon State Vanderbilt Notre Dame Texas Christian Clemson	.DE	. 1995-96, 1998 1999 1975-83 1987 1971-79 1987

TREU, Adam			
TRUAX, Dalton			
TRUITT, Olanda	• • • • • • • • • • • • • • • • • • • •		
TUIASOSOPO, Marques	•		
TUITELE, Maugaula			
TURK, Dan			
TURNER, Eric			
TYSON, Richard	Tulsa	G	1966
	_U _		
UPSHAW, Gene	Texas A&I	G	1967-81
UPSHAW, Regan			
URENDA, Herman			
,	_V_		
\\ALDEZ \\	-	DD	1000
VALDEZ, Vernon			
VAN DIVIER, Randy			
van EEGHEN, Mark	•		
VANN, Norwood			
VAN PELT, Brad			
VAUGHAN, Ruben			
VELLA, John			
VILLAPIANO, Phil			
VOIGHT, Bob	Los Angeles State	DE	
	w		
WALKER, Denard	LSU	DB	2004-05
WALKER, Derrick	Michigan	TE	1999
WALKER, Fulton	West Virginia	DB	1985-86
WALKER, Langston			
WALKER, Marquis			
WALLACE, Aaron			
WALTER, Andrew	Arizona State	QB	2005-07
WAND, Seth			
WARD, B.J	Florida State	DB	
WARE, Tim			
WARREN, Gerard			
WARREN, Jimmy			
WARZEKA, Ron			
WASHINGTON, Fabian			
WASHINGTON, Lionel			
WASHINGTON, Ronnie			
WASHINGTON, Ted			
WATTS, Robert			
WATTS, Ted	•		
WAYMER, Dave			
WEATHERS, Carl			
WEAVER, Gary	•		
WELLS, Warren			
WESTBROOKS, Greg			
WHEATLEY, Tyrone			
WHEELER, Dwight			
WHEELER, DWIGHT			
	•		
WHITE, Alberto			
WHITLEY, Curtis	uemson	u-G	1997

WHITTAKER, Scott			
WHITTED, Alvis			
WHITTINGTON, Arthur	Southern Methodist	.RB	1978-81
WILKERSON, Bruce			
WILLIAMS, Brock	Notre Dame	.DB	2004
WILLIAMS, David	IIIinois	.WR	1987
WILLIAMS, Demise	Oklahoma State	.DB	1987
WILLIAMS, Dokie	UCLA	.WR	1983-87
WILLIAMS, Harvey	Louisiana State	.RB-TE	1994-98
WILLIAMS, Henry			
WILLIAMS, Jamie	•		
WILLIAMS, Jermaine			
WILLIAMS, K.D.			
WILLIAMS, Howie			
WILLIAMS, Marcus			
WILLIAMS, Mike			
WILLIAMS, Randal			
WILLIAMS, Ricky	•		
WILLIAMS, Rodney			
WILLIAMS, Roland	,		,
WILLIAMS, Sam			
WILLIAMS, Willie	Grambling	.DB	1966
WILLIAMSON, Fred	Northwestern	.DB	1961-64
WILLIAMSON, J.R	Louisiana Tech	.LB	1964-67
WILLIS, Chester	Auburn	.RB	1981-84
WILLIS, Mitch	Southern Methodist	.DT	1985-88
WILSON, Marc	Brigham Young	.QB	1980-87
WILSON, Marc			
WILSON, Marcus			
WILSON, Nemiah			
WILSON, Otis			
WILSON, Wade			
WINANS, Jeff			
WISE, Mike			
WISNIEWSKI, Steve			
WOLFF, Scott			
,			
WONG, Joe			
WOOD, Dick			
WOODEN, Terry	,		
WOODS, Chris			
WOODSON, Charles			
WOODSON, Rod			
WRIGHT, Alexander			
WRIGHT, Steve	Northern lowa	.T	1987-93
WYATT, Alvin	Bethune-Cookman	.DB	1970
	Y		
YOUSO, Frank		.T	1963-65
•			
ZEOLIED D' I	-Z-	_	
ZECHER, Rich			
ZEREOUE, Amos	•		
ZOGG, John	Boise State	.G	1987

RAIDERS ALL-TIME DRAFTS

1960

(First selections)

Jim Andreotti. C. Northwestern Maxie Baughan, C, Georgia Tech George Blanch, HB, Texas Clovd Boyette, T-G, Texas Willie Boykin, T, Michigan Carmen Cavalli, E, Richmond Jim Chastain, T-G, Michigan State Fran Curci, QB, Miami Carroll Dale, E, Virginia Tech Purcell Daniels, FB, Pepperdine Don Deskin, T, Michigan Leon Dumbrowski, T-G, Delaware Ken Fitch, T, Kansas Dale Hackbart, QB, Wisconsin Abner Haynes, HB, No. Texas St. Vin Hogan, HB, Boston College Bob Jarus, HB, Purdue Earl Kohlhaas, G, Penn State Bobby Lackey, QB, Texas Neil MacLean, FB, Wake Forest Larry Muff, E, Benedictine Don Norton, E, Iowa Jim O'Brien, T. Boston College Jim Otto. C. Miami Chuck Pollard, E, Rice Billy Roland, G, Georgia Ray Smith, FB, UCLA Wade Smith, HB, North Carolina Jerry Stalcup, G. Wisconsin John Wilcox, T, Oregon Al Witcher, E, Baylor Silas Woods, HB, Marquette Mike Wright, T, Minnesota

(Second selections)

C.J. Alexander, HB. Southeastern Pervis Atkins. HB. New Mexico St. Al Bansavage, T-G, USC Walter Beach, HB, Central Michigan Johnny Brewer, E, Mississippi Don Edington, E, Florida Howard Evans, C, Houston Fred Hageman, C, Kansas Bill Herron, E, Georgia Bob Hogue, T-G, Shepherd Gerald Lambert, T-G, Texas A&I Sam McCord, QB, East Texas St. Rich Mostardo, HB, Kent State Bob Parker, T-G, East Texas State Tony Polychronis, T-G. Utah Dan Sheehan, T-G, Tenn.-Chattanooga Howard Turley, E. Louisville Jim Williams, T-G, North Carolina Jim Woodward, T-G, Lamar

1961

- Joe Rutgens, T, Illinois
- George Fleming, HB, Washington
- Myron Pottios, G, Notre Dame
- Elbert Kimbrough, E, Northwestern
- Dick Norman, QB, Stanford
- Bobby Crespino, HB, Mississippi
- 7 Ray Purdin, HB, Northwestern
- Tom Watkins, HB, Iowa State
- Lowndes Shingler, QB, Clemson
- 10 Ken Peterson, T, Utah
- Dave Mayberry, FB, Utah State 11
- Bob Schmitz, G, Montana State 12
- 13 Gerald Burch, E, Georgia Tech
- Clark Miller, T, Utah State 14
- 15 Bob Coolbaugh, E. Richmond
- 16 Chuck Lamson, HB, Wyoming
- 17 Joe Novsek, T. Tulsa
- Joe Krakoski, HB, Illinois 18
- 19 Charles Fuller, HB, San Francisco St.
- Preston Fuller, FB, Grambling
- 21 Mike Jones, QB, San Jose State
- Blayne Jones, G, Idaho State 22
- 23 Roger Fisher, C, Utah State
- 24 Jack Novak, G. Miami
- 25 Paul Yanke, E. Northwestern
- 26 Dean Hinshaw, T, Stanford
- 27 Clair Appledoom, E, San Jose St.
- Dave Grosz, QB, Oregon
- 29 Ed Morris, T, Indiana
- 30 Bill Face, HB, Stanford

1962

- Roman Gabriel, QB, No. Carolina St
- 3 Ed Pine, C. Utah
- John Myers, T, Washington
- Joe Hernandez, HB, Arizona
- Dan Birdwell, C, Houston
- Jim Norris, T. Houston
- 8 Ferrell Yarbrough, E, Northwestern
- Jim Dillard, HB, Oklahoma State 9
- 10 Henry Rivera, HB, Oregon State
- 12 Jim Skaggs, G, Washington
- Oscar Donahue, E, San Jose State 12
- George Pierovich, FB, California 13
- 15 Flovd Dean, E. Florida
- Pat Russ, T, Purdue 16
- Larry Ferguson, HB, Iowa 17
- 18 Jim Vollenweider, FB. Miami
- Dennis Spurlock, QB, Whitworth 19
- 19 Kent Horne, T, BYU
- 20 John Sutro, G, San Jose State
- Bill Tunnicliff, FB, Michigan
- Jim Cadile, E. San Jose State
- Elvin Basham, G, Kansas 23
- 24 Mickey Bruce, G, Oregon
- 25 Tom Cagaanan, HB, Utah State
- Fred Miller, T, LSU

- Keith Luhnow, FB, Santa Ana J.C.
- 28 Marv Marinovich, T, USC
- Leon Donahue, E. San Jose State
- Pete Nicklas, T, Baylor
- Bob Elliot, FB. North Carolina
- Eugene White, HB, Florida A&M
- Bill Worrell, T, Georgia

1963

- 6 Butch Wilson, HB, Alabama
- 7 Dave Costa, T, Utah
- Roger Locke, E, Arizona State
- Jerry Logan, HB, West Texas State
- Ray Schoenke, G, SMU
- Walt Burdin, LB, McNeese State
- Dovle Branson, HB, So, Oregon
- Darnell Haney, E, Utah State
- 13 Drew Roberts, E, Humboldt State
- Vern Burke, E, Oregon 15
- 16 Jim Moss, HB, West Virginia
- John Murio, HB, Whitworth 17
- Terry Dillon, HB, Montana 18
- 18 George Hogan, G, Texas A&M
- 19 Tony Fiorentino, G, UCLA
- 20 Rex Mirich, T, Arizona State
- 21 Neal Petties, HB, San Diego State
- Hugh Campbell, E. Washington St.
- Jon Anabo, QB, Fresno State
- 24 Dick Peters, T, Whittier
- Bill McFarland, FB, Oklahoma St.
- 26 Dennis Claridge, QB, Nebraska
- Dick Skelly, HB, Florida 27
- 28 Larry Campbell, FB, Utah State
- Dick Anderson, E, Penn State 29

1964

- Tony Lorick, HB, Arizona State
- Dan Conners, T, Miami
- George Bednar, T, Notre Dame
- Bill Budness, LB, Boston University
- Don Green, DB, Susquehanna
- John Sapinsky, T, William & Mary
- 8 Vince Petno, DB, Citadel
- 9 John Williamson, G, Louisiana Tech
- Herschel Turner, T, Kentucky
- 10 Mel Renfro, HB, Oregon
- Larry Rakestraw, QB, Georgia 11
- Billy Lothridge, QB, Georgia Tech 12
- 13 Mickey Babb, E. Georgia
- Fred Polser, G, East Texas State 14
- 15 Mike Geirs, T. USC
- Ron Wilkening, HB, No. Dakota St.
- 17 Fred Lewis, HB, Massachusetts
- Ron Calcagno, QB, Santa Clara 18 19 Tom Michel, FB, East Carolina
- 20 Ed Beard, T. Tennessee
- Carleton Oats, E, Florida A&M 21
- Jim Long, FB, Fresno State 22
- 23 Bill Curry, C, Georgia Tech Kent Francisco, T. UCLA
- Terry Sieg, HB, Virginia
- 26 Gordon Guest, QB, Arkansas

1965

Harry Schuh ,T, Memphis State

- Fred Biletnikoff, WR, Florida State
- Bob Svihus, T, USC
- Gus Otto. LB. Missouri
- Rich Zecher, T, Utah State
- Craig Morton, QB, California
- 11 Bill Minor, LB, Illinois
- Wally Mahle, DB, Syracuse
- Loren Hawley, DB, California 14 Bill Cronin, DE, Boston College
- 15 Fred Hill, E. USC 16
- Gary Porterfield, E, Tulsa
- John Dugan, T, Holy Cross 18
- 19 Frank McClendon, T. Alabama

Bo Scott, HB, Ohio State 20

- 1965 REDSHIRT Larry Todd, HB, Arizona State
- Jim Harvey ,T, Mississippi
- Stave Mass .T. Detroit
- Mickey Cox, T, LSU Bob Taylor, G, Cincinnati
- Gregg Kent, T, Utah
- John Carroll, T. Texas
- Henry Pinkett, HB, Baylor
- Frank Pennie, T, Florida State
- Brent Berry, T, San Jose State Tom Longo, DB, Notre Dame
- 12 Dennis Duncan, HB, Louisiana College

1966

- Rodger Bird ,DB, Kentucky
- Butch Allison, T. Missouri
- Tom Mitchell, E, Bucknell
- Richard Tyson, G. Tulsa
- Pete Banaszak, HB, Miami
- Franklin McRae, T, Tennessee St. Clifton Kinnev. LB. San Diego State
- Tony Jeter, E, Nebraska
- Joe Labruzzo, HB, LSU 11
- Wayne Foster, T. Washington State 13 John Niland, G. Iowa
- Mike Johnson, HB, Kansas 14
- 15 Steve Renko, FB, Kansas
- Craig Ritchey, DB, Stanford
- Ted Holman, DB, Syracuse
- 18 Art Robinson, E, Florida A&M Jack Shinholser, LB, Florida State

19 Steve Bowman, FB, Alabama 20

- 1966 REDSHIRT
- Rod Sherman, HB, USC
- Tom Cichowski, T, Maryland Ron Parson, E. Austin Peav
- John Crumbacher, T, Tennessee
- 5 George Patton, T, Georgia
- Dan Archer, T. Oregon
- Bill Thomas, HB, Oklahoma 8
- Ray Schmautz, LB, San Diego St. Mel Tom, LB, San Jose State
- Joe O'Brien, FB, Texas-Arlington Mike Brundage, QB, Oregon

1967

- Gene Upshaw, G, Texas A&I
- Bill Fairband, LB, Colorado
- James Rov Jackson, E. Oklahoma

- Gerald Wakefield, HB, Mississippi 5
- 5 Mike Hibler, LB, Stanford
- Rick Ealoff, QB, Wyomina
- Ron Lewellen, DT, Tennessee-Martin
- 8 Estes Banks, RB, Colorado
- 9 Mark Devilling, LB, Muskingum
- Richard Sligh, T. No. Carolina Central 10
- 11 Dwayne Benson, LB, Hamline
- Bob Kruse, T. Wayne State 12
- Len Kleinpete, E, SW Louisiana 13
- Casey Boyett, E, BYU 14
- Ben Woodson, HB, Utah 15
- 16 Don Bruce, G. Virginia Tech
- 17 Mike Cullin, DE, Slippery Rock

1968

- Eldridge Dickey, QB, Tennessee St.
- 2 Ken Stabler, QB, Alabama
- Art Shell, T, Maryland State 3
- Charlie Smith, RB, Utah
- 5 John Naponic, T, Virginia
- 7 John Harper, C, Adams State
- 7 George Atkinson, DB, Morris Brown
- 9 John Eason, TE, Florida A&M
- 10 Rick Owens, DB, Pennsylvania
- 11 Marv Hubbard, FB, Colgate
- 11 Ralph Oliver, LB, San Diego State
- 12 Larry Plantz, WR, Colorado
- Larry Blackstone, RB, Fairmont St. 13
- 14 Ray Carlson, LB, Hamline
- 15 Mike Leinert, RB, Texas Tech
- 16 David Morrison, DB, SW Texas
- 17 Steve Berry, E, Catawba

1969

- Art Thoms, DL, Syracuse 1
- George Buehler, OL, Stanford
- Lloyd Edwards, TE, San Diego St. 3
- Ruby Jackson, DL, New Mexico St.
- Ken Newfield, RB, LSU
- Jackie Allen, DB, Baylor
- 7 Finnis Taylor, DB, Prairie View
- 9 Drew Buie, WR, Catawba
- 11 Harold Rice, LB, Tennessee A&I
- Al Goddard, DB, J.C. Smith 12
- 13 Dave Husted, LB, Wabash
- 14 Harold Busby, WR, UCLA
- 15 Alvin Presnell, RB, Alabama A&M
- 16 Junior Davis, LB, Alabama
- 17 Billy Austin, G, Arkansas AM&N
- 1970

Raymond Chester, TE, Morgan St.

- 2 Ted Kov. RB. Texas
- Gerald Irons, LB, Maryland State
- Tony Cline, LB, Miami 4
- Art Laster, T, Maryland State 5
- Alvin Wyatt, DB, Bethune-Cookman 6
- 7 Steve Svitak, LB, Boise State
- 8 Mike Wynn, DE, Nebraska
- 9 Ike Hill, DB, Catawba
- 10 Gordon Bosserman, T, UCLA
- 11 Emery Hicks, LB, Kansas
- Jerry DeLoach, G, U.C. Davis 12
- Don Highsmith, RB, Michigan St.

- 15 Fred Moore, DB, Washington
- Tim Roth, C. South Dakota State
- Eric Stolberg, WR, Indiana

1971

- Jack Tatum, DB, Ohio State
- Warren Koegel, C, Penn State
- Phil Villapiano, LB, Bowling Green
- 4 Clarence Davis, RB, USC
- Bob Moore, TE, Stanford
- 6 Greg Slough, LB, USC
- 7 Don Martin, DB, Yale
- Dave Garnett, RB, Pittsburgh
- 10A Bill West, DB, Tennessee State
- Tim Oesterling, DT, UCLA
- 12 Horace Jones, DE, Louisville
- Mick Natzel, DB, Central Michigan
- 14 Tom Gipson, DT, North Texas State
- Andy Giles, LB, William & Mary 15
- 16 Tony Stawarz, DB, Miami
- 17 Chuck Hill, WR, Sam Houston St.

1972

- 1
- Kelvin Korver, DT, NW Iowa
- John Vella, T, USC
- 3 Mel Lunsford, DE, Central St.
- Cliff Branch, WR, Colorado
- Dave Dalby, C, UCLA
- 6 Dan Medlin, DT, North Carolina St.
- Skip Thomas, DB, USC
- Dennis Pete. DB. San Francisco St.
- 8 Jackie Brown, RB, Stanford
- Phil Price, DB, Idaho State Joe Carroll, LB, Pittsburgh 11
- 13 Ted Covington, WR, San Fernando St.

Willie Wright, WR, No.Carolina A&T

- 15A Charles Hester, RB, Central St.
- 15B Dave Snesrud, LB, Hamline
- 16
- Ray Guy, P, Southern Mississippi 1
- Monte Johnson, LB, Nebraska 2
- Perry Smith, DB, Colorado State
- Joe Wylie, WR, Oklahoma
- 5A Louis Neal, WR, Prairie View
- Ron Mikalojczyk, T, Tampa
- 6 Brent Myers, T, Purdue
- Mike Rae, QB, USC 8
- 9 Steve Sweeney, WR, California
- 10 Leo Allen, WR, Tuskegee
- 11 Jerry List, RB, Nebraska
- 14 Bruce Polen, DB, William Penn
- 15 David Leffers, G, Vanderbilt
- 16 Jerry Gadlin, WR, Wyoming
- 17 Mike Ryan, C, USC

1974

- Henry Lawrence, T, Florida A&M
- Dave Casper, TE, Notre Dame
- Mark van Eeghen, RB, Colgate
- Morris Bradshaw, WR, Ohio State
- Pete Wessel . DB. Northwestern 5
- James McAlister, RB, UCLA
- 6
- Rod Garcia, K. Stanford
- 9 Kenith Pope, DB, Oklahoma 10 Chris Arnold, DB, Virginia State
- Harold Hart, RB, Texas Southern 11
- Noe Gonzalez, RB, SW Texas St. 12
- 13 Mike Dennery, LB, So. Mississippi
- Don Willingham, RB, Wisc.-Milwaukee 15 Greg Mathis, DB, Idaho State
- 16 Delario Robinson, WR, Kansas
- 17 James Morris, DT, Missouri Valley

1975

14

- Neal Colzie, DB, Ohio State 1
- 2 Charles Phillips, DB, USC
- 3 Louis Carter, RB, Maryland
- 5 David Humm, QB, Nebraska
- James Daniels, DB, Texas A&M 7
- 9 Harry Knight, QB, Richmond
- Steve Sylvester, G, Notre Dame 10
- 12 Jack Magee, C, Boston College
- Tom Doyle, DB, Yale 15 Paul Careathers, RB, Tennessee

1976

- 2A Charles Philyaw, DE, Texas Southern
- 2B Jeb Blount, QB, Tulsa
- 3 Rik Bonness, LB, Nebraska
- 4 Herb McMath. DE. Morningside
- Fred Steinfort, K, Boston College 5
- 7 Clarence Chapman, WR, E.Michigan
- Jerome Dove, DB, Colorado State
- Terry Kunz, RB, Colorado
- Dwight Lewis, DB, Purdue 10 11 Rick Jennings, RB, Maryland
- Cedric Brown, DB. Kent State 12
- 13A Craig Crnick, DE, Idaho
- 13B Mark Young, G, Washington State Calvin Young, RB, Fresno State
- Carl Hargrave, DB, Upper Iowa 15
- 16 Doug Hogan, DB, USC
- Buddy Tate, DB, Tulsa

17B Nate Beasley, RB, Delaware

- 1977
- 2A Mike Davis, DB, Colorado
- 2B Ted McKnight, RB, Minnesota-Duluth 4 Mickey Marvin, G. Tennessee
- 5A Lester Haves, DB, Texas A&M
- Jeff Barnes, LB, California 7 Rich Martini, WR, Cal-Davis
- Terry Robiskie, RB, LSU
- Rod Martin, LB, USC 12B Rolf Benirschke, K, Cal-Davis

1978

- 2 Dave Browning, DE, Washington
- 3A Derrick Jensen, RB, Texas-Arlington
- 3B Lindsey Mason, T, Kansas
- 4A Maurice Harvey, DB, Ball State 4B Joe Stewart, WR, Missouri

- Derrick Ramsey, TE, Kentucky
- Tom Davis, C, Nebraska
- Mike Levenseller, WR, Washington St.
- 7A Arthur Whittington, RB, SMU
- Earl Inmon. LB. Bethune-Cookman
- 8 Mark Nickols, LB, Colorado State
- Dean Jones, WR, Fresno State
- Bob Glazebrook, DB, Fresno State
- 12 Joe Conron, WR, Pacific

1979

- Willie Jones, DE, Florida State
- Ira Matthews, KR, Wisconsin
- Henry Williams, DB, San Diego State
- Jack Matia, T, Drake
- Robert Hawkins, RB, Kentucky
- Jim Rourke, T, Boston College
- 10 Ricky Smith, DB, Tulane
- 11 Bruce Davis, T, UCLA
- Dirk Abernathy, DB, Bowling Green Reggie Kinlaw, DT, Oklahoma

1980

- 1 Marc Wilson, QB, BYU
- Matt Millen, LB, Penn State Kenny Lewis, RB, Virginia Tech
- John Adams, LB, LSU
- William Bowens, LB, North Carolina
- Kenny Hill, DB, Yale 10 Walter Carter, DT, Florida State
- 11 Mike Massey, LB, Arkansas

Malcolm Barnwell, WR, Virginia Union

12 Calvin Muhammad, WR, Tx. Southern

7

- 1981
- 1A Ted Watts, CB, Texas Tech
- Curt Marsh, T, Washington Howie Long, DT, Villanova
- Johnny Robinson, DT. Louisiana Tech
- James Davis, CB, Southern 9 Curt Mohl, T, UCLA
- 10 Frank Hawkins, RB, Nevada-Reno Chester Willis, RB, Auburn

12 Phil Nelson, TE. Delaware

- 1982
 - Marcus Allen, RB, USC
- Jack Squirek, LB, Illinois
- Jim Romano, C, Penn. State Vann McElroy, S, Baylor 3
- 4 Ed Muransky, T, Michigan 5 Ed Jackson, LB, Louisiana Tech
- Jeff Jackson, DE, Toledo 10 Rich D'Amico, LB, Penn State
- 11 Willie Turner, WR, LSU

Tony Caldwell, LB, Washington

Randy Smith, WR, East Texas State

- 1983
- Don Mosebar, T, USC 2 Bill Pickel, DT, Rutgers
- Greg Townsend, DE, TCU
- Dokie Williams, WR, UCLA Jeff McCall, RB, Clemson
- Mike Dotterer, RB, Stanford

268 OAKLAND RAIDERS

- John Riley, K, Auburn 14

 - 5

 - 11 James Poston, DT, South Carolina
 - 13

 - Mike Siani, WR, Villanova

 - 9 Dave Bigler, RB, Morningside
 - Kent Gaydos, TE, Florida State 12
 - Dennis Cambal, RB, William & Marv

 - 1973

 - 7 Gary Weaver, LB. Fresno State

 - 12 James Krapf, LB, Alabama

- 10 Mervyn Fernandez, WR, San Jose St.
- 11 Scott Lindquist, QB, No. Arizona

1984

- 2 Sean Jones, DT. Northwestern
- 3 Joe McCall, RB, Pittsburgh
- Andy Parker, TE, Utah 5
- Stacey Toran, S, Notre Dame 6
- 7 Mitch Willis, DE, SMU
- Sam Seale, WR, Western State 8
- 11 Gardner Williams, CB, St. Mary's
- 12 Randy Essington, QB, Colorado

1985

- Jessie Hester, WR, Florida State
- Tim Moffett, WR, Mississippi
- Stefon Adams, DB, East Carolina
- 4 Jamie Kimmel, LB, Syracuse
- 5 Dan Reeder, RB, Delaware
- 6 Rusty Hilger, QB, Oklahoma State
- Kevin Belcher, T, Wisconsin
- Mark Pattison, WR, Washington
- Bret Clark, DB, Nebraska
- 7D Nick Haden, C, Penn State
- 8 Leonard Wingate, DT, So. Carolina St.
- Chris Sydnor, DB, Penn State 9
- 10A Reggie McKenzie, LB, Tennessee
- Albert Myres, DB, Tulsa
- Steve Strachan, RB, Boston College
- Raymond Polk, DB, Oklahoma St. 12

1986

- Bob Buczkowski, DE, Pittsburgh
- 3 Brad Cochran, CB, Michigan
- Mike Wise, DE, U.C. Davis
- Vance Mueller, RB, Occidental
- Napoleon McCallum, RB, Navy
- 6 Doug Marrone, T, Syracuse
- 7 Bill Lewis, C. Nebraska
- 8 Joe Mauntel, LB, Eastern Kentucky
- 9 Zeph Lee, RB, USC
- 10 Jeff Reinke, DE, Mankato State
- Randall Webster, LB, SW Oklahoma St 11
- 12 Larry Shephard, WR, Houston

1987

- John Clay, T, Missouri
- 2 Bruce Wilkerson, T, Tennessee
- Steve Smith, RB, Penn State 3
- Steve Beuerlein, QB, Notre Dame 4
- 7 Bo Jackson, RB, Auburn
- 9 Scott Eccles, TE, E, New Mexico
- 10A Rob Harrison, RB, Sacramento St.
- John Gesek, G. Sacramento St. 10B
- 10C Jim Ellis, LB, Boise State
- Chris McLemore, RB, Arizona
- 11B Mario Perry, TE, Mississippi

1988

- 1A Tim Brown, WR, Notre Dame
- Terry McDaniel, CB, Tennessee
- Scott Davis, DE, Illinois
- 4 Tim Rother, DT. Nebraska
- 5 Dennis Price, CB, UCLA
- 6 Erwin Grabisna, LB, Case W. Reserve
- Derrick Crudup, DB, Oklahoma

- Mike Alexander, WR, Penn State 8
- Reggie Ware, RB, Auburn
- Scott Tabor, P. California
- 10 Newt Harrell, G. West Texas State
- David Weber, QB, Carroll College 11
- 12 Greg Kunkel, G, Kentucky

1989

- 2 Steve Wisniewski, G, Penn State
- Jeff Francis, QB, Tennessee
- Doug Lloyd, RB, North Dakota St.
- Derrick Gainer, RB, Florida A&M
- Gary Gooden, WR. Indiana
- 10 Charles Jackson, DT, Jackson St.

1990

- Anthony Smith, DE, Arizona
- Aaron Wallace, LB, Texas A&M 2
- Torin Dorn, CB, North Carolina 4
- 6 Marcus Wilson, RB, Virginia
- 7 Garry Lewis, CB, Alcorn State A.J. Jimerson, LB, Norfolk State
- 9 Leon Perry, RB, Oklahoma
- Ron Lewis, WR, Jackson State Myron Jones, RB, Fresno State
- Major Harris, QB ,West Virginia
- 12B Demetruis Davis, TE, Nevada-Reno

1991

- Todd Marinovich, QB, USC
- 2 Nick Bell. RB. Iowa
- Raghib Ismail, WR, Notre Dame
- Nolan Harrison, DT. Indiana 6
- Brian Jones, LB, Texas
- 8B Todd Woulard, LB, Alabama A&M
- 9 Tahaun Lewis, CB, Nebraska
- 10 Andrew Glover, TE, Grambling
- 12 Dennis Johnson, CB. Winston-Salem

1992

- Chester McGlockton, DT, Clemson
- 2 Greg Skrepenak, T. Michigan
- Derrick Hoskins, S, So. Mississippi
- 6 Tony Rowell, C, Florida
- Curtis Cotton, S, Nebraska 7A
- 7B Kevin Smith, RB, UCLA
- 10 Alberto White, LB, Texas Southern
- 12 Tom Roth, G, Southern Illinois

1993

- Patrick Bates, S, Texas A&M
- Billy Joe Hobert, QB, Washington
- James Trapp, CB, Clemson
- Olanda Truitt, WR, Mississippi St. 5
- 7 Greg Biekert, LB, Colorado
- Greg Robinson, RB, NE Louisiana 8

1994

- 1 Rob Fredrickson, LB, Michigan St.
- James Folston, DE, NE Louisiana 2
- Calvin Jones, RB, Nebraska 3
- Roosevelt Patterson, G, Alabama 5

Austin Robbins, DT, North Carolina

Rob Holmberg, LB, Penn State

1995

- Napoleon Kaufman, RB, Washington
- Barret Robbins, C. TCU
- Joe Aska, RB, Central State
- Mike Morton, LB, North Carolina 4
- 5A Matt Dyson, LB, Michigan
- 5B Jeff Kysar, T, Arizona State
- 6 Eli Herring, T, Brigham Young

1996

- Rickey Dudley, TE, Ohio State
- Lance Johnstone, DE, Temple
- La'Roi Glover, DT, San Diego State
- Tim Hall, RB, Robert Morris 6
- 7A Sedric Clark, LB, Tulsa
- 7B Darius Smith. C. Sam Houston St.
- 7C Joey Wylie, G, Stephen F. Austin

1997

- 1 Darrell Russell, DT, USC
- 3A Adam Treu, G. Nebraska
- 3B Tim Kohn, G, Iowa State
- Chad Levitt. RB. Cornell
- 6A Calvin Branch, CB, Colorado St. 6B Grady Jackson, DT, Knoxville

1998

- 1A Charles Woodson, CB, Michigan
- 1B Mo Collins, T. Florida
- Leon Bender, DT, Washington St. 2
- Jon Ritchie, RB, Stanford 3
- Gennaro DiNapoli, G. Virginia Tech
- Jeremy Brigham, TE, Washington
- 5B Travian Smith, LB, Oklahoma
- 7A Vince Amey, DE, Arizona State 7B David Sanders, DE, Arkansas

1999

- Matt Stinchcomb, T, Georgia
- Tony Bryant, DE, Florida State Dameane Douglas, WR, California
- Eric Barton, LB, Maryland
- Rod Coleman, LB, East Carolina
- 6 Daren Yancey, DT, BYU 7 JoJuan Armour, LB, Miami (Ohio)

- 2000
- 1 Sebastian Janikowski, K. Florida State Jerry Porter, WR, West Virginia
- Junior Ioane, DT, Arizona State
- Shane Lechler, P, Texas A&M 5
- Mondriel Fulcher, TE, Miami

7B Cliffton Black, S, SW Texas State 2001

- Derrick Gibson, S, Florida State Margues Tuiasosopo, QB, Washington
- DeLawrence Grant, DE, Oregon State

Ken-Yon Rambo, WR, Ohio State

- 5 Raymond Perryman, S, Northern Arizona Chris Cooper, DT, Nebraska-Omaha 6
- Derek Combs. RB. Ohio State

7B 2002

- 1A Phillip Buchanon, CB, Miami (Fla.)
- 1B Napoleon Harris, LB, Northwestern
- Langston Walker, OL, California

- Doug Jolley, TE, Brigham Young
- Kenyon Coleman, DE, UCLA
- Keyon Nash, S, Albany State (Ga.)
- Larry Ned, RB, San Diego State
- Ronald Curry, QB, North Carolina

2003

- Nnamdi Asomugha, CB, California
- Tyler Brayton, DE, Colorado
- 2 Teyo Johnson, TE, Stanford
- Sam Williams, DE, Fresno State
- Justin Fargas, RB, USC
- Shurron Pierson, DE, S. Florida
- Doug Gabriel, WR, Central Florida
- Dustin Rykert, T. Brigham Young
- Siddeeg Shabazz, S. New Mexico State
- 7B Ryan Hoag, WR, Gustavus Adolphus

2004

- 1 Robert Gallery, T. Iowa
- Jake Grove, C, Virginia Tech
- Stuart Schweigert, S. Purdue
- Carlos Francis, WR, Texas Tech
- Johnnie Morant, WR, Syracuse
- Shawn Johnson, DE, Delaware
- Cody Spencer, LB, North Texas Courtney Anderson, TE, San Jose State

7B Andre Sommersell, LB, Colorado State

- 2005
- Fabian Washington, CB, Nebraska Stanford Routt, CB. Houston
- Andrew Walter, QB, Arizona State

Anttaj Hawthorne, DT, Wisconsin

- Kirk Morrison, LB, San Diego State
- Ryan Riddle, LB, California

Pete McMahon, T. Iowa 6C

- 2006
- Michael Huff, DB, Texas
- Thomas Howard, LB, UTEP
- Paul McQuistan, OL, Weber State
- 4 Darnell Bing, LB, USC Kevin Boothe, OL, Cornell
- Chris Morris, OL, Michigan State

Kevin McMahan, WR, Maine 7B

- 2007
- JaMarcus Russell, QB,LSU
- Zach Miller, TE, Arizona State Quentin Moses, DE, Georgia
- Mario Henderson, T, Florida State
- Johnnie Lee Higgins, WR, UTEP Michael Bush, RB, Louisville
- John Bowie, CB, Cincinnati
- Jay Richardson, DE, Ohio State Eric Frampton, S, Washington State
- Oren O'Neal, RB, Arkansas State 7 Jonathan Holland, WR. Louisiana Tech

2008

- Darren NcFadden, RB, Arkansas
- Tyvon Branch, DB, Connecticut Arman Shields, WR, Richmond
- Trevor Scott, DE, Buffalo
- Chaz Schilens, WR, San Diego State

270 OAKLAND RAIDERS

RAIDERS HISTORICAL HIGHLIGHTS

1959

August 14—First organizational meeting held under leadership of league founder Lamar Hunt. August 22—American Football League chosen as official name. November 22—First draft meeting held, with first round choices composed of: Boston—Gerhard Schwedes; Buffalo—Richie Lucas; Dallas—Don Meredith; Denver—Roger LeClerc; Houston—Billy Cannon; Los Angeles—Monty Stickles; Minneapolis—Dale Hackbart; New York—George Izo. November 23—Cooperative television plan adopted by AFL. November 30—Joe Foss named league commissioner.

1960

January 26—Lamar Hunt of the Dallas Texans named first AFL president. January 27—First 14-game home-and-away schedule adopted. January 30—Oakland group awarded former Minneapolis franchise. February 9—Eddie Erdelatz appointed as first head coach of Raiders. March 3—Special draft plan adopted to stock Oakland club. June 9—AFL signs five-year contract with ABC for network televising of games. July 30—First pre-season game held: Boston defeats Buffalo, 28-7, before 16,000 at Buffalo. September 9—First league game held: Denver defeats Boston, 13-10, before 21,597 at Boston. September 11—Raiders open at home, losing to Houston, 37-22. December 6—AFL establishes Player Benefit Fund.

1961

January 1—First AFL championship game held: Houston defeats Los Angeles, 24-16, before 32,183. **January 17**—E.W. McGah named president of Raiders as partnership reorganized.

1962

January 7—First AFL All-Star Game held: West defeats East, 47-27, before 20,973 at San Diego. **June 27**—Special draft of veteran players established to assist Oakland and Denver.

1963

January 15—Al Davis named head coach and general manager of Raiders. February 8—Dallas Texans announce move of franchise to Kansas City, becoming the Chiefs. March 28—New York Titans sold to group headed by David (Sonny) Werblin. Club becomes the Jets. May 11—AFL allowed Oakland and New York to select players from other franchises to provide more competitive balance. December 22—Raiders down Houston, 52-49, to finish one game out of playoffs with 10-4-0 record, first winning season in club history.

1964

January 17—AFL owners vote to recognize AFL Players' Association, formed just three days earlier. **January 29**—AFL and NBC sign a five-year, \$36-million television contract to begin with 1965 season. **June 1**— AFL announces establishment of pension and hospitalization plans.

1965

February 1—Construction started on 54,000-seat Oakland Coliseum, completion date set for Aug. 25, 1966. **August 16**—AFL awards expansion franchise for 1966 to Miami.

1966

April 8—Al Davis, general manager and head coach of Oakland Raiders, is named second Commissioner of American Football League, succeeding Joe Foss. June 8—American Football League and National Football League agree to an alliance that includes common draft and Championship Game. July 25—Al Davis resigns as League Commissioner. Milt Woodard appointed President of the American Football League. Davis rejoins Raiders as Managing General Partner. September 18—Oakland Raiders open 54,000-seat Oakland-Alameda County Coliseum against Kansas City Chiefs.

1967

January 15—First World Championship Game played at Los Angeles. NFL champion Green Bay Packers pull away from AFL champion Kansas City in second half to win, 35-10. January 21—AFL All-Star Game held in Oakland. East posts first series win, 30-23. March 14-15—First AFL-NFL common draft held. May 24—Cincinnati awarded AFL expansion franchise. August-September—First preseason games between AFL and NFL held, including Sept. 3 meeting between Oakland Raiders and San Francisco 49ers. December 24—Raiders finish season with 13-1 mark, best record in AFL history. December 31—Raiders rout Houston, 40-7, to win AFL Championship.

1968

January 14—Super Bowl II: Green Bay pulled away from AFL champions, the Oakland Raiders, to win 33-14. **November 17**—"Heidi" becomes part of sports vocabulary when final minutes of Raiders 43-32 comeback win over New York were cut off to permit television special to begin on time. Viewers were unaware that Raiders scored two late touchdowns to win. **December 22**—Raiders wallop visiting Kansas City, 41-6, to capture Western Division Playoff. **December 29**—Raiders fall to New York Jets, 27-23, in AFL Championship Game at Shea Stadium before 62,627.

1969

February 4—John Madden appointed Raiders head coach to replace John Rauch, who left to go with Buffalo Bills. May 10—Pro football realignment finds Cleveland Browns, Baltimore Colts and Pittsburgh Steelers moving to American League (Conference) in 1970. Colts join Boston, Buffalo, Miami and New York in one division. Browns and Steelers join Houston and Cincinnati in another and Kansas City, Denver, San Diego and Oakland remain together in third division. June 1—Veteran AFL player personnel director and administrator Al LoCasale named Executive Assistant for the Raiders. June 26—ABC acquires rights to televise NFL regular season Monday night games. October 19—Raiders quarterback Daryle Lamonica sets pro record with six touchdown passes in first half to direct a 50-21 win over Buffalo. October 26—Raiders defeat San Diego, 24-12, to equal AFL record of unbeaten games at 15. December 13—Raiders beat Kansas City, 10-6, in regular season finale and win record-tying third straight AFL Western Division title. December 21—Raiders win playoff, set club scoring mark in 56-7 win over Houston.

1970

January 4—Raiders bow to Kansas City, 17-7, in AFL Championship Game before record Oakland Coliseum crowd of 54,544. **March 16-21**—Pro football owners meet in Honolulu. Uniform rules adopted, including discarding of AFL's two-point conversion option in favor of the one-point kick, acceptance of the NFL game ball and use of players' names on the back of team jerseys. **December 12**—Raiders become first AFC club ever to capture four consecutive Western Division crowns with a 20-6 tri-

umph over the Kansas City Chiefs. **December 27**—Raiders win third straight playoff by defeating AFC Eastern Conference runner-up Miami Dolphins, 21-14, at the Oakland Coliseum.

1971

January 3—Baltimore Colts defeat Raiders, 27-17, in American Football Conference title game at Baltimore's Memorial Stadium. **September 26**—Raiders commence nine-week unbeaten string by blanking Chargers, 34-0, in San Diego. **December 12**—Field goal with 1:34 left provides Kansas City Chiefs 16-14 victory over visiting Raiders to end Oakland string of four division titles.

1972

March 20-24—Owners move the in-bounds markers in to 23 yards, 21 inches from each sideline. Former location was 20 yards in from sideline. December 3—Raiders return to glory by capturing fifth AFC Western Division title in six seasons with a 21-19 victory against the Chargers in San Diego. December 17—Raiders boast winningest record of 1963-72 10-year period (94-36-10) with 10-3-1 finish. December 23—Controversial pass deflection on fourth down in final 22 seconds provides Pittsburgh with a 13-7 playoff decision over Raiders, who had taken 7-6 lead with 1:13 left to play.

1973

September 23—Largest Bay Area crowd to attend a pro game (74,121) fills California Memorial Stadium as Raiders stun Super Bowl Champion Miami, 12-7, on four George Blanda field goals. Dolphin win streak stopped at 18. **December 16**—Raiders down Denver Broncos, 21-17, to capture third consecutive AFC Western Division title and sixth in seven seasons. **December 22**—Oakland returns to AFC Championship Game with 33-14 playoff triumph against Pittsburgh. **December 30**—Miami wins third consecutive AFC title, topping Raiders, 27-10.

1974

April 25—Rule changes, culminating three years of study, are announced at NFL Owners' meeting in New York. Preseason and regular season games tied after regulation time will be allotted a single 15 minute or sudden death overtime. Goal posts moved to the end line, kickoffs are from the 35-yard line, missed field goals are returned to line of scrimmage or 20-yard line, whichever is farther from goal line; and members of a team kicking from scrimmage (punt or field goal) cannot cross line of scrimmage until ball is kicked. Offensive holding penalty, illegal use of hands and tripping infractions occurring in area of line of scrimmage and three yards beyond are reduced from 15 to 10 yards. Wide receivers blocking back toward the ball three yards from line of scrimmage cannot block below the waist. September 22—Raiders begin nine-game winning streak with 27-7 victory over rival Kansas City. November 18—Oakland captures seventh AFC Western Division title after only 10 regular season games as Kansas City topples Denver in Monday night clash following Raiders 17-10 Sunday victory over San Diego. **December 14**—Raiders complete 1974 campaign with 27-23 victory over Dallas and best won-loss record in NFL (12-2). **Decem**ber 21—Miami's fourth consecutive Super Bowl appearance bid is ended as Raiders defeat the World Champions, 28-26, at the Oakland Coliseum in AFC Playoffs. December 29—Pittsburgh defeats Oakland, 24-13, and advances to Super Bowl.

1975

February 7—Long Island Athletic Club selects Al Davis as NFL Executive of the Year. **March 17**—Pro football owners meet in Honolulu. Rule changes include: Penalties for having an illegal player downfield and offensive pass interference are reduced from 15 to 10 yards. **September 3**—Jim Otto, last original Raider, retires after 15 years as the Raiders' starting center. **September 22**—Raiders snap Miami's 31-game Orange Bowl winning streak with a 31-21 Monday night victory. **November 3**—Raiders become pro football's all-time winningest team since 1960 with a victory over New Orleans to up its all-time record to 129-77-11, a winning percentage of .626. **November 23**—Raiders go into overtime for the first time in history, defeating the Washington Redskins, 26-23, at 7:13 of the extra period. **November 30**—Raiders clinch eighth AFC Western Division title in past nine seasons with a 37-34 overtime victory over Atlanta. **December 21**—George Blanda's second of four extra-point kicks against Kansas City made the 26-year veteran the first player in pro football history to score 2,000 points. **December 28**—Raiders advance to AFC title game with 31-28 win over Cincinnati at home.

1976

January 4—Raiders bow 16-10 at Pittsburgh in AFC Championship Game. March 15—Pro football owners meet in Coronado, Calif. Rule changes adopted include: Official coin toss moved to three minutes before kickoff; two 30-second time clocks will be placed in each end zone so fans can see how long it takes offense to put ball in play. March 30—Tampa Bay Buccaneers and Seattle Seahawks complete their selection of veteran players in NFL Expansion draft. Raiders losing Bob Moore, Harold Hart and Louis Carter. November 21—Raiders clinch ninth Western Division Championship in 10 years with 26-7 win over the Eagles in Philadelphia. December 12—With 24-0 victory over San Diego, Raiders conclude league season with 13-1 record, the best in pro football. December 18—Raiders defeat New England, 24-21, in AFC Playoff to advance to Conference Championship. December 26—Raiders win AFC Championship with impressive 24-7 win over Pittsburgh at home.

1977

January 9—Raiders defeat the Minnesota Vikings, 32-14, in Super Bowl XI at the Rose Bowl in Pasadena before a record crowd of 103,424, plus a world-wide television audience of over 130 million. January 10—Over 20,000 fans turn out at the Coliseum to greet World Champions on their return to Oakland. January 29—Raider Head Coach John Madden named the Washington Touchdown Club's Coach of the Year. March 5—Al Davis, Raiders managing general partner, named NFL Executive of the Year. March 29-At NFL meetings in Phoenix, owners vote to go to four preseason, 16 regular season game schedule in 1978; Seattle assigned to the AFC Western Division. June 8—Raiders players and staff receive World Championship rings. October 9—Raiders down Cleveland, 26-10, to win 17th consecutive game, a record topped only twice in 58 years of NFL play. December 11—Raiders clinch 10th playoff appearance in 11 years with 35-13 win over Minnesota in Coliseum. December 18—Raiders beat Kansas City, 21-20, to become first NFL team to win 150 league games since 1960. December 24—Raiders defeat Colts at Baltimore, 37-31, in second overtime period to win AFC Playoff and advance to Conference Championship. At 75 minutes and 43 seconds, this game was longest in Raider history and third longest played in NFL to date.

1978

January 1—Raiders lose, 20-17, at Denver in AFC Championship Game. March 13—NFL owners meet in Palm Springs. Rule changes adopted include: liberalized pass protection blocking, elimination of defenders bumping eligible pass receivers more than five yards downfield and the addition of a seventh game official. June 7—NFL owners vote to increase active rosters to 45 players. October 1—Raiders record in overtime games goes to 4-0 with 25-19 fifth-quarter win over Bears in Chicago. No-

vember 5—John Madden becomes 13th coach in NFL history to win 100 games as Oakland wins in Kansas City, 20-10. **December 17**—Raiders beat Minnesota Vikings in Coliseum, 27-20, to wrap up 14th consecutive winning season.

1979

January 4—John Madden retires from football coaching after 12 years with Raiders — two as linebackers coach and 10 as head coach. February 8—Tom Flores named as head coach of the Oakland Raiders by Managing General Partner Al Davis. March 12—NFL owners meet in Honolulu. Rule changes adopted include: eliminating blocking below the waist on punt and kickoff returns, officials instructed to blow the play dead as soon as the quarterback is in the grasp of any tackler. Active roster for 1979 will be 45 players. May 11—Pete Banaszak retires after 13 seasons at running back for the Raiders. July 1—Cornerback Willie Brown retires after 12 seasons with Raiders and 16 seasons in the league. July 9—Raiders close season ticket sales at an all-time high of 51,825. July 28—Raiders play in Pro Football Hall of Fame Game for first time in Canton, Ohio, defeating Dallas, 20-13. September 2—New Head Coach Tom Flores gets his first league win as Raiders down the Rams, 24-17, at L.A. Coliseum. October 14—Raiders score 50 points for fifth time in team history, defeating Atlanta, 50-19. December 3—Raiders run Monday Night record to 13-1-1 with great comeback win against Saints in New Orleans, 42-35. December 9—Win over Cleveland, 19-14, earns Raiders 15th straight winning season, tying all-time NFL record set 35 years prior by Chicago. December 16—Raiders complete 1979 season having scored in 198 consecutive games.

1980

April 29—Raiders select BYU quarterback Marc Wilson, nation's leading passer, in first round of college player draft. August 2—Original Raider Jim Otto, starting center for 210 consecutive league games from 1960 through 1974, is inducted into Pro Football Hall of Fame in Canton, Ohio. September 7—Raiders open 21st season with 27-14 win over Chiefs in Kansas City. December 1—Raiders become first team in NFL history to earn 16 consecutive winning seasons. The 9-3 win over Denver runs Monday Night Football record to 16-1-1, best record in NFL. December 21—With a 33-17 victory over the N.Y. Giants, the Raiders concluded the league season with an 11-5 record, tied for first place in AFC West and entered the playoffs for the 11th time since 1967. Raiders now have scored in 214 consecutive league games. December 28—Raiders defeat Houston, 27-7, in AFC Wild Card Playoff.

1981

January 4—Raiders defeat Cleveland, 14-12, in AFC Playoff Game played in sub-zero weather to advance to Conference Championship. January 11—Raiders win AFC Championship against Chargers in San Diego, 34-27. January 25—Raiders win World Championship of Professional Football for second time in five years by downing Philadelphia Eagles, 27-10, in Super Bowl XV at the Superdome in New Orleans before a crowd of 75,500, plus a world-wide television audience of over 125 million. March 15—NFL owners meet in Hawaii. Rule changes adopted include prohibition against use of adhesive or slippery substances on the body, equipment or uniform of any player. April 28—With two first round draft choices for first time in club history, Raiders select Texas Tech defensive back Ted Watts and University of Washington offensive tackle Curt Marsh. August 1—Raider quarterback and place kicker George Blanda, leading scorer in both NFL and Raider history, is inducted into Pro Football Hall of Fame in Canton, Ohio. August 2—Raiders players and staff receive World Championship rings in ceremony at Kaiser Center. September 20—Raiders score in 217th consecutive game, downing Seattle, 20-10. December 7—Raiders down Pittsburgh, 30-27, to run Monday Night Football record to 18-1-1.

1982

April 27—Raiders select USC running back Marcus Allen, 1981 Heisman Trophy winner, in first round of draft. May 7—U.S. Federal District Court Jury unanimously finds for the Raiders and against the NFL on both the antitrust count and bad faith charges setting up court order to prevent Raiders from being illegally stopped from moving to Los Angeles. August 29—Los Angeles Raiders play first home preseason game in the L.A. Coliseum downing the Green Bay Packers, 24-3. September 12—Raiders open 23rd season with 23-17 win over defending Super Bowl Champion 49ers in San Francisco. November 22—After 57-day strike by NFL players, season resumes and Los Angeles Raiders finally play their first home league game, overcoming a 24-point deficit to defeat the San Diego Chargers, 28-24. December 12—Raiders down Chiefs in final seconds in Kansas City, 21-16, to clinch 17th winning season in last 18 years and earn 200th league win in club's history. December 18—Raiders record first million-dollar home league game gate in NFL history while downing the Rams, 37-31.

1983

January 2—In game added to original schedule as part of strike settlement, Raiders beat Chargers in San Diego, 41-34, to finish shortened 1982 league season with a league-best 8-1-0 record. Raiders win 10th Division Championship since 1967 and enter playoffs for the 12th time. January 8—Raiders triumph, 27-10, over Cleveland Browns in Coliseum in first round of playoffs and record 16th postseason game win since 1967. January 15—Record playoff gate established as 90,688 tickets issued for Raiders Coliseum playoff game against the Jets, won by New York, 17-14. Only 651 no-shows as home crowd of 90,037 is top non-Super Bowl attendance in recent years of NFL play. April 13—Federal District Court jury awards Los Angeles Raiders almost \$35,000,000 in compensatory damages from NFL for anti-trust and bad faith violations. Los Angeles Memorial Coliseum awarded nearly \$15 million in damages in same decision. April 26—Raiders select USC offensive tackle Don Mosebar in first round of college draft. May 5—Raiders hold their first workouts at new Los Angeles area facility in El Segundo during off-season rookie camp. May 19—Raider veterans have initial opportunity to utilize team's new facilities at first mini-camp held in Los Angeles. May 31-50,000 watt KRLA Radio becomes the flagship station of the expanding Raider Radio Network for 1983-85. July 15—Raiders open 1983 training camp at El Rancho Motel complex in Santa Rosa. July 22—California State Superior Court upholds the Raiders move to Los Angeles by ruling against City of Oakland and for the Raiders in Eminent Domain case heard in Monterey County. Court rules City does not have the right to acquire the Raiders through condemnation. August 6-Raiders begin 24th season of play in preseason opener against San Francisco in the L.A. Coliseum. September 4—Raiders open 24th season with 20-10 victory over Bengals in Cincinnati. September 17—E.W. McGah, courageous Raider General Partner and the only remaining original partner, who added stability and credibility to the franchise for three decades, dies at age 84. September 19-With 27-14 win over Miami in Coliseum, Raiders raise Monday Night Football record to an incredible 20-2-1. November 13—Raiders down Bills in final seconds in Buffalo, 27-24, to clinch 18th winning season in last 19 years.

1984

January 1—Raiders triumph, 38-10, over Pittsburgh Steelers in AFC Playoff Game before AFC record playoff crowd (92,434 tickets issued). **January 8**—Raiders down Seattle Seahawks, 30-14, before largest championship game crowd in AFC history (92,335 tickets issued) to win 11th conference championship. **January 22**—Raiders win World Championship of Professional Football for third time in eight years by de-

feating Washington Redskins, 38-9, in Super Bowl XVIII at Tampa Stadium in Tampa, Florida before crowd of 72,290 and a world-wide radio and television audience of over 125 million. January 24—World Champion Raiders presented with key to City of Los Angeles in ceremony on steps of City Hall before record crowd for sports celebration. February 28—Federal Court of Appeals upholds unanimous jury verdict for Raiders reached earlier in Federal District Court on both the anti-trust count and the bad faith charges. May 26—Raiders players and staff receive World Championship rings in ceremony at Beverly Hilton Hotel. July 16—California State Superior Court again upholds Raiders move to Los Angeles by ruling against City of Oakland and for the Raiders in Eminent Domain case. July 28—Former cornerback Willie Brown becomes third Raider player inducted into Pro Football Hall of Fame in Canton, Ohio. September 2—Raiders open 25th anniversary season with 24-14 win over Oilers in Houston. September 16—Raiders down Chiefs in Kansas City, 22-20, to earn Tom Flores his 50th league win since becoming head coach in 1979. October 28—92,469 tickets issued for game against Denver in the Los Angeles Memorial Coliseum sets all-time Raider record. November 5-United States Supreme Court upholds Raider victory in antitrust case against the NFL by refusing to alter previous favorable decisions for the Raiders made by United States Federal Court of Appeals panel and United States Federal District Court jury. November 25—Raiders down Indianapolis Colts, 21-7, in Coliseum to clinch 19th winning season in last 20 years. December 9—Raiders assured of postseason playoff berth for 14th time in last 18 years. December 10—With 24-3 win over Detroit in Pontiac Silverdome, Raiders raise Monday Night Football record to an unparalleled 22-3-1. December 22—Raiders lose, 13-7, at Seattle in AFC Wild Card Playoff Game.

1985

January 27—Eight Raiders play with victorious AFC All-Stars who down NFC, 22-14, in Pro Bowl in Honolulu. April 9-Raiders enter into agreement to hold preseason training camps in Oxnard. April 30—Raiders select Florida State wide receiver Jessie Hester in first round of college draft. July 18—Raiders open first Southern California preseason training camp in Oxnard. August 3—Raiders host first Family Day in Southern California before club record 12,000 fans at Oxnard High. September 3—Largest crowd in Los Angeles Chamber of Commerce sports banquet history turns out to honor Raiders prior to opening of season. September 8—Raiders open 26th season in Coliseum with 31-0 shutout of N.Y. Jets before largest first home crowd in team history. September 22—92,487 tickets issued for home game against San Francisco in the Los Angeles Memorial Coliseum sets all-time Raider ticket record and new NFL league game gate record. November 15—California State Court of Appeals rules in favor of the Raiders in the Eminent Domain case initiated by the City of Oakland. Court determines that Oakland's "proposed exercise of eminent domain power would violate the commerce clause of the U.S. Constitution." December 1—Raiders defeat Falcons, 34-24, in Atlanta to clinch 20th winning season in last 21 years. December 15—Raiders earn playoff berth for 15th time in last 19 years and fourth time in their four seasons in Los Angeles by downing Seattle, 13-3, in Coliseum. Win assures Raiders of 13th Western Division Championship or co-championship. December 23-With 16-6 win over Rams in Anaheim, Raiders raise league's best Monday night record to 24-3-1. Victory gives Tom Flores his 70th league game win in seven years as Raiders head coach.

1986

January 5—Raiders lose to New England, 27-20, in AFC Playoff Game before NFL postseason high of 89,289 in Coliseum. **February 27**—California State Supreme

Court again upholds Raiders move to Los Angeles by refusing to alter previous favorable decision in State Court of Appeals for the Raiders and against City of Oakland in Eminent Domain case. April 29—Raiders select University of Pittsburgh defensive end Bob Buczkowski in first round of college draft. June 11—George Anderson, Raider head trainer since 1960, inducted into National Athletic Trainers' Association Hall of Fame. June 30—U.S. Supreme Court upholds Raiders move to Los Angeles by refusing to alter prior series of favorable decisions in California state courts for Raiders and against City of Oakland in Eminent Domain case. October 12—Raiders defeat Seattle, 14-10, to record 200th league victory against an AFC team. November 2—Raiders set all-time club single game record with 92,496 tickets issued for home game against Denver. November 16—Raiders down Cleveland, 27-14, to win 50th league game since relocation to Los Angeles in 1982.

1987

January 24—Former offensive guard Gene Upshaw becomes fourth Raider voted into Pro Football Hall of Fame, joining center Jim Otto, quarterback-kicker George Blanda and cornerback Willie Brown. April 28—Raiders select Missouri offensive tackle John Clay in first round of college draft. July 22—Raiders open new training camp headquarters at Radisson Hotel in Oxnard. August 8—Former Raider offensive guard Gene Upshaw inducted into Pro Football Hall of Fame in ceremony at Canton, Ohio, with presentation speech made by Raider Owner-Managing General Partner Al Davis. September 13—Raiders open 28th league season with 20-0 shutout victory against Packers in Green Bay. November 30—Raiders become first NFL team to win 250 league games since 1960 by defeating Seattle, 37-14. Win raises Raiders Monday Night Football record to league-best 25-5-1. December 27—Ticket count of 86,011 for Raiders home game against Chicago is tops in NFL for 1987.

1988

January 20—Tom Flores retires as Raiders head football coach after nine years and 91 wins including two World Championships. January 30—Former wide receiver Fred Biletnikoff becomes fifth Raider voted into Pro Football Hall of Fame. February 29—Mike Shanahan named as head coach of the Raiders. April 24—Raiders have three first round draft choices for first time in club history, select Notre Dame wide receiver Tim Brown, University of Tennessee cornerback Terry McDaniel and University of Illinois defensive end Scott Davis. July 30—Former Raider wide receiver Fred Biletnikoff inducted into Pro Football Hall of Fame in ceremony at Canton, Ohio with presentation speech made by Raider Owner-Managing General Partner Al Davis. September 26—Raiders defeat Broncos in overtime, 30-27, in Denver to run Monday Night Football record to 26-5-1. November 16—Raiders agree to settlement offer for damages from City of Oakland to complete victory in Eminent Domain case that began in 1980. December 18—Final game loss to Seahawks in Coliseum prevents Raiders from winning AFC Western Division title and being in playoffs.

1989

January 21—Former 15-year offensive tackle Art Shell becomes sixth Raider voted into Pro Football Hall of Fame, joining teammates center Jim Otto, quarterback-kicker George Blanda, cornerback Willie Brown, guard Gene Upshaw and wide receiver Fred Biletnikoff. March 4—Raiders agree to settlement offer for damages from National Football League to complete Federal Anti-Trust case won by Raiders over right to relocate. April 23—Raiders use second round choice obtained in draft-day trade with Dallas Cowboys to select Penn State guard Steve Wisniewski as Raiders top pick in 1989 college player draft. August 5—Former Raider offensive tackle Art Shell inducted into Pro Football Hall of Fame in ceremony in Canton, Ohio with presenta-

tion speech made by Raider Owner-Managing General Partner Al Davis. **October 3**—Art Shell named as head coach of Raiders, replacing Mike Shanahan who was released the previous day. **October 9**—Art Shell records first win as head coach with 14-7 victory over N.Y. Jets in Giants Stadium to run Monday Night Football record to 27-6-1. **December 3**— Raiders defeat Denver Broncos, 16-13, in overtime before 90,016, largest ticket count in NFL in 1989.

1990

January 27—Ted Hendricks, who wore the Silver and Black from 1975-83, becomes seventh Raider voted into Pro Football Hall of Fame. April 22—Raiders select Arizona defensive end Anthony Smith in first round of college draft. August 4—Ted Hendricks inducted into Pro Football Hall of Fame in ceremony in Canton, Ohio, with presentation speech made by Raider Owner Al Davis. August 5—Raiders play New Orleans Saints in historic Wembley Stadium in London in first Raider preseason game ever in a foreign country. September 9—Raiders open 31st season and ninth in Los Angeles with 14-9 win over Denver Broncos in the L.A. Memorial Coliseum for the Silver and Black's 150th home league game victory. December 10—Win over Detroit, 38-31, in Pontiac Silverdome earns Raiders their 275th league game victory — most by any NFL team since 1960. December 30—Win over San Diego Chargers, 17-12, in Coliseum earns Raiders their 14th AFC Division Championship and 16th season in the playoffs

1991

January 13—Raiders defeat Cincinnati Bengals, 20-10, to record 20th postseason victory. Coliseum ticket count of 92,488 is largest in NFL for the 1990 season. April 21—Raiders select University of Southern California quarterback Todd Marinovich in first round of college player draft. May 24—Raider Owner Al Davis presented first NFL Players Association Award of Excellence "for his contributions to the men who played the game." August 4—Raiders pay first visit to Japan to play preseason game against the Miami Dolphins. September 29—Raiders defeat San Francisco, 12-6, before 92,488 at Los Angeles Memorial Coliseum, top ticket count in NFL for 1991.

1992

January 25—Raiders owner-leader Al Davis voted into Pro Football Hall of Fame. February 2—Eight Raider players, as many as any other NFL team, play in Pro Bowl in Honolulu. April 26—Raiders select Clemson defensive lineman Chester McGlockton in first round of draft. August 1—Raiders Owner-Leader Al Davis inducted into Pro Football Hall of Fame in ceremony in Canton, Ohio, with presentation speech made by former Raiders head coach and now TV analyst John Madden. August 8—Los Angeles Raiders begin second decade of play since relocating from Oakland on the road with preseason game against the 49ers in San Francisco.

1993

February 7—Raider cornerback Terry McDaniel, who along with defensive lineman Howie Long represented the Raiders, scoops up fumble and returns it 27 yards for touchdown to lead AFC over NFC in Pro Bowl in Honolulu. February 17—Renovation begins on Los Angeles Memorial Coliseum to provide more "intimate" facility for Raiders and their fans. Stadium capacity will be reduced from NFL-high 92,488 to 67,800. April 25—Raiders select Texas A&M safety Patrick Bates in the first round of college player draft. September 5—Raiders play first game in renovated Coliseum, beating Minnesota Vikings, 24-7, in 1993 NFL league season opener.

1994

January 2—In front of a sellout crowd of 67,800 at the Coliseum, the Raiders over-

come a 17-point fourth quarter deficit to beat Denver, 33-30, in overtime to qualify for the playoffs for the 18th time. **January 9**—The Raiders, in front of another sellout at the Coliseum, beat Denver for the third time during the 1993 season in the AFC Wild Card Playoff, 42-24. **January 15**—The Raiders, playing in sub-zero temperatures in Buffalo, narrowly lose to the Bills, 29-23, falling one win short of the AFC Championship Game. **April 24**—The Raiders select Michigan State linebacker Rob Fredrickson in the first round of the 1994 college player draft. **July 31**—The Silver and Black travel overseas for their third American Bowl in five years to play in Barcelona, Spain against Denver. The game was played in Montjuic Stadium, the site of the opening and closing ceremonies of the 1992 Summer Olympics.

1995

February 2—Mike White becomes 10th head coach in 35-year history of the Raiders, replacing Art Shell. April 22—The Raiders select University of Washington running back Napoleon Kaufman in the first round of the 1995 draft. June 23—Letter of intent is signed between the Raiders and the Oakland Coliseum. August 7—Agreement is signed during ceremony held in locker room at Oakland-Alameda County Coliseum. Coliseum representatives declared a sold out stadium for 1995 and Board President George Vukasin stated that the Raiders will enjoy "sellouts" for decades to come. August 12—Raiders play first home preseason game after relocating to Oakland against St. Louis Rams at Oakland-Alameda County Coliseum. September 3—Raiders kick off their 23rd league season in Oakland with a 1995 home opener against defending AFC Champion San Diego Chargers.

1996

March 27—Raiders announce plans to hold summer training camp in Napa, Calif. with team being housed at the Napa Marriott Hotel and practices held on the grounds of the adjacent Redwood Middle School. April 20—The Raiders select Ohio State tight end Rickey Dudley in the first round of the 1996 draft. June 17—Raiders move into Alameda facility, just one mile from the team's old training facility on Doolittle Drive. "This is the final step in a tremendous process of relocating the organization. This state-of-the-art facility will provide the Raiders organization a positive, winning environment. When completed, this facility will be the finest in all of professional sports and will provide a solid base for years to come, as the true greatness of the Raiders is in its future." July 12—Raiders open training camp in Napa. July 27—Raiders open 1996 preseason vs. Cowboys in Dallas. September 1—Raiders open their 37th league season of pro football with inaugural league contest in Baltimore vs. Ravens. September 15—Raiders open 1996 home league schedule against Jacksonville in newly-renovated Oakland-Alameda County Coliseum.

1997

January 25—Former defensive back Mike Haynes becomes the ninth Raider voted into Pro Football Hall of Fame. January 30—Raiders name Joe Bugel — whose coaching career has spanned four decades — as head coach. Bugel, 56, becomes the 11th head coach in the organization's 37 years of professional football competition. Bugel is a veteran of over 30 years of coaching, including 21 in the NFL and the last two with the Silver and Black as the team's assistant head coach/offense. February 2—Three Raiders play in Pro Bowl in Honolulu: wide receiver Tim Brown, cornerback Terry McDaniel and defensive tackle Chester McGlockton. March 31—The Raiders moved up eight spots in the first round of the NFL Draft, acquiring the second overall selection in a trade with the New Orleans Saints. April 19—Raiders select USC defensive lineman Darrell Russell in the first round of the 1997 NFL Draft. May 8—The Silver and Black and Susquehanna Radio Corp. announce that Raider

games will be carried on "The Ticket," 1050 AM, the Bay Area's newest all-sports radio station. July 19—Raiders open second year of training camp in Napa. July 26—Former Raider cornerback Mike Haynes inducted into Pro Football Hall of Fame in ceremony in Canton, Ohio. August 31—Silver and Black open their 38th league season of pro football and 25th year as Oakland Raiders with inaugural league contest vs. the Tennessee Oilers in Memphis. September 8—Raiders open 1997 home league schedule on Monday Night against Kansas City Chiefs at the Oakland-Alameda County Coliseum. December 21—Tim Brown passed Pro Football Hall of Famer Fred Biletnikoff for the top spot on the Raiders all-time receiving list after catching a 20-yard pass from Jeff George in the first quarter of Raiders-Jacksonville contest. Biletnikoff, the Raiders receivers coach, had 589 career catches. Brown also set a Raiders record for receptions in a single game against Jacksonville with 14, breaking his own record of 12 on Nov. 19, 1995 against Dallas.

1008

January 22—Jon Gruden named as head coach of the Oakland Raiders. Gruden, 34, becomes the youngest head coach presently employed in the NFL and the third-youngest in the history of the Silver and Black. Raiders Owner Al Davis was 33 when he was named head coach and general manager in 1963 while John Madden was 32 when he was promoted to head coach in 1969. February 1—Three Raiders play in Pro Bowl: wide receiver Tim Brown, defensive tackle Chester McGlockton and guard Steve Wisniewski. April 19—Raiders select Michigan defensive back Charles Woodson with the fourth overall pick in the 1998 draft. Woodson is the first primarily defensive player to ever win the Heisman. The Raiders made a draft day trade to acquire Tampa Bay's first round pick and select Florida tackle Mo Collins. July 21—Raiders open training camp in Napa. August 8—Raiders open 1998 preseason in Dallas vs. Cowboys. September 6—Raiders open league season on the road with Sunday night contest in Kansas City against Chiefs. December 26—Raiders play regular season finale vs. their season opening opponent, Kansas City, this time at Network Associates Coliseum.

1999

February 7—Two Raider players — second-year defensive tackle Darrell Russell and rookie cornerback Charles Woodson — play in the NFC-AFC Pro Bowl in Honolulu. April 17—Raiders select University of Georgia offensive lineman Matt Stinchcomb in the first round of the NFL Draft. July 23—Raiders open training camp in Napa, Calif. August 7—Raiders open 1999 preseason in St. Louis vs. Rams. Former Raider running back Eric Dickerson is inducted into Pro Football Hall of Fame in ceremony in Canton, Ohio. September 12—Raiders open 40th regular season in Green Bay vs. Packers.

2000

February 6—Three Raider players, quarterback Rich Gannon, defensive tackle Darrell Russell and cornerback Charles Woodson, play in the NFC-AFC Pro Bowl in Honolulu. Another Raider, Tim Brown, was voted to his eighth Pro Bowl (which ties a Raiders record) but did not play. April 15—Raiders select Florida State placekicker Sebastian Janikowski in the first round of the NFL Draft. July 21—Raiders open training camp in Napa. July 29—Former Raider greats Howie Long and Ronnie Lott inducted into Pro Football Hall of Fame in Canton, Ohio ceremony. August 5—Raiders open 2000 preseason in St. Louis vs. Super Bowl champion Rams. September 3—Raiders open 41st regular season at home vs. San Diego Chargers.

2001

January 6—Raiders, AFC West Champs and following a bye, defeat Miami Dolphins 27-0 in Divisional Playoff game at Network Associates Coliseum. January 14—Raiders host AFC Championship Game vs. Baltimore Ravens. February 4—Four Raider players — quarterback Rich Gannon, cornerback Charles Woodson, and offensive linemen Lincoln Kennedy and Steve Wisniewski — play for victorious AFC in Pro Bowl at Honolulu that was coached by Jon Gruden and his Raiders assistants. Gannon is also named the game's MVP. April 21—Raiders select Florida State defensive back Derrick Gibson in the first round of the NFL Draft. July 20—Raiders open training camp in Napa. August 4—Raiders open 2001 preseason vs. Dallas Cowboys at Network Associates Coliseum. August 27—Raiders face Cowboys in Monday Night American Bowl preseason contest in Mexico City. September 9—Raiders open 42nd regular season in Kansas City vs. Chiefs.

2002

January 12—Raiders, AFC West Champs for the second straight year, defeat New York Jets, 38-24, in Wild Card Playoff game at Network Associates Coliseum. January 19—Raiders lose controversial Divisional Playoff Game to New England Patriots, 16-13, in overtime. **February 9**—Five Raider players — wide receiver Tim Brown, quarterback Rich Gannon, cornerback Charles Woodson, offensive lineman Lincoln Kennedy and punter Shane Lechler — play for victorious AFC in Pro Bowl at Honolulu. Gannon is named the game's MVP for the second straight year. March 12— Offensive Coordinator Bill Callahan is named as the 13th head coach in Raiders history. April 20—Raiders select Miami defensive back Phillip Buchanon and Northwestern linebacker Napoleon Harris in the first round of the NFL Draft. July 25-Raiders open training camp in Napa. August 3—Raiders Legend Dave Casper is inducted into Pro Football Hall of Fame in ceremony at Canton, Ohio. August 9— Raiders open 2002 preseason against Cowboys in Dallas. September 8-Raiders open 43rd regular season of pro football competition against the Seattle Seahawks at Network Associates Coliseum. September 15—Rich Gannon sets an NFL record for most completions in non-overtime game with 43 during 30-17 win at Pittsburgh. September 29—With 151 yards during 52-25 win over Tennessee, Jerry Rice becomes the NFL's all-time leader in yards from scrimmage. In same game, Rod Woodson returns interception 82 yards for score to become NFL leader for most career interception return yards. November 11—Rich Gannon set NFL record for consecutive completions with 21 during 34-10 win at Denver. November 17—Tim Brown breaks Gene Upshaw's (217) Raiders record for most games played in Silver and Black. November 24—Raiders reached 400-win mark in regular and postseason contests with 41-20 win over Arizona. December 2—Tim Brown joins Raiders teammate Jerry Rice and Cris Carter as only the third player in NFL history to catch 1,000 passes during 26-20 win over N.Y. Jets. **December 22**—Raiders clinch third straight AFC West title with 28-16 win over Denver. After connecting on 18 passes in that game, Rich Gannon sets new NFL single season completions record (404).

2003

January 19—Raiders record 25th postseason victory — most of any AFC team — in 41-24 win over Tennessee for AFC Championship before second-largest crowd (62,544) in Oakland postseason history. January 26—Raiders become only team in pro football history to play in Super Bowls in four different decades with appearance in Super Bowl XXXVII in San Diego. February 2—Four Raiders — quarterback Rich Gannon, tackle Lincoln Kennedy, wide receiver Jerry Rice and safety Rod Woodson — play in Pro Bowl in Honolulu. April 19—Raiders select defensive back Nnamdi Asomugha and defensive lineman Tyler Brayton in the first round of the 2003 NFL

Draft. **September 7**—Raiders open 44th season in a nationally televised game at Tennessee against the Titans.

2004

January 26—The Raiders name Norv Turner head coach. January 31—Bob Brown was selected for induction into the Pro Football Hall of Fame. April 24—Raiders select offensive tackle Robert Gallery in the first round of the 2004 NFL Draft. May 7—The Raiders accept an offer to have its 2004 games broadcast on KSFO 560 AM, the Bay Area's Talk Leader. KSFO, the popular Bay Area talk radio station, will serve as the anchor for the multi-state, multi-station Raiders Radio Network. Raider broadcasts will include extensive pre-and post-game shows as well as Raider-specific programming during the week. July 30—Raiders open training camp in Napa. August 7—Bob Brown becomes 15th Raider to be inducted into the Pro Football Hall of Fame. August 14—Raiders open preseason play on road vs. San Francisco 49ers. September 12—Raiders begin 45th season of pro football competition with regular season opener against Steelers in Pittsburgh. September 19—Raiders begin home slate vs. Buffalo.

2005

February 12—Defensive end Derrick Burgess, among the top free agent acquisitions in the NFL, represents the Raiders in the Pro Bowl. Burgess led the NFL in sacks with a team-record 16. April 24—Raiders select cornerback Fabian Washington in the first round of the 2005 NFL Draft. July 28—Raiders open training camp in Napa. August 13—Raiders open preseason play on road vs. San Francisco 49ers. September 8—Raiders begin 46th season of pro football competition with regular season opener vs. Patriots in New England in Thursday night NFL inaugural contest for 2005. September 18—Raiders begin home slate against Kansas City.

2006

February 10— Pro Football Hall of Famer Art Shell returns for his second stint as Raiders head coach. April 29— Raiders select University of Texas defensive back Michael Huff in the first round of the 2006 NFL Draft. July 24—Raiders open training camp in Napa. August 5—John Madden, former Raiders head coach and present leading pro football television analyst, inducted into the Pro Football Hall of Fame with presentation speech made by Raider Owner Al Davis. August 6—Raiders open preseason play in Hall of Fame game vs. Philadelphia in Canton, Ohio. September 11—Raiders begin 47th season of pro football competition with regular season opener vs. San Diego Chargers in nationally televised prime time-contest on ESPN at McAfee Coliseum in Oakland.

2007

January 23—Lane Kiffin introduced as new Raiders head coach. April 28—Raiders select LSU quarterback JaMarcus Russell with the first overall pick in the 2007 NFL Draft. July 26—Raiders open training camp in Napa. August 11—Raiders open preseason vs. Arizona Cardinals at McAfee Coliseum in Oakland. September 9—Raiders begin 48th season of pro football competition with regular season opener vs. Detroit Lions at McAfee Coliseum. December 2—Raiders record 400th regular season victory all-time with 34-20 win over Denver Broncos at McAfee Coliseum.

2008

April 26—Raiders select Arkansas running back Darren McFadden in the first round of the 2008 NFL Draft. **July 24**—Raiders open training camp in Napa. **August 8**—Raiders open preseason vs. San Francisco 49ers at McAfee Coliseum in Oakland. **September 8**—Raiders begin 49th season of pro football competition with regular season opener on Monday Night vs. Denver Broncos at McAfee Coliseum.

RAIDERS RADIO NETWORK

For the fifth straight year, The Oakland Raiders, The Team of the Decades, will broadcast their games on KSFO 560 AM, the Bay Area's Talk Leader.



This year, Oakland Raiders broadcasts on KSFO will

include extensive pre- and postgame shows as well as Raiders-specific programming during the week.

KSFO Radio has enjoyed a very successful relationship with Oakland Raiders football. The Raiders Commitment to Excellence and commitment to winning in 2008 is the quality of professional sports that KSFO is excited about presenting on the radio.

KSFO 560 AM is the Bay Area's Talk Leader, committed to presenting "the news and views you won't hear anywhere else" along with Oakland Raiders football. KSFO Radio is the talk radio station broadcasting at 560 AM in San Francisco and throughout Northern California

Greg Papa returns for his 12th season broadcasting the Silver and Black. Papa also serves the Bay Area as the radio and television voice of the San Francisco Giants after previously handling broadcast duties for the Oakland Athletics. Papa got his start in broadcasting in 1984 as the Indiana Pacers back-up announcer and in 1986, did play-by-play for the Golden State Warriors.

Papa will once again team up with former Raiders quarterback and head coach Tom Flores. Flores is one of only two people in NFL history to have a Super Bowl ring as a player, assistant coach and head coach. He earned his rings as a reserve quarterback with the Kansas City Chiefs in Super Bowl IV, as a Raiders assistant coach in Super Bowl XI and as a head coach of the Silver and Black in Super Bowls XV and XVIII.

Raiders Legends George Atkinson and David Humm will again collaborate on the preand postgame shows, as will KGO Radio's Rich Walcoff.







TOM FLORES



GEORGE ATKINSON



DAVID HUMM

RAIDERS RADIO NETWORK AFFILIATES

CALIFORN	IIA		NEVADA		
KSFO	560 AM	San Francisco Flagship	KBZZ	1270 AM	Reno
KCBL/KVB	L 1340 AM	Fresno & Visalia	NEW ME	XICO	
KRKC	1490 AM	King City	KBZU	96.3 FM	Albuquerque
KLSX	97.1 FM	Los Angeles			
KHKK	104.1 FM	Modesto	OREGO	V	
KHTK	1140 AM	Sacramento	KUIK	1360 AM	Hillsboro/Portland
KYNS	1340 AM	San Luis Obispo			
KWST	1430 AM	El Centro	HAWAII		
KGAM	1450 AM	Palm Springs	KMVI	550 AM	Maui
KSUE	1240 AM	Susanville	KHLO	850 AM	Hilo
KRER	101.7 FM	Chico	KKON	970 AM	Kona

RAIDERS SPANISH/NAVAJO RADIO

Raiders fans can listen to veteran broadcasters Armando Botello and Angel Dinamita call the action on KLOK 1170 AM —"¡Noticias, Deportes y Mas!" The official flagship Spanish radio station for the Oakland Raiders 2008 season.

KLOK-AM transmits 50,000 watts of power from the San Jose tower covering the entire San Francisco Metro area. In addition KLOK-AM provides bonus spill into neighboring Monterey/Salinas/Santa Cruz Metro to the south and the Modesto/Stockton Metro market to the east.



Botello enters his third season as the play-by-play announcer for the Raiders Spanish radio broadcasts. With more than 30 years of experience, Botello has held positions ranging from television to print to radio in Sacramento's local media scene.

Botello has served as the Spanish radio play-by-play announcer for the Sacramento Kings for the past 10 years. He has co-hosted "Voz y Voto," a weekly political television show broadcast by the Unvision Network throughout California. He was inducted into the California Chicano News Media Association Hall of Fame in 2002.

Dinamita enters his second season with the Raiders as the color analyst for the Spanish radio broadcast. Dinamita is currently on KSTN-FM "La Ponderosa" and is the station's operation manager. Born in Ciudad Juarez, Chihuahua Mexico, Dinamita has won various awards during his career including "DJ of the Year" in 1996.

The broadcast opens with a pregame show 15 minutes before kickoff. Botello and Dinamita analyze the preceding contest, the NFL standings, the history between the two teams meeting that day, the keys to victory for the Raiders and the opponent as well as player and coach interviews. After the game. Botello and Dinamita wrap up with a summary of each quarter, discuss that day's scores across the NFL and look ahead to next week's opponent.

Popular Los Angeles radio personality Victor Zaragoza along with veteran journalist Sal Acevedo is entering their second season as the Spanish radio team's sideline reporters.

Zaragoza, a 20-year radio veteran, currently does mornings at Hot 92.3 in Los Angeles. He started as a news co-anchor for a Spanish station in the Bay Area and went on to work at numerous major radio stations across California and other states, including Arizona and Texas. He was a DJ for Wild 94.9 (KYLD-FM) in San Francisco.

Acevedo is editor-in-chief for Primer Round Magazine and Boxingtimes.com en Español as well as a feature writer and radio reporter for Fightbeat.com.



ARMANDO BOTELLO



ANGEL DIMANITA

RAIDERS IN NAVAJO

The Oakland Raiders will broadcast two games in Navajo in 2008 through an agreement with KTNN 660 AM. Eight Raider games have been broadcast in Navajo over the pat two seasons four in 2007, two in 2006 and two in 2005. L.A. Williams and Ray Tsosie, both award-winning newscasters, will again call the action.

Williams, KTNN's sports and rodeo director, began her broadcasting career with KTNN in 1993 and since then has broadcast a variety of sports including football, basketball and volleyball. Williams recently brought home a gold medal for Outstanding Media Coverage at the North American Indigenous games in Denver.



L.A. WILLIAMS



RAY TSOSIE

Tsosie, who's considered a Navaio Nation radio icon, was named outstanding newscaster in 1999 by the Arizona Broadcasting Association for his work in broadcasting Navaio news. Tsosie burst upon the broadcasting scene when he took the opportunity to host the KTNN 660 AM morning show.



KTNN, "The Voice of the Navajo Nation," broadcasts a 50,000-watt clear channel signal from its Window Rock, Ariz, studio that reaches the entire western United States and Northern Mexico.

RAIDERS IN NAVAJO 2008 BROADCAST SCHEDULE

October 19 vs. New York Jets

December 21 vs. Houston Texans

RAIDERS TV

Silver and Black Productions. the Raiders in-house television production operation, provides viewers with innovative, cuttingedge and behind-the-scenes content devoted solely to The Oakland Raiders. Three dynamic television shows air in the Bay Area as well as in additional television outlets throughout California, Oregon, Nevada. Hawaii. New Mexico and Utah. These shows feature the personalities that make up the NFL's most dynamic organization. In 2008, popular radio per-



JIM PLUNKETT AND GREG PAPA

sonality JT the Brick will join the Raiders television broadcasting team for the preseason.

"The Silver and Black Show" consists of an in-depth, comprehensive, week-by-week analysis of the Raiders throughout the 2008 NFL season. The show also offers a retrospective look at the previous week's Raider game and a breakdown of the upcoming contest with a look at the matchups.

Features on players past and present are part of the cutting-edge program profiling the Silver and Black. Raiders Radio Play-by-Play man Greg Papa hosts the half-hour show while Raiders Legend Jim Plunkett, MVP of Super Bowl XV, is co-host.

"Behind the Shield" provides viewers with unprecedented access for an inside look at the Silver and Black. This unique show offers a behind-the-scenes perspective on the Raiders preparation for the upcoming week's game as experienced by the entire organization including players, coaches and team personnel. Raiders Legend George Atkinson, who roamed the secondary for the Silver and Black from 1968-77, hosts this television

"The Raiders Report" is an hour-long show which combines analysis and a behind thescenes look at the Oakland Raiders hosted by JT the Brick with further analysis from Papa and Plunkett. "The Raiders Report" focuses on longer, in-depth pieces featuring the Team of the Decades all year long.

All three shows are produced by the Raiders own Silver and Black Productions. The shows originate from Silver and Black Productions state-of-the-art production facility located within the Raiders 100,000-square foot Alameda facility. Archived episodes can be found online at www.raiders.com.

RAIDERS TELEVISION NETWORK

Bav Area — KTVU/KICU Los Angeles — KTLA

Sacramento — KQCA/KCRA

Las Vegas — KMVY

Reno — KRXI

Fresno — KGPE

Bakersfield — KFRO

Chico — KHSI

Medford — KMVU Palm Springs — KPSP

Chico - KHSL

Albuquerque — KASY Hawaii — KGMB

Salt Lake City — KJZZ

RAIDERS.COM

The Raiders were among the first professional sports teams to launch an official web site when the team went online in 1995. Since then, the site has evolved into one of the top online destinations in sports.

In late 2002, the Raiders broke new ground again with the launch of Raiders en Español (www.raidersenespanol.com), the first complete Spanish-language web site in the NFL. Raiders.com also offers original and translated content in Chinese, German, Japanese and Tagalog. The official web site of the Silver and Black is the first and only official team web site in the NFL

to offer original content in six different languages.




In March 2007, www.raiders.com was re-launched, the first such undertaking since August 2002. In April 2008, www.raidersenespanol.com was re-launched for the first time since its inception. Both sites feature new technology and content.

Raiders.com continues to provide comprehensive photography, official press releases, transactions, player biographies, profiles on current and former players and team personnel, press conference video and more.

During games, fans can access the Raiders.com Game Center and check out live updates, view action photos and listen to a live audio stream from the Raiders flagship radio station - KSFO 560. Comprehensive game recaps, postgame press conferences and complete game statistics are available after each game.

In addition, complete NFL Draft, team mini-camp, training camp and Raiderette coverage can be found at www.raiders.com. Since 2004, the team has offered live coverage of the NFL Draft in English and Spanish.

In 2008, The Official Web Site of The Oakland Raiders - www.raiders.com - and its sister site - www.raidersenespanol.com - will continue to use cutting edge technology to provide the Raider Nation with news, information, team history and entertainment, offering visitors and in-depth, state-of-the-art look at the Silver and Black.



THE RAIDER IMAGE

THE RAIDER IMAGE, LLC (The Image) is the official team shop of The Oakland Raiders. All stores are owned and operated by The Oakland Raiders out of the team's headquarters in Alameda. The Image began as a retail catalog while the team was in Los Angeles.


In addition, The Image currently operates 15 brick and mortar locations throughout California. The Image also plans to increase that number this season with a new location at Roseville Galleria in Roseville (scheduled to open in November 2008).

The Raider Image online store opened for business in September 1999 on the Raiders official web site, Raiders.com. The Image e-commerce store provides the best selection of Raider merchandise to Raider fans around the world. In August 2000, the Raiders followed up their Internet success with their first store located in Southland Mall in Hayward, giving Bay Area fans an opportunity to shop in a store dedicated to Raiders merchandise.

There are six Bay Area Raider Image locations — including Hegenberger Gateway in Oakland, Oakridge Mall in San Jose, Sunvalley Mall in Concord, Southland Mall in Hayward, NewPark Mall in Newark and West Gate Center in San Leandro.

The Image has also expanded outside of the Bay Area with stores in Arden Fair Mall in Sacramento, Fashion Fair Mall in Fresno, Weberstown Mall in Stockton and our newest location at Solano Mall in Solano (opening in August 2008). To serve our Southern California fans, locations were opened at Lakewood Mall, Montebello Town Center, Ontario Mills and Moreno Valley Mall. In addition, The Image added a new twist with the June 2003 opening of its Signature Store at Universal City Walk in Universal City.

The successful chain of stores will continue to expand to meet the growing needs of Raider fans around the world.



For more information, please contact: www.raiders.com 1-800-RAIDERS

The Raider Image Southland Mall, Hayward 510-783-9100

The Raider Image Sunvalley Mall, Concord 925-687-3600

The Raider Image Arden Fair Mall, Sacramento 916-922-4300

The Raider Image Lakewood Mall, Lakewood 562-272-7300

The Raider Image NewPark Mall, Newark 510-797-4200

The Raider Image Solano Mall, Solano (August 2008) 1-800-RAIDERS

The Raider Image Montebello Town Center. Montebello 323-725-7600

The Raider Image West Gate Center, San Leandro 510-568-2900

> The Raider Image Universal City Walk, Universal City* 818-763-4000

The Raider Image Ontario Mills Mall, Ontario 909-476-3800

The Raider Image Weberstown Mall, Stockton 209-475-9100

The Raider Image Oakridge Mall, San Jose 408-578-7000

The Raider Image Hegenberger Gateway, Oakland 510-632-0202

The Raider Image Fashion Fair Mall, Fresno 559-226-5064

The Raider Image Moreno Valley Mall, Moreno Valley 951-571-0057 * — Raiders Signature Store

Coming November 2008 The Raider Image Roseville Galleria, Roseville 1-800-RAIDERS

MEDIA INFORMATION

OAKLAND RAIDERS P.R.: 510-864-5001, ext. 3028

PRESS BOX: 510-567-0702, 0703 PRESS BOX FAX: 510-382-1520

P.R. FAX: 510-864-5160 VISITING P.R.: 510-567-0704

CREDENTIAL REQUESTS: Credential requests will be honored only for working media on specific assignment for a recognized news or sports organization. Credentials will not be issued to freelance writers or photographers unless requested by a recognized news or sports organization. All credential requests must be issued to the Raiders Public Relations Department on the official Credential Request Form. The Credential Request Form can be faxed or emailed to you by request via email (raiderspr@raiders.com). Please send all completed forms to: 2008 MEDIA CREDENTIALS, c/o Oakland Raiders, 1220 Harbor Bay Parkway, Alameda, Calif. 94502 or by fax to 510-864-5160, and email all headshots to raiderspr@raiders.com, All season-long requests must be received by August 1 prior for the 2008 season and all game-by-game requests must be received by noon. Monday, prior to the home game.

PARKING: Media parking is limited. Every effort will be made to accommodate requests for parking passes, but parking cannot be provided for all credentialed media. The appropriate parking pass will be required for access to stadium parking. TV trucks which provide satellite, uplink or microwave functions will need to make prior arrangements with Chad Ladov at McAfee Coliseum at 510-383-4817 to secure locations.

MEDIA WILL CALL: The Media Will Call booth is located on the east side of the "F" parking lot in a kiosk. Each person must pick up their own credential and present corresponding photo identification. Media Will Call will open three hours prior to the scheduled kickoff.

MEDIA ENTRANCE: The media entrance is located on the Plaza level between the west side club entrance and west side customer accommodations and will be clearly marked. Media credentials will not be honored at any other gate. All media must check in at the media entrance before entering McAfee Coliseum. Individuals and their belongings will be searched upon entry into the stadium

MEDIA DINING ROOM: Individuals without full-season credentials will need meal tickets to access the media dining room. Media may pick up those tickets at the press entrance prior to entering the McAfee Coliseum.

PHOTOGRAPHERS: Sideline access for NFL games is limited to photographers and videographers on assignment for a recognized news or sports organization. All field photographers must remain outside the bench areas and outside the yellow border surrounding the playing field. All media (photographers, videographers and sideline reporters) staying on the field during the game need to wear a vest which can be obtained at Media Will Call.

POSTGAME INTERVIEWS: Raiders Head Coach Lane Kiffin conducts his postgame news conference in a room adjacent to the Raiders locker room. Selected players will also be brought into the interview room following the game. The opponent's head coach and selected players will be available in the inteview room located adjacent to the visitor's locker room.

PRESS BOX, SERVICES: The press box and all broadcast positions are located on Level 3 accessed by the press elevator. Programs, lineups, depth charts, statistics and game notes are provided. Game stats are provided at the end of each quarter. Complete team and individual statistics, lineups and substitutions, scoring summary, coaches and players comments and quarter summaries are available after the game. If postgame faxing of final stats or play-by-play is needed, contact a member of the Raiders P.R. staff. There is a nominal charge for faxing postgame stats, as agreed upon by the Pro Football Writers Association.

BAY AREA MEDIA

TELEVISION

KGO, Channel 7 (ABC)

900 Front St. San Francisco 94111 Mike Shumann Larry Beil

KPIX, Channel 5 (CBS)

855 Battery St. San Francisco 94111 Kim Coyle Dennis O'Donnell Colin Resch **Brian Stites** Anthony Catchatoorian

KNTV. Channel 11 (NBC)

2451 North 1st St. San Jose 95103 Craig Fierro Rai Mathai

KSTS, Channel 48 (Telemundo)

2349 Bering Dr. San Jose 95131 Ramon Diaz

KTVU. Channel 2 (FOX) 2 Jack London Square

Oakland 94607 Mark Ibanez Fred Inglis Joe Fonzi Pete Lupetti

KDTV, Channel 14 (Univision)

50 Fremont St., 41st floor San Francisco 94105 Hector Pizarro Edgardo Quijano

KCRA, Channel 3 (NBC)

3 Television Circle Sacramento 95814 Del Rogers Chris Lango

KXTV. Channel 10 (ABC)

400 Broadway Sacramento 95818 Brian May Ryan Yamamoto

KOVR, Channel 13 (CBS) 2713 KOVR Dr.

West Sacramento 95605 Arran Anderson

1440 Ethan Way. Suite 200

Sacramento 95825

San Francisco 94111

KGO (810 AM)

900 Front St.

Rich Walcoff

Kevin Radich

Grant Napear

Joe Pittman

Jim Kozimor

Jodi Bacon Mike Lamb

Frank Redd

KHTK (1140 AM)

5244 Madison Ave.

Sacramento 95841

Sean Cunningham

Dave Carmichael

Jeff McMurray (P.D.)

Pat Walsh

RADIO

KSFO AM 560 FLAGSHIP STATION

900 Front St. San Francisco 94111 Ken Berry Ron Fell Jack Swanson Trish Robbins Rich Walcoff

KLOK AM 1170 UNIVISION RADIO

750 Battery Street, Ste. 200 San Francisco 94111 Tony Perlongo Savino Ruvalcaba Raul Velez LuzMaria Rodriguez Brent Osbourne

KCBS (740 AM) 865 Battery St.

San Francisco 94111 Hal Ramey Steve Bitker

KFBK (1530 AM)

KNBR (680 AM) 55 Hawthorne St., Ste. 1100 San Francisco 94105 Lee Hammer (P.D.) Dan Dibley Ralph Barbieri Rod Brooks Damon Bruce Paul McCaffrey Bob Fitzgerald Brian Murphy

KTXL. Channel 40 (FOX)

KMAX, Channel 31 (UPN)

KRON, Channel 4 (Ind.)

KICU, Channel 36 (Ind.)

KFTY, Channel 50 (Ind.)

4655 Fruitridae Rd.

Sacramento 95820

Jim Crandell

Mark Demsky

500 Media Place

Arran Andersen

1001 Van Ness St.

Vernon Glenn

San Francisco 94109 Gary Radnich

Jason Applebaum

2102 Commerce Dr.

533 Mendocino Ave.

Santa Rosa 95402

Dave Guingona

San Jose 95131

Mike Sklut

Nazv Javid

Maria Bremer

Sacramento 95815

Gary Radnich Tom Tolbert

Mike Hohler Jennifer Violet Kennedy

KNBR (1050 AM)

55 Hawthorne St. San Francisco 94105 Lee Hammer (P.D.)

SPORT BYLINE USA

300 Broadway, Suite 8 San Francisco 94133 Ron Barr Doug McCormick

NEWSPAPERS

ALAMEDA JOURNAL

1516 Oak St. Alameda 94501 Bill Krussink

ASSOCIATED PRESS

303 Second St., Ste 640 N San Francisco 94107 Greg Beacham Janie McCauley Josh Dubow

CHICO ENTERPRISE

400 E. Park Ave. Chico 95927 Dave Davies (S.E.)

CONTRA COSTA TIMES

P.O. Box 5088
Walnut Creek 94596
Tom Barnidge (S.E.)
Steve Corkran (Beat)
Gary Peterson
Mike Lefkow
Cam Inman

DAVIS ENTERPRISE

315 G. St. Davis 95617 Matt O'Donnell (S.E.) C. Colton

FAIRFIELD DAILY REPUBLIC

1250 Texas St. Fairfield 94533 Paul Farmer (S.E.) Brian Arnold Tony Wade

FRESNO BEE

1626 "E" St. Fresno 93786 Robert Zizzo (S.E.) Matt James

MARIN INDEPENDENT JOURNAL

150 Alameda Del Prado Novato 94948 Dave Allen (S.E.) David Albee

MARTINEZ NEWS-GAZETTE

615 Estudillo St. Martinez 94553 Chuck Nan Todd Fierner

MERCED SUN-STAR

P.O. Box 739 Merced 95341 James TenNapel (S.E.)

MODESTO BEE

P.O. Box 5256 Modesto 95352-5256 Brian Clark (S.E.) Ron Agostini

NAPA VALLEY REGISTER

P.O. Box 150 Napa 94559 Marty James (E.S.E.) Randy Johnson (S.E) Erin Lawley

OAKLAND TRIBUNE

4770 Willow Road Pleasanton 94588 Jon Becker (S.E.) Steve Corkran (Beat) Jerry McDonald Carl Steward Monte Poole Art Spander

POST NEWSPAPERS

P.O. Box 1350 Oakland 94604 Victor Martinez

SACRAMENTO BEE

P.O. Box 15779 Sacramento 95852 Bill Bradley (S.E.) Jason Jones (Beat) Jim Jenkins Ailene Voisin

SALINAS CALIFORNIAN

123 W. Alisal St. Salinas 93901 Joey Delgado (S.E.) George Watkins Bryan Wallace

SAN FRANCISCO CHRONICLE

901 Mission St. San Francisco 94103 Glenn Schwarz (S.E.) David White (Beat) Bruce Adams Nancy Gay Ron Kroichick Scott Ostler Gwen Knapp Ray Ratto Tom Fitzgerald Bruce Jenkins

SAN FRANCISCO EXAMINER

988 Market St. San Francisco 94102 Steve Drumwright (S.E.) John Crowley

SAN JOSE MERCURY NEWS

750 Ridder Park Drive San Jose 95190 Bud Geracie (S.E.) Ann Killion Tim Kawakami Mark Purdy

SANTA CRUZ SENTINEL

207 Church St. Santa Cruz 95060 Tom Moore (S.E.)

SANTA ROSA PRESS DEMOCRAT

P.O. Box 910 Santa Rosa 95402 Bill Pinella (S.E.) Phil Barber (Beat) Lowell Cohn Bob Padecky

SPORTS XCHANGE

P.O. Box 918 Novato 94948 Frank Cooney Rick Vacek Howard Balzer

STOCKTON RECORD

530 East Market St. Stockton 95202 Bob Highfill (S.E.) Scott Linesburgh Lori Gilbert Roger Phillips Sam Smith Jason Anderson

TRACY PRESS

P.O. Box 419 Tracy 95378-0419 Richard Taolinelli (S.E.)

UKIAH DAILY JOURNAL

P.O. Box 749 Ukiah 95482 Tony Adame (S.E.)

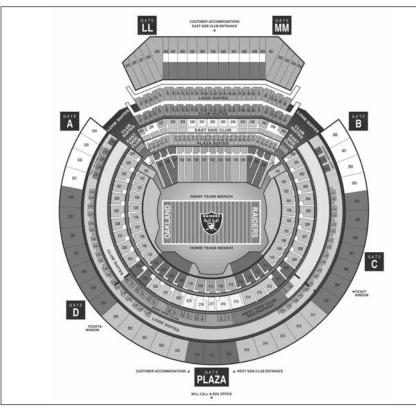
VACAVILLE REPORTER

916 Cotting Lane Vacaville 95688 Tim Roe (S.E.) Matt Miller

VALLEJO TIMES-HERALD

440 Curtola Parkway Vallejo 94590 Tim Scott J.P. Hoornstra

TICKET INFORMATION



For ticket and luxury suite information, call 1-800-RAIDERS or visit www.raiders.com

RAIDERS TRAIN IN NAPA

The Oakland Raiders are now in their 13th year of summer training in Napa, Calif. The Raiders are housed at the Napa Valley Marriott Hotel and Conference Center with practice sessions held at the adjacent Redwood Middle School.

The state-of-the-art facility located in the Napa Valley has two, 100-yard practice fields with an additional 50-yard field.

The Raiders summer training facility also consists of a 10,000-square foot field house that includes locker rooms, showers, training and equipment quarters. There's an additional 3,000-square foot outdoor weight training area.

The facilities serve the Raiders during the summer training camp period and are available for Napa youth activities and other community functions during the year.

2008 NFL Preseason Schedule

(All Game Times Subject to Change)

	(
	HALL OF FAME WEEKEND — AUGUST 2-3
Sunday, August 3	(Hall of Fame Game) Indianapolis vs. Washington (Canton, Ohio) NBC 8:00p (ET)
	WEEK 1 — AUGUST 7-11
Thursday, August 7	New Orleans at Arizona
	NY Giants at Detroit
	NY Jets at Cleveland
	Kansas City at Chicago
Friday, August 8	Philadelphia at Pittsburgh
	Seattle at Minnesota
0.1.1.1.10	San Francisco at Oakland
Saturday, August 9	Buffalo at Washington
	Indianapolis at Carolina
	Tampa Bay at Miami
	Denver at Houston
	St. Louis at Tennessee
Manaday Assessed 4	Dallas at San Diego
Monday, August 11	Cincinnati at Green BayESPN7:00p (CT)
	WEEK O. AUGUST 44.40
Thursday Avenuet 4.4	WEEK 2 — AUGUST 14-18
Thursday, August 14	Carolina at Philadelphia
Friday, August 15	Oakland at Tennessee
Saturday, August 16	Washington at NY Jets
	Indianapolis at Atlanta
	Miami at Jacksonville
	Minnesota at Baltimore
	Houston at New Orleans
	San Diego at St. Louis
	Chicago at Seattle
	Dallas at Denver
0 1 4 14=	Green Bay at San Francisco
Sunday, August 17	New England at Tampa Bay .NFLN8:00p (ET) Detroit at Cincinnati .7:35p (ET)
Monday, August 18	Cleveland at NY Giants
,,,g	()
	WEEK 3 — AUGUST 21-25
Thursday, August 21	San Francisco at Chicago
Friday, August 22	Houston at Dallas
	Philadelphia at New England
	Tennessee at Atlanta
Saturday, August 23	Green Bay at Denver
Oddarddy, Adgust 20	Cleveland at Detroit
	NY Giants at NY Jets7:00p (ET)
	Jacksonville at Tampa Bay7:30p (ET)
	Kansas City at Miami
	New Orleans at Cincinnati
	Baltimore at St. Louis
	Arizona at Oakland
Sunday, August 24	Buffalo at Indianapolis
Monday, August 25	Seattle at San Diego
	WEEK 4 — AUGUST 28-29
Thursday, August 28	Jacksonville at Washington
	Detroit at Buffalo
	Cincinnati at Indianapolis
	New England at NY Giants
	Atlanta at Baltimore7:00p (ET)
	Carolina at Pittsburgh
	Chicago at Cleveland
	Miami at New Orleans
	St. Louis at Kansas City
	Tampa Bay at Houston
	Tennessee at Green Bay7:00p (CT)
Friday, August 29	Denver at Arizona
	Oakland at Seattle
	San Diego at San Francisco

2008 NFL REGULAR SEASON SCHEDULE

THURSDAY, SEPTEMBER 4	MONDAY, SEPTEMBER 22
(FIRST WEEKEND)	N.Y. JETS AT SAN DIEGO5:30p (PT)
WASHINGTON AT N.Y. GIANTS	
SUNDAY, SEPTEMBER 7	SUNDAY, SEPTEMBER 28 (FOURTH WEEKEND)
DETROIT AT ATLANTA	(BYES: DETROIT, INDIANAPOLIS, MIAMI, NEW ENGLAND,
CINCINNATI AT BALTIMORE1:00p (ET)	N.Y. GIANTS, SEATTLE)
SEATTLE AT BUFFALO	ATLANTA AT CAROLINA1:00p (ET)
N.Y. JETS AT MIAMI	CLEVELAND AT CINCINNATI
KANSAS CITY AT NEW ENGLAND1:00p (ET)	HOUSTON AT JACKSONVILLE1:00p (ET)
TAMPA BAY AT NEW ORLEANS12:00p (CT)	DENVER AT KANSAS CITY
ST. LOUIS AT PHILADELPHIA1:00p (ET)	SAN FRANCISCO AT NEW ORLEANS
HOUSTON AT PITTSBURGH1:00p (ET)	ARIZONA AT N.Y. JETS1:00p (ET)
JACKSONVILLE AT TENNESSEE12:00p (CT)	GREEN BAY AT TAMPA BAY1:00p (ET)
DALLAS AT CLEVELAND	MINNESOTA AT TENNESSEE
CAROLINA AT SAN DIEGO1:15p (PT)	SAN DIEGO AT OAKLAND1:05p (PT)
ARIZONA AT SAN FRANCISCO1:15p (PT)	BUFFALO AT ST. LOUIS
CHICAGO AT INDIANAPOLIS8:15p (ET)	WASHINGTON AT DALLAS
MONDAY, SEPTEMBER 8	PHILADELPHIA AT CHICAGO3:15p (CT)
MINNESOTA AT GREEN BAY	MONDAY, SEPTEMBER 29
DENVER AT OAKLAND	BALTIMORE AT PITTSBURGH
SUNDAY, SEPTEMBER 14	SUNDAY, OCTOBER 5
(SECOND WEEKEND)	(FIFTH WEEKEND)
CHICAGO AT CAROLINA	(BYES: CLEVELAND, N.Y. JETS, ST. LOUIS, OAKLAND)
TENNESSEE AT CINCINNATI	TENNESSEE AT BALTIMORE
GREEN BAY AT DETROIT	KANSAS CITY AT CAROLINA1:00p (ET)
BUFFALO AT JACKSONVILLE	CHICAGO AT DETROIT1:00p (ET)
OAKLAND AT KANSAS CITY	ATLANTA AT GREEN BAY12:00p (CT)
INDIANAPOLIS AT MINNESOTA	INDIANAPOLIS AT HOUSTON12:00p (CT)
N.Y. GIANTS AT ST. LOUIS	SAN DIEGO AT MIAMI1:00p (ET)
NEW ORLEANS AT WASHINGTON	SEATTLE AT N.Y. GIANTS
SAN FRANCISCO AT SEATTLE	WASHINGTON AT PHILADELPHIA
ATLANTA AT TAMPA BAY	TAMPA BAY AT DENVER
MIAMI AT ARIZONA1:05p (MST)	BUFFALO AT ARIZONA
SAN DIEGO AT DENVER	CINCINNATI AT DALLAS
BALTIMORE AT HOUSTON	NEW ENGLAND AT SAN FRANCISCO
NEW ENGLAND AT N.Y. JETS	PITTSBURGH AT JACKSONVILLE8:15p (ET)
PITTSBURGH AT CLEVELAND8:15p (ET)	MONDAY, OCTOBER 6
MONDAY, SEPTEMBER 15	MINNESOTA AT NEW ORLEANS
PHILADELPHIA AT DALLAS	SUNDAY, OCTOBER 12
SUNDAY, SEPTEMBER 21	SIXTH WEEKEND)
(THIRD WEEKEND)	(BYES: BUFFALO, KANSAS CITY, PITTSBURGH, TENNESSEE)
KANSAS CITY AT ATLANTA	CHICAGO AT ATLANTA1:00p (ET)
OAKLAND AT BUFFALO1:00p (ET)	MIAMI AT HOUSTON
TAMPA BAY AT CHICAGO12:00p (CT)	BALTIMORE AT INDIANAPOLIS
CAROLINA AT MINNESOTA12:00p (CT)	DETROIT AT MINNESOTA
MIAMI AT NEW ENGLAND	OAKLAND AT NEW ORLEANS
CINCINNATI AT N.Y. GIANTS	CINCINNATI AT N.Y. JETS1:00p (ET)
HOUSTON AT TENNESSEE12:00p (CT)	CAROLINA AT TAMPA BAY1:00p (ET)
ARIZONA AT WASHINGTON1:00p (ET)	ST. LOUIS AT WASHINGTON1:00p (ET)
NEW ORLEANS AT DENVER	JACKSONVILLE AT DENVER
DETROIT AT SAN FRANCISCO	DALLAS AT ARIZONA1:15p (MST)
ST. LOUIS AT SEATTLE1:05p (PT)	PHILADELPHIA AT SAN FRANCISCO1:15p (PT)
CLEVELAND AT BALTIMORE	GREEN BAY AT SEATTLE1:15p (PT)
JACKSONVILLE AT INDIANAPOLIS	NEW ENGLAND AT SAN DIEGO
PITTSBURGH AT PHILADELPHIA	MONDAY, OCTOBER 13
DALLAS AT GREEN BAY	•
	N.Y. GIANTS AT CLEVELAND8:30p (ET)

CUNDAY OCTOBED 10	CEATTLE AT MIAMI
SUNDAY, OCTOBER 19 (SEVENTH WEEKEND)	SEATTLE AT MIAMI
(BYES: ARIZONA, ATLANTA, JACKSONVILLE, PHILADELPHIA)	GREEN BAY AT MINNESOTA
SAN DIEGO AT BUFFALO	BUFFALO AT NEW ENGLAND
NEW ORLEANS AT CAROLINA	ST. LOUIS AT N.Y. JETS
MINNESOTA AT CHICAGO	CAROLINA AT OAKLAND1:05p (PT)
PITTSBURGH AT CINCINNATI	INDIANAPOLIS AT PITTSBURGH4:15p (ET)
TENNESSEE AT KANSAS CITY	KANSAS CITY AT SAN DIEGO
	N.Y. GIANTS AT PHILADELPHIA8:15p (ET)
BALTIMORE AT MIAMI	MONDAY, NOVEMBER 10
SAN FRANCISCO AT N.Y. GIANTS	SAN FRANCISCO AT ARIZONA
DALLAS AT ST. LOUIS	
DETROIT AT HOUSTON	THURSDAY, NOVEMBER 13 (ELEVENTH WEEKEND)*
INDIANAPOLIS AT GREEN BAY	,
N.Y. JETS AT OAKLAND1:15p (PT)	N.Y. JETS AT NEW ENGLAND
CLEVELAND AT WASHINGTON4:15p (ET)	SUNDAY, NOVEMBER 16
SEATTKE AT TAMPA BAY8:15p (ET)	DENVER AT ATLANTA
MONDAY, OCTOBER 20	DETROIT AT CAROLINA
DENVER AT NEW ENGLAND	PHILADELPHIA AT CINCINNATI
	CHICAGO AT GREEN BAY
SUNDAY, OCTOBER 26	HOUSTON AT INDIANAPOLIS
(EIGHTH WEEKEND) (BYES: CHICAGO, CINCINNATI, DENVER, GREEN BAY,	TENNESSEE AT JACKSONVILLE
HOUSTON, MINNESOTA)	NEW ORLEANS AT KANSAS CITY
OAKLAND AT BALTIMORE1:00p (ET)	
ARIZONA AT CAROLINA	OAKLAND AT MIAMI
TAMPA BAY AT DALLAS	BALTIMORE AT N.Y. GIANTS
WASHINGTON AT DETROIT	MINNESOTA AT TAMPA BAY1:00p (ET)
BUFFALO AT MIAMI1:00p (ET)	ST. LOUIS AT SAN FRANCISCO
ST. LOUIS AT NEW ENGLAND	ARIZONA AT SEATTLE1:05p (PT)
SAN DIEGO AT NEW ORLEANS (LONDON)5:00p (GMT) KANSAS CITY AT N.Y. JETS1:00p (ET)	SAN DIEGO AT PITTSBURGH
ATLANTA AT PHILADELPHIA	DALLAS AT WASHINGTON*8:15p (ET)
CLEVELAND AT JACKSONVILLE	MONDAY, NOVEMBER 17
N.Y. GIANTS AT PITTSBURGH	CLEVELAND AT BUFFALO8:30p (ET)
N.Y. GIANTS AT PITTSBURGH	CLEVELAND AT BUFFALO
SEATTLE AT SAN FRANCISCO	THURSDAY, NOVEMBER 20 (TWELFTH WEEKEND)*
SEATTLE AT SAN FRANCISCO	THURSDAY, NOVEMBER 20 (TWELFTH WEEKEND)* CINCINNATI AT PITTSBURGH
MONDAY, OCTOBER 27 INDIANAPOLIS AT TENNESSEE 7:30p (CT) SUNDAY, NOVEMBER 2	THURSDAY, NOVEMBER 20 (TWELFTH WEEKEND)* CINCINNATI AT PITTSBURGH
SEATTLE AT SAN FRANCISCO 1:15p (PT) MONDAY, OCTOBER 27 INDIANAPOLIS AT TENNESSEE 7:30p (CT) SUNDAY, NOVEMBER 2 (NINTH WEEKEND)	THURSDAY, NOVEMBER 20 (TWELFTH WEEKEND)* CINCINNATI AT PITTSBURGH
SEATTLE AT SAN FRANCISCO	THURSDAY, NOVEMBER 20 (TWELFTH WEEKEND)* CINCINNATI AT PITTSBURGH .8:15p (ET) SUNDAY, NOVEMBER 23 CAROLINA AT ATLANTA .1:00p (ET) PHILADELPHIA AT BALTIMORE .1:00p (ET)
SEATTLE AT SAN FRANCISCO	THURSDAY, NOVEMBER 20 (TWELFTH WEEKEND)* CINCINNATI AT PITTSBURGH
SEATTLE AT SAN FRANCISCO 1:15p (PT) MONDAY, OCTOBER 27 INDIANAPOLIS AT TENNESSEE 7:30p (CT) SUNDAY, NOVEMBER 2 (NINTH WEEKEND) (BYES: CAROLINA, NEW ORLEANS, SAN DIEGO, SAN FRANCISCO) N.Y. JETS AT BUFFALO 1:00p (ET) DETROIT AT CHICAGO 12:00p (CT)	THURSDAY, NOVEMBER 20 (TWELFTH WEEKEND)* CINCINNATI AT PITTSBURGH .8:15p (ET) SUNDAY, NOVEMBER 23 CAROLINA AT ATLANTA .1:00p (ET) PHILADELPHIA AT BALTIMORE .1:00p (ET)
SEATTLE AT SAN FRANCISCO 1:15p (PT) MONDAY, OCTOBER 27 INDIANAPOLIS AT TENNESSEE 7:30p (CT) SUNDAY, NOVEMBER 2 (NINTH WEEKEND) (BYES: CAROLINA, NEW ORLEANS, SAN DIEGO, SAN FRANCISCO) N.Y. JETS AT BUFFALO 1:00p (ET) DETROIT AT CHICAGO 12:00p (CT) JACKSONVILLE AT CINCINNATI 1:00p (ET)	THURSDAY, NOVEMBER 20 (TWELFTH WEEKEND)* CINCINNATI AT PITTSBURGH
SEATTLE AT SAN FRANCISCO 1:15p (PT) MONDAY, OCTOBER 27 INDIANAPOLIS AT TENNESSEE 7:30p (CT) SUNDAY, NOVEMBER 2 (NINTH WEEKEND) (BYES: CAROLINA, NEW ORLEANS, SAN DIEGO, SAN FRANCISCO) N.Y. JETS AT BUFFALO 1:00p (ET) DETROIT AT CHICAGO 12:00p (CT) JACKSONVILLE AT CINCINNATI 1:00p (ET) BALTIMORE AT CLEVELAND 1:00p (ET)	THURSDAY, NOVEMBER 20 (TWELFTH WEEKEND)* CINCINNATI AT PITTSBURGH
SEATTLE AT SAN FRANCISCO 1:15p (PT) MONDAY, OCTOBER 27 INDIANAPOLIS AT TENNESSEE 7:30p (CT) SUNDAY, NOVEMBER 2 (NINTH WEEKEND) (BYES: CAROLINA, NEW ORLEANS, SAN DIEGO, SAN FRANCISCO) N.Y. JETS AT BUFFALO 1:00p (ET) DETROIT AT CHICAGO 12:00p (CT) JACKSONVILLE AT CINCINNATI 1:00p (ET) BALTIMORE AT CLEVELAND 1:00p (ET) TAMPA BAY AT KANSAS CITY 12:00p (CT)	THURSDAY, NOVEMBER 20 (TWELFTH WEEKEND)* CINCINNATI AT PITTSBURGH .8:15p (ET) SUNDAY, NOVEMBER 23 CAROLINA AT ATLANTA .1:00p (ET) PHILADELPHIA AT BALTIMORE .1:00p (ET) HOUSTON AT CLEVELAND .1:00p (ET) SAN FRANCISCO AT DALLAS .12:00p (CT) TAMPA BAY AT DETROIT .1:00p (ET)
SEATTLE AT SAN FRANCISCO 1:15p (PT) MONDAY, OCTOBER 27 INDIANAPOLIS AT TENNESSEE 7:30p (CT) SUNDAY, NOVEMBER 2 (NINTH WEEKEND) (BYES: CAROLINA, NEW ORLEANS, SAN DIEGO, SAN FRANCISCO) N.Y. JETS AT BUFFALO 1:00p (ET) DETROIT AT CHICAGO 12:00p (CT) JACKSONVILLE AT CINCINNATI 1:00p (ET) BALTIMORE AT CLEVELAND 1:00p (ET)	THURSDAY, NOVEMBER 20 (TWELFTH WEEKEND)* CINCINNATI AT PITTSBURGH
SEATTLE AT SAN FRANCISCO 1:15p (PT) MONDAY, OCTOBER 27 INDIANAPOLIS AT TENNESSEE 7:30p (CT) SUNDAY, NOVEMBER 2 (NINTH WEEKEND) (BYES: CAROLINA, NEW ORLEANS, SAN DIEGO, SAN FRANCISCO) N.Y. JETS AT BUFFALO 1:00p (ET) DETROIT AT CHICAGO 12:00p (CT) JACKSONVILLE AT CINCINNATI 1:00p (ET) BALTIMORE AT CLEVELAND 1:00p (ET) TAMPA BAY AT KANSAS CITY 12:00p (CT) HOUSTON AT MINNESOTA 12:00p (CT)	THURSDAY, NOVEMBER 20 (TWELFTH WEEKEND)* CINCINNATI AT PITTSBURGH
SEATTLE AT SAN FRANCISCO 1:15p (PT) MONDAY, OCTOBER 27 INDIANAPOLIS AT TENNESSEE 7:30p (CT) SUNDAY, NOVEMBER 2 (NINTH WEEKEND) (BYES: CAROLINA, NEW ORLEANS, SAN DIEGO, SAN FRANCISCO) N.Y. JETS AT BUFFALO 1:00p (ET) DETROIT AT CHICAGO 12:00p (CT) JACKSONVILLE AT CINCINNATI 1:00p (ET) BALTIMORE AT CLEVELAND 1:00p (ET) TAMPA BAY AT KANSAS CITY 12:00p (CT) HOUSTON AT MINNESOTA 12:00p (CT) ARIZONA AT ST. LOUIS 12:00p (CT)	THURSDAY, NOVEMBER 20 (TWELFTH WEEKEND)* CINCINNATI AT PITTSBURGH
SEATTLE AT SAN FRANCISCO 1:15p (PT) MONDAY, OCTOBER 27 INDIANAPOLIS AT TENNESSEE 7:30p (CT) SUNDAY, NOVEMBER 2 (NINTH WEEKEND) (BYES: CAROLINA, NEW ORLEANS, SAN DIEGO, SAN FRANCISCO) N.Y. JETS AT BUFFALO 1:00p (ET) DETROIT AT CHICAGO 12:00p (CT) JACKSONVILLE AT CINCINNATI 1:00p (ET) BALTIMORE AT CLEVELAND 1:00p (ET) TAMPA BAY AT KANSAS CITY 12:00p (CT) HOUSTON AT MINNESOTA 12:00p (CT) ARIZONA AT ST. LOUIS 12:00p (CT) GREEN BAY AT TENNESSEE 12:00p (CT)	THURSDAY, NOVEMBER 20 (TWELFTH WEEKEND)* CINCINNATI AT PITTSBURGH
SEATTLE AT SAN FRANCISCO 1:15p (PT) MONDAY, OCTOBER 27 INDIANAPOLIS AT TENNESSEE 7:30p (CT) SUNDAY, NOVEMBER 2 (NINTH WEEKEND) (BYES: CAROLINA, NEW ORLEANS, SAN DIEGO, SAN FRANCISCO) N.Y. JETS AT BUFFALO 1:00p (ET) DETROIT AT CHICAGO 12:00p (CT) JACKSONVILLE AT CINCINNATI 1:00p (ET) BALTIMORE AT CLEVELAND 1:00p (ET) TAMIPA BAY AT KANSAS CITY 12:00p (CT) HOUSTON AT MINNESOTA 12:00p (CT) GREEN BAY AT TENNESSEE 12:00p (CT) MIAMI AT DENVER 2:00p (MT) DALLAS AT N.Y. GIANTS 4:15p (ET) ALLANTA AT OAKLAND 1:15p (PT)	THURSDAY, NOVEMBER 20 (TWELFTH WEEKEND)* CINCINNATI AT PITTSBURGH
SEATTLE AT SAN FRANCISCO 1:15p (PT) MONDAY, OCTOBER 27 INDIANAPOLIS AT TENNESSEE 7:30p (CT) SUNDAY, NOVEMBER 2 (NINTH WEEKEND) (BYES: CAROLINA, NEW ORLEANS, SAN DIEGO, SAN FRANCISCO) N.Y. JETS AT BUFFALO 1:00p (ET) DETIROIT AT CHICAGO 12:00p (CT) JACKSONVILLE AT CINCINNATI 1:00p (ET) BALTIMORE AT CLEVELAND 1:00p (ET) TAMPA BAY AT KANSAS CITY 12:00p (CT) HOUSTON AT MINNESOTA 12:00p (CT) ARIZONA AT ST. LOUIS 12:00p (CT) GREEN BAY AT TENNESSEE 12:00p (CT) MIAMI AT DENVER 2:05p (MT) DALLAS AT N.Y. GIANTS 4:15p (ET) PHILADELPHIA AT SEATTLE 1:15p (PT)	THURSDAY, NOVEMBER 20 (TWELFTH WEEKEND)* CINCINNATI AT PITTSBURGH
SEATTLE AT SAN FRANCISCO 1:15p (PT) MONDAY, OCTOBER 27 INDIANAPOLIS AT TENNESSEE 7:30p (CT) SUNDAY, NOVEMBER 2 (NINTH WEEKEND) (BYES: CAROLINA, NEW ORLEANS, SAN DIEGO, SAN FRANCISCO) N.Y. JETS AT BUFFALO 1:00p (ET) DETROIT AT CHICAGO 12:00p (CT) JACKSONVILLE AT CINCINNATI 1:00p (ET) BALTIMORE AT CLEVELAND 1:00p (ET) TAMIPA BAY AT KANSAS CITY 12:00p (CT) HOUSTON AT MINNESOTA 12:00p (CT) GREEN BAY AT TENNESSEE 12:00p (CT) MIAMI AT DENVER 2:00p (MT) DALLAS AT N.Y. GIANTS 4:15p (ET) ALLANTA AT OAKLAND 1:15p (PT)	THURSDAY, NOVEMBER 20 (TWELFTH WEEKEND)* CINCINNATI AT PITTSBURGH
SEATTLE AT SAN FRANCISCO 1:15p (PT) MONDAY, OCTOBER 27 INDIANAPOLIS AT TENNESSEE 7:30p (CT) SUNDAY, NOVEMBER 2 (NINTH WEEKEND) (BYES: CAROLINA, NEW ORLEANS, SAN DIEGO, SAN FRANCISCO) N.Y. JETS AT BUFFALO 1:00p (ET) DETIROIT AT CHICAGO 12:00p (CT) JACKSONVILLE AT CINCINNATI 1:00p (ET) BALTIMORE AT CLEVELAND 1:00p (ET) TAMPA BAY AT KANSAS CITY 12:00p (CT) HOUSTON AT MINNESOTA 12:00p (CT) ARIZONA AT ST. LOUIS 12:00p (CT) GREEN BAY AT TENNESSEE 12:00p (CT) MIAMI AT DENVER 2:05p (MT) DALLAS AT N.Y. GIANTS 4:15p (ET) PHILADELPHIA AT SEATTLE 1:15p (PT)	THURSDAY, NOVEMBER 20 (TWELFTH WEEKEND)* CINCINNATI AT PITTSBURGH
SEATTLE AT SAN FRANCISCO 1:15p (PT) MONDAY, OCTOBER 27 INDIANAPOLIS AT TENNESSEE 7:30p (CT) SUNDAY, NOVEMBER 2 (NINTH WEEKEND) (BYES: CAROLINA, NEW ORLEANS, SAN DIEGO, SAN FRANCISCO) N.Y. JETS AT BUFFALO 1:00p (ET) DETIROIT AT CHICAGO 12:00p (CT) JACKSONVILLE AT CINCINNATI 1:00p (ET) BALTIMORE AT CLEVELAND 1:00p (CT) TAMPA BAY AT KANSAS CITY 12:00p (CT) HOUSTON AT MINNESOTA 12:00p (CT) ARIZONA AT ST. LOUIS 12:00p (CT) GREEN BAY AT TENNESSEE 12:00p (CT) MIAMI AT DENVER 2:05p (MT) DALLAS AT N.Y. GIANTS 4:15p (ET) PHILADELPHIA AT SEATTLE 1:15p (PT) PHILADELPHIA AT SEATTLE 1:15p (PT) NEW ENGLAND AT INDIANAPOLIS 8:15p (ET)	THURSDAY, NOVEMBER 20 (TWELFTH WEEKEND)* CINCINNATI AT PITTSBURGH
SEATTLE AT SAN FRANCISCO	THURSDAY, NOVEMBER 20 (TWELFTH WEEKEND)* CINCINNATI AT PITTSBURGH
SEATTLE AT SAN FRANCISCO	THURSDAY, NOVEMBER 20 (TWELFTH WEEKEND)* CINCINNATI AT PITTSBURGH
SEATTLE AT SAN FRANCISCO	THURSDAY, NOVEMBER 20 (TWELFTH WEEKEND)* CINCINNATI AT PITTSBURGH
SEATTLE AT SAN FRANCISCO	THURSDAY, NOVEMBER 20 (TWELFTH WEEKEND)* CINCINNATI AT PITTSBURGH
SEATTLE AT SAN FRANCISCO	THURSDAY, NOVEMBER 20 (TWELFTH WEEKEND)* CINCINNATI AT PITTSBURGH
SEATTLE AT SAN FRANCISCO	THURSDAY, NOVEMBER 20 (TWELFTH WEEKEND)* CINCINNATI AT PITTSBURGH
SEATTLE AT SAN FRANCISCO	THURSDAY, NOVEMBER 20 (TWELFTH WEEKEND)* CINCINNATI AT PITTSBURGH

296 OAKLAND RAIDERS

CAROLINA AT GREEN BAY	SATURDAY, DECEMBER 20
DENVER AT N.Y. JETS	BALTIMORE AT DALLAS7:15p (CT)
MIAMI AT ST. LOUIS	SUNDAY, DECEMBER 21
NEW ORLEANS AT TAMPA BAY1:00p (ET)	CINCINNATI AT CLEVELAND
N.Y. GIANTS AT WASHINGTON1:00p (ET)	NEW ORLEANS AT DETROIT
ATLANTA AT SAN DIEGO1:05p (PT)	MIAMI AT KANSAS CITY
PITTSBURGH AT NEW ENGLAND4:15p (ET)	ATLANTA AT MINNESOTA12:00p (CT)
KANSAS CITY AT OAKLAND1:15p (PT)	ARIZONA AT NEW ENGLAND
CHICAGO AT MINNESOTA*	CAROLINA AT N.Y. GIANTS
MONDAY, DECEMBER 1	SAN FRANCISCO AT ST. LOUIS
JACKSONVILLE AT HOUSTON7:30p (CT)	PITTSBURGH AT TENNESSEE
THURSDAY, DECEMBER 4	PHILADELPHIA AT WASHINGTON1:00p (ET)
(FOURTEENTH WEEKEND)*	BUFFALO AT DENVER2:05p (MT)
OAKLAND AT SAN DIEGO	HOUSTON AT OAKLAND1:05p (PT)
SUNDAY, DECEMBER 7	N.Y. JETS AT SEATTLE1:05p (PT)
WASHINGTON AT BALTIMORE	SAN DIEGO AT TAMPA BAY*8:15p (ET)
JACKSONVILLE AT CHICAGO12:00p (CT)	MONDAY, DECEMBER 22
MINNESOTA AT DETROIT	GREEN BAY AT CHICAGO
HOUSTON AT GREEN BAY	
CINCINNATI AT INDIANAPOLIS	SUNDAY, DECEMBER 28**
ATLANTA AT NEW ORLEANS	(SEVENTEENTH WEEKEND)
PHILADELPHIA AT N.Y. GIANTS	ST. LOUIS AT ATLANTA
CLEVELAND AT TENNESSEE	JACKSONVILLE AT BALTIMORE
MIAMI AT BUFFALO (TORONTO)	NEW ENGLAND AT BUFFALO
KANSAS CITY AT DENVER	KANSAS CITY AT CINCINNATI
N.Y. JETS AT SAN FRANCISCO	DETROIT AT GREEN BAY 12:00p (CT) CHICAGO AT HOUSTON 12:00p (CT)
ST. LOUIS AT ARIZONA	TENNESSEE AT INDIANAPOLIS
DALLAS AT PITTSBURGH	N.Y. GIANTS AT MINNESOTA
NEW ENGLAND AT SEATTLE*5:15p (PT)	CAROLINA AT NEW ORLEANS
MONDAY, DECEMBER 8	MIAMI AT N.Y. JETS
TAMPA BAY AT CAROLINA8:30p (ET)	DALLAS AT PHILADELPHIA
	CLEVELAND AT PITTSBURGH
THURSDAY, DECEMBER 11 (FIFTEENTH WEEKEND)*	OAKLAND AT TAMPA BAY1:00p (ET)
NEW ORLEANS AT CHICAGO	SEATTLE AT ARIZONA
	DENVER AT SAN DIEGO
SUNDAY, DECEMBER 14	WASHINGTON AT SAN FRANCISCO
TAMPA BAY AT ATLANTA1:00p (ET)	17 (1)
PITTSBURGH AT BALTIMORE	NOTE:
DENVER AT CAROLINA	* — Sunday night games in Weeks 11-16 subject to change
WASHINGTON AT CINCINNATI1:00p (ET)	** — Sunday night game in Week 17 TBD
TENNESSEE AT HOUSTON12:00p (CT)	
DETROIT AT INDIANAPOLIS1:00p (ET)	
GREEN BAY AT JACKSONVILLE	POSTSEASON
SAN DIEGO AT KANSAS CITY12:00p (CT)	Saturday, January 3 AFC and NFC Wild Card Playoffs
SAN FRANCISCO AT MIAMI1:00p (ET)	(NBC)
BUFFALO AT N.Y. JETS	Sunday, January 4 AFC and NFC Wild Card Playoffs
SEATTLE AT ST. LOUIS	(CBS and FOX)
MINNESOTA AT ARIZONA 2:05p (MT) NEW ENGLAND AT OAKLAND 1:15p (PT)	Saturday, January 10 AFC and NFC Divisional Playoffs (CBS and FOX)
N.Y. GIANTS AT DALLAS*	Sunday, January 11 AFC and NFC Divisional Playoffs (CBS and FOX)
MONDAY, DECEMBER 15 CLEVELAND AT PHILADELPHIA	Sunday, January 18 AFC and NFC Championship
THURSDAY, DECEMBER 18	Games (CBS and FOX) Sunday, February 1 Super Bowl XLIII in Tampa (NBC)
(SIXTEENTH WEEKEND)*	
INDIANAPOLIS AT JACKSONVILLE	Sunday, February 8 AFC-NFC Pro Bowl in Honolulu (NBC)