



NEW ENGLAND PATRIOTS GAME RELEASE



NEW ENGLAND PATRIOTS AT MIAMI DOLPHINS REGULAR SEASON WEEK 1







TABLE OF CONTENTS

TEAM INFORMATION

3
3
3
3
4
8
14
16
20

INDIVIDUAL AND TEAM NOTES

Robert Kraft	23
Team and Individual Rankings	
2021 Pro Bowl Players	
Patriots Team Notes	
Home Dominance	37
Inside the Numbers	38
Bill Belichick	
Patriots Offensive Notes	43
Patriots Defensive Notes	48
Special Teams Notes	51
Patriots Playoff Notes	57
Patriots Reference Notes	59
Patriots Football Network	61







MEDIA SCHEDULE

ALL TIMES ARE APPROXIMATE

MONDAY, SEPTEMBER 5

11:00 a.m. Patriots head coach Cam Achord, Troy Brown and Brian Belichick availability via zoom.

TUESDAY, SEPTEMBER 6

8:15 a.m. Patriots head coach Bill Belichick availability via zoom.

WEDNESDAY, SEPTEMBER 7 TBD

THURSDAY, SEPTEMBER 8 TBD

FRIDAY, SEPTEMBER 9 TBD

SATURDAY, SEPTEMBER 10 No Media Availability

SUNDAY, SEPTEMBER 11 1:00 p.m. Patriots at Dolphins

2022 PATRIOTS SCHEDULE

PRESEASON (1-2)				
Thu., Aug. 11		N.Y. Giants	21-23	L
Fri., Aug. 19		Carolina	20-10	w
Fri., Aug 26	at	Las Vegas	6-23	L
REGULAR SEASO	N (0-	0)		
Sun., Sept. 11	at	Miami	1:00 p.m.	CBS
Sun., Sept. 18	at	Pittsburgh	1:00 p.m.	CBS
Sun., Sept. 25		Baltimore	1:00 p.m.	FOX
Sun., Oct. 2	at	Green Bay	4:25 p.m.	CBS
Sun., Oct. 9		Detroit	1:00 p.m.	FOX
Sun., Oct. 16	at	Cleveland	1:00 p.m.	CBS
Mon., Oct. 24		Chicago	8:15 p.m.	ESPN
Sun., Oct. 30	at	N.Y. Jets	1:00 p.m.	CBS
Sun., Nov. 6		Indianapolis	1:00 p.m.	CBS
Sun., Nov. 13		BYE WEEK		
Sun., Nov. 20		N.Y. Jets	1:00 p.m.	CBS
Thurs., Nov. 24	at	Minnesota	8:20 p.m.	NBC
Thurs., Dec. 1		Buffalo	8:15 p.m.	PRIME VIDEC
Mon., Dec. 12	at	Arizona	8:15 p.m.	ESPN
Sun., Dec. 18	at	Las Vegas	8:20 p.m.	NBC
Sat., Dec. 24		Cincinnati	1:00 p.m.	CBS
Sun., Jan. 1		Miami	1:00 p.m.	CBS
Sat./Sun., Jan. 7/8	at	Buffalo	TBD	TBD

*Kickoff times for all Sunday games after Week 5 are subject to flex scheduling

2021 AFC EAST FINAL STANDINGS

TEAM	W	L	T	PCT.	PF	PA
z-Buffalo Bills	11	6	0	.647	483	289
x-NEW ENGLAND	10	7	0	.588	462	303
Miami Dolphins	9	8	0	.529	341	373
New York Jets	4	13	0	.235	310	504

z-Clinched Division x-Clinched Playoff Berth

GAME SUMMARY

NEW ENGLAND PATRIOTS (0-0) AT MIAMI DOLPHINS (0-0) Sunday, September 11, 2022 • Hard Rock Stadium (64,767) • 1:00 p.m. ET

The New England Patriots and Miami Dolphins will square off on opening day for the 11th time in team history and for the third straight season after the 17-16 season-opening loss vs. Miami on Sept. 12, 2021. The Patriots will open the season at Miami for the first time since the 2014 season. The Patriots and Dolphins will meet for the second time in the regular season at Gillette Stadium on Jan. 1. Last season, Miami swept the season series for the first time since 2000.

The last time the Patriots opened the season against the same opponent for three straight years was 1981, 1982 and 1983 against the Baltimore Colts.

BROADCAST INFORMATION

TELEVISION: This week's game will be broadcast by **CBS** and can be seen locally on **WBZ-TV** Channel 4. **Greg Gumbel** will handle play-by-play duties with **Adam Archuleta** as the color analyst. **AJ Ross** will work from the sidelines. The game will be produced by **Jonathan Segal** and directed by **Mark Grant**.

LOCAL RADIO: 98.5 The Sports Hub is the flagship station for the Patriots Radio Network. A complete listing of the network's 33 stations can be found in this press release on page 61. Play-by-play broadcaster **Bob Socci** will call the action along with former Patriots quarterback **Scott Zolak**, who will provide color analysis. The games are produced by **Marc Cappello**.

THIRD MOST KICKOFF WINS ACROSS THE AFC

The New England Patriots rank third across the AFC conference for the most kickoff weekend wins.

AFC TEAMS WITH THE MOST KICKOFF WEEKEND WINS

Team	Kickoff Weekend Wins
Pittsburgh	45
Denver	40
NEW ENGLAND	35
LA Chargers	35
Kansas City	35
Indianapolis	33

WEEK 1 HIGHLIGHTS

PAGE 14: New England Patriots vs. Miami Dolphins matchup notes

PAGE 16: Kickoff Weekend Notes

PAGE 22: What To Look For This Week

PAGE 30: Patriots team notes

MEDIA CONTACTS

Stacey James, Vice President of Communications, staceyj@patriots.com, 508-326-6868 Aaron Salkin, Director of Communications, aarons@patriots.com, 508-326-6870 Stephanie Burnham, Communications Coordinator, stephanieb@patriots.com, 508-431-7773

2022 PRESEASON OFFENSIVE STATISTICS



ON 1, LOST 2	Avg Long
3/11 L 21-23	6.2 33
3/19 W 20-10	4.0 15
8/26 L 6-23	3.5 9
	3.7 13
OTAL FIRST DOWN	0.0 13
Rushing	6.0 7
Passing	3.4 6
Penalty	2.6 9
3rd Down: Made	4.4 33
3rd Down Pct.	3.7 19
4th Down: Made	Avg Long '
4th Down Pct.	0.8 26
SSESSION AVG.	4.1 36
DIAL NET YARDS	2.4 33
Avg. Per Game	8.3 13
Total Plays	6.0 9
Avg. Per Play	1.7 45
ET YARDS RUSHIN	1.0 12
Avg. Per Game	0.7 19
Total Rushes	8.7 17
ET YARDS PASSIN	7.3 13
Avg. Per Game	4.3 8
Sacked/Yards I	4.3 7
Gross Yards	1.5 16
Att./Completic	8.0 12
Completion Pct	4.5 5
Had Intercepte	5.0 5
JNTS/AVERAGE	5.0 5
ET PUNTING AVG.	3.0 3
ENALTIES/YARDS	3.0 3
JMBLES/BALL LOS	0.3 45
DUCHDOWNS	0.5 45
Rushing	vg Long !
Passing	.0 3
Returns	.0 0
SCORE BY PERIC	.5 3
EAM	.8 50t
PONENTS	TB In Lg
SCORING 7	1 7 65
olk	0 2 45
. Harris	1 9 65
ımphrey	1 3 64
ontgomery	Avg Long '
berts	11.2 20
nornton	11.3 30
Izcaino	0.0 0
EAM	7.0 7
PONENTS	
-Pt Conv: TM 0-	9.8 30
ACKS: Jennings	15.2 30
. Mitchell 1, E	
	vg Long
PP 7	.3 26
JM/LOST: Ferent	.0 25
oyer 1/0, Mar.	.0 25
	.3 26
	.3 34
	40-49 50 [.]
	0/0 0/
	0/0 1/
	0/0 1/
	0/ 0 1/
	1/1 1/
	.3 .3 <mark>40-4</mark> 0/ 0/

Folk: () (38G) (35G,22G) Vizcaino: () (53N,51G) ()

TM: () (38G,53N,51G) (35G,22G) OPP: (25G,40G,24G) (27G) (23G,50G,33G)

* PASSING	Att	Cmp	Yds	Cmp %	Yds/Att	TD	TD%	Int	Int%	Long	Sack/	[/] Lost	Rating
Zappe	71	45	462	63.4	6.51	1	1.4	3	4.2	36	3/	22	69.1
Mac Jones	21	13	132	61.9	6.29	0	0.0	1	4.8	45	3/	25	60.0
Hoyer	18	13	136	72.2	7.56	1	5.6	0	0.0	33	1/	8	112.3
	110	- 1	7 2 4		C C A	\sim	1 0	л	~ ~	A 🖻	- /		¬ ^ ^



2022 Preseason Defensive Statistics

PLAYER	Т		S		SACKS		TN	TERCE	ΡΤΙΟ	NS		FUM	BLES			SP	. TEA	MS	
Name	π	UT	A	S	Yds	QH	Int	Yds	TD	PD	FF	FR	Yds	TD	тт	UT	Α	FF	FR
Mack Wilson Sr.	15	10	5	0.0	0.0	1	0	0	0	1	0	0	0	0	0	0	0	0	0
Cameron McGrone	11	9	2	0.0	0.0	0	0	0	0	0	0	0	0	0	1	0	1	0	0
Raekwon McMillan	11	7	4	0.0	0.0	1	0	0	0	0	0	0	0	0	0	0	0	0	0
Jalen Elliott	10	, 6	4	0.0	0.0	0	0	0	0	0	0	0	0	0	0	0	0	0	0
Marcus Jones	10	8	2	0.0	0.0	0	0	0	0	1	0	0	0	0	0	0	0	0	0
Sam Roberts	9	4	5	0.0	0.0	0	0	0	0	0	0	1	0	1	0	0	0	0	0
Harvey Langi	9	4	5	0.0	0.0	0	0	0	0	0	0	0	0	0	1	1	0	0	0
Jahlani Tavai	8	5	3	0.0	0.0	0	0	0	0	0	0	0	0	0	0	0	0	0	0
Carl Davis Jr.	7	5	2	0.0	0.0	0	0	0	0	0	0	0	0	0	0	0	0	0	0
Terrance Mitchell	7	5	2	0.0	0.0	0	0	0	0	1	1	0	0	0	0	0	0	0	0
Ja'Whan Bentley	6	5	1	0.0	0.0	0	0	0	0	0	0	0	0	0	0	0	0	0	0
Ronnie Perkins	6	3	3	1.0	9.0	1	0	0	0	1	0	0	0	0	0	0	0	0	0
Anfernee Jennings	6	5	1	2.0	10.0	3	0	0	0	0	0	0	0	0	0	0	0	0	0
Brad Hawkins	6	5	1	0.0	0.0	0	0	0	0	0	0	0	0	0	1	1	0	0	0
Joshuah Bledsoe	5	3	2	0.0	0.0	0	0	0	0	0	1	1	0	0	1	1	0	0	0
Daniel Ekuale	5	2	3	1.0	9.0	1	0	0	0	1	0	0	0	0	0	0	0	0	0
Joejuan Williams	4	2	2	0.0	9.0 0.0	0	0	0	0	1	0	0	0	0	0	0	0	0	0
,	4	2	2	0.0	0.0	0	0	0	0	0	0	0	0	0	0	0	0	0	0
LaBryan Ray Shaun Wade	4	2	2	0.0	0.0	0	1	0	0	2	0	0	0	0	0	0	0	0	0
	4	3 1	2	0.0	0.0	0	0	0	0	2	0	0	0	0	0	0	0	0	0
Henry Anderson Josh Uche	3	3	0	2.0	13.0	-	0	0	0	0	0	0	-	0	0	0	0	0	0
Devin McCourty	-		-	2.0		1	-		-	-	-	0	0	-	-	-	-	-	•
,	3	1	2		0.0	0	0	0	0	0	0	-	0	0	0	0	0	0	0
Jeremiah Pharms Jr.	3	3	0	0.0	0.0	0	0	0	0	1	0	0	0	0	0	0	0	0	0
Kyle Dugger	3 3	2	1	0.0 0.0	0.0	0	0	0	0	0	0	0	0	0	0	0	0	0	0
Jack Jones	-	3	0		0.0	0	0	0	0	2	1	0	0	0	0	0	0	0	0
Jabrill Peppers	3	2	1	0.0	0.0	0	0	0	0	0	0	0	0	0	0	0	0	0	•
DaMarcus Mitchell	2	1 0	1	1.0 0.0	1.0	1 0	0	0	0	0	1	0 0	0	0 0	1	0	1	0	0
Davon Godchaux	2	-	2		0.0	-	0	0	0	0	0	-	0	-	0	0	0	0	0
Nate Wieland	2	2 1	0	0.0 0.0	0.0 0.0	0 0	0 0	0 0	0	0	0	0 0	0	0 0	0 0	0	0	0	0 0
Jonathan Jones	2		1 1		0.0	-	0	0	0	1	0	0	0	-	0	0	0	0	0
Lawrence Guy		1		0.0		0	-		-	-	-	-		0	-				-
Brenden Schooler	2	1	1	0.0	0.0	0	1	3	0	1	0	0	0	0	2	1	1	0	0
Deatrich Wise Jr.	1	1	0	1.0	10.0	1	0	0 0	0	0	0	0	0	0	0	0	0 0	0 0	0 0
Malcolm Butler	1	1	0	0.0	0.0	0	0	-	0	0	0	1	0	0	0	0	•	•	•
Jalen Mills	1	1	0	0.0	0.0	0	0	0	0	0	0	0	0	0	0	0	0	0	0
Adrian Phillips	1	1	0	0.0	0.0	0	0	0	0	0	0	0	0	0	0	0	0	0	0
Matthew Judon	1	0	1	0.0	0.0	1	0	0	0	1	0	0	0	0	0	0	0	0	0
Cody Davis	0	0	0	0.0	0.0	0	0	0	0	0	0	0	0	0	2	1	1	0	0
Josh Hammond	0	0	0	0.0	0.0	0	0	0	0	0	0	0	0	0	1	0	1	0	0
Kristian Wilkerson	0	0	0	0.0	0.0	0	0	0	0	0	0	0	0	0	1	0	1	0	0
Matt Sokul	0	0	0	0.0	0.0	0	0	0	0	0	0	0	0	0	1	1	0	0	0
Justin Bethel	0	0	0	0.0	0.0	0	0	0	0	0	0	0	0	0	1	1	0	0	0
	181	118	63	8.0	52.0	11	2	3	0	15	4	3	0	1	13	7	6	0	0
FUMBLES	- LOS	T (4-1)									KE							
			Own				tal Tac						ds-Inte			ards Re	eturne	ł	
	No.	Lost		O.B.				ed Tack	les				asses D						
Marcus Jones	1	0	0	1		A-Ass	isted T	ackles				FF-Fo	rced Fu	imbles					
Kevin Harris	1	1	0	0															

BLOG	KED KIC	(S	
	ХР	FG	Ρ
Totals			

Brian Hoyer James Ferentz

J.J. Taylor

Bailey Zappe



NEW ENGLAND PATRIOTS 2021 STATS PACK PATRIOTS PARTICIPATION

Player Agholor, Nelson Anderson, Henry Andrews, David Asiasi, Devin Bailey, Jake Barmore, Christian Bausby, De'Vante Bentley, Ja'Whaun Bethel, Justin Bledsoe, Joshuah Bolden, Brandon Bourne, Kendrick Bower, Tashawn	4 17 1 17 17 17 0	SS 13 0 17 0	DND 0 0	2 0 0	VIN WR sub	CXN at NX WR sub	9 WR	£ WR	WR	DAL sub	CXN WR	at LAC	at CAR	CLE sup	at ATL	WR	at BUF	at IND	× BUF	XAC	at MIA	at BUF
Anderson, Henry Andrews, David Asiasi, Devin Bailey, Jake Barmore, Christian Bausby, De'Vante Bentley, Ja'Whaun Bethel, Justin Bledsoe, Joshuah Bolden, Brandon Bourne, Kendrick	4 17 1 17 17	0 17 0	0	0		WR		WR	-	sub	WR	-		sub	-	W/R	-		X	Y		
Andrews, David Asiasi, Devin Bailey, Jake Barmore, Christian Bausby, De'Vante Bentley, Ja'Whaun Bethel, Justin Bledsoe, Joshuah Bolden, Brandon Bourne, Kendrick	17 1 17 17	17 0	0		sub	cub										VVI V			~	~	VVR	WR
Asiasi, Devin Bailey, Jake Barmore, Christian Bausby, De'Vante Bentley, Ja'Whaun Bethel, Justin Bledsoe, Joshuah Bolden, Brandon Bourne, Kendrick	1 17 17	0	-	0		Sub	sub	sub	IR	IR	IR	IR	IR	IR	IR	IR	IR	IR	IR	IR	IR	IR
Bailey, Jake Barmore, Christian Bausby, De'Vante Bentley, Ja'Whaun Bethel, Justin Bledsoe, Joshuah Bolden, Brandon Bourne, Kendrick	17 17			U	С	С	С	С	С	С	С	С	С	С	С	С	С	С	С	С	С	С
Barmore, Christian Bausby, De'Vante Bentley, Ja'Whaun Bethel, Justin Bledsoe, Joshuah Bolden, Brandon Bourne, Kendrick	17	<u>^</u>	0	16	Х	Х	Х	Х	Х	Х	Х	Х	Х	sub	Х	Х	Х	Х	Х	Х	Х	Х
Bausby, De'Vante Bentley, Ja'Whaun Bethel, Justin Bledsoe, Joshuah Bolden, Brandon Bourne, Kendrick		0	0	0	sub	sub	sub	sub	sub	sub	sub	sub	sub	sub	sub	sub	sub	sub	sub	sub	sub	sub
Bentley, Ja'Whaun Bethel, Justin Bledsoe, Joshuah Bolden, Brandon Bourne, Kendrick	0	2	0	0	sub	sub	sub	sub	sub	sub	DE	sub	sub	DE	sub	sub	sub	sub	sub	sub	sub	sub
Bethel, Justin Bledsoe, Joshuah Bolden, Brandon Bourne, Kendrick	0	0	0	0		si	gned t	to prac	ctice s	quad :	10/27	ps	ps	ps	ps	ps	ps	ps	ps	ps	ps	sub
Bledsoe, Joshuah Bolden, Brandon Bourne, Kendrick	16	16	0	1	LB	LB	LB	Х	LB	LB	LB	LB	LB	LB	LB	LB	LB	LB	LB	LB	LB	LB
Bolden, Brandon Bourne, Kendrick	17	0	0	0	sub	sub	sub	sub	sub	sub	sub	sub	sub	sub	sub	sub	sub	sub	sub	sub	sub	sub
Bourne, Kendrick	0	0	0	2														Х	Х	IR	IR	IR
	17	1	0	0	sub	sub	sub	sub	sub	sub	sub	sub	RB	sub	sub	sub	sub	sub	sub	sub	sub	sub
Bower, Tashawn	17	5	0	0	sub	sub	WR	WR	sub	sub	sub	sub	sub	sub	sub	WR	WR	sub	sub	WR	sub	sub
	2	0	0	0	ps	sub	ps	ps	ps	ps	ps	ps	ps	sub	ps	signe	d by №	linnes	ota Vi	kings		
Brown, Trent	9	9	0	3	RT	Х	X	X	IR	IR	IR	IR	IR	RT	RT	RT	RT	RT	RT	RT	RT	RT
Bryant, Myles	12	2	0	0	ps	ps	ps	sub	sub	ps	sub	sub	sub	sub	sub	sub	DB	sub	DB	sub	*	DB
Cajuste, Yodny	7	2	6	2	X	sub	sub	dnp	RT	RT	sub	sub	dnp	sub	dnp	dnp	dnp	Х	dnp	*	*	dnp
Cardona, Joe	17	0	0	0	sub	sub	sub	sub	sub	sub	sub	sub	sub	sub	sub	sub	sub	sub	sub	sub	sub	sub
Collins, Jamie	10	2	0	0			ed 10/		sub	sub	sub	sub	sub	IR	IR	IR	sub	sub	sub	LB	LB	sub
Davis, Carl	17	4	0	0	sub	sub	sub	sub	sub	sub	DE	sub	DE	sub	sub	DE	sub	DE	sub	sub	sub	Х
Davis, Cody	17	0	0	0	sub	sub	sub	sub	sub	sub	sub	sub	sub	sub	sub	sub	sub	sub	sub	sub	sub	sub
Davis, Sean	1	0	0	0				1 10/1		ps	ps	ps	ps	ps	ps	ps	sub	ps	ps	ps	ps	ps
Dugger, Kyle	15	13	0	0	DB	DB	DB	DB	DB	S	S	S	sub	sub	DB	S	*	DB	DB	DB	X	S
Dugger, Kyle Durant, Yasir	8	15	0	7	sub	RT	sub	sub	sub	sub	X	X	X	X	X	X	Х	*	*	sub	sub	sub
Ekuale, Daniel	7	0	0	0	ps	ps	ps	ps	ps	ps	^ sub	 sub	^ ps	^ ps	ps	ps	^ sub	sub	sub	sub	sub	sub
	3	2	3	0			· ·		LG	LG	sub	dnp						dnp				
Ferentz, James	3 17	2	0	0	ps	ps	ps	ps					dnp	ps	ps	ps	ps		ps	ps	ps	ps
Folk, Nick	17	16	0	0	SUD	SUD	SUD	SUD	SUD	SUD	sub	SUD	SUD	SUD	SUD	SUD	SUD	SUD	SUD	SUD	SUD	SUD
Godchaux, Davon			-	-	NT	NT	NT	NT	NT	NT	sub	NT	NT	NT	NT	NT	NT	NT	NT	NT	NT	NT
Guy, Lawrence	17	17	0	0	DE	DE	DE	DE	DE	DE	DE	DE	DE	DE	DE	DE	DE	DE	DE	DE	DE	DE
Harris, Damien	15	15	0	2	RB	RB	RB	RB	RB	RB	RB	RB	RB	X	RB	RB	RB	X	RB	RB	RB	RB
Harry, N'Keal	12	4	0	2	IR	IR	IR	sub	sub	WR	sub	sub	X	WR	WR	sub	sub	sub	WR	Х	sub	sub
Henry, Hunter	17	10	0	0	TE	TE	sub	TE	TE	TE	sub	TE	sub	TE	sub	sub	sub	TE	sub	TE	TE	TE
Herron, Justin	16	4	1	0	sub	sub	RT	RT	LT	LT	sub	sub	sub	sub	dnp	sub	sub	sub	sub	sub	sub	LT
Hightower, Dont'a	15	15	0	2	LB	LB	LB	LB	LB	LB	Х	LB	LB	LB	LB	LB	LB	LB	LB	LB	Х	LB
Hoyer, Brian	5	0	12	0	dnp	dnp	dnp	dnp	dnp	dnp	sub	dnp	sub	sub	dnp	sub	dnp	dnp	dnp	sub	dnp	dnp
Jackson, J.C.	17	17	0	0	LCB	LCB	LCB	LCB	LCB	LCB	LCB	LCB	LCB	LCB	LCB	LCB	LCB	LCB	LCB	LCB	LCB	LCB
Johnson, Jakob	17	7	0	0	sub	FB	sub	sub	sub	FB	FB	sub	sub	FB	FB	sub	sub	FB	sub	sub	FB	FB
Jones, Jonathan	6	1	0	0	sub	sub	sub	sub	sub	DB	IR	IR	IR	IR	IR	IR	IR	IR	IR	IR	IR	IR
Jones, Mac	17	17	0	0	QB	QB	QB	QB	QB	QB	QB	QB	QB	QB	QB	QB	QB	QB	QB	QB	QB	QB
Judon, Matt	17	16	0	0	LB	LB	LB	LB	LB	LB	LB	LB	LB	LB	LB	LB	LB	LB	LB	sub	LB	sub
Karras, Ted	16	12	0	0	sub	sub	sub	sub	RG	RG	LG	LG	LG	LG	LG	LG	LG	LG	LG	LG	LG	LG
King, Brandon	16	0	0	1	sub	sub	sub	sub	sub	sub	sub	Х	sub	sub	sub	sub	sub	sub	sub	sub	sub	sub
LaCosse, Matt	1	0	0	0	ps	ps	ps	ps	ps	ps	ps	ps	ps	sub	ps	ps	ps	ps	ps	ps	ps	ps
Langi, Harvey	7	1	0	0	sub	sub	sub	sub	sub	sub	LB	IR	IR	IR	IR	IR	IR	IR	IR	IR	IR	IR
Mason, Shaq	15	15	0	2	RG	RG	RG	RG	Х	х	RG	RG	RG	RG	RG	RG	RG	RG	RG	RG	RG	RG
McCourty, Devin	17	17	0	0	S	S	S	S	S	S	S	S	S	S	S	S	S	S	S	S	S	S
Meyers, Jakobi	17	16	0	0	WR	WR	WR	WR	WR	sub	WR	WR	WR	WR	WR	WR	WR	WR	WR	WR	WR	WR
Mills, Jalen	16	16	0	1	RCB	RCB	RCB	RCB	X	RCB	RCB	RCB	RCB	RCB	RCB	RCB	RCB	RCB	RCB	RCB	RCB	*
Munson, Calvin	6	0	0	0				ni prad				sub	sub	sub	sub	sub	sub		ed by		_	
Nordin, Quinn	0	0	0	1	X	IR		IR			IR	IR	IR		IR	IR	PS		PS		PS	PS
Olszewski, Gunner	16	0	0	1	sub	sub	sub	sub	sub	sub	sub	sub	sub	X	sub	sub	sub	sub	sub	sub	sub	sub
Onwenu, Mike	16	8	0	0	LG	LG	LG	LG	*	sub	RT	RT	RT	sub	sub	sub	sub	sub	TE	sub	sub	sub
Ozigbo, Devine	0	0	1	0	10	10	10	10							quad 1			dnp	ps	ps	ps	ps
	0	0	0	13	х	Х	v	Х	Х										-	IR	IR	
Perkins, Ronnie Phillips, Adrian	17	13	0	0	S	S	X S	S	S	X	X	X S	X S	X S	X S	X	X S	IR S	IR	IK S	IR S	IR
	0	0	1	0						sub	sub					sub			sub			sub
Redmond, Alex			0		ps	ps	ps	ps	dnp	ps	ps	ps	ps	ps	ps	ps	ps	ps	ps	ps	ps	ps
Ross, D'Angelo	3	1	<u> </u>	0	ps	ps	ps	ps	ps	ps	ps	ps	ps	ps	ps	ps	ps	ps	sub	sub	DB	sub
Sherman, William	1	0	0	0	ps	ps	ps	ps	sub	ps	ps	ps	ps	ps	ps	ps	ps	ps	ps	ps	ps	ps
Slater, Matthew	17	0	0	0	sub	sub	sub	sub	sub	sub	sub	sub	sub	sub	sub	sub	sub	sub	sub	sub	sub	sub
Smith, Jonnu	16	11	0	1	TE	sub	TE	sub	TE	TE	TE	TE	TE	X	TE	TE	TE	sub	TE	sub	sub	TE
Stevenson, Rhamondre	12	2	0	4	sub	Х	Х	Х	sub	sub	Х	sub	sub	RB	sub	sub	sub	RB	*	sub	sub	sub
Stidham, Jarrett	0	0	0	8	pup	pup	pup	pup	pup	pup	pup	pup	pup	Х	Х	Х	Х	Х	Х	Х	Х	Х
Taylor, J.J.	5	0	1	9	Х	sub	sub	sub	Х	Х	sub	Х	Х	sub	Х	Х	*	*	dnp	Х	Х	Х
Tavai, Jahlani	13	0	0	1	ps	ps	sub	sub	ps	sub	sub	sub	sub	sub	sub	sub	Х	sub	sub	sub	sub	sub
Uche, Josh	12	0	0	1	sub	sub	Х	sub	sub	sub	sub	sub	sub	sub	IR	IR	IR	IR	sub	sub	sub	sub
Van Noy, Kyle	16	8	0	1	sub	Х	sub	LB	sub	sub	LB	sub	LB	LB	sub	LB	LB	sub	LB	LB	LB	LB
Wade, Shaun	3	0	0	12	Х	Х	Х	Х	Х	Х	Х	Х	Х	Х	sub	sub	Х	sub	Х	Х	*	*
White, James	3	0	0	0	sub	sub	sub	IR	IR	IR	IR	IR	IR	IR	IR	IR	IR	IR	IR	IR	IR	IR
	3	1	0	0	ps	ps	ps	ps	ps	ps	ps	ps	sub	ps	ps	ps	ps	ps	sub	WR	ps	Х
Wilkerson, Kristian	12	1	0	5	sub	sub	sub	Х	CB	Х	sub	sub	sub	sub	sub	sub	sub	X	Х	Х	sub	RCE
Wilkerson, Kristian		-																				
Wilkerson, Kristian Williams, Joejuan	13	0	0	0				sub				_										Х
Wilkerson, Kristian Williams, Joejuan Winovich, Chase			-		sub	sub	sub	sub DE	sub	sub	IR	IR	IR	IR	sub	sub	sub	sub	sub *	sub	sub	X sub
Wilkerson, Kristian Williams, Joejuan	13	0	0	0				sub DE LT											sub			X sub X

KEY: Not on active roster



NEW ENGLAND PATRIOTS 2021 STATS PACK GAME-BY-GAME STARTERS

					20	21 OFFE	SIVE ST	ARTERS BY	GAME			
Date	Opponent	WR	LT	LG	C 20	RG	RT	TE	TE	WR	QB	RB
09/12	Miami	Agholor	Wynn	Onwenu	Andrews	Mason	Brown	Henry	Smith	Meyers	Jones	Harris
09/19	at N.Y. Jets	Agholor	Wynn	Onwenu	Andrews	Mason	Durant	Henry	Johnson (FB)	Meyers	Jones	Harris
09/26	New Orleans	Agholor	Wynn	Onwenu	Andrews	Mason	Herron	Bourne (WR)	Smith	Meyers	Jones	Harris
10/03	Tampa Bay	Agholor	Wynn	Onwenu	Andrews	Mason	Herron	Henry	Bourne (WR)	Meyers	Jones	Harris
10/10	at Houston	Agholor	Herron	Ferentz	Andrews	Karras	Cajuste	Henry	Smith	Meyers	Jones	Harris
10/17	Dallas	Harry	Herron	Ferentz	Andrews	Karras	Cajuste	Henry	Smith	Johnson (FB)	Jones	Harris
10/24	N.Y. Jets	Agholor	Wynn	Karras	Andrews	Mason	Onwenu	Johnson (FB)	Smith	Meyers	Jones	Harris
10/31	at L.A. Chargers	Agholor	Wynn	Karras	Andrews	Mason	Onwenu	Henry	Smith	Meyers	Jones	Harris
11/07	at Carolina	Agholor	Wynn	Karras	Andrews	Mason	Onwenu	Bolden (RB)	Smith	Meyers	Jones	Harris
11/14	Cleveland	Harry	Wynn	Karras	Andrews	Mason	Brown	Henry	Johnson (FB)	Meyers	Jones	Stevenson
11/18	at Atlanta	Agholor	Wynn	Karras	Andrews	Mason	Brown	Harry (WR)	Smith	Meyers	Jones	Harris
11/28	Tennessee	Harry	Wynn	Karras	Andrews	Mason	Brown		Bourne (WR)	Meyers	Jones	Harris
12/06	at Buffalo	Agholor	Wynn	Karras	Andrews	Mason	Brown	Bourne (WR)	Smith	Meyers	Jones	Harris
12/18 12/26	at Indianapolis Buffalo	Agholor	Wynn	Karras	Andrews	Mason	Brown	Henry	Smith Smith	Meyers	Jones	Stevenson
01/02	Jacksonville	Harry	Wynn	Karras	Andrews	Mason	Brown	Onwenu (TE)	Smith	Meyers	Jones	Harris
01/02	at Miami	Wilkerson	Wynn Wwnn	Karras Karras	Andrews	Mason Mason	Brown	Henry	Bourne (WR)	Meyers	Jones	Harris
01/09	at Buffalo	Agholor Agholor	Wynn Herron	Karras Karras	Andrews Andrews	Mason Mason	Brown Brown	Henry Henry	Johnson (FB) Smith	Meyers Meyers	Jones Jones	Harris Harris
01/15		Agrioloi	TIEITUIT	Karras				ARTERS BY		Meyers	JUIES	TIGHTS
Date	Opponent	DL	DL	DL	LB	LB	LB	DB	LCB	RCB	S	S
09/12	Miami	Wise	Godchaux	Guy	Judon	Bentley	Hightower	Dugger	Jackson	Mills	Phillips	McCourty
09/19	at N.Y. Jets	Wise	Godchaux	Guy	Judon	Bentley	Hightower	Dugger	Jackson	Mills	Phillips	McCourty
09/26	New Orleans	Wise	Godchaux	Guy	Judon	Bentley	Hightower	Dugger	Jackson	Mills	Phillips	McCourty
10/03	Tampa Bay	Wise	Godchaux	Guy	Judon	Van Noy	Hightower	Dugger	Jackson	Mills	Phillips	McCourty
10/10	at Houston	Wise	Godchaux	Guy	Judon	Bentley	Hightower	Dugger	Jackson	Williams	Phillips	McCourty
10/17	Dallas	Wise	Godchaux	Guy	Judon	Bentley	Hightower	Jones	Jackson	Mills	Dugger	McCourty
10/24	N.Y. Jets	Barmore	Ca. Davis	Guy	Judon	Bentley	Van Noy	Langi (LB)	Jackson	Mills	Dugger	McCourty
10/31	at L.A. Chargers	Wise	Godchaux	Guy	Judon	Bentley	Hightower	Dugger	Jackson	Mills	Phillips	McCourty
11/07	at Carolina	Ca. Davis	Godchaux	Guy	Judon	Bentley	Hightower	Van Noy (LB)	Jackson	Mills	Phillips	McCourty
11/14	Cleveland	Barmore	Godchaux	Guy	Judon	Bentley	-	Van Noy (LB)	Jackson	Mills	Phillips	McCourty
11/18	at Atlanta	Wise	Godchaux	Guy	Judon	Bentley	Hightower	Dugger	Jackson	Mills	Phillips	McCourty
11/28	Tennessee	Ca. Davis	Godchaux	Guy	Judon	Bentley	-	Van Noy (LB)	Jackson	Mills	Dugger	McCourty
12/06	at Buffalo	Wise	Godchaux	Guy	Judon	Bentley	Hightower	Bryant	Jackson	Mills	Phillips	McCourty
12/18	at Indianapolis	Ca. Davis	Godchaux	Guy	Judon	Bentley	Hightower	Dugger	Jackson	Mills	Phillips	McCourty
12/26	Buffalo	Van Noy (LB)	Godchaux	Guy	Judon	Bentley	Hightower	Bryant	Jackson	Mills	Dugger	McCourty
01/02	Jacksonville	Van Noy (LB)	Godchaux	Guy	Collins	Bentley	Hightower	Dugger	Jackson	Mills	Phillips	McCourty
01/09	at Miami at Buffalo	Van Noy (LB)		Guy	Judon	Bentley	Collins	Ross	Jackson	Mills	Dugger	McCourty
01/15	at Dullaio	Wise	Godchaux		Van Noy -BY-GAM	Bentley	Hightower	Bryant	Jackson	Williams	Dugger	McCourty
Date	Opponent		202		-DI-GAM	L INACI	VL3					
09/12	Miami	Asiasi	Perkins	Wade	Cajuste	Taylor	Nordin					
09/19	at N.Y. Jets	Asiasi	Perkins	Wade	Brown	Stevenson	Van Noy					
09/26	New Orleans	Asiasi	Perkins	Wade	Brown	Stevenson	Uche					
10/03	Tampa Bay	Asiasi	Perkins	Wade	Brown	Stevenson	Bentley	Williams				
10/10	at Houston	Asiasi	Perkins	Wade	Mason	Taylor	Mills					
10/17	Dallas	Asiasi	Perkins	Wade	Mason	Taylor	Williams					
10/24	N.Y. Jets	Asiasi	Perkins	Wade	Durant	Stevenson	Hightower					
10/31	at L.A. Chargers	Asiasi	Perkins	Wade	Durant	Taylor	King					
11/07	at Carolina	Asiasi	Perkins	Wade	Durant	Taylor	Harry					
11/14	Cleveland	Stidham	Perkins	Wade	Durant	Harris	Olszewski	Smith				
11/18	at Atlanta	Asiasi	Perkins	Stidham	Durant	Taylor						
11/28	Tennessee	Asiasi	Perkins Porkins	Stidham Stidham	Durant	Taylor Taylor	Wada					
12/06 12/18	at Buffalo at Indianapolis	Asiasi Asiasi	Perkins Bledsoe	Stidham Stidham	Durant Cajuste	Tavai Harris	Wade Williams					
12/18	Buffalo	Asiasi	Bledsoe	Stidham	Wade	Agholor	Williams					
01/02	Jacksonville	Asiasi	Harry	Stidham	Williams	Taylor	Windfis	Agholor				
01/02	at Miami	Asiasi	Dugger		Hightower	Taylor						
01/09					5		Ca Davia	Munn				
01/15	at Buffalo	Asiasi	wiikerson	Suunam	Winovich	Taylor	Ca. Davis	Wynn	l			



AS OF SEPTEMBER 4, 2022

								TEMBER 4, 2022			
					HABETICAL RO					NUMERICAL ROSTER	
	NAME	POS	HT	WT	BORN		COLLEGE	H.S. HOMETOWN	#	NAME	POS
	Agholor, Nelson	WR	6-0	198	5/24/1993	8	Southern California	Tampa, Fla.	1	DeVante Parker	WR
	Andrews, David	c	6-3	300	7/10/1992	8	Georgia	Johns Creek, Ga.	2	Jalen Mills	DB
	Bailey, Jake	P DL	6-2 6-5	205 310	6/18/1997	4	Stanford Alabama	Solana Beach, Calif.	3 4	Jabrill Peppers	DB QB
	Barmore, Christian Bentley, Ja'Whaun	LB	6-5 6-2	244	7/28/1999 8/24/1996	2 5	Purdue	Philadelphia, Pa. Glenarden. Md.	4 5	Bailey Zappe Brian Hoyer	QB
	Bledsoe, Joshuah	S	5-11	244	12/30/1998	2	Missouri	Houston, Texas	6	Nick Folk	K
	Bourne, Kendrick	WR	6-1	190	8/4/1995	6	Eastern Washington	Portland, Ore.	7	Jake Bailey	P
	Brown, Trent	OL	6-8	370	4/13/1993	8	Florida	Albany, Ga.	8	Ja'Whaun Bentley	LB
	Bryant, Myles	DB	5-9	185	1/2/1998	3	Washington	Pasadena, Claif.	9	Matthew Judon	LB
	Cajuste, Yodny	OL	6-5	310	2/21/1996	4	West Virginia	Miami, Fla.	10	Mac Jones	QB
	Cardona, Joe	LS	6-3	245	4/16/1992	8	Navy	El Cajon, Calif.	13	Jack Jones	DB
	Davis Jr., Carl	DL	6-5	320	3/2/1992	8	lowa	Detroit, Mich.	14	Ty Montgomery	WR
	Davis, Cody	DB	6-2	203	6/6/1989	10	Texas Tech	Stephenville, Texas	15	Nelson Agholor	WR
	Dugger, Kyle	DB	6-2	220	3/22/1996	3	Lenoir-Rhyne	Decatur, Ga.	16	Jakobi Meyers	WR
	Ekuale, Daniel	DL	6-3	305	1/13/1994	4	Washington State	Pago Pago, Amer. Somoa	18	Matthew Slater	WR
	Folk, Nick	к	6-1	222	11/5/1984	15	Arizona	Sherman Oaks, Calif.	21	Adrian Phillips	DB
92	Godchaux, Davon	DL	6-3	311	11/11/1994	6	Louisiana State	Plaquemine, La.	22	Cody Davis	DB
	Guy, Lawrence	DL	6-4	315	3/17/1990	12	Arizona State	Las Vegas, Nev.	23	Kyle Dugger	DB
37	Harris, Damien	RB	5-11	213	2/11/1997	4	Alabama	Richmond, Ky.	24	Joshuah Bledsoe	S
85	Henry, Hunter	TE	6-5	250	12/7/1994	7	Arkansas	Little Rock, Ark.	25	Marcus Jones	DB
75	Herron, Justin	OL	6-5	305	11/27/1995	3	Wake Forest	Potomac, Md.	26	Shaun Wade	CB
63	Hines, Chasen	OL	6-3	330	4/3/2000	R	Louisiana State	Marshall, Texas	27	Myles Bryant	DB
	Hoyer, Brian	QB	6-2	216	10/13/1985	14	Michigan State	North Olmstead, Ohio	30	Mack Wilson Sr.	LB
58	Jennings, Anfernee	LB	6-3	259	5/1/1997	3	Alabama	Dadeville, Ala.	31	Jonathan Jones	DB
13	Jones, Jack	DB	5-11	175	12/20/1997	R	Arizona State	Long Beach, Calif.	32	Devin McCourty	DB
31	Jones, Jonathan	DB	5-10	190	9/20/1993	7	Auburn	Carrollton, Ga.	35	Pierre Strong Jr.	RB
10	Jones, Mac	QB	6-3	214	9/5/1998	2	Alabama	Jacksonville, Fla.	37	Damien Harris	RB
25	Jones, Marcus	DB	5-8	175	10/22/1998	R	Houston	Enterprise, Ala.	38	Rhamondre Stevenson	RB
9.	Judon, Matthew	LB	6-3	261	8/15/1992	7	Grand Valley State	West Bloomfield, Mich.	41	Brenden Schooler	DB
32	McCourty, Devin	DB	5-10	195	8/13/1987	13	Rutgers	Nyack, N.Y.	46	Raekwon McMillan	LB
46	McMillan, Raekwon	LB	6-2	242	11/17/1995	6	Ohio State	Hinseville, Ga.	48	Jahlani Tavai	LB
16	Meyers, Jakobi	WR	6-2	200	11/9/1996	4	North Carolina State	Lithonia, Ga.	49	Joe Cardona	LS
2	Mills, Jalen	DB	6-0	191	4/6/1994	7	Louisiana State	Dallas, Texas	55	Josh Uche	LB
97	Mitchell, DaMarcus	DL	6-3	260	12/13/1998	R	Purdue	Thibodaux, La.	58	Anfernee Jennings	LB
14	Montgomery, Ty	WR	6-0	216	1/22/1993	8	Stanford	Dallas, Texas	60	David Andrews	С
71	Onwenu, Mike	OL	6-3	350	12/10/1997	3	Michigan	Detroit, Mich.	63	Chasen Hines	OL
1	Parker, DeVante	WR	6-3	219	1/20/1993	8	Louisville	Louisville, Ky.	69	Cole Strange	OL
3	Peppers, Jabrill	DB	5-11	215	3/4/1995	6	Michigan	Paramus, N.J.	71	Mike Onwenu	OL
21	Phillips, Adrian	DB	5-11	210	3/28/1992	9	Texas	Garland, Texas	72	Yodny Cajuste	OL
96	Roberts, Sam	DL	6-5	295	4/14/1998	R	Northwest Missouri St.	Waynesville, Mo.	75	Justin Herron	OL
	Schooler, Brenden	DB	6-1	205	5/30/1997	R	Texas	Dana Point, Calif.	76	Isaiah Wynn	OL
	Slater, Matthew	WR	6-0	205	9/9/1985	15	UCLA	Anaheim, Calif.	77	Trent Brown	OL
			6-3	248	8/22/1995	6	Florida Internnational	Ocala, Fla.	81	Jonnu Smith	TE
81	Smith, Jonnu	TE				2	Oklahoma	Las Vegas, Nev.			TE
81 38	Stevenson, Rhamondre	RB	6-0	230	2/23/1998	-			84	Kendrick Bourne	WR
81 38 69	Stevenson, Rhamondre Strange, Cole	RB OL	6-0 6-5	305	7/31/1998	R	Chattanooga	Knoxville, Tenn.	85	Hunter Henry	WR TE
81 38 69 35	Stevenson, Rhamondre Strange, Cole Strong Jr., Pierre	RB OL RB	6-0 6-5 5-11	305 205		R R	Chattanooga South Dakota State	Knoxville, Tenn. Little Rock, Ark.	85 90	Hunter Henry Christian Barmore	WR TE DL
81 38 69 35 48	Stevenson, Rhamondre Strange, Cole Strong Jr., Pierre Tavai, Jahlani	RB OL RB LB	6-0 6-5 5-11 6-2	305 205 246	7/31/1998 12/10/1998 9/28/1996	R R 4	South Dakota State Hawaii	Knoxville, Tenn. Little Rock, Ark. Inglewood, Calif.	85 90 91	Hunter Henry Christian Barmore Deatrich Wise Jr.	WR TE DL DL
81 38 69 35 48 55	Stevenson, Rhamondre Strange, Cole Strong Jr., Pierre Tavai, Jahlani Uche, Josh	RB OL RB LB LB	6-0 6-5 5-11 6-2 6-3	305 205 246 245	7/31/1998 12/10/1998 9/28/1996 9/18/1998	R R 4 3	South Dakota State Hawaii Michigan	Knoxville, Tenn. Little Rock, Ark. Inglewood, Calif. Miami, Fla.	85 90 91 92	Hunter Henry Christian Barmore Deatrich Wise Jr. Davon Godchaux	WR TE DL DL DL
81 38 69 35 48 55 26	Stevenson, Rhamondre Strange, Cole Strong Jr., Pierre Tavai, Jahlani Uche, Josh Wade, Shaun	RB OL RB LB LB CB	6-0 6-5 5-11 6-2 6-3 6-1	305 205 246 245 191	7/31/1998 12/10/1998 9/28/1996 9/18/1998 9/16/1998	R R 4 3 2	South Dakota State Hawaii Michigan Ohio State	Knoxville, Tenn. Little Rock, Ark. Inglewood, Calif. Miami, Fla. Jacksonville, Fla.	85 90 91 92 93	Hunter Henry Christian Barmore Deatrich Wise Jr. Davon Godchaux Lawrence Guy	WR TE DL DL DL DL
81 38 69 35 48 55 26 30	Stevenson, Rhamondre Strange, Cole Strong Jr., Pierre Tavai, Jahlani Uche, Josh Wade, Shaun Wilson Sr., Mack	RB OL RB LB CB LB	6-0 6-5 5-11 6-2 6-3 6-1 6-1	305 205 246 245 191 233	7/31/1998 12/10/1998 9/28/1996 9/18/1998 9/16/1998 2/14/1998	R R 3 2 4	South Dakota State Hawaii Michigan Ohio State Alabama	Knoxville, Tenn. Little Rock, Ark. Inglewood, Calif. Miami, Fla. Jacksonville, Fla. Montgomery, Ala.	85 90 91 92 93 95	Hunter Henry Christian Barmore Deatrich Wise Jr. Davon Godchaux Lawrence Guy Daniel Ekuale	WR TE DL DL DL DL DL
81 38 69 35 48 55 26 30 91	Stevenson, Rhamondre Strange, Cole Strong Jr., Pierre Tavai, Jahlani Uche, Josh Wade, Shaun Wilson Sr., Mack Wilso Jr., Deatrich	RB OL RB LB CB LB DL	6-0 6-5 5-11 6-2 6-3 6-1 6-1 6-5	305 205 246 245 191 233 275	7/31/1998 12/10/1998 9/28/1996 9/18/1998 9/16/1998 2/14/1998 7/26/1994	R 4 3 2 4 6	South Dakota State Hawaii Michigan Ohio State Alabama Arkansas	Knoxville, Tenn. Little Rock, Ark. Inglewood, Calif. Miami, Fla. Jacksonville, Fla. Montgomery, Ala. Carrollton, Texas	85 90 91 92 93 95 96	Hunter Henry Christian Barmore Deatrich Wise Jr. Davon Godchaux Lawrence Guy Daniel Ekuale Sam Roberts	WR TE DL DL DL DL DL
81 38 69 35 48 55 26 30 91 76	Stevenson, Rhamondre Strange, Cole Strong Jr., Pierre Tavai, Jahlani Uche, Josh Wade, Shaun Wilson Sr., Mack Wise Jr., Deatrich Wynn, Isaiah	RB OL RB LB CB LB DL OL	6-0 6-5 5-11 6-2 6-3 6-1 6-1 6-5 6-5 6-2	305 205 246 245 191 233 275 310	7/31/1998 12/10/1998 9/28/1996 9/18/1998 9/16/1998 2/14/1998 7/26/1994 12/9/1995	R 4 3 2 4 6 5	South Dakota State Hawaii Michigan Ohio State Alabama Arkansas Georgia	Knoxville, Tenn. Little Rock, Ark. Inglewood, Calif. Miami, Fla. Jacksonville, Fla. Montgomery, Ala. Carrollton, Texas St. Petersburg, Fla.	85 90 91 92 93 95 96 97	Hunter Henry Christian Barmore Deatrich Wise Jr. Davon Godchaux Lawrence Guy Daniel Ekuale Sam Roberts DaMarcus Mitchell	WR TE DL DL DL DL DL DL
81 38 69 35 48 55 26 30 91 76	Stevenson, Rhamondre Strange, Cole Strong Jr., Pierre Tavai, Jahlani Uche, Josh Wade, Shaun Wilson Sr., Mack Wilso Jr., Deatrich	RB OL RB LB CB LB DL	6-0 6-5 5-11 6-2 6-3 6-1 6-1 6-5	305 205 246 245 191 233 275	7/31/1998 12/10/1998 9/28/1996 9/18/1998 9/16/1998 2/14/1998 7/26/1994	R 4 3 2 4 6	South Dakota State Hawaii Michigan Ohio State Alabama Arkansas	Knoxville, Tenn. Little Rock, Ark. Inglewood, Calif. Miami, Fla. Jacksonville, Fla. Montgomery, Ala. Carrollton, Texas	85 90 91 92 93 95 96	Hunter Henry Christian Barmore Deatrich Wise Jr. Davon Godchaux Lawrence Guy Daniel Ekuale Sam Roberts	WR TE DL DL DL DL DL
81 38 69 35 48 55 26 30 91 76 4	Stevenson, Rhamondre Strange, Cole Strong Jr., Pierre Tavai, Jahlani Uche, Josh Wade, Shaun Wilson Sr., Mack Wilson Sr., Mack Wilson Jr., Deatrich Wynn, Isaiah Zappe, Bailey	RB OL RB LB CB LB DL OL	6-0 6-5 5-11 6-2 6-3 6-1 6-1 6-5 6-5 6-2	305 205 246 245 191 233 275 310	7/31/1998 12/10/1998 9/28/1996 9/18/1998 9/16/1998 2/14/1998 7/26/1994 12/9/1995	R 4 3 2 4 6 5	South Dakota State Hawaii Michigan Ohio State Alabama Arkansas Georgia	Knoxville, Tenn. Little Rock, Ark. Inglewood, Calif. Miami, Fla. Jacksonville, Fla. Montgomery, Ala. Carrollton, Texas St. Petersburg, Fla.	85 90 91 92 93 95 96 97 98	Hunter Henry Christian Barmore Deatrich Wise Jr. Davon Godchaux Lawrence Guy Daniel Ekuale Sam Roberts DaMarcus Mitchell Carl Davis Jr.	WR TE DL DL DL DL DL DL
81 38 69 35 48 55 26 30 91 76 4 PRACT	Stevenson, Rhamondre Strange, Cole Strong Jr., Pierre Taval, Jahlani Uche, Josh Wade, Shaun Wilson Sr., Mack Wilson Sr., Mack Wise Jr., Deatrich Wynn, Isaiah Zappe, Bailey ICE SQUAD	RB OL RB LB CB LB DL OL QB	6-0 6-5 5-11 6-2 6-3 6-1 6-1 6-5 6-2 6-1	305 205 246 245 191 233 275 310 220	7/31/1998 12/10/1998 9/28/1996 9/18/1998 9/16/1998 2/14/1998 7/26/1994 12/9/1995 4/26/1999	R 4 3 2 4 6 5 R	South Dakota State Hawaii Michigan Ohio State Alabama Arkansas Georgia Western Kentucky	Knoxville, Tenn. Little Rock, Ark. Inglewood, Calif. Miami, Fla. Jacksonville, Fla. Montgomery, Ala. Carrollton, Texas St. Petersburg, Fla. Victroria, Texas	85 90 91 92 93 95 96 97 98 PRAC	Hunter Henry Christian Barmore Deatrich Wise Jr. Davon Godchaux Lawrence Guy Daniel Ekuale Sam Roberts DaMarcus Mitchell Carl Davis Jr. TICE SQUAD	WR TE DL DL DL DL DL DL DL
81 38 69 35 48 55 26 30 91 76 4 PRACT #	Stevenson, Rhamondre Strange, Cole Strong Jr., Pierre Tavai, Jahlani Uche, Josh Wade, Shaun Wilson Sr., Mack Wise Jr., Deatrich Wynn, Isalah Zappe, Bailey ICE SQUAD NAME	RB OL RB LB CB LB DL OL QB	6-0 6-5 5-11 6-2 6-3 6-1 6-1 6-5 6-2 6-1 HT	305 205 246 245 191 233 275 310 220	7/31/1998 12/10/1998 9/28/1996 9/18/1998 9/16/1998 2/14/1998 7/26/1994 12/9/1995 4/26/1999 BORN	R 4 3 2 4 6 5 R YR	South Dakota State Hawaii Michigan Ohio State Alabama Arkansas Georgia Western Kentucky COLLEGE	Knoxville, Tenn. Little Rock, Ark. Inglewood, Calif. Miami, Fla. Jacksonville, Fla. Montgomery, Ala. Carroliton, Texas St. Petersburg, Fla. Victroria, Texas	85 90 91 92 93 95 96 97 98 PRAC	Hunter Henry Christian Barmore Deatrich Wise Jr. Davon Godchaux Lawrence Guy Daniel Ekuale Sam Roberts DaMarcus Mitchell Carl Davis Jr. TICE SQUAD NAME	WR TE DL DL DL DL DL DL
81 38 69 35 48 55 26 30 91 76 4 PRACT # 80	Stevenson, Rhamondre Strange, Cole Strong Jr., Pierre Tavai, Jahlani Uche, Josh Wade, Shaun Wilson Sr., Mack Wilson Sr., Mack Wilson Sr., Mack Wilson Sr., Mack Wison Sr., Mack Wynn, Isaiah Zappe, Bailey ICE SQUAD NAME Bowden Jr., Lynn	RB OL RB LB CB LB DL OL QB POS WR	6-0 6-5 5-11 6-2 6-3 6-1 6-1 6-5 6-2 6-1 HT 6-1	305 205 246 245 191 233 275 310 220 WT 203	7/31/1998 12/10/1998 9/28/1996 9/18/1998 9/16/1998 9/16/1998 2/14/1998 7/26/1994 12/9/1995 4/26/1999 EORN 10/14//997	R 4 3 2 4 6 5 R 7 R 3	South Dakota State Hawaii Michigan Ohio State Alabama Arkansas Georgia Western Kentucky COLLECE Kentucky	Knoxville, Tenn. Little Rock, Ark. Inglewood, Calif. Miami, Fla. Jacksonville, Fla. Montgomery, Ala. Carroliton, Texas St. Petersburg, Fla. Victroria, Texas H.S. HOMETOWN Youngstown, Ohio	85 90 91 92 93 95 96 97 98 PRAC # 29	Hunter Henry Christian Barmore Deatrich Wise Jr. Davon Godchaux Lawrence Guy Daniel Ekuale Sam Roberts DaMarcus Mitchell Carl Davis Jr. TICE SQUAD NAME Brad Hawkins	WR TE DL DL DL DL DL DL DL DL DL DL
81 38 69 35 48 55 26 30 91 76 4 PRACT # 80 65	Stevenson, Rhamondre Strange, Cole Strong Jr., Pierre Tavai, Jahlani Uche, Josh Wade, Shaun Wilson Sr., Mack Wilson Sr., Mack Wise Jr., Deatrich Wynn, Isaiah Zappe, Bailey ICE SQUAD NAME Bowden Jr., Lynn Ferentz, James	RB OL RB LB CB LB OL QB POS WR OL	6-0 6-5 5-11 6-2 6-3 6-1 6-1 6-5 6-2 6-1 HT 6-1 6-2	305 205 246 245 191 233 275 310 220 WT 203 300	7/31/1998 12/10/1998 9/28/1996 9/16/1998 9/16/1998 2/14/1998 7/26/1994 12/9/1995 4/26/1999 BORN 10/14/1997 6/5/1989	R 4 3 2 4 6 5 R 7 7	South Dakota State Hawaii Michigan Ohio State Alabama Arkansas Georgia Western Kentucky COLLEGE Kentucky Iowa	Knoxville, Tenn. Little Rock, Ark. Inglewood, Calif. Miami, Fla. Jacksonville, Fla. Montgomery, Ala. Carroliton, Texas St. Petersburg, Fla. Victroria, Texas H.S. HOMETOWN Youngstown, Ohio Iowa City, Iowa	85 90 91 92 93 95 96 97 98 PRAC # 29 36	Hunter Henry Christian Barmore Deatrich Wise Jr. Davon Godchaux Lawrence Guy Daniel Ekuale Sam Roberts DaMarcus Mitchell Carl Davis Jr. TICE SQUAD NAME Brad Hawkins Kevin Harris	WR TE DL DL DL DL DL DL DL DL BB RB
81 38 69 35 48 55 26 30 91 76 4 PRACT # 80 65 36	Stevenson, Rhamondre Strange, Cole Strong Jr., Pierre Tavai, Jahlani Uche, Josh Wade, Shaun Wilson Sr., Mack Wise Jr., Deatrich Wynn, Isaiah Zappe, Bailey ICE SQUAD NAME Bowden Jr., Lynn Ferentz, James Harris, Kevin	RB OL RB LB CB DL OL QB POS WR OL RB	6-0 6-5 5-11 6-2 6-3 6-1 6-1 6-5 6-2 6-1 HT 6-1 6-2 5-10	305 205 246 245 191 233 275 310 220 WT 203 300 225	7/31/1998 12/10/1998 9/28/1996 9/18/1998 9/16/1998 2/14/1998 12/9/1995 4/26/1999 10/14/1997 6/5/1989 11/17/2000	R 4 3 2 4 6 5 R 8 7 7 R	South Dakota State Hawaii Michigan Ohio State <u>Alabama</u> Arkansas Georgia Western Kentucky Western Kentucky COLLECE Kentucky Iowa South Carolina	Knoxville, Tenn. Little Rock, Ark. Inglewood, Calif. Miami, Fla. Jacksonville, Fla. Montgomery, Ala. Carrollton, Texas St. Petersburg, Fla. Victroria, Texas H.S. HOMETOWN Youngstown, Ohio Iowa City, Iowa Hinesville, Ga.	85 90 91 92 93 95 96 97 98 PRAC # 29 36 39	Hunter Henry Christian Barmore Deatrich Wise Jr. Davon Godchaux Lawrence Guy Daniel Ekuale Sam Roberts DaMarcus Mitchell Carl Davis Jr. CTICE SQUAD NAME Brad Hawkins Kevin Harris Terrance Mitchell	WR TE DL DL DL DL DL DL DL DL DL DB RB RB DB
81 38 69 35 48 55 26 30 91 76 4 PRACT # 80 65 36 29	Stevenson, Rhamondre Strange, Cole Strong Jr., Pierre Tavai, Jahlani Uche, Josh Wade, Shaun Wilson Sr., Mack Wilson Sr., Mack Wilson Sr., Mack Wilson Sr., Mack Wynn, Isaiah Zappe, Bailey ICE SQUAD NAME Bowden Jr., Lynn Ferentz, James Harris, Kevin Hawkins, Brad	RB OL RB LB CB LB DL OL QB VR WR OL RB DB	6-0 6-5 5-11 6-2 6-3 6-1 6-1 6-5 6-2 6-1 6-1 6-2 5-10 6-1	305 205 246 245 191 233 275 310 220 WT 203 300 225 221	7/31/1998 12/10/1998 9/28/1996 9/18/1998 9/16/1998 2/14/1998 7/26/1994 12/9/1995 4/26/1999 0/14/1997 6/5/1989 11/17/2000 7/26/1998	R 4 3 2 4 6 5 R 3 7 R 3 7 R R	South Dakota State Hawaii Michigan Ohio State Alabama Arkansas Georgia Western Kentucky Western Kentucky Iowa South Carolina Michigan	Knoxville, Tenn. Little Rock, Ark. Inglewood, Calif. Miami, Fla. Jacksonville, Fla. Montgomery, Ala. Carroliton, Texas St. Petersburg, Fla. Victroria, Texas H.S. HOMETOWN Youngstown, Ohio Iowa City, Iowa Hinesville, Ga. Camden, N.J.	85 90 91 92 93 95 96 97 98 PRAC # 29 36 39 42	Hunter Henry Christian Barmore Deatrich Wise Jr. Davon Godchaux Lawrence Guy Daniel Ekuale Sam Roberts DaMarcus Mitchell Carl Davis Jr. CTICE SQUAD NAME Brad Hawkins Kevin Harris Terrance Mitchell J.J. Taylor	WR TE DL DL DL DL DL DL DL BB RB RB RB
81 38 69 35 48 55 26 30 91 76 4 91 76 4 80 65 36 29 83	Stevenson, Rhamondre Strange, Cole Strong Jr., Pierre Tavai, Jahlani Uche, Josh Wade, Shaun Wilson Sr., Mack Wilson Sr., Mack Wilson Sr., Mack Wilson Sr., Mack Wynn, Isaiah Zappe, Bailey ICE SQUAD NAME Bowden Jr., Lynn Ferentz, James Harris, Kevin Hawkins, Brad Humphrey, Lil'Jordan	RB OL RB LB CB DL OL QB POS WR OL RB DB WR	6-0 6-5 5-11 6-2 6-3 6-1 6-1 6-5 6-2 6-1 6-1 6-2 5-10 6-1 6-4	305 205 246 245 191 233 275 310 220 WT 203 300 225 221 225	7/31/1998 12/10/1998 9/28/1996 9/18/1998 9/16/1998 2/14/1998 7/26/1994 12/9/1995 4/26/1999 10/14/1997 6/5/1989 11/17/2000 7/26/1998	R 4 3 2 4 6 5 R 8 7 7 R	South Dakota State Hawaii Michigan Ohio State Alabama Arkansas Georgia Western Kentucky Western Kentucky Iowa South Carolina Michigan Texas	Knoxville, Tenn. Little Rock, Ark. Inglewood, Calif. Miami, Fla. Jacksonville, Fla. Montgomery, Ala. Carroliton, Texas St. Petersburg, Fla. Victroria, Texas H.S. HOMETOWN Youngstown, Ohio Iowa City, Iowa Hinesville, Ga. Camden, N.J. Southlake, Texas	85 90 91 92 93 95 96 97 98 PRAC 29 36 39 42 45	Hunter Henry Christian Barmore Deatrich Wise Jr. Davon Godchaux Lawrence Guy Daniel Ekuale Sam Roberts DaMarcus Mitchell Carl Davis Jr. TICE SQUAD NAME Brad Hawkins Kevin Harris Terrance Mitchell J.J. Taylor Camerone McGone	WR TE DL DL DL DL DL DL DL BB RB RB RB RB RB
81 38 69 35 55 26 30 91 76 4 PRACT # 80 65 36 29 83 52	Stevenson, Rhamondre Strange, Cole Strong Jr., Pierre Tavai, Jahlani Uche, Josh Wade, Shaun Wilson Sr., Mack Wise Jr., Deatrich Wynn, Isaiah Zappe, Bailey ICE SQUAD NAME Bowden Jr., Lynn Ferentz, James Harris, Kevin Hawkins, Brad Humphrey, Lil'Jordan Langi, Harvey	RB OL RB LB CB CB CB CB CB OL QB WR OL RB DB WR LB	6-0 6-5 5-11 6-2 6-3 6-1 6-1 6-2 6-1 6-1 6-1 6-4 6-2	305 205 246 245 191 233 275 310 220 WT 203 300 225 221 225 225 250	7/31/1998 12/10/1998 9/28/1996 9/18/1998 9/16/1998 2/14/1998 12/9/1995 4/26/1999 10/14/1997 6/5/1989 11/17/2000 7/26/1998 9/24/1992	R 4 3 2 4 6 5 R 3 7 R 3 7 R 3 5	South Dakota State Hawaii Michigan Ohio State <u>Alabama</u> Arkansas Georgia Western Kentucky Western Kentucky Iowa South Carolina Michigan Texas Brigham Young	Knoxville, Tenn. Little Rock, Ark. Inglewood, Calif. Miami, Fla. Jacksonville, Fla. Montgomery, Ala. Carrollton, Texas St. Petersburg, Fla. Victroria, Texas H.S. HOMETOWN Youngstown, Ohio Iowa City, Iowa Hinesville, Ga. Camden, N.J. Southlake, Texas South Jordan, Utah	85 90 91 92 93 95 96 97 98 PRAC 29 36 39 42 29 36 39 45 52	Hunter Henry Christian Barmore Deatrich Wise Jr. Davon Godchaux Lawrence Guy Daniel Ekuale Sam Roberts DaMarcus Mitchell Carl Davis Jr. CTICE SQUAD NAME Brad Hawkins Kevin Harris Terrance Mitchell J.J. Taylor Camerone McGone Harvey Langi	WR TE DL DL DL DL DL DL DL DL DL BB RB RB RB LB LB
81 38 69 35 26 30 91 76 4 91 76 4 91 76 4 80 65 36 29 83 52 45	Stevenson, Rhamondre Strange, Cole Strong Jr., Pierre Tavai, Jahlani Uche, Josh Wade, Shaun Wilson Sr., Mack Wise Jr., Deatrich Wynn, Isaiah Zappe, Bailey ICE SQUAD NAME Bowden Jr., Lynn Ferentz, James Harris, Kevin Hawkins, Brad Humphrey, Lil'Jordan Langi, Harvey McGrone, Cameron	RB OL RB LB CB DL OL QB POS WR OL RB DB WR CB LB	6-0 6-5 5-11 6-2 6-3 6-1 6-1 6-5 6-2 6-1 6-1 6-1 6-2 5-10 6-1 6-4 6-2 6-1	305 205 246 245 191 233 275 310 220 203 300 225 221 225 2250 236	7/31/1998 12/10/1998 9/28/1996 9/18/1998 9/16/1998 2/14/1998 7/26/1994 12/9/1995 4/26/1999 10/14/1997 6/5/1989 11/17/2000 7/26/1998 4/18/1998 9/24/1992 6/22/2000	R R 4 3 2 4 6 5 R 7 R 8 3 7 R 8 3 5 2	South Dakota State Hawaii Michigan Ohio State Alabama Arkansas Georgia Western Kentucky COLLEGE Kentucky Iowa South Carolina Michigan Texas Brigham Young Michigan	Knoxville, Tenn. Little Rock, Ark. Inglewood, Calif. Miami, Fla. Jacksonville, Fla. Montgomery, Ala. Carroliton, Texas St. Petersburg, Fla. Victroria, Texas H.S. HOMETOWN Youngstown, Ohio Iowa City, Iowa Hinesville, Ga. Camden, N.J. Southlake, Texas South Jordan, Utah Indianapolis, Ind.	85 90 91 92 93 95 96 97 98 98 PRAC # 29 36 39 42 45 39 42 45 22 62	Hunter Henry Christian Barmore Deatrich Wise Jr. Davon Godchaux Lawrence Guy Daniel Ekuale Sam Roberts DaMarcus Mitchell Carl Davis Jr. CTICE SQUAD NAME Brad Hawkins Kevin Harris Terrance Mitchell J.J. Taylor Camerone McGone Harvey Langi Bill Murray	WR TE DL DL DL DL DL DL DB RB RB RB LB LB CL
81 38 69 35 26 30 91 76 4 91 76 4 91 76 4 91 76 4 80 65 36 29 83 52 45 39	Stevenson, Rhamondre Strange, Cole Strong Jr., Pierre Tavai, Jahlani Uche, Josh Wiade, Shaun Wilson Sr., Mack Wise Jr., Deatrich Wynn, Isaiah Zappe, Bailey TCE SQUAD NAME Bowden Jr., Lynn Ferentz, James Harris, Kevin Hawkins, Brad Humphrey, Lil'Jordan Langi, Harvey McGrone, Cameron Mitchell, Terrance	RB OL RB LB CB DL OL QB VR OL RB DB WR LB LB DB	6-0 6-5 5-11 6-2 6-3 6-1 6-1 6-5 6-2 6-1 6-1 6-2 5-10 6-1 6-4 6-2 6-1 5-11	305 205 246 245 191 233 275 310 220 WT 203 300 225 221 225 225 225 236 191	7/31/1998 12/10/1998 9/28/1996 9/18/1998 9/16/1998 2/14/1998 2/14/1998 4/26/1999 10/14/1997 6/5/1989 11/17/2000 7/26/1998 4/18/1998 9/24/1992	R R 4 3 2 4 6 5 R 7 R R 3 7 R R 3 5 2 9	South Dakota State Hawaii Michigan Ohio State Alabama Arkansas Georgia Western Kentucky Western Kentucky Iowa South Carolina Michigan Texas Brigham Young Michigan Oregon	Knoxville, Tenn. Little Rock, Ark. Inglewood, Calif. Miami, Fla. Jacksonville, Fla. Montgomery, Ala. Carroliton, Texas St. Petersburg, Fla. Victroria, Texas H.S. HOMETOWN Youngstown, Ohio Iowa City, Iowa Hinesville, Ga. Camden, N.J. Southlake, Texas South Jordan, Utah Indianapolis, Ind. Sacramento, Calif.	85 90 91 92 93 95 96 97 98 97 98 97 98 97 98 29 36 39 42 45 52 62 65	Hunter Henry Christian Barmore Deatrich Wise Jr. Davon Godchaux Lawrence Guy Daniel Ekuale Sam Roberts DaMarcus Mitchell Carl Davis Jr. TICE SQUAD NAME Brad Hawkins Kevin Harris Terrance Mitchell J.J. Taylor Camerone McGone Harvey Langi Bill Murray James Ferentz	WR TE DL DL DL DL DL DL DL DL DL DB RB RB LB LB LB CL OL
81 38 69 35 48 55 26 30 91 76 4 91 76 4 80 65 36 29 83 52 45 39 62	Stevenson, Rhamondre Strange, Cole Strong Jr., Pierre Tavai, Jahlani Uche, Josh Wade, Shaun Wilson Sr., Mack Wise Jr., Deatrich Wynn, Isaiah Zappe, Bailey ICE SQUAD NAME Bowden Jr., Lynn Ferentz, James Harris, Kevin Hawkins, Brad Humphrey, Lil'Jordan Langi, Harvey McGrone, Cameron Mitchell, Terrance Murray, Bill	RB OL RB LB CB DL OL QB WR OL RB DB WR LB LB LB DB OL	6-0 6-5 5-11 6-2 6-3 6-1 6-1 6-2 6-1 6-2 5-10 6-1 6-4 5-11 6-4	305 205 246 245 191 233 275 310 220 WT 203 300 225 221 225 250 236 236 191 265	7/31/1998 12/10/1998 9/28/1996 9/18/1998 9/16/1998 2/14/1998 2/14/1998 12/9/1995 4/26/1999 10/14/1997 7/26/1998 11/17/2000 7/26/1998 9/14/1997	R R 4 3 2 4 6 5 R 7 R R 3 7 R R 3 5 2 9 1	South Dakota State Hawaii Michigan Ohio State Alabama Arkansas Georgia Western Kentucky Western Kentucky Iowa South Carolina Michigan Texas Brigham Young Michigan Oregon William & Mary	Knoxville, Tenn. Little Rock, Ark. Inglewood, Calif. Miami, Fla. Jacksonville, Fla. Montgomery, Ala. Carrollton, Texas St. Petersburg, Fla. Victroria, Texas St. Petersburg, Fla. Victroria, Texas Southole, Ga. Camden, N.J. Southlake, Texas South Jordan, Utah Indianapolis, Ind. Sacramento, Calif. Morristown, N.J.	85 90 91 92 93 95 96 97 98 PRAC # 29 36 39 42 45 52 62 62 66	Hunter Henry Christian Barmore Deatrich Wise Jr. Davon Godchaux Lawrence Guy Daniel Ekuale Sam Roberts DaMarcus Mitchell Carl Davis Jr. TICE SQUAD NAME Brad Hawkins Kevin Harris Terrance Mitchell J.J. Taylor Camerone McGone Harvey Langi Bill Murray James Ferentz Kody Russey	WR TE DL DL DL DL DL DL DL DL DL BB RB LB LB CL OL OL
81 38 69 35 55 26 57 4 80 65 36 29 83 52 45 39 62 82	Stevenson, Rhamondre Strange, Cole Strong Jr., Pierre Tavai, Jahlani Uche, Josh Wade, Shaun Wilson Sr., Mack Wise Jr., Deatrich Wynn, Isaiah Zappe, Bailey ICE SQUAD ICE SQUAD NAME Bowden Jr., Lynn Ferentz, James Harris, Kevin Hawkins, Brad Humphrey, Lil'Jordan Langi, Harvey McGrone, Cameron Mitchell, Terrance Murray, Bill Nixon, Tre	RB OL RB LB CB CB CB OL OL QB WR OL RB CB WR LB LB DB LB CD WR	6-0 6-5 5-11 6-2 6-3 6-1 6-1 6-1 6-5 6-2 6-1 6-1 6-4 6-2 6-1 6-4 6-2 6-1 1 5-11 6-4 6-2	305 205 245 191 233 275 310 220 WT 203 300 225 221 225 250 236 191 225 250 236 191	7/31/1998 12/10/1998 9/28/1996 9/18/1998 9/16/1998 7/26/1994 12/9/1995 4/26/1999 10/14/1997 6/5/1989 11/17/2000 7/26/1998 4/18/1998 9/24/1992 6/22/2000 5/17/1992	R R 4 3 2 4 6 5 R 7 R 8 3 7 7 R 8 3 5 2 9 1 1	South Dakota State Hawaii Michigan Ohio State Alabama Arkansas Georgia Western Kentucky Western Kentucky COLLEGE Kentucky Iowa South Carolina Michigan Texas Brigham Young Michigan Oregon William & Mary Central Florida	Knoxville, Tenn. Little Rock, Ark. Inglewood, Calif. Miami, Fla. Jacksonville, Fla. Montgomery, Ala. Carroliton, Texas St. Petersburg, Fla. Victoria, Texas H.S. HOMETOWN Youngstown, Ohio Iowa City, Iowa Hinesville, Ga. Camden, N.J. Southlake, Texas South Jordan, Utah Indianapolis, Ind. Sacramento, Calif. Morristown, N.J.	85 90 91 92 93 95 96 97 98 PRAC # 29 36 39 42 45 52 62 65 65 65 65 65	Hunter Henry Christian Barmore Deatrich Wise Jr. Davon Godchaux Lawrence Guy Daniel Ekuale Sam Roberts DaMarcus Mitchell Carl Davis Jr. TICE SQUAD NAME Brad Hawkins Kevin Harris Terrance Mitchell J.J. Taylor Camerone McGone Harvey Langi Bill Murray James Ferentz Kody Russey Jeremiah Pharms Jr.	WR TE DL DL DL DL DL DL DL DB RB RB RB RB LB LB CL OL OL OL
81 38 69 35 448 55 26 30 91 76 4 80 65 36 29 83 36 29 83 35 29 83 36 29 83 52 45 80 65 36 80 80 77 80 80 80 80 80 80 80 80 80 80	Stevenson, Rhamondre Strange, Cole Strong Jr., Pierre Tavai, Jahlani Uche, Josh Wiade, Shaun Wilson Sr., Mack Wise Jr., Deatrich Wynn, Isaiah Zappe, Bailey TCE SQUAD NAME Bowden Jr., Lynn Ferentz, James Harris, Kevin Hawkins, Brad Humphrey, Lil'Jordan Langi, Harvey McGrone, Cameron Mitchell, Terrance Murray, Bill Nixon, Tre Pharms Jr., Jeremiah	RB OL RB LB LB DL OL OL QB WR OL RB DB WR LB LB DB OWR UL SC CD CD CD CD CD CD CD CD CD CD CD CD CD	6-0 6-5 5-11 6-2 6-3 6-1 6-1 6-1 6-2 5-10 6-1 6-4 6-2 6-1 5-11 6-4 6-2 6-1 5-11 6-2 6-3	305 205 245 191 233 275 310 220 WT 203 300 225 221 225 225 225 225 236 191 265 180 275	7/31/1998 12/10/1998 9/18/1996 9/18/1998 9/16/1998 2/14/1998 2/14/1998 4/26/1999 10/14/1997 6/5/1989 11/17/2000 7/26/1998 4/18/1998 9/24/1992 5/17/1992 7/3/1997 1/26/1998	R R 4 3 2 4 6 5 R 7 R 8 3 7 7 R 8 3 5 2 9 1 1 1	South Dakota State Hawaii Michigan Ohio State Alabama Arkansas Georgia Western Kentucky Western Kentucky Iowa South Carolina Michigan Texas Brigham Young Michigan Oregon William & Mary Central Florida Friends	Knoxville, Tenn. Little Rock, Ark. Inglewood, Calif. Miami, Fla. Jacksonville, Fla. Montgomery, Ala. Carroliton, Texas St. Petersburg, Fla. Victroria, Texas H.S. HOMETOWN Youngstown, Ohio Iowa City, Iowa Hinesville, Ga. Camden, N.J. Southlake, Texas South Jordan, Utah Indianapolis, Ind. Sacramento, Calif. Morristown, N.J. Viera, Fla.	85 90 91 92 93 96 97 98 96 97 98 98 97 98 29 36 39 42 45 52 62 65 66 75	Hunter Henry Christian Barmore Deatrich Wise Jr. Davon Godchaux Lawrence Guy Daniel Ekuale Sam Roberts DaMarcus Mitchell Carl Davis Jr. TICE SQUAD NAME Brad Hawkins Kevin Harris Terrance Mitchell J.J. Taylor Camerone McGone Harvey Langi Bill Murray James Ferentz Kody Russey Jeremiah Pharms Jr. LaBryan Ray	WRR TE DL DL DL DL DL DL DL DL DL DL DL DL DB BB RB LB CL OL OL DL DL
81 38 69 35 48 55 52 63 91 76 4 4 80 65 36 65 36 29 83 52 83 65 83 65 83 65 70 74 70 70 70 70 70 70 70 70 70 70	Stevenson, Rhamondre Strange, Cole Strong Jr., Pierre Tavai, Jahlani Uche, Josh Wade, Shaun Wilson Sr., Mack Wise Jr., Deatrich Wynn, Isaiah Zappe, Bailey ICE SQUAD NAME Bowden Jr., Lynn Ferentz, James Harris, Kevin Hawkins, Brad Humphrey, Lil'Jordan Langi, Harvey McGrone, Cameron Mitchell, Terrance Murray, Bill Nixon, Tre Pharms Jr., Jeremiah Ray, LaBryan	RB OL RB LB LB DL QB POS WR OL RB DB WR LB LB LB B OL WR DL	6-0 6-5 5-11 6-2 6-3 6-1 6-1 6-1 6-1 6-1 6-1 6-1 6-1 6-1 6-1	305 205 245 191 233 275 310 220 203 300 225 221 225 250 236 191 265 180 275 290	7/31/1998 12/10/1998 9/18/1996 9/18/1998 9/16/1998 2/14/1998 2/14/1998 12/14/1995 4/26/1999 10/14/1997 6/5/1989 11/17/2000 7/26/1998 9/24/1992 6/22/2000 6/22/2000 5/17/1992 7/3/1997 1/26/1998	R R 4 3 2 4 6 5 R 7 R R 3 7 R R 3 5 2 9 1 1 1 R	South Dakota State Hawaii Michigan Ohio State Alabama Arkansas Georgia Western Kentucky Iowa South Carolina Michigan Texas Brigham Young Michigan Oregon William & Mary Central Florida Friends Alabama	Knoxville, Tenn. Little Rock, Ark. Inglewood, Calif. Miami, Fla. Jacksonville, Fla. Montgomery, Ala. Carroliton, Texas St. Petersburg, Fla. Victroria, Texas H.S. HOMETOWN Youngstown, Ohio Iowa City, Iowa Hinesville, Ga. Camden, N.J. Southlake, Texas South Jordan, Utah Indianapolis, Ind. Sacramento, Calif. Morristown, N.J. Viera, Fla. Stockton, Calif.	85 90 91 92 93 96 97 98 PRAC # 29 36 39 42 45 52 65 66 70 52 65 80	Hunter Henry Christian Barmore Deatrich Wise Jr. Davon Godchaux Lawrence Guy Daniel Ekuale Sam Roberts DaMarcus Mitchell Carl Davis Jr. CTICE SQUAD NAME Brad Hawkins Kevin Harris Terrance Mitchell J.J. Taylor Camerone McGone Harvey Langi Bill Murray James Ferentz Kody Russey Jeremiah Pharms Jr. LaBryan Ray Lynn Bowden Jr.	WRR TE DL DL DL DL DL DL DL DL DL DL DL DL DL
81 88 89 86 80 85 80 91 76 4 91 76 4 91 76 4 80 80 80 80 80 80 80 80 80 80	Stevenson, Rhamondre Strange, Cole Strong Jr., Pierre Tavai, Jahlani Uche, Josh Wade, Shaun Wilson Sr., Mack Wise Jr., Deatrich Wynn, Isaiah Zappe, Bailey TICE SQUAD ICE SQUAD NAME Bowden Jr., Lynn Ferentz, James Harris, Kevin Hawkins, Brad Humphrey, Lil'Jordan Langi, Harvey McGrone, Cameron Mitchell, Terrance Murray, Bill Nixon, Tre Pharms Jr., Jeremiah Ray, LaBryan Russey, Kody	RB OL RB LB LB DL OL QB WR OL B B WR CB LB LB DB UR B LB DB UR CL OL	6-0 6-5 5-11 6-2 6-3 6-1 6-1 6-2 6-1 6-1 6-2 6-1 6-1 6-2 6-1 6-2 6-1 6-4 6-2 6-1 6-4 6-2 6-3 6-4 6-2 6-4 6-2 6-4 6-4 6-2 6-2 6-1 6-2 6-2 6-2 6-2 6-2 6-2 6-2 6-2 6-2 6-2	305 206 246 245 191 233 275 310 220 WT 203 300 225 221 225 250 236 191 265 180 275 280 236 191 300	7/31/1998 12/10/1998 9/28/1996 9/18/1998 9/16/1998 7/26/1994 12/9/1995 4/26/1999 10/14/1997 6/5/1989 11/17/2000 7/26/1998 4/18/1998 9/24/1992 6/22/2000 5/17/1992 7/3/1997 1/26/1998 10/16/1996	R 4 3 2 4 6 5 R 7 R R 3 7 R R 3 5 2 9 1 1 1 1 R R	South Dakota State Hawaii Michigan Ohio State Alabama Arkansas Georgia Western Kentucky Western Kentucky Iowa South Carolina Michigan Texas Brigham Young Michigan Oregon William & Mary Central Florida Friends Alabama Houston	Knoxville, Tenn. Little Rock, Ark. Inglewood, Calif. Miami, Fla. Jacksonville, Fla. Montgomery, Ala. Carroliton, Texas St. Petersburg, Fla. Victoria, Texas H.S. HOMETOWN Youngstown, Ohio Iowa City, Iowa Himesville, Ga. Camden, N.J. SouthJake, Texas South Jordan, Utah Indianapolis, Ind. Sacramento, Calif. Morristown, N.J. Viera, Fla. Stockton, Calif. Madison, Ala. Burleson, Texas	85 90 91 92 93 95 96 97 95 96 97 98 29 36 39 42 45 52 62 62 65 65 66 70 75 80 82	Hunter Henry Christian Barmore Deatrich Wise Jr. Davon Godchaux Lawrence Guy Daniel Ekuale Sam Roberts DaMarcus Mitchell Carl Davis Jr. CTICE SQUAD NAME Brad Hawkins Kevin Harris Terrance Mitchell J.J. Taylor Camerone McGone Harvey Langi Bill Murray James Ferentz Kody Russey Jeremiah Pharms Jr. LaBryan Ray Lynn Bowden Jr. Tre Nixon	WRR TE DL DL DL DL DL DL DL DL DL DB RB RB LB LB LB CL OL OL CL CL CL CL CL CL CL CL CL CL CL CL CL
81 38 69 35 55 52 26 30 91 4 76 4 80 65 52 4 80 65 52 83 52 83 52 83 52 83 55 52 83 55 52 83 52 83 52 83 52 83 53 54 80 80 80 80 80 80 80 80 80 80	Stevenson, Rhamondre Strange, Cole Strong Jr., Pierre Tavai, Jahlani Uche, Josh Wiade, Shaun Wilson Sr., Mack Wise Jr., Deatrich Wynn, Isaiah Zappe, Bailey TCE SQUAD NAME Bowden Jr., Lynn Ferentz, James Harris, Kevin Hawkins, Brad Humphrey, Lil'Jordan Langi, Harvey McGrone, Cameron Mitchell, Terrance Murray, Bill Nixon, Tre Pharms Jr., Jeremiah Ray, LaBryan Russey, Kody Sokol, Matt	RB OL RB LB CB CB CB CB CB QB VR QB VR RB DB CD RB DB OL OL OL TE	6-0 6-5 5-11 6-2 6-3 6-1 6-1 6-2 6-1 6-2 6-1 6-4 6-2 6-1 5-10 6-4 6-2 6-1 5-11 6-4 6-2 6-3 6-4 6-2 6-3 6-4 6-2 6-3 5-10 6-2 6-2 6-2 6-2 6-2 6-2 6-2 6-2 6-2 6-2	305 205 205 246 246 245 191 233 227 230 220 220 225 220 221 221 222 225 250 225 250 191 225 236 191 225 236 237 238 237 237 239 246 225 230 225 230 225 225 230 225 225 225 225 225 225 225 225 225 22	7/31/1998 12/10/1998 9/28/1996 9/18/1998 9/18/1998 2/14/1998 2/14/1998 4/26/1999 12/5/1999 10/14/1997 6/5/1989 11/17/2000 5/17/1992 7/3/1997 1/26/1998 10/16/1996 12/5/1997 5/14/1998	R 4 3 2 4 6 5 R YR 3 5 2 9 1 1 1 R R 1	South Dakota State Hawaii Michigan Ohio State Alabama Arkansas Georgia Western Kentucky Western Kentucky Iowa South Carolina Michigan Texas Brigham Young Michigan Oregon William & Mary Central Florida Friends Alabama Houston	Knoxville, Tenn. Little Rock, Ark. Inglewood, Calif. Miami, Fla. Jacksonville, Fla. Montgomery, Ala. Carroliton, Texas St. Petersburg, Fla. Victroria, Texas H.S. HOMETOWN Youngstown, Ohio Iowa City, Iowa Hinesville, Ga. Camden, N.J. Southlake, Texas South Jordan, Utah Indianapolis, Ind. Sacramento, Calif. Morristown, N.J. Viera, Fla. Stockton, Calif. Madison, Ala. Burleson, Texas Rochester Hills, Mich.	85 90 91 92 93 96 97 98 PRAC # 29 36 39 42 45 52 65 65 66 75 80 75 80 82 83	Hunter Henry Christian Barmore Deatrich Wise Jr. Davon Godchaux Lawrence Guy Daniel Ekuale Sam Roberts DaMarcus Mitchell Carl Davis Jr. TICE SQUAD NAME Brad Hawkins Kevin Harris Terrance Mitchell J.J. Taylor Camerone McGone Harvey Langi Bill Murray James Ferentz Kody Russey Jaremiah Pharms Jr. LaBryan Ray Lynn Bowden Jr. Tre Nixon	WRR TE DL DL DL DL DL DL DL DL DL DL DL DL OL DL DL UL DL WRR WRWRWR
81 38 69 35 55 55 55 55 56 30 91 76 4 80 65 36 29 83 36 29 83 39 62 82 70 74 45 82 70 76 45 82 82 70 76 82 82 82 82 82 82 82 82 82 83 83 83 83 83 83 83 83 83 83	Stevenson, Rhamondre Strange, Cole Strong Jr., Pierre Tavai, Jahlani Uche, Josh Wade, Shaun Wilson Sr., Mack Wise Jr., Deatrich Wynn, Isaiah Zappe, Bailey ICE SQUAD NAME Bowden Jr., Lynn Ferentz, James Harris, Kevin Hawkins, Brad Humphrey, Lii'Jordan Langi, Harvey McGrone, Cameron Mitchell, Terrance Murray, Bill Nixon, Tre Pharms Jr., Jeremiah Ray, LaBryan Russey, Kody Sokol, Matt	RB OL RB LB LB DL QB POS WR OL RB DB WR LB LB LB B OL WR DL OL CL RB	6-0 6-5 5-11 6-2 6-3 6-1 6-1 6-1 6-2 6-2 6-1 6-1 6-2 6-1 6-1 6-2 6-1 5-10 6-1 5-11 6-4 6-2 6-3 6-4 6-2 5-5 6-2 6-2 6-2 6-2 6-2 6-2 6-2 6-2 6-2 6-2	305 205 246 246 245 191 275 310 220 203 300 225 221 225 225 225 225 225 225 225 225	7/31/1998 12/10/1998 9/28/1996 9/18/1998 9/16/1998 2/14/1998 7/26/1994 12/9/1995 4/26/1999 10/14/1997 6/5/1989 11/17/2000 7/26/1998 4/18/1998 6/22/2000 5/17/1992 7/3/1997 1/26/1998	R 4 3 2 4 6 5 R 7 R R 3 5 2 9 1 1 1 R R 1 3	South Dakota State Hawaii Michigan Ohio State Alabama Arkansas Georgia Western Kentucky Western Kentucky Iowa South Carolina Michigan Texas Brigham Young Michigan Oregon William & Mary Central Florida Friends Alabama Houston Michigan State Arizona	Knoxville, Tenn. Little Rock, Ark. Inglewood, Calif. Miami, Fla. Jacksonville, Fla. Montgomery, Ala. Carroliton, Texas St. Petersburg, Fla. Victoria, Texas St. Petersburg, Fla. Victoria, Texas Southore, Texas Southlake, Texas S	85 90 91 92 93 95 96 97 98 97 98 97 29 36 39 42 45 52 62 66 70 75 80 80 82 83 87	Hunter Henry Christian Barmore Deatrich Wise Jr. Davon Godchaux Lawrence Guy Daniel Ekuale Sam Roberts DaMarcus Mitchell Carl Davis Jr. TICE SQUAD NAME Brad Hawkins Kevin Harris Terrance Mitchell J.J. Taylor Camerone McGone Harvey Langi Bill Murray James Ferentz Kody Russey Jeremiah Pharms Jr. LaBryan Ray Lynn Bowden Jr. Tre Nixon Lil'Jordan Humphrey Matt Sokol	WRR TE DL DL DL DL DL DL DL DL DL DL DL DL DL
81 38 69 35 55 55 55 55 56 30 91 76 4 80 65 36 29 83 36 29 83 39 62 82 70 74 45 82 70 76 45 82 82 70 76 82 82 82 82 82 82 82 82 82 83 83 83 83 83 83 83 83 83 83	Stevenson, Rhamondre Strange, Cole Strong Jr., Pierre Tavai, Jahlani Uche, Josh Wiade, Shaun Wilson Sr., Mack Wise Jr., Deatrich Wynn, Isaiah Zappe, Bailey TCE SQUAD NAME Bowden Jr., Lynn Ferentz, James Harris, Kevin Hawkins, Brad Humphrey, Lil'Jordan Langi, Harvey McGrone, Cameron Mitchell, Terrance Murray, Bill Nixon, Tre Pharms Jr., Jeremiah Ray, LaBryan Russey, Kody Sokol, Matt	RB OL RB LB CB CB CB CB CB QB VR QB VR RB DB CD RB DB OL OL OL TE	6-0 6-5 5-11 6-2 6-3 6-1 6-1 6-2 6-1 6-2 6-1 6-4 6-2 6-1 5-10 6-4 6-2 6-1 5-11 6-4 6-2 6-3 6-4 6-2 6-3 6-4 6-2 6-3 5-10 6-2 6-2 6-2 6-2 6-2 6-2 6-2 6-2 6-2 6-2	305 205 205 246 246 245 191 233 227 230 220 220 225 220 221 221 222 225 250 225 250 191 225 236 191 225 236 237 238 237 237 239 246 225 230 225 230 225 225 230 225 225 225 225 225 225 225 225 225 22	7/31/1998 12/10/1998 9/28/1996 9/18/1998 9/18/1998 2/14/1998 2/14/1998 4/26/1999 12/5/1999 10/14/1997 6/5/1989 11/17/2000 5/17/1992 7/3/1997 1/26/1998 10/16/1996 12/5/1997 5/14/1998	R 4 3 2 4 6 5 R 7 R R 3 5 2 9 1 1 1 R R 1 3	South Dakota State Hawaii Michigan Ohio State Alabama Arkansas Georgia Western Kentucky Western Kentucky Iowa South Carolina Michigan Texas Brigham Young Michigan Oregon William & Mary Central Florida Friends Alabama Houston	Knoxville, Tenn. Little Rock, Ark. Inglewood, Calif. Miami, Fla. Jacksonville, Fla. Montgomery, Ala. Carroliton, Texas St. Petersburg, Fla. Victroria, Texas H.S. HOMETOWN Youngstown, Ohio Iowa City, Iowa Hinesville, Ga. Camden, N.J. Southlake, Texas South Jordan, Utah Indianapolis, Ind. Sacramento, Calif. Morristown, N.J. Viera, Fla. Stockton, Calif. Madison, Ala. Burleson, Texas Rochester Hills, Mich.	85 90 91 92 93 96 97 98 PRAC # 29 36 39 42 45 52 65 65 66 75 80 75 80 82 83	Hunter Henry Christian Barmore Deatrich Wise Jr. Davon Godchaux Lawrence Guy Daniel Ekuale Sam Roberts DaMarcus Mitchell Carl Davis Jr. TICE SQUAD NAME Brad Hawkins Kevin Harris Terrance Mitchell J.J. Taylor Camerone McGone Harvey Langi Bill Murray James Ferentz Kody Russey Jaremiah Pharms Jr. LaBryan Ray Lynn Bowden Jr. Tre Nixon	WRR TE DL DL DL DL DL DL DL DL DL DL DL DL OL DL DL UL DL WRR WRWRWR
81 38 69 35 55 26 30 91 4 76 4 76 4 80 65 52 29 83 52 29 83 55 29 83 55 29 83 55 29 83 55 29 83 55 29 83 55 29 83 55 29 83 55 29 83 55 29 83 55 29 83 55 29 83 55 29 83 55 29 83 55 29 83 55 29 83 55 29 83 55 29 83 55 29 83 55 29 83 55 29 83 55 29 83 55 29 83 55 29 83 55 29 83 55 29 83 55 29 83 55 29 83 55 29 83 55 29 83 55 29 83 55 29 83 55 29 83 55 29 83 55 29 83 55 29 83 55 29 83 55 29 83 55 29 83 55 29 83 55 29 83 55 29 83 55 29 83 55 29 88 82 70 74 45 88 88 88 88 88 88 88 88 88 8	Stevenson, Rhamondre Strange, Cole Strong Jr., Pierre Tavai, Jahlani Uche, Josh Wade, Shaun Wilson Sr., Mack Wise Jr., Deatrich Wynn, Isaiah Zappe, Bailey ICE SQUAD NAME Bowden Jr., Lynn Ferentz, James Harris, Kevin Hawkins, Brad Humphrey, Lil'Jordan Langi, Harvey McGrone, Cameron Mitchell, Terrance Murray, Bill Nixon, Tre Pharms Jr., Jeremiah Ray, LaBryan Russey, Kody Sokol, Matt Taylor, J.J. Wydermyer, Jalen	RB OL RB LB LB DL QB POS WR OL RB DB WR LB LB LB B OL WR DL OL CL RB	6-0 6-5 5-11 6-2 6-3 6-1 6-1 6-1 6-2 6-2 6-1 6-1 6-2 6-1 6-1 6-2 6-1 5-10 6-1 5-11 6-4 6-2 6-3 6-4 6-2 5-5 6-2 6-2 6-2 6-2 6-2 6-2 6-2 6-2 6-2 6-2	305 205 246 246 245 191 275 310 220 203 300 225 221 225 225 225 225 225 225 225 225	7/31/1998 12/10/1998 9/28/1996 9/18/1998 9/16/1998 2/14/1998 7/26/1994 12/9/1995 4/26/1999 10/14/1997 6/5/1989 11/17/2000 7/26/1998 4/18/1998 6/22/2000 5/17/1992 7/3/1997 1/26/1998	R 4 3 2 4 6 5 R 7 R R 3 5 2 9 1 1 1 R R 1 3	South Dakota State Hawaii Michigan Ohio State Alabama Arkansas Georgia Western Kentucky Western Kentucky Iowa South Carolina Michigan Texas Brigham Young Michigan Oregon William & Mary Central Florida Friends Alabama Houston Michigan State Arizona	Knoxville, Tenn. Little Rock, Ark. Inglewood, Calif. Miami, Fla. Jacksonville, Fla. Montgomery, Ala. Carroliton, Texas St. Petersburg, Fla. Victoria, Texas St. Petersburg, Fla. Victoria, Texas Southore, Texas Southlake, Texas S	85 90 91 92 93 96 97 98 PRAC <i>4</i> 29 36 39 42 45 52 65 66 65 66 75 80 82 83 87 88	Hunter Henry Christian Barmore Deatrich Wise Jr. Davon Godchaux Lawrence Guy Daniel Ekuale Sam Roberts DaMarcus Mitchell Carl Davis Jr. TICE SQUAD NAME Brad Hawkins Kevin Harris Terrance Mitchell J.J. Taylor Camerone McGone Harvey Langi Bill Murray James Ferentz Kody Russey Jaremiah Pharms Jr. LaBryan Ray Lynn Bowden Jr. Tre Nixon Lii'Jordan Humphrey Matt Sokol Jalen Wydermyer	WRR TE DL DL DL DL DL DL DL DL DL DL DL DL DL
81 38 69 35 55 26 30 91 76 4 29 91 76 4 29 80 65 36 65 36 65 36 65 36 65 83 65 83 65 83 83 83 83 83 83 83 80 80 91 91 76 4 80 80 80 80 80 80 80 80 80 80	Stevenson, Rhamondre Strange, Cole Strong Jr., Pierre Tavai, Jahlani Uche, Josh Wade, Shaun Wilson Sr., Mack Wise Jr., Deatrich Wynn, Isaiah Zappe, Bailey ICE SQUAD NAME Bowden Jr., Lynn Ferentz, James Harris, Kevin Hawkins, Brad Humphrey, Lii'Jordan Langi, Harvey McGrone, Cameron Mitchell, Terrance Murray, Bill Nixon, Tre Pharms Jr., Jeremiah Ray, LaBryan Russey, Kody Sokol, Matt Taylor, J.J. Wydermyer, Jalen	RB OL RB LB LB DL QB VR OL RB DB WR LB LB LB LB DB OL VR DL OL TE RB TE	6-0 6-5 5-11 6-2 6-3 6-1 6-1 6-2 6-1 6-2 6-1 6-2 6-1 6-2 5-10 6-4 6-2 5-11 6-4 6-2 5-11 6-4 6-2 5-11 6-2 6-2 6-3 6-2 6-2 6-2 6-2 6-2 6-2 6-2 6-2 6-2 6-2	305 205 246 246 245 233 275 310 220 225 225 225 225 225 225 225 225 22	7/31/1998 12/10/1998 9/28/1996 9/18/1998 9/16/1998 7/26/1998 7/26/1994 12/9/1995 4/26/1999 10/14/1997 6/5/1989 11/17/2000 7/26/1998 4/18/1998 6/22/2000 5/17/1992 7/3/1997 1/26/1998 10/16/1996 12/5/1997 5/44/1998 11/9/1995	R R 4 3 2 4 6 5 5 R YR R 3 5 2 9 1 1 1 R R 1 3 R	South Dakota State Hawaii Michigan Ohio State Alabama Arkansas Georgia Western Kentucky Iowa South Carolina Michigan Texas Brigham Young Michigan Oregon William & Mary Central Florida Friends Alabama Houston Michigan State Arizona Texas A&M	Knoxville, Tenn. Little Rock, Ark. Inglewood, Calif. Miami, Fla. Jacksonville, Fla. Montgomery, Ala. Carroliton, Texas St. Petersburg, Fla. Victroria, Texas H.S. HOMETOWN Youngstown, Ohio Iowa City, Iowa Hinesville, Ga. Camden, N.J. Southlake, Texas South Jordan, Utah Indianapolis, Ind. Sacramento, Calif. Morristown, N.J. Viera, Fla. Stockton, Calif. Madison, Ala. Burleson, Texas Rochester Hills, Mich. Corono, Calif.	85 90 91 92 93 95 96 97 98 97 29 36 39 42 45 52 62 65 66 70 75 75 80 82 83 87 88 87 88	Hunter Henry Christian Barmore Deatrich Wise Jr. Davon Godchaux Lawrence Guy Daniel Ekuale Sam Roberts DaMarcus Mitchell Carl Davis Jr. CTICE SQUAD NAME Brad Hawkins Kevin Harris Terrance Mitchell J.J. Taylor Camerone McGone Harvey Langi Bill Murray James Ferentz Kody Russey Jeremiah Pharms Jr. LaBryan Ray Lynn Bowden Jr. Tre Nixon Lil'Jordan Humphrey Matt Sokol Jalen Wydermyer	WR TE DL DL DL DL DL DL DL DL DB BB RB DB CD DB BB RB LB CD CL OL DL DL DL TE TE
81 38 69 35 55 26 55 26 30 91 76 4 29 91 4 4 80 80 85 52 65 52 65 52 65 52 65 52 65 52 65 52 65 52 65 52 65 53 65 53 65 52 65 52 65 53 65 53 65 53 65 53 65 53 65 53 65 53 65 53 65 53 65 53 65 53 65 55 52 65 53 65 55 52 65 52 65 52 65 52 65 52 65 52 65 52 65 52 65 52 65 52 65 52 65 52 65 52 65 52 65 52 65 52 65 52 65 52 65 52 65 52 65 52 65 52 65 65 65 65 65 65 66 66 66 66	Stevenson, Rhamondre Strange, Cole Strong Jr., Pierre Tavai, Jahlani Uche, Josh Wade, Shaun Wilson Sr., Mack Wise Jr., Deatrich Wynn, Isaiah Zappe, Bailey ICE SQUAD NAME Bowden Jr., Lynn Ferentz, James Harris, Kevin Hawkins, Brad Humphrey, Lil'Jordan Langi, Harvey McGrone, Cameron Mitchell, Terrance Murray, Bil Nixon, Tre Pharms Jr., Jeremiah Ray, LaBryan Russey, Kody Sokol, Matt Taylor, J.J. Wydermyer, Jalen VE/INJURED	RB OL RB LB LB CB CB CB CB QB WR OL QB WR DB UB LB DB UB UB UB DB UC DL DL DL DL DL DL TE RB TE	6-0 6-5 5-11 6-2 6-3 6-1 6-2 6-3 6-1 6-2 6-1 6-1 6-2 6-1 6-1 6-2 6-1 6-1 6-2 6-1 6-1 6-2 6-1 6-2 6-2 6-1 6-2 6-2 6-3 6-2 6-2 6-2 6-3 6-2 6-2 6-2 6-2 6-2 6-2 6-2 6-2 6-2 6-2	305 205 246 246 245 233 275 310 220 225 225 225 225 225 225 225 225 22	7/31/1998 12/10/1998 9/18/1996 9/18/1998 9/16/1998 7/26/1994 12/9/1995 4/26/1999 10/14/1997 6/5/1989 11/17/2000 7/26/1998 4/18/1998 9/24/1992 6/22/2000 5/17/1992 12/5/1997 7/3/1997 1/26/1998 10/16/1996 12/5/1997 5/14/1998 11/9/1995 11/9/1995 12/20/2000	R R 4 3 2 4 6 5 5 R YR 3 7 7 R R 3 5 2 9 1 1 1 1 R R 1 3 R YR 7	South Dakota State Hawaii Michigan Ohio State Alabama Arkansas Georgia Western Kentucky Owa South Carolina Michigan Texas Brigham Young Michigan Oregon William & Mary Central Florida Friends Alabama Houston Michigan State Arizona Texas A&M	Knoxville, Tenn. Little Rock, Ark. Inglewood, Calif. Miami, Fla. Jacksonville, Fla. Montgomery, Ala. Carroliton, Texas St. Petersburg, Fla. Victoria, Texas H.S. HOMETOWN Youngstown, Ohio Iowa City, Iowa Hinesville, Ga. Camden, N.J. South Jordan, Utah Indianapolis, Ind. Sacramento, Calif. Morristown, N.J. Viera, Fla. Stockton, Calif. Madison, Ala. Burleson, Texas Rochester Hills, Mich. Corono, Calif. Dickinson, Texas H.S. HOMETOWN	85 90 91 92 93 95 96 97 95 96 97 29 36 39 42 45 55 62 62 62 62 62 62 65 65 66 70 75 80 82 83 83 88 88	Hunter Henry Christian Barmore Deatrich Wise Jr. Davon Godchaux Lawrence Guy Daniel Ekuale Sam Roberts DaMarcus Mitchell Carl Davis Jr. CTICE SQUAD NAME Brad Hawkins Kevin Harris Terrance Mitchell J.J. Taylor Camerone McGone Harvey Langi Bill Murray James Ferentz Kody Russey Jeremiah Pharms Jr. LaBryan Ray Lynn Bowden Jr. Tre Nixon Lil'Jordan Humphrey Matt Sokol Jalen Wydermyer RVE/INJURED	WR TE DL DL DL DL DL DL DL DL DL DL DL DL DL
81 38 69 35 48 55 26 30 91 76 4 91 76 4 91 76 4 91 76 4 80 83 52 83 52 83 52 83 52 83 52 83 52 83 55 53 65 53 65 53 65 53 65 53 65 53 65 53 65 53 65 53 65 53 65 53 65 53 65 53 65 53 65 53 65 53 65 53 65 53 65 53 65 53 65 53 65 53 65 53 65 53 65 53 65 53 65 53 65 53 65 53 65 53 65 53 65 53 65 53 65 53 65 53 65 53 65 53 65 53 65 53 65 53 65 53 65 53 65 53 65 53 65 53 65 53 65 53 66 65 53 65 53 66 65 53 66 65 53 66 65 53 66 65 53 66 65 53 66 65 53 66 65 53 66 65 53 66 65 53 66 65 53 74 66 65 53 74 66 65 55 75 74 66 65 55 75 75 75 75 75 55 75 55 75 7	Stevenson, Rhamondre Strange, Cole Strong Jr., Pierre Tavai, Jahlani Uche, Josh Wade, Shaun Wilson Sr., Mack Wise Jr., Deatrich Wynn, Isaiah Zappe, Bailey TCE SQUAD NAME Bowden Jr., Lynn Ferentz, James Harris, Kevin Hawkins, Brad Humphrey, Lil'Jordan Langi, Harvey McGrone, Cameron Mitchell, Terrance Murray, Bill Nixon, Tre Pharms Jr., Jeremiah Ray, LaBryan Russey, Kody Sokol, Matt Taylor, J.J. Wydermyer, Jalen VE/INJURED NAME	RB OL RB LB LB CB CB CB QB VR QB VR RB DB VR LB LB DB OL VR DL DL DL DL CL CB CB CB CB CB CB CB CB CB CB CB CB CB	6-0 6-5 5-11 6-2 6-3 6-1 6-1 6-1 6-1 6-2 6-1 6-1 6-2 6-1 6-1 6-2 6-1 6-1 6-2 6-1 6-2 6-2 6-1 6-2 6-2 6-2 6-1 6-2 6-2 6-2 6-2 6-2 6-2 6-2 6-2 6-2 6-2	305 205 205 246 246 245 191 233 275 310 220 221 221 225 250 225 250 275 290 249 185 255 255	7/31/1998 12/10/1998 9/18/1996 9/18/1998 7/28/1996 7/26/1998 2/14/1998 2/14/1998 4/26/1999 10/14/1997 6/5/1989 11/17/2000 5/17/1992 7/26/1998 9/24/1992 10/16/1996 12/5/1997 11/26/1998 11/9/1995 14/1998 12/20/2000	R R 4 3 2 4 6 5 R 7 R R 3 7 7 R R 3 5 2 9 1 1 1 1 R R 1 3 R 7 R R 2 2 7 1 1 1 1 R R 2 2 7 1 1 1 1 R R 2 2 7 1 1 1 1 1 1 1 1 1 1 1 1 1 1 1 1 1	South Dakota State Hawaii Michigan Ohio State Alabama Arkansas Georgia Western Kentucky Iowa South Carolina Michigan Texas Brigham Young Michigan Oregon Oregon William & Mary Central Florida Friends Alabama Houston Michigan State Arizona Texas A&M	Knoxville, Tenn. Little Rock, Ark. Inglewood, Calif. Miami, Fla. Jacksonville, Fla. Montgomery, Ala. Carroliton, Texas St. Petersburg, Fla. Victroria, Texas H.S. HOMETOWN Youngstown, Ohio Iowa City, Iowa Hinesville, Ga. Camden, N.J. Southlake, Texas South Jordan, Utah Indianapolis, Ind. Sacramento, Calif. Morristown, N.J. Viera, Fla. Stockton, Calif. Madison, Ala. Burleson, Texas Rochester Hills, Mich. Corono, Calif. Dickinson, Texas H.S. HOMETOWN St. Louis Mo.	85 90 91 92 93 95 96 97 98 PRAC # 29 36 39 42 45 52 62 65 66 70 75 80 82 83 87 82 83 87 82 83 87 82 83	Hunter Henry Christian Barmore Deatrich Wise Jr. Davon Godchaux Lawrence Guy Daniel Ekuale Sam Roberts DaMarcus Mitchell Carl Davis Jr. TICE SQUAD NAME Brad Hawkins Kevin Harris Terrance Mitchell J.J. Taylor Camerone McGone Harvey Langi Bill Murray James Ferentz Kody Russey Jaremiah Pharms Jr. LaBryan Ray Lynn Bowden Jr. Tre Nixon Lil'Jordan Humphrey Matt Sokol Jatel Wydermyer RVE/INJURED NAME	WR TE DL DL DL DL DL DL DL DL DL DL DL DL DL
81 38 69 35 55 26 30 91 76 4 29 91 76 4 29 80 65 36 65 36 65 36 65 36 83 52 83 52 83 55 76 48 80 65 83 65 83 65 83 65 83 65 83 65 83 65 83 65 83 83 83 83 83 83 83 83 83 83	Stevenson, Rhamondre Strange, Cole Strong Jr., Pierre Tavai, Jahlani Uche, Josh Wade, Shaun Wilson Sr., Mack Wise Jr., Deatrich Wynn, Isaiah Zappe, Bailey ICE SQUAD NAME Bowden Jr., Lynn Ferentz, James Harris, Kevin Hawkins, Brad Humphrey, Lil'Jordan Langi, Harvey McGrone, Cameron Mitchell, Terrance Murray, Bil Nixon, Tre Pharms Jr., Jeremiah Ray, LaBryan Russey, Kody Sokol, Matt Taylor, J.J. Wydermyer, Jalen VE/INJURED	RB OL RB LB LB CB CB CB CB QB WR OL QB WR DB UB LB DB UB UB UB DB UC DL DL DL DL DL DL TE RB TE	6-0 6-5 5-11 6-2 6-3 6-1 6-2 6-3 6-1 6-2 6-1 6-1 6-2 6-1 6-1 6-2 6-1 6-1 6-2 6-1 6-1 6-2 6-1 6-2 6-2 6-1 6-2 6-2 6-3 6-2 6-2 6-2 6-3 6-2 6-2 6-2 6-2 6-2 6-2 6-2 6-2 6-2 6-2	305 205 246 246 245 233 275 310 220 225 225 225 225 225 225 225 225 22	7/31/1998 12/10/1998 9/18/1996 9/18/1998 9/16/1998 7/26/1994 12/9/1995 4/26/1999 10/14/1997 6/5/1989 11/17/2000 7/26/1998 4/18/1998 9/24/1992 6/22/2000 5/17/1992 12/5/1997 7/3/1997 1/26/1998 10/16/1996 12/5/1997 5/14/1998 11/9/1995 11/9/1995 12/20/2000	R R 4 3 2 4 6 5 5 R YR 3 7 7 R R 3 5 2 9 1 1 1 1 R R 1 3 R YR 7	South Dakota State Hawaii Michigan Ohio State Alabama Arkansas Georgia Western Kentucky Owa South Carolina Michigan Texas Brigham Young Michigan Oregon William & Mary Central Florida Friends Alabama Houston Michigan State Arizona Texas A&M	Knoxville, Tenn. Little Rock, Ark. Inglewood, Calif. Miami, Fla. Jacksonville, Fla. Montgomery, Ala. Carroliton, Texas St. Petersburg, Fla. Victroria, Texas H.S. HOMETOWN Youngstown, Ohio Iowa City, Iowa Hinesville, Ga. Camden, N.J. Southlake, Texas South Jordan, Utah Indianapolis, Ind. Sacramento, Calif. Morristown, N.J. Viera, Fla. Stockton, Calif. Dickinson, Texas Sochester Hills, Mich. Corono, Calif. Dickinson, Texas	85 90 91 92 93 95 96 97 95 96 97 29 36 39 42 45 55 62 62 62 62 62 62 65 65 66 70 75 80 82 83 83 88 88	Hunter Henry Christian Barmore Deatrich Wise Jr. Davon Godchaux Lawrence Guy Daniel Ekuale Sam Roberts DaMarcus Mitchell Carl Davis Jr. CTICE SQUAD NAME Brad Hawkins Kevin Harris Terrance Mitchell J.J. Taylor Camerone McGone Harvey Langi Bill Murray James Ferentz Kody Russey Jeremiah Pharms Jr. LaBryan Ray Lynn Bowden Jr. Tre Nixon Lil'Jordan Humphrey Matt Sokol Jalen Wydermyer RVE/INJURED	WR TE DL DL DL DL DL DL DL DL DL DL DL DL DL

RESE	RVE/NON FOOTBALL I	NJURY							RESE	RVE/NON-FOOTBAI	LL INJURY
#	NAME	POS	HT	WT	BORN	YR	COLLEGE	H.S. HOMETOWN	#	NAME	POS
13	Nordin, Quinn	к	6-1	196	8/16/1998	2	Michigan	Rockford, Mich.	13	Quinn Nordin	к
64	Stueber, Andrew	OL	6-6	325	7/1/1999	R	Michigan	Darien, Conn.	64	Andrew Stueber	OL

Nashville, Tenn.

4 Vanderbilt

12/6/1997

HEAD COACH: BILL BELICHICK

Williams, Joejuan

ASSISTANTS: Cam Achord, Special Teams Coordinator; Brian Belichick, Safeties; Steve Belichick, Linebackers; V'Angelo Bentley, NFL Coaching Fellowship/Defense; Troy Brown, Wide Receivers/Kickoff Returners; Moses Cabrera, Head Strength and Conditioning; Nick Caley, Tight Ends; DeMarcus Covington, Defensive Line; Ross Douglas, Wide Receivers/NFL Coaching Fellowship; Joe Houston, Special Teams Assistant; Tyler Hughes, Offensive Assistant; Joe Judge, Offensive Assistant/Quarterbacks; Deron Mayo, Strength and Conditioning Assistant; Jerod Mayo, Linebackers; Matt Patricia, Senior Football Advisor/Offensive Line; Mike Pellegrino, Cornerbacks; Evan Rothstein, Offensive Assistant; Vinnie Sunseri, Running Backs; Billy Yates, Assistant Offensive Line

Ronnie Perkins

	2022 NUMERICAL ROSTER	
V	September 4, 2022	

	V			Se	ptember 4	4, 2022		
#	NAME	POS	HT	WT	AGE	YR	COLLEGE	HOW ACQ.
1	DeVante Parker	WR	6-3	219	29	8	Louisville	TR (MIA)-22
2	Jalen Mills	DB	6-0	191	28	7	Louisiana State	UFA (PHI)-21
3	Jabrill Peppers	DB	5-11	215	27	6	Michigan	UFA (NYG)-22
4	Bailey Zappe	QB	6-1	220	23	R	Western Kentucky	D4c-22
5	Brian Hoyer	QB	6-2	216	36	14	Michigan State	FA-21
6	Nick Folk	ĸ	6-1	222	37	15	Arizona	FA-20
7	Jake Bailey	Р	6-2	205	25	4	Stanford	D5b-19
8	Ja'Whaun Bentley	LB	6-2	244	26	5	Purdue	D5-18
9	Matthew Judon	LB	6-3	261	30	7	Grand Valley State	UFA (BAL)-21
10	Mac Jones	QB	6-3	214	23	2	Alabama	D1-21
13	Jack Jones	DB	5-11	175	24	R	Arizona State	D4a-22
14	Ty Montgomery	WR	6-0	216	29	8	Stanford	UFA (NO)-22
15	Nelson Agholor	WR	6-0	198	29	8	Southern California	UFA (LV)-21
16	Jakobi Meyers	WR	6-2	200	25	4	North Carolina State	FA-19
18	Matthew Slater	WR	6-0	205	36	15	UCLA	D5-08
21	Adrian Phillips	DB	5-11	210	30	9	Texas	UFA (LAC)-20
22	Cody Davis	DB	6-2	203	33	10	Texas Tech	UFA (JAX)-20
23	Kyle Dugger	DB	6-2	220	26	3	Lenoir-Rhyne	D2a-20
24	Joshuah Bledsoe	s	5-11	201	23	2	Missouri	D6a-21
25	Marcus Jones	DB	5-8	175	23	R	Houston	D3-22
26	Shaun Wade	СВ	6-1	191	23	2	Ohio State	TR (BAL)-21
27	Myles Bryant	DB	5-9	185	24	3	Washington	FA-20
30	Mack Wilson Sr.	LB	6-1	233	24	4	Alabama	TR (CLE)-22
31	Jonathan Jones	DB	5-10	190	28	7	Auburn	FA-16
32	Devin McCourty	DB	5-10	195	35	13	Rutgers	D1-10
35	Pierre Strong Jr.	RB	5-11	205	23	R	South Dakota State	D4b-22
37	Damien Harris	RB	5-11	213	25	4	Alabama	D3b-19
38	Rhamondre Stevenson	RB	6-0	230	24	2	Oklahoma	D4-21
41	Brenden Schooler	DB	6-1	205	25	R	Texas	FA-22
46	Raekwon McMillan	LB	6-2	242	26	6	Ohio State	UFA (LV)-21
48	Jahlani Tavai	LB	6-2	246	25	4	Hawaii	FA-21
49	Joe Cardona	LS	6-3	245	30	8	Navy	D5-15
55	Josh Uche	LB	6-3	245	23	3	Michigan	D2b-20
58	Anfernee Jennings	LB	6-3	259	25	3	Alabama	D3a-20
60	David Andrews	c	6-3	300	30	8	Georgia	FA-15
63	Chasen Hines	OL	6-3	330	22	R	Louisiana State	D6c-22
69	Cole Strange	OL	6-5	305	24	R	Chattanooga	D1-22
71	Mike Onwenu	OL	6-3	350	24	3	Michigan	D6a-20
72	Yodny Cajuste	OL	6-5	310	26	4	West Virginia	D3c-19
75	Justin Herron	OL	6-5	305	26	3	Wake Forest	D6b-20
76	Isaiah Wynn	OL	6-2	310	26	5	Georgia	D1a-18
77	Trent Brown	OL	6-8	370	29	8	Florida	TR (LV)-21
81	Jonnu Smith	TE	6-3	248	27	6	Florida International	UFA (TEN)-21
84	Kendrick Bourne	WR	6-1	190	27	6	Eastern Washington	UFA (SF)-21
85	Hunter Henry	TE	6-5	250	27	7	Arkansas	UFA (LAC)-21
90	Christian Barmore	DL	6-5	310	23	2	Alabama	D2-21
91	Deatrich Wise Jr.	DL	6-5	275	28	6	Arkansas	D4-17
92	Davon Godchaux	DL	6-3	311	27	6	Louisiana State	UFA (MIA)-21
93	Lawrence Guy	DL	6-4	315	32	12	Arizona State	UFA (BAL)-17
95	Daniel Ekuale	DL	6-3	305	28	4	Washington State	FA-22
96	Sam Roberts	DL	6-5	295	24	R	Northwest Missouri St.	D6b-22
97	DaMarcus Mitchell	DL	6-3	260	23	R	Purdue	FA-22
98	Carl Davis Jr.	DL	6-5	320	30	8	Iowa	FA-20
		D L	0.5	520	50	v		

	PRACTICE SQUAD							
#	NAME	POS	HT	WT	AGE	YR	COLLEGE	HOW ACQ.
29	Brad Hawkins	DB	6-1	221	24	R	Michigan	FA-22
36	Kevin Harris	RB	5-10	225	21	R	South Carolina	D6a-22
39	Terrance Mitchell	СВ	5-11	191	30	9	Oregon	FA-22
42	J.J. Taylor	RB	5-6	185	24	3	Arizona	FA-20
45	Cameron McGrone	LB	6-1	236	22	2	Michigan	D5-21
52	Harvey Langi	LB	6-2	250	29	5	Brigham Young	FA-21
62	Bill Murray	OL	6-4	265	25	1	William & Mary	FA-20
65	James Ferentz	OL	6-2	300	33	7	Iowa	FA-17
66	Kody Russey	OL	6-2	300	24	R	Houston	FA-22
70	Jeremiah Pharms Jr.	DL	6-3	275	25	1	Friends	FA-22
74	LaBryan Ray	DL	6-4	290	24	R	Alabama	FA-22
80	Lynn Bowden Jr.	WR	6-1	203	24	3	Kentucky	FA-22
82	Tre Nixon	WR	6-2	180	24	1	Central Florida	D7-21
83	Lil'Jordan Humphrey	WR	6-4	225	24	3	Texas	FA-22
87	Matt Sokol	TE	6-5	249	26	1	Michigan State	CW (DET)-22
88	Jalen Wydermyer	TE	6-5	255	21	R	Texas A&M	FA-22

	RESERVE/INJURED							
#	NAME	POS	HT	WT	AGE	YR	COLLEGE	DATE
11	Tyquan Thornton	WR	6-2	182	22	R	Baylor	(9/1/22)
17	Kristian Wilkerson	WR	6-2	201	25	1	Southeast Missouri State.	(8/30/22)
33	Joejuan Williams	СВ	6-3	212	24	4	Vanderbilt	(8/16/22)
51	Ronnie Perkins	LB	6-3	253	22	2	Oklahoma	(8/23/22)

	RESERVE/NON FOOTBALL INJURY							
#	NAME	POS	HT	WT	AGE	YR	COLLEGE	HOW ACQ.
13	Quinn Nordin	к	6-1	196	24	2	Michigan	FA-21
64	Andrew Stueber	OL	6-6	325	23	R	Michigan	D7-22



2022 POSITIONAL ROSTER

	3	_			o			
					September 4, 2			
					DEFENSE (2		0011505	
#	NAME	POS	HT	WТ	BORN	YR	COLLEGE	H.S. HOMETOWN
	ISIVE LINE (8)	DI	6.5	210	7/20/1000	2	Alabama	Dhiledelehie De
90 98	Barmore, Christian Davis Jr., Carl	DL DL	6-5 6-5	310 320	7/28/1999	2 8	Alabama Iowa	Philadelphia, Pa. Detroit, Mich.
95	Ekuale, Daniel	DL	6-3	305	3/2/1992	4	Washington State	Pago Pago, American Somoa
92	Godchaux, Davon	DL	6-3		1/13/1994	6	Louisiana State	Plaguemine, La.
92		DL	6-4	311	11/11/1994	12	Arizona State	
95	Guy, Lawrence			315	3/17/1990	12 R	Purdue	Las Vegas, Nev.
	Mitchell, DaMarcus	DL	6-3	260	12/13/1998	R		Thibodaux, La.
96 91	Roberts, Sam Wise Jr., Deatrich	DL DL	6-5 6-5	295 275	4/14/1998	к 6	Northwest Missouri St. Arkansas	Waynesville, Mo.
	ACKER (7)	DL	0-5	2/5	7/26/1994	0	AIRdiisds	Carrollton, Texas
		I P	6-2	244	9/24/1006	5	Purdue	Clanardan Md
8	Bentley, Ja'Whaun	LB		244	8/24/1996			Glenarden, Md. Dadeville, Ala.
58 9	Jennings, Anfernee Judon, Matthew	LB	6-3	259	5/1/1997	3 7	Alabama Grand Valley State	,
	,	LB LB	6-3 6-2	261	8/15/1992	6	Ohio State	West Bloomfield, Mich.
46	McMillan, Raekwon	LB		242	11/17/1995	4	Hawaii	Hinsevilla, Ga.
48 55	Tavai, Jahlani Uche, Josh	LB	6-2 6-3	246 245	9/28/1996	3	Michigan	Inglewood, Calif. Miami, Fla.
30	Wilson Sr., Mack	LB	6-1	233	9/18/1998	4	Alabama	Montogomery, Ala.
	ISIVE BACK (13)	LD	0-1	235	2/141998	4	AldUdITId	Montogomery, Ala.
24	Bledsoe, Joshuah	S	5-11	201	12/20/1009	2	Missouri	Houston, Texas
27	Bryant, Myles	DB	5-9	185	12/30/1998 1/2/1998	3	Washington	Pasadena, Calif
22	Davis, Cody	DB	6-2	203	6/6/1989	10	Texas Tech	Stephenville, Texas
22	Dugger, Kyle	DB	6-2	205	3/22/1996	3	Lenoir-Rhyne	Decatur, Ga.
13	Jones, Jack	DB	5-11	175	12/20/1990	R	Arizona State	Long Beach, Calif.
31	Jones, Jack Jones, Jonathan	DB	5-11	175	9/20/1997	к 7	Auburn	Carrollton, Ga.
25	Jones, Marcus	DB	5-10	190	9/20/1993 10/22/1998	R	Houston	Enterpirse, Ala.
32	McCourty, Devin	DB	5-0 5-10	195	8/13/1987	к 13	Rutgers	Nyack, N.Y.
2	Mills, Jalen	DB	6-0	195	4/6/1994	7	Louisiana State	Dallas, Texas
3	Peppers, Jabrill	DB	5-11	215	3/4/1995	6	Michigan	Paramus, N.J.
21	Phillips, Adrian	DB	5-11	215	3/28/1992	9	Texas	Garland, Texas
41	Schooler, Brenden	DB	6-1	205		R	Texas	Dana Point, Calif.
26	Wade, Shaun	CB	6-1	191	5/30/1997 9/16/1998	2	Ohio State	Jacksonville, Fla.
20	waue, Shaun	CD	0-1	191	OFFENSE (2		Unio State	Jacksonvine, Ha.
#	NAME	POS	нт	wт	BORN	YR	COLLEGE	H.S. HOMETOWN
	ISIVE LINE (8)							
60	Andrews, David	С	6-3	300	7/10/1992	8	Georgia	Johns Creek, Ga.
77	Brown, Trent	OL	6-8	370	4/13/1993	8	Florida	Albany, Ga.
72	Cajuste, Yodny	OL	6-5	310	2/21/1996	4	West Virginia	Miami, Fla.
75	Herron, Justin	OL	6-5	305	11/27/1995	3	Wake Forest	Potomac, Md.
63	Hines, Chasen	OL	6-3	330	4/3/2000	R	Louisiana State	Marshall, Texas
71	Onwenu, Mike	OL	6-3	350	12/10/1997	3	Michigan	Detroit, Mich.
69	Strange, Cole	OL	6-5	305	7/31/1998	R	Chattanooga	Knoxville, Tenn.
76	Wynn, Isaiah	OL	6-2	310	12/9/1995	5	Georgia	St. Petersburg, Fla.
QUAR	TERBACK (3)						5	5.
5	Hoyer, Brian	QB	6-2	216	10/13/1985	14	Michigan State	North Olmsted, Ohio
10	Jones, Mac	QB	6-3	214	9/5/1998	2	Alabama	Jackconville, Fla.
4	Zappe, Bailey	QB	6-0	210	4/26/1999	R	Western Kentucky	Victoria, Texas
WIDE	RECEIVER (6)							,
15	Agholor, Nelson	WR	6-0	198	5/24/1993	8	Southern California	Tampa, Fla.
84	Bourne, Kendrick	WR	6-1	190	8/4/1995	6	Eastern Washington	Portland, Ore.
16	Meyers, Jakobi	WR	6-2	200	11/9/1996	4	North Carolina State	Lithonia, Ga.
14	Montgomery, Ty	WR	6-0	216	1/22/1993	8	Stanford	Dallas, Texas
1	Parker, DeVante	WR	6-3	219	1/20/1993	8	Louisville	Louisville, Ky.
18	Slater, Matthew	WR	6-0	205	9/9/1985	15	UCLA	Anaheim, Calif.
	ING BACK (3)							
37	Harris, Damien	RB	5-11	213	2/11/1997	4	Alabama	Richmond, Ky.
38	Stevenson, Rhamondre	RB	6-0	230	2/23/1998	2	Oklahoma	Las Vegas, Nev.
35	Strong Jr., Pierre	RB	5-11	205	12/10/1998	R	South Dakota State	Little Rock, Ark.
TIGHT	END (2)							
85	Henry, Hunter	TE	6-5	250	12/7/1994	7	Arkansas	Little Rock, Ark.
81	Smith, Jonnu	TE	6-3	248	8/22/1995	6	Florida International	Ocala, Fla.
					SPECIALISTS			
#	NAME	POS	HT	WT	BORN	YR	COLLEGE	H.S. HOMETOWN
	ALISTS (3)		6.2	205	6/10/1007		Charles d	Colore Basels, Collif
7	Bailey, Jake	P	6-2	205	6/18/1997	4	Stanford	Solana Beach, Calif.
49	Cardona, Joe	LS	6-3	245	4/16/1992	8	Navy	El Cajon, Calif.
6	Folk, Nick	К	6-1	222	11/5/1984	15 IED (4)	Arizona	Sherman Oaks, Calif.
	NAME	Dec	112		ESERVE/INJUR			
#		POS	HT	WТ	BORN	YR	COLLEGE	H.S. HOMETOWN
	VE/INJURED (4)	15	6.7	252	0/20/1000	~	Oldahama	Ch. Lauria, Ma
51	Perkins, Ronnie	LB	6-3	253	9/29/1999	2	Oklahoma	St. Louis, Mo.
11	Thornton, Tyquan	WR	6-2	182	8/7/2000	R	Baylor	Miami, Fla.
17	Wilkerson, Kristian	WR	6-2	201	1/10/1997	1	Southeast Missouri State	Memphis, Tenn.
33	Williams, Joejuan	CB	6-3	212	12/6/1997	4	Vanderbilt	Nashville, Tenn.
	NAME	Dec			/NON-FOOTBA			
#		POS	HT	WТ	BORN	YR	COLLEGE	H.S. HOMETOWN
	VE/NFI (2)	14	<i>с</i> .	100	0/10/1000	~	Mishinga	Deal-found Minh
13	Nordin, Quinn	K	6-1	196	8/16/1998	2	Michigan	Rockford, Mich.
64	Stueber, Andrew	OL	6-6	325	7/1/1998	R	Michigan	Darien, Conn.

How THE PATRIOTS WERE BUILT

UPDATED: September 4, 2022

UPDATED:	September 4, 2022			
<u>YEAR</u> 2008	DRAFTEES (25) Matthew Slater (5)	VETERAN FREE AGENTS (18)	WAIVERS (0) / <u>TRADES (4)</u>	ROOKIE AND FIRST-YEAR <u>FREE AGENTS (6)</u>
2010	Devin McCourty (1)			
2015	Joe Cardona (5)			David Andrews (fa)
2016				Jonathan Jones (fa)
2017	Deatrich Wise Jr. (4)	Lawrence Guy (7) (GB)		
2018	Isaiah Wynn (1a) Ja'Whaun Bentley (5)			
2019	Damien Harris (3b) Yodny Cajuste (3c) Jake Bailey (5b)	Nick Folk (6) (DAL)		Jakobi Meyers (fa)
2020	Kyle Dugger (2a) Josh Uche (2b) Anfernee Jennings (3a) Mike Onwenu (6a) Justin Herron (6b)	Carl Davis Jr. (3) (BAL) Cody Davis (fa) (STL) Brian Hoyer (fa) (NE) Adrian Phillips (fa) (SD)		Myles Bryant (fa)
2021	Mac Jones (1) Christian Barmore (2) Rhamondre Stevenson (4) Joshuah Bledsoe (6a)	Nelson Agholor (1) (PHI) Kendrick Bourne (fa) (SF) Davon Godchaux (5) (MIA) Hunter Henry (2) (LAC) Matthew Judon (5) (BAL) Raekwon McMillan (2) (MIA) Jalen Mills (7) (PHI) Jahlani Tavai (2) (DET) Jonnu Smith (3) (TEN)	Trent Brown (7) (tr-LV) Shaun Wade (5) (tr-BAL)	
2022	Cole Strange (1) Marcus Jones (3) Jack Jones (4a) Pierre Strong Jr. (4b) Bailey Zappe (4c) Sam Roberts (6b) Chasen Hines (6c)	Daniel Ekuale (fa) (CLE) Ty Montgomery (3) (GB) Jabrill Peppers (1) (CLE)	DeVante Parker (1) (tr-MIA) Mack Wilson Sr. (5) (tr-CLE)	DaMarcus Mitchell Brenden Schooler
(#) – indica	m in parenthesis is the playe ites round drafted ates non-drafted free agents	-	RESERVE/INJURED Ronnie Perkins (3) Tyquan Thornton (2) Kristian Wilkerson (fa) (TEN) Joejuan Williams (2)	RESERVE/NFI LIST Quinn Nordin (fa) Andrew Stueber (7)

*	UNDFFICIAL DEPTH CHART
---	------------------------

Unofficial depth chart compiled by Patriots Media Relations

	Onomedare		TENSE	Relations
WR:	15 Nelson Agholor	84 Kendrick Bourne	18 Matthew Slater	
LT:	77 Trent Brown	72 Yodny Cajuste		
LG:	69 Cole Strange	63 Chasen Hines		
C:	60 David Andrews			
RG:	71 Mike Onwenu	63 Chasen Hines		
RT:	76 Isaiah Wynn	75 Justin Herron		
TE:	85 Hunter Henry OR	81 Jonnu Smith		
WR:	16 Jakobi Meyers	1 DeVante Parker		
QB:	10 Mac Jones	5 Brian Hoyer	4 Bailey Zappe	
RB:	37 Damien Harris	35 Pierre Strong Jr.		
RB:	38 Rhamondre Stevenson	14 Ty Montgomery	35 Pierre Strong Jr.	
			FENSE	
LE:	91 Deatrich Wise Jr.	97 DaMarcus Mitchell	96 Sam Roberts	
DL:	92 Davon Godchaux	98 Carl Davis Jr.		
DL:	90 Christian Barmore	95 Daniel Ekuale		
RE	93 Lawrence Guy	<u>96</u> <u>Sam Roberts</u>		
LB	9 Matthew Judon	55 Josh Uche	58 Anfernee Jennings	
LB:	8 Ja'Whaun Bentley	48 Jahlani Tavai		
LB:	30 Mack Wilson Sr.	46 Raekwon McMillan		
LCB	31 Jonathan Jones	25 Marcus Jones	<u>13</u> Jack Jones	
RCB	2 Jalen Mills	27 Myles Bryant	26 Shaun Wade	
S:	23 Kyle Dugger	21 Adrian Phillips	22 Cody Davis <u>41</u> <u>Brenden Schooler</u>	
S:	32 Devin McCourty	3 Jabrill Peppers	24 Joshuah Bledsoe	
K:	6 Nick Folk	SPECI/	AL TEAMS	
P:	7 Jake Bailey			
н:	7 Jake Bailey			
PR:	14 Ty Montgomery	16 Jakobi Meyers	<u>34 Jack Jones</u>	
KR:	14 Ty Montgomery	42 J.J. Taylor	23 Kyle Dugger	
LS:	49 Joe Cardona			
		PRONUNIC	ATION GUIDE	
	n Agholor naun Bentley	AGG-uh-lore ja-WHAN	Raekwon McMillan Mike Onwenu	RAY-kwon oh-WHEN-new
	y Cajuste	YAHD-nee kuh-JUST	Jabrill Peppers	juh-BRILL
-	ardona	car-DOAN-a	Jonnu Smith	JAH-new
	el Ekuale	ee-QWALL-lay	Rhamondre Stevenson	ruh-MON-dray
	n Godchaux en Harris	duh-VAHN-GOD-chaw	Jahlani Tavai Josh Uche	ja-LAN-EE TAH-vie-ya
	en Harris 1 Herron	day-MEE-en her-RON	Josn Ucne Deatrich Wise Jr.	OO-chay DEE-tritch
	ew Judon	JOO-don	Isaiah Wynn	eye-ZAY-ah WIN
Jalen		JAY-lin	Bailey Zappe	ZAPP-ee



2022 TRANSACTIONS

UPDATED: SEPTEMBER 4, 2022

JANUARY 2022 1/17/2022 Nixon, Tre 1/17/2022 Nordin, Quinn Perry, Malcolm 1/17/2022 1/17/2022 1/17/2022 Ozigbo, Devine Sherman, Will Wilkerson, Kristian 1/17/2022 Hambright, Arlington 1/18/2022 1/25/2022 Ekuale, Daniel 1/27/2022 Desjarlais, Drew FEBRUARY 2022 2/7/2022 Murray, Bill MARCH 2022 3/7/2022 Van Noy, Kyle

Ferentz, James Mitchell, Terrance 3/14/2022 3/16/2022 3/17/2022 Wilson Sr., Mack 3/17/2022 Winovich, Chase Mason, Shaq 3/17/2022 3/17/2022 White, James 3/19/2022 Montgomery, Ty 3/21/2022 Bentley, Ja'Whuan 3/21/2022 Folk, Nick Brown, Trent 3/23/2022 3/24/2022 Butler, Malcolm APRIL 2022 Peppers, Jabrill 4/4/2022 4/5/2022 Parker, DeVante 4/27/2022 Davis Jr., Carl 4/28/2022 Strangem Cole

4/29/2022 Thornton, Tyguan 4/29/2022 Jones, Marcus 4/30/2022 Jones, Jack 4/30/2022 Strong Jr., Pierre Zappe, Bailey Harris, Kevin 4/30/2022 4/30/2022 4/30/2022 Roberts, Sam 4/30/2022 Hines, Chasen 4/30/2022 Stueber, Andrew MAY 2022 5/3/2022 Ozigbo, Devine Hall, Terez Hafford, Devin 5/5/2022 5/9/2022 5/9/2022 Julien Jake 5/9/2022 King, D'Eriq

Mitchell, DaMarcus

Russey, Kody Schooler, Brenden

Shanahan, Liam

Stidhma, Jarrett Jones, Marcus

Sokol, Matt

Harris, Kevin Roberts, Sam

Reiter, Ross

King, D'Eriq

Hines, Chasen

Steuber, Andrew Hafford, Devin

Ray, LaBryan

Signed/Draft Choice Released Released

5/16/2022 **JUNE 2022**

5/9/2022

5/9/2022

5/9/2022

5/9/2022 5/9/2022

5/11/2022

5/13/2022 5/13/2022 5/13/2022 5/13/2022

5/16/2022

5/16/2022

5/16/2022

5/16/2022

JIL 2022	
6/9/2022	Jones, Jack
6/10/2022	Vizcaino, Tristan
6/10/2022	Nordin, Quinn
6/16/2022	Meyers, Jakobi
6/16/2022	Humphrey, Lil'Jordan
6/16/2022	Strong Jr., Pierre
6/21/2022	Williams, Darryl
6/23/2022	Strange, Cole
6/23/2022	Thornton, Tyquan
6/23/2022	Zappe, Bailey

JULY 2022 7/

ULY 2022	
7/13/2022	Harry, N'Keal
7/18/2022	Reiter, Ross
7/19/2022	Pharms Jr., Jeremiah
7/22/2022	Cowart, Byron
7/22/2022	Perry, Malcolm
7/26/2022	Williams, Darryl
7/29/2022	Hammond, Josh

AUGUST 2022

1031 2022	
8/2/2022	Elliott, Jalen
8/2/2022	Hawkins, Brad
8/3/2022	Wieland, Nate
8/11/2022	White, James
8/14/2022	Hafford, Devin
8/16/2022	Julien, Jake
8/16/2022	Butler, Malcolm
8/16/2022	Williams, Joejuan
8/18/2022	Wydermyer, Jalen
8/20/2022	Elliott, Jalen
8/20/2022	Hafford, Devin
8/21/2022	Keene, Dalton
8/23/2022	Perkins, Ronnie
8/23/2022	Stueber, Andrew

Signed to a future contract Signed to a future contract
Signed to a future contract Signed to a future contract
Signed to a future contract
Released Signed Acquired Via Trade (Cleveland) Traded to Cleveland Traded to Tampa Bay Re-signed Re-signed Re-signed Re-signed Signed Signed
Signed Acquired Via Trade (Miami) Re-signed Drafted Drafted Drafted Drafted Drafted Drafted Drafted Drafted Drafted Drafted Drafted Drafted Drafted
Released Released Signed Signed Signed Signed Signed Signed Claimed off waivers (Detroit) Traded to Las Vagas Signed/Draft Choice Signed/Draft Choice Signed/Draft Choice Signed Signed/Draft Choice Signed/Draft Choice

Signed/Draft Choice Signed Released Re-signed Signed Signed/Draft Choice Signed Signed/Draft Choice Signed/Draft Choice Signed/Draft Choice

Traded to Chicago Released Signed Released Reserve/Retired Released Signed

Signed Signed Signed Reserve/Retired Signed Released Reserve/Injured Reserve/Injured Signed Released Released Released Reserve/Injured Reserve/NFI List August 2022 (Continued) 8/25/2022 Butler, Maclcolm Released from Reseve/Injured 8/30/2022 Anderson, Henry Placed on Reserve/Injured 8/30/2022 Wilkerson, Kristian Placed on Reserve/Injured 8/30/2022 8/30/2022 Asiasi, Devin Bethel, Justin Released Released 8/30/2022 8/30/2022 Desjarlais, Drew Released Durant, Yasir Ferentz, James 8/30/2022 8/30/2022 Hambright, Arlington 8/30/2022 Hammond, Josh Harris, Kevin 8/30/2022 8/30/2022 Hawkins, Brad 8/30/2022 Humphrey, Lil'Jordan Langi, Harvey McGrone, Cameron 8/30/2022 8/30/2022 8/30/2022 8/30/2022 Mitchell, Terrance Murray, Bill 8/30/2022 Nixon, Tre 8/30/2022 Pharms Jr., Jeremiah 8/30/2022 Ray, LaBryan 8/30/2022 Russey, Kody Sherman, Will Sokol, Matt 8/30/2022 8/30/2022 8/30/2022 Taylor, J.J. 8/30/2022 Vizcaino, Tristan 8/30/2022 8/30/2022 Wieland, Nate Wydermyer, Jalen 8/31/2022 Ferentz, James 8/31/2022 Harris, Kevin 8/31/2022 8/31/2022 Hawkins, Brad Humphrey, Lil'Jordan 8/31/2022 Langi, Harvey 8/31/2022 McGrone, Cameron Mitchell, Terrance 8/31/2022 8/31/2022 Murray, Bill 8/31/2022 Nixon, Tre 8/31/2022 Pharms Jr., Jeremiah 8/31/2022 Ray, LaBryan Russey, Kody Sokol, Matt 8/31/2022 8/31/2022 8/31/2022 Taylor, J.J. Wydermyer, Jalen 8/31/2022

SEPTEMBER 2022


9/1/2022 Bowden Jr., Lynn Thornton, Tyquan 9/1/2022 9/1/2022 Anderson, Henry

Released Signed to the practice squad Signed to the practice squad

Signed to the practice squad Placed on Resesrve/Injured Released from injured reserve

PATRIOTS AT MIAMI DOLPHINS

SERIES HISTORY



- The New England Patriots and Miami Dolphins will square off for the first of two scheduled meetings and on opening day for the 11th time in team history. It is the third straight season the two teams have battled in Week 1. The Patriots will open the season at Miami for the first time since the 2014 season. The Patriots and Dolphins will meet for the second time in the regular season at Gillette Stadium on Jan. 1. Last season, Miami swept the season series for the first time since 2000.
- The Patriots have had the upper hand at home against Miami, holding a 36-19 record in games played in New England in the regular season, including a 16-4 record at Gillette Stadium. But the Patriots are 17-40 all-time in Miami, including two postseason contests. Miami beat New England at Gillette Stadium for the first time in the final game of the 2005 season.
- The Dolphins and Patriots met for the first time in 1966 and began playing twice a year during the 1967 regular season, except in 1982 during a players' strike.
- The two have played three times in the postseason with New England holding a 2-1 advantage.

SERIES HISTORY

MIAMI 59, NEW ENGLAND 54 (Including New England 2, Miami 1 in Playoffs)

Record in New England	37-19 (Incl. 1-0 in playoffs)
Record in Foxborough	35-17 (1-0)
Record in Boston	2-2
Record in Miami	17-40 (Incl. 1-1 in playoffs)
Record at Dolphins / Hard Rock	13-22
Record at Orange Bowl	3-18 (1-1)
Record in Tampa*	1-0
Season Sweeps	Patriots 10, Dolphins 14
Season Splits	30 (Most recent 2020)
Bill Belichick vs. Miami	26-20 (26-18 with New England)


*A Miami home game was played in Tampa in 1969.

TALE OF THE TAPE

2021 Regular Season	New England	Miami
Record	10-7	9-8
Divisional Standings	2nd	Зrd
Total Yards Gained	6,008	5,219
Total Offense (Rank)	353.4 (15)	307.0 (25)
Rush Offense	126.5 (8)	92.2 (30)
Pass Offense	226.9 (14)	214.8 (17)
Points Per Game	27.2 (6)	20.1 (22)
Total Yards Allowed	5,284	5,738
Total Defense (Rank)	310.8 (4)	337.5 (15)
Rush Defense	123.7 (22)	109.8 (14)
Pass Defense	187.1 (2)	227.7(16)
Points Allowed/Game	17.8 (2)	21.9 (6)
Possession Avg.	30:28	30:13
Sacks Allowed/Yards Lost	28/241	40/285
Sacks Made/Yards	36/256	48/380
Total Touchdowns Scored	51	39
Penalties Against/Yards	95/854	105/825
Punts/Avg.	52/44.5	78/44.7
Turnover Differential	+7 (8t)	0 (16t)

QUICK HITS

- Since Bill Belichick became Patriots head coach in 2000. New England is 26-18 (.591) against Miami.
- Since 2000, the Patriots are 99-37 (.728) against AFC East opponents. New England is 26-18 against the Dolphins over that span, 34-10 against the New York Jets and 36-8 against the Buffalo Bills. The Patriots were 3-1 against Indianapolis from 2000 through 2001 when they were in the AFC East.





FIRST 2021 MEETING:

DOLPHINS 17, PATRIOTS 16 SEPT. 12, 2021 - GILLETTE STADIUM

	1	2	3	4	Score
Miami	7	3	7	0	17
New England	0	10	3	3	16

SCORING SUMMARY

First Quarter:

MIA: T.Tagovailoa 3 yd. run (J.Sanders kick) (10-80, 5:05)

Second Quarter:

NE: N.Folk 27 yd. Field Goal (14-65, 6:56) NE: N.Agholor 7 yd. pass from M.Jones (N.Folk kick) (7-63, 3:36) MIA: J.Sanders 48 yd. Field Goal (8-45, 2:30)

Third Quarter:

MIA: J.Waddle 3 yd. pass from T.Tagovailoa (J.Sanders kick) (9-75, 4:09) NE: N.Folk 42 yd. Field Goal (14-67, 8:01)

Fourth Quarter:

NE: N.Folk 33 yd. Field Goal (14-57, 5:37)

TEAM STATISTICS	ΜΙΑ	NE
First Downs	16	24
Rushes-Yds (Net)	23-74	30-125
Passing Yds (Net)	185	268
Passes Comp-Att-Int	27-16-1	39-29-0
Total Offense Plays-Yds	52-259	70-393
Fumble Returns-Yards	2-0	0-0
Punt Returns-Yards	1-18	3-20
Kickoff Returns-Yards	0-0	2-40
Interception Returns-Yards	0-0	1-0
Punts (Number-Avg)	4-45.0	2-49.5
Fumbles-Lost	0-0	4-2
Penalties-Yards	5-28	8-84
Possession Time	23:17	36:43
Third-Down Conversions	4-11	11-16
Fourth-Down Conversions	0-0	1-1
Red-Zone Scores-Chances	2-2	1-4
Sacks By: Number-Yards	1-13	2-17
Attendance: 65,878		

RUSHING: MIA- M.Gaskin 9-49, M.Brown 5-16, S.Ahmed 3-4, J.Brissett 2-4, T.Tagovailoa 4-1-1 TD **NE** - D.Harris 23-100, J.White 4-12, J.Smith 1-6, B.Bolden 1-5, R.Stevenson 1-2.

PASSING: MIA - T.Tagovailoa 27-16-202 1 TD/1 INT. NE - M.Jones 39-29-2811 TD/0 INT.

RECEIVING: MIA - M.Gaskin 5-27, D.Parker 4-81, J.Waddle 4-61-1 TD, S.Ahmed 2-24, D.Smythe 1-9.. **NE** - J.White 6-49, J.Meyers 6-44, N.Agholor 5-72, J.Smith 5-42, H.Henry 3-31, D.Harris 2-17, K.Bourne 1-17, R.Stevenson 1-9.

SECOND 2021 MEETING:

DOLPHINS 33, PATRIOTS 24 JAN. 9, 2022 - HARD ROCK STADIUM

	1	2	3	4	Score
New England	0	7	3	14	24
Miami	14	3	7	9	33

SCORING SUMMARY

First Quarter:

MIA: J.Waddle 7 yd. pass from T.Tagovailoa (J,Sanders kick) (13-77, 7:26) MIA: X.Howard 37 yd. interception return (J.Sanders kick)

Second Quarter:

MIA: J.Sanders 30 yd. Field Goal (15-77, 6:58) NE: B.Bolden 15 yd. run (N.Folk kick) (7-74, 3:33)

Third Quarter:

NE: N.Folk 43 yd. Field Goal (13-50, 6:33) MIA: D.Johnson 1 yd. run (J.Sanders kick) (8-75, 3:56)

Fourth Quarter:

J.Sanders 49 yd. Field Goal (10-45, 6:30) NE: B.Bolden 18 yd. pass from M.Jones (N.Folk kick) (10-75, 4:23) NE: D.Harris 1 yd. run (N.Folk kick) (6-76, 1:56) MIA: S.Eguavoen fumble recovery in end zone

TEAM STATISTICS	NE	MIA
First Downs	21	23
Rushes-Yds (Net)	27-134	43-195
Passing Yds (Net)	245	103
Passes Comp-Att-Int	30-20-1	22-15-0
Total Offense Plays-Yds	59-379	66-298
Fumble Returns-Yards	0-0	2-0
Punt Returns-Yards	2-20	0-0
Kickoff Returns-Yards	1-24	2-38
Interception Returns-Yards	0-0	1-37
Punts (Number-Avg)	3-46.0	4-52.3
Fumbles-Lost	2-2	0-0
Penalties-Yards	8-78	5-33
Possession Time	26:24	33:36
Third-Down Conversions	5-10	7-15
Fourth-Down Conversions	0-0	0-1
Red-Zone Scores-Chances	3-4	2-3
Sacks By: Number-Yards	1-6	2-16
Attendance: 66,514		

RUSHING: NE - .B. Bolden 7-46-1 TD, D.Harris 11-37-1 TD, R.Stevenson 4-34, K.Bourne 1-8, J.Smith 1-5, M.Jones 3-4. **MIA** - D.Johnson 25-117-1 TD, P.Lindsay 11-40, T,Tagovailoa 5-38, M.Palardy 1-1, M.Gaskin 1-(-1).

PASSING: NE - M.Jones 30-20-261 1 TD/1 INT. **MIA** - T.Tagovailoa 22-15-109 1 TD/0 INT.

RECEIVING: NE -.H.Hunery 5-86, J.Meyers 4-70, D.Harris 4-36, K.Bourne 3-24, B.Bolden 2-20-1 TD, N.Agholor 1-23, R.Stevenson 1-2. MIA - J.Waddle 5-27-1 TD, M.Gaskin 3-11, D.Smythe 2-32, M.Gesicki 2-22, D.Parker 2-12, D.Johnson 1-5.

PATRIOTS KICKOFF WEEKEND NOTES

PATRIOTS VS. MIAMI IN SEASON OPENERS

The Patriots will be opening the season against the Miami Dolphins for the 11th time in team history and for the third straight season. The Patriots hosted Miami in the season-opener in 2020 and 2021 and will play at Miami to start the 2022 season. It will mark the first time since 2016 that the Patriots will open the season on the road and the first time opening the season at Miami since the 2014 season. The last time the Patriots opened the season against the same opponent for three straight years was 1981, 1982 and 1983 against the Baltimore Colts.

The Patriots, who are 54-59 all-time against Miami, are 5-5 against the Dolphins when meeting in the season-opener. The Patriots are 1-3 when opening the year at Miami. Miami is the most frequent team that the Patriots open with. Buffalo is second with nine opening day meetings.

PATRIOTS VS. MIAMI IN SEASON OPENERS (5-5)

YEAR	DATE	OPPONENT	SCORE
1970	09/20	vs. Miami	27-14 (W)
1974	09/15	vs. Miami	34-24 (W)
1987	09/13	vs. Miami	28-21 (W)
1990	09/09	vs. Miami	24-27 (L)
1994	09/04	at Miami	35-39 (L)
1996	09/01	at Miami	10-24 (L)
2011	09/12	at Miami	38-24 (W)
2014	09/07	at Miami	20-33 (L)
2020	09/13	vs. Miami	21-11 (W)
2021	09/12	vs. Miami	16-17 (L)

PATRIOTS VS. AFC EAST IN SEASON OPENERS

The Patriots will be opening the season against an AFC East opponent for the 27th time overall.

PATRIC	DTS VS. MIAM	II IN SEASON OPEN	ERS (16-11)
YEAR	DATE	OPPONENT	SCORE
1970	09/20	vs. Miami	27-14 (W)
1973	09/16	vs. Buffalo	13-31 (L)
1974	09/15	vs. Miami	34-24 (W)
1976	09/12	vs. Baltimore	13-27 (L)
1981	09/06	vs. Baltimore	28-29 (L)
1982	09/12	at Baltimore	24-13 (W)
1983	09/04	vs. Baltimore	23-29 (L) OT
1984	09/02	at Buffalo	21-17 (W)
1986	09/07	vs. Indianapolis	33-3 (W)
1987	09/13	vs. Miami	28-21 (W)
1988	09/04	vs. N.Y Jets	28-3 (W)
1989	09/10	at N.Y. Jets	27-24 (W)
1990	09/09	vs. Miami	24-27 (L)
1991	09/01	at Indianapolis	16-7 (W)
1993	09/05	at Buffalo	14-38 (L)
1994	09/04	at Miami	35-39 (L)
1996	09/01	at Miami	10-24 (L)
1999	09/12	at N.Y. Jets	30-28 (W)
2003	09/17	at Buffalo	0-31 (L)
2006	09/10	Buffalo	19-17 (W)
2007	09/09	at N.Y. Jets	38-14 (W)
2009	09/14	Buffalo	25-24 (W)
2011	09/12	at Miami	38-24 (W)
2013	09/08	at Buffalo	23-21 (W)
2014	09/07	at Miami	20-33 (L)
2020	09/13	vs. Miami	21-11 (W)
2021	09/12	vs. Miami	16-17 (L)

PATRIOTS TIED FOR THIRD-MOST OPENING DAY WINS AMONG AFC TEAMS

The New England Patriots have won seven of their past 10 openers on kickoff weekend. The Patriots are tied for the third-most Kickoff Weekend wins among AFC teams.

AFC TEAMS WITH THE MOST KICKOFF WINS

Team	_Kickoff_Weekend_Wins
Pittsburgh	
Denver	
New England.	35
LA Chargers	
Kansas City	
Indianapolis	

PATRIOTS SEASON-OPENING SUPERLATIVES

Rushing Yards							
Year	Name	Opponent	No	Yds	Avg	LG	TD
1982	Tony Collins	Baltimore	21	137	6.5	54	0
2012	Stevan Ridley	Tennessee	21	125	6.0	17	1
1977	S. Cunningham	Kansas City	23	105	4.6	11	0
1995	Curtis Martin	Cleveland	19	102	5.4	30	1
2013	Shane Vereen	Buffalo	14	101	7.2	21	0
2021	Damien Harris	Miami	23	100	4.3	35	0
1983	R. Weathers	Baltimore	6	100	16.7	77	1
		Receiving	Yards				
Year	Name	Opponent	No	Yds	Avg	LG	TD
2007	Randy Moss	N.Y. Jets	9	183	20.3	51t	1
1994	Ben Coates	Miami	8	161	20.1	62	2
2011	Wes Welker	Miami	8	160	20.0	99t	2
1989	Cedric Jones	N.Y. Jets	8	148	18.5	36	0
2009	Randy Moss	Buffalo	12	141	11.8	31	0
		Passing `	Vards				
Year	Name	Opponent	Att	Com	Yds	TD	Int
2011	Tom Brady	Miami	48	32	517	4	1
1994	Drew Bledsoe	Miami	51	32	421	4	2
2009	Tom Brady	Buffalo	53	39	378	2	1
2019	Tom Brady	Pittsburgh	36	24	341	3	0
1999	Drew Bledsoe	N.Y. Jets	30	21	340	1	1
1997	Drew Bledsoe	San Diego	39	26	340	4	0
	OPE	NING DAY	r RE	CORD	S		
	OPENING DA					οτο	
	OF EIVING DA	W			Pct		ak
New	England Patriots	35	27	0	.564		L-1
	Belichick	18	27 9	0	.50	-	L-1
	Jenemiek	10	5	0	.00	,	L-1

PATRIOTS HAVE BEST OPENING MONTH RECORD SINCE 2000

The Patriots have the best winning percentage in the first month of the season since 2000.

BEST SEPTEMBER RECORDS SINCE 2000				
Team	Wins	Losses	Ties	Pct.
New England	48	25	0	.658
Denver	48	26	0	.649
Green Bay	48	27	1	.638
Baltimore	46	27	0	.630
Seattle	44	29	0	.603

PATRIOTS AT MIAMI DOLPHINS

CONNECTIONS - FORMER COLLEGE TEAMMATES



ن	NE NE NE NE NE NE MIA MIA MIA	DT Christian Barmore RB Damien Harris LB Anfernee Jennings QB Mac Jones DL LaBryan Ray LB Mack Wilson Sr. ST Asst. Joe Houston RB Coach Vinnie Suns DT Raekwon Davis QB Tua Tagovallio WR Jaylen Waddle Asst. ST Brendan Farm	201 20 seri 2011-13 [playe	2018-20* 2015-18* 2015-19* 2018-20* 17-2021* 016-2018 2019 er]*, 2019 2016-19* 2016-19* 2017-19* 2018-20 2013-18
-	NE NE MIA MIA	TE Hunter Henry DL Deatrich Wise Jr. TE Coach Nick Caley LB Trey Flowers Off. Asst. Kolby Smith	1	2013-15 2012-16 2013 2011-14 2012
P	NE MIA	S&C Moses Cabrera Asst. HC/TE Jon Emb	ree	2010 2011-12
C	NE MIA	C David Andrews DT John Jenkins		2011-14 2011-12
1	NE MIA	DL Carl Davis Jr. Asst. LB Steve Ferent	z [player]	2011-14 2012-16
I	NE MIA	Coaching Asst/Def. V' S Clayton Fejedelem	Angelo Bentley	2012-15 2013-15
LSI	NE NE MIA MIA	DL Davon Godchaux OL Chasen Hines DB Jalen Mills LS Blake Ferguson LB Duke Riley		2014-16 2018-21 2012-15 2015-19 2013-16
	NE MIA MIA	WR DeVante Parker QB Teddy Bridgewate Off. Asst. Kolby Smith		2011-14 2011-13 2014-18
	NE NE MIA	OL Mike Onwenu LB Josh Uche LB Coach Anthony Ca	ampanile	2016-19 2016-19 2019

UPF	NE MIA	WR Tre Nixon T Greg Little		2016-17 2016-18
J	NE NE MIA	LB Raekwon McMillan CB Shaun Wade LB Jerome Baker		2014-16 2017-20 2015-17
Ο	NE MIA	DB Brenden Schooler S Jevon Holland		2016-19 2018-20
Ş	NE NE MIA MIA	WR Nelson Agholor DB Jack Jones ST Asst. Joe Houston OL Austin Jackson DL Coach Austin Clark		2012-14 2016-17 2007-10 2017-19 2016-17
¥	NE MIA MIA	WR Lil'Jordan Humphr S Brandon Jones OL Connor Williams	ey	2016-18 2016-19 2015-17
T	NE NE MIA	DB Cody Davis Asst. OL Billy Yates LB Sam Eguavoen		2009-12 2013-15 2011-14
*	NE MIA	CB Joejuan Williams WR Trent Sherfield		2016-18 2014-17
w	NE MIA MIA	DB Myles Bryant RB Salvon Ahmed RB Myles Gaskin		2016-19 2017-19 2015-18

* - Won a National Championship

PATRIOTS AT MIAMI DOLPHINS

CONNECTIONS - FORMER NFL TEAMMATES

A QB Brian Hoyer	2012		R D I N A L S Senior Def. Asst. Ryan Slowik 2009-14
B DL Carl Davis Jr. DL Lawrence Guy LB Matthew Judon WR Ty Montgomery II	ALTIM 2015-17 2014-16 2016-20 2018	ORE	RAVENS RB Raheem Mostert 2015 DT Zach Sieler 2018 Off. Asst. Aldrick Robinson[player] 2014-15^
QB Brian Hoyer	СНІС/ 2016		BEARSRB Raheem Mostert2016OC Frank Smith2015-17
C DL Carl Davis Jr. DL Daniel Ekuale QB Brian Hoyer LB Terrance Mitchell DB Jabrill Peppers	LEVEL7 2018 2018-19 2013-14 2018-20 2017-18		B R O W N SDB Elijah Campbell2018^DE Emmanuel Ogbah2016-18HC Mike McDaniel2014Senior Def. Asst. Ryan Slowick2016
OL James Ferentz S&C Asst. Deron Mayor	D E N V E 2015-16 1 2011'^	R BR	ONCOS Asso. HC/RB Eric Studesville 2010-17
LB Jahlani Tavai FB Advisor/OL Matt Patricia Off. Asst. Evan Rothstei Asst. OL Billy Yates		01T	LIONS LB Trey Flowers 2019-21 QB/Pass Game Coor. Darrel Bevell 2019-20 STC Danny Crossman 2010-12 S Coach Steve Gregory 2018-20 Asst. OL Lemuel Jeanpierre 2016 OLB Coach Ty McKenzie 2020
I N DL Lawrence Guy	DIANA 2012-13	POL V	ISCOLTS Off. Asst. Mike Person [player] 2012
L, WR Nelson Agholor OL Trent Brown LB Raekwon McMillan	ASVEC 2020 2019-20 2020		R A I D E R SFB Alec Ingold2019-21Asst. OL Lemuel Jeanpierre2018-19OC Frank Smith2018-20

L O S DL Lawrence Guy TE Hunter Henry DB Adrian Phillips	ANGE 2013-14 2016-20 2014-19		C H A R G E R S LB Melvin Ingram OLB Coach Ty McKenzi Off. Asst. Mike Person [play	
	OS AN	GELE	S RAMS]
DB Cody Davis	2013-17	Ø	WR Coach Wes Walker [p	layer] 2015
NE	WORL	EAN	S SAINTS	
WR Ty Montgomery II RB Coach Vinnie Sunseri	2020-21 2014-15'	₹\$°	T Terron Armstead DT John Jenkins OC Frank Smith	2013-21 2013-16 2010-14
DB Jabrill Peppers Off. Asst./QB Joe Judge	2019-21 2020-21	ny	G L A N T S DB Keion Crossen	2021
	NEW 1	Y O R K	JETS	
K Nick Folk	2010-16		RB Raheem Mostert S Eric Rowe Senior Def. Asst. Ryan Slo	2016^ 2015 wik 2015
P H I	LADEL	PHI	A EAGLES	
WR Nelson Agholor DB Jalen Mills	2015-19 2016-20	Contraction of the second	RB Raheem Mostert LB Duke Riley	2015^ 2019-20
SAI	N FRAM	NCIS	CO 49ERS	
WR Kendrick Bourne OL Trent Brown QB Brian Hoyer RB Coach Vinnie Sunseri	2017-20 2015-17 2017 2016'	F	RB Salvon Ahmed RB Raheem Mostert HC Mike McDaniel Asst. HC/TE Jon Embre Off. Asst. Aldrick Robinson	
	FENNE :	SSE	TITANS	
TE Jonnu Smith	2017-20	Ĩ	Asst. QB Chandler Henle OLB Coach Ty McKenzi	
* - Won a Super Bowl player	^ - Preseas	son/Pract	ice Squad Only Bold - Cc	oach was



DOLPHINS TIES TO NEW ENGLAND

CONNECTIONS

PATRIOTS TIES TO FLORIDA

DOEFTIIN			
TE Hunter Long	Hometown: Exeter, NH High School: Exeter HS Deerfield Academy (MA) College: Boston College		
DE Christian Wilkins	Hometown: Springfield, MA High School: Suffield Academy		
CB Byron Jones	Hometown: New Britain, CT High School: St. Paul Catholic (Bristol, CT)		
	College: UConn		
GM Chris Grier	College: University of Massachusetts Amherst		
OL Coach Matt Applebaum	College: UConn Coach: Boston College		
Asst. DB Mathieu Araujo	Hometown: East Freetown, MA College: Bridgewater State Coach: Springfield College Coach: Boston College		
QB/Passing Game Coordir	nator Coach: University of Connecticut		
LB Coach Anthony Campa	nile Coach: Boston College		
S&C Dave Puloka	Hometown: Arlington, MA College: Holy Cross		

WR Nelson Agholor	Hometown: Tampa, FL High School: Berkeley Prep
OL Trent Brown	College: Florida
OL Yodny Cajuste	Hometown: Miami, FL High School: Miramar
QB Mac Jones	Hometown: Jacksonville, FL High School: The Bolles School
WR Tre Nixon	Hometown: Viera, FL High School: Viera HS College: University of Central Florida
TE Jonnu Smith	Hometown: Ocala FL High School: Ocala FL West Port College: Florida Internation Unviersity
WR Tyquan Thornton	Hometown: Miami, FL High School: Booker T. Washington
LB Josh Uche	Hometown: Miami, FL High School: Columbus
CB Shaun Wade	Hometown: Jacksonville, FL High School: Trinity Christian Academy
OL Isaiah Wynn	Hometown: St. Petersburg, FL High School: Lakewood
TE Coach Nick Caley	Coach: Florida Atlantic

WORTH NOTING

Dolphins GM Chris Grier is the son of Bobby Grier, who served as the VP of Player Personnel with the Patriots from 1995 until the 1999 season. Chris Grier also served as a regional scout from 1995-99.

Dolphins Assistant Linebackers Coach Steve Ferentz is the brother of Patriots practice squad offensive lineman James Ferentz. They are the sons of longtime Iowa Hawkeyes Head Coach Kirk Ferentz. Their other brother Brian coached on the Patriots from 2008-11.

Patriots Wide Receiver DeVante Parker spent the last six seasons on the Miami Dolphins after being drafted 14th overall in the 2015 NFL Draft. He has the sixth most receiving yards (4,727) and eighth most receptions (338) in Dolphins history.

N . 4

		3 Jan
Player DB 2018	Keion Crossen	Player CB 2022-
Player LB 2015-18	Trey Flowers	Player LB 2022-
Player LB 2016-19	Elandon Roberts	Player LB 2020-
Player S 2016-18	Eric Rowe	Player S 2019-
Player LB 2018-19^, 2021	<u>Calvin Munson</u>	Player LB 2021-
Player DB 2012-13	Steve Gregory	Safeties Coach 2021-
Regional Scout 1995-99	Chris Grier	General Manager 2016-
CB Coach 2012-18 DB Coach 2009-11 Coaching Asst.	Josh Boyer Def. F	Defensive Coord. 2020- Pass Game Coord./CB 2019
Player LB 2009-10	Ty McKenzie	Outside LB Coach 2022-
Player WR 2007-12	Wes Walker	WR Coach 2022-

Player DL 2017-20	Davon Godchaux	Player DL 2021-
Player LB 2017-19	Raekwon McMillan	Player LB 2021-
Player WR 2015-21	DeVante Parker	Player WR 2022
Player OL 2003	Billy Yates	Asst. OL Coach 2021-

M



TEAM NOTES...

- The team has had nine 300-yard passing games on opening day, 19 100-yard receiving games on opening day and seven 100-yard rushing games on opening day. RB Damien Harris finished with 100 yards rushing on 23 attempts in the 2021 season-opener vs. Miami on Sept. 12, 2021.
- The Patriots have had a rookie make a start on opening day 24 times under Bill Belichick, including five current players Mac Jones (2021), Mike Onwenu (2020), Ja'Whaun Bentley (2018), David Andrews (2015) and Devin McCourty (2010).
- The Patriots have had a rookie free agent make the 53-man roster for 19 straight seasons, tied with Denver for the longest streak in the NFL. Two rookie free agents made New England's 2022 initial 53-man roster with DL DaMarcus Mitchell and DB Brenden Schooler.

ROOKIES IN THE STARTING LINEUP UNDER BILL BELICHICK

<u>Year – Player</u>

- 2021 QB Mac Jones (first-round)
- 2020 OL Mike Onwenu (sixth-round)
- 2018 LB Ja'Whaun Bentley (fifth-round)
- 2016- OL Joe Thuney (third-round), WR Malcolm Mitchell (fourth-round) and OL Ted Karras (sixth-round)
- 2015 DL Malcom Brown (first-round), OL Tre Jackson (fourth-round) and OL David Andrews (rookie free agent)
- 2013 WR Kenbrell Thompkins (rookie free agent)
- 2012 DL Chandler Jones (first-round) and LB Dont'a Hightower (first-round)
- 2011 OL Nate Solder (first-round) and DB Ras-I Dowling (second-round)

2010 – DB Devin McCourty (first-round), TE Rob Gronkowski (second-round) and TE Aaron Hernandez (fourth-round)

- 2008 LB Jerod Mayo (first-round)
- 2006 OL Ryan O'Callaghan (fifth-round)
- 2005 OL Logan Mankins (first-round)
- 2004 DL Vince Wilfork (first-round) and TE Ben Watson (first-round)
- 2002 TE Daniel Graham (first-round)
- 2001 DL Jace Salyer (rookie free agent)

HEAD COACH BILL BELICHICK

WHAT TO LOOK FOR ...

•Bill Belichick enters his 23rd season as head coach of the New England Patriots in 2022 to tie Chuck Noll (23 with Pittsburgh) and Steve Owen (23 with the N.Y. Giants) for the fourth-longest tenure with one team as a head coach.



20-YEAR HEAD COACHING TENURES WITH ONE TEAM

Head Coach	Years with Team
George Halas	
Curly Lambeau	29 with Green Bay
Tom Landry	
Don Shula	
Bill Belichick	23 with New England
Chuck Noll	
Steve Owen	23 with N.Y. Giants

QB MAC JONES

WHAT TO LOOK FOR...

• QB Mac Jones finished his rookie season in 2021 with 3,801 passing yards and needs 105 passing yards to move past Ed "Butch" Songin (3,905) into 10th place, 120 yards to move past Mike Taliaferro (3,920) and 146 yards to move past Matt Cassel (3,946) into 8th place on New England's all-time passing list.

RB DAMIEN HARRIS

WHAT TO LOOK FOR...

• RB Damien Harris enters the 2022 season with 17 rushing touchdowns and needs three rushing touchdowns to become the 14th Patriots player to reach 20 career rushing touchdowns and six to move into the Top 10 in team history. Harris is the last Patriots player to have three rushing touchdowns in a single game. He had three vs. Buffalo last season on Dec. 26, 2021.





WR JAKOBI MEYERS

WHAT TO LOOK FOR ...

•WR Jakobi Meyers has scored on three two-point plays and needs one more two-point score to tie Julian Edelman and Gino Cappelletti with four for the most in team history.

WR MATTHEW SLATER

WHAT TO LOOK FOR...

 Matthew Slater has played in 206 career games, tied with Julius Adams for the third-most in team history, behind the 285 by Tom Brady and 212 by Bruce Armstrong.

MOST GAMES PLAYED IN PATRIOTS HISTORY

Player	Games Played
Tom Brady	
Bruce Armstrong	
Matthew Slater	
Julius Adams	

• Slater is entering his 15th NFL season. He will Join Tom Brady (20), Steve Grogan (16), Troy Brown (15) and Julius Adams (15) as the only New England players to play in at least 15 seasons with the team.

MOST SEASONS WITH NEW ENGLAND

<u>Player</u>	Seasons
Tom Brady	
Steve Grogan	
Matthew Slater	
Troy Brown	
Julius Adams	




K NICK FOLK

WHAT TO LOOK FOR...

•K Nick Folk extended his streak to 55 straight field goals under 50 yards, the second-longest streak in NFL history behind the 56 straight field goals from inside 50 yards by Ryan Succop from 2014-2017 while with Tennessee. Folk's last miss from inside the 50-yard line was a 45-yard field goal attempt in the 2020 season-opener vs. Miami on Sept. 13.





ROBERT KRAFT CHAIRMAN & CEO



CONFERENCE

THE MOST BY ANY SINGLE OWNER IN PRO FOOTBALL HISTORY

FASTEST OWNER IN NFL HISTORY TO REACH 300 WINS

23-YEAR Season ticket holder Before buying the team in 1994

Under Kraft's leadership since he purchased the team in 1994, the Patriots have experienced one of the most dramatic turnarounds in the history of sports. Kraft has led the two most dominant decades in NFL history in terms of overall wins – 141 (2010-19) and 126 (2000-09). Kraft is the most successful owner since he purchased the team in 1994 in terms of wins (341), division titles (19), winning percentage (.685), playoff wins (33) and playoff seasons (22).



Since Robert Kraft purchased the team in 1994, the Patriots have experienced one of the most dramatic turnarounds in the history of sports. In his 28 seasons of ownership, he has transformed one of the league's least successful clubs into what many observers view as a model NFL franchise. In the five seasons immediately preceding his purchase (1989-93), the Patriots were a moribund team, winning just 19 of 80 games (.238 pct.), the worst record in the NFL over that span. When he bought the franchise on Jan. 21, 1994, Kraft announced his intention



to bring a championship to New England, a tall order considering the team's previous success rate. But under Kraft's leadership, the Patriots have won more division titles (19), conference crowns (10) and Super Bowl championships (6) than any other NFL team. Additionally, the Patriots have achieved the most winning seasons (24) and are tied with Pittsburgh for the fewest losing seasons (3) since Kraft assumed ownership beginning in 1994. Super Bowl LIII was the 10th Super Bowl appearance since Kraft purchased the team, a period during which no other team has appeared in more than four Super Bowls. In Kraft's 28 seasons, the Patriots have qualified for the playoffs 22 times, more than doubling the franchise's accomplishments during its first 34 seasons, and finished with a winning record 24 times.

WWW.PATRIOTS.COM

SINCE ROBERT KRAFT PURCHASED THE TEAM IN 1994

TOTAL VICTORIES SINCE 1994 (REGULAR SEASON)

New England Patriots	
Green Bay Packers	
Pittsburgh Steelers	

TOTAL VICTORIES SINCE 1994 (INCL. POSTSEASON)

New England Patriots	341
Green Bay Packers	
Pittsburgh Steelers	
Indianapolis Colts	

MOST HOME VICTORIES SINCE 1994 (INCL. POSTSEASON)

New England Patriots	
Green Bay Packers	
Pittsburgh Steelers	
Denver Broncos	

WINNING PERCENTAGE SINCE 1994 (INCL. POSTSEASON)

TEAM	W	L	Τ	Pct.
New England Patriots	341	157	0	.685
Green Bay Packers	310	178	2	.635
Pittsburgh Steelers	303	179	3	.628
Indianapolis Colts	277	204	0	.576

PLAYOFF WINNING PERCENTAGE SINCE 1994

TEAM	W	L	τ	Pct.
New England Patriots	33	16	0	.673
Los Angeles Rams	13	7	0	.650
Denver Broncos	14	9	0	.609
Baltimore Ravens	16	11	0	.593
San Francisco 49ers	16	11	0	.593

SUPER BOWL CHAMPIONSHIPS SINCE 1994

New England Patriots	6
Denver Broncos	
Baltimore Ravens	
Green Bay Packers	2
Los Angeles Rams	
Pittsburgh Steelers	2
N.Y. Giants	
Tampa Bay Buccaneers	2

CONFERENCE CHAMPIONSHIPS SINCE 1994

New England Patriots	
Pittsburgh Steelers	
Denver Broncos	
Los Angeles Rams	
Green Bay Packers	
N.Y. Giants	
San Francisco 49ers	
Seattle Seahawks	

DIVISION CHAMPIONSHIPS SINCE 1994

New England Patriots	19
Green Bay Packers	15
Pittsburgh Steelers	
Indianapolis Colts	10

PLAYOFF VICTORIES SINCE 1994

New England Patriots	
Green Bay Packers	
Pittsburgh Steelers	
Baltimore/San Francisco	

PLAYOFF VICTORIES ALL TIME

Green Bay Packers (1919-present)	
Robert Kraft, New England Patriots (1994-present)	

PLAYOFF GAMES PLAYED SINCE 1994

New England Patriots	
Green Bay Packers	
Pittsburgh Steelers	
5	

PLAYOFF SEASONS SINCE 1994

New England Patriots	
Green Bay Packers	
Indianapolis Colts	
Pittsburgh Steelers	
0	

DYNASTY VS. DYNASTY

Of all the great teams throughout the Super Bowl era, the New England Patriots and the San Francisco 49ers have set a standard of extended excellence above all of the others.

PATRIOTS (2001-2019)

49ERS (1981-98)

· · · · · · · · · ·		
5	Super Bowl Appearances	9
5	Super Bowl Titles	6
10 in 18 years	Conference Title Games	13 in 19 years
22-11 (.667)	Playoff Record	
13	Division Titles	17
16	Playoff Seasons	17
207-72-1 (.741)	Regular Season Record	
108	Pro Bowl Selections	
21 in 18 years	Home Playoff Games	24 in 19 years
13 in 18 years	First-Round Byes	13 in 19 years
4 in 18 years	Playoff One-and-Dones	3 in 19 years
122 (1990-99)	Most Wins in a Decade	141 (2010-19)

	Pre-Kraft	Pre-Kraft	Kraft Era
	1960-93	1989-93	1994-21
Overall Record	225-276-9	19-61	341-157
Winning Pct.	.450	.238	.685
Super Bowl Titles	0	0	6
Conference Titles	1	0	10
Division Titles	3	0	19
Playoff Seasons	6	0	22
Playoff Record	4-6		33-16
Home Playoff Games	1	0	27
Home Playoff Record	0-1		23-4

WHAT TO KNOW

Robert Kraft has 33 career postseason wins as an owner, third most in NFL history behind the Rooney Family in Pittsburgh (36) and the Green Bay Packers (36). Kraft needs three postseason wins to match the Rooney family and the Green Bay Packers for the most postseason wins in NFL history

Week two of the 2022 season will be Kraft's 500th game overall as owner of the New England Patriots.



ROBERT KRAFT CHAIRMAN & CEO

The 2018 AFC Championship marked the 10th conference championship for Robert Kraft as Patriots owner. His 10 conference crowns are more than any other owner in the Super Bowl Era (since 1966).

MOST CONFERENCE CHAMPIONSHIPS BY AN OWNER IN SUPER BOWL ERA

Owner Robert Kraft	TEAM New England	# 10	SEASONS 1996, 2001, 2003, 2004, 2007	SUPER BOWL APPEARANCE XXXI, XXXVI, XXXVIII, XXXIX,	
Robert Ruft		10	2011, 2014, 2016, 2017, 2018	XLII, XLVI, XLIX, LI, LII, LIII	
Pat Bowlen	Denver	7	1986, 1987, 1989, 1997, 1998,	XXI, XXII, XXIV, XXXII,	
			2013, 2015	XXXIII, XLVIII, 50	
Jack Kent Cooke	Washington	5	1972, 1982, 1983, 1987, 1991	VII, XVII, XVIII, XXII, XXVI	
Al Davis	Oakland/L.A. Raiders	5	1967, 1976, 1980, 1983, 2002	II, XI, XV, XVIII, XXXVII	
Eddie DeBartolo	San Francisco	5	1981, 1984, 1988, 1989, 1994	XVI, XIX, XXIII, XXIV, XXIX	
Clint Murchison	Dallas	5	1970, 1971, 1975, 1977, 1978	V, VI, X, XII, XIII	
Packers Stockholders	Green Bay	5	1966, 1967, 1996, 1997, 2010	I, II, XXXI, XXXII, XLV	
Joe Robbie	Miami	5	1971, 1972, 1973, 1982, 1984	VI, VII, VIII, XVII, XIX	

A WINNING TRADITION I

Robert Kraft won his 300th game overall as owner of the New England Patriots against Miami on Sept. 30, 2018. Kraft reached the milestone in his 25th NFL season and in his 432nd game, the fastest an owner has reached the milestone. Al Davis of the Raiders accomplished the feat in 495 games (31 seasons) while Pat Bowlen of Denver reached 300 career wins in 501 games (30 seasons).

A WINNING TRADITION II

Kraft's winning percentage with the Patriots (.685) since taking over the team in 1994 is the highest among all owners/ownership groups with at least 200 wins (regular and postseason) with one team. He is one of just four owners with at least 200 wins and a winning percentage over .600.

Owner	Team	Years	Winning Pct.
Robert Kraft	Patriots	1994-present	.685
Eddie DeBartolo, Jr.	49ers	1977-1999	.636
Clint Murchison, Jr.	Cowboys	1960-1983	.634
Joe Robbie	Dolphins	1966-1989	.609
Pat Bowlen	Broncos	1984-2018	.596

ALL-TIME POSTSEASON WINS

Robert Kraft has 33 career postseason wins, which are the thirdmost in NFL history.

OWNERSHIP	YEARS	WINS
The Rooney Family, Pittsburgh (1933-present)		
Green Bay Packers (1919-present)	103	
Robert Kraft, New England (1994-present)		33
The Mara Family, N.Y. Giants (1925-present)	97	24
Eddie DeBartolo, Jr., San Francisco (1977-1999)	23	
Al Davis, Oakland/Los Angeles (1972-2011)	40	
Pat Bowlen, Denver (1984-2018)	35	

KRAFT PASSES OTHER OWNERS

The Patriots have 341 wins overall under Robert Kraft. He has produced more victories than every other Patriots owner combined. Under Kraft, the Patriots are 341-157 overall since he purchased the team in 1994. Kraft's predecessors in the owner's office went 225-276-9 in the 34 years prior to his purchase of the team.

CONTINUITY BREEDS SUCCESS

New England is the first team in NFL history to win six Super Bowls with the same owner (Robert Kraft), head coach (Bill Belichick) and quarterback (Tom Brady).

PATRIOTS IN THE PLAYOFFS

The Patriots have qualified for the playoffs 28 times in their 62-year history. Twenty-two of those playoff berths have come in the 28 seasons since Robert Kraft purchased the team in 1994, a dramatic contrast to the six total playoff berths the team earned in its first 34 years of existence. The Patriots have won 22 division crowns.

PATRIOTS PLAYOFF SEASONS (28)

Year	How Qualified	Seed	Rec.	Result
2021	Wild Card	6	0-1	Wild Card Round
2019	Division Champions	3	0-1	Wild Card Round
2018	Division Champions	2	3-0	Super Bowl Champions
2017	Division Champions	1	2-1	AFC Champions
2016	Division Champions	1	3-0	Super Bowl Champions
2015	Division Champions	2	1-1	AFC Championship Game
2014	Division Champions	1	3-0	Super Bowl Champions
2013	Division Champions	2	1-1	AFC Championship Game
2012	Division Champions	2	1-1	AFC Championship Game
2011	Division Champions	1	2-1	AFC Champions
2010	Division Champions	1	0-1	AFC Divisional Round
2009	Division Champions	3	0-1	Wild Card Round
2007	Division Champions	1	2-1	AFC Champions
2006	Division Champions	4	2-1	AFC Championship Game
2005	Division Champions	4	1-1	AFC Divisional Round
2004	Division Champions	2	3-0	Super Bowl Champions
2003	Division Champions	1	3-0	Super Bowl Champions
2001	Division Champions	2	3-0	Super Bowl Champions
1998	Wild Card	6	0-1	Wild Card Round
1997	Division Champions	3	1-1	AFC Divisional Round
1996	Division Champions	2	2-1	AFC Champions
1994	Wild Card	5	0-1	Wild Card Round
1986	Division Champions	3	0-1	AFC Divisional Round
1985	Wild Card	5	3-1	AFC Champions
1982*	16-Team Format	7	0-1	First Round
1978	Division Champions	2	0-1	AFC Divisional Round
1976	Wild Card	4	0-1	AFC Divisional Round
1963	Division Champions		1-1	AFL Championship Game
*-Strike Y	∕ear ∣ Bold indicates Kraft (era	37-22	Record

A MODEL OF CONSISTENCY

Since Kraft took ownership of the team in 1994, the Patriots have had just three head coaches - Bill Parcells (1994-96), Pete Carroll (1997-99) and current head coach Bill Belichick (2000-present). The only team with fewer head coaches since 1994 is the Pittsburgh Steelers, who have had two: Bill Cowher (1992-2006) and Mike Tomlin (2007-present).

FEWEST HEAD COACHES SINCE 1994

	AI C LAGI IILAD COACIILO SINCL 1334
Pittsburgh2	New England3
New England3	N.Y. Jets10
Baltimore Ravens*3	Buffalo10
NFL average8.3	Miami13
*Since 1996	

AEC EAST HEAD COACHES SINCE 1994

PATRIOTS 2021 TEAM & INDIVIDUAL RANKINGS

	TEAM			
CATEGORY	STAT	LEAGUE/YEAR	RANK	
Point Differential	+159	NFL in 2021	3rd	
Turnover Differential	+7	NFL in 2021	T-8th	

TEAM OFFENSE

CATEGORY	STAT	LEAGUE/YEAR	RANK
Completion Percentage	68.0	NFL in 2021	5th
Completion Percentage	68.0	Team History	2nd
Fourth Down Percentage	64.7	NFL in 2021	T-3rd
Points	462	NFL in 2021	6th
Points per Game	27.2	NFL in 2021	6th
Rushing First Downs	139	NFL in 2021	4th
Rushing Yards	2,151	NFL in 2021	8th
Rushing Touchdowns	24	NFL in 2021	2nd
Sacks Allowed	28	NFL in 2021	T-3rd

TEAM DEFENSE

CATEGORY	STAT	LEAGUE/YEAR	RANK
Completion % Allowed	59.3	NFL in 2021	2nd
First Downs Allowed	308	NFL in 2021	3rd
Interceptions	23	NFL in 2021	2nd
Passer Rating	73.3	NFL in 2021	2nd
Passing Touchdowns Allow	ved 21	NFL in 2021	4th
Passing Yards Allowed	3,181	NFL in 2021	2nd
Points Allowed	303	NFL in 2021	2nd
Points per Game	17.8	NFL in 2021	2nd
Rushing TDs Allowed`	9	NFL in 2021	T-1st
Takeaways	30	NFL in 2021	T-3rd
Total Yards Allowed	5,284	NFL in 2021	4th
Touchdowns Allowed	35	NFL in 2021	T-2nd
Yards Per Game	310.8	NFL in 2021	4th

SPECIAL TEAMS

CATEGORY	STAT	LEAGUE/YEAR	RANK
FG Made	36	NFL in 2021	T-2nd
FG Made	36	Team History	4th
FG Percentage	92.0	NFL in 2021	5th

KENDRICK BOURNE					
CATEGORY	STAT	LEAGUE/YEAR	RANK		
Catch Percentage	78.6	Wide Receivers in 2021	3rd		
Passer Rating when Targeted	132.1	NFL in 2021	5th		

NICK FOLK

CATEGORY	STAT	LEAGUE/YEAR	RANK
FG Made	36	NFL in 2021	T-2nd
FG Made	36	Team History	4th
FG Percentage	92.0	NFL in 2021	5th
Total Points	150	NFL in 2021	T-1st

DAMIEN HARRIS				
CATEGORY	STAT	LEAGUE/YEAR	RANK	
Rushing Touchdowns	15	NFL in 2021	T-2nd	
Rushing Yards	929	NFL in 2021	10th	
Scrimmage Touchdowns	15	NFL in 2021	4th	
Yards After Contact	441	NFL in 2021	8th	

HUNTER HENRY

CATEGORY	STAT	LEAGUE/YEAR	RANK
Receiving Touchdowns	9	Tight Ends in 2021	T-1st
Receiving Touchdowns	9	NFL in 2021	7th
Red Zone Targets	17	Tight Ends in 2021	3rd

MAC JONES

CATEGORY	STAT	LEAGUE/YEAR	RANK
Completion Percentage	67.6	Quarterbacks in 2021	8th
Completion Percentage	67.6	Rookie Quarterbacks All Time	2nd
Completion Percentage	67.6	Team History	2nd
Passing Touchdowns	22	Rookie Quarterbacks in 2021	l 1st
Passing Touchdowns	22	Team Rookie History	1st
Passing Yards	3,801	Rookie Quarterbacks in 2021	1st
Passing Yards	3,801	Team Rookie History	1st
Wins	10	Team Rookie History	1st

MATTHEW JUDON

CATEGORY	STAT	LEAGUE/YEAR	RANK
Sacks	12.5	NFL in 2021	T-7th
Sacks	12.5	Team History	T-3rd
Tackles For Loss	13	NFL in 2021	T-10th
Quarterback Hits	25	NFL in 2021	6th
Quarterback Hurries	18	NFL in 2021	T-4th
Quarterback Pressures	42	NFL in 2021	7th

DEVIN MCCOURTY			
CATEGORY	STAT	LEAGUE/YEAR	RANK
Completion Percentage Allow	/ed 32	NFL in 2021	1st
Passer Rating Allowed	14	NFL in 2021	1st

RHAMONDRE STEVENSON LEAGUE/YEAR RANK

CATEGORY	STAT	LEAGUE/YEAR	RANK
Rushing Touchdowns	5	Rookie Running Backs in 2021	T-2nd
Rushing Yards	606	Rookie Running Backs in 2021	6th
Rushing Yards Per Game	50.5	Rookie Running Backs in 2021	4th

PATRIOTS POINTS OF INTEREST IN 2022

PATRIOTS

- The New England Patriots are tied with the Pittsburgh Steelers for the most Super Bowl wins in the NFL with six.
- The Patriots have played in 11 Super Bowls, the most by any team in NFL history. Dallas, Denver and Pittsburgh have played in eight.
- The Patriots are third in NFL history with 15 Conference Championship Game appearances, one behind the 16 by Pittsburgh and San Francisco.
- The New England Patriots have 37 postseason victories, the most in NFL history. Pittsburgh and Green Bay are second with 36 playoff wins all-time.
- The New England Patriots have earned seven No. 1 seeds, behind San Francisco (9) and Denver (8) since playoff seeding began in 1975.
- The Patriots have earned a first-round playoff bye an NFL-best 14 times since 1990. Pittsburgh and San Francisco are second with nine byes since 1990. New England is the only team in NFL history with nine straight first-round byes (2010-18).
- The Patriots have played in 59 postseason games, fourth-most in NFL history behind Dallas (64), Pittsburgh (63) and Green Bay (61). The Patriots need to play in one more postseason game in 2022 to become the fourth NFL team to play in 60 postseason games.
- The Patriots are second with 13 seasons of 12 wins since 1970, behind San Francisco's 14 seasons with 12 victories
- New England has won 13 games in a single season seven times in franchise history. Only San Francisco has more 13-win seasons with 10.
- The New England Patriots have won 14 or more games in a season five times, most in NFL history. San Francisco is second with four 14-win seasons.
- New England has 28 undefeated months since 2000, most in the NFL over that span. Green Bay is second with 20 undefeated months during that time.
- The Patriots have 35 winning seasons since 1970, second all-time behind Pittsburgh's 38



- The Patriots have 566 total victories, the fourth-most wins since 1960, behind the 577 wins by Pittsburgh, the 573 wins by Dallas and the 567 wins by Green Bay.
- New England (1,008) played their 1,000th game in franchise history (regular season and playoffs combined) against Cleveland on Nov. 14, 2021 and became the first original AFL team to play in 1,000 games.
- With rookie free agents DL DaMarcus Mitchell and DB Brenden Schooler making the initial 53-man roster in 2022, the Patriots have now had a rookie free agent make the opening day roster for 19 straight seasons, tied with Denver for the longest streak in the NFL
- The Patriots have finished in the top 10 for fewest points allowed in each of the last 10 seasons (2012-2021) to tie Tampa Bay, who became the last team to reach 10 straight seasons (1996-2005) for the fewest points allowed. The 2021 Patriots finished second in the NFL with 17.8 points allowed per game. Buffalo finished first with 17.0 points allowed per game.





The Patriots announced the return of the red throwback uniforms late in the spring. The uniform's design, a red jersey with timeless blue and white stripes across the sleeves and white numbers outlined in blue, is based on the uniform worn from 1984-1992 and sporadically worn from 1994-2012 as an alternate uniform. In 2013, the NFL announced a rule mandating every club stick to one helmet all season. Unfortunately for the Patriots, this meant sidelining the throwback uniforms as the silver helmet with the modern-day logo did not feel right to blend with the classic throwback threads. In June of 2021, a memo was sent to teams announcing the approval of a second helmet for the following season. The rule change allowed the Patriots to complete the throwback uniforms with a white helmet, white face mask and the Pat the Patriot logo to officially revive the red throwback uniforms for the upcoming season. The announcement of the long-awaited revival included the original Delorean from the Back to the Future movie franchise and players repping the throwback threads. The social media alike welcomed back the beloved red jerseys.



9-18-94 white	jersey at Cincinnati	W 31-28	
10-2-94 white je	rsey vs. Green Bay	W 17-16	
10-16-94 white	e jersey at N.Y. Jets	L 17-24	
11-28-02r	ed jersey at Detroit	W 20-12	
9-14-09re	d jersey vs. Buffalo	W 25-24	
10-11-09 whi	te jersey at Denver	L 17-20	
10-18-09red je	rsey vs. Tennessee	W 59-0	
12-06-09		L 21-22	
10-31-10ı	red jersey vs. Minn.	W 28-14	
11-25-10r	ed jersey at Detroit	W 45-24	
10-09-11 red	jersey vs. N.Y. Jets	W 30-21	
10-21-12 red	jersey vs. N.Y. Jets	W 29-26 O	F









J.C. JACKSON

1ST PRO BOWL SELECTION

1ST ALL-PRO SELECTION PFWA-ALL AFC TEAM teams captain Matthew Slater were selected to represent the New England Patriots in the 2022 NFL Pro Bowl. The 2022 Pro Bowl was played on Sunday, Feb. 6 at Allegiant Stadium in Las Vegas.

New England Patriots cornerback J.C. Jackson, quarterback Mac Jones, linebacker Matthew Judon and special

Jackson earned his first Pro Bowl berth. His eight interceptions in 2021 were the second-most in the NFL, behind Dallas' Trevon Diggs (11). Jackson has the most interceptions since entering the NFL in 2018 as a rookie free agent out of Maryland with 25 picks. Those 25 interceptions in his first four NFL seasons are tied with Lester Hayes (25) and Everson Walls (25) for the most by a player in his first four seasons since 1970. Jackson was also named AP All-Pro Second Team honors for his play in 2021.



MAC JONES 1ST PRO BOWL SELECTION PFWA-ALL ROOKIE TEAM **Jones** was named to the 2022 Pro Bowl and joined Devin McCourty (2010), Curtis Martin (1995), John Stephens (1988) and Mike Haynes (1976) as the only New England rookies to earn a Pro Bowl selection. Jones led all rookies in 2021 with 3,801 yards passing, the fifth-highest total by a rookie quarterback. He also became the 12th rookie to lead his team to a winning record since 1970. Jones was also named to the PFWA All-Rookie Team.



MATTHEW JUDON 3RD PRO BOWL SELECTION PFWA-ALL AFC TEAM



MATTHEW SLATER 10th pro bowl selection 5th all-pro selection pfwa-all AFC team **Judon** earned his third straight Pro Bowl berth and first with the Patriots. He had a career-high 12 ½ sacks last season and is tied with Chandler Jones and Mike Vrabel for the most sacks in a season under Bill Belichick. Judon signed with the Patriots last offseason as an unrestricted free agent from Baltimore. He originally entered the NFL as a fifth-round draft pick by the Ravens out of Grand Valley State in the 2016 NFL Draft.

Slater was named to his 10th career Pro Bowl as a special teams player, extending his record for most special teams Pro Bowl honors in NFL history. Steve Tasker is second with seven. Slater moved out of a tie with John Hannah (9) for sole possession for the second-most Pro Bowl selections in franchise history, behind the 14 by Tom Brady. The former fifth-round draft pick out of UCLA earned a roster position with the Patriots as a rookie in 2008 with his contributions on special teams. Entering the 2011 season, teammates elected him as their special teams captain. That year, he was also selected to his first Pro Bowl. Since then, he has earned special teams captain honors to start each season. In addition, he has been voted to the Pro Bowl every year since 2011, except 2018.

Slater also earned AP All-Pro Second Team honors as a special teamer for the second straight season and for the third time in his career. He also garnered First Team accolades in 2016 and 2019, making 2021 his fifth career appearance as an All-Pro. Slater also was named the 2021 Art Rooney Sportsmanship Award winner.


In addition, Bill Belichick was named the PFWA Executive of the Year and rookie DL Christian Barmore was named to the PFWA All-Rookie Team.



PATRIOTS TEAM NOTES

2022 TEAM NOTES

2021 TEAM CAPTAINS



2021 TEAM CAPTAINS WERE ELECTED BY TEAMMATES

OFFENSE

C David Andrews and RB James White

DEFENSE

LB Dont'a Hightower and DB Devin McCourty

SPECIAL TEAMS

WR Matthew Slater

DIFFERENT POSITIONS

The Patriots have nine players on the roster that have played different positions in during their career.

CHASEN HINES - Began his college career as a defensive lineman before be switched to the offensive line.

MARCUS JONES - Played defensive back and wide receiver in college.

JAKOBI MEYERS – Moved from a quarterback during his first year at North Carolina State to a wide receiver.

MIKE ONWENU – Onwenu began his collegiate career at Michigan as a defensive lineman before switching to offensive line following his freshman season.

DAMARCUS MITCHELL – Played linebacker and defensive end during his college career.

TY MONTGOMERY – Has played both running back and wide receiver in college and the NFL.

JABRILL PEPPERS – Played wide receiver, running back and defensive back in college.

RONNIE PERKINS – Perkins moved from a defensive lineman at Oklahoma to an NFL linebacker.

BRENDEN SCHOOLER - Played defensive back and wide receiver in college.

GONE AND BACK

26 players have had at least two stints with New England since 2000 (on the active roster with the Patriots for at least one game in each stint; on the active roster with another team for at least one game in between). The Patriots current roster has two such players returning for at least a second stint: Trent Brown and Brian Hoyer (3 stints).

PLAYERS WITH MULTIPLE STINTS IN NEW ENGLAND

Player	Years
Tully Banta-Cain	.2003-06, 2009-10
Caleb Benenoch	
Martelllus Bennett	
LeGarrette Blount	2013, 2014-16
Brandon Bolden	2012-17, 2019-21
Deion Branch	2002-05, 2010-12
Chad Brown	
Trent Brown	2018, 2021-22
Andre Carter	
Patrick Chung	2009-12, 2014-19
Thomas Clayton	
Michael Cloud	
Jamie Collins	2013-16, 2019, 2021
Jonathan Freeny	2015-16, 2017
Brian Hoyer2009-11,	2017-18, 2020-22
Ted Karras	
Harvey Langi	
Steve Maneri	2010, 2014
Jordan Richards	
Mike Rivera	2012, 2012
Guss Scott	
Donté Stallworth	
Maugaula Tuitele	2000-01, 2002
Kyle Van Noy	2016-19, 2021
Ken Walter	2001-03, 2006
Ben Watson	2004-09, 2019

COLLEGE TEAMMATES REUNITING

The Patriots drafted two players from Alabama (QB Mac Jones and DL Christian Barmore) with their first two picks and drafted two players from Oklahoma with their next two picks (LB Ronnie Perkins and RB Rhamondre Stevenson) in the 2021 NFL Draft. Since 1970, the only other team to have two picks from one school followed by their next two picks from one school was the 1992 Los Angeles Rams who drafted DE Sean Gilbert (Pittsburgh) in the first round followed by DB Steve Israel (Pittsburgh) in the second round and then used two third-round picks for DL Marc Boutte (LSU) and WR Todd Kinchen (LSU).

KEEPING UP WITH THE JONES'

The Patriots have four players with the last name Jones with QB Mac Jones, DB Jonathan Jones, DB Jack Jones and DB Marcus Jones.

It is the second time in team history that the team has had four players with the same last name. In 2000, the Patriots had four players with the last name Johnson with LB Ted Johnson, LB Olrick Johnson, P Lee Johnson and NT Garrett Johnson.



PATRIOTS CLAIM 12 STRAIGHT WINS OVER THE JETS

The Patriots secured a 54-13 victory over the Jets in Week 7 of the 2021 regular season to mark their 12th straight win over the New York Jets.

PATRIOTS LONGEST WINNING STREAKS

Win Streak	Opponent	Date Begun	Date Ended	
15	Buffalo Bills	12/27/03	12/26/10	
12	New York Jets	11/27/16	current	
11	Buffalo Bills	01/02/83	12/20/87	
10	San Diego Chargers	12/02/73	10/14/01	

LONGEST CURRENT NFL WINNING STREAKS

Team	Opponent	Win Streak
Kansas City Chiefs	Denver Broncos	13
New England Patriots	New York Jets	12
Philadelphia Eagles	New York Jets	12

LONGEST NFL WINNING STREAKS

Team	Opponent	Win Streak (Dates)
Miami Dolphins	Buffalo Bills	20 (1970-79)
San Francisco 49ers	St. Louis Rams	17 (1990-98)
Washington	Detroit Lions	16 (1968-97)
New England Patriots	Buffalo Bills	15 (2003-10)
San Francisco 49ers	Arizona Cardinals	15 (1990-98)

PATRIOTS DEFENSE PRODUCES FOUR INTERCEPTIONS; **END FIRST TWO JETS DRIVES WITH INTERCEPTIONS**

The Patriots had four interceptions against the Jets (9/19/21), the most picks in a single game since they had four at Cincinnati on Dec. 15, 2019. The Patriots ended the first two Jets drives with interceptions from CB J.C. Jackson and DB Adrian Phillips, leading to 10 points. Jackson added a second interception in the second quarter, and Devin McCourty had a pick in the third quarter. The Patriots had their second game in 2021 with four picks in the 25-0 shutout win at Atlanta on Nov. 18.

PATRIOTS SCORE 50

The Patriots finished with 54 points against the New York Jets on Oct. 24, 2021 and 50 points against Jacksonville on Jan. 2. The Patriots have scored 50 points 10 times under Bill Belichick The 54 points are the 7th most points scored in team history. It is the third time in team history that the Patriots have had a season with two games scoring at least 50 points. They also scored 50 points in two games in 2007 and 2012.

PATRIOTS SCORE 50 AGAINST THE JETS FOR THE THIRD TIME IN TEAM HISTORY

The 50-point output marks the third 50-point game the Patriots have produced against the Jets. The Patriots scored a 56-3 win vs. the Jets on Sept. 9, 1979 and a 55-21 victory vs. the Jets on Oct. 29, 1978.

PATRIOTS EXPLODE FOR 31 POINTS IN THE FIRST HALF

The Patriots scored 31 points in the first half against the Jets (10/24). It is the 12th time in team history that they have had a 30-point first half, the 10th time under Bill Belichick and the first since a 30-13 halftime lead in a 36-20 win at New Orleans on Sept. 17, 2017.

PATRIOTS TIE TEAM RECORD WITH FOUR RUSHING TDS

The Patriots tied a team record with four rushing touchdowns in the wins vs. N.Y. Jets (10/24) and vs. Jacksonville (01/02). The Patriots have had four rushing touchdowns in a game 11 times overall. They have accomplished the mark four times against the Jets - Sept. 8, 1963, Oct. 18, 1976, Oct. 29, 1978 and Oct. 24, 2021.

PATRIOTS OFFENSE PRODUCES 32 FIRST DOWNS

The Patriots offense produced 32 first downs in the win against the New York Jets (10/24) and in the win vs. Jacksonville (01/02), the 13th time in team history that they have had at least 32 first downs. It is the most since tying a team record with 35 first downs in the win vs. Jacksonville on Sept. 27, 2015.

PATRIOTS OFFENSE GAINS 551 TOTAL YARDS

The Patriots offense generated 551 total yards against the New York Jets (10/24), the 7th highest total in team history and the most since 555 total yards at New Orleans on Sept. 17, 2017.

MOST TOTAL NET YARDS/GAME

622	at Miami, Sept. 12, 2011
619	vs. Tennessee, Oct. 18, 2009
610	vs. Pittsburgh, Nov. 3, 2013
597	vs. N.Y. Jets, Sept. 9, 1979
580	at Buffalo, Sept. 30, 2012
555	at New Orleans, Sept. 17, 2017
551	vs. N.Y. Jets, Oct. 24, 2021

RECEIVERS HAVE COMPLETED THREE PASSES IN 2021

Kendrick Bourne's 25-yard touchdown pass to Nelson Agholor against the Jets on Oct. 24 was the third pass completion by a Patriots wide receiver in 2021. Jakobi Meyers completed two passes vs. Tampa Bay on Oct. 3. The 2020 Patriots had four completions by wide receivers. The most passes completed by a New England team by non-quarterbacks was seven in 1981.

PATRIOTS 2ND IN THE NFL WITH 23 INTERCEPTIONS

The Patriots finished second to Dallas (26) in 2021 with 23 interceptions. In 2020, the Patriots tied for the NFL lead with Miami, New Orleans and Pittsburgh with 18 interceptions. The 2019 New England team led the NFL with 25 interceptions. Two teams have led the NFL in interceptions in three or more straight seasons: Kansas City (5 straight - 1966-70) and the New York Giants (3 straight - 1937-39). Overall, the Patriots have led the NFL in interceptions four times (2003, 2010, 2019 and 2020).

LOCKDOWN DEFENSE

The 2021 Patriots defense finished 4th in the NFL. Under Bill Belichick, the Patriots have had a defense finish in the top 10 nine times, including the 2019 defense that finished first in the NFL.

PATRIOTS PLAY 1.000 GAME

New England (1,008) played their 1,000th game in franchise history against Cleveland on Nov. 14, 2021 to become the first original AFL team to play in 1,000 games.

THIRD HIGHEST COMPLETION PERCENTAGE

QB Mac Jones (19-of-23) and QB Brian Hoyer (3-for-3) combined to go 22-for-26 for an 84.6 completion percentage in the 45-7 win against the Cleveland Browns on Nov. 14. Jones was 22-of-26 in the Atlanta game for an 84.6 completion percentage to tie for the thirdbest completion percentage games in team history.

HIGHEST COMPLETION PERCENTAGE IN TEAM HISTORY/GAME

Date	Completion Percentage
Dec. 27, 2009 vs. Jacksonville	88.5 (23-of-26)
Oct. 26, 2014 vs. Chicago	86.8 (33-of-38)
Nov. 14, 2021 vs. Cleveland	84.6 (22-of-26)
Nov. 18, 2021 at Atlanta	84.6 (22-of-26)
Nov. 3, 2002 at Buffalo	84.6 (22-of-26)



SCORING OUTPUT

The Patriots scored 54 points vs. the New York Jets (10/24) and then in their next home game scored 45 points against Cleveland (11/14) for a total of 99 points. It is the second highest output in back-to-back home games in team history to the 101 points following 59 points in the win vs. Indianapolis on Nov. 18, 2012 followed by 42 points in the win vs. Houston on Dec. 10, 2012.

PATRIOTS SCORE ON A 99-YARD DRIVE IN SECOND QUAR-TER; THIRD DRIVE OF 99 YARDS SINCE 2000

The Patriots capped an 11-play 99-yard drive with a 23-yard touchdown pass from QB Mac Jones to WR Kendrick Bourne against Cleveland on Nov. 14, 2021. It was the first 99-yard drive for New England since a 10-play, 99-yard drive that was culminated by a 10-yard touchdown pass from Tom Brady to Rob Gronkowski vs. San Diego on Sept. 18, 2011. Since 2000, the Patriots have now had three drives of 99 yards. Brady completed a 99-yard touchdown pass to WR Wes Welker at Miami on Sept. 12, 2011. Those are the only 99-yard drive for the Patriots since 1980.

SUNDAY DRIVES

The Patriots offense had three 90-yard drives that resulted in touchdowns against Cleveland on Nov. 14, 2021. The Patriots had an 11play, 99-yard drive in the second quarter that resulted in a touchdown, an 8-play, 92-yard scoring drive and a 6-play, 95-yard scoring drive. It is the only time in the Bill Belichick era that the team has had three 90-play drives in a game.

THE PATRIOTS SCORED ON EIGHT OF THEIR NINE DRIVES

The Patriots scored on eight of their first nine offensive drives vs. Jacksonville (01/02) - (the 10th possession was a victory formation kneel down). The Patriots also scored on all but one drive (9-of-10) vs. the New York Jets on Oct. 24 and vs. Cleveland on Nov. 14 (7-of-8).

THURSDAY NIGHT DOMINATION

PATRIOTS RETURN THIRD PICK FOR A TOUCHDOWN OF THE 2021 SEASON

LB Kyle Van Noy's 35-yard interception return for a touchdown in the fourth quarter at Atlanta on Thursday Night Football (11/18) was the third touchdown return off an interception in 2021.

PATRIOTS PICK OFF ALL THREE FALCONS QUARTERBACKS

The Patriots picked off all three Falcons quarterbacks (Matt Ryan, Josh Rosen and Feleipe Franks) vs. Atlanta (11/18). It was the first time three quarterbacks threw picks in the same game since Jim Harbaugh, Ryan Leaf and Moses Moreno did it for the Chargers in a 17-7 loss to the Dolphins on Nov. 12, 2000.

PATRIOTS INTERCEPT THREE DIFFERENT QBS IN THE SAME QUARTER

The Patriots intercepted three different Atlanta quarterbacks in the fourth quarter. They are the first team to intercept three different quarterbacks in the same quarter since Chicago picked off Tampa Bay's Craig Erickson, Steve DeBerg and Casey Weldon in the fourth quarter on Sept. 26, 1993.

PATRIOTS DEFENSE HOLDS ATLANTA TO 40 YARDS RUSH-ING

The Patriots defense held the Falcons to just 40 yards rushing. It is the lowest since holding the New York Jets to just 36 yards rushing on Sept. 22, 2019. Overall, it is the 15th time under Bill Belichick that the Patriots held a team to 40 yards rushing or less.

PATRIOTS EARN 30TH SHUTOUT IN TEAM HISTORY, 13TH UNDER BELICHICK

The Patriots earned their 30th shutout in franchise history and 13th under Bill Belichick with the 25-0 victory over the Atlanta Falcons (11/18). It was the Patriots' first shutout since a 45-0 win at Los Angeles Chargers on Dec. 6, 2020.

PATRIOTS HAVE 15 WINNING STREAKS OF 6 OR MORE GAMES SINCE 2001

The Patriots won their seventh game in a row at Buffalo (12/6) and now have 15 winning streaks of six or more games in a season since 2001, the most in the NFL.

Team	Winning Streaks of at least 6 games
New England	15
Green Bay	8
Indianapolis	7
New Orleans	7
Philadelphia	6
Pittsburgh	6

GETTING DEFENSIVE

The 2021 Patriots finished second in the NFL, allowing 17.8 points per game. Since 2001, the Patriots have recorded 14 seasons of 20.0 points allowed or fewer, tied with Baltimore for the most in the NFL.

SEASONS ALLOWING 20 POINTS PER GAME OR FEWER SINCE 2001

Team	Seasons	Years
New England	14	2001, 03-04, 06-10, 14-17, 19, 21
Baltimore	14	2001, 03-06, 08-11, 14, 17-20
Pittsburgh	13	2001, 04-08, 10-12, 15, 17, 20
Denver	9	2003-06, 12, 15-16, 19, 21
Miami	8	2001-03, 05-06, 08, 11-12
Chicago	8	2001, 2005-06, 10, 12, 17-19
Seattle	8	2005, 07, 11-16
Jacksonville	8	2001-02, 04-07, 17-18

PATRIOTS RUSH FOR 200 YARDS FOR 17TH TIME UNDER BELICHICK

The Patriots rushed for over 200 yards for the first time in 2021 and for the 17th time in a single game under Bill Belichick. The Patriots rushed 46 times for 222 yards against the Bills (12/6/21). The Patriots have rushed for over 200 yards seven times against Buffalo under Belichick.

2021 HONORS

AFC SPECIAL TEAMS PLAYER OF THE WEEK

K Nick Folk in Week 5 at Houston

AFC DEFENSIVE PLAYER OF THE WEEK

DB Adrian Phillips in Week 8 at LA Chargers

AFC DEFENSIVE PLAYER OF THE MONTH

CB J.C. Jackson for the month of November

OFFENSIVE ROOKIE OF THE MONTH

QB Mac Jones for the month of November



ARCHIVED TEAM NOTES

TWO DECADES OF DOMINANCE

The Patriots finished the 2010s with 125 regular season and 16 postseason wins (141 total), the most ever in a single decade.

TEAMS OF THE DECADES

Team	Years	Reg. Season	Postseason	Total
New England	2010-19	125-35 (.781)	16-7 (.696)	141-42 (.770)
New England	2000-09	112-48 (.700)	14-4 (.778)	126-52 (.708)
Indianapolis	2000-09	115-45 (.719)	9-8 (.529)	124-53 (.701)
San Francisco	1990-99	113-47 (.706)	9-7 (.563)	122-54 (.693)

TRIUMPH IN THE 2000S

The Patriots record of 284-111 (.719) since Bill Belichick became head coach in 2000 is the best in the NFL over that span.

BEST RECORDS SINCE 2000 (INCLUDING POSTSEASON)

	(Inclobing FootSEASON)							
Team	W	L	Τ	Pct.				
New England	284	111	0	.719				
Pittsburgh	241	136	3	.638				
Green Bay	237	143	2	.623				
Indianapolis	230	150	0	.605				
Baltimore	225	155	0	.592				

AFC EAST SUPREMACY

The New England Patriots own a 97-31 (.758) record in regular season AFC East games since the beginning of the 2001 season, compiling the best intra-division record of any team in the NFL.

NFL'S TOP DIVISIONAL RECORDS SINCE 2001

Team	W	L	Τ	Pct.
New England	97	31	0	.758
Pittsburgh	90	39	1	.696
Green Bay	87	39	2	.688
Indianapolis	86	42	0	.672

AFC EAST DIVISIONAL RECORDS SINCE 2001

Team	W	L	T	Pct.	Div. Titles	Years
New England	97	31	0	.758	17	2001, 03-07, 09-19
Miami	56	72	0	.438	1	2008
Buffalo	54	74	0	.422	2	2020-21
N.Y. Jets	50	78	0	.391	1	2002

The New England Patriots have won 16 division titles and have 17 playoff berths since realignment in 2002, most in the NFL.

MOST DIVISION TITLES SINCE 2002 REALIGNMENT

Team	Division Titles	Playoff Berths
New England		
Green Bay		
Pittsburgh		
5	8	
•	8	

MOST DIVISION TITLES IN A DECADE

The New England Patriots won 10 division titles in the 2010s, the most ever by a team in a single decade. The Patriots also won 11 straight division crowns overall from 2009-19, an NFL record.

MOST DIVISION TITLES IN A DECADE

Team	Decade	Division Titles
New England		10
Minnesota		8
New England	2000-09	7
San Francisco		7
Dallas		7
L.A. Rams		7
Pittsburgh		7
Cleveland		7

ALL-TIME WINNING SEASONS

The Patriots have 35 seasons since the 1970 merger in which the team has finished above .500, second only to the Pittsburgh Steelers (38). New England also had 19 consecutive winning seasons from 2001-19, the second longest streak in NFL history.

MOST WINNING SEASONS SINCE THE 1970 MERGER

Team	Seasons
Pittsburgh	
New England	35
Dallas	
Miami	
Minnesota	
Denver	29

MOST WINNING SEASONS SINCE 2001

Team	Seasons
New England	20
Green Bay	16
Pittsburgh	16
Indianapolis	15
Seattle	15
Baltimore	14
Philadelphia	14

MOST CONSECUTIVE SEASONS AT .500

MOST CONSECUTIVE SEASONS WITH A .500 RECORD OR

BEITER				
Team	Seasons	Consecutive Seasons		
Dallas	1965-85	21		
New England				
Pittsburgh	2004-present			
Cleveland				

17 STRAIGHT 10-WIN SEASONS

New England reached at least 10 regular season wins for 17 consecutive seasons (2003-19), most in the NFL since the 1970 merger.

MOST CONSECUTIVE 10-WIN SEASONS

Team	Years	Consec. Seasons w/10+ Wins
New England	2003-19	
Indianapolis	2002-10	9
Kansas City	2015-21	7
Dallas	1975-81	



MOST 11-WIN SEASONS

The Patriots have won 11 games 21 times in team history, including an NFL record 10 consecutive seasons from 2010-19. The Patriots have had 11 or more wins 17 times in Robert Kraft's 28 seasons of ownership after having only four 11-win seasons prior to Kraft purchasing the team (1976, '78, '85 & '86).

MOST 11-WIN SEASONS SINCE 1970 MERGER

Tean	1	11+	Win	Seasons
	-			

New England	21
Pittsburgh	18
Dallas	18
San Francisco	16
Denver	15

TEN STRAIGHT 11-WIN SEASONS

MOST CONSECUTIVE 11-WIN SEASONS

Team	Years	Consec. Seasons w/11+ Wins
New England	2010-19.	10
Indianapolis	.2003-09	7
Dallas	1976-81	6
San Francisco	. 1994-98	5

SEASONS WITH A DOZEN W'S

The Patriots have 13 seasons of 12 or more wins since 1970, including an NFL-record of eight straight 12-win seasons from 2010-17.

MOST 12-WIN SEASONS SINCE 1970 MERGER

Team 12+ Win Seas	
San Francisco	14
New England	13
Dallas	
Denver	11
Pittsburgh	

FLOATING ABOVE .500

Since 2001, the New England Patriots have held a record below .500 for only 29 weeks, fewest in the NFL over that span.

FEWEST WEEKS UNDER .500 SINCE 2001

Team	Weeks Under .500
New England	
Pittsburgh	
Baltimore	
Green Bay	71
Denver	

MOST WINS AMONG ORIGINAL AFL TEAMS

The Patriots have the most overall wins among the original eight AFL teams.

OVERALL VICTORY TOTAL OF ORIGINAL AFL TEAMS (INCLUDING PLAYOFFS)

Team	W	L	τ	
New England	566	433	9	
Kansas City	524	451	12	
Denver	518	463	10	
Las Vegas	516	467	11	
L.A. Chargers	480	488	11	
Tennessee	480	502	6	
Buffalo	466	511	8	
N.Y. Jets	426	540	8	

TOP 4 IN WINS SINCE 1960

Since the Patriots franchise began play in 1960, they have the fourth-most wins.

MOST WINS IN PRO FOOTBALL SINCE 1960 (INCLUDING PLAYOFFS)

Team	W	L	Τ
Pittsburgh Steelers	577	421	11
Dallas Cowboys	573	432	6
Green Bay Packers	567	421	15
New England Patriots	566	433	9

NFL'S BEST AT HOME

Since Gillette Stadium opened in 2002, the Patriots own the NFL's best home record. The Patriots hold a 130-31 (.807) record at home in regular season games and a 149-35 (.810) record including playoffs. The Patriots are an NFL-best 193-59 at home since 1994, the year Robert Kraft purchased the team.

BEST HOME RECORDS SINCE 2002

(INCLUDING PLAYOFFS)					
Team	W	L	T	Pct	
New England	149	35	0	.810	
Green Bay	123	49	2	.713	
Pittsburgh	122	49	2	.711	
Seattle	119	53	0	.692	

ROAD WARRIORS

Since the start of the 1994 season when Robert Kraft purchased the team, the Patriots have the best regular season road record in the NFL. New England has finished undefeated on the road twice (2007 and 2016).

BEST ROAD RECORDS SINCE 1994

Team	W	L	Τ	Pct
New England	138	86	0	.616
Pittsburgh	123	100	1	.551
Green Bay	117	108	0	.520
Indianapolis	115	109	0	.513
New Orleans	115	110	0	.511

WINNING THE CLOSE ONES

Since 2001, New England owns the NFL's best record (including postseason) in games decided by three points or fewer. New England is 7-2 in those close games in the playoffs.

BEST RECORD IN GAMES DECIDED BY 3 POINTS OR FEWER SINCE 2001 (INCLUDING PLAYOFFS)

Team	W	L	т	Win Pct
New England	46	22	0	.676
Indianapolis	50	31	0	.617
Tennessee	52	40	0	.565
Las Vegas	45	35	0	.563
N.Y. Jets	38	30	0	.559
Pittsburgh	48	38	3	.556
Seattle	47	39	1	.546



INTER-CONFERENCE RECORD

The New England Patriots own a 61-20 (.753) record vs. NFC teams since realignment in 2002, the best inter-conference record in the NFL during that time.

NFL'S BEST INTER-CONFERENCE RECORD SINCE 2002

Team	W	L	Τ	Pct.	
New England	61	20	0	.753	
Pittsburgh	53	26	2	.667	
Indianapolis	51	30	0	.630	
Baltimore	50	31	0	.617	

MODEL OF CONSISTENCY

The New England Patriots have had only one head coach since 2000, showing a level of stability unparalleled in the AFC East.

HEAD COACHES IN AFC EAST SINCE 2000

Team	Head Coaches
New England	1
N.Y. Jets	7
Buffalo	10
Miami	10

DECADES OF VICTORY

The Patriots own nine of the ten highest winning percentages in any 10 consecutive seasons since 1970.

HIGHEST WINNING PERCENTAGE IN 10 CONSECUTIVE SEASONS (SINCE 1970)

Winning Percentage	Team	Years
.788	Patriots	2003-12
.788	Patriots	2007-16
.781	Patriots	2010-19
.775	Patriots	2004-13
.775	Patriots	2006-15
.769	Patriots	2002-11
.769	Patriots	2008-17
.769	Patriots	2009-18
.769	49ers	1989-98
.763	Patriots	2005-14
AFFFMAF		

UFFENSE

PUT A RUSH ON THAT

The Patriots have had a strong running game in two consecutive seasons. The Patriots finished fourth in the NFL with 2,346 rushing yards in 2020, the fourth-highest single-season rushing total in team history. The 2021 Patriots finished 8th in rushing with 2,151 yards.

MOST RUSHING YARDS IN A SEASON IN PATRIOTS HISTORY

Season	Attempts	Yards	Average/Gm
1978	671	3,165	197.8
1976	591	2,948	184.3
1983	538	2,605	162.8
2020	502	2,346	146.6
1985	565	2,331	145.7
1977	603	2,303	164.5



20 AND 20

The Patriots scored 20 touchdowns in back-to-back seasons for the first time in team history with 20 in 2020 and 24 in 2021. The 24 rushing touchdowns were second in 2021 to the 25 by Philadelphia.

MOST RUSHING TDS IN A SEASON IN TEAM HISTORY

Season	Rush TDs
1978	
2012	25
2021	24
1976	24
1981	
2008	21
1974	21
2020	
2006	

PENALTY-FREE FOOTBALL

The Patriots committed an NFL-low 62 penalties in 2020, tied for sixth-fewest in a 16-game season.

FEWEST PENALTIES IN A 16-GAME SEASON

Season	Team	Penalties
2012	Atlanta Falcons	55
2008	New England Patriots	57
2010	Atlanta Falcons	58
2007	Seattle Seahawks	59
1992	New Orleans Saints	60
2020	New England Patriots	62
2001	New York Jets	62
1991	Miami Dolphins	62

400-POINT SEASONS

The Patriots set an NFL record with 13 straight seasons of at least 400 total points (2007-19). The Chargers previously held the record by scoring at least 400 points in eight consecutive seasons from 2004-11.

PROTECTING THE BALL

Since 2008, the Patriots are second to Green Bay with 89 regular season games without turning the ball over. The Patriots are 78-11 in those games.

ZERO TURNOVER GAMES (SINCE 2008)

(011101100)	
Green Bay	. 90
New England	. 89
Kansas City	75
Seattle	72
Indianapolis	67
San Francisco	64



BALL SECURITY PAYS OFF

Since 2001, the Patriots are an NFL-best 153-28 when not throwing an interception.

ZERO INT GAMES

Team	Games with No Ints	W-L-T	Win Pct.
New England		153-28-0	
Green Bay		. 139-29-2	
Kansas City		115-51-0	
Seattle		115-46-1	
Jacksonville		85-69-0	

RUSH TO VICTORY

Since 2000, New England is 57-6 in the regular season when a Patriot reaches 100 yards rushing. The only losses during the Bill Belichick era came in a 29-28 loss at Miami (12/20/04) when Corey Dillon rushed for 121 yards, at Kansas City (10/05/20) when Damien Harris had 100 yards rushing in a 26-10 loss, a 24-21 defeat at Buffalo (11/01/20) when Harris had 102 yards rushing vs. Miami (9/12/21) when Harris had 100 yards, vs. Dallas (10/17/21) when Harris had 101 yards, and vs. Buffalo (12/26) when Harris had 103 yards.

2 PLAYERS WITH 2

The Patriots have had three games in their history where two different running backs scored two rushing touchdowns each in a single game with two players doing so in 2021.

Patriots vs. Jaguars on Jan. 2, 2022

Damien Harris with two rushing touchdowns Rhamondre Stevenson with two rushing touchdowns

Patriots vs. Jets on Oct. 24, 2021

Damien Harris with two rushing touchdowns J.J. Taylor with two rushing touchdowns

Patriots vs. Jets on Oct. 29, 1978

Horace Ivory with two rushing touchdowns James McAlister with two rushing touchdowns



FORCING THE ISSUE

The Patriots lead the NFL with a plus-235 turnover margin since 1994.

NFL TURNOVER MARGIN SINCE 1994

New England	+235
Kansas City	+165
Green Bay	+130

LIMITING OFFENSES


The 2021 New England Patriots finished 2nd in the NFL for fewest points allowed with 17.8 points allowed per game. The Patriots have finished in the top 10 in fewest points allowed in each of the last 10 seasons, which is the longest current streak. The last team to do that in 10 consecutive seasons was Tampa Bay (10 straight from 1996 to 2005).

SPECIAL TEAMS

BLOCKED KICKS SINCE 2014

The Patriots are second to Philadelphia for the NFL lead with 20 blocked kicks since 2014.

Philadelphia	
New England	. 20 (9 FGs, 3 XPs & 8 Punts)
Denver	
Miami	
Baltimore	16







REGULAR SEASON HOME RECORD SINCE 2002

Team	W	L	T	Pct.
New England	130	31	0	.807
Green Bay	116	42	2	.731
Baltimore	116	45	0	.720
Pittsburgh	115	44	2	.720
Indianapolis	110	51	0	.683

HOME PLAYOFF RECORD SINCE 2002

Team	W	L	Pct.
Seattle	10	2	.833
San Francisco	5	1	.833
New England	19	4	.826
Indianapolis	8	3	.727
New Orleans	7	З	.700

HOME RECORD SINCE 2002 (INCLUDING PLAYOFFS)

Team	W	L	T	Pct.
New England	149	35	0	.810
Green Bay	123	49	2	.713
Pittsburgh	122	49	2	.711
Baltimore	118	49	0	.707
Seattle	119	53	0	.692
Indianapolis	118	54	0	.686

HOME RECORD AFTER HALLOWEEN SINCE 2002 (INCLUDING PLAYOFFS)

Team	W	L	Τ	Pct.
New England	86	21	0	.804
Pittsburgh	72	28	2	.716
Baltimore	72	29	0	.713
Indianapolis	72	30	0	.706
Seattle	73	32	0	.695

HOME RECORD VS. NFC SINCE 2002

Team	W	L	T	Pct.
Pittsburgh	31	8	2	.780
Baltimore	31	10	0	.756
New England	30	11	0	.732
Kansas City	30	11	0	.732

HOME RECORD VS. DIVISIONAL OPPONENTS SINCE 2002

W	L	T	Pct.
49	11	0	.817
46	14	0	.767
45	15	0	.750
43	15	2	.733
41	19	0	.683
40	20	0	.667
	49 46 45 43 41	49 11 46 14 45 15 43 15 41 19	49 11 0 46 14 0 45 15 0 43 15 2 41 19 0

POINT DIFFERENTIAL AT HOME SINCE 2002 (INCLUDING PLAYOFFS)

Team	Point Differential
New England	1,953
Green Bay	1,320
Baltimore	1,227
Pittsburgh	1,137
Seattle	1,134

POINTS ALLOWED PER GAME AT HOME SINCE 2002 (INCLUDING PLAYOFFS)

Point Average
17.4
17.7
19.2
19.2
19.4
19.9

POINTS SCORED PER GAME AT HOME SINCE 2002 (INCLUDING PLAYOFFS)

Team	Point Average
New England	27.57
New Orleans	26.39
Green Bay	25.87
Indianapolis	24.78
Los Angeles Chargers	24.65



TEAM 2

The Patriots have two Cliff Harris Award winners on the roster with DB Kyle Dugger (2019) and DL Sam Roberts (2021). The award is given to the best defensive player from a small school and is named after Dallas Pro Football Hall of Famer Cliff Harris. The Patriots are the third team to have at least two Cliff Harris Award winners on the same team since the award was first handed out in 2013, joining the 2021 Chicago Bears with DB Marqui Christian (2015) and DB Michael Joseph (2017) and the 2020 New York Jets with DB Marqui Christian (2015), DB Corey Ballentine (2018) and DB Pierre Desir (2013).

2

The Patriots play two opponents in 2022 whose head coaches were drafted by New England - Kliff Kingsbury (6th round pick in 2002) at Arizona on Dec. 12 and Kevin O'Connell (3rd round pick in 2008) at Minnesota on Nov. 24. The last team to face two drafted players as a head coach was Chicago in 2014 (Jim Harbaugh and Ron Rivera).

4

The 2022 Patriots have a stretch of four straight primetime games for the first time in team history. In 2007, the Patriots had three straight primetime games. New England will be just the third team since 2000 to play four consecutive primetime games, joining the 2017 Pittsburgh Steelers and the 2016 Dallas Cowboys.

6

The Patriots will play on Thanksgiving for the sixth time in team history when they travel to play at Minnesota on Nov. 24.

0

The Patriots have finished in the top 10 in fewest points allowed in each of the last 10 seasons, which is the longest current streak in the NFL. The last team to do that in 10 consecutive seasons was Tampa Bay (10 straight from 1996 to 2005).

19

The Patriots have had a rookie free agent make the team for 19 straight seasons with DL DaMarcus Mitchell and DB Brenden Schooler making the initial 53-man roster in 2022.

19

Mac Jones completed 19 straight passes vs. Tampa Bay on Oct. 3, 2021, tying Tom Brady for the longest streak in Patriots history.

19

The Patriots went 19 straight seasons (2001-19) without being swept in a series by a division opponent, the longest such streak since the 1970 NFL merger.

36

K Nick Folk finished tied for second in the NFL with 36 field goals in 2021 and set a single-season personal high. He had 33 field goals in 2013 with the NY Jets.

36

Folk set a franchise-record with 36 straight field goals, tied for the sixth longest in NFL history.

51

Folk's 51-yard field goal at N.Y. Jets (11/09/20) and his 50-yarder vs. Arizona (11/29/20) are the longest game-winning field goals as time expired in Patriots history. The previous long was 48 yards by Adam Vinatieri in Super Bowl XXXVI vs. the Rams.

70

Mac Jones became the first NFL quarterback to start his career with two straight 70-plus completion percentage games (74.4) and (73.3).

106-3

The Patriots are 106-3 all-time at Gillette Stadium in the regular season when leading at halftime.

2,504

The Patriots have 2,504 total touchdowns since 1960, the fourthmost in the NFL since 1960, behind the L.A. Chargers (2,508), Green Bay (2,513) and Dallas (2,541).

ROBERT KRAFT

6

The number of Super Bowl championships the Patriots have won since Robert Kraft purchased the team in 1994, twice as many as any other team. In the 56-year history of the Super Bowl, no franchise has won more than six.

10

The number of conference championships the Patriots have won since Robert Kraft purchased the team in 1994, the NFL record for most conference championships as an owner.

19

The number of division championships won by the Patriots since Kraft purchased the team in 1994.

22

The number of playoff berths earned by the Patriots in the 28 seasons since Robert Kraft purchased the team.

49

The number of playoff games the Patriots have appeared in since 1994, the most in the NFL. Green Bay is second with 41.

341

The number of games the Patriots have won, including playoffs, since Robert Kraft purchased the franchise in 1994. Prior to Kraft's ownership, the team had won 225 total games in its entire 34-year history from 1960-93.

BILL BELICHICK

3

Bill Belichick's 321 wins (regular season and playoffs combined) rank third among all-time NFL head coaches, behind Don Shula (347) and George Halas (324).

4

Belichick is the first head coach to lead his team to four 500-point seasons (2007, 10-12).

6

Belichick has won six Super Bowls as a head coach, the most Super Bowl wins by a head coach in NFL history.

7 The number of 13-win seasons by Bill Belichick, the most among all NFL coaches.

9

Belichick has the most conference championships by a head coach with nine.

12

Super Bowl LIII was Belichick's 12th Super Bowl overall, including nine as a head coach and three as an assistant coach.

19

Bill Belichick led the Patriots to 19-straight seasons with a winning record (2001-19), second all-time behind Tom Landry, whose Dallas Cowboys accomplished the feat 20 straight seasons from 1966-85.

31

Bill Belichick has the most postseason victories by an NFL coach with 31. Tom Landry is second with 20 postseason wins.

50

Bill Belichick has won at least one game in 50 different stadiums, including the postseason. The only two current stadiums where he hasn't recorded a win are Allegiant Stadium and U.S. Bank Stadium, which are both on the 2022 schedule.

BILL BELICHICK NEWS 8 NOTES



Bill Belichick has an NFL-best six Super Bowl championships as a head coach, joining George Halas and Curly Lambeau as the only NFL coaches with six championships since the league began postseason play in 1933.

- Belichick is third all-time with 290 career regular season wins, behind Don Shula (328) and George Halas (318).
- Belichick has 321 total victories (regular season and playoffs combined), third all-time behind Don Shula (347) and George Halas (324).
- Belichick's 17 division titles are the most by a head coach in NFL history. Don Shula and Tom Landry are tied for second with 13.
- Belichick owns the NFL record with 17 seasons of 11 wins in the regular season. Don Shula and Andy Reid are second with 13.
- Belichick has the NFL record with 13 seasons with 12 regular season victories. Don Shula is second with eight.
- Belichick enters his 23rd season as the head coach of the New England Patriots to tie Chuck Noll (23 with Pittsburgh) and Steve Owen (23 with N.Y. Giants) for the fourth-longest tenure with one team as a head coach.

BELICHICK BY THE NUMBERS

48[™] COACHING SEASON | 48[™] NFL SEASON 23[™] SEASON AS PATRIOTS HEAD COACH 28[™] HEAD COACHING SEASON

SUPER BOWL WINS (8):

'86 | '90 | '01 | '03 | '04 | '14 | '16 | '18

CONFERENCE TITLES (12): '86 | '90 | '96 | '01 | '03 | '04 | '07 | '11 | '14 | '16 | '17 | '18

DIVISION TITLES (24):

75 | 78 | 86 | 89 | 90 | 96 | 98 | 01 | 03 | 04 | 05 06 | 07 | 09 | 10 | 11 | 12 | 13 | 14 | 15 | 16 | 17 | 18 | 19

> CAREER RECORD: **321-156 (.673)** REGULAR SEASON: **290-143 (.670)** POSTSEASON: **31-13 (.705)** PATRIOTS RECORD: **284-111 (.719)**

Bill Belichick is the only head coach in NFL history to win six Super Bowl titles. He won more games overall (141) during a 10-year stretch (2010-19) than any other coach in NFL history. In 2007, Belichick led the Patriots to the fourth undefeated and untied regular season in NFL history and the first since the NFL established a 16-game schedule in 1978. His 48 consecutive years as an NFL coach are most in NFL history. The only other NFL coaches with at least 40 consecutive NFL coaching seasons are Dick LeBeau (45) and Tom Moore (41).



BELICHICK POINTS OF INTEREST

- Belichick is the only head coach in NFL history with seven seasons of 13-plus wins. George Seifert is second with four 13-win seasons.
- Belichick has five 14-win seasons. George Seifert is second with three 14-win seasons.
- Belichick has led his teams to 19 postseason berths as a head coach, tied with Don Shula for the most among NFL head coaches all-time. He needs to lead his team to a postseason berth in 2022 to break the tie for the most postseason berths by a head coach in NFL history.
- The 2022 season was Belichick's 48th consecutive NFL season as a coach, the most consecutive coaching seasons in NFL history.
- Belichick has 254 regular season wins with the Patriots, to move past Tom Landry (250), behind Don Shula (257) and George Halas (318). He is the fourth coach with at least 250 career regular season wins with one team.
- Belichick has coached teams that have won in 50 different stadiums, the only coach to reach that mark. The only two stadiums where he hasn't recorded a win are Allegiant Stadium in Las Vegas and U.S. Bank Stadium in Minnesota - both of which are on the 2022 schedule.



ACCOMPLISHMENTS

- Belichick (477 games) coached in his 455th game at the L.A. Chargers (12/06/20), moving past Tom Landry for the third-most games coached, behind the 526 by Don Shula and the 506 by George Halas.
- Belichick now has 21 winning seasons, behind George Halas (34) and Don Shula (27) and Curly Lambeau (27).
- Belichick enters his 28th season as a head coach in 2022, the fifthmost seasons as a head coach, behind George Halas (40), Don Shula (33), Curly Lambeau (33) and Tom Landry (29).

THE SECOND HIGHEST WINNING PCT.

Bill Belichick's 321 career wins as a head coach are third-most in NFL history and his career winning percentage of .673 is second in NFL history.

TOP WINNING PERCENTAGE AMONG HEAD COACHES WITH AT LEAST 160 WINS (INCL. POSTSEASON)

Head Coach	Team(s)	Years	W	L	T	Pct.
George Halas	Chicago	1920-29, 33-41,	324	151	31	.682
		46-55, 58-67				
Bill Belichick	CLE/NE	1991-95, 2000-21	321	156	0	.673
Don Shula	BLT/MIA	1963-95	347	173	6	.666
Curly Lambeau	GB/CHI/WAS	1921-53	229	134	22	.630
NOTE: Winning percentage calculated using current NFL rules, counting a tie						

as a half-win, half-loss.

MOVING ON UP

Bill Belichick ranks third all-time in NFL history with 321 career wins.

MOST WINS BY NFL COACHES (INCL. POSTSEASON)

Team(s)	Years	W	L	T
BLT/MIA	1963-95	347	173	6
Chicago	1920-29, 33-41,	324	151	31
	46-55, 58-67			
CLE/NE	1991-95, 2000-21	321	156	0
Dallas	1960-88	270	178	6
PHI/KC	1999-2021	252	151	1
GB/CHI/WAS	1921-53	229	134	22
	BLT/MIA Chicago CLE/NE Dallas PHI/KC	BLT/MIA 1963-95 Chicago 1920-29, 33-41, 46-55, 58-67 CLE/NE 1991-95, 2000-21 Dallas 1960-88 PHI/KC 1999-2021	BLT/MIA 1963-95 347 Chicago 1920-29, 33-41, 324 46-55, 58-67	BLT/MIA 1963-95 347 173 Chicago 1920-29, 33-41, 324 151 46-55, 58-67

SUPER SUCCESS

Bill Belichick has won six Super Bowls, the most by a head coach.

MOST SUPER BOWL VICTORIES

Head Coach	Team	Titles	Seasons			
Bill Belichick	New England	6	2001, 03-04, 14, 16, 18			
Chuck Noll	Pittsburgh	4	1974-75, 78-79			
Joe Gibbs	Washington	3	1982, 87, 91			
Bill Walsh	San Francisco	3	1981, 84, 88			
NOTE: Sorted by most recent championship. Super Bowls have determined						
the NFL champi	on since 1966.					

ELITE COMPANY

Bill Belichick joined George Halas and Curly Lambeau as the only coaches with six NFL championships.

HEAD COACHES WITH FOUR OR MORE NFL TITLES

Coach	NFL Titles	Championship Teams
Bill Belichick	6	New England (SB XXXVI, XXXVIII,
		XXXIX, XLIX, LI and LIII)
George Halas	6	Chicago (1921, 33, 40, 41, 46 & 63)
Curly Lambeau	6	Green Bay (1929, 30, 31, 36, 39 & 44)
Vince Lombardi	5	Green Bay (1961, 62, 65, SB & II)
Chuck Noll	4	Pittsburgh (SB IX, X, XII, XIV)

12 SUPER BOWL APPEARANCES

Super Bowl LIII was Bill Belichick's 12th career Super Bowl appearance, the most appearances by a coach who eventually became a head coach.

MOST SUPER BOWL APPEARANCES AS A HEAD COACH (INCLUDING YEARS AS AN ASSISTANT)

Bill Belichick	12 (nine as a head coach)
Dan Reeves	7 (four as a head coach)
Don Shula	6 (six as head coach)
Tom Landry	5 (five as a head coach)
Chuck Noll	5 (four as a head coach)
Marv Levy	5 (four as a head coach)
Andy Reid	5 (three as a head coach)

NINE CONFERENCE TITLES ARE THE MOST IN SUPER BOWL ERA

The 2018 AFC Championship was Bill Belichick's ninth conference championship, the most in NFL history during the Super Bowl era (since 1966).

MOST CONFERENCE CHAMPIONSHIPS BY A HEAD COACH IN SUPER BOWL ERA

HEAD COACH Bill Belichick	TEAM New England	# 9	SEASONS 2001, 2003, 2004, 2007, 2011, 2014, 2016, 2017, 2018	SUPER BOWL APPEARANCES XXXVI, XXXVIII, XXXIX, XLII, XLVI, XLIX, LI, LII, LIII
Don Shula	Baltimore/Miami	6	1968, 1971, 1972, 1973, 1982, 1984	III, VI, VII, VIII, XVII, XIX
Tom Landry	Dallas	5	1970, 1971, 1975, 1977, 1978	V, VI, X, XII, XIII
Joe Gibbs	Washington	4	1982, 1983, 1987, 1991	XVII, XVIII, XXII, XXVI
Bud Grant	Minnesota	4	1969, 1973, 1974, 1976	IV, VII, IX, XI
Marv Levy	Buffalo	4	1990, 1991, 1992, 1993	XXV, XXVI, XXVII, XXVIII
Chuck Noll	Pittsburgh	4	1974, 1975, 1978, 1979	IX, X, XIII, XIV
Dan Reeves	Denver/Atlanta	4	1986, 1987, 1989, 1998	XXI, XXII, XXIV, XXIII



BILL **BELICHICK** NEWS 8 NOTES

POSTSEASON COACHING MARK

Bill Belichick coached in his NFL-record 37th postseason game in the 2017 AFC Divisional Playoff against Tennessee, moving past Tom Landry and Don Shula for the most in NFL history. He has now coached in 44 postseason games.

MOST POSTSEASON GAMES AS A HEAD COACH

Head Coach	Team(s)	Games
Bill Belichick	Cleveland/New England	
Tom Landry	Dallas	
Don Shula	Baltimore/Miami	
Andy Reid	Philadelphia/Kansas City	
Chuck Noll	Pittsburgh	
Mike Holmgren	Green Bay/Seattle	
Joe Gibbs	Washington	

13 CONFERENCE CHAMPIONSHIP GAME APPEARANCES

Coach Belichick reached his 13th conference championship game as a head coach in 2018, extending his record for the most since the 1970 merger.

MOST CONFERENCE CHAMPIONSHIP GAMES AS A HEAD COACH

Head Coach	Conference Championship Games
Bill Belichick	
Tom Landry	
Andy Reid	9
	7
Chuck Noll	7
John Madden	6
Bill Cowher	6

MOST POSTSEASON WINS

Coach Belichick earned his NFL-record 21st postseason victory after the Patriots defeated the Indianapolis Colts in the 2014 AFC Championship Game. He now has 31 career postseason victories.

MOST PLAYOFF WINS BY AN NFL HEAD COACH

COACH	TEAM(s)	WINS
Bill Belichick	CLE/NE	31
Tom Landry	Dallas	20
Andy Reid	KC/PHIL	19
Don Shula	BLT/MIA	19
Joe Gibbs	Washington	17
Chuck Noll	Pittsburgh	16

BEST NFL POSTSEASON WIN PERCENTAGE (MINIMUM 10 GAMES)

HEAD COACH	TEAM	W	L	PCT.
Vince Lombardi	GB/WAS	9	1	.900
Tom Flores	Oakland	8	3	.727
Bill Walsh	San Francisco	10	4	.714
Joe Gibbs	Washington	17	7	.708
Bill Belichick	CLE/NE	31	13	.705
Sean McVay	L.A. Rams	7	3	.700
Jimmy Johnson	DAL/MIA	9	4	.6

POSTSEASON BERTHS

Bill Belichick has led his teams to 19 postseason berths, tied for first all-time among NFL head coaches.

NFL HEAD COACHES WITH THE MOST POSTSEASON BERTHS

Head Coach	Postseason Appearances		
Bill Belichick			
Don Shula			
Tom Landry			
Andy Reid			

DIVISION TITLES RECORD

Coach Belichick 17 division titles are the most by a head coach in NFL history. Don Shula and Tom Landry are second with 13 titles.

MOST CONSECUTIVE DIVISION TITLES

Coach Belichick is the first NFL coach to lead his team to 11 consecutive division titles, after claiming the AFC East crown in 2019. Andy Reid (2016-21), Paul Brown (1950-55), Tom Landry (1966-71), Bud Grant (1973-78) and Chuck Noll (1974-79) led their teams to six straight titles.

NFL COACHES WITH THE MOST CONSECUTIVE DIVISION TITLES

Head Coach	Team	Consec. Div. Titles
Bill Belichick	New England	11 (2009-19)
Andy Reid	Kansas City	
Paul Brown	Cleveland	
Tom Landry	Dallas	
Bud Grant	Minnesota	
Chuck Noll	Pittsburgh	

CAREER MILESTONE

Coach Belichick is the fourth NFL head coach to reach 250 career regular season victories. His 290 regular season wins are third-most all-time.

MOST REGULAR SEASON WINS, NFL HEAD COACHES

Head Coach	Team(s)	W	L	Τ
Don Shula	BLT/MIA	328	156	6
George Halas	Chicago	318	148	31
Bill Belichick	CLE/NE	290	143	0
Tom Landry	Dallas	250	162	6
Andy Reid	PH/KC	233	135	1
Curly Lambeau	GB/CHI/WAS	226	132	22

CLIMBING THE WINS LADDER

Belichick has 254 career regular season wins with the Patriots and moved past Tom Landry (250) for the third-most regular season wins with one team among head coaches.

NFL HEAD COACHES WITH THE MOST					
REGULAR SEASON WINS WITH ONE TEAM					
Coach	Team	W	L	T	
George Halas	Chicago	318	148	31	
Don Shula	Miami	257	133	2	
Bill Belichick	New England	254	99	0	
Tom Landry	Dallas	250	162	6	
Curly Lambeau	Green Bay	209	104	21	

BILL BELICHICK NEWS 8 NOTES

PATRIOTS RENAISSANCE

Once head coach Bill Belichick implemented his coaching design on the Patriots, his approach has given him the best record of any NFL head coach since 2001 (including the postseason).

NFL COACHES RECORDS SINCE 2001 (MINIMUM 60 GAMES)

		-,			
Team(s)	W	L	T	Pct.	
New England	279	100	0	.736	
TB/IND	101	41	0	.711	
San Francisco	49	22	1	.688	
L.A. Rams	62	29	0	.681	
Pittsburgh	70	35	1	.665	
	Team(s) New England TB/IND San Francisco L.A. Rams	Team(s)WNew England279TB/IND101San Francisco49L.A. Rams62	Team(s) W L New England 279 100 TB/IND 101 41 San Francisco 49 22 L.A. Rams 62 29	Team(s) W L T New England 279 100 0 TB/IND 101 41 0 San Francisco 49 22 1 L.A. Rams 62 29 0	Team(s) W L T Pct. New England 279 100 0 .736 TB/IND 101 41 0 .711 San Francisco 49 22 1 .688 L.A. Rams 62 29 0 .681

3X COACH OF THE YEAR

The Associated Press named Bill Belichick the NFL's Coach of the Year in 2003, 2007 and 2010. He joined Don Shula (four-time winner) and Chuck Knox as the only three-time winners.

ABOVE THE CENTURY MARK

Bill Belichick has an overall record of 321-156, 165 games above the .500 mark. Belichick, Don Shula and George Halas are the only coaches with 100 more wins than losses.

COACHES WITH 100 OR MORE WINS THAN LOSSES

Head Coach	Team(s)	W	L	Τ	Wins above .500
Don Shula	BLT/MIA	347	173	6	174
George Halas	Chicago	324	151	31	173
Bill Belichick	CLE/NE	321	156	0	165

500+ FOR 3 STRAIGHT YEARS

Coach Belichick became the first head coach in NFL history to lead his team to three straight 500-point seasons (2010-12) and four overall (2007-589, 2010-518, 2011-513 and 2012-557). St. Louis was the only other team to have done it three times (1999-526, 2000-540, 2001-503).

BILL BELICHICK'S 500-POINT SEASONS

Season	Points Scored
2007	
2010	
2011	513
2012	

TWO DECADES WITH THE PATRIOTS

The 2022 season is Bill Belichick's 23rd year as head coach of the New England Patriots. He is one of seven to coach one team for at least 20 years.

20 YEAR HEAD COACHES WITH ONE TEAM

Head Coach	Years with Team
George Halas	40 with Chicago
Curly Lambeau	
Tom Landry	29 with Dallas
Don Shula	
Bill Belichick	
Chuck Noll	
Steve Owen	

BETTER THAN AVERAGE

Coach Belichick led the Patriots to 19 straight seasons with a winning record (2001-19), second all-time behind Tom Landry, whose Dallas Cowboys accomplished the feat 20 straight seasons.

MOST CONSECUTIVE SEASONS WITH A WINNING RECORD

Team	Years
Dallas	
New England	
Green Bay	14 – 1934-47
Green Bay	12 – 1921-32
Chicago	10 – 1933-42
Oakland	10 – 1969-78
	Dallas New England Green Bay Green Bay Chicago

DOUBLE-DIGIT WINS

Coach Belichick led New England to 17 consecutive seasons with at least 10 wins, an NFL record.

MOST CONSECUTIVE 10-WIN SEASONS

Team	Years	Consec. Seasons w/10+ Wins
New England	2003-19	
San Francisco	1993-98	
Indianapolis	2002-10	9
Dallas	1975-81	7
Kansas City	2015-21	7

DIVISIONAL SUCCESS

HIGHEST WIN PCT. VS. DIVISION OPPONENTS (SINCE 1970 - MINIMUM 60 GAMES)

Head Coach	Team(s)	W	L	T	Win Pct.
George Allen	LAR/WAS	42	18	2	.700
Mike Tomlin	Pittsburgh	61	27	1	.691
Bud Grant	Minnesota	69	31	1	.688
Tom Landry	Dallas	101	46	0	.687
Bill Belichick	CLE/NE	114	54	0	.679

MOST WINS VS. DIVISION OPPONENTS SINCE 1970

Head Coach	Team(s)	Wins vs. Div. Opponents
Don Shula	Miami	
Bill Belichick	CLE/NE	114
Tom Landry	Dallas	
Dan Reeves	DEN/NYG/	ATL95
Marty Schottenheimer	CLE/KC/SE)/WAS95

BILL BELICHICK SECURES 21ST WINNING SEASON AS A HEAD COACH;

Bill Belichick secured his 21st winning season as a head coach in 2021, including his 20th winning season as the head coach of the Patriots.

Head coach	Winning Seasons
George Halas	34
Don Shula	27
Curly Lambeau	27
Bill Belichick	21
Tom Landry	20

PATRIOTS OFFENSIVE NOTES



A DEEP THREAT

• WR Nelson Agholor finished second in the NFL in 2020 by averaging a career-high 18.7 yards per reception.

2020 NFL YARDS PER RECEPTION LEADERS (MINIMUM 30 RECEPTIONS)

Player	Team	Rec.	Yds.	Avg.	
1. M. Valdes-Scantling	Green Bay	33	690	20.9	
2. Nelson Agholor	Las Vegas	48	896	18.7	
3. DJ Moore	Carolina	66	1,193	18.1	
4. Gabriel Davis	Buffalo	35	599	17.1	
5. Breshad Perriman	N.Y. Jets	30	505	16.8	



WR KENDRICK BOURNE COMPLETES FIRST NFL PASS FOR A TOUCHDOWN

 WR Kendrick Bourne completed his first NFL pass attempt for a 25yard touchdown pass to WR Nelson Agholor in the first quarter vs. New York Jets on Oct. 24, 2021, giving him a perfect passer rating of 158.3.

BOURNE 10-YARD RUNS

 Prior to the 2021 season, Bourne ever had a rushing attempt in his NFL career. He had six 10-yard runs in 2021, including a 16-yard run on his first ever rushing attempt at the New York Jets on Sept. 19. He had three 10-yard runs vs. Cleveland on Nov. 14, 2021 with a 15-yard run in the first quarter, an 11-yard run in the second quarter and a 17yard run in the third quarter.

BOURNE FINISHES WITH 43 YARDS RUSHING

 Bourne finished the game against Cleveland (11/14) with 43 yards rushing on three carries. His 43 yards rushing are the fifth-best rushing total by a Patriots wide receiver in a game.

MOST RUSHING YARDS BY A PATRIOTS WIDE RECEIVER IN A GAME

Date	Player	Yards	Орр.
12/23/2018	Cordarrelle Patterson	66	Buffalo
11/04/2018	Cordarrelle Patterson	61	Green Bay
10/03/1976	Darryl Stingley	48	vs. Oakland
11/18/2012	Julian Edelman	47	vs. Indianapolis
11/14/2021	Kendrick Bourne	43	vs. Cleveland
10/29/2019	Cordarrelle Patterson	38	vs. Buffalo

BOURNE HAS CAREER-HIGH IN RECEIVING YARDS

 Bourne caught 4 passes for a career-high 98 yards against Cleveland (11/14). His previous best was 96 yards vs. New Orleans on Sept. 26, 2021.

BOURNE HAS SECOND CAREER TWO-TD GAME

Bourne scored on a 4-yard touchdown pass in the first quarter and a 41-yard touchdown pass in the third quarter vs. Tennessee (11/28/21). It is his second career two-touchdown game. He had two touchdowns at New Orleans on Dec. 8, 2019 when he played for San Francisco.

BOURNE TIES HIS CAREER HIGH FOR RECEIVING TOUCH-DOWNS IN A SEASON

 Bourne increased his 2021 totals to five receiving touchdowns with his two against Tennessee (11/28) to match his career high. He had five receiving touchdowns in 2019 with San Francisco.

BOURNE SETS SINGLE-SEASON HIGH IN RECEPTIONS AND YARDS

Bourne set a single-season high with 800 receiving yards and 55 receptions in 2021. His previous high was 667 yards on 47 receptions in 2020 with San Francisco.



BACK TO NEW ENGLAND

 When the Patriots acquired OL Trent Brown in 2021 via trade for the second time, he became the fourth NFL player since 1980 to be traded to the same team multiple times.

PLAYERS TRADED MULTIPLE TIMES TO SAME TEAM (SINCE 1980)

(SINCE 1980)					
PLAYER	TEAM	TRADE #1	TRADE #2		
Walter White	Arizona	1980	1980		
Mark Hermann	Indianapolis	1983	1988		
Jerome Harrison	Philadelphia	2010	2011		
Trent Brown	New England	2018	2021		
			-		



WHAT TO LOOK FOR IN 2022

- RB Damien Harris enters the 2022 season with 17 rushing touchdowns and needs three more to become the 14th Patriots player to reach 20 career rushing touchdowns and six to move into the Top-10 in team history.
- Harris has 1,632 career rushing yards and needs 1,286 rushing yard to move into the all-time Top-10 in team history.



- Harris had a team-leading 15 rushing touchdowns in 2021 and looks to become the fourth Patriots player to have consecutive seasons with 10 or more touchdowns, joining Curtis Martin (14 in 1995 and 14 in 1996), Corey Dillon (12 in 2004, 12 in 2005 and 13 in 2006) and BenJarvus Green-Ellis (13 in 2010 and 11 in 2011)
- Harris had 15 rushing touchdowns in 2022 and will look to set the team record for most rushing touchdowns in consecutive seasons set by Curtis Martin with 28 (14-1995 and 14-1996).
- Harris enters the 2022 season with eight career 100-yard rushing games and needs two more to become the fifth New England running back to reach at least 10 career 100-yard rushing games, joining Jim Nance (17), Curtis Martin (14), Corey Dillon (11) and Sam Cunningham (11).

BACK-TO-BACK RUSHING AVERAGE

 Prior to the 2021 season Damien Harris averaged 5.04 yards per carry in 2020 and 4.6 yards per carry in 2021 for a two-year total of 4.8 yards per carry. That total matches Craig James' mark of 4.8 from 1984-1985 for the best back-to-back average in team history.

BETTER THAN AVERAGE

Harris averaged 5.04-yards per carry (137 rushing attempts for 691 yards) in 2020. Four other Patriots have finished with at least a 5.0-yard average (minimum 100 attempts) in a single season. Harris finished 2020 with the fourth-highest single-season rushing average in team history.

HIGHEST RUSH AVERAGE IN A SEASON/PATRIOTS HISTORY (MINIMUM 100 ATTEMPTS)

Player	Season	Attempts	Yards	Average
Don Calhoun	1976	129	721	5.59
Mosi Tatupu	1983	106	578	5.45
LeGarrette Blount	2013	153	772	5.05
Damien Harris	2020	137	691	5.04
Carl Garrett	1969	137	691	5.04

HARRIS SETS CAREER HIGH

Harris had 929 yards rushing with 15 TDs in 2021, moving past the 641 yards and 5 TDs he had in 2020. He tied for second in the NFL with the 15 touchdowns in 2021.

HARRIS SCORES ON A CAREER-LONG TOUCHDOWN RUN

 Harris scored on a career-long 64-yard touchdown run in the first quarter at Buffalo (12/6/21). Harris's previous long was a 41-yard run on Oct. 5, 2020 at Kansas City. It is the longest run and longest touchdown run by the Patriots in the regular season since a 70-yard touchdown run by Curtis Martin on Sept. 21, 1997 vs. Chicago. LeGarrette Blount had a 73yard touchdown run vs. Indianapolis on Jan. 11, 2014 in an AFC Divisional Playoff Game.

FOURTH-HIGHEST RUSHING AVERAGE IN A SINGLE GAME

• Harris finished with 111 yards on 10 carries for an 11.1-yard average at Buffalo (12/6/21). Harris' 11.1 average is the fourth-highest among all Patriots running backs in a single game with at least 10 rushing attempts.

HARRIS REACHES DOUBLE-DIGIT RUSHING TOUCHDOWNS

Harris had 15 rushing touchdowns in 2021 to become the 12th New England player to reach double-digit rushing touchdowns in a season. He joined LeGarrette Blount, Curtis Martin, Corey Dillon, BenJarvus Green-Ellis, Steve Grogan, Cam Newton, Stevan Ridley, Antowain Smith, Horace Ivory, Jim Nance and Tony Collins. This was the first time a Patriots running back reached double-digit rushing touchdowns since LaGarrette Blount with 18 in 2016.

MOST RUSHING TDS/SEASON IN PATRIOTS HISTORY

TDs	Player, Year
18	LeGarrette Blount , 2016
15	Damien Harris, 2021
14	Curtis Martin, 1996
14	Curtis Martin, 1995

MOST RUSHING TDS IN 2021

Player	Tds
Jonathan Taylor	
Damien Harris	15
James Conner	15



BACK-TO-BACK RUSHING AVERAGE

Hunter Henry set a single season career-high mark with 9 receiving touchdowns in 2021. He tied for the NFL lead among tight ends.

MOST RECEIVING TOUCHDOWNS BY TIGHT ENDS IN

2021			
Player	TeamReceiving TDs		
Hunter Henry	New England	9	
Mark Andrews	Baltimore	9	
Travis Kelce	Kansas City	9	
Dawson Knox	Buffalo	9	



WHAT TO LOOK FOR IN 2022

- QB Mac Jones finished his rookie season in 2021 with 3,801 passing yards and needs 105 passing yards to move past Ed "Butch" Songin (3,905 into 10th place in New England's all-time passing list.
- Jones enters the 2022 season with the highest completion percentage in team history at 67.6.
- Jones needs eight games with a passer rating of 100-or-higher to become the fifth quarterback all-time to have 15 such games in his first two seasons, joining Russell Wilson (17), Dak Prescott (16), Justin Herbert (15), and Dan Marino (15). Jones had seven games with a passer rating of 100-or-higher as a rookie in 2021.
- Jones also needs 348 completions to become the third quarterback with at least 700 completions in his first two career seasons all-time, joining Justin Herbert (839 completions) and Kyler Murray (724). Jones has 352 career completions.

PATRIOTS OFFENSIVE NOTES

JONES BECOMES 12TH ROOKIE QUARTERBACK TO LEAD TEAM TO WINNING RECORD

 Jones is the 12th rookie quarterback to lead his team to a winning record and the eighth to lead his team to 10 or more wins during his rookie season.

MOST WINS BY A ROOKIE QUARTERBACK (SINCE 1970)

PLAYER	YEAR	WINS
Dak Prescott	2016	13
Ben Roethlisberger	2004	13
Andrew Luck	2012	11
Russell Wilson	2012	11
Matt Ryan	2008	11
Joe Flacco	2008	11
Mac Jones	2021	10
Kyle Orton	2005	10
Robert Griffin III	2012	9
Andy Dalton	2011	9
Chris Chandler	1988	9
Joe Ferguson	1973	9

JONES HAS MOST WINS BY A PATRIOTS ROOKIE QB

 Jones' 10 wins are the most in a season by a Patriots rookie quarterback, surpassing the six wins by Jim Plunkett in 1971 and the five by Drew Bledsoe in 1993. Jones notched 10 wins while the rest of the 2021 rookie quarterback class won a combined 10 games.

JONES FINISHED ROOKIE NFL SEASON LEADING ROOKIE QBS IN PASSING YARDS

 Jones led all rookie quarterbacks with 3,801 passing yards in 2021, the fifth-highest total by a rookie quarterback

MOST PASSING YARDS BY ROOKIE QUARTERBACKS IN 2021

Player	Passing Yards
Mac Jones	
Trevor Lawrence	
Davis Mills	2,664

MOST PASSING YARDS IN A SEASON BY A ROOKIE QB

Passing Yds	Player – Team	Year
4,374	Andrew Luck – Indianapolis	2012
4,336	Justin Herbert – LA Chargers	2020
4,051	Cam Newton – Carolina	2011
4,042	Jameis Winston – Tampa Bay	2015
3,801	Mac Jones – New England	2021
3,782	Carson Wentz – Philadelphia	2016
3,739	Peyton Manning – Indianapolis	1998
3,725	Baker Mayfield – Cleveland	2018
3,722	Kyler Murray – Arizona	2019
3,667	Dak Prescott – Dallas	2016
3,641	Trevor Lawrence - Jacksonville	2021

JONES FINISHES SEASON WITH 22 TOUCHDOWNS

 Jones finished with 22 touchdowns, the eighth-highest ever for a rookie quarterback.

MOST TOUCHDOWNS BY ROOKIE QUARTERBACKS IN 2021

Player	IDS
Mac Jones	22
Davis Mills	16
Trevor Lawrence	12

MOST PASSING TOUCHDOWNS BY A ROOKIE QB IN NFL HISTORY

Player (Team)	Tds	Year	
Justin Herbert (Chargers)	31	2020	
Baker Mayfield (Browns)	27	2018	
Peyton Manning (Colts)	26	1988	
Russell Wilson (Seahawks)	26	2012	
Daniel Jones (Giants)	24	2019	
Dak Prescott (Cowboys)	23	2016	
Andrew Luck (Colts)	23	2012	
Mac Jones (Patriots)	22	2021	
Jameis Winston (Buccaneers)	22	2015	

PASS COMPLETIONS AMONG ROOKIE QUARTERBACK

Jones completed 352 passes in 2021, the fifth-best for a rookie quarterback.

MOST COMPLETIONS IN A SEASON BY A ROOKIE QUAR-TERBACK

Player	Completions
Justin Herbert (Chargers in 2020)	
Carson Wentz (Eagles in 2016)	
Trevor Lawrence (Jaguars in 2021)	359
Sam Bradford (Rams in 2010)	
Mac Jones (Patriots in 2021)	352
Kyler Murray (Cardinals in 2019)	
Derek Carr (Raiders in 2014)	

JONES RECORDS SECOND BEST COMPLETION PERCENTAGE FOR A ROOKIE IN THE NFL

Jones' completion percentage of 67.6 in 2021 was the second-best for a rookie quarterback. The best completion percentage for a season by a rookie quarterback belongs to Dak Prescott at 67.7 percent in 2016. It was also second best in team history to the Tom Brady (68.7 in 2007).

HIGHEST PASS COMPLETION PERCENTAGE BY A ROOKIE QB Comp. Pct Player, Team, Year

	Comp. Pct	Player,	ieam,	rear
67.7	Dak Prescott, Da	llas 2016		
67.6	Mac Jones, New	England 2	021	
66.6	Justin Herbert LA	A Chargers 2	2020	
66.4	Ben Roethlisberg	ger Pittsburg	Jh 200	4

JONES WINS FIRST SIX ROAD GAMES

Jones won his first six road games, joining Dak Prescott (6 in 2016) and Ben Roethlisberger (6 in 2004) as the only rookie quarterbacks to win each of their first six road games in league annals.

JONES IS FOURTH ROOKIE QB TO LEAD HIS TEAM TO A 7-GAME WINNING STREAK OR MORE

 Jones helped lead the Patriots to seven straight wins. He is the fourth rookie quarterback in the Super Bowl era to lead his team to win at least seven consecutive games.

ROOKIE QBS TO WIN 6+ CONSECUTIVE GAMES / SB ERA

PLAYER	YEAR	WINNING STREAK
Ben Roethlisberger (Pittsburgh)	2004	13
Dak Prescott (Dallas)	2016	11
Kyle Orton (Chicago)	2005	8
Mac Jones (New England)	2021	7
Mike Kruczek (Pittsburgh)	1976	6
Vince Young (Tennessee)	2006	6
Robert Griffin III (Washington)	2012	6

PATRIOTS OFFENSIVE NOTES

HIGH COMPLETION PCT.

 Jones made his first NFL start in the season-opener vs. Miami on Sept. 12 and completed 29-of-39 passes for 281 yards with one touchdown for a completion percentage of 74.4. That is the fourth-highest completion percentage by a rookie in Week 1 since 1970 (min. 10 attempts).

	5,	•			
Date	Player	Att.	Comp.	PCT.	
09/08/2019	Gardner Minshew (Jacksonville)	25	22	.880	
09/13/2015	Marcus Mariota (Tennessee)	15	13	.867	
09/10/2018	Sam Darnold (New York Jets)	21	16	.762	
09/12/2021	Mac Jones (New England)	39	29	.744	
09/05/1993	Rick Mirer (Seattle)	27	20	.741	

JONES - FIRST NFL QB WITH 70-PLUS COMPLETION PER-CENTAGE IN FIRST TWO GAMES

 Jones followed a 74.4 completion percentage in the opener against Miami by completing 73.3 percent of his passes (22-of-30 passes) for 186 yards at the N.Y. Jets (9/19). He is the first quarterback with a 70-plus completion percentage in each of his first two games (min. 10 attempts in each game). He has now completed over 70 percent of his passes in nine of his first 16 NFL games. He tied Dak Prescott for the most such games by a rookie quarterback in a season.

JONES COMPLETES 19 CONSECUTIVE PASSES TO TIE TEAM MARK

 Jones completed 19 straight passes during a stretch from the second quarter to the fourth quarter vs. Tampa Bay on Oct. 3, tied for the longest streak in team history. Tom Brady had a streak of 19 consecutive completions in Week 1 of the 2015 season vs. Pittsburgh. The streak of 19 consecutive completions is the most by a rookie in at least the last 40 years.

JONES BECOMES 13TH ROOKIE QUARTERBACK TO REACH 300 COMPLETIONS

 Jones became the 13th rookie quarterback to reach 300 completions in a season and finished with 352 completions

JONES TIES RECORD FOR MOST COMPLETIONS BY A ROOK-IE IN FIRST FIVE STARTS

• Jones tied Joe Burrow (135 completions in 2020) for the most completions by a rookie quarterback in his first five starts in NFL history.

ROOKIE QUARTERBACKS WITH THE MOST COMPLE-TIONS IN THEIR FIRST FIVE STARTS

Team	Season	Completions
New England	2021	135
Cincinnati	2020	135
Arizona	2019	126
L.A. Chargers	2020	124
	New England Cincinnati Arizona	New England2021Cincinnati2020Arizona2019

JONES FINISHES WITH AN 80 PERCENT PASS COMPLETION FOR SECOND STRAIGHT WEEK

 Jones completed 22-of-26 passes for an .846 pass completion percentage at Atlanta (11/18/21). It is tied for the fourth-best in team history. Jones was 19-of-23 for an .826 completion percentage vs. Cleveland on Nov. 14, the sixth-highest in team history. Jones is the first rookie quarterback in NFL history and the first New England player to ever complete at least 80 percent of his passes in back-to-back games (min. 20 attempts). The NFL record for most 80 percent completion games (min. 20 attempts) in a season is four by Drew Brees in 2018 and Kirk Cousins in 2019.

3-TOUCHDOWN PERFORMANCE

Jones had his first career three-touchdown performance against Cleveland on Nov. 14 and also had three touchdowns vs. Jacksonville (01/02). He had seven games in 2021 with at least two touchdowns. The NFL record for most games with at least two touchdown passes by a rookie quarterback is Justin Herbert of the Los Angeles Chargers with 10 games in 2020.

JONES BECOMES 15TH ROOKIE QUARTERBACK TO REACH 3,000 PASSING YARDS AND 20 TDS

Jones is the 15th rookie quarterback to reach 3,000 passing yards and 20 touchdown passes and now has 3,801 passing yards with 22 touchdowns .

OFFENSIVE ROOKIE OF THE MONTH

Jones was named Offensive Rookie of the Month for November by the National Football League. Jones is the first Patriots rookie to receive a rookie of the month honor since DL Chandler Jones in September of the 2012 season. Jones led the Patriots to a perfect record in November, completing 76-of-99 passes for 854 yards and seven touchdown passes. He completed 76.8 percent of his passes and had a quarterback rating of 117.2.



WHAT TO LOOK FOR IN 2022

- Meyers has scored on three two-point plays and needs one more twopoint score to tie Julian Edelman and Gino Cappelletti with four for the most in team history.
- WR Jakobi Meyers (168 receptions for 1,954 yards) has the most career receptions and receiving yards by any undrafted Patriots receiver that began his career with the team. His 59 receptions for 729 yards in 2020 were also the most in a single season by a rookie free agent that was originally signed by the team. He surpassed that number with 83 receptions and 866 receiving yards in 2021 for the best statistical receiving season for an undrafted Patriots receiver.

A SPECIAL BIRTHDAY PERFORMANCE

Meyers set career highs on his 24th birthday (11/09/20) with 12 receptions for 169 yards in a win over the New York Jets. The 12 receptions were the most by a Patriot since Julian Edelman caught 13 passes at Miami on Dec. 15, 2013.

MEYERS MAKES HIS MARK

Meyers has the most receptions and receiving yards of any undrafted player who signed with the Patriots as an undrafted free agent.

MOST RECEPTIONS & YARDS BY AN UNDRAFTED PATRIOT

(SINCE 1970)					
Player Seasons Rec. Yds Avg.					TDs
Jakobi Meyers	2019-21	168	1,954	11.6	2
Brandon Bolden	2012-17, 19	56	484	8.6	3
Will Moore	1995-96	46	539	11.7	1
Ray Crittenden	1993-94	44	672	15.3	4
Kenbrell Thompkins	2013-14	38	519	13.7	4



MOST RECEPTIONS & YARDS BY AN UNDRAFTED PATRIOT (SINGLE SEASON SINCE 1970)

(••••						
Player	Season	Rec.	Yds	Avg.	TDs	
Jakobi Meyers	2021	83	866	10.4	2	
Jakobi Meyers	2020	59	729	12.4	0	
Will Moore	1995	43	502	11.7	1	
Kenbrell Thompkins	2013	32	466	14.6	4	
Ray Crittenden	1994	28	379	13.5	3	
Jakobi Meyers	2019	26	359	13.8	0	

MEYERS JOINS ELITE CLUB

 Meyers, who threw touchdown passes in Weeks 10 and 17 in 2020, became the fourth wide receiver with two touchdown passes in a single season in the Super Bowl era, joining Rod Gardner (2003), Antwaan Randle El (2010) and Odell Beckham Jr. (2018).

MEYERS COMPLETES TWO PASSES IN ONE GAME

Meyers completed two passes vs. Tampa Bay on Oct. 3, 2021. He caught a backwards pass from QB Mac Jones and then threw across the field to RB Brandon Bolden, who managed a 15-yard gain in the second quarter. He completed a 30-yard pass to WR Nelson Agholor in the fourth quarter on a flea flicker. The only other wide receiver to complete two passes in single game for New England was Julian Edelman vs. Denver on Oct. 18, 2020. The only other non-quarterbacks to complete two passes in a game for New England were running backs – Dick Christy on Nov. 18, 1960 vs. Dallas Texans and Andy Johnson on Sept. 6, 1981 vs. Baltimore Colts.

PERFECT PASSER RATING

 Meyers has completed 4-of-4 passes for 88 yards with two touchdown passes for a perfect 158.3 passer rating in his career.

MEYERS PASSES = REGULAR SEASON

- Nov. 15, 2020 vs. Baltimore 1-for-1 for a 24-yard touchdown to RB Rex Burkhead (second quarter)
- Jan. 3, 2021 vs. N.Y. Jets 1-for-1 for a 19-yard touchdown to QB Cam Newton (third quarter)
- Oct. 3, 2021 vs. Tampa Bay 2-for-2 for 45 yards (15 yards to RB Brandon Bolden (second quarter) and 30-yards to WR Nelson Agholor (fourth quarter).

POSITIONAL SWITCH AND A CHANCE MEETING

Meyers and Cam Newton were teammates in 2020, but the wide receiver and former quarterback looked up to Newton and had a chance meeting with him while at an impressionable age. "When I was younger in high school, I made [Newton's] 7-on-7 team – his all-star team – and we traveled to Florida to play in a league," Meyers said. "We ended up losing, but it was still a great experience. It was a good experience to meet Cam when I was very young. A lot of guys where I come from look up to him, so that was definitely a once-in-a lifetime opportunity for me."

MEYERS SCORES FIRST NFL RECEIVING TOUCHDOWN

 Meyers has thrown for two touchdown passes but scored his first NFL receiving touchdown on an 11-yard pass from QB Brian Hoyer in the fourth quarter against Cleveland (11/14/21).

MEYERS USING HIS ARM

 Meyers threw two touchdown passes in 2020. He completed a 24-yard touchdown pass to RB Rex Burkhead vs. Baltimore (11/15) and a 19-yard touchdown pass to QB Cam Newton vs. N.Y. Jets (1/3). Overall, Patriots wide receivers completed four passes in 2020. WR Julian Edelman also completed two passes. The four pass completions by wide receivers are the most in team history. They had three in 2021.

MULTIPLE TDS FROM JAKOBI

Meyers (two touchdown passes) became the third Patriots wide receiver to throw a touchdown pass under head coach Bill Belichick. David Patten threw a 60-yard touchdown pass on Oct. 21, 2001, at Indianapolis and WR Julian Edelman threw a 15-yard touchdown pass to WR Phillip Dorsett at Philadelphia on Nov. 17, 2019. Kendrick Bourne became the fourth to do so with a 25-yard touchdown pass to WR Nelson Agholor vs. N.Y. Jets on Oct. 24, 2021.



PATRIOTS DEFENSIVE NOTES



NEWLY ENSHRINED PRO FOOTBALL HALL OF FAMER RICH-ARD SEYMOUR SEES GREATNESS AHEAD FOR CHRISTIAN BARMORE

- For a defensive lineman, if Richard Seymour's is in your corner, there are few better compliments or endorsements.
- "I think he has a ton of ability, natural ability, and he plays hard," Seymour told the Herald recently. "I think he's going to be a problem for (opposing teams) for a long time to come. Hopefully he stays healthy and continues on the path he's on. I think he has a really bright future."

SECOND-MOST QUARTERBACK PRESSURES

 Barmore posted the second-most quarterback pressures for a first-year defensive tackle since 2006, according to Pro Football Focus. His 48 pressures were two more than Aaron Donald had during his rookie season.



2021 ACCOMPLISHMENTS

 LB Ja'Whaun Bentley set single-season career-highs with 91 tackles and 1½ sacks in 2020. He surpassed that total with 108 total tackles in 2021.



Ja'Whaun and his family were homeless starting his freshman year of high school, living with one set of grandparents, then the other, then an aunt. Ja'Whaun and his brother slept on couches and floors at times over the course of several years. Once Ja'Whaun entered the NFL, he was able to secure permanent housing for his family.



WHAT TO LOOK FOR IN 2022

LB Matthew Judon led the team with a career-high 12 1/2 sacks in 2021 and can become the fourth Patriots player with back-to-back 10-plus sack totals, joining Garin Veris (10 in 1985 and 11 in 1986), Andre Tippett (18 1/2 in 1984 and 16 1/2 in 1985) and Tony McGee (12 in 1977, 11 1/2 in 1978 and 10 1/2 in 1979). Judon can join Tippett (3), McGee (3), Veris (2) and Jones (2) as the only Patriots to register more than one double-digit sack total.

JUDON HITS THE QB

Judon is one of five NFL players with at least 90 quarterback hits since 2018

MOST QUARTERBACK HITS SINCE 2018			
Player	Team	QB Hits	
T.J. Watt	Pittsburgh	137	
Aaron Donald	LA Rams	118	
Matthew Judon	Patriots		
Myles Garrett	Cleveland		
Chris Jones	Kansas City		

REPRESENTING FAMILY

- Judon wore jersey #99 during his five seasons with the Baltimore Ravens but chose jersey #9 upon joining New England in 2021.
- Said Judon, "I'm one of 10 children, so I got nine siblings. Every time I go out there, I represent them. I like nine. That's one of the reasons I rock it. Ninety-nine was taken, so I chose to use the new rule and getting on it."

JUDON HAS EIGHTH TWO-SACK GAME; SECOND OF THE 2021 SEASON

Judon had two sacks in a three-play sequence in the second quarter at Houston (10/10/21). It is the 8th time in his career that he has had a multi-sack game and second time in 2021. He had 2 ½ sacks vs. New Orleans on Sept. 26. His career-best is 3 sacks vs. Oakland on Nov. 25, 2018, when he played for Baltimore.

JUDON SETS TEAM RECORD FOR MOST SACKS IN FIRST FIVE GAMES

Judon set a team record with 6 $\frac{1}{2}$ sacks through the first five games. The previous record was 5 $\frac{1}{2}$ sacks by Chandler Jones in 2015 and Andre Tippett in 1984.

JUDON SETS CAREER-HIGH BY REACHING DOUBLE-DIGIT SACKS

Judon reached double-digit sacks for the first time in his career after a 9-yard sack of QB Matt Ryan in the second quarter at Atlanta (11/18/21) pushed his season total to 10 ½ sacks. It is the 17th time that the Patriots have had a player reach 10 or more sacks in a season. Judon's previous best was 9 ½ in 2019 with Baltimore. He finished the year with 12 ½ sacks and is tied with Chandler Jones (2015) and Mike Vrabel (2007) for the most sacks in a season by a Patriots player under Bill Belichick.

.

PATRIOTS DEFENSIVE NOTES

PATRIOTS 10-PLUS SACK SEASONS

Sacks Player Year 12.0 Tony McGee 1977 10.0 Bobby Hamilton 1977 11.5 Tony McGee 1978 10.5 Tony McGee 1978 10.5 Tony McGee 1979 18.5 Andre Tippett 1984 16.5 Andre Tippett 1985 10.0 Garin Veris 1985 11.0 Garin Veris 1986 12.5 Andre Tippett 1987 11.0 Willie McGinest 1995 12.5 Mike Vrabel 2007 10.0 Tully Banta-Cain 2009 10.0 Mark Anderson 2011 10.0 Andre Carter 2011 10.0 Andre Carter 2013 12.5 Chandler Jones 2013 12.5 Chandler Jones 2015 12.5 Matthew Judon 2021		IC I LOS SACI	SLASONS
10.0 Bobby Hamilton 1977 11.5 Tony McGee 1978 10.5 Tony McGee 1979 18.5 Andre Tippett 1984 16.5 Andre Tippett 1985 10.0 Garin Veris 1985 11.0 Garin Veris 1986 12.5 Andre Tippett 1987 11.0 Willie McGinest 1995 12.5 Mike Vrabel 2007 10.0 Tully Banta-Cain 2009 10.0 Mark Anderson 2011 10.0 Andre Carter 2011 11.5 Chandler Jones 2013 12.5 Chandler Jones 2015	Sacks	Player	Year
11.5 Tony McGee 1978 10.5 Tony McGee 1979 18.5 Andre Tippett 1984 16.5 Andre Tippett 1985 10.0 Garin Veris 1985 11.0 Garin Veris 1986 12.5 Andre Tippett 1987 11.0 Willie McGinest 1995 12.5 Mike Vrabel 2007 10.0 Tully Banta-Cain 2009 10.0 Mark Anderson 2011 11.5 Chandler Jones 2013 12.5 Chandler Jones 2015	12.0	Tony McGee	1977
10.5 Tony McGee 1979 18.5 Andre Tippett 1984 16.5 Andre Tippett 1985 10.0 Garin Veris 1985 11.0 Garin Veris 1986 12.5 Andre Tippett 1987 11.0 Willie McGinest 1995 12.5 Mike Vrabel 2007 10.0 Tully Banta-Cain 2009 10.0 Mark Anderson 2011 10.0 Andre Carter 2011 11.5 Chandler Jones 2013 12.5 Chandler Jones 2015	10.0	Bobby Hamilton	1977
18.5 Andre Tippett 1984 16.5 Andre Tippett 1985 10.0 Garin Veris 1985 11.0 Garin Veris 1986 12.5 Andre Tippett 1987 11.0 Willie McGinest 1995 12.5 Mike Vrabel 2007 10.0 Tully Banta-Cain 2009 10.0 Mark Anderson 2011 10.0 Andre Carter 2011 11.5 Chandler Jones 2013 12.5 Chandler Jones 2015	11.5	Tony McGee	1978
16.5 Andre Tippett 1985 10.0 Garin Veris 1985 11.0 Garin Veris 1986 12.5 Andre Tippett 1987 11.0 Willie McGinest 1995 12.5 Mike Vrabel 2007 10.0 Tully Banta-Cain 2009 10.0 Mark Anderson 2011 10.0 Andre Carter 2011 11.5 Chandler Jones 2013 12.5 Chandler Jones 2015	10.5	Tony McGee	1979
10.0 Garin Veris 1985 11.0 Garin Veris 1986 12.5 Andre Tippett 1987 11.0 Willie McGinest 1995 12.5 Mike Vrabel 2007 10.0 Tully Banta-Cain 2009 10.0 Mark Anderson 2011 10.0 Andre Carter 2011 10.0 Andre Carter 2013 12.5 Chandler Jones 2013 12.5 Chandler Jones 2015	18.5	Andre Tippett	1984
11.0 Garin Veris 1986 12.5 Andre Tippett 1987 11.0 Willie McGinest 1995 12.5 Mike Vrabel 2007 10.0 Tully Banta-Cain 2009 10.0 Mark Anderson 2011 10.0 Andre Carter 2011 11.5 Chandler Jones 2013 12.5 Chandler Jones 2015	16.5	Andre Tippett	1985
12.5 Andre Tippett 1987 11.0 Willie McGinest 1995 12.5 Mike Vrabel 2007 10.0 Tully Banta-Cain 2009 10.0 Mark Anderson 2011 10.0 Andre Carter 2011 10.0 Andre Carter 2011 11.5 Chandler Jones 2013 12.5 Chandler Jones 2015	10.0	Garin Veris	1985
11.0 Willie McGinest 1995 12.5 Mike Vrabel 2007 10.0 Tully Banta-Cain 2009 10.0 Mark Anderson 2011 10.0 Andre Carter 2011 10.0 Andre Carter 2011 11.5 Chandler Jones 2013 12.5 Chandler Jones 2015	11.0	Garin Veris	1986
12.5 Mike Vrabel 2007 10.0 Tully Banta-Cain 2009 10.0 Mark Anderson 2011 10.0 Andre Carter 2011 10.0 Andre Carter 2011 11.5 Chandler Jones 2013 12.5 Chandler Jones 2015	12.5	Andre Tippett	1987
10.0 Tully Banta-Cain 2009 10.0 Mark Anderson 2011 10.0 Andre Carter 2011 11.5 Chandler Jones 2013 12.5 Chandler Jones 2015	11.0	Willie McGinest	1995
10.0Mark Anderson201110.0Andre Carter201111.5Chandler Jones201312.5Chandler Jones2015	12.5	Mike Vrabel	2007
10.0Andre Carter201111.5Chandler Jones201312.5Chandler Jones2015	10.0	Tully Banta-Cain	2009
11.5Chandler Jones201312.5Chandler Jones2015	10.0	Mark Anderson	2011
12.5 Chandler Jones 2015	10.0	Andre Carter	2011
	11.5	Chandler Jones	2013
12.5 Matthew Judon 2021	12.5	Chandler Jones	2015
	12.5	Matthew Judon	2021



WHAT TO LOOK FOR IN 2022

- Devin McCourty enters the 2022 season tied with Ty Law for the second-most Pro Bowl invitations as a Patriots defensive back with four. Only CB Mike Haynes (6) had more Pro Bowl nods as a Patriots defensive back.
- McCourty (31) became the third Patriots player to reach 30 interceptions with his pick at Atlanta on Nov. 18, 2021. He is third on the alltime interception, behind Ty Law (36) and Raymond Clayborn (36).
- McCourty has played in 188 career regular season games, the 10thmost games in New England history. If he plays in all 17 games in 2022 he will have played in the 5th-most games in New England history with 205.
- McCourty has 515 interception return yards in his regular season career and became the third Patriot with 500 return yards at the NY Jets (9/19 behind Ty Law (583) and Raymond Clayborn (555).
- McCourty tied Brett Favre and Gene Upshaw for the fourth-most postseason starts in NFL history with 24 after starting in the 2022 Wild Card game at Buffalo.

MOST POSTSEASON STARTS IN NFL HISTORY

Player	Team/s	Starts
Tom Brady	NE/TB	
Jerry Rice	SF/OAK/SEA	29
Peyton Manning	IND/DEN	27
Devin McCourty	. New England	
Brett Favre	GB/MIN	24
Gene Upshaw	Oakland	24
Joe Montana	SF/KC	23
Larry Cole	Dallas	23

 McCourty enters the 2022 season with 188 starts, third in team history to the 283 by Tom Brady and 212 by Bruce Armstrong. With 12 more starts, he will become the third Patriots player to start in 200 career games. Entering 2022, only 86 players in NFL history have 200 starts.

INCHING CLOSER

- Devin McCourty is fourth all-time in New England history with 37 total takeaways. He needs three total takeaways to join Raymond Clayborn (44), Fred Marion (42) and Ty Law (40) as the only players in team history with 40 total takeaways.
- McCourty tied for fourth in the NFL with five interceptions in 2019, his third career season with five-plus interceptions. That mark tied Marcus Peters and Earl Thomas for most seasons with five-plus interception seasons since 2010. Additionally, McCourty's 31 regular season interceptions since he entered the league in 2010 are tied for the second-most in the NFL over that span.

NFL INTERCEPTION LEADERS SINCE 2010			
Player	Team(s)	Interceptions	
Richard Sherman	SEA/SF/TB	37	
Devin McCourty	New England	31	
Reggie Nelson	CIN/OAK		
Marcus Peters	KC/LAR/BAL		
Earl Thomas III	SEA/BAL		
Joe Haden	CLE/PIT	29	
Harrison Smith	Minnesota		
Patrick Peterson	Arizona/Minnesota .		

MOST TAKEAWAYS IN PATRIOTS HISTORY

Player	Total Takeaways
Raymond Clayborn	
Fred Marion	
Ty Law	
Devin McCourty	
Roland James	
Mike Haynes	

THE MOST IMPORTANT ABILITY IS AVAILABILITY

McCourty has played in the most defensive snaps since he entered the NFL in 2010 with 11,446 defensive snaps. Malcolm Jenkins (New Orleans and Philadelphia) is second with 11,407 defensive snaps.

McCOUR-TD

McCourty has four career touchdowns following a return of a blocked field goal for a touchdown at L.A. Chargers (12/6/20) and his 43-yard interception return for a touchdown at Seattle (9/20/20). McCourty also had an 84-yard interception return for a touchdown at Buffalo in 2018 and a 104-yard kickoff return vs. N.Y. Jets in 2012.

IN GOOD COMPANY

McCourty earned Associated Press All-Pro Second Team honors at safety in 2013 and 2016. He also earned Second Team All-Pro Honors as a rookie in 2010 when he played cornerback. McCourty joined Pro Football Hall of Famers Rod Woodson and Ronnie Lott as the only NFL players to earn All-Pro honors at both safety and cornerback.



PATRIOTS DEFENSIVE NOTES



THE RISE OF THE GREEN GOBLIN

- DB Jalen Mills has embraced his nickname "The Green Goblin." The
 or igins of the nickname started out as a joke during his rookie season with Philadelphia when he dyed his hair green. Mills is not sure
 whether it was a coach or the media but the spiderman villain nickname was inspired and took off with the fans.
- Said Mills, "It just kind of came from my rookie year and then just throughout my years playing for the Eagles, my style of play. That's what I get it from. It's kind of something that I stuck with."

A NUMBER CHANGE WITH A STORY

Late in the Eagles' eventual Super Bowl-winning season, Jalen's Uncle Uhkoto lost his battle with cancer. The once-close relatives had long since drifted apart and fallen out of touch. As a result, only in the wake of Uhkoto's death did Jalen learn that his uncle – a man who otherwise shunned sports – could quote his nephew's NFL statistics chapter and verse: every pass breakup, every interception, every tackle, every game, Uhkoto was keeping track of Jalen. The discovery left him with a heavy heart.

"It kind of broke me down," Jalen revealed, "because we had grown apart. We were close at one point in time. It took that moment for me to realize, this is a man I looked up to as a younger kid, and now he was looking up to me, keeping up with sports that he didn't even care about. So, I wanted to honor him in my own quiet way."

In 2021, Mills would get that opportunity. After signing his free-agent contract with New England this past spring, Jalen learned that the NFL would relax its jersey number restrictions, allowing certain positions beyond kicker, punter, and quarterback to wear single-digits on their uniforms.

Mills, who wore 31 and 21 at times as an Eagle, chose No. 2 here in New England. You see, almost no one ever called Uhkoto – pronounced uh-COO-too– by his full name. They preferred his shortened nickname: Two.



VERSATILITY

- "I'm one of the guys that when you ask me what position I play, I say 'defense.' I want to be able to line up everywhere, and most importantly, I want to be able to produce everywhere."
- Began his career in 2014 in San Diego focusing on special teams and was selected to his first Pro Bowl in 2018 as a special teamer. His 2018 Pro Bowl berth was the only one that Matthew Slater did not get voted to since 2011.
- Started all 16 games at safety last year for the Patriots and led the team in tackles with a career-high 107.

• Phillips scored his first career touchdown on a 26-yard interception return at L.A. Chargers (10/31/21). He had a career-high of four picks in 2021.

ADRIAN PHILLIPS HAS FIRST CAREER PICK SIX

Phillips picked off a fourth quarter pass from QB Justin Herbert and returned it 26 yards for a touchdown at the L.A. Chargers on Oct. 31, 2021. It was Phillips' first career touchdown. It is the Patriots first interception returned for a touchdown since DB Devin McCourty returned a pick 43 yards for a touchdown at Seattle on Sept. 20, 2020. He was named AFC Defensive Player of the Week for his performance.

PHILLIPS HAS FIRST CAREER TWO-INTERCEPTION GAME

 Phillips finished with two interceptions against the Chargers. He also picked off Herbert in the second quarter. He earned AFC Defensive Player of the Week honors for his effort.



PATRIOTS SPECIAL TEAMS NOTES



BAILEY SETS TEAM RECORD

 P Jake Bailey finished first in the NFL with 45.6 net yards per punt in 2020, a new single-season team record. The previous record was 41.5 by Zoltan Mesko in 2011. His gross punt average of 48.7 is also a team record, besting the 46.5 gross average by Mesko in 2011. His 45.6 net yards per punt is second all-time in NFL history in a single season to the 46.0 net average by Johnny Hekker in 2016 with the Rams.

DIMINISHING [PUNT] RETURNS

 Bailey's punting in 2020 allowed a total of just 71 punt return yards on 12 returns. It is the fewest punt return yards allowed by the Patriots in team history and the seventh-fewest punt return yards allowed in a season in NFL history. The 12 punt returns allowed are third in NFL history and second in team history to the 11 by New England in 2008.

FEWEST PUNT RETURN YARDS (SEASON)

Season	Team	PR Yards Allowed
2020	New Orleans	46
2008	Atlanta	49
1991	Buffalo	53
1997	Atlanta	55
2021	L.A. Rams	60
2018	New Orleans	60
2020	New England	71

FEWEST PUNT RETURN YARDS (TEAM HISTORY)

Season	PR Yards Allowed
2020	
	75
2017	
2001	
2016	
1973	

FEWEST PUNT RETURNS ALLOWED (SEASON)

Season	Team	Punt Returns Allowed
2021	L.A. Rams	9
2008	New England	11
2020	New England	12
2018	New Orleans	12
2018	L.A. Rams	12
2007	New England	14



DAVIS IN DOUBLE-DIGIT SPECIAL TEAMS TACKLES

Cody Davis had a single-season personal high with a team-leading 15 special teams tackles, tied for the third-most in 2021. It is the third time in his career that he has reached double-digit special teams tackles. Davis had 10 special teams tackles in 2015 with St. Louis and 10 special teams tackles in 2018 with Jacksonville.



WHAT TO LOOK FOR IN 2022

- K Nick Folk enters the 2022 season tied for eighth place on the New England all-time scoring list with 312 total points and needs 107 total points to move past Stanley Morgan (408) into seventh place. Folk is also in sixth place on the New England all-time field goal list with 76 field goals and needs 18 field goals to move past Tony Franklin (93) into fifth place.
- Folk enters the 2022 season with 55 consecutive regular season field goals made under 50 yards and needs one more to tie the NFL record of 56 straight field goals made under 50 yards set by K Ryan Succop of Tennessee (2014-17). Folk's last miss from inside the 50-yard line was a 45-yard field goal in the 2020 season-opener vs. Miami on Sept. 13.
- Folk finished tied for first in the NFL in 2021 with Daniel Carlson of the Raiders with 150 points, and tied for second in the NFL with Chris Boswell of Pittsburgh with 36 field goals, behind the 40 by Carlson
- Folk is one of 12 NFL players to have at least four seasons with 30 field goals.

MOST SEASONS WITH 30 FIELD GOALS

OF OLAOONO MINI	
Player	Seasons
Justin Tucker	7
Stephen Gostkowski	5
Robbie Gould	5
John Carney	5
David Akers	5
Nick Folk	4
Graham Gano	4
Adam Vinatieri	4
Matt Prater	4
Jay Feely	4
Matt Stover	4
Matt Bryant	4

LOCAL LINEAGE

Folk's mother is a direct descendant of William Bradford, a founder, settler and longtime governor of the Plymouth Colony settlement. Bradford was also a passenger on the *Mayflower*'s original voyage to America.

PATRIOTS SPECIAL TEAMS NOTES

FOLK HERO

Folk kicked his second game-winning field goal as time expired in 2020, connecting on a 50-yard field goal against Arizona (11/29/20) to give the Patriots a 20-17 win. He had a 51-yard game-winning field goal as time expired at the New York Jets on Nov. 9, 2020 to give the Patriots a 30-27 victory. He is the first NFL kicker with two game-winning field goals as time expired in a single season. Overall, he has three game-winning field goal as time expired as time expired. He also kicked a 53-yard game-winning field goal as time expired at Buffalo on Oct. 8, 2007, when he was a rookie with the Dallas Cowboys.

FOLK DIGS THE LONG BALL

 Folk owns the record for the two longest field goals astime expired in franchise history with a 50-yard game-winning field goal vs. Arizona (11/29/20) and a 51-yarder he hit at N.Y. Jets (11/9). The previous long was 48 yards by Adam Vinatieri in Super Bowl XXXVI vs. the St. Louis Rams.

FOLK SETS TEAM RECORD FOR CONSECUTIVE FIELD GOALS

Folk set the team record with 33 consecutive field goals after connecting on field goals of 46, 49, 32 and 26 yards at the New York (9/19/21) and extended that mark to 36 straight field with a 27-yarder vs. Tampa Bay before missing a 56-yarder in the fourth quarter. He passed Stephen Gostkowski, who connected on 31 straight field goals. After missing his first two field goals of the 2020 season, he kicked 36 straight field goals. Folk's previous longest streak was 23 straight field goals in 2013 when he played for the New York Jets. The NFL record is 44 straight field goals by Adam Vinatieri.

MOST CONSECUTIVE FIELD GOALS/PATRIOTS HISTORY

36	Nick Folk
31	Stephen Gostkov

- Stephen Gostkowski
 Adam Vinatieri
 Adam Vinatieri
- 21 Stephen Gostkowski

MOST CONSECUTIVE FIELD GOALS/NFL HISTORY

Field Goals	Player	Team	Year
44	Adam Vinatieri	Indianapolis	2015-16
42	Mike Vaderjagt	Indianapolis	2002-04
40	Gary Anderson	SF/MIN	1997-98
37	Graham Gano	New York Giants	2020-2021
37	Jason Myers	Seattle	2019-2021
36	Nick Folk	Patriots	2020-2021
36	Matt Stover	Baltimore	2005-2006
35	Justin Tucker	Baltimore	2015-16
35	Adam Vinatieri	Indianapolis	2013-14
33	Robbie Gould	San Francisco	2017-18
33	Justin Tucker	Baltimore	2013

FOLK DRILLS TWO 52-YARD FIELD GOALS LONGEST FIELD GOALS AS A MEMBER OF THE PATRIOTS

 Folk drilled a 52-yard field goal in the second quarter and 52-yard field goal in the third quarter at Houston (10/10/21), his longest field goals as a member of the Patriots. His longest to that point as a Patriots was a 51-yard field goal on Dec. 21, 2019 vs. Buffalo and a 51-yard field goal at the New York Jets on Nov. 9, 2020. His career-long is a 56-yard field goal on Oct. 17, 2010 at Denver when he played for the New York Jets.

FOLK HAS SECOND NFL GAME WITH TWO 50-YARD FIELD GOALS

 Folk had his second NFL game with two 50-yard field goals at Houston (10/10/21). He had two 51-yard field goals on Nov. 18, 2012 at St. Louis as a member of the New York Jets.

FOLK BECOMES SECOND PATS PLAYER TO CONNECT ON TWO 50-YARD FIELD GOALS IN ONE GAME

 Folk is the second Patriots player to have two 50-yard field goals in one game after he drilled two 52-yard field goals at Houston on Oct. 10, 2021.
 K Stephen Gostkowski accomplished the feat three times, with the most recent happening against Oakland on Nov. 19, 2017 in Mexico City.

FOLK 4-FOR-4 ON FIELD GOALS IN FOUR 2021 ROAD GAME

Folk connected on all four field goals (52, 52, 32 and 21) at Houston on Oct. 10, 2021 and was named AFC Special Teams Player of the Week. He connected on four field goals in four of the eight 2021 road games - at the N.Y. Jets (9/19), at LA Chargers (10/31) and at Atlanta (11/18). Overall he has had at least four field goals in a game 14 times and six times as a member of the Patriots. He has connected on five field goals in a game three times, including making five field goals vs. Tennessee (11/28/21)

FOLK CONNECTS ON HIS 300TH CAREER FIELD GOAL

 Folk (321) became the 35th NFL player to reach 300 career field goals following his 39-yard field goal in the second quarter at the New York Jets on Oct. 24, 2021. He became the fifth active kicker to reach 300 career field goals, joining Robbie Gould (420), Mason Crosby (370), Matt Prater (351) and Justin Tucker (326).

FOLK MAKES 5TH 50-YARD FIELD GOAL OF THE 2021 SEASON

 Folk connected on a 52-yard field goal vs. Tennessee on Nov. 28, 2021 in the fourth quarter. It was his fifth 50-yard field goal of the 2021 season to tie the team record for most 50-yard field goals in one season. Stephen Gostkowski had five 50-yard field goals in 2013.

HISTORICALLY ACCURATE

 Folk posted the third-best field goal percentage in New England history in 2020. He was 36-of-39 (92.3) in 2021.

HIGHEST FIELD GOAL PERCENTAGE IN SEASON/PATRIOTS

Player	Field Goal Percentage
Stephen Gostkowski	94.6 (35-of-37) in 2014
Adam Vinatieri	93.9 (31-of-33) in 2004
Nick Folk	92.9 (26-of-28) in 2020
Stephen Gostkowski	92.7 (38-of-41) in 2013

FOLK HITS 30 FIELD GOAL MARK

Folk had a career high with 36 field goals in 2021, tied for the third-most in a single season in team history. Folk reached 30 field goals in season for the fourth time in his career (30 in 2010, 33 in 2013), (32 in 2014 and 36 n 2021). The Patriots have now had a player reach 30 field goals in a season nine times.

PATRIOTS RECORD FOR MOST FIELD GOALS IN A SEASON

Player	Field Goals
Stephen Gostkowski	38 in 2013
Stephen Gostkowski	37 in 2017
Nick Folk	36 in 2021
Stephen Gostkowski	36 in 2008
Stephen Gostkowski	35 in 2014
Stephen Gostkowski	33 in 2015
Tony Franklin	32 in 1986
Adam Vinatieri	31 in 1998
Adam Vinatieri	31 in 2004

PATRIOTS SPECIAL TEAMS NOTES



WHAT TO LOOK FOR IN 2022

- Matthew Slater earned his 10th Pro Bowl invitation in 2021, extending his NFL record for most Pro Bowl selections as a special teamer. Slater has the second-most Pro Bowl selections as a Patriot with 10. Tom Brady holds the franchise record with 14. He is one of three active players to be selected to 10 Pro Bowls, joining Tom Brady (15) and Aaron Rodgers (10).
- Slater will enter his 15th season with the Patriots in 2022, tied with Troy Brown and Julius Adams, behind only the 20 by Tom Brady and the 16 by Steve Grogan.
- Slater has played in 206 regular season games, tied with Julius Adams for the third-most in team history, behind the 285 by Tom Brady and the 212 by Bruce Armstrong. If he plays in all 17 games in 2022 he will move into second place with 223 games played in a Patriots uniform.
- Slater (102) needs to play in one more game at Gillette Stadium to break a tie with Stephen Gostkowski for the second-most games played at Gillette, behind Tom Brady (134).
- Slater enters the 2022 season having played in 25 postseason games, tied for the eighth-most postseason games played in NFL history.

REGARDED HIGHLY BY HEAD COACH BILL BELICHICK

ESPN Patriots beat writer Mike Reiss reported Bill Belichick complimenting Slater on being one of the best in special teams. [He] will go up there, in the kicking game, with [Tom] Brady on offense and [Lawrence] Taylor on defense. So I feel very, very fortunate to have the opportunity to coach all the players, but I'd say those three in particular."

SLATER REACHES 200 GAMES

Slater played in his 200th career regular season game against the Atlanta Falcons (11/18/21). He is the fifth Patriots player to reach 200 regular season games.

MOST REGULAR SEASON GAMES PLAYED

285	Tom Brady
212	Bruce Armstrong
206	Matthew Slater
206	Julius Adams
204	Stephen Gostkowski

Slater became the third Patriots player to play in 100 career regular season games at Gillette Stadium in the game vs. Tennessee on Nov. 28, 2021.

MOST REGULAR SEASON GILLETTE STADIUM GAMES

PLAYED FOR THE PATRIOTS		
134	Tom Brady	
102	Matthew Slater	
102	Stephen Gostkowski	

LIKE FATHER LIKE SON

Slater is one of 10 sons of Hall of Fame members to be drafted in NFL history.

HALL OF FAME FATHERS WITH SONS DRAFTED IN THE NFL

Jackie Slater (class of 2001) - son, Matthew Slater (NE) Bobby Bell (class of 1983) - son, Bobby Bell (NYJ) Tony Dorsett (class of 1994) - son, Anthony Dorsett (HOU) Bob Griese (class of 1990) - son, Brian Griese (DEN) Russ Grimm (class of 2010) - son, Cody Grimm (TB)

Howie Long (class of 2000) - sons Chris Long (STL) and Kyle Long (CHI) Bruce Matthews (class of 2007) - son, Jake Matthews (ATL) Don Shula (class of 1997) - son, Mike Shula (TB) Kellen Winslow (class of 1995) - son, Kellen Winslow (CLE)

ELECTED TEAM LEADER

- Slater has been named to 10 Pro Bowls for his special teams work, but perhaps more revealing of his value to New England is the fact that he was elected a captain by his teammates for the 11th straight season in 2021.
- He shared what it means to be a captain in a story published by The Boston Globe. "You have to be able to put others before yourself. Being a captain and leadership is about serving, and to me, that means a great deal of sacrifice – putting aside personal agendas for the greater common goal. Leadership is equated with sacrifice. I think you have to be willing to do whatever it takes for the unit to succeed. I think you need to lead by example. A lot of times, it's about what you do, not what you say."

PRO BOWL RECORD



Slater has earned 10 Pro Bowl invitations (2011-17, 19-21) as a special teams player. Steve Tasker (1987, 90-95) has the second-most with seven Pro Bowl selections. Slater is also the only special teams player to earn seven consecutive Pro Bowls, which he did from 2011-17.

PRO BOWL

•

ALL-STAR COMBINATION

Slater was voted to the Pro Bowl for seven straight seasons from 2011-17 and three more from 2019-21. Those 10 selections are three more than the seven that his father earned with the L.A. Rams. The Slater family's 17 combined Pro Bowls are the second-most among father-son contingents to have been voted to at least one Pro Bowl each.

MOST FATHER AND SON PRO BOWL SELECTIONS

Players	Pro Bowls
Archie (2), Peyton (14) and Eli Manning (4)	20
Jackie (7) and Matthew Slater (10)	17

SLATER'S EMERGENCE WAS SPECIAL

Bill Belichick acknowledged Matthew Slater's role as a gunner on special teams: "Matt is one of the best in the league," Belichick said. "Any time the punt return team has to double somebody, that makes it one less guy they can use somewhere else in the return. He almost always draws two guys out there unless they're in an eight-man rush. Most of the time, there's two guys out there - fourth-and-short, where they're trying to protect the box - but he draws a lot of double teams, and deservedly so. He does an outstanding job of covering punts."



SLATER'S SCORE

During a 2007 game against Arizona State, UCLA's Matthew Slater returned a kickoff 89 yards for the final touchdown of his collegiate career. In the Patriots 16-10 win over Buffalo on Sept. 29, 2019, DB J.C. Jackson blocked a punt, which Slater returned 11 yards for his first NFL touchdown, 12 seasons after his last touchdown.



SLATER IS THE PATRIOTS ALL-TIME SPECIAL TEAMS LEADER

Slater is the team's all-time leader in special teams tackles with 159. Since 1994, Slater is third among all NFL players, behind only Larry Izzo (205) and Keith Burns (197).

MOST REGULAR SEASON SPECIAL TEAMS TACKLES

Matthew Slater Larry Izzo Nate Ebner

SLATER EXTENDS HIS SPECIAL TEAMS LEAD

159 143

91

Slater added two special teams tackles in the 2021 postseason and now has 23 total postseason special teams tackles, the most postseason special teams tackles since the statistic was tracked beginning in 1994.

PATRIOTS ALL-TIME LEADING POSTSEASON SPECIAL TE.

E	A	MS	TA	CK	LES)

<u>Player</u>	Special Teams Tackles
Matthew Slater	23
Larry Izzo	17
Eric Alexander	13
Matt Chatham	13
Je'Rod Cherry	12

MOST POSTSEASON SPECIAL TEAMS TACKLES IN NFL **HISTORY (SINCE 1994)**

Player	Special Teams Tackles
Larry Izzo	
Brendon Ayanbadejo	
Mark Pike	



PATRIOTS PLAYER FOUNDATION WORK



- The Josh Uche Foundation was created to empower and provide at-risk youth with educational advancement, resource programming, mentorship, and mental health empowerment.
- Josh plans to start an annual football camp that incorporates yoga and athletic mobility to show young athletes that there's more to physical fitness than just lifting weights and running fast.
- On top of the introduction of the football camps, Josh Uche is currently in the process of developing a mental health app for athletes.



- Wise Up & Co. is a foundation started by Patriots defensive lineman Deatrich Wise Jr. and his brothers, Daniel and Solomon Wise. The brothers started the foundation to leverage their name off the field with the aim to have a positive impact on the community.
- Deatrich has been a community pillar by supporting organizations that share the same mission, to assist youth, fight hunger, and celebrate individuality. He has been involved with Big Brothers, Big Sisters and on a yearly basis, runs a Thanksgiving and Christmas drive to support those in the local Massachusetts community.
- To support the Wise Up & Co. Foundation or to find out more, scan the QR code.



 The Chauxdown Foundation empowers at-risk youth through fitness, literacy and educational programming. The foundation has helped serve and impact over 2,000 youth in the Miami, Florida and Plaquemine, Louisiana communities. Chauxdown has impacted the community in a variety of ways, from giving children toys to play with, to making sure they have the proper school supplies to receive proper education at school.



- The Lawrence Guy Family Foundation is a 501c(3) organization that provides resources and opportunities for financially disadvantaged families. Lawrence and his wife, Andrea Guy, established the foundation in 2019 with the goal to inspire and help families to achieve their full potential.
- The Guy family hosted their 11th annual "Guy Family Thanksgiving Giveaway" event at Orchard Gardens Boys & Girls Club of Boston on Tuesday, November 16, 2021. The foundation partnered with Roche Bros. Supermarkets to provide 150 families in need with groceries for their Thanksgiving meals. Each family received a turkey, fresh vegetables, sides, and fixings.
- On Tuesday, November 23, 2021 Lawrence & Andrea Guy donated 400 turkeys and Thanksgiving dinners to the students and families of the Martin Luther King School in Dorchester, MA.

PATRIOTS PLAYER FOUNDATION WORK



- Founded by Carl Davis of the New England Patriots, Trenchwork Foundation, Inc. focuses on revitalizing Carl's hometown of Detroit, Michigan through construction of new and renovation of existing homes. The Trenchwork Foundation will help create opportunities for the children of our future.
- To support the Trenchwork Foundation or to find out more, scan the QR code.
- On top of the Trenchwork Foundation, Carl partnered up with his aunt, Pazzella Colston Bonner, to fight homelessness among military veterans through the creation of a non-profit organization - Homes for Heroic Forgotten Veterans.



- The Children's Tumor Foundation has a special place in Patriots kicker Nick Folk's heart. His cousin, Blake, has neurofibromatosis (NF), a genetic disorder that causes tumors to grow on nerves throughout the body. The term NF represents three distinct disorders: NF1, NF2 and schwannomatosis. For Blake, his NF impacts him most where his optic nerves cross in his brain. He currently has 5 brain tumors.
- Though NF affects over 2.5 million people worldwide, it is still relatively unknown in the general public. The Children's Tumor Foundation's MAKE NF VISIBLE campaign brings awareness and inclusion to all NF patients. Those with visible signs of NF struggle to be seen as more than just their NF, while patients whose NF is invisible struggle to make others understand. MAKE NF VISIBLE is about seeing NF, and seeing the person living with it. Learn more at makenfvisible.org.



The mission of the Jonathan Jones Next Step Foundation, Inc. is to educate youth on practical life application, to encourage professional development and to empower them through education and mentorship. Established in 2019, the idea was born from Jones' love and recognition for developing youth; whether it is by way of football camps, meal distributions or fundraisers, and to pour back into them. However, he was no stranger to volunteerism; growing up, he would volunteer in the community at a local soup kitchen and became a change agent at a young age. He knew that when he became a professional football player, he would then have the vehicle and platform to give back on a larger scale.



- The Slater Family Foundation was established in 2020 by Matthew Slater and his wife Dr. Shahrzad Slater. The Foundation aims at empowering individuals, churches, schools, and community groups in all aspects of health and well-being including: spiritual, relational, medical, educational, economical, environmental and to the Glory of God.
- In addition to the Foundation, Matthew and Shahrzad have over the years supported a range of non-profit organizations including; International Justice Mission, Compassion International, Ron Burton Training Village, World Vision, the ELISHA Project, Barnabas Fund, Voice of the Martyrs, and Open Doors.
- Despite building a Foundation of their own, the Slaters hope to continue to work alongside non-profits, bringing attention to multiple causes and organizations.

PATRIOTS PLAYOFF NOTES

ALL-TIME PLAYOFF RESULTS

The Patriots have compiled a 37-22 record in their 59 playoff games and their .627 playoff winning percentage is the best in NFL history among teams that have played at least 15 postseason games.

PATRIOTS PLAYOFF RECORD BY ROUND

Round	Record
First Round*	0-1
Wild Card Round	4-5
Divisional Round	16-6
AFC Championship	11-4
AFL Championship	0-1
Super Bowl	
Total	

*1982 Strike Season

ALL-TIME BEST NFL PLAYOFF RECORDS

(MINIMUM 15 POSTSEASON GAMES)			
Team	Wins	Losses	Win Pct.
New England	37	22	.627
San Francisco	34	22	.607
Baltimore	16	11	.593
Green Bay	36	25	.590
Pittsburgh	36	27	.571
Las Vegas	25	20	.556
Denver	23	19	.548

MOST POSTSEASON WINS ALL-TIME

Team	Wins
New England Patriots	37
Green Bay Packers	36
Pittsburgh Steelers	
Dallas Cowboys	35
San Francisco 49ers	
Los Angeles Rams	26

PATRIOTS IN THE PLAYOFFS

The Patriots have qualified for the playoffs 28 times in their 62-year history. Twenty-two of those playoff berths have come in the 28 seasons since Robert Kraft purchased the team in 1994, a dramatic contrast to the six total playoff berths the team earned in its first 34 years of existence. The Patriots have won 22 division crowns - 19 since Robert Kraft's purchase in 1994 and 17 in the last 21 seasons.

PATRIOTS PLAYOFF SEASONS (28)

TAINOTSTEATOIT SEASONS (20)					
Year	How Qualified	Seed	Rec.	Result	
2021	Wild Card	6	0-1	Wild Card Round	
2019	Division Champions	3	0-1	Wild Card Round	
2018	Division Champions	2	3-0	Super Bowl Champions	
2017	Division Champions	1	2-1	AFC Champions	
2016	Division Champions	1	3-0	Super Bowl Champions	
2015	Division Champions	2	1-1	AFC Championship Game	
2014	Division Champions	1	3-0	Super Bowl Champions	
2013	Division Champions	2	1-1	AFC Championship Game	
2012	Division Champions	2	1-1	AFC Championship Game	
2011	Division Champions	1	2-1	AFC Champions	
2010	Division Champions	1	0-1	AFC Divisional Round	
2009	Division Champions	3	0-1	Wild Card Round	
2007	Division Champions	1	2-1	AFC Champions	
2006	Division Champions	4	2-1	AFC Championship Game	
2005	Division Champions	4	1-1	AFC Divisional Round	
2004	Division Champions	2	3-0	Super Bowl Champions	
2003	Division Champions	1	3-0	Super Bowl Champions	
2001	Division Champions	2	3-0	Super Bowl Champions	
1998	Wild Card	6	0-1	Wild Card Round	
1997	Division Champions	3	1-1	AFC Divisional Round	
1996	Division Champions	2	2-1	AFC Champions	
1994	Wild Card	5	0-1	Wild Card Round	
1986	Division Champions	3	0-1	AFC Divisional Round	
1985	Wild Card	5	3-1	AFC Champions	
1982*	16-Team Format	7	0-1	First Round	
1978	Division Champions	2	0-1	AFC Divisional Round	
1976	Wild Card	4	0-1	AFC Divisional Round	
1963	Division Champions		1-1	AFL Championship Game	

*-Strike Year | Bold indicates Kraft era

37-22 Record

PLAYOFF BERTHS UNDER KRAFT

New England has qualified for the playoffs 28 times in the team's 62-year history. The Patriots have earned 22 of those playoff berths in the 28 seasons since Rob-

ert Kraft purchased the team in 1994. New England has won 22 division crowns overall (21 AFC East crowns) and has qualified as a Wild Card team on five occasions (1976, '85, '94, '98 and 2021). The Patriots also qualified for the playoffs in 1982 as part of a 16-team tournament following a players' strike.



ANNUAL ACHIEVEMENT

The Patriots are also the only team to win more than half of their games in 19 straight seasons since the 1970 AFL-NFL merger, more than the 49ers (16 straight from 1983-98) and the Cowboys (16 straight from 1970-85).

The Patriots have now won nine or more games in 24 of the 28 seasons Robert Kraft has owned the team.

MOST CONSECUTIVE WINNING SEASONS (SINCE 1970 NFL MERGER)

Team	Years	Winning Seasons
New England	2001-19	
San Francisco	1983-98	16
Dallas	1970-85	16
Oakland	1970-80	

MOST CONSECUTIVE WINNING SEASONS ALL-TIME Team Years Winning Seasons

Team	Years	Winning Sea
Dallas		
New England	2001-19	
San Francisco		
Oakland		
Chicago	1930-44	
Green Bay	1934-47	14
Cleveland	1957-69	

CONTINUED ADVANCEMENT

TEAMS TO WIN AT LEAST ONE PLAYOFF GAME IN CONSECUTIVE SEASONS

Team	Years	Consec. Seasons	Wins			
New England	2011-18	8	16			
Dallas	1991-96	6	12			
Seattle	2012-16	5	8			
New England	2003-07	5	11			
Baltimore	2008-12	5	9			
Philadelphia	2000-04	5	7			
Green Bay	1993-97	5	9			
Oakland	1973-77	5	7			

AFC EAST CHAMPIONS

The New England Patriots claimed the AFC East Division title for the 11th consecutive season and for the 19th time under Robert Kraft in 2019. New England joined the Atlanta Braves as the only franchises from the NFL, NBA, MLB or NHL to win at least 10 straight division titles. Atlanta won 14 consecutive division championships from 1991-2005.

DIVISION CHAMPIONSHIPS SINCE 1994

New England	19
Green Bay	
Pittsburgh	14
Indianapolis	10

PATRIOTS PLAYOFF NOTES

PLAYOFF TRENDS SINCE 1970

PATRIOTS PLAYOFF TRENDS (SINCE 1970 NFL MERGER)

All-Time (36-21)	Record
vs. AFC	30-16
vs. NFC	6-5
Home	23-5
Away	7-11
Neutral	6-5
Leading at Halftime	
Trailing at Halftime	6-15
Tied at Halftime	3-2
Leading After 3 Quarters	26-4
Tied After 3 Quarters	4-0
Trailing After 3 Quarters	6-17
Decided by 7 Points or Fewer	15-10
Decided by 3 Points or Fewer	7-4
When Scoring First	
When Not Scoring First	
Positive Turnover Ratio	
Even Turnover Ratio	
Negative Turnover Ratio	
Winning or Even Penalty Ratio	
Losing Penalty Ratio	
With a 100-Yard Rusher	
Without a 100-Yard Rusher	
With a 100-Yard Receiver	
Without a 100-Yard Receiver	
When Allowing a 100-Yard Rusher	
When Not Allowing a 100-Yard Rusher	
When Allowing a 100-Yard Receiver	
When Not Allowing a 100-Yard Receiver	
With a 300-Yard Passer	
Without a 300-Yard Passer	
Allowing a 300-Yard Passer	
Not Allowing a 300-Yard Passer	28-17

RECORD PLAYOFF PARTICIPATION

The Patriots played at least one postseason game for 11 straight seasons from 2009-19, the most consecutive seasons participating in a postseason game in NFL history.

MOST CONSECUTIVE SEASONS PARTICIPATING IN A PLAYOFF GAME

Team	Consec. Seasons (Yrs)		
New England	11 (2009-19)		
Dallas			
Indianapolis	9 (2002-10)		
Dallas			
Green Bay	8 (2009-16)		
L.A. Rams			
Pittsburgh	8 (1972-79)		
San Francisco	8 (1983-90)		

MOST PLAYOFF WINS IN A DECADE

The Patriots won 16 playoff games in the 2010's, a new record for the most playoff victories by any NFL team in a decade.

MOST PLAYOFF VICTORIES IN A DECADE

<i>Team</i> New England	Decade 2010s	Playoff Wins 16	Championships 2014, 16, 18
New England	2000s	14	2001, 03, 04
Dallas	1970s	14	1971, 77
Pittsburgh	1970s	14	1974-75, 1978-79
San Francisco	1980s	13	1981, 84, 1988-89
Dallas	1990s	12	1992-93, 95
Washington	1980s	11	1982, 87
Buffalo	1990s	10	
Philadelphia	2000s	10	-
Pittsburgh	2000s	10	2005, 08

SUSTAINED PLAYOFF SUCCESS

The Patriots won 12 playoff games from 2014-18, the NFL's highest playoff victory total over a five-season span.

MOST PLAYOFF VICTORIES IN A FIVE-YEAR SPAN

Team	5-Year Span	Playoff Wins	SB Wins
New England	2014-18	12	3
New England	2003-07	11	2
Dallas	1991-95	11	3
Dallas	1992-96	11	3
New England	2013-17	10	2
New England	2001-05	10	3
Pittsburgh	1974-78	10	3
Pittsburgh	1975-79	10	3

PATS REACH 50 PLAYOFF GAMES

The Patriots are one of six NFL teams with 50 or more postseason games played in their franchise's history.

MOST POSTSEASON GAMES PLAYED

Team	Games Played
Dallas	64
Pittsburgh	63
Green Bay	61
New England	
San Francisco.	56
	56 52
L.A. Rams	

PATRIOTS AT HOME IN THE PLAYOFFS

The Patriots are 23-5 (.821) at home in the playoffs in their history. Twenty-seven of the franchise's 28 home playoff games have taken place since Robert Kraft purchased the team in 1994. After Kraft bought the team, the Patriots won 11 consecutive home playoff games before experiencing a home loss.

PATRIOTS AT HOME IN THE PLAYOFFS (23-5)

FAIRIOTS AT HOME IN THE FLATOFFS (23-5)						
Date	Round	Opponent	W/L	Score		
01/04/20	AFC Wild Card	Tennessee	L	13-20		
01/13/19	AFC Divisional	L.A. Chargers	W	41-28		
01/21/18	AFC Championship	Jacksonville	W	24-20		
01/13/18	AFC Divisional	Tennessee	W	35-14		
01/22/17	AFC Championship	Pittsburgh	W	36-17		
01/14/17	AFC Divisional	Houston	W	34-16		
01/16/16	AFC Divisional	Kansas City	W	27-20		
01/18/15	AFC Championship	Indianapolis	W	45-7		
01/10/15	AFC Divisional	Baltimore	W	35-31		
01/11/14	AFC Divisional	Indianapolis	W	43-22		
01/20/13	AFC Championship	Baltimore	L	13-28		
01/13/13	AFC Divisional	Houston	W	41-28		
01/22/12	AFC Championship	Baltimore	W	23-20		
01/14/12	AFC Divisional	Denver	W	45-10		
01/16/11	AFC Divisional	N.Y. Jets	L	21-28		
01/10/10	AFC Wild Card	Baltimore	L	14-33		
01/20/08	AFC Championship	San Diego	W	21-12		
01/12/08	AFC Divisional	Jacksonville	W	31-20		
01/07/07	AFC Wild Card	N.Y. Jets	W	37-16		
01/07/06	AFC Wild Card	Jacksonville	W	28-3		
01/16/05	AFC Divisional	Indianapolis	W	20-3		
01/18/04	AFC Championship	Indianapolis	W	24-14		
01/10/04	AFC Divisional	Tennessee	W	17-14		
01/19/02	AFC Divisional	Oakland	W	16-13 (OT)		
12/28/97	AFC Wild Card	Miami	W	17-3		
01/12/97	AFC Championship	Jacksonville	W	20-6		
01/05/97	AFC Divisional	Pittsburgh	W	28-3		
12/31/78	AFC Divisional	Houston	L	14-31		



CONSECUTIVE SEASONS AT .500

The Patriots have 35 seasons in which the team has finished above .500 since the 1970 merger. New England also led the NFL with 19 consecutive winning seasons (2001-19).

MOST CONSECUTIVE SEASONS AT .500 OR BETTER

Team	Seasons	Consecutive Seasons
Dallas	1965-85	21
New England	2001-19	
Pittsburgh	2004-21	
Cleveland		

STRONG IN THE SECOND HALF

Since 2001, the Patriots have done a remarkable job of finishing the season strong, compiling an NFL-best 120-42 (.741) record in games on or after Thanksgiving.

PATRIOTS BEFORE AND AFTER THANKSGIVING SINCE 2001

Season	Pre-Thanksgiving	Post-Thanksgiving	Overall
2001	5-5 (.500)	9-0 (1.000)	14-5*
2002	6-5 (.545)	3-2 (.600)^	9-7
2003	9-2 (.818)	8-0 (1.000)	17-2*
2004	9-1 (.900)	8-1 (.889)	17-2*
2005	6-4 (.600)	5-3 (.625)	11-7*
2006	7-3 (.700)	7-2 (.778)	14-5*
2007	10-0 (1.000)	8-1 (.889)	18-1*
2008	7-4 (.636)	4-1 (.800)	11-5
2009	7-3 (.700)	3-4 (.429)	10-7*
2010	8-2 (.800)	6-1 (.857)^	14-3*
2011	7-3 (.700)	8-1 (.889)	15-4*
2012	7-3 (.700)	6-2 (.750)^	13-5*
2013	8-3 (.727)	5-2 (.714)	13-5*
2014	9-2 (.818)	6-2 (.750)	15-4*
2015	10-0 (1.000)	3-5 (.375)	13-5*
2016	8-2 (.800)	9-0 (1.000)	17-2*
2017	8-2 (.800)	7-2 (.778)	15-4*
2018	7-3 (.700)	7-2 (.778)	14-5*
2019	10-1 (.909)	2-4 (.333)	12-5*
2020	4-6 (.400)	3-3 (.500)	7-9
2021	7-4 (.636)	3-4 (.429)	10-8
Totals	159-58 (.733)	120-42 (.741)	279-100

*-Includes playoffs ^Includes games played on Thanksgiving

BEST RECORDS ON OR AFTER THANKSGIVING SINCE 2001 (INCLUDING PLAYOFFS)

INCE 2001 (INCLUDING PLAYOFFS)				
Team	W	L	T	Pct.
New England	120	42	0	.741
Green Bay	96	54	0	.640
Pittsburgh	95	54	0	.638
Philadelphia	87	60	0	.592
Baltimore	84	60	0	.583

FORCING THE ISSUE

The Patriots lead the NFL with a plus-235 turnover margin since 1994.

NFL TURNOVER MARGIN SINCE 1994

New	England	+235
Kansa	as City	+160
Gree	n Bay	+130

SHARP AT GILLETTE

The Patriots not only have the second-best home record at their home stadium in the NFL since 1970, but the club also owns three 20-plus home win streaks in Gillette Stadium history: a 20-game regular season win streak from 2008-11 and two 21-game win streaks that includes the playoffs.



HIGHEST HOME WINNING PERCENTAGE SINCE 1970 (MINIMUM 25 GAMES)

Team	Stadium	W-L-T	Win Pct.
Miami	Orange Bowl	101-22-1	.819
New England	Gillette Stadium	130-31-0	.807
Minnesota	Metropolitan Stadium	64-23-1	.733
Pittsburgh	Heinz Field	122-45-2	.728
Pittsburgh	Three Rivers Stadium	169-67-0	.716
Denver	Mile High Stadium	167-66-4	.715
Baltimore	MT&T Bank Stadium	136-57-0	.705
Seattle	Lumen Field	109-51-0	.681

LONGEST HOME WINNING STREAK/PATRIOTS HISTORY (REGULAR SEASON ONLY)

Streak	First Win	Last Win
20	Dec. 21, 2008	Oct. 16, 2011
18	Oct. 22, 2017	Nov. 24, 2019
18	Dec. 29, 2002	Sept. 8, 2005
16	Dec. 30, 2012	Dec. 28, 2014
12	Nov. 26, 2006	Sept. 7, 2008
10	Sept. 18, 1976	Oct. 30, 1977

LONGEST HOME WINNING STREAK/NFL HISTORY (REGULAR SEASON)

Streak	Team
27	Miami (1971-74)
25	Green Bay (1995-98)
24	Denver (1996-98)
20	New England (2008-11)
20	Green Bay (1928-32)

LONGEST HOME WINNING STREAK/PATRIOTS HISTORY (REGULAR SEASON AND POSTSEASON)

	First Win	Last Win
21	Oct. 22, 2017	Nov. 24, 2019
21	Dec. 29, 2002	Sept. 8, 2005

LONGEST HOME WINNING STREAK/NFL HISTORY (REGULAR SEASON AND POSTSEASON)

AR SEASON AND POSTSEAS		
Streak	Team	
31	Miami (1971-74)	
29	Green Bay (1995-98)	
21	New England (2017-19)	
21	New England (2002-05)	
20	Green Bay (1929-32)	

TOP OFFENSE

The Patriots finished in the top-10 in offense for seven straight seasons (2007-13), third behind the San Francisco 49ers with 15 (1982-96) and the 11 straight by New Orleans (2006-16)



TOP-10 OFFENSE

Since the 1970 merger, the Patriots offense has finished with a top-10 ranking 23 times, including 13 times under Bill Belichick.

TOP-10 OFFENSE UNDER BILL BELICHICK Year Rank Yards per Game

/cu/	Nann	Taras per oan
2018	5	
2017	1	
2016	4	
2015	6	
2013	7	
2012		
2011	2	
2010	8	
2009		
2008	5	
2007		411.3
2005	7	
2004	7	411.3

BEND DON'T BREAK

The Patriots finished first in the NFL in total defense for the first time in team history in 2019 and first in points allowed for the third time in team history.

PATRIOTS	DEFENSIVE RANKIN	GS SINCE 2000
Year	Avg. Points Allowed	Avg. Yds Allowed
2021		
2020		
2019		
2018		
2017		
2016		
2015		
2014		
2013		
2012		
2011		
2010		
2008		
2007	17.1 (4)	
2006	14.8 (2)	294.4 (6)
2005		
2004	16.3 (2t)	
2003		
2002		336.1 (23)
2001		
2000		

IN A RUSH FOR THE END ZONE

Since 2003, the Patriots and Saints are the only teams to average at least one rushing touchdown per game. The Patriots have 339 rushing touchdowns in 305 games.

MOST RUSHING TOUCHDOWNS SINCE 2003 (REGULAR SEASON ONLY) Team Rush TDs since 2003

HISTORIC SCORING CLIP

The Patriots had a historic scoring output over a three-game span in October and November 2014. New England tied a team record by scoring 40 or more points in three consecutive games from Oct. 26 to Nov. 16. The Patriots also scored 40 or more in three straight games in 2007. The Patriots have scored 40 or more points 71 times in team history, including 44 times since Bill Belichick became head coach in 2000, and 28 times since 2010.

MOST CONSECUTIVE GAMES WITH 40+ POINTS

Gm	Year	Game 1	Game 3	
3	2014	10/26/14 (51-23 v. CHI)	11/02/14 (43-21 v. DEN)	11/16/14 (42-20 @ IND)
3	2007	10/14/07 (48-27 @ DAL)	10/21/07 (49-28 @ MIA)	10/28/07 (52-7 v. WAS)
2	1962	09/21/62 (41-16 v. DEN)	10/06/62 (43-14 @ NYT)	
2	2002	09/15/02 (44-7 @ NYJ)	09/22/02 (41-38 v. KC)	
2	2008	12/14/08 (49-26 @ OAK)	12/21/08 (47-7 v. ARZ)	
2	2010	11/25/10 (45-24 @ DET)	12/06/10 (45-3 v. NYJ)	
2	2012	11/18/12 (59-24 v. IND)	11/22/12 (49-19 @ NYJ)	
2	2015	09/20/15 (40-32 @ BUF)	09/27/15 (51-17 vs. JACK)	

SCORING FLURRY

The Patriots scored three touchdowns in a 57-second span during the final two minutes of the first half against Chicago on Oct. 26, 2014, turning a 17-7 lead into a 38-7 cushion. It was the fastest three-touchdown flurry in the NFL since the Patriots had three touchdowns in 52 seconds against the New York Jets on Nov. 22, 2012. The Patriots are one of three teams to score three touchdowns in under a minute since the 1970 merger, and are the only team to have achieved the feat twice.

NFL TEAMS TO SCORE THREE TDS
IN LESS THAN ONE MINUTETeamOpponentDateNew EnglandChicago10/26/14New EnglandN.Y. Jets11/22/12SeattleMinnesota09/29/02AtlantaCarolina10/04/98

COMEBACKS FOR THE AGES The Patriots have staged two historic come-from-behind victories

over the past several seasons:

Bill Belichick coached the Patriots back from a 25-point deficit to win Super Bowl LI. A comeback of that magnitude is extremely rare. There had been 2,656 games in which a team led by 25 points or more in NFL history, including the postseason. Teams leading by 25 had recorded 2,647 wins, seven losses and two ties, a winning percentage of .997.

New England came back from a 24-point deficit to defeat the Broncos, 34-31, in overtime in a Sunday Night Football matchup on Nov. 24, 2013, marking the largest regular season comeback win in team history, after trailing 24-0 at halftime.

New England's previous best comeback win was from a 23-0 deficit to win, 38-23, vs. Seattle (09/16/84). The Patriots also came back from 22 points down to win at the New York Giants, 23-22 (12/21/96). The Patriots have come from 21 points down to win four times, most recently vs. Buffalo (01/01/12).

PATRIOTS FOOTBALL NETWORK

The Patriots Football Network (PFN) is the full portfolio of media offerings from the six-time Super Bowl Champion New England Patriots. PFN provides Patriots content produced both in-house and with media partners spanning print, television, radio and the Internet.

PATRIOTS ALL ACCESS

The Emmy Award-winning "Patriots All-Access" airs weekly throughout the season on WBZ-TV Channel 4 in Boston and regional affiliates throughout New England. "Patriots All-Access" features exclusive behind-the-scenes access and in-depth weekly features on Patriots players and personnel. Hosted by WBZ's Steve Burton, the show features weekly sit-downs with Bill Belichick, including the popular "Belestrator" segment where the coach breaks down upcoming opponents with Scott Zolak. T "Patriots All-Access" airs Fridays from 7-8 p.m. on WBZ-TV and Sunday from 9-10 a.m. on myTV38 in Boston. Check local listings for airtime.

PATRIOTS THIS WEEK

Insider information. Passionate debate. Timely analysis. That's what "Patriots This Week" delivers. The show is hosted by Bob Socci and features former Patriots QB Scott Zolak and Levin Reid for this fast-paced, half-hour of football talk. The show airs on Friday at 8:00 p.m. on TV-38.

PATRIOTS.COM

NEWS

Patriots.com features daily updates and exclusive content offering everything from breaking news to player features and the popular "Unfiltered Mailbag" postings.

VIDEO

The Patriots offer video ready for any device with a screen. Live video includes every Bill Belichick and Mac Jones press conference, the Dunkin Pregame Show and the Postgame Show presented by Cyberseason, along with other events such as special episodes of Patriots All Access and the Patriots Hall of Fame induction ceremony. On demand video ranges from daily news updates, special features, player interviews, game highlights and Patriots Cheerleaders. Video offerings also include exclusive content such as postgame locker room celebrations and the "Belichick Breakdown" where Coach gives his unique insight into opponents and plays.

AUDIO

Live, original radio shows and on demand podcasts produced from the studios at Gillette Stadium are available on Patriots.com, the Patriots app, iTunes, Spotify and other podcast platforms. The line-up includes "Patriots Unfiltered." the team's flagship show featuring the content producers from Patriots.com and "Patriots Playbook" with John Rooke. New for 2022: Find Patriots radio programming on SiriusXM's Patriots channel! Also, Patriots Senior Editor, Paul Perillo and Executive Producer Matt Smith, team up to host "Pats From the Past,", sitting down for extended conversations with former Patriots. Perillo and Smith's combined 40 years of experience with the team makes for great interviews with fan favorites over the decades. Additional audio content includes video conferences and conference calls, player interviews, Training Camp-cast, Patriots Prospect Reports and special live NFL Draft shows. Patriots audio ... anytime, anywhere. Check Patriots.com for in-season and offseason schedules.

PHOTOS

The Patriots in-house photographers produce the largest selection of Patriots game action and behind-the-scenes photos in the world. Hundreds of player and cheerleader galleries will keep you clicking!

PATRIOTS SOCIAL MEDIA

The Patriots social media accounts bring the fans closer to the team with unmatched behind-the-scenes access. From press releases and roster transactions to action photos and exclusive videos. Patriots social media is a must follow for all Patriots fans. The Patriots are active on multiple platforms, providing on-field statistics and milestones, offthe-field lifestyle content as well as information, news and updates. Follow the team's official accounts: Facebook (NewEnglandPatriots), Twitter (@patriots), Instagram (@patriots), Snapchat ('patriots'), You-Tube (patriots), TikTok (@patriots) and Pinterest (patriots).

PATRIOTS MONDAY ON WEEI

WEEI Sports Radio broadcasts Patriots Monday each week, offering fans unique insight and analysis from Bill Belichick and Patriots players. WEEI will broadcast Patriots Monday each Monday, kicking off with The Greg Hill Morning Show at 6 a.m., followed by Andy Gresh and Rich Keefe at 10 a.m. and Lou Merloni, Christian Fauria and Meghan Ottolini from 2 to 6 p.m.

PATRIOTS FRIDAY ON WEEI

WEEI also broadcasts Patriots Friday each week, offering fans a look ahead at the weekend's game, match ups and rivalries. Various Patriots players will be featured on air. WEEI will broadcast Patriots Fridays each week throughout the season with.

98.5 THE SPORTS HUB PATRIOTS RADIO NETWORK



FLAGSHIP STATION OF THE NEW ENGLAND PATRIOTS

98.5 The Sports Hub is the Patriots flagship station, broadcasting every Patriots game across its radio network and featuring broadcasting duo Bob Socci and Scott Zolak. Three hours prior to kickoff, during halftime and after the game, Marc Bertrand and Chris Gasper will be serving up all the timely news and notes, while Jim Murray will join Joe Murray for the postgame news, including live sound from the postgame press conferences.

FLAGSHIP STATION

WBZ-FM	Boston	98.5 FM
MASSAC	HUSETTS	
WBZ-FM	Boston	98.5 FM
WAQY	Springfield	102.1 FM
WBEC	Pittsfield	1420 AM
WPKZ	Fitchburg 1280 AM/105.3 FM	
WNAW	North Adams	1230 AM
WBSM	New Bedford	1420 AM
WPVQ	Greenfield	95.3 FM
WSAR	Fall River	1480 AM
WXTK	Hyannis	95.1 FM
WMRC	Milford 103.1 F	M/1490 AM
WTAG	Worcester 94.9	FM/580 AM

MAINE

WBLM	Portland	102.9 FM
WEBB	Augusta	98.5 FM
WWMJ	Bangor	92.9 FM
WOZI	Presque Isle	101.9 FM

CONNECTICUT

WTIC	Hartford	1080 AM
WINY	Putnam	1350 AM
WGCH	Greenwich149	90AM/105.5FM

NFW	HAMPSHI	RF

WFNQ	Nashua	106.3 FM
WPKQ	North Conv	vay 103.7 FM
WSAK	Hampton	102.1 FM
WSHK	Portsmouth/[Dover 105.3 FM
WNNH	Concord	99.1 FM
WLNH	Laconia	98.3 FM
WINQ	Keene	98.7 FM
WTSV	Claremont	94.3, 94.5 FM/
		1230 AM

VERMONT

WCPV	Burlington	101.3 FM
WDEV	Waterbury550	AM/96.1 FM
WDVT	Rutland	94.5 FM
WINQ	Brattleboro	1490 AM

RHODE ISLAND

WPRO	Providence	630, 790 AM
WPRO	Providence	99.7 FM

NEW YORK

WHTK	Rochester	1280 AM
------	-----------	---------