



# NEW ENGLAND PATRIOTS GAME RELEASE





NEW ENGLAND PATRIOTS AT BUFFALO BILLS

**REGULAR SEASON WEEK 18** 







# **TABLE OF CONTENTS**

# 

2022 Schedule Results	3
2022 AFC East Standings	3
2022 Regular Season Statistics	4

Rosters & Depth Chart	8
Matchup Notes	15
What to Look For This Week	19

week 17 Recap	26
Projected Contributors	28

# **INDIVIDUAL AND TEAM NOTES**

Robert Kraft	31
Patriots Team Notes	36
Home Dominance	45
Inside the Numbers	46
Bill Belichick	47
Patriots Offensive Notes	51
Patriots Defensive Notes	57
Special Teams Notes	62
Patriots Playoff Notes	68
Patriots Reference Notes	70
Patriots Football Network	72



# **NEW ENGLAND PATRIOTS**

# **GAME**RELEASE

# **REGULAR SEASON WEEK 18**





# **MEDIA SCHEDULE**

# **ALL TIMES ARE APPROXIMATE**

# **WEDNESDAY, JANUARY 4**

**12:00 p.m.** Bill Belichick Availability **12:35 p.m.** Media access at practice **3:45 p.m.** 2-3 players

# **THURSDAY, JANUARY 5**

**12:35 p.m.** Media access at practice

**3:45 p.m.** 2-3 players

# FRIDAY, JANUARY 6

**11:00 a.m.** Bill Belichick Availability **12:00 p.m.** Media access at practice **1:45 p.m.** 2-3 players

# SATURDAY. JANUARY 7

Team Walkthrough - No media availability

### **SUNDAY, JANUARY 8**

1 p.m. - Patriots at Bills

# **2022 PATRIOTS SCHEDULE**

REGULAR SEASON (8-8)									
Sun., Sept. 11	at	Miami	7-20	L					
Sun., Sept. 18	at	Pittsburgh	17-14	W					
Sun., Sept. 25		Baltimore	26-37	L					
Sun., Oct. 2	at	Green Bay	24-27 (OT)	L					
Sun., Oct. 9		Detroit	29-0	W					
Sun., Oct. 16	at	Cleveland	38-15	W					
Mon., Oct. 24		Chicago	14-33	L					
Sun., Oct. 30	at	N.Y. Jets	22-17	W					
Sun., Nov. 6		Indianapolis	26-3	W					
Sun., Nov. 13		BYE WEEK							
Sun., Nov. 20		N.Y. Jets	10-3	W					
Thurs., Nov. 24	at	Minnesota	26-33	L					
Thurs., Dec. 1		Buffalo	10-24	L					
Mon., Dec. 12	at	Arizona	27-13	W					
Sun., Dec. 18	at	Las Vegas	24-30	L					
Sat., Dec. 24		Cincinnati	18-22	L					
Sun., Jan. 1		Miami	23-21	W					
Sun., Jan. 8	at	Buffalo	1:00 p.m.	CBS					

# **2022 AFC EAST FINAL STANDINGS**

TEAM	W	L	Т	PCT.	PF	PA
Z-Buffalo Bills	12	3	0	.800	420	263
<b>NEW ENGLAND</b>	8	8	0	.500	341	312
Miami Dolphins	8	8	0	.500	386	393
New York Jets	7	9	0	.438	290	305
7-Cinched Division						

# **GAME SUMMARY**

# **NEW ENGLAND PATRIOTS (8-8) AT BUFFALO BILLS (12-3)**

Sunday, January 8, 2023 • Highmark Stadium (71,621) • 1:00 p.m. ET

The New England Patriots raised their record to 8-8 with a 23-21 victory against the Miami Dolphins last week and can secure a playoff berth if they win at Buffalo this week. The Patriots will be looking for their 36th winning season since 1970 and their 25th winning season under Robert Kraft since he purchased the team in 1994. Only Pittsburgh has more winning seasons than New England since 1970 with 38.

New England can also qualify for the playoffs if Pittsburgh, Miami and Tennessee lose this week.

# **BROADCAST INFORMATION**

**TELEVISION:** This week's game will be broadcast by **CBS** and can be seen locally on **WBZ-TV Channel 4. Jim Nantz** will handle play-by-play duties with **Tony Romo** as the color analyst. **Tracy Wolfson** will report from the sidelines. The game will be produced by **Jim Rikhoff** and directed by **Mike Arnold**.

**NATIONAL RADIO:** This week's game will be broadcast by **Sports USA**. **Josh Appel** will handle play-by-play duties with **Brandon Noble** providing analysis.

**LOCAL RADIO:** 98.5 The Sports Hub is the flagship station for the Patriots Radio Network. A complete listing of the network's 33 stations can be found in this press release on page 72. Play-by-play broadcaster **Bob Socci** will call the action along with former Patriots quarterback **Scott Zolak**, who will provide color analysis. The games are produced by **Marc Cappello**.

# **AIMING FOR ANOTHER SEASON**

The Patriots have 35 seasons since the 1970 merger in which the team has finished above .500, second only to the Pittsburgh Steelers (38). New England also had 19 consecutive winning seasons from 2001-19, the second longest streak in NFL history.

# MOST WINNING SEASONS SINCE THE 1970 MERGER

<u>Team</u>	<u>Seasons</u>
Pittsburgh	38
New England	35
Dallas	35
Miami	32
Minnesota	32
Kansas City	30
Denver	29
San Francisco	29

# **WEEK 18 HIGHLIGHTS**

PAGE 15: New England Patriots at Buffalo Bills matchup notes

**PAGE 19:** What To Look For This Week **PAGE 26:** Notes from Last Game

# **MEDIA CONTACTS**

Stacey James, Vice President of Communications, staceyj@patriots.com, 508-326-6868

Aaron Salkin, Director of Communications, aarons@patriots.com, 508-326-6870

Stephanie Burnham, Communications Coordinator, stephanieb@patriots.com, 508-431-7773



WON 8, LOST 8				* RUSHING	No	. Yds Avg	Long TD
09/11 L 7-20	at Miam	i	65,7	36 Stevenson	204	986 4.8	49 5
09/18 W 17-14	at Pitt	sburgh		07 D. Harris	93	415 4.5	30 3
09/25 L 26-37	Baltimo			78 Strong	10	100 10.0	44 1
10/02 L 24-27 OT		_		17 Mac Jones	43	97 2.3	15 1
10/09 W 29- 0	Detroit			78 K. Harris	18	52 2.9	14t 1
10/16 W 38-15	at Clev			31 Bourne	6	39 6.5	29 0
10/24 L 14-33	Chicago			78 Thornton	3	16 5.3	19t 1
10/30 W 22-17	at N.Y.			23 Taylor	10	9 0.9	5 0
11/06 W 26- 3	Indiana	-		78 Smith	1	5 5.0	5 0 5 0
11/20 W 10- 3 11/24 L 26-33	N.Y. Je at Minn			78 Zappe 18 Montgomery	10	0 0.0	5 0 0 0
12/01 L 10-24	Buffalo			78 Mevers	2	-11 -5.5	7 0
12/01 L 10-24 12/12 W 27-13	at Ariz		,	o meyers 51 TEAM		1706 4.2	49 12
12/12 W 2/=13 12/18 L 24-30	at Las			73 OPPONENTS		1708 4.2	38 7
12/18 L 24-30 12/24 L 18-22	Cincinn	-	65,8		No.		Long TD
01/01 W 23-21	Miami	acı		78 Meyers	64	771 12.0	48t 5
01/01 W 23-21 01/08	at Buff	210	05,0	Stevenson	64	393 6.1	40 1
01/00	N.		Opp.	Henry	35	467 13.3	39 2
TOTAL FIRST DOWN		268	296	Bourne	31	389 12.5	41 1
Rushing	5	92	82	Agholor	31	362 11.7	44t 2
Passing		153	184	Smith	27	245 9.1	53 0
Penalty		23	30	Parker	25	460 18.4	43 1
3rd Down: Made	/Att 7	1/202	90/229	Thornton	21	234 11.1	29 2
3rd Down Pct.		35.1	39.3	D. Harris	16	93 5.8	15 0
4th Down: Made	/Att	3/11	10/27	Strong	7	42 6.0	16 0
4th Down Pct.		27.3	37.0	Mar. Jones	4	78 19.5	48t 1
POSSESSION AVG.		28:40	31:20	Montgomery	3	15 5.0	7 1
TOTAL NET YARDS		5007	5147	Humphrey	2	20 10.0	11 0
Avg. Per Game		312.9	321.7	Taylor	1	8 8.0	8 0
Total Plays		942	1033	Zappe	1	-6 -6.0	-6 0
Avg. Per Play		5.3	5.0	TEAM	332	3571 10.8	53 16
NET YARDS RUSHIN	G	1706	1703	OPPONENTS	345	3775 10.9	63 25
Avg. Per Game		106.6	106.4	* INTERCEPTION	ONS No.	Yds Avg	Long TD
Total Rushes		402	416	Jo. Jones	4	89 22.3	55 1
NET YARDS PASSIN	G	3301	3444	Dugger	3	55 18.3	39t 2
Avg. Per Game		206.3	215.3	McCourty	3	36 12.0	36 0
Sacked/Yards L	ost 4	0/270	52/331	Mar. Jones	2	87 43.5	69t 1
Gross Yards		3571	3775	Ja. Jones	2	40 20.0	40t 1
Att./Completio		0/332	565/345	Mills	2	28 14.0	15 0
Completion Pct		66.4	61.1	Bryant	1	11 11.0	11 0
Had Intercepte		11	18	Bentley	1	7 7.0	7 0
PUNTS/AVERAGE NET PUNTING AVG.		76/41.8	68/45.0	TEAM	18	353 19.6	69t 5
		76/35.7	68/38.4	OPPONENTS	11	109 9.9	42 0
PENALTIES/YARDS	10	2/821	87/679	* PUNTING	No. Yds A	Avg Net TB	In Lg B
PENALTIES/YARDS FUMBLES/BALL LOS	10	2/821 22/9	87/679 22/9	* PUNTING Palardy	No. Yds 2 38 1620 42	Avg Net TB 2.6 36.2 5	<b>In Lg B</b> 9 58 1
PENALTIES/YARDS FUMBLES/BALL LOS TOUCHDOWNS	10	2/821 22/9 36	87/679 22/9 35	* PUNTING Palardy Bailey	No. Yds 2 38 1620 42 37 1557 42	Avg Net TB 2.6 36.2 5 2.1 35.3 5	In Lg B 9 58 1 12 62 0
PENALTIES/YARDS FUMBLES/BALL LOS TOUCHDOWNS Rushing	10	2/821 22/9 36 12	87/679 22/9 35 7	* PUNTING Palardy Bailey TEAM	No. Yds 2 38 1620 42 37 1557 42 76 3177 41	Avg Net TB 2.6 36.2 5 2.1 35.3 5 1.8 35.7 10	In Lg B 9 58 1 12 62 0 21 62 1
PENALTIES/YARDS FUMBLES/BALL LOS TOUCHDOWNS Rushing Passing	10	2/821 22/9 36 12 16	87/679 22/9 35 7 25	* PUNTING Palardy Bailey TEAM OPPONENTS	No. Yds 4 38 1620 42 37 1557 42 76 3177 41 68 3062 45	Avg Net TB 2.6 36.2 5 2.1 35.3 5 1.8 35.7 10 5.0 38.4 3	In Lg B 9 58 1 12 62 0 21 62 1 25 69 1
PENALTIES/YARDS FUMBLES/BALL LOS TOUCHDOWNS Rushing Passing Returns	10 T	2/821 22/9 36 12 16 8	87/679 22/9 35 7 25 3	* PUNTING Palardy Bailey TEAM OPPONENTS * PUNT RETURN	No. Yds 2 38 1620 42 37 1557 42 76 3177 41 68 3062 45 NS Ret FG	Avg         Net         TB           2.6         36.2         5           2.1         35.3         5           1.8         35.7         10           5.0         38.4         3           C         Yds         Avg	In Lg B 9 58 1 12 62 0 21 62 1 25 69 1 Long TD
PENALTIES/YARDS FUMBLES/BALL LOS TOUCHDOWNS Rushing Passing Returns * SCORE BY PERIO	T 10	2/821 22/9 36 12 16 8	87/679 22/9 35 7 25 3 <b>Q4 OT P</b>	* PUNTING Palardy Bailey TEAM OPPONENTS * PUNT RETURN	No. Yds 2 38 1620 42 37 1557 42 76 3177 41 68 3062 45 NS Ret FC	Avg Net TB 2.6 36.2 5 2.1 35.3 5 1.8 35.7 10 5.0 38.4 3 C Yds Avg 8 337 13.0	In Lg B 9 58 1 12 62 0 21 62 1 25 69 1 Long TD ) 84t 1
PENALTIES/YARDS FUMBLES/BALL LOS TOUCHDOWNS RUSHING PASSING RETURNS * SCORE BY PERIO TEAM	10 T DS Q1 39	2/821 22/9 36 12 16 8 <b>Q2 Q3</b> 99 113	87/679 22/9 35 7 25 3 <b>Q4 OT P</b> 90 0 3	* PUNTING Palardy Bailey TEAM OPPONENTS * PUNT RETURN TS Mar. Jones Bryant	No. Yds 2 38 1620 42 37 1557 42 76 3177 41 68 3062 45 NS Ret FC 26 8	Avg Net TB 2.6 36.2 5 2.1 35.3 5 1.8 35.7 10 5.0 38.4 3 C Yds Avg 8 337 13.0 2 56 5.6	9 58 1 12 62 0 21 62 1 25 69 1 Long TD 84t 1 16 0
PENALTIES/YARDS FUMBLES/BALL LOS TOUCHDOWNS RUSHING PASSING RETURNS * SCORE BY PERIO TEAM OPPONENTS	10 T DS Q1 39 51	2/821 22/9 36 12 16 8 <b>Q2 Q3</b> 99 113 121 56	87/679 22/9 35 7 25 3 <b>Q4 OT P</b> 90 0 3 81 3 3	* PUNTING Palardy Bailey TEAM OPPONENTS * PUNT RETURN PS Mar. Jones 11 Bryant 12 TEAM	No. Yds 2 38 1620 42 37 1557 42 76 3177 41 68 3062 45 NS Ret F0 26 8 10 2 36 10	Avg Net TB 2.6 36.2 5 2.1 35.3 5 1.8 35.7 10 5.0 38.4 3 C Yds Avg 8 337 13.0 2 56 5.6 3 393 10.9	Tn Lg B 9 58 1 12 62 0 21 62 1 25 69 1 Long TD 84t 1 16 0 84t 1
PENALTIES/YARDS FUMBLES/BALL LOS TOUCHDOWNS Rushing Passing Returns * SCORE BY PERIO TEAM OPPONENTS * SCORING T	10 T S Q1 39 51 S D Ru Pa-	2/821 22/9 36 12 16 8 22 23 99 113 121 56 Rt K-PAT	87/679 22/9 35 7 25 3 <b>Q4 OT P</b> 90 0 3 81 3 3	* PUNTING Palardy Bailey TEAM OPPONENTS * PUNT RETURN MAR. Jones 11 Bryant 2 TEAM OPPONENTS	No. Yds 2 38 1620 42 37 1557 42 76 3177 41 68 3062 45 NS Ret FG 26 8 10 2 36 10 32 1	Avg Net TB 2.6 36.2 5 2.1 35.3 5 2.8 35.7 10 5.0 38.4 3 6. Yds Avg 8 337 13.6 2 56 5.6 0 393 10.9 7 261 8.2	9 58 1 12 62 0 21 62 1 25 69 1  Long TD 84t 1 16 0 84t 1 2 43 0
PENALTIES/YARDS FUMBLES/BALL LOS TOUCHDOWNS Rushing Passing Returns * SCORE BY PERIO TEAM OPPONENTS * SCORING T Folk	10 DS Q1 39 51 D-Ru-Pa-0 0 0 0	2/821 22/9 36 12 16 8 22 Q3 99 113 121 56 Rt K-PAT 0 30/33	87/679 22/9 35 7 25 3 <b>Q4 OT P</b> 90 0 3 81 3 <b>FG S P</b> 31/36 0 1:	* PUNTING Palardy Bailey TEAM OPPONENTS * PUNT RETURN MAR. Jones 11 Bryant 12 TEAM OPPONENTS 3 * KICKOFF RET	No. Yds 2 38 1620 42 37 1557 42 76 3177 42 68 3062 45 NS Ret FC 26 8 10 2 36 10 32 1 FURNS No.	Avg Net TB 2.6 36.2 5 2.1 35.3 5 2.1 35.7 10 3.0 38.4 3 C Yds Avg 8 337 13.0 2 56 5.6 0 393 10.9 7 261 8.2 Yds Avg I	The light   B
PENALTIES/YARDS FUMBLES/BALL LOS TOUCHDOWNS RUSHING PASSING RETURNS * SCORE BY PERIO TEAM OPPONENTS * SCORING TFOLK Stevenson	DS Q1 39 51 D-Ru-Pa- 0 0 0 0 6 5 1	2/821 22/9 36 12 16 8 22 Q3 99 113 121 56 Rt K-PAT 0 30/33	87/679 22/9 35 7 7 25 3  Q4 OT P 90 0 3 81 3 3  FG S P 31/36 0 1:	* PUNTING Palardy Bailey TEAM OPPONENTS * PUNT RETURN  RS Mar. Jones 11 Bryant 12 TEAM OPPONENTS 27 TEAM OPPONENTS 38 * KICKOFF RET 36 Mar. Jones	No. Yds 2 38 1620 42 37 1557 42 76 3177 41 68 3062 45 NS Ret FO 26 8 10 2 36 10 32 1' FURNS No.	Avg Net TB 2.6 36.2 5 2.1 35.3 5 1.8 35.7 10 5.0 38.4 3 C Yds Avg 8 337 13.0 2 56 5.6 0 393 10.9 7 261 8.2 Yds Avg I 563 24.5	9 58 1 12 62 0 21 62 1 25 69 1  Long TD 84 1 6 84 1 6 84 1 2 43 0  Long TD 46 0
PENALTIES/YARDS FUMBLES/BALL LOS TOUCHDOWNS RUSHING PASSING RETURNS * SCORE BY PERIO TEAM OPPONENTS * SCORING T Folk Stevenson Meyers	DS Q1 39 51 D-Ru-Pa- 0 0 0 6 5 1 5 0 5	2/821 22/9 36 12 16 8 22 Q3 99 113 121 56 Rt K-PAT 0 30/33 0	87/679 22/9 35 7 25 3 Q4 OT P 90 0 3 81 3 3 FG S P 31/36 0 1:	* PUNTING Palardy Bailey TEAM OPPONENTS * PUNT RETURN  IS MAR. Jones II Bryant IZ TEAM OPPONENTS OPPONENTS II BYANT II BYANT II BYANT II OPPONENTS I	No. Yds 2 38 1620 42 37 1577 42 76 3177 41 68 3062 45 10 2 36 10 32 1 FURNS No. 23 5	Avg Net TB 2.6 36.2 5 2.1 35.3 5 2.0 38.4 3 2 Yds Avg 2 56 5.6 3 393 10.9 7 261 8.2 Yds Avg I 563 24.5 115 23.0	The   Lg   B   9   58   1   12   62   0   21   62   1
PENALTIES/YARDS FUMBLES/BALL LOS TOUCHDOWNS Rushing Passing Returns * SCORE BY PERIO TEAM OPPONENTS * SCORING T Folk Stevenson Meyers Dugger	DS Q1 39 51 D-Ru-Pa- 0 0 0 0 5 1 5 0 5 3 0 0	2/821 22/9 36 12 16 8 22 Q3 99 113 121 56 Rt K-PAT 0 30/33 0 0 3	87/679 22/9 35 7 25 3  Q4 OT P 90 0 3 81 3 3 FG S P 31/36 0 1:	* PUNTING Palardy Bailey TEAM OPPONENTS * PUNT RETURN TS H Bryant 1 Bryant 1 TEAM OPPONENTS 3 KICKOFF RET 4 KICKOFF RET 5 Strong 8 Smith	No. Yds 2 38 1620 42 37 1577 42 76 3177 41 68 3062 45 8 Ret FG 26 8 10 22 36 10 32 1  FURNS No. 23 5 2	Avg Net TB 2.6 36.2 5 2.1 35.3 5 2.1 35.3 7 5.0 38.4 3 C Yds Avg 8 337 13.6 2 56 5.6 0 393 10.9 7 261 8.2 Yds Avg I 563 24.5 115 23.0 31 15.5	Tn   Lg   B   9   58   1   12   62   0   21   62   1
PENALTIES/YARDS FUMBLES/BALL LOS TOUCHDOWNS Rushing Passing Returns * SCORE BY PERIO TEAM OPPONENTS * SCORING T Folk Stevenson Meyers Dugger D. Harris	DS Q1 399 51 D-Ru-Pa- 0 0 0 0 6 5 1 5 0 5 3 0 0 3 3 0	2/821 22/9 36 12 16 8 <b>Q2 Q3</b> 99 113 121 56 <b>Rt K-PAT</b> 0 30/33 0 0 3	87/679 22/9 35 7 25 3  Q4 OT P 90 0 3 81 3 3 FG S P 31/36 0 1 0 0 0 0 0 0	* PUNTING Palardy Bailey TEAM OPPONENTS * PUNT RETURN MAR. Jones 1 Bryant 1 ETAM OPPONENTS 3 * KICKOFF RET 36 MAR. Jones 38 Smith 18 Dugger	No. Yds 2 38 1620 42 37 1577 42 76 3177 41 68 3062 45 10 2 36 10 32 1 FURNS No. 23 5	Avg Net TB 2.6 36.2 5 2.1 35.3 5 3.0 38.4 3 C Yds Avg 8 337 13.0 2 56 5.6 3 393 10.9 7 261 8.2 Yds Avg I 563 24.5 115 23.0 31 15.5 37 37.0	The Light   B   9   58   1   12   62   0   21   62   1
PENALTIES/YARDS FUMBLES/BALL LOS TOUCHDOWNS RUSHING PASSING RETURNS * SCORE BY PERIO TEAM OPPONENTS * SCORING T Folk Stevenson Meyers Dugger D. Harris Mar. Jones	DS Q1 399 51 D-Ru-Pa- 0 0 0 0 6 5 1 5 0 5 3 0 0 3 3 0	2/821 22/9 36 12 16 8 22 Q3 99 113 121 56 Rt K-PAT 0 30/33 0 0 3	87/679 22/9 35 7 25 3  Q4 OT P 90 0 3 81 3 3 FG S P 31/36 0 1 0 0 0 0 0 0	* PUNTING Palardy Bailey TEAM OPPONENTS * PUNT RETURN TS H Bryant 1 Bryant 1 TEAM OPPONENTS 3 KICKOFF RET 4 KICKOFF RET 5 Strong 8 Smith	No. Yds 2 38 1620 42 37 1557 42 76 3177 42 68 3062 45  NS Ret FC 26 8 10 22 36 10 32 1' FURNS No. 23 5 2	Avg Net TB 2.6 36.2 5 2.1 35.3 5 2.1 35.7 10 5.0 38.4 3 C Yds Avg 8 337 13.0 2 566 5.6 0 393 10.9 7 261 8.2 Yds Avg I 563 24.5 115 23.0 31 15.5 37 37.0 28 28.0	The Leg   B   9   58   1   12   62   0   1   25   69   1
PENALTIES/YARDS FUMBLES/BALL LOS TOUCHDOWNS RUSHING PASSING RETURNS * SCORE BY PERIO TEAM OPPONENTS * SCORING T Folk Stevenson Meyers Dugger D. Harris Mar. Jones Thornton	DS Q1 39 51 D-Ru-Pa- 0 0 0 0 6 5 1 5 0 5 3 0 0 3 3 0 0 3 0 1	2/821 22/9 36 12 16 8 22 Q3 99 113 121 56 Rt K-PAT 0 30/33 0 0 3 0 2	87/679 22/9 35 7 25 3 Q4 OT P 90 0 3 81 3 3 FG S P 31/36 0 1 0 0 0 0 0 0	* PUNTING Palardy Bailey TEAM OPPONENTS * PUNT RETURN TS Mar. Jones 11 Bryant 12 TEAM OPPONENTS 23 * KICKOFF RET 24 Mar. Jones 25 Strong 26 Strong 27 Strong 28 Smith 28 Montgomery	No. Yds 2 38 1620 42 37 1577 42 76 3177 41 68 3062 45 8 Ret F( 26 4 10 2 36 10 32 1  FURNS No. 23 5 2 1 1 32	Avg Net TB 2.6 36.2 5 2.1 35.3 5 2.1 35.7 10 5.0 38.4 3 C Yds Avg 8 337 13.0 2 56 5.6 0 393 10.9 7 261 8.2 Yds Avg I 563 24.5 115 23.0 31 15.5 37 37.0 28 28.0	The Lg   B   9   58   1   12   62   0   21   62   1   25   69   1
PENALTIES/YARDS FUMBLES/BALL LOS TOUCHDOWNS Rushing Passing Returns  * SCORE BY PERIO TEAM OPPONENTS * SCORING T Folk Stevenson Meyers Dugger D. Harris Mar. Jones Thornton Agholor	DS Q1 39 51 D-Ru-Pa- 0 0 0 0 6 5 1 5 0 5 3 0 0 3 0 0 3 0 1 3 1 2	2/821 22/9 36 12 16 8 22 Q3 99 113 121 56 Rt K-PAT 0 30/33 0 0 3 0 2 0	87/679 22/9 35 7 25 3  Q4 OT P 90 0 3 81 3 3 FG S P 31/36 0 1: 0 0 0 0 0 0 0 0	* PUNTING Palardy Bailey TEAM OPPONENTS * PUNT RETURN MAR. Jones 15 Bryant 2 TEAM OPPONENTS 33 * KICKOFF RE7 36 MAR. Jones 32 Strong 38 Smith 38 Dugger 38 Montgomery 38 TEAM 42 OPPONENTS	No. Yds 2 38 1620 42 37 1557 42 68 3062 45 8	Avg Net TB 2.6 36.2 5 1.1 35.3 5 1.8 35.7 10 5.0 38.4 3 C Yds Avg 8 337 13.6 2 56 5.6 0 393 10.9 7 261 8.2 Yds Avg I 563 24.5 115 23.0 31 15.5 37 37.0 28 28.0 774 24.2	The Leg   B   9   58   1   12   62   0   1   25   69   1
PENALTIES/YARDS FUMBLES/BALL LOS TOUCHDOWNS Rushing Passing Returns  * SCORE BY PERIO TEAM OPPONENTS * SCORING T Folk Stevenson Meyers Dugger D. Harris Mar. Jones Thornton Agholor Henry	DS Q1 39 51 D-Ru-Pa- 0 0 0 6 5 1 5 0 5 3 0 0 3 3 0 3 3 0 3 1 2 2 0 2	2/821 22/9 36 12 16 8 <b>Q2 Q3</b> 99 113 121 56 <b>Rt K-PAT</b> 0 30/33 0 0 3 0 2 0 0 0	87/679 22/9 35 7 25 3  Q4 OT P 90 0 3 81 3 3 FG S P 31/36 0 1 0 0 0 0 0 0 0 0 0 0 0 0 0 0	* PUNTING Palardy Bailey TEAM OPPONENTS * PUNT RETURN  IS MAR. Jones II Bryant II Bryant II BYANT II B	No. Yds 2 38 1620 42 37 1557 42 76 3177 42 68 3062 45 8	Avg Net TB 2.6 36.2 5 2.1 35.3 5 2.1 35.3 7 3.0 38.4 3 C Yds Avg B 337 13.0 C 56 5.6 C 393 10.9 7 261 8.2 Yds Avg I 563 24.5 115 23.0 31 15.5 37 37.0 28 28.0 774 24.2 2098 22.9	The Leg   B   9   58   1   12   62   0   1   25   69   1
PENALTIES/YARDS FUMBLES/BALL LOS TOUCHDOWNS Rushing Passing Returns  * SCORE BY PERIO TEAM OPPONENTS  * SCORING T Folk Stevenson Meyers Dugger D. Harris Mar. Jones Thornton Agholor Henry Vizcaino LG	DS Q1 399 51 D-Ru-Pa- 0 0 0 06 5 1 5 0 5 3 0 0 3 3 0 1 3 0 1 3 1 2 2 0 2 2 0 2	2/821 22/9 36 12 16 8 <b>Q2 Q3</b> 99 113 121 56 <b>Rt K-PAT</b> 0 30/33 0 0 3 0 2 0 0 0	87/679 22/9 35 7 25 3  Q4 OT P 90 0 3 81 3 3 FG S P 31/36 0 1: 0 0 0 0 0 0 0 0	* PUNTING Palardy Bailey TEAM OPPONENTS * PUNT RETURN MAR. Jones 18 Pryant 2 TEAM OPPONENTS 3 * KICKOFF RET 36 MAR. Jones 32 Strong 38 Smith 38 Dugger 38 Montgomery 38 TEAM 20 OPPONENTS 4 FIELD GOALS	No. Yds 2 38 1620 42 37 1557 42 76 3177 42 68 3062 45 8	Avg Net TB 2.6 36.2 5 2.1 35.3 5 2.1 35.3 5 3.0 38.4 3 C Yds Avg 8 337 13.0 2 56 5.6 0 393 10.9 7 261 8.2 Yds Avg I 563 24.5 115 23.0 31 15.5 37 37.0 28 28.0 774 24.2 1098 22.9 9 30-39 40-4 3 8/8 10/1	The Let   B
PENALTIES/YARDS FUMBLES/BALL LOS TOUCHDOWNS Rushing Passing Returns * SCORE BY PERIO TEAM OPPONENTS * SCORING T Folk Stevenson Meyers Dugger D. Harris Mar. Jones Thornton Agholor Henry Vizcaino LG Bourne	DS Q1 39 51 D-Ru-Pa- 0 0 0 0 6 5 1 5 0 5 3 0 0 3 0 1 3 1 2 2 0 2 0 0 0 0	2/821 22/9 36 12 16 8 <b>Q2 Q3</b> 99 113 121 56 <b>Rt K-PAT</b> 0 30/33 0 0 3 0 2 0 0 0 3 0 0 3 0 0 0 3 0 0 0 0 0 0 0 0 0 0 0 0 0	87/679 22/9 35 7 25 3  Q4 OT P 90 0 3 81 3 3 FG S P 31/36 0 1 0 0 0 0 0 0 0 0 0 0 0 0 0 0 0 0 0 0	* PUNTING Palardy Bailey TEAM OPPONENTS * PUNT RETURN MAR. Jones Bryant 12 TEAM OPPONENTS 3 * KICKOFF RET 36 MAR. Jones 32 Strong 38 Smith 38 Smith 48 Dugger 48 Montgomery 48 TEAM OPPONENTS 4 FIELD GOALS 5 FOIL	No. Yds 2 38 1620 42 37 1557 42 76 3177 41 68 3062 45  NS Ret FC 26 8 10 2 36 10 32 1  FURNS No. 23 5 2 1 1 1 32 48 1 5 1-19 20-28	Avg Net TB 2.6 36.2 5 2.1 35.3 5 2.8 35.7 10 5.0 38.4 3 C Yds Avg 8 337 13.6 2 56 5.6 0 393 10.9 7 261 8.2 Yds Avg I 563 24.5 37 37.0 31 15.5 37 37.0 28 28.0 774 24.2 1098 22.9 9 30-39 40-4 8 8 8 8 8 10/1	Tn   Lg   B   9   58   1   12   62   0   1   25   69   1   Long   TD   0   84t   1   2   43   0   0   0   6   6   0   37   0   28   0   46   0   97t   1   1   1   1   1   1   1   1   1
PENALTIES/YARDS FUMBLES/BALL LOS TOUCHDOWNS Rushing Passing Returns * SCORE BY PERIO TEAM OPPONENTS * SCORING T Folk Stevenson Meyers Dugger D. Harris Mar. Jones Thornton Agholor Henry Vizcaino LG Bourne K. Harris	DS Q1 D-Ru-Pa- 0 0 0 0 6 5 1 5 0 5 3 0 0 3 3 0 1 3 1 2 2 0 2 2 0 2 0 0 0 1 0 1	2/821 22/9 36 12 16 8 22 Q3 99 113 121 56	87/679 22/9 35 7 25 3  Q4 OT P 90 0 3 81 3 3  FG S P 31/36 0 1 0 0 0 0 0 0 0 0 2/ 2 0 0	* PUNTING Palardy Bailey TEAM OPPONENTS * PUNT RETURN  IS OPPONENTS OPPONENTS STAM SOPPONENTS FOLK SOPPONENTS STAM SOPPONENTS SOPPO	No. Yds 2 38 1620 42 37 1577 42 76 3177 41 68 3062 45 8 Ret FG 26 6 10 2 36 10 32 1  FURNS No. 23 5 2 1 1 32 48 1 32 48 1 5 1-19 20-28 0/ 0 0 / 0	Avg Net TB 2.6 36.2 5 2.1 35.3 5 2.1 35.3 7 5.0 38.4 3 C Yds Avg 8 337 13.6 2 56 5.6 0 393 10.9 7 261 8.2 Yds Avg I 563 24.5 131 15.5 37 37.0 28 28.0 774 24.2 1098 22.9 9 30-39 40-4 8 8/8 10/1 8 8/8 10/1	The Leg   B   9   58   1   12   62   0   1   25   69   1
PENALTIES/YARDS FUMBLES/BALL LOS TOUCHDOWNS Rushing Passing Returns  * SCORE BY PERIO TEAM OPPONENTS * SCORING T Folk Stevenson Meyers Dugger D. Harris Mar. Jones Thornton Agholor Henry Vizcaino LG Bourne K. Harris Ja. Jones	DS Q1 39 51 D-Ru-Pa- 0 0 0 6 5 1 5 0 5 3 0 0 3 3 0 1 3 1 2 2 0 2 2 0 2 2 0 0 0 1 0 1 1 0 1	2/821 22/9 36 12 16 8 22 Q3 99 113 121 56 Rt K-PAT 0 30/33 0 0 3 0 2 0 0 0 3/3 0 0 0 3/3	87/679 22/9 35 7 25 3  Q4 OT P 90 0 3 81 3 3 FG S P 31/36 0 1: 0 0 0 0 0 0 0 2/ 2 0 0 0	* PUNTING Palardy Bailey TEAM OPPONENTS * PUNT RETURN MAR. Jones 11 Bryant 12 TEAM OPPONENTS 23 * KICKOFF RET 36 MAR. Jones 38 Smith 18 Dugger 18 Montgomery 18 TEAM 19 OPPONENTS 20 PPONENTS 21 * FIELD GOALS 22 FOLK 23 FOLK 24 FOLK 25 FOLK 26 TEAM 27 OPPONENTS 28 FOLK 28 FOLK 29 FOLK 20 OPPONENTS 38 FOLK 48 FOLK 49 FOLK 40 OPPONENTS	No. Yds 2 38 1620 42 37 1557 42 76 3177 41 68 3062 45 8	Avg Net TB 2.6 36.2 5 2.1 35.3 5 2.1 35.3 7 3.0 38.4 3 C Yds Avg B 337 13.6 C 5.6 5.6 C 393 10.9 7 261 8.2 Yds Avg I 563 24.5 115 23.0 31 15.5 37 37.0 28 28.0 774 24.2 2098 22.9 8 30-39 40-4 8 8/8 10/1 0 1/ 1 1/ 0 8/1 8/1	The Leg   B   9   58   1   12   62   0   12   125   69   1
PENALTIES/YARDS FUMBLES/BALL LOS TOUCHDOWNS Rushing Passing Returns * SCORE BY PERIO TEAM OPPONENTS * SCORING T Folk Stevenson Meyers Dugger D. Harris Mar. Jones Thornton Agholor Henry Vizcaino LG Bourne K. Harris Ja. Jones Jo. Jones	DS Q1 399 51 D-Ru-Pa- 0 0 0 0 6 5 1 5 3 0 0 3 3 0 1 3 3 0 1 2 2 0 2 2 0 2 0 0 0 0 1 0 1 1 1 0 0	2/821 22/9 36 12 16 8 99 113 121 56 Rt K-PAT 0 30/33 0 0 3 0 0 0 0 0 0 0 0 0 0 0 0 0	87/679 22/9 35 7 25 3  Q4 OT P 90 0 3 81 3 3 FG S P 31/36 0 1 0 0 0 0 0 0 0 0 0 0 0 0 0 0 0 0 0 0	* PUNTING Palardy Bailey TEAM OPPONENTS * PUNT RETURN MAR. Jones HES OPPONENTS 3 * KICKOFF RET 36 MAR. Jones 82 Strong 83 Smith 84 Dugger 85 Montgomery 86 TEAM 86 VIZCAINO LG 86 TEAM 96 VIZCAINO LG 86 TEAM 86 VIZCAINO LG 86 TEAM 86 OPPONENTS 96 Folk: () (28G,	No. Yds 2 38 1620 42 37 1557 42 76 3177 42 68 3062 45 NS Ret FC 26 8 10 22 36 10 32 1' FURNS No. 23 5 2 1 1 1 32 48 1 5 1-19 20-25 1/ 1 8/ 8 0/ 0 0 // 0 3/ 3	Avg Net TB 2.6 36.2 5 1.1 35.3 5 1.8 35.7 10 5.0 38.4 3 2 Yds Avg 8 337 13.0 8 337 13.0 7 261 8.2 Yds Avg 1 7 261 8.2 Yds Avg 1 7 261 8.2 0 31 15.5 37 37.0 28 28.0 774 24.2 098 22.9 9 30-39 40-4 8 8 8 10/1 0 1/ 1 1/ 0 8 /8 10/1 0 3 9/10 8/1 0 (376,326,	In Lg B 9 58 1 12 62 0 12 69 1 Long TD 0 84 t 1 2 43 0
PENALTIES/YARDS FUMBLES/BALL LOS TOUCHDOWNS Rushing Passing Returns  * SCORE BY PERIO TEAM OPPONENTS * SCORING T Folk Stevenson Meyers Dugger D. Harris Mar. Jones Thornton Agholor Henry Vizcaino LG Bourne K. Harris Ja. Jones Jo. Jones Mac Jones Mac Jones Mac Jones Mac Jones McMillan	DS Q1 39 51 D-Ru-Pa- 0 0 0 6 5 1 5 0 5 3 0 0 3 3 0 1 3 1 2 2 0 2 0 0 0 1 0 1 1 1 0 0 1 0 0	2/821 22/9 36 12 16 8	87/679 22/9 35 7 25 3  Q4 OT P 90 0 3 81 3 3  FG S P 31/36 0 1: 0 0 0 0 0 0 0 0 0 0 0 0 0 0 0 0 0 0 0	* PUNTING Palardy Bailey TEAM OPPONENTS * PUNT RETURN  MAR. JONES HI BYANT 1.2 TEAM OPPONENTS 3 * KICKOFF RET 36 MAR. JONES 42 Strong 8 Smith 8 Dugger 8 Montgomery 8 TEAM 1.2 OPPONENTS 1.2 * FIELD GOALS 9 FOIK 6 Vizcaino LG 6 TEAM 6 OPPONENTS 6 FOIK: () (28G, 6 29G) (19G, 45N)	No. Yds 2 38 1620 42 37 1557 42 76 3177 41 68 3062 45  NS Ret FC 26 8 10 2 36 16 32 1  FURNS No. 23 5 2 1 1 1 32 48 1 5 1-19 20-28 1/ 1 8/ 8 0/ 0 0 0/ 6 1/ 1 8/ 8 0/ 0 3/ 3 52N) (35G,50G) (37 552N) (35G,50G) (37	Avg Net TB 2.6 36.2 5 1.1 35.3 5 1.8 35.7 10 5.0 38.4 3 C Yds Avg 8 337 13.6 2 56 5.6 0 393 10.9 7 261 8.2 Yds Avg I 563 24.5 37 37.0 28 28.0 774 24.2 1098 22.9 9 30-39 40-4 8 8 10/1 8 8 / 8 10/1 8 8 / 8 10/1 8 8 / 8 10/1 8 8 / 8 10/1 8 8 / 8 10/1 8 8 / 8 10/1 8 8 / 8 10/1 8 8 / 8 10/1 8 8 / 8 10/1 8 8 / 8 10/1 8 8 / 8 10/1 8 8 / 8 10/1 8 9/10 8/1	In Lg B 9 58 1 12 62 0 21 62 1 25 69 1 Long TD 0 84t 1 2 43 0
PENALTIES/YARDS FUMBLES/BALL LOS TOUCHDOWNS Rushing Passing Returns  * SCORE BY PERIO TEAM OPPONENTS * SCORING T Folk Stevenson Meyers Dugger D. Harris Mar. Jones Thornton Agholor Henry Vizcaino LG Bourne K. Harris Ja. Jones Jo. Jones Mac Jones Mac Jones Mac Jones Mac Jones McMillan	DS Q1 399 51 D-Ru-Pa- 0 0 0 0 6 5 1 5 0 5 3 0 0 3 3 0 1 3 1 2 2 0 2 2 0 2 2 0 0 0 1 1 1 0 1 0 0 1 0 0 1 0 0 1 0 0 1 0 0	2/821 22/9 36 12 16 8 22 Q2 99 13 121 56	87/679 22/9 35 7 25 3  Q4 OT P 90 0 3 81 3 3  FG S P 31/36 0 1: 0 0 0 0 0 0 0 0 0 0 0 0 0 0 0 0 0 0 0	* PUNTING Palardy Bailey TEAM OPPONENTS * PUNT RETURN TS Mar. Jones 15 Pryant 12 TEAM OPPONENTS 33 * KICKOFF RET 34 STEAM BE SHORT BE SMITH BURGER B	No. Yds 2 38 1620 42 37 1557 42 76 3177 41 68 3062 45 8 Ret FG 26 6 10 2 36 10 32 1  FURNS No.  23 5 2 1 1 32 48 1 32 48 1 0/ 0 0/ 0 1/ 1 8/ 8 0/	Avg Net TB 2.6 36.2 5 2.1 35.3 5 2.1 35.3 7 5.0 38.4 3 C Yds Avg 8 337 13.6 2 56 5.6 2 36 5.6 3 393 10.9 7 261 8.2 Yds Avg I 5.63 24.5 15.5 37 37.0 28 28.0 774 24.2 1098 22.9 9 30-39 40-4 8 8/8 10/1 6 8/8 10/1 6 8/9 30,76,326,56) (496,57,526) (496,57,526) (496,57,526) (496,57,526) (496,57,526) (496,57,526) (496,57,526) (496,57,526) (496,57,526) (496,57,526) (496,57,526) (496,57,57,576)	In Lg B 9 58 1 12 62 0 21 62 1 25 69 1 Long TD 0 84t 1 2 43 0
PENALTIES/YARDS FUMBLES/BALL LOS TOUCHDOWNS RUSHING PASSING RETURNS * SCORE BY PERIO TEAM OPPONENTS * SCORING T Folk Stevenson Meyers Dugger D. Harris Mar. Jones Thornton Agholor Henry Vizcaino LG Bourne K. Harris Ja. Jones Jo. Jones Mac Jones McMillan Montgomery Parker	DS Q1 39 51 D-Ru-Pa- 0 0 0 0 6 5 1 5 0 5 3 0 0 3 3 0 1 3 1 2 2 0 2 2 0 2 0 0 0 0 1 0 1 1 0 0 1 1 0 0 1 0 0 1 0 0 1 0 1 1 0 0 1 0 0 1 0 1 1 0 0 1 0 1	2/821 22/9 36 12 16 8 22 Q3 99 113 121 56	87/679 22/9 35 7 25 3  Q4 OT P 90 0 3 81 3 3 FG S P 31/36 0 1: 0 0 0 0 0 0 0 2/ 2 0 0 0 0 0 0 0 0 0 0 0 0 0 0 0 0 0 0 0	* PUNTING Palardy Bailey TEAM OPPONENTS * PUNT RETURN  MAR. JONES 11 Bryant 12 TEAM OPPONENTS 23 * KICKOFF RET 36 MAR. JONES 32 Strong 38 Smith 38 Dugger 38 Montgomery 48 TEAM 20 OPPONENTS 4 FIELD GOALS 4 FIELD GOALS 5 FOLK 6 Vizcaino LG 6 TEAM 6 OPPONENTS 6 FOLK: () (28G, 6 29G) (19G, 45N) 6 43G, 28G) (24G, 6 (51G, 23G) (24G, 6	No. Yds 2 38 1620 42 37 1557 42 76 3177 41 68 3062 45 8	Avg Net TB 2.6 36.2 5 2.1 35.3 5 2.1 35.3 7 5.0 38.4 3 C Yds Avg 8 337 13.6 2 56 5.6 2 36 5.6 3 393 10.9 7 261 8.2 Yds Avg I 5.63 24.5 15.5 37 37.0 28 28.0 774 24.2 1098 22.9 9 30-39 40-4 8 8/8 10/1 6 8/8 10/1 6 8/9 30,76,326,56) (496,57,526) (496,57,526) (496,57,526) (496,57,526) (496,57,526) (496,57,526) (496,57,526) (496,57,526) (496,57,526) (496,57,526) (496,57,526) (496,57,57,576)	In Lg B 9 58 1 12 62 0 21 62 1 25 69 1 Long TD 0 84t 1 2 43 0
PENALTIES/YARDS FUMBLES/BALL LOS TOUCHDOWNS Rushing Passing Returns * SCORE BY PERIO TEAM OPPONENTS * SCORING T Folk Stevenson Meyers Dugger D. Harris Mar. Jones Thornton Agholor Henry Vizcaino LG Bourne K. Harris Ja. Jones Jones Mc Jones Mc Jones Mc Jones Mc Millan Montgomery Parker Strong	DS Q1 39 51 D-Ru-Pa- 0 0 0 0 5 1 5 0 5 3 0 0 3 3 0 1 3 1 2 2 0 2 0 0 2 0 0 0 1 0 1 1 1 0 0 1 0 1 1 0 1 0 0 1 1 0 0 1 1 0 0 1 1 0 0 1 1 0 0 1 1 0 0 1 1 0 0 1 0 0 1 1 0 0 1 1 1 0 0 1 1 1 0 0 1 1 0 0 1 1 0 0 1 1 0 0 1 1 0 0 1 1 0 0 1 1 1 0 0 1 0 0 1 0 0 1 0	2/821 22/9 36 12 16 8 22 Q3 99 113 121 56	87/679 22/9 35 7 25 3  Q4 OT P 90 0 3 81 3 3  FG S P 31/36 0 1: 0 0 0 0 0 0 0 0 0 0 0 0 0 0 0 0 0 0 0	* PUNTING Palardy Bailey TEAM OPPONENTS * PUNT RETURN MAR. Jones IB Bryant 12 TEAM OPPONENTS 3 * KICKOFF RET 36 MAR. Jones 32 Strong 18 Smith 18 Dugger 18 Montgomery 18 TEAM 12 OPPONENTS 2 * FIELD GOALS 9 Folk 6 Vizcaino LG 6 TEAM 6 OPPONENTS 6 Folk: () (28G, 6 29G) (19G, 45N) 6 43G, 28G) (24G, 6 (51G, 23G) (24G, 6 6	No. Yds 2 38 1620 42 37 1557 42 76 3177 41 68 3062 45 8	Avg Net TB 2.6 36.2 5 2.1 35.3 5 2.1 35.3 7 5.0 38.4 3 C Yds Avg 8 337 13.6 2 56 5.6 2 36 5.6 3 393 10.9 7 261 8.2 Yds Avg I 5.63 24.5 15.5 37 37.0 28 28.0 774 24.2 1098 22.9 9 30-39 40-4 8 8/8 10/1 6 8/8 10/1 6 8/9 30,76,326,56) (496,57,526) (496,57,526) (496,57,526) (496,57,526) (496,57,526) (496,57,526) (496,57,526) (496,57,526) (496,57,526) (496,57,526) (496,57,526) (496,57,57,576)	In Lg B 9 58 1 12 62 0 21 62 1 25 69 1 Long TD 0 84t 1 2 43 0
PENALTIES/YARDS FUMBLES/BALL LOS TOUCHDOWNS Rushing Passing Returns  * SCORE BY PERIO TEAM OPPONENTS * SCORING T Folk Stevenson Meyers Dugger D. Harris Mar. Jones Thornton Agholor Henry Vizcaino LG Bourne K. Harris Ja. Jones Jo. Jones Mac Jones Mac Jones Mac Jones McMillan Montgomery Parker Strong TEAM 3	DS Q1 39 51 D-Ru-Pa 0 0 0 6 5 1 5 0 5 3 0 0 3 3 0 1 3 1 2 2 0 2 2 0 2 0 0 0 1 1 1 0 0 1 0 0 1 0 0 1 0 0 1 0 1 1 0 0 1 0 1 1 0 0 1 0 1 1 0 0 1 0 1 1 0 0 1 0 1 1 0 0 1 0 1 1 0 1 1 0 0 1 0 1 1 0 0 1 0 1 1 0 1 1 0 1 1 0 1 1 0 1 1 0 1 1 0 1 1 1 0 1 1 1 0 1 1 1 0 1 1 1 0 1 1 1 0 1 1 1 0 1 1 1 0 1 1 1 0 1 1 1 0 1 1 1 0 1 1 1 0 1 1 1 1 0 6 12 16	2/821 22/9 36 12 16 8  22 Q2 9 99 113 121 56 Rt K-PAT 0 30/33 0 0 2 0 0 0 3/ 3 0 0 1 1 0 0 1 0 0 8 30/33	87/679 22/9 35 7 25 3  Q4 OT P 90 0 3 81 3 3 FG S P 31/36 0 1: 0 0 0 0 0 0 0 0 0 0 0 0 0 0 0 0 0 0 0	* PUNTING Palardy Bailey TEAM OPPONENTS * PUNT RETURN TS MAR. Jones 11 Bryant 12 TEAM OPPONENTS 13 * KICKOFF RET 14 Bryant 15 OPPONENTS 16 Mar. Jones 17 Bryant 18 Dugger 18 Montgomery 18 TEAM 10 OPPONENTS 10 PTELD GOALS 11 FIELD GOALS 12 FIELD GOALS 14 FIELD GOALS 15 FOLK 16 Vizcaino LG 17 TEAM 18 OPPONENTS 19 FOLK 19 FOLK 10 Vizcaino LG 10 TEAM 11 CJERG 11 CJERG 11 CJERG 11 CJERG 11 CJERG 12 CJERG 12 CJERG 12 CJERG 13 CJERG 14 CJERG 15 CJERG 16 CJERG 16 CJERG 17 CJERG 18 CJE	No. Yds 2 38 1620 42 37 1557 42 76 3177 41 68 3062 45 8	Avg Net TB 2.6 36.2 5 2.1 35.3 5 2.1 35.3 7 5.0 38.4 3 C Yds Avg 8 337 13.6 2 56 5.6 2 36 5.6 3 393 10.9 7 261 8.2 Yds Avg I 5.63 24.5 15.5 37 37.0 28 28.0 774 24.2 1098 22.9 9 30-39 40-4 8 8/8 10/1 6 8/8 10/1 6 8/9 30,76,326,56) (496,57,526) (496,57,526) (496,57,526) (496,57,526) (496,57,526) (496,57,526) (496,57,526) (496,57,526) (496,57,526) (496,57,526) (496,57,526) (496,57,57,576)	In Lg B 9 58 1 12 62 0 21 62 1 25 69 1 Long TD 0 84t 1 2 43 0
PENALTIES/YARDS FUMBLES/BALL LOS FUMBLES/BALL LOS TOUCHDOWNS Rushing Passing Returns  * SCORE BY PERIO TEAM OPPONENTS  * SCORING T Folk Stevenson Meyers Dugger D. Harris Mar. Jones Thornton Agholor Henry Vizcaino LG Bourne K. Harris Ja. Jones Jo. Jones Mac Jones McMillan Montgomery Parker Strong TEAM 3 OPPONENTS 3 3	DS Q1 39 51 D-Ru-Pa- 0 0 0 6 5 1 5 0 5 3 0 0 3 0 1 3 1 2 2 0 2 0 0 0 1 0 1 1 0 0 1 1 0 0 1 1 0 0 1 1 0 1 1 0 0 1 1 0 1 1 0 1 1 0 1 1 1 0 5 5 7 25	2/821 22/9 36 12 16 8	87/679 22/9 35 7 25 3  Q4 OT P 90 0 3 81 3 3  FG S P 31/36 0 1 0 0 0 0 0 0 0 0 0 0 0 0 0 0 0 0 0 0	* PUNTING Palardy Bailey TEAM OPPONENTS * PUNT RETURN TS MAR. Jones 11 Bryant 12 TEAM OPPONENTS 13 * KICKOFF RET 14 Bryant 15 OPPONENTS 16 Mar. Jones 17 Bryant 18 Dugger 18 Montgomery 18 TEAM 10 OPPONENTS 10 PTELD GOALS 11 FIELD GOALS 12 FIELD GOALS 14 FIELD GOALS 15 FOLK 16 Vizcaino LG 17 TEAM 18 OPPONENTS 19 FOLK 19 FOLK 10 Vizcaino LG 10 TEAM 11 CJERG 11 CJERG 11 CJERG 11 CJERG 11 CJERG 12 CJERG 12 CJERG 12 CJERG 13 CJERG 14 CJERG 15 CJERG 16 CJERG 16 CJERG 17 CJERG 18 CJE	No. Yds 2 38 1620 42 37 1557 42 76 3177 41 68 3062 45 8	Avg Net TB 2.6 36.2 5 2.1 35.3 5 2.1 35.3 7 5.0 38.4 3 C Yds Avg 8 337 13.6 2 56 5.6 2 36 5.6 3 393 10.9 7 261 8.2 Yds Avg I 5.63 24.5 15.5 37 37.0 28 28.0 774 24.2 1098 22.9 9 30-39 40-4 8 8/8 10/1 6 8/8 10/1 6 8/9 30,76,326,56) (496,57,526) (496,57,526) (496,57,526) (496,57,526) (496,57,526) (496,57,526) (496,57,526) (496,57,526) (496,57,526) (496,57,526) (496,57,526) (496,57,57,576)	In Lg B 9 58 1 12 62 0 21 62 1 25 69 1 Long TD 0 84t 1 2 43 0
PENALTIES/YARDS FUMBLES/BALL LOS TOUCHDOWNS Rushing Passing Returns  * SCORE BY PERIO TEAM OPPONENTS * SCORING T Folk Stevenson Meyers Dugger D. Harris Mar. Jones Thornton Agholor Henry Vizcaino LG Bourne K. Harris Ja. Jones Jo. Jones Mac Jones Mac Jones Mac Jones McMillan Montgomery Parker Strong TEAM 3	DS Q1 39 51 D-Ru-Pa- 0 0 0 6 5 1 5 0 5 3 0 0 3 0 1 3 1 2 2 0 2 0 0 0 1 0 1 1 0 0 1 1 0 0 1 1 0 0 1 1 0 1 1 0 0 1 1 0 1 1 0 1 1 0 1 1 1 0 5 5 7 25	2/821 22/9 36 12 16 8	87/679 22/9 35 7 25 3  Q4 OT P 90 0 3 81 3 3  FG S P 31/36 0 1 0 0 0 0 0 0 0 0 0 0 0 0 0 0 0 0 0 0	* PUNTING Palardy Bailey TEAM OPPONENTS * PUNT RETURN TS MAR. Jones 11 Bryant 12 TEAM OPPONENTS 13 * KICKOFF RET 14 Bryant 15 OPPONENTS 16 Mar. Jones 17 Bryant 18 Dugger 18 Montgomery 18 TEAM 10 OPPONENTS 10 PTELD GOALS 11 FIELD GOALS 12 FIELD GOALS 14 FIELD GOALS 15 FOLK 16 Vizcaino LG 17 TEAM 18 OPPONENTS 19 FOLK 19 FOLK 10 Vizcaino LG 10 TEAM 11 CJERG 11 CJERG 11 CJERG 11 CJERG 11 CJERG 12 CJERG 12 CJERG 12 CJERG 13 CJERG 14 CJERG 15 CJERG 16 CJERG 16 CJERG 17 CJERG 18 CJE	No. Yds 2 38 1620 42 37 1557 42 76 3177 41 68 3062 45 8	Avg Net TB 2.6 36.2 5 2.1 35.3 5 2.1 35.3 7 5.0 38.4 3 C Yds Avg 8 337 13.6 2 56 5.6 2 36 5.6 3 393 10.9 7 261 8.2 Yds Avg I 5.63 24.5 15.5 37 37.0 28 28.0 774 24.2 1098 22.9 9 30-39 40-4 8 8/8 10/1 6 8/8 10/1 6 8/9 30,76,326,56) (496,57,526) (496,57,526) (496,57,526) (496,57,526) (496,57,526) (496,57,526) (496,57,526) (496,57,526) (496,57,526) (496,57,526) (496,57,526) (496,57,57,576)	In Lg B 9 58 1 12 62 0 21 62 1 25 69 1 Long TD 0 84t 1 2 43 0
PENALTIES/YARDS FUMBLES/BALL LOS TOUCHDOWNS Rushing Passing Returns  * SCORE BY PERIO TEAM OPPONENTS  * SCORING T Folk Stevenson Meyers Dugger D. Harris Mar. Jones Thornton Agholor Henry Vizcaino LG Bourne K. Harris Ja. Jones Jones McMillan Montgomery Parker Strong TEAM 3 OPPONENTS 3 2-Pt Conv: Meyer	DS Q1 39 51 D-Ru-Pa- 0 0 0 6 5 1 5 0 5 3 0 0 3 0 1 3 1 2 2 0 2 0 0 0 1 0 1 1 0 0 1 1 0 0 1 1 0 0 1 1 0 1 1 0 0 1 1 0 1 1 0 1 1 0 1 1 1 0 5 5 7 25	2/821 22/9 36 12 16 8 22 Q3 99 113 121 56 Rt K-PAT 0 30/33 0 0 3 0 0 0 3/3 0 0 1 1 0 0 1 0 0 0 8 30/33 3, OPP 1	87/679 22/9 35 7 25 3  Q4 OT P 90 0 3 81 3 3 FG S P 31/36 0 1: 0 0 0 0 0 0 0 0 0 0 0 0 0 0 0 0 0 0 0	* PUNTING Palardy Bailey TEAM OPPONENTS * PUNT RETURN MAR. Jones 11 Bryant 12 TEAM OPPONENTS 33 * KICKOFF RET 36 MAR. Jones 32 Strong 18 Smith 18 Dugger 18 Montgomery 18 TEAM 12 OPPONENTS 24 * FIELD GOALS 9 Folk 6 Vizcaino LG 6 TEAM 6 OPPONENTS 6 FOlk: () (28G, 6 29G) (19G, 45N) 6 43G, 28G) (24G, 6 (51G, 23G) (24G, 6 6 6 6 11	No. Yds 2 38 1620 42 37 1557 42 76 3177 41 68 3062 45 8	Avg Net TB 2.6 36.2 5 2.1 35.3 5 2.1 35.3 7 5.0 38.4 3 C Yds Avg 8 337 13.6 2 56 5.6 2 393 10.9 7 261 8.2 Yds Avg I 563 24.5 37 37.0 28 28.0 774 24.2 2098 22.9 9 30-39 40-4 3 8 / 8 10/1 3 8 / 8 10/1 3 8 / 8 10/1 3 8 / 8 10/1 6 3 9/10 8/1 6 3 9/10 8/1 6 3 9/2 (37G, 32G, 25G) (4	In Lg B  9 58 1  12 62 0  21 62 1  25 69 1  Long TD  8 4t 1  2 43 0  10 84t 1  2 43 0  10 84 0  10 84 0  10 4 0  10 4 4/5  10 4/5  10 4/5  10 4/5  10 4/5  10 4/5  10 4/5  10 4/5  10 4/5  10 4/6  10 7/6  10 8/7  10 8/7  10 9/7  10
PENALTIES/YARDS FUMBLES/BALL LOS TOUCHDOWNS Rushing Passing Returns  * SCORE BY PERIO TEAM OPPONENTS * SCORING T Folk Stevenson Meyers Dugger D. Harris Mar. Jones Thornton Agholor Henry Vizcaino LG Bourne K. Harris Ja. Jones Jo. Jones Mac Jones McMillan Montgomery Parker Strong TEAM 3 OPPONENTS 3 2-Pt Conv: Meyer	DS Q1 39 51 D-Ru-Pa- 0 0 0 6 5 1 5 0 5 3 0 0 3 0 1 3 1 2 2 0 2 0 0 0 1 0 1 1 0 0 1 1 0 0 1 1 0 0 1 1 0 1 1 0 0 1 1 0 1 1 0 1 1 0 1 1 1 0 5 5 7 25	2/821 22/9 36 12 16 8	87/679 22/9 35 7 25 3  Q4 OT P 90 0 3 81 3 3 FG S P 31/36 0 1: 0 0 0 0 0 0 0 0 0 0 0 0 0 0 0 0 0 0 0	* PUNTING Palardy Bailey TEAM OPPONENTS * PUNT RETURN MAR. Jones 11 Bryant 12 TEAM OPPONENTS 33 * KICKOFF RET 34 STEAM BROTH B	No. Yds 2 38 1620 42 37 1557 42 76 3177 41 68 3062 45 8S Ret FG 26 8 10 22 36 10 32 1  FURNS No. 23 5 2 1 1 1 32 48 1 5 1-19 20-29 1 / 1 8 / 8 0 / 0 0 3 / 3 52N) (35G, 50G) (37 () (31G, 42G, 49G, 44N, 43N) (34G, 46G, 47G, 54G) () (49G)	Avg Net TB 2.6 36.2 5 2.1 35.3 5 2.1 35.3 7 5.0 38.4 3 C Yds Avg 8 337 13.6 2 56 5.6 2 393 10.9 7 261 8.2 Yds Avg I 563 24.5 131 15.5 37 37.0 28 28.0 774 24.2 1098 22.9 9 30-39 40-4 8 8/8 10/1 0 1/1 1 1/1 0 1/1 3 8/1 0 1/7 0 376, 326, 0 376, 0 376, 326, 0 37	In Lg B  9 58 1  12 62 0  12 69 1  Long TD  8 4t 1  1 6 0  8 4t 1  2 43 0  Long TD  46 0  37 0  28 0  16 0  37 1  28 0  47 5  0 4/ 6  44G, 37G, 43G, 43G, 8N, 39G)
PENALTIES/YARDS FUMBLES/BALL LOS TOUCHDOWNS Rushing Passing Returns  * SCORE BY PERIO TEAM OPPONENTS  * SCORING T Folk Stevenson Meyers Dugger D. Harris Mar. Jones Thornton Agholor Henry Vizcaino LG Bourne K. Harris Ja. Jones Jo. Jones Mac Jones McMillan Montgomery Parker Strong TEAM 3 OPPONENTS 3 2-Pt Conv: Meyer	DS Q1 39 51 D-Ru-Pa- 0 0 0 6 5 1 5 0 5 3 0 0 3 0 1 3 1 2 2 0 2 0 0 0 1 0 1 1 0 0 1 1 0 0 1 1 0 0 1 1 0 1 1 0 0 1 1 0 1 1 0 1 1 0 1 1 1 0 5 5 7 25	2/821 22/9 36 12 16 8	87/679 22/9 35 7 25 3  Q4 OT P 90 0 3 81 3 3  FG S P 31/36 0 1 0 0 0 0 0 0 0 0 0 0 0 0 0 0 0 0 0 0	* PUNTING Palardy Bailey TEAM OPPONENTS * PUNT RETURN MAR. Jones HES OPPONENTS 33 * KICKOFF RET 36 MAR. Jones 32 Strong 38 Smith 38 Dugger 38 Montgomery 48 TEAM 6 VIZCAINO LG 6 TEAM 6 VIZCAINO LG 6 TEAM 6 OPPONENTS 6 Folk: () (28G, 6 29G) (19G, 45N) 6 43G, 28G) (24G, 6 (51G, 23G) (24G, 6 (51G, 23G	No. Yds 3 38 1620 42 37 1577 42 76 3177 41 68 3062 45 8	Avg Net TB 2.6 36.2 5 1.1 35.3 5 1.8 35.7 10 5.0 38.4 3 C Yds Avg 8 337 13.0 2 56 5.6 0 393 10.9 7 261 8.2 Yds Avg I 563 24.5 115 23.0 31 15.5 37 37.0 28 28.0 774 24.2 1098 22.9 9 30-39 40-4 3 8 /8 10/1 0 1/ 1 1/ 0 8 /8 10/1 0 1/ 1 1/ 0 8 /8 10/1 0 1/ 1 1/ 0 8 /8 10/1 0 1/ 1 1/ 0 8 /8 10/1 0 1/ 1 1/ 0 8 /8 10/1 0 1/ 1 1/ 0 8 /8 10/1 0 1/ 1 1/ 0 8 /8 10/1 0 1/ 1 1/ 0 8 /8 10/1 0 1/ 1 1/ 0 8 /8 10/1 0 1/ 1 1/ 0 8 /8 10/1 0 1/ 1 1/ 0 8 /8 10/1 0 1/ 2 1/ 0 8 /8 10/1 0 1/ 3 8 /10 8/1 0 1/ 3 8/10 8/1 0 1/ 3 8/10 8/1 0 1/ 3 8/10 8/1 0 1/ 3 8/10 8/1 0 1/ 3 8/10 8/1 0 1/ 3 8/10 8/1 0 1/ 3 8/10 8/1 0 1/ 3 8/10 8/1 0 1/ 3 8/10 8/1 0 1/ 3 8/10 8/1 0 3/1	In Lg B 9 58 1 12 62 0 21 62 1 25 69 1 Long TD 0 84t 1 2 43 0 0 84t 1 2 43 0 0 0 0 0 0 0 0 0 0 0 0 0 0 0 0 0 0 0
PENALTIES/YARDS FUMBLES/BALL LOS TOUCHDOWNS Rushing Passing Returns * SCORE BY PERIO TEAM OPPONENTS * SCORING T Folk Stevenson Meyers Dugger D. Harris Mar. Jones Thornton Agholor Henry Vizcaino LG Bourne K. Harris Ja. Jones Jo. Jones Mac Jones McMillan Montgomery Parker Strong TEAM 3 OPPONENTS 3 2-Pt Conv: Meyer  * PASSING Mac Jones Zappe	DS Q1 39 51 D-Ru-Pa- 0 0 0 6 5 1 5 0 5 3 0 0 3 0 1 3 1 2 2 0 2 0 0 0 1 0 1 1 0 0 1 1 0 0 1 1 0 0 1 1 0 1 1 0 0 1 1 0 1 1 0 1 1 0 1 1 1 0 5 5 7 25	2/821 22/9 36 12 16 8 99 13 121 56	87/679 22/9 35 7 25 3  Q4 OT P 90 0 3 81 3 3 FG S P 31/36 0 1: 0 0 0 0 0 0 0 0 0 0 0 0 0 0 0 0 0 0 0	* PUNTING Palardy Bailey TEAM OPPONENTS * PUNT RETURN MAR. Jones HI Bryant 12 TEAM OPPONENTS 3 * KICKOFF RET 36 MAR. Jones 12 Strong 18 Smith 18 Dugger 18 Montgomery 18 TEAM 12 OPPONENTS 12 * FIELD GOALS 15 FOLK 16 Vizcaino LG 16 TEAM 16 OPPONENTS 16 FOLK 17 FIELD GOALS 18 FOLK 18 FOLK 19 FOLK	No. Yds 3 38 1620 42 37 1557 42 76 3177 41 68 3062 45 8 Ret F( 10 2 36 10 32 1  FURNS No.  23 5 2 1 1 32 48 1 32 48 1 32 1/1 8/8 0/0 0/0 1/1 8	Avg Net TB 2.6 36.2 5 2.1 35.3 5 2.8 35.7 10 5.0 38.4 3 C Yds Avg 8 337 13.6 2 56 5.6 2 393 10.9 7 261 8.2 Yds Avg I 563 24.5 37 37.0 31 15.5 37 37.0 28 28.0 774 24.2 1098 22.9 9 30-39 40-4 3 8 / 8 10/1 3 3 3 / 222 3 6 / 40	In Lg B  9 58 1  12 62 0  21 62 1  25 69 1  Long TD  0 84t 1  2 43 0  cong TD  46 0  37 0  28 0  46 0  97t 1  19 50+  4 4/ 5  1 0/ 0  4 4/ 5  1 0/ 0  4 4/ 5  1 0/ 0  4 4/ 5  1 0/ 0  4 4/ 5  1 0/ 0  5 84G, 37G, 39G)  E Rating  85.8  100.9
PENALTIES/YARDS FUMBLES/BALL LOS TOUCHDOWNS Rushing Passing Returns  * SCORE BY PERIO TEAM OPPONENTS  * SCORING T Folk Stevenson Meyers Dugger D. Harris Mar. Jones Thornton Agholor Henry Vizcaino LG Bourne K. Harris Ja. Jones Jones McMillan Montgomery Parker Strong TEAM 3 OPPONENTS 3 2-Pt Conv: Meyer  * PASSING Mac Jones Zappe Hoyer	DS Q1 39 51 D-Ru-Pa- 0 0 0 6 5 1 5 0 5 3 0 0 3 0 1 3 1 2 2 0 2 0 0 0 1 0 1 1 0 0 1 1 0 0 1 1 0 0 1 1 0 1 1 0 0 1 1 0 1 1 0 1 1 0 1 1 1 0 5 5 7 25	2/821 22/9 36 12 16 8	87/679 22/9 35 7 25 3  Q4 OT P 90 0 3 81 3 3  FG S P 31/36 0 1: 0 0 0 0 0 0 0 0 0 0 0 0 0 0 0 0 0 0 0	* PUNTING Palardy Bailey TEAM OPPONENTS * PUNT RETURN IS MAR. Jones 11 Bryant 12 TEAM OPPONENTS 33 * KICKOFF RET 36 MAR. Jones 32 Strong 18 Smith 18 Dugger 18 Montgomery 18 TEAM 12 OPPONENTS 24 * FIELD GOALS 25 FOIK 26 OPPONENTS 26 TEAM 27 OPPONENTS 28 MORTGOMERY 39 FOIK 40 Vizcaino LG 41 TEAM 40 OPPONENTS 40 FOIK 41 (51G,23G) (24G 41 TEAM 41 TEAM 42 OPPONENTS 43 TEAM 44 TEAM 45 TEAM 46 TEAM 47 TEAM 48	No. Yds 2 38 1620 42 37 1557 42 76 3177 41 68 3062 45 8	Avg Net TB 2.6 36.2 5 2.1 35.3 5 2.1 35.3 5 3.8 35.7 10 5.0 38.4 3 C Yds Avg 8 337 13.6 2 56 5.6 2 393 10.9 7 261 8.2 Yds Avg I 563 24.5 115 23.0 31 15.5 37 37.0 28 28.0 774 24.2 2098 22.9 9 30-39 40-4 8 8/8 10/1	In Lg B  9 58 1  12 62 0  21 62 1  25 69 1  Long TD  8 4t 1  2 43 0  10 84t 1  2 43 0  10 84 0  97t 1  19 50+  4 4/5  0 4/6,37G,  4,43G,  8N,39G)
PENALTIES/YARDS FUMBLES/BALL LOS TOUCHDOWNS Rushing Passing Returns * SCORE BY PERIO TEAM OPPONENTS * SCORING T Folk Stevenson Meyers Dugger D. Harris Mar. Jones Thornton Agholor Henry Vizcaino LG Bourne K. Harris Ja. Jones Jo. Jones Mac Jones McMillan Montgomery Parker Strong TEAM 3 OPPONENTS 3 2-Pt Conv: Meyer  * PASSING Mac Jones Zappe	DS Q1 39 51 D-Ru-Pa- 0 0 0 6 5 1 5 0 5 3 0 0 3 0 1 3 1 2 2 0 2 0 0 0 1 0 1 1 0 0 1 1 0 0 1 1 0 0 1 1 0 1 1 0 0 1 1 0 1 1 0 1 1 0 1 1 1 0 5 5 7 25	2/821 22/9 36 12 16 8	87/679 22/9 35 7 25 3  Q4 OT P 90 0 3 81 3 3 FG S P 31/36 0 1: 0 0 0 0 0 0 0 0 0 0 0 0 0 0 0 0 0 0 0	* PUNTING Palardy Bailey TEAM OPPONENTS * PUNT RETURN MAR. Jones 11 Bryant 12 TEAM OPPONENTS 23 * KICKOFF RE7 26 MAR. Jones 28 Strong 28 Smith 29 DEPONENTS 29 Folk 6 Vizcaino LG 6 TEAM 6 OPPONENTS 6 Folk: () (28G, 6 29G) (19G, 45N) 6 43G, 28G) (24G, 6 (51G, 23G) (24G, 6 (51G, 23	No. Yds 3 38 1620 42 37 1557 42 76 3177 41 68 3062 45 8 Ret F( 10 2 36 10 32 1  FURNS No.  23 5 2 1 1 32 48 1 32 48 1 32 1/1 8/8 0/0 0/0 1/1 8	Avg Net TB 2.6 36.2 5 2.1 35.3 5 2.1 35.3 7 3.0 38.4 3 C Yds Avg 8 337 13.6 2 56 5.6 2 393 10.9 7 261 8.2 Yds Avg I 563 24.5 115 23.0 31 15.5 37 37.0 28 28.0 774 24.2 1098 22.9 9 30-39 40-4 8 8/8 10/1 6 3/8 8/8 10/1	In Lg B  9 58 1  12 62 0  21 62 1  25 69 1  Long TD  0 84t 1  2 43 0  cong TD  46 0  37 0  28 0  46 0  97t 1  19 50+  4 4/ 5  1 0/ 0  4 4/ 5  1 0/ 0  4 4/ 5  1 0/ 0  4 4/ 5  1 0/ 0  4 4/ 5  1 0/ 0  5 84G, 37G, 39G)  E Rating  85.8  100.9



# **2022 Defensive Statistics**

PLAYER	T.	ACKLE	S		SACKS		IN	TERCE	PTIO	NS		FUM	BLES			SP	. TEAI	MS	
Name	TT	UT	Α	S	Yds	QH	Int	Yds	TD	PD	FF	FR	Yds	TD	TT	UT	Α	FF	FR
Ja'Whaun Bentley	115	56	59	3.0	25.0	6	1	7	0	2	0	0	0	0	3	2	1	0	0
Devin McCourty	66	51	15	0.0	0.0	0	3	36	0	6	0	0	0	0	0	0	0	0	0
Kyle Dugger	64	45	19	1.0	8.0	2	3	55	2	8	1	1	59	1	8	4	4	0	0
Myles Bryant	63	40	23	0.0	0.0	0	1	11	0	6	0	0	0	0	1	1	0	0	0
Jonathan Jones	62	50	12	0.0	0.0	0	4	89	1	10	2	0	0	0	1	1	0	0	0
Adrian Phillips	61	35	26	0.0	0.0	1	0	0	0	3	0	0	0	0	3	1	2	0	0
Jahlani Tavai	60	30	30	1.5	12.5	4	0	0	0	1	0	0	0	0	6	5	1	0	0
Davon Godchaux	59	23	36	1.5	7.5	3	0	0	0	0	0	0	0	0	0	0	0	0	0
Matthew Judon	57	34	23	15.5	102.5	27	0	0	0	3	2	1	0	0	0	0	0	0	0
Deatrich Wise Jr.	56	31	25	6.5	33.5	10	0	0	0	3	2	0	0	0	0	0	0	0	0
Jabrill Peppers	52	29	23	0.0	0.0	0	0	0	0	0	0	1	12	0	8	6	2	0	0
Lawrence Guy Sr.	46	18	28	2.0	18.0	5	0	0	0	0	0	0	0	0	0	0	0	0	0
Jalen Mills	31	26	5	0.0	0.0	1	2	28	0	5	0	0	0	0	0	0	0	0	0
Raekwon McMillan	31	23	8	1.0	9.0	1	0	0	0	0	0	1	23	1	3	3	0	0	0
Jack Jones	30	25	5	0.0	0.0	0	2	40	1	6	1	1	0	0	0	0	0	0	0
Marcus Jones	29	26	3	0.0	0.0	0	2	87	1	7	0	0	0	0	4	3	1	0	0
Josh Uche	27	23	4	11.5	49.5	14	0	0	0	0	2	0	0	0	0	0	0	0	0
Mack Wilson Sr.	26	11	15	1.5	10.0	2	0	0	0	1	1	0	0	0	9	3	6	0	0
Anfernee Jennings	25	14	11	1.5	16.0	4	0	0	0	2	1	0	0	0	0	0	0	0	0
Christian Barmore	22	12	10	2.5	15.5	7	0	0	0	0	0	0	0	0	0	0	0	0	0
Daniel Ekuale	12	9	3	1.0	10.0	2	0	0	0	1	0	0	0	0	0	0	0	0	0
Carl Davis Jr.	11	3	8	1.0	12.0	1	0	0	0	0	0	1	17	0	0	0	0	0	0
Sam Roberts	2	1	1	0.0	0.0	0	0	0	0	0	0	0	0	0	0	0	0	0	0
Shaun Wade	2	2	0	0.0	0.0	0	0	0	0	0	0	0	0	0	0	0	0	0	0
Tae Hayes	2	2	0	0.0	0.0	0	0	0	0	0	0	0	0	0	0	0	0	0	0
DaMarcus Mitchell	0	0	0	0.0	0.0	0	0	0	0	0	0	0	0	0	7	2	5	0	0
Brenden Schooler	0	0	0	0.0	0.0	0	0	0	0	0	0	0	0	0	14	11	3	0	2
Jake Bailey	0	0	0	0.0	0.0	0	0	0	0	0	0	0	0	0	2	2	0	0	0
Matthew Slater	0	0	0	0.0	0.0	0	0	0	0	0	0	0	0	0	12	7	5	0	0
Pierre Strong Jr.	0	0	0	0.0	0.0	0	0	0	0	0	0	0	0	0	6	5	1	0	0
Joe Cardona	0	0	0	0.0	0.0	0	0	0	0	0	0	0	0	0	1	1	0	0	0
Team	0	0	0	1.0	2.0	0	0	0	0	0	0	0	0	0	0	0	0	0	0
Jamie Collins Sr.	0	0	0	0.0	0.0	0	0	0	0	0	0	0	0	0	2	2	0	0	0
Joshuah Bledsoe	0	0	0	0.0	0.0	0	0	0	0	0	0	0	0	0	1	0	1	0	0
Cody Davis	0	0	0	0.0	0.0	0	0	0	0	0	0	0	0	0	6	3	3	0	0
	###	619	392	52.0	331.0	90	18	353	5	64	12	6	111	2	97	62	35	0	2

FUMBLES - LOST (22-9)									
			Own						
	No.	Lost	Rec	O.B.					
Nelson Agholor	2	2	1	0					
Kendrick Bourne	2	0	1	0					
Myles Bryant	1	0	1	0					
Mac Jones	5	1	2	0					
Jonnu Smith	1	0	1	0					
Cole Strange	0	0	1	0					
Rhamondre Stevenson	3	1	2	1					
J.J. Taylor	0	0	1	0					
Jakobi Meyers	2	2	0	0					
Marcus Jones	1	0	0	1					
Michael Palardy	1	0	1	0					
Bailey Zappe	4	3	0	0					
	22	9	11	2					

	KEY
TT-Total Tackles	Int/Yds-Interceptions/Yards Returned
UT-Unassisted Tackles	PD-Passes Defensed
A-Assisted Tackles	FF-Forced Fumbles

BLOCKED KICKS									
	XP	FG	Р						
Jonathan Jones	0	0	1						
Totals	0	0	1						



# NEW ENGLAND PATRIOTS 2022 STATS PACK PATRIOTS PARTICIPATION

B		Re	gular	Sea	son	]		OTS														
Player	POS	В	GS	DNP	INA	at MIA	at PIT	BLT	at GB	DET	at CLE	CHI	at NYJ	IND	CYN	at MIN	BUF	at ARZ	at LV	CIN	MIA	at BUF
Addington, Tucker	LS	2	0	0	0														ps	sub	sub	
Agholor, Nelson Andrews, David	WR C	15 13	7	0	3	sub	sub	WR	WR	WR	X	sub	sub	sub	WR	sub	sub	WR	WR	sub	WR	
Bailey, Jake	P	9	0	0	0	C sub	C	C	Sub	Sub	C	C	sub	x sub	C IR	IR.	C IR	C IR	C IR	C IR	C IR	
Barmore, Christian	DL	9	3	0	3	sub	sub	sub	DL	DL	DL	Х	Х	Х	IR	IR	IR	IR	sub	sub	sub	
Bentley, Ja'Whaun	LB	16	16	0	0	LB	LB	LB	LB	LB	LB	LB	LB	LB	LB	LB	LB	LB	LB	LB	LB	
Bledsoe, Joshuah	S	2	0	0	13	Х	Х	sub	х	Х	Х	Х	sub	Х	х	х	х	х	х	х	sub	
Bourne, Kendrick	WR	15	2	0	1	sub	sub	WR	sub	sub	sub	Х	sub	WR	sub	sub	sub	sub	sub	sub	sub	
Bowden Jr., Lynn	WR	1	0	0	0	ps	ps	ps	ps	ps	ps	ps	ps	sub	ps	ps	ps	ps	ps	ps	ps	
Brown, Trent Bryant, Myles	OL DB	16 16	15 5	0	0	LT	LT	LT	LT	LT	LT	LT	LT	LT	sub	LT	LT	LT	LT	LT	LT RCB	
Cajuste, Yodny	OL	9	3	2	1	sub	sub	sub	Sub	sub ed on	sub	sub	sub	DB RT	sub	sub RT	DB x	DB	sub	DB sub	dnp	_
Cannon, Marcus	OL	5	4	0	0	Sub	ps	ps	sub	JF	JF	RT	RT		ed on		_	Jub	Sub	Sub	unp	
Cardona, Joe	LS	14	0	0	0	sub	sub	sub	sub	sub	sub	sub	sub	sub	sub	sub	sub	sub	sub	IR	IR	
Collins, Jamie	LB	3	1	0	0					ps	ps	LB	ps	ps	ps	ps	ps	sub	sub	ps	ps	
Davis Jr., Carl	DL	15	2	0	1	sub	sub	sub	sub	sub	DL	DL	sub	sub	sub	sub	х	sub	sub	sub	sub	
Davis, Cody	DB	6	0	0	0	sub	sub	sub	sub	sub	sub		_	IR								
Dugger, Kyle Ekuale, Daniel	DB DL	14 14	14	0	0	S	S	X	S	S	S	S	X	S	S	S	S	S	S	S	S	
Ferentz, James	OL	11	3	5	0	sub	dnp	sub	sub	sub	sub	sub sub	sub	sub	sub	sub	sub	sub	sub	sub	sub	_
Folk, Nick	K	16	0	0	0	sub	sub	sub	sub	sub	sub	sub	sub	sub	sub	sub	sub	sub	sub	sub	sub	_
Gilbert, Garrett	QB	0	0	2	0					dnp	dnp	ps	ps	ps	ps	ps	ps	ps	ps	ps	ps	_
Godchaux, Davon	DL	16	16	0	0	DT	DT	DT	DT	DT	DT	DT	DT	DT	DT	DT	DT	DT	DT	DT	DT	
Guy Sr., Lawrence	DL	13	13	0	3	DT	DT	DT	Х	Х	Χ	DT	DT	DT	DT	DT	DT	DT	DT	DT	DT	
Harris, Damien	RB	10	8	0	6	RB	RB	RB	RB	RB	Х	sub	RB	х	RB	RB	Х	х	х	Х	sub	
Harris, Kevin	RB	5 1	1	0	6	ps	ps	ps	ps	ps	sub	Х	Х	Х	Х	Х	sub	sub	RB	sub	X	
Hayes, Tae	DB TE	16	13	0	0	TE	TE	TE	cub	TE	TE	TE	TE	TE	TE	TE	TE	cub	cub	TE	sub	
Henry, Hunter Herron, Justin	OL	0	0	2	0	TE dnp	TE	TE	sub	TE	TE S Voc			TE (9/2)	TE 1)	16	TE	sub	sub	TE	TE	
Hines, Chasen	OL	0	0	5	2	Х	Х	dnp	dnp	dnp	dnp		_	ed on								
Hoyer, Brian	QB	1	1	3	0	dnp	dnp	dnp	QB	_	ed on			0								_
Humphrey, Lil' Jordan	WR	6	2	0	0	sub	WR	sub	WR	sub	sub	ps	ps	ps								
Jennings, Anfernee	LB	15	3	0	1	х	sub	sub	sub	sub	LB	LB	sub	sub	sub	LB	sub	sub	sub	sub	sub	
Jones, Jack	DB	13	2	0	2	sub	sub	sub	RCB	sub	sub	sub	sub	sub	sub	sub	sub	DB	х	х	IR	
Jones, Jonathan	DB	15	15	0	1	LCB	LCB	LCB	LCB	LCB	Х	LCB	LCB	LCB	LCB	LCB	LCB	LCB	LCB	LCB	LCB	
Jones, Mac Jones, Marcus	QB DB	13 14	13	0	3	QB	QB	QB	X	X	X	QB	QB	QB	QB	QB	QB	QB	QB	QB	QB	
Judon, Matthew	LB	16	14	0	0	sub	LB	sub	sub	sub	sub	sub	sub	sub	sub	sub	DB LB	sub	RCB LB	RCB LB	X LB	
Langi, Harvey	LB	2	0	0	0	sub	ps	sub		ased f				uad (1	_	LD	LD	LD	LD		LU	
McCourty, Devin	DB	16	16	0	0	S	S	S	S	S	S	S	S	S	S	S	S	S	S	S	S	
McDermott, Conor	Т	5	5	1	0											dnp	RT	RT	RT	RT	RT	
McGrone, Cameron	LB	0	0	0	1	ps	ps	ps	ps	ps	ps	ps	ps	ps	ps	ps	ps	х				
McMillan, Raekwon	LB	15	1	0	1	LB	sub	Х	sub	sub	sub	sub	sub	sub	sub	sub	sub	sub	sub	sub	sub	
Meyers, Jakobi	WR	13	12	0	3	WR	WR	X	Х	sub	WR	WR	WR	WR	WR	WR	WR	Х	WR	WR	WR	
Mills, Jalen Mitchell, DaMarcus	DB DL	10 15	10	0	6	RCB	RCB	RCB sub	x sub	RCB x	RCB	RCB	RCB	RCB	RCB	RCB	X	X	sub	X	x sub	
Montgomery II, Ty	WR	1	0	0	0	sub	Sub	ed on		X	sub	sub	sub	sub	sub	sub	sub	sub	Sub	sub	Sub	
Mosely, Quandre	DB	1	0	0	0	Sub	riace	011			siane	ed to	nracti	ice sq	uad o	n 12/	5/22	ps	ps	ps	sub	
Murray, Bill	OL	1	0	2	0	ps	ps	ps	ps	ps	ps	dnp	ps	ps	ps	dnp	sub	ps	ps	ps	ps	_
Onwenu, Mike	OL	16	16	0	0	RG	RG	RG	RG	RG	RG	RG	RG	RG	RG	RG	RG	RG	RG	RG	RG	
Palardy, Michael	Р	7	0	0	0			Siç	gned t	o prac	tice so	uad (	11/1)	ps	sub	sub	sub	sub	sub	sub	sub	
Parker, DeVante	WR	12	10	0	4	WR	WR	WR	WR	WR	sub	WR	WR	X	sub	WR	WR	WR	Х	X	Х	
Peppers, Jabrill	DB	16 16	5 8	0	0	sub	sub	DB	sub	sub	sub	sub	DB	sub	DB	sub	sub	sub	DB	sub	DB	
Phillips, Adrian Roberts, Sam	DB DL	5	0	0	11	DB x	DB x	DB	DB sub	DB sub	DB sub	sub	S	sub	sub	sub	DB	sub	sub	sub x	sub x	
Russey, Kody	OL	0	0	9	0	ps	ps	ps	ps	ps	ps	ps	dnp	dnp	dnp	dnp	dnp	dnp	dnp	dnp	dnp	_
Schooler, Brenden	DB	16	0	0	0	sub	sub	sub	sub	sub	sub	sub	sub	sub	sub	sub	sub	sub	sub	sub	sub	
Slater, Matthew	WR	16	0	0	0	sub	sub	sub	sub	sub	sub	sub	sub	sub	sub	sub	sub	sub	sub	sub	sub	_
Smith, Jonnu	TE	14	8	0	2	TE	sub	sub	TE	Х	TE	sub	TE	sub	TE	sub	sub	TE	TE	TE	х	
Sokol, Matt	TE	2	0	0	0	ps	ps	ps	ps	sub	ps	ps	ps	ps	ps	ps	ps	ps	ps	ps	sub	
Stevenson, Rhamondre	RB	16	6	0	0	sub	sub	sub	sub	sub	RB	RB	sub	RB	sub	sub	RB	RB	sub	RB	RB	
Strange, Cole	OL	16	16	0	0	LG	LG	LG	LG	LG	LG	LG	LG	LG	LG	LG	LG	LG	LG	LG	LG	
Strong Jr., Pierre Tavai, Jahlani	RB LB	14 16	12	0	0	x sub	sub	sub	sub	LB	sub	sub	sub	sub	sub	sub	sub	sub	sub	sub LB	sub	_
Taylor, J.J.	RB	1	0	0	1	ps	ps	ps	ps	ps	ps	ps	ps	sub	X	ps	ps	ps	ps	ps	ps	
Thornton, Tyquan	WR	12	8	0	0			Reser		sub	sub	WR	sub	WR	sub	WR	WR	WR	WR	WR	WR	
Uche, Josh	LB	14	0	0	2	sub	sub	sub	sub	sub	Х	Х	sub	sub	sub	sub	sub	sub	sub	sub	sub	_
Vizcaino, Tristan	K	2	0	0	0												sub	ps	ps	sub	ps	
Wade, Shaun	СВ	3	0	3	10	Х	dnp	х	dnp	Х	sub	Х	х	х	Х	Х	х	sub	dnp	sub	X	
Washington, Scotty	WR/TE	1	0	0	0	ps	ps	ps	ps	ps	ps	ps	ps	ps	ps	ps	ps	ps	ps	sub	IR	
Webb, Raleigh	WR	9	0	0	1		, .		, .			sub	sub	sub	sub	sub	sub	sub	sub	X.	sub	
Wilson Sr., Mack	LB	16	3	0	0	sub	LB	LB	LB	sub	sub	sub	sub	sub	sub	sub	sub	sub	sub	sub	sub	
Mico Ir Destrial	DL	16	15	0	0	DE	DE	DE	DE	DE	DE	sub	DE	DE	DE	DE	DE	DE	DE	DE	DE	
Wise Jr., Deatrich		a	7	Λ	4	рT	DТ	DT I	рT	DТ	DТ	v	cub	cub	1 T	v	· ·	v	TD	TD	TP	
Wise Jr., Deatrich Wynn, Isaiah Zappe, Bailey	OL QB	9	7	9	4	RT x	RT x	RT x	RT sub	RT QB	RT QB	x sub	sub dnp	sub	LT dnp	x dnp	dnp	x dnp	IR dnp	IR dnp	IR dnp	

x - inactive / CAPS - starters / sub - played / dnp - did not play / ps - Practice Squad / JF - Jumbo Formation

KEY:



# **NEW ENGLAND PATRIOTS 2022 STATS PACK**

# **GAME-BY-GAME STARTERS**

						2022	DEFENSIVE	STARTERS BY	GAME			
Date	Opponent	WR	LT	LG	С	2022 C	RT	TE	TE	WR	QB	RB
09/11	at Miami										_	
09/11	at Pittsburgh	Parker	Brown Brown	Strange	Andrews	Onwenu	Wynn	Henry	Smith	Meyers	Mac Jones	D. Harris
09/18	Baltimore	Parker		Strange	Andrews	Onwenu	Wynn	Henry	Humphrey (WR)	Meyers	Mac Jones	D. Harris
		Parker	Brown	Strange	Andrews	Onwenu	Wynn	Henry	Agholor (WR)	Bourne	Mac Jones	D. Harris
10/02	at Green Bay	Parker	Brown	Strange	Andrews	Onwenu	Wynn	Smith	Humphrey (WR)	Agholor	Hoyer	D. Harris
10/09	Detroit	Parker	Brown	Strange	Andrews	Onwenu	Wynn	Henry	Cannon (JT)	Agholor	Zappe	D. Harris
10/16	at Cleveland	Meyers	Brown	Strange	Andrews	Onwenu	Wynn	Henry	Cannon (JT)	Smith (TE)	Zappe	Stevenson
10/24	Chicago	Parker	Brown	Strange	Andrews	Onwenu	Cannon	Henry	Thornton (WR)	Meyers	Mac Jones	Stevenson
10/30	at NY Jets	Parker	Brown	Strange	Ferentz	Onwenu	Cannon	Henry	Smith	Meyers	Mac Jones	D. Harris
11/06	Indianapolis	Bourne	Brown	Strange	Ferentz	Onwenu	Cajuste	Henry	Thornton (WR)	Meyers	Mac Jones	Stevenson
11/20	NY Jets	Agholor	Wynn	Strange	Andrews	Onwenu	Cajuste	Henry	Smith	Meyers	Mac Jones	D. Harris
11/24	at Minnesota	Parker	Brown	Strange	Ferentz	Onwenu	Cajuste	Henry	Thornton (WR)	Meyers	Mac Jones	D. Harris
12/01	Buffalo	Parker	Brown	Strange	Andrews	Onwenu	McDermott	Henry	Thornton (WR)	Meyers	Mac Jones	Stevenson
12/12	at Arizona	Parker	Brown	Strange	Andrews	Onwenu	McDermott	Smith	Thornton (WR)	Agholor	Mac Jones	Stevenson
12/18	at Las Vegas	Agholor	Brown	Strange	Andrews	Onwenu	McDermott	Smith	Thornton (WR)	Meyers	Mac Jones	K. Harris
12/24	Cincinnati	Thornton	Brown	Strange	Andrews	Onwenu	McDermott	Henry	Smith	Meyers	Mac Jones	Stevenson
01/01	Miami	Thornton	Brown	Strange	Andrews	Onwenu	McDermott	Henry	Agholor (WR)	Meyers	Mac Jones	Stevenson
01/08	at Buffalo											
						2022	DEFENSIVE	STARTERS BY	GAME			
Date	Opponent	DL	DL	DL	LB	LB	LB	DB	LCB	RCB	S	S
09/11	at Miami	Wise	Godchaux	Guy	Judon	Bentley	McMillan	Phillips	Jo. Jones	Mills	Dugger	McCourty
09/18	at Pittsburgh	Wise	Godchaux	Guy	Judon	Bentley	Wilson	Phillips	Jo. Jones	Mills	Dugger	McCourty
09/25	Baltimore	Wise	Godchaux	Guy	Judon	Bentley	Wilson	Phillips	Jo. Jones	Mills	Peppers	McCourty
10/02	at Green Bay	Wise	Godchaux	Barmore	Judon	Bentley	Wilson	Phillips	Jo. Jones	Jack Jones	Dugger	McCourty
10/09	Detroit	Wise	Godchaux	Barmore	Judon	Bentley	Tavai	Phillips	Jo. Jones	Mills	Dugger	McCourty
10/16	at Cleveland	Wise			Davis (DL)	Bentley	Tavai	Phillips	Jennings (LB)	Mills	Dugger	McCourty
10/24	Chicago	Ca. Davis	Godchaux	Guy	Collins	Bentley	Tavai	Jennings (LB)	Jo. Jones	Mills	Dugger	McCourty
10/30	at NY Jets	Wise	Godchaux	Guy	Judon	Bentley	Tavai	Peppers	Jo. Jones	Mills	Phillips	McCourty
11/06	Indianapolis	Wise	Godchaux	Guy	Judon	Bentley	Tavai	Bryant	Jo. Jones	Mills	Dugger	McCourty
11/20	NY Jets	Wise	Godchaux	Guy	Judon	Bentley	Tavai	Peppers	Jo. Jones	Mills	Dugger	McCourty
11/24	at Minnesota	Wise	Godchaux	Guy	Judon	Bentley	Tavai	Jennings (LB)	Jo. Jones	Mills	Dugger	McCourty
12/01	Buffalo	Wise	Godchaux	Guy	Judon	Bentley	Phillips	Ma. Jones (DB)	Jo. Jones	Bryant	Dugger	McCourty
12/12	at Arizona	Wise	Godchaux	Guy	Judon	Bentley	Tavai	Jack Jones	Jo. Jones	Bryant	Dugger	McCourty
12/18	at Las Vegas	Wise	Godchaux	Guy	Judon	Bentley	Tavai	Peppers	Jo. Jones	Marcus Jones	Dugger	McCourty
12/24	Cincinnati	Wise	Godchaux		Judon	Bentley	Tavai	Bryant	Jo. Jones	Marcus Jones	Dugger	McCourty
01/01	Miami		Godchaux	Guy								
01/01	at Buffalo	Wise	GodCridux	Guy	Judon	Bentley	Tavai	Peppers	Jo. Jones	Bryant	Dugger	McCourty
01/00	at bullalo			2	USS CVM	E-BV-GAN	ME INACTV	-6				
Date	Opponent				UZZ GAM	L-DI-GAN	IL INACI V	-3				
09/11	at Miami	Zappe	Roberts	Bledsoe	Hines	Wade	Jennings	Strong				
09/18	at Pittsburgh	Zappe	Roberts	Bledsoe	Hines	Marcus Jon	_	Strong				
09/25	Baltimore	Zappe	Roberts	Meyers	Wade	McMillan	Dugger					
10/02	at Green Bay	Mac Jones	Mills	Bledsoe	Meyers	Guy	Duggei					
10/02	Detroit	Mac Jones  Mac Jones	Strong	Bledsoe	Wade	Guy	Smith	Mitchell				
10/09	at Cleveland	Mac Jones  Mac Jones	Agholor	Bledsoe	D. Harris	Guy	Uche	Jon Jones				
10/16	Chicago	K. Harris	Bourne	Bledsoe	Wade	Barmore	Uche	Wynn				
10/24	at NY Jets	K. Harris		Roberts	Wade			vvyiiii				
	Indianapolis	K. Harris K. Harris	Andrews Andrews	Roberts	Wade	Barmore Barmore	Dugger Parker	D. Harris	Bledsoe			
11/06							raiker	D. Harris	DiedS0e			
11/20	NY Jets	K. Harris	Roberts	Bledsoe	Wade	Taylor	10/2					
11/24	at Minnesota	K. Harris	Roberts	Bledsoe	Wade	Andrews	Wynn	Davida				
12/01	Buffalo	Mills	D. Harris	Bledsoe	Wade	Cajuste	Wynn	Davis				
12/12	at Arizona	Mills	Meyers	Bledsoe	D. Harris	McGrone	Wynn	Roberts				
12/18	at Las Vegas	Mills	Parker	Bledsoe	D. Harris	Jack Jones	Roberts					
				Bledsoe	D. Harris	Jack Jones	Roberts	Webb		1		
12/24	Cincinnati	Mills	Parker									
	Cincinnati Miami	Mills	Parker	Smith	Wade	K. Harris	Roberts	Marcus Jones				



# 2022 NEW ENGLAND PATRIOTS ROSTER AS OF JANUARY 3, 2023

				ALI	PHABETICAL R	OSTER	Ł			NUMERICAL ROSTE
#	NAME	POS	HT	WT	BORN	YR	COLLEGE	H.S. HOMETOWN	#	NAME
46	Addington, Tucker	LS	6-2	230	7/16/1997	1	Sam Houston State	New Braunfels, Texas	1	DeVante Parker
15	Agholor, Nelson	WR	6-0	198	5/24/1993	8	Southern California	Tampa, Fla.	2	Jalen Mills
60	Andrews, David	С	6-3	300	7/10/1992	8	Georgia	Johns Creek, Ga.	3	Jabrill Peppers
90	Barmore, Christian	DL	6-5	310	7/28/1999	2	Alabama	Philadelphia, Pa.	4	Bailey Zappe
8	Bentley, Ja'Whaun	LB	6-2	244	8/24/1996	5	Purdue	Glenarden, Md.	6	Nick Folk
24	Bledsoe, Joshuah	S	5-11	201	12/30/1998	2	Missouri	Houston, Texas	8	Ja'Whaun Bentley
84	Bourne, Kendrick	WR	6-1	190	8/4/1995	6	Eastern Washington	Portland, Ore.	9	Matthew Judon
77	Brown, Trent	OL	6-8	370	4/13/1993	8	Florida	Albany, Ga.	10	Mac Jones
27	Bryant, Myles	DB	5-9	185	1/2/1998	3	Washington	Pasadena, Claif.	11	Tyguan Thornton
72	Cajuste, Yodny	OL	6-5	310	2/21/1996	4	West Virginia	Miami, Fla.	15	Nelson Agholor
98	Davis Jr., Carl	DL	6-5	320	3/2/1992	8	lowa	Detroit, Mich.	16	Jakobi Meyers
23	Dugger, Kyle	DB	6-2	220	3/22/1996	3	Lenoir-Rhyne	Decatur, Ga.	17	Michael Palardy
95	Ekuale, Daniel	DL	6-3	305	1/13/1994	4	Washington State	Pago Pago, Amer. Somoa	18	Matthew Slater
65	Ferentz, James	OL	6-2	300	6/5/1989	7	lowa	Iowa City, Iowa	21	Adrian Phillips
6	Folk, Nick	K	6-1	222	11/5/1984		Arizona	Sherman Oaks, Calif.	23	Kyle Dugger
92	Godchaux, Davon	DL	6-3	311	11/11/1994	6	Louisiana State	Plaquemine, La.	24	Joshuah Bledsoe
93	Guy Sr., Lawrence	DL	6-4	315	3/17/1990		Arizona State	Las Vegas, Nev.	25	Marcus Jones
37	Harris, Damien	RB	5-11	213	2/11/1997	4	Alabama	Richmond, Ky.	26	Shaun Wade
36	Harris, Kevin	RB	5-10	225	11/17/2000	R	South Carolina	Hinesville, Ga.	27	Myles Bryant
39	Haves, Tae	DB	5-9	190	8/19/1997	3	Appalachian State	Decatur. Ala.	30	Mack Wilson Sr.
85	Henry, Hunter	TE	6-5	250	12/7/1994	7	Arkansas	Little Rock, Ark.	31	Jonathan Jones
58	Jennings, Anfernee	LB	6-3	259	5/1/1997	3	Alabama	Dadeville, Ala.	32	Devin McCourty
31	Jones, Jonathan	DB	5-10	190	9/20/1993	7	Auburn	Carrollton, Ga.	35	Pierre Strong Jr.
10	Jones, Mac	QB	6-3	214	9/5/1998	2	Alabama	Jacksonville, Fla.	36	Kevin Harris
25	Jones, Marcus	DB	5-8	175	10/22/1998	R	Houston	Enterprise, Ala.	37	Damien Harris
9	Judon, Matthew	LB	6-3	261	8/15/1992	7	Grand Valley State	West Bloomfield, Mich.	38	Rhamondre Stevenson
32	McCourty, Devin	DB	5-10	195	8/13/1987	13	Rutgers	Nyack, N.Y.	39	Tae Hayes
75	McDermott, Conor	OL	6-8	310	10/19/1992	6	UCLA	Nashville, Tenn.	41	Brenden Schooler
50		LB	6-2	242		6	Ohio State		41	Raleigh Webb
16	McMillan, Raekwon	WR	6-2	200	11/17/1995			Hinseville, Ga.		
2	Meyers, Jakobi	DB	6-0	191	11/9/1996 4/6/1994	7	North Carolina State Louisiana State	Lithonia, Ga.	46 48	Tucker Addington Jahlani Tavai
97	Mills, Jalen						Purdue	Dallas, Texas	50	
	Mitchell, DaMarcus	DL OL	6-3 6-3	260	12/13/1998	R		Thibodaux, La.	55	Raekwon McMillan
71	Onwenu, Mike			350	12/10/1997	3	Michigan	Detroit, Mich.		Josh Uche
17	Palardy, Michael	P	5-11	200	7/6/1992	7	Tennessee	Ft. Lauderdale, Fla.	58	Anfernee Jennings
1	Parker, DeVante	WR	6-3	219	1/20/1993	8	Louisville	Louisville, Ky.	60	David Andrews
3	Peppers, Jabrill	DB	5-11	215	3/4/1995	6	Michigan	Paramus, N.J.	65	James Ferentz
21	Phillips, Adrian	DB	5-11	210	3/28/1992	9	Texas	Garland, Texas	66	Kody Russey
96	Roberts, Sam	DL	6-5	295	4/14/1998	R	Northwest Missouri St.		69	Cole Strange
66	Russey, Kody	OL	6-2	300	5/14/1998	R	Houston	Burleson, Texas	71	Mike Onwenu
41	Schooler, Brenden	DB	6-1	205	5/30/1997	R	Texas	Dana Point, Calif.	72	Yodny Cajuste
18	Slater, Matthew	WR	6-0	205	9/9/1985	15	UCLA	Anaheim, Calif.	75	Conor McDermott
81	Smith, Jonnu	TE	6-3	248	8/22/1995	6	Florida Internnational	Ocala, Fla.	77	Trent Brown
38	Stevenson, Rhamondre	RB	6-0	230	2/23/1998	2	Oklahoma	Las Vegas, Nev.	81	Jonnu Smith
69	Strange, Cole	OL	6-5	305	7/31/1998	R	Chattanooga	Knoxville, Tenn.	84	Kendrick Bourne
35	Strong Jr., Pierre	RB	5-11	205	12/10/1998	R	South Dakota State	Little Rock, Ark.	85	Hunter Henry
48	Tavai, Jahlani	LB	6-2	246	9/28/1996	4	Hawaii	Inglewood, Calif.	90	Christian Barmore
11	Thornton, Tyquan	WR	6-2	182	8/7/2000	R	Baylor	Miami, Fla.	91	Deatrich Wise Jr.
55	Uche, Josh	LB	6-3	245	9/18/1998	3	Michigan	Miami, Fla.	92	Davon Godchaux
26	Wade, Shaun	CB	6-1	191	9/16/1998	2	Ohio State	Jacksonville, Fla.	93	Lawrence Guy Sr.
44	Webb, Raleigh	WR	6-2	204	12/28/1997	R	The Citadel	Acworth, Ga.	95	Daniel Ekuale
30	Wilson Sr., Mack	LB	6-1	233	2/14/1998	4	Alabama	Montgomery, Ala.	96	Sam Roberts
91	Wise Jr., Deatrich	DL	6-5	275	7/26/1994	6	Arkansas	Carrollton, Texas	97	DaMarcus Mitchell
4	Zappe, Bailey	QB	6-1	220	4/26/1999	R	Western Kentucky	Victroria, Texas	98	Carl Davis Jr.
	Euppe, Duney	45	V-1	220	7/20/1000	- 11		riodoniu, rexus	20	Can Davis VI.

PRACTIC	E SQUAD

	TOT O COLD							
#	NAME	POS	HT	WT	BORN	YR	COLLEGE	H.S. HOMETOWN
86	Bowden Jr., Lynn	WR	6-1	203	10/14/1997	3	Kentucky	Youngstown, Ohio
99	Collins Sr., Jamie	LB	6-3	255	10/20/1989	10	Southern Mississippi	McCall Creek, Miss.
19	Gilbert, Garrett	QB	6-4	221	7/1/1991	5	Southern Methodist	Austin, Texas
59	Hall, Terez	LB	6-2	235	11/18/1996	3	Missouri	Lithinia, Ga.
29	Hawkins, Brad	DB	6-1	221	7/26/1998	R	Michigan	Camden, N.J.
67	Howerton, Hayden	OL	6-3	300	2/11/1999	R	Southern Methodist	Katy, Texas
34	Mosely, Quandre	DB	6-1	195	5/18/1999	R	Kentucky	Brunswick, Ga.
43	Munson, Calvin	LB	6-1	235	12/27/1994	4	San Diego State	St. Charles, Mo.
62	Murray, Bill	OL	6-4	265	7/3/1997	1	William & Mary	Morristown, N.J.
82	Nixon, Tre	WR	6-2	180	1/26/1998	1	Central Florida	Viera, Fla.
70	Pharms Jr., Jeremiah	DL	6-3	275	10/16/1996	1	Friends	Stockton, Calif.
87	Sokol, Matt	TE	6-5	249	11/9/1995	1	Michigan State	Rochester Hills, Mich.
42	Taylor, J.J.	RB	5-6	185	1/4/1998	3	Arizona	Coronoa, Calif.
14	Vizcaino, Tristan	K	6-2	205	7/31/1996	2	Washington	La Verne, Calif.

'KAC	IICE	SQ	UAD
#	ΝΔΜ	ΙF	

FINAL	TICE SQUAD	
#	NAME	POS
14	Tristan Vizcaino	K
19	Garrett Gilbert	QB
29	Brad Hawkins	DB
34	Quandre Mosely	DB
42	J.J. Taylor	RB
43	Calvin Munson	LB
59	Terez Hall	LB
62	Bill Murray	OL
67	Hayden Howerton	OL
70	Jeremiah Pharms Jr.	DL
82	Tre Nixon	WR
86	Lynn Bowden Jr.	WR
87	Matt Sokol	TE
99	Jamie Collins Sr.	LB

DB DB K LB LB QB WR WR DB DB S DB

CB DB LB DB

RB RB RB DB DB WR

LS LB LB

LB C OL OL OL

OL OL TE WR TE DL

DL DL DL DL DL

KESE	KVE,	TINI	UKED
#	NAI	ИE	

#	NAME	POS	HT	WT	BORN	YR	COLLEGE	H.S. HOMETOWN
7	Bailey, Jake	P	6-2	205	6/18/1997	4	Stanford	Solana Beach, Calif.
61	Cannon, Marcus	OL	6-6	335	5/6/1988	11	Texas Christian	Odessa, Texas
49	Cardona, Joe	LS	6-3	245	4/16/1992	8	Navy	El Cajon, Calif.
22	Davis, Cody	DB	6-2	203	6/6/1989	10	Texas Tech	Stephenville, Texas
63	Hines, Chasen	OL	6-3	330	4/3/2000	R	Louisiana State	Marshall, Texas
5	Hoyer, Brian	QB	6-2	216	10/13/1985	14	Michigan State	North Olmstead, Ohio
13	Jones, Jack	DB	5-11	175	12/20/1997	R	Arizona State	Long Beach, Calif.
14	Montgomery II, Ty	WR	6-0	216	1/22/1993	8	Stanford	Dallas, Texas
51	Perkins, Ronnie	LB	6-3	253	9/29/1999	2	Oklahoma	St. Louis Mo.
17	Wilkerson, Kristian	WR	6-2	201	1/10/1997	1	Southeast Missouri St.	Memphis, Tenn.
33	Williams, Joejuan	CB	6-3	212	12/6/1997	4	Vanderbilt	Nashville, Tenn.
76	Wynn, Isaiah	OL	6-2	310	12/9/1995	5	Georgia	St. Petersburg, Fla.

# RESERVE/INJURED

KESE	:KVE/INJUKED	
#	NAME	POS
5	Brian Hoyer	QB
7	Jake Bailey	Р
13	Jack Jones	DB
14	Ty Montgomery II	WR
17	Kristian Wilkerson	WR
22	Cody Davis	DB
33	Joejuan Williams	CB
49	Joe Cardona	LS
51	Ronnie Perkins	LB
61	Marcus Cannon	OL
63	Chasen Hines	OL
76	Isaiah Wynn	OL

# PRACTICE SQUAD RESERVE/INJURED

#	NAME	POS	HT	WT	BORN	YR	COLLEGE	H.S. HOMETOWN
74	Ray, LaBryan	DL	6-4	290	12/5/1997	R	Alabama	Madison, Ala.
88	Washington, Scotty	TE	6-5	247	7/26/1997	1	Wake Forest	Washington, D.C.

# PRACTICE SQUAD RESERVE/INJURED

#	NAME	POS
74	LaBryan Ray	DL
88	Scotty Washington	TE

# RESERVE/NON FOOTBALL INJURY

-	#	NAME	POS	HT	WT	BORN	YR	COLLEGE	H.S. HOMETOWN
-	47	Nordin, Quinn	K	6-1	196	8/16/1998	2	Michigan	Rockford, Mich.
- 1	64	Stueber, Andrew	OL	6-6	325	7/1/1999	R	Michigan	Darien, Conn.

# RESERVE/NON-FOOTBALL INJURY

#	NAME	POS
47	Quinn Nordin	K
64	Andrew Stueber	OL

HEAD COACH: BILL BELICHICK
ASSISTANTS: Cam Achord, Special Teams Coordinator; Brian Belichick, Safeties; Steve Belichick, Linebackers; V'Angelo Bentley, NFL Coaching Fellowship/Defense; ASSISTANTS: Call Actions, Special Teams Coordinator, oran bencincy, Sarteus, Severe benchus, Linebackers, V Arigoto Bettiery, Inc. Coording Teniovalipy/Defense; Troy Brown, Wide Receivers/Kickoff Returners; Moses Cabrera, Head Strength and Conditioning; Nick Caley, Tight Ends; DeMarcus Covington, Defensive Line; Ross Douglas, Wide Receivers/NFL Coaching Fellowship; Joe Houston, Special Teams Assistant; Tyler Hughes, Offensive Assistant; Joe Judge, Offensive Assistant/Quarterbacks; Deron Mayo, Strength and Conditioning Assistant; Jerod Mayo, Linebackers; Matt Patricia, Senior to Football Advisor/Offensive Line; Mike Pellegrino, Cornerbacks; Evan Rothstein, Offensive Assistant; Vinnie Sunseri, Running Backs; Billy Yates, Assistant Offensive Line







# 2022 NUMERICAL ROSTER

January 3, 2023								
#	NAME	POS	HT	WT	AGE	YR	COLLEGE	HOW ACQ.
1	DeVante Parker	WR	6-3	219	29	8	Louisville	TR (MIA)-22
2	Jalen Mills	DB	6-0	191	28	7	Louisiana State	UFA (PHI)-21
3	Jabrill Peppers	DB	5-11	215	27	6	Michigan	UFA (NYG)-22
4	Bailey Zappe	QB	6-1	220	23	R	Western Kentucky	D4c-22
6	Nick Folk	K	6-1	222	38	15	Arizona	FA-20
8	Ja'Whaun Bentley	LB	6-2	244	26	5	Purdue	D5-18
9	Matthew Judon	LB	6-3	261	30	7	Grand Valley State	UFA (BAL)-21
10	Mac Jones	QB	6-3	214	24	2	Alabama	D1-21
11	Tyguan Thornton	WR	6-2	182	22	R	Baylor	D2-22
15	Nelson Agholor	WR	6-0	198	29	8	Southern California	UFA (LV)-21
16	Jakobi Meyers	WR	6-2	200	26	4	North Carolina State	FA-19
17	Michael Palardy	P	5-11	200	30	7	Tennessee	FA-22
18	Matthew Slater	WR	6-0	205	37	15	UCLA	D5-08
21	Adrian Phillips	DB	5-11	210	30	9	Texas	UFA (LAC)-20
23	Kyle Dugger	DB	6-2	220	26	3	Lenoir-Rhyne	D2a-20
24	Joshuah Bledsoe	s	5-11	201	24	2	Missouri	D6a-21
25	Marcus Jones	DB	5-8	175	24	R	Houston	D3-22
26	Shaun Wade	СВ	6-1	191	24	2	Ohio State	TR (BAL)-21
27	Myles Bryant	DB	5-9	185	24	3	Washington	FA-20
30	Mack Wilson Sr.	LB	6-1	233	24	4	Alabama	TR (CLE)-22
31	Jonathan Jones	DB	5-10	190	29	7	Auburn	FA-16
32	Devin McCourty	DB	5-10	195	35	13	Rutgers	D1-10
35	Pierre Strong Jr.	RB	5-11	205	24	R	South Dakota State	D4b-22
36	Kevin Harris	RB	5-10	225	22	R	South Carolina	D6a-22
37	Damien Harris	RB	5-11	213	25	4	Alabama	D3b-19
38	Rhamondre Stevenson	RB	6-0	230	24	2	Oklahoma	D4-21
39	Tae Haves	DB	5-9	190	25	3	Appalachian State	FA-22
41	Brenden Schooler	DB	6-1	205	25	R	Texas	FA-22
44	Raleigh Webb	WR	6-2	203	25	R	The Citadel	FA-22
46	Tucker Addington	LS	6-2	230	25	1	Sam Houston State	FA-22
48	Jahlani Tavai	LB	6-2	246	26	4	Hawaii	FA-21
50	Raekwon McMillan	LB	6-2	240	27	6	Ohio State	
55	Josh Uche	LB	6-2	242	24	3	Michigan	UFA (LV)-21 D2b-20
58	Anfernee Jennings	LB	6-3	259	25	3	Alabama	D3a-20
60	David Andrews	C	6-3	300	30	8	Georgia	FA-15
65	James Ferentz	OL	6-2	300	33	7	Iowa	FA-17
66	Kody Russey	OL	6-2	300	24	R	Houston	FA-22
69	Cole Strange	OL	6-5	305	24	R	Chattanooga	D1-22
71	Mike Onwenu	OL	6-3	350	25	3	Michigan	D6a-20
72	Yodny Cajuste	OL	6-5	310	26	4	West Virginia	D3c-19
75	Conor McDermott	OL	6-8	310	30	6	UCLA	FA-22
77	Trent Brown	OL	6-8	370	29	8	Florida	TR (LV)-21
81	Jonnu Smith	TE	6-3	248	27	6	Florida International	UFA (TEN)-21
84	Kendrick Bourne	WR	6-1	190	27	6	Eastern Washington	UFA (SF)-21
85	Hunter Henry	TE	6-5	250	28	7	Arkansas	UFA (LAC)-21
90	Christian Barmore	DL	6-5	310	23	2	Alabama	D2-21
91	Deatrich Wise Jr.	DL	6-5	275	28	6	Arkansas	D4-17
92	Davon Godchaux	DL	6-3	311	28	6	Louisiana State	UFA (MIA)-21
93	Lawrence Guy Sr.	DL	6-4	315	32	12	Arizona State	UFA (BAL)-17
95	Daniel Ekuale	DL	6-3	305	28	4	Washington State	FA-22
96	Sam Roberts	DL	6-5	295	24	R	Northwest Missouri St.	D6b-22
97 98	DaMarcus Mitchell Carl Davis Jr.	DL DL	6-3 6-5	260 320	24 30	R 8	Purdue Iowa	FA-22 FA-20

	PRACTICE SQUAD							
#	NAME	POS	HT	WT	AGE	YR	COLLEGE	HOW ACQ.
14	Tristan Vizcaino	K	6-2	205	26	2	Washington	FA-22
19	Garrett Gilbert	QB	6-4	221	31	5	Southern Methodist	FA-22
29	Brad Hawkins	DB	6-1	221	24	R	Michigan	FA-22
34	Quandre Mosely	DB	6-1	195	23	R	Kentucky	FA-22
42	J.J. Taylor	RB	5-6	185	24	3	Arizona	FA-20
43	Calvin Munson	LB	6-1	235	28	4	San Diego St.	FA-22
59	Terez Hall	LB	6-2	235	26	3	Missouri	FA-22
62	Bill Murray	OL	6-4	265	25	1	William & Mary	FA-20
67	Hayden Howerton	OL	6-3	300	23	R	Southern Methodist	FA-22
70	Jeremiah Pharms Jr.	DL	6-3	275	26	1	Friends	FA-22
82	Tre Nixon	WR	6-2	180	24	1	Central Florida	D7-21
86	Lynn Bowden Jr.	WR	6-1	203	25	3	Kentucky	FA-22
87	Matt Sokol	TE	6-5	249	27	1	Michigan State	CW (DET)-22
99	Jamie Collins Sr.	LB	6-3	255	33	10	Southern Mississippi	FA-22

	RESERVE/INJURED							
#	NAME	POS	HT	WT	AGE	YR	COLLEGE	DATE
5	Brian Hoyer	QB	6-2	216	37	14	Michigan State	(10/6/22)
7	Jake Bailey	P	6-2	205	25	4	Stanford	(11/19/22)
13	Jack Jones	DB	5-11	175	25	R	Arizona State	(12/31/22)
14	Ty Montgomery II	WR	6-0	216	29	8	Stanford	(9/13/22)
17	Kristian Wilkerson	WR	6-2	201	25	1	Southeast Missouri State.	(8/30/22)
22	Cody Davis	DB	6-2	203	33	10	Texas Tech	(10/18/22)
33	Joejuan Williams	CB	6-3	212	25	4	Vanderbilt	(8/16/22)
49	Joe Cardona	LS	6-3	245	30	8	Navy	(12/23/22)
51	Ronnie Perkins	LB	6-3	253	23	2	Oklahoma	(8/23/22)
61	Marcus Cannon	OL	6-6	335	34	11	Texas Christian	(11/5/22)
63	Chasen Hines	OL	6-3	330	22	R	Louisiana State	(10/29/22)
76	Isaiah Wynn	OL	6-2	310	27	5	Georgia	(12/17/22)

PRACTICE SQUAD RESERVE/INJURED								
#	NAME	POS	HT	WT	AGE	YR	COLLEGE	DATE
74	LaBryan Ray	DL	6-4	290	25	R	Alabama	(10/26/22)
88	Scotty Washington	TE	6-5	247	25	1	Wake Forest	(12/27/22)

# NAME POS HT WT AGE YR COLLEGE HOWACQ. 47 Quinn Nordin K 6-1 196 24 2 Michigan FA-21 64 Andrew Stubber Ol 6-6 325 23 P Michigan D7-22		RESERVE/NON FOOTBALL INJURY									
	#	NAME	POS	HT	WT	AGE	YR	COLLEGE	HOW ACQ.		
64 Andrew Stueber OI 6-6 325 23 P Michigan D7-22	47	Quinn Nordin	K	6-1	196	24	2	Michigan	FA-21		
04 Andrew Stateber 01 0 0 325 25 K Pricingan B7 22	64	Andrew Stueber	OL	6-6	325	23	R	Michigan	D7-22		





# 2022 Positional Roster

	3							
					January 3, 2			
					DEFENSE (2			
#	NAME SIVE LINE (8)	POS	HT	WT	BORN	YR	COLLEGE	H.S. HOMETOWN
		DL	6-5	310	7/20/1000	2	Alabama	Dhiladalahia Da
90 98	Barmore, Christian Davis Jr., Carl	DL	6-5	320	7/28/1999	8	Iowa	Philadelphia, Pa. Detroit, Mich.
95	Ekuale, Daniel	DL	6-3	305	3/2/1992 1/13/1994	4	Washington State	Pago Pago, American Somoa
92	Godchaux, Davon	DL	6-3	311		6	Louisiana State	Plaquemine, La.
93		DL	6-4		11/11/1994	12	Arizona State	
93 97	Guy Sr., Lawrence	DL		315	3/17/1990	R	Purdue	Las Vegas, Nev.
	Mitchell, DaMarcus		6-3	260	12/13/1998			Thibodaux, La.
96	Roberts, Sam	DL	6-5	295	4/14/1998	R	Northwest Missouri St.	Waynesville, Mo.
91	Wise Jr., Deatrich	DL	6-5	275	7/26/1994	6	Arkansas	Carrollton, Texas
	ACKER (7)			244	0/04/4006	_		GL
8	Bentley, Ja'Whaun	LB	6-2	244	8/24/1996	5	Purdue	Glenarden, Md.
58	Jennings, Anfernee	LB	6-3	259	5/1/1997	3	Alabama	Dadeville, Ala.
9	Judon, Matthew	LB	6-3	261	8/15/1992	7	Grand Valley State	West Bloomfield, Mich.
50	McMillan, Raekwon	LB	6-2	242	11/17/1995	6	Ohio State	Hinsevilla, Ga.
48	Tavai, Jahlani	LB	6-2	246	9/28/1996	4	Hawaii	Inglewood, Calif.
55	Uche, Josh	LB	6-3	245	9/18/1998	3	Michigan	Miami, Fla.
30	Wilson Sr., Mack	LB	6-1	233	2/141998	4	Alabama	Montogomery, Ala.
EFEN	SIVE BACK (12)							
24	Bledsoe, Joshuah	S	5-11	201	12/30/1998	2	Missouri	Houston, Texas
27	Bryant, Myles	DB	5-9	185	1/2/1998	3	Washington	Pasadena, Calif
23	Dugger, Kyle	DB	6-2	220	3/22/1996	3	Lenoir-Rhyne	Decatur, Ga.
39	Hayes, Tae	DB	5-9	190	8/19/1997	3	Appalachian State	Decatur, Ala.
31	Jones, Jonathan	DB	5-10	190	9/20/1993	7	Auburn	Carrollton, Ga.
25	Jones, Marcus	DB	5-8	175	10/22/1998	R	Houston	Enterpirse, Ala.
32	McCourty, Devin	DB	5-10	195	8/13/1987	13	Rutgers	Nyack, N.Y.
2	Mills, Jalen	DB	6-0	191	4/6/1994	7	Louisiana State	Dallas, Texas
3	Peppers, Jabrill	DB	5-11	215	3/4/1995	6	Michigan	Paramus, N.J.
21	Phillips, Adrian	DB	5-11	210	3/28/1992	9	Texas	Garland, Texas
41	Schooler, Brenden	DB	6-1	205	5/30/1997	R	Texas	Dana Point, Calif.
26	Wade, Shaun	CB	6-1	191	9/16/1998	2	Ohio State	Jacksonville, Fla.
20	wade, Shaun	CB	0-1	191	OFFENSE (2		Offio State	Jacksonville, Fla.
#	NAME	POS	нт	WT	BORN	YR	COLLEGE	H.S. HOMETOWN
	SIVE LINE (8)	FU3	ш	VVI	BORN	IK	COLLEGE	H.S. HOMETOWN
		_	6-3	300	7/10/1002	8	Coordin	Johns Creek Co
60	Andrews, David	C			7/10/1992		Georgia	Johns Creek, Ga. Albany, Ga.
77 72	Brown, Trent	OL OL	6-8 6-5	370	4/13/1993	8	Florida	**
	Cajuste, Yodny			310	2/21/1996		West Virginia	Miami, Fla.
65	Ferentz, James	OL	6-2	300	6/5/1989	7	lowa	Iowa City, Iowa
75	McDermott, Conor	OL	6-8	310	10/19/1992	6	UCLA	Nashville, Tenn.
71	Onwenu, Mike	OL	6-3	350	12/10/1997	3	Michigan	Detroit, Mich.
66	Russey, Kody	OL	6-2	300	5/14/1998	R	Houston	Burleson, Texas
69	Strange, Cole	OL	6-5	305	7/31/1998	R	Chattanooga	Knoxville, Tenn.
	TERBACK (2)							
10	Jones, Mac	QB	6-3	214	9/5/1998	2	Alabama	Jackconville, Fla.
4	Zappe, Bailey	QB	6-0	210	4/26/1999	R	Western Kentucky	Victoria, Texas
VIDE	RECEIVER (7)							
15	Agholor, Nelson	WR	6-0	198	5/24/1993	8	Southern California	Tampa, Fla.
84	Bourne, Kendrick	WR	6-1	190	8/4/1995	6	Eastern Washington	Portland, Ore.
16	Meyers, Jakobi	WR	6-2	200	11/9/1996	4	North Carolina State	Lithonia, Ga.
1	Parker, DeVante	WR	6-3	219	1/20/1993	8	Louisville	Louisville, Ky.
18	Slater, Matthew	WR	6-0	205	9/9/1985	15	UCLA	Anaheim, Calif.
11	Thornton, Tyquan	WR	6-2	182	8/7/2000	R	Baylor	Miami, Fla.
44	Webb, Raleigh	WR	6-2	204	12/28/1997	R	The Citadel	Acworth, Ga.
	ING BACK (4)				, , ,			,
37	Harris, Damien	RB	5-11	213	2/11/1997	4	Alabama	Richmond, Ky.
36	Harris, Kevin	RB	5-10	225	11/17/2000	R	South Carolina	Hinsevilla, Ga.
38	Stevenson, Rhamondre	RB	6-0	230	2/23/1998	2	Oklahoma	Las Vegas, Nev.
35	Strong Jr., Pierre	RB	5-11	205	12/10/1998	R	South Dakota State	Little Rock, Ark.
	END (2)	1,0	5-11	200	, 10, 1330	1.	_ can bandia diale	
85	Henry, Hunter	TE	6-5	250	12/7/1994	7	Arkansas	Little Rock, Ark.
81	Smith, Jonnu	TE	6-3	248	8/22/1995	6	Florida International	Ocala, Fla.
Ü.	zamany somiu		0.0	2 10	SPECIALISTS		. Jones Antoniudoriai	_ caray r ran
#	NAME	POS	нт	WT	BORN	YR	COLLEGE	H.S. HOMETOWN
	ALISTS (3)			- wı	DOKN	- 11	COLLEGE	H.S. HOMETOWN
		LS	6-2	220	7/16/1007	1	Sam Houston State	New Braunefole Tours
46	Addington, Tucker			230	7/16/1997	1	Sam Houston State	New Braunsfels, Texas Sherman Oaks, Calif.
6 17	Folk, Nick	K P	6-1 E 11	222	11/5/1984	15	Arizona	•
17	Palardy, Michael	٢	5-11	200	7/6/1992	7 ED (12	Tennessee	Ft. Lauderdale, Fla.
,,	NAME	200	1.4		ESERVE/INJUR			II C HOMETOWN
#	NAME	POS	НТ	WT	BORN	YR	COLLEGE	H.S. HOMETOWN
	VE/INJURED (12)							
7	Bailey, Jake	P	6-2	205	6/18/1997	4	Stanford	Solana Beach, Calif.
61	Cannon, Marcus	OL	6-6	335	5/6/1988	11	Texas Christian	Odessa, Texas
49	Cardona, Joe	LS	6-3	245	4/16/1992	8	Navy	El Cajon, Calif.
22	Davis, Cody	DB	6-2	203	6/6/1989	10	Texas Tech	Stephenville, Texas
63	Hines, Chasen	OL	6-3	330	4/3/2000	R	Louisiana State	Marshall, Texas
5	Hoyer, Brian	QB	6-2	216	10/13/1985	14	Michigan State	North Olmsted, Ohio
13	Jones, Jack	DB	5-11	175	12/20/1997	R	Arizona State	Long Beach, Calif.
14	Montgomery II, Ty	WR	6-0	216	1/22/1993	8	Stanford	Dallas, Texas
51			6-3			2	Oklahoma	
	Perkins, Ronnie	LB		253	9/29/1999			St. Louis, Mo.
17	Wilkerson, Kristian	WR	6-2	201	1/10/1997	1	Southeast Missouri State	Memphis, Tenn.
33	Williams, Joejuan	CB	6-3	212	12/6/1997	4	Vanderbilt	Nashville, Tenn.
76	Wynn, Isaiah	OL	6-2	310	12/9/1995	5	Georgia	St. Petersburg, Fla.
					/NON-FOOTBA			
#	NAME	POS	HT	WT	BORN	YR	COLLEGE	H.S. HOMETOWN
ESER	VE/NFI (2)							
47	Nordin, Quinn	K	6-1	196	8/16/1998	2	Michigan	Rockford, Mich.
64	Stueber, Andrew	OL	6-6	325	7/1/1998	R	Michigan	Darien, Conn.



UPDATED:	January 3, 2023			
<u>YEAR</u> 2008	DRAFTEES (21) Matthew Slater (5)	VETERAN FREE AGENTS (19)	WAIVERS (0) / TRADES (4)	ROOKIE AND FIRST-YEAR <u>Free Agents (9)</u>
2010	Devin McCourty (1)			
2015				David Andrews (fa)
2016				Janathan Janes (fa)
2016				Jonathan Jones (fa)
2017	Deatrich Wise Jr. (4)	James Ferentz (fa) (HOU) Lawrence Guy Sr. (7) (GB)		
2018	Ja'Whaun Bentley (5)			
2019	Damien Harris (3b) Yodny Cajuste (3c)	Nick Folk (6) (DAL)		Jakobi Meyers (fa)
2020	Kyle Dugger (2a) Josh Uche (2b) Anfernee Jennings (3a) Mike Onwenu (6a)	Carl Davis Jr. (3) (BAL) Adrian Phillips (fa) (SD)		Myles Bryant (fa)
2021	Mac Jones (1) Christian Barmore (2) Rhamondre Stevenson (4) Joshuah Bledsoe (6a)	Nelson Agholor (1) (PHI) Kendrick Bourne (fa) (SF) Davon Godchaux (5) (MIA) Hunter Henry (2) (LAC) Matthew Judon (5) (BAL) Raekwon McMillan (2) (MIA) Jalen Mills (7) (PHI) Jahlani Tavai (2) (DET) Jonnu Smith (3) (TEN)	Trent Brown (7) (tr-LV) Shaun Wade (5) (tr-BAL)	
2022	Cole Strange (1) Tyquan Thornton (2) Marcus Jones (3) Pierre Strong Jr. (4b) Bailey Zappe (4c) Kevin Harris (6a) Sam Roberts (6b)	Daniel Ekuale (fa) (CLE) Tae Hayes (fa) (JAC) Conor McDermott (6) (NE) Michael Palardy (fa) (OAK) Jabrill Peppers (1) (CLE)	DeVante Parker (1) (tr-MIA) Mack Wilson Sr. (5) (tr-CLE)	Tucker Addington (fa) (DAL) DaMarcus Mitchell (fa) Kody Russey (fa) Brenden Schooler (fa) Raleigh Webb (fa) (BAL)
(#) – indica	m in parenthesis is the playe ates round drafted ates non-drafted free agents	-	RESERVE/INJURED Jake Bailey (5b) Marcus Cannon (5) (NE) Joe Cardona (5) Cody Davis (fa) (STL) Chasen Hines (6c) Brian Hoyer (fa) (NE) Jack Jones (4a) Ty Montgomery II (3) (GB) Ronnie Perkins (3) Kristian Wilkerson (fa) (TEN) Joejuan Williams (2) Isaiah Wynn (1a)	RESERVE/NFI LIST Quinn Nordin (fa) Andrew Stueber (7)



# **Unofficial depth chart compiled by Patriots Media Relations**

	Offense								
WR:	1 DeVante Parker	84 Kendrick Bourne	11 Tyquan Thornton 18 Matthew Slater						
LT:	77 Trent Brown	72 Yodny Cajuste							
LG:	69 Cole Strange	65 James Ferentz							
C:	60 David Andrews	65 James Ferentz	66 Kody Russey						
RG:	71 Mike Onwenu	65 James Ferentz							
RT:	75 Conor McDermott	72 Yodny Cajuste							
TE:	85 Hunter Henry OR	81 Jonnu Smith							
WR:	16 Jakobi Meyers	15 Nelson Agholor	44 Raleigh Webb						
QB:	10 Mac Jones	4 Bailey Zappe							
RB:	37 Damien Harris	35 Pierre Strong Jr.							
RB:	38 Rhamondre Stevenson	36 Kevin Harris							
			ENSE						
LE:	91 Deatrich Wise Jr.	97 DaMarcus Mitchell	96 Sam Roberts						
DL:	92 Davon Godchaux	95 Daniel Ekuale							
DL:	90 Christian Barmore	98 Carl Davis Jr.							
RE:	93 Lawrence Guy Sr.	96 Sam Roberts							
LB:	9 Matthew Judon	55 Josh Uche	58 Anfernee Jennings						
LB:	8 Ja'Whaun Bentley	30 Mack Wilson Sr.							
LB:	48 Jahlani Tavai	50 Raekwon McMillan							
LCB:	31 Jonathan Jones	25 Marcus Jones	39 Tae Hayes						
RCB:	2 Jalen Mills	27 Myles Bryant	26 Shaun Wade						
S:	23 Kyle Dugger	21 Adrian Phillips	24 Joshuah Bledsoe						
S:	32 Devin McCourty	3 Jabrill Peppers	41 Brenden Schooler						
K:	6 Nick Folk	SPECI <i>I</i>	AL TEAMS						
P:	17 Michael Palardy								
н:	17 Michael Palardy								
PR:	25 Marcus Jones	27 Myles Bryant							
KR:	25 Marcus Jones	23 Kyle Dugger							
LS:	46 Tucker Addington	zo rijio zaggo.							
	To Tuestor Fluumigeon	PRONUNICA	ATION GUIDE						
	n Agholor	AGG-uh-lore	Michael Palardy	puh-lar-DEE					
	naun Bentley / Cajuste	ja-WHAN YAHD-nee kuh-JUST	Jabrill Peppers Kody Russey	juh-BRILL RUSS-ee					
	l Ekuale	ee-QWALL-lay	Jonnu Smith	JAH-new					
	s Ferentz	FAIR-ins	Rhamondre Stevenson	ruh-MON-dray					
	n Godchaux	duh-VAHN GOD-chaw	Jahlani Tavai ja-LAN-EE TAH-vie						
	en Harris	day-MEE-en	Tyquan Thornton	tie-QUAN					
	ew Judon won McMillan	JOO-don RAY-kwon	Josh Uche Deatrich Wise Jr.	OO-chay DEE-tritch					
Raeki		IAV II.	Pailor Zappa	DEE-UILCII					

Bailey Zappe

Jalen Mills

Mike Onwenu

JAY-lin

oh-WHEN-new

ZAPP-ee



# **2022 TRANSACTIONS**

	3	
UPDATED: JANUARY 3	, 2023	
1/17/2022	Nixon, Tre	Signed to a future contract
1/17/2022	Nordin, Quinn	Signed to a future contract
1/17/2022	Perry, Malcolm	Signed to a future contract
1/17/2022	Ozigbo, Devine Sherman, Will	Signed to a future contract Signed to a future contract
1/17/2022 1/17/2022	Wilkerson, Kristian	Signed to a future contract
1/18/2022	Hambright, Arlington	Signed to a future contract
1/25/2022	Ekuale, Daniel	Signed to a future contract
1/27/2022	Desjarlais, Drew	Signed to a future contract
FEBRUARY 2022		
2/7/2022	Murray, Bill	Signed to a future contract
MARCH 2022		
3/7/2022 3/14/2022	Van Noy, Kyle Ferentz, James	Released Signed
3/16/2022		Signed
3/17/2022		Acquired Via Trade (Cleveland)
3/17/2022	Winovich, Chase	Traded to Cleveland
3/17/2022 3/17/2022		Traded to Tampa Bay Re-signed
3/19/2022		Signed
3/21/2022	Bentley, Ja'Whuan	Re-signed
3/21/2022	Folk, Nick	Re-signed
3/23/2022 3/24/2022	Brown, Trent Butler, Malcolm	Re-signed Signed
		9
<b>APRIL 2022</b> 4/4/2022	Peppers, Jabrill	Signed
4/5/2022	Parker, DeVante	Acquired Via Trade (Miami)
4/27/2022		Re-signed
4/28/2022	Strangem Cole	Drafted Drafted
4/29/2022 4/29/2022		Drafted
4/30/2022		Drafted
4/30/2022	Strong Jr., Pierre	Drafted
4/30/2022	Zappe, Bailey	Drafted Drafted
4/30/2022 4/30/2022	Harris, Kevin Roberts, Sam	Drafted Drafted
4/30/2022	Hines, Chasen	Drafted
4/30/2022	Stueber, Andrew	Drafted
MAY 2022		
5/3/2022		Released
5/5/2022 5/9/2022		Released Signed
5/9/2022	Julien, Jake	Signed
5/9/2022	King, D'Eriq	Signed
5/9/2022	Mitchell, DaMarcus	Signed
	Ray, LaBryan	Signed
5/9/2022 5/9/2022	Russey, Kody Schooler, Brenden	Signed Signed
5/9/2022	Shanahan, Liam	Signed
5/11/2022	Sokol, Matt	Claimed off waivers (Detroit)
5/13/2022 5/13/2022		Traded to Las Vagas Signed/Draft Choice
5/13/2022		Signed/Draft Choice
5/13/2022		Signed/Draft Choice
5/16/2022		Signed
5/16/2022 5/16/2022	Hines, Chasen Steuber, Andrew	Signed/Draft Choice Signed/Draft Choice
5/16/2022	Hafford, Devin	Released
5/16/2022	King, D'Eriq	Released
JUNE 2022		
6/9/2022	Jones, Jack Vizcaino, Tristan	Signed/Draft Choice Signed
	Vizcaino, Tristan Nordin, Quinn	Released
6/16/2022	Meyers, Jakobi	Re-signed
	Humphrey, Lil'Jordan	Signed
6/16/2022 6/21/2022	Strong Jr., Pierre Williams, Darryl	Signed/Draft Choice Signed
	Strange, Cole	Signed/Draft Choice
6/23/2022	Thornton, Tyquan	Signed/Draft Choice
6/23/2022	Zappe, Bailey	Signed/Draft Choice
JULY 2022	II NIII I	T
7/13/2022	Harry, N'Keal Reiter, Ross	Traded to Chicago Released
7/19/2022	Pharms Jr., Jeremiah	Signed
	Cowart, Byron	Released
7/22/2022		Reserve/Retired
7/26/2022 7/29/2022	Williams, Darryl Hammond, Josh	Released Signed
		<b>J</b>
AUGUST 2022 8/2/2022	Elliott, Jalen	Signed
8/2/2022	Hawkins, Brad	Signed
8/3/2022	White James	Signed Pecanya/Patirad
8/14/2022	Wieland, Nate White, James Hafford, Devin	Reserve/Retired Signed
	Julien, Jake	Released
	Butler, Malcolm	Reserve/Injured
8/16/2022 8/18/2022	Williams, Joejuan Wydermyer, Jalen	Reserve/Injured Signed
	Elliott, Jalen	Released
	Hafford, Devin	Released

August 2022	(Continued)	
8/25/2022	Butler, Maclcolm Wilkerson, Kristian	Released from Reseve/Injured
8/30/2022 8/30/2022	Asiasi, Devin	Placed on Reserve/Injured Released
8/30/2022	Bethel, Justin	Released
8/30/2022	Desjarlais, Drew	Released
8/30/2022 8/30/2022	Durant, Yasir Ferentz, James	Released Released
8/30/2022	Hambright, Arlington	Released
8/30/2022 8/30/2022	Hammond, Josh Harris, Kevin	Released Released
8/30/2022	Hawkins, Brad	Released
8/30/2022	Humphrey, Lil'Jordan	Released
8/30/2022	Langi, Harvey	Released
8/30/2022 8/30/2022	McGrone, Cameron Mitchell, Terrance	Released Released
8/30/2022	Murray, Bill	Released
8/30/2022	Nixon, Tre Pharms Jr., Jeremiah	Released Released
8/30/2022 8/30/2022	Ray, LaBryan	Released
8/30/2022	Russey, Kody	Released
8/30/2022	Sherman, Will	Released
8/30/2022 8/30/2022	Sokol, Matt Taylor, J.J.	Released Released
8/30/2022	Vizcaino, Tristan	Released
8/30/2022	Wieland, Nate	Released
8/30/2022 8/31/2022	Wydermyer, Jalen Ferentz, James	Released Signed to the practice squad
8/31/2022	Harris, Kevin	Signed to the practice squad
8/31/2022	Hawkins, Brad	Signed to the practice squad
8/31/2022 8/31/2022	Humphrey, Lil'Jordan	Signed to the practice squad Signed to the practice squad
8/31/2022 8/31/2022	Langi, Harvey McGrone, Cameron	Signed to the practice squad
8/31/2022	Mitchell, Terrance	Signed to the practice squad
8/31/2022	Murray, Bill	Signed to the practice squad
8/31/2022 8/31/2022	Nixon, Tre Pharms Jr., Jeremiah	Signed to the practice squad Signed to the practice squad
8/31/2022	Ray, LaBryan	Signed to the practice squad
8/31/2022	Russey, Kody	Signed to the practice squad
8/31/2022 8/31/2022	Sokol, Matt Taylor, J.J.	Signed to the practice squad Signed to the practice squad
8/31/2022	Wydermyer, Jalen	Signed to the practice squad
SEPTEMBER	2022	
9/1/2022	Bowden Jr., Lynn	Signed to the practice squad
9/1/2022	Thornton, Tyquan	Placed on Resesrve/Injured
9/1/2022	Anderson, Henry	Released from injured reserve
9/6/2022 9/6/2022	Ferentz, James Treadwell, Laquon	Signed from the practice squad Signed to the practice squad
9/10/2022	Humphrey, Lil'Jordan	Elevated to the active roster
9/10/2022	Langi, Harvey	Elevated to the active roster
9/12/2022 9/12/2022	Humphrey, Lil'Jordan Langi, Harvey	Reverted back to the practice squad Reverted back to the practice squad
9/13/2022	Humphrey, Lil'Jordan	Signed from the practice squad
9/13/2022	Montgomery, Ty	Placed on Resesrve/Injured
9/13/2022 9/20/2022	Cannon, Marcus Washington, Scotty	Signed to the practice squad Signed to the practice squad
9/20/2022	Wydermyer, Jalen	Released from the practice squad
9/21/2022	Mitchell, Terrance	Signed to Tennessee 53-man roster
9/21/2022 9/21/2022	Herron, Justin Vizcaino, Tristan	Traded to Las Vegas Signed to the practice squad
9/24/2022	Langi, Harvey	Elevated to the active roster
9/26/2022	Langi, Harvey	Reverted back to the practice squad
OCTOBER 2022		
10/1/2022	Cajuste, Yodny	Placed on Reserve/Injured
10/1/2022 10/3/2022	Cannon, Marcus Cannon, Marcus	Elavated to the active roster Reverted back to the practice squad
10/3/2022	Collins Sr., Jamie	Signed to the practice squad
10/3/2022	Langi, Harvey	Released from the practice squad
10/4/2022 10/5/2022	Treadwell, Laquon Cannon, Marcus	Released from the practice squad Signed from the practice squad
10/5/2022	Gilbert, Garrett	Signed to the practice squad
10/5/2022	Gutierrez, Sebastian	Signed to the practice squad
10/6/2022 10/8/2022	Hoyer, Brian	Placed on Reserve/Injured
10/8/2022	Thornton, Tyqun Gilbert, Garrett	Activated to the 53-man roster Elavated to the active roster
10/8/2022	Sokol, Matt	Elavated to the active roster
10/10/2022 10/10/2022	Gilbert, Garrett	Reverted back to the practice squad
10/11/2022	Sokol, Matt Humphrey, Lil'Jordan	Reverted back to the practice squad Released
10/11/2022	Gutierrez, Sebastian	Released from the practice squad
10/12/2022	Munson, Calvin	Signed to the practice squad
10/13/2022 10/13/2022	Harris, Kevin Humphrey, Lil'Jordan	Signed from the practice squad Signed to the practice squad
10/15/2022	Gilbert, Garrett	Elavated to the active roster
10/15/2022	Humphrey, Lil'Jordan	Elavated to the active roster
10/17/2022 10/17/2022	Gilbert, Garrett Humphrey, Lil'Jordan	Reverted back to the practice squad Reverted back to the practice squad
10/18/2022	Davis, Cody	Placed on Reserve/Injured
10/18/2022	Vizcaino, Tristan	Released from the practice squad
10/19/2022 10/19/2022	Webb, Raleigh Carter, Ron'Dell	Signed from the Baltimore practice squad Signed to the practice squad
10/24/2022	Collins Sr., Jamie	Elavated to the active roster
10/24/2022	Murray, Bill	Elavated to the active roster
10/25/2022	Collins Sr., Jamie	Reverted back to the practice squad
10/25/2022 10/26/2022	Murray, Bill Vizcaino, Tristan	Reverted back to the practice squad Signed to the practice squad
10/26/2022	Ray, LaBryan	Placed on practice squad Reserve/Injured
10/29/2022	Cajuste, Yodny	Activated to the 53-man roster
10/29/2022 10/29/2022	Hines, Chasen Russey, Kody	Placed on Reserve/Injured Elavated to the active roster

Elavated to the active roster Reverted back to the practice squad

10/29/2022 10/31/2022 Russey, Kody Russey, Kody

8/20/2022 8/21/2022

8/23/2022

8/23/2022 8/23/2022 Hafford, Devin Keene, Dalton Perkins, Ronnie

Stueber, Andrew Stueber, Andrew Released Released

Reserve/Injured

Reserve/NFI List Reserve/NFI List



# **2022 TRANSACTIONS**

# NOVEMBER 2022

11/1/2022	Howerton, Hayden	Signed to the practice squad
11/1/2022	Palardy, Michael	Signed to the practice squad
11/1/2022	Carter, Ron'Dell	Released from the practice squad
11/1/2022	Vizcaino, Tristan	Released from the practice squad
11/5/2022	Cannon, Marcus	Placed on Reserve/Injured
11/5/2022	Taylor, J.J.	Signed from the practice squad
11/5/2022	Bowden Jr., Lynn	Elevated to the active roster
11/5/2022	Russey, Kody	Elevated to the active roster
11/7/2022	Bowden Jr., Lynn	Reverted back to the practice squad
11/7/2022	Russey, Kody	Reverted back to the practice squad
11/15/2022	Humphrey, Lil'Jordan	Released from the practice squad
11/17/2022	Thedford, Hunter	Signed to the practice squad
11/18/2022	Barmore, Christian	Placed on Reserve/Injured
11/18/2022	Russey, Kody	Signed from the practice squad
11/19/2022	Palardy, Michael	Signed from the practice squad
11/19/2022	Bailey, Jake	Placed on Reserve/Injured
11/21/2022	Vizcaino, Tristan	Signed to the practice squad
11/21/2022	Taylor, J.J.	Released
11/22/2022	McDermott, Conor	Signed from the NY Jets practice square
11/24/2022	Murray, Bill	Elevated to the active roster
11/24/2022	Taylor, J.J.	Signed to the practice squad
11/25/2022	Murray, Bill	Reverted back to the practice squad

### DECEMBER 202

12/1/2022	Murray, Bill	Elevated to the active roster
12/1/2022	Vizcaino, Tristan	Elevated to the active roster
12/2/2022	Murray, Bill	Reverted back to the practice squad
12/2/2022	Vizcaino, Tristan	Reverted back to the practice squad
12/5/2022	Mosely, Quandre	Signed to the practice squad
12/12/2022	Collins Sr., Jamie	Elevated to the active roster
12/12/2022	McGrone, Cam	Elevated to the active roster
12/12/2022	Collins Sr., Jamie	Reverted back to the practice squad
12/12/2022	McGrone, Cam	Reverted back to the practice squad
12/16/2022	Addington, Tucker	Signed to the practice squad
12/16/2022	Thedford, Hunter	Released from the practice squad
12/12/2022	McGrone, Cam	Reverted back to the practice squad
12/16/2022	Addington, Tucker	Signed to the practice squad
12/16/2022	Thedford, Hunter	Released from the practice squad
12/17/2022	Barmore, Christian	Activated to the 53-man roster
12/17/2022	Wynn, Isaiah	Placed on Reserve/Injured
12/17/2022	Collins Sr., Jamie	Elevated to the active roster
12/19/2022	Collins Sr., Jamie	Reverted back to the practice squad
12/21/2022	Hall, Terez	Signed to the practice squad
12/21/2022	McGrone, Cam	Signed to Indianapolis 53-man roster
12/23/2022	Cardona, Joe	Placed on Reserve/Injured
12/23/2022	Addington, Tucker	Signed from the practice squad
12/23/2022	Vizcaino, Tristan	Elevated to the active roster
12/23/2022	Washington, Scott	Elevated to the active roster
12/26/2022	Vizcaino, Tristan	Reverted back to the practice squad
12/26/2022	Washington, Scott	Reverted back to the practice squad
12/27/2022	Washington, Scott	Placed on practice squad Reserve/Inju
12/27/2022	Hayes, Tae	Signed to the practice squad
12/31/2022	Hayes, Tae	Signed from the practice squad
12/31/2022	Jones, Jack	Placed on Reserve/Injured
12/31/2022	Mosely, Quandre	Elevated to the active roster
12/31/2022	Sokol, Matt	Elevated to the active roster

### ANUARY 2023 1/2/2023

1/2/2023	Mosely, Quandre
1/2/2023	Sokol, Matt

dre Reverted back to the practice squad Reverted back to the practice squad

# **SERIES HISTORY**





New England and Buffalo will meet for the second time in 2022 with the Patriots trying to avoid a series sweep for the first time since 2020. Buffalo traveled to New England on Thursday, Dec. 1 and escaped with a 24-10 win. The two teams split the annual series last year with each team winning on the road. The teams met for a third time in the 2021 postseason, a 47-17 loss at Buffalo.

This week's game will be the 127th meeting between the two teams. New England holds a 77-48-1 edge in the series and have won 36 of the last 45 regular season games between the clubs dating back to 2000.

The Patriots are 38-24-1 in games played in Buffalo, including 31-18 at Highmark Stadium

The series between the AFC East rivals began in 1960. The Patriots' 77 wins over the Bills is their highest victory total over any opponent, four higher than their next highest win total against the New York Jets (73).

After seven straight series sweeps and 15 consecutive Patriots wins from 2003-10, Buffalo ended the streak with a 34-31 victory at Ralph Wilson Stadium in the first meeting between the teams in 2011. The 15-game win streak is tied for the fourth-longest winning streak over a single opponent in NFL history. The Patriots avenged that loss in the 2011 regular season finale by overcoming a 21-0 first quarter deficit and scoring 49 unanswered points en route to a 49-21 victory.

The teams have had many memorable match ups over the years, including a span from 1999 to 2001 where four-of-five contests were decided in overtime.

# **SERIES BREAKDOWN**

Home Record39-24
Record in Foxboro33-19
Foxboro Stadium17-14
Gillette Stadium16-5
Record in Boston6-5
Road Record38-24-1
War Memorial Stadium7-6-1
Ralph Wilson/Rich Stadium/New Era/Highmark31-18
argest Margin of Victory46 points (2007)
argest Margin of Defeat
ongest Win Streak15 games (2003-2010)
Bill Belichick vs. Buffalo36-12 (36-10 with NE)
Sean McDermott vs. New England5-7

# **QUICK HITS**

The Patriots have recorded 77 wins over the Bills, the most by the Patriots against any one opponent. The Jets are second on that list with 73 wins by the Patriots.

The Buffalo Bills snapped a streak of 13 straight road losses to the Patriots, including 12 straight wins by the Patriots at Gillette Stadium, with their 17-9 win in the 2014 regular season finale on Dec. 28, 2014.

Bill Belichick has a 102-39 (.723) all-time regular season record against the AFC East as head coach of the Patriots.

# STREAKING SUCCESS

The Patriots won 15 straight games against the Buffalo Bills from 2003 through 2010, tied for the fourth-longest winning streak over a single opponent in NFL history.

# LONGEST WIN STREAKS OVER A SINGLE OPPONENT

Winner	Opponent (	Consecutive Wins
Miami	Buffalo	20
San Francisco	L.A./St. Louis Rar	ms 17
Washington	Detroit	16
<b>New England</b>	Buffalo	15
Green Bay	Chicago Cardina	ls 15

# TALE OF THE TAPE

2022 Regular Season	New England	Buffalo
Record	8-8	12-3
Divisional Standings	2nd	1st
Total Yards Gained	5,007	6,034
Total Offense (Rank)	312.9 (26)	402.3 (2)
Rush Offense	106.6 (23)	142.8 (7)
Pass Offense	206.3 (21)	259.5 (6)
Points Per Game	21.3 (17)	28.0 (4)
Total Yards Allowed	5,147	4,765
Total Defense (Rank)	321.7 (8)	317.7 (5)
Rush Defense	106.4 (6)	104.4 (4)
Pass Defense	215.3 (16)	213.3 (14)
Points Allowed/Game	19.5 (5)	17.5 (2)
Possession Avg.	28:40	29:44
Sacks Allowed/Yards Lost	40/270	31/145
Sacks Made/Yards	52/331	39/279
Total Touchdowns Scored	36	48
Penalties Against/Yards	102/821	90/689
Punts/Avg.	76/41.8	43/47.0
Turnover Differential	+7 (4T)	0 (15T)

# **2022 FIRST MEETING: DEC. 1, 2022**

# BILLS 24. PATRIOTS 10

	1	2	3	4	Score
Buffalo	3	14	0	7	24
New England	7	0	0	3	10

### **SCORING SUMMARY**

### First Quarter:

BUF: T.Bass 48 yd. Field Goal (9-37, 4:55)

NE: Ma.Jones 48 yd. pass from M.Jones (N.Folk kick) (5-75, 3:16)

# **Second Quarter**

BUF: S.Diggs 8 yd. pass from J.Allen (T.Bass kick) (9-82, 4:50) BUF: G.Davis 8 yd. pass from J. Allen (T.Bass kick) (14-56, 7:46)

### **Fourth Quarter**

Attendance: 65.878


BUF: D.Singletary 1 yd. run (T.Bass kick) (15-94, 8:55) NE: N.Folk 39 yd. Field Goal (17-57, 5:45)

TEAM STATISTICS	BUF	NE
First Downs	22	14
Rushes-Yds (Net)	37-132	14-60
Passing Yds (Net)	223	182
Passes Comp-Att-Int	33-22-0	36-22-0
Total Offense Plays-Yds	72-355	51-242
Fumble Returns-Yards	0-0	1-2
Punt Returns-Yards	2-4	1-0
Kickoff Returns-Yards	2-26	3-65
Interception Returns-Yards	0-0	0-0
Punts (Number-Avg)	3-45.3	6-41.8
Fumbles-Lost	1-1	2-0
Penalties-Yards	6-47	6-62
Possession Time	38:08	21:52
Third-Down Conversions	9-15	3-12
Fourth-Down Conversions	0-0	1-1
Red-Zone Scores-Chances	3-3	0-1
Sacks By: Number-Yards	1-13	2-0

**RUSHING: BUF-** J.Cook 14-64, D.Singletary 13-51-1 TD, J.Allen 8-20, N.Hines 2-(-3). **NE** - R.Stevenson 10-54, M.Jones 3-7, K.Harris 1-(-1). **PASSING: BUF -** J.Allen 33-22-223 2 TDS/0 INTs. **NE** - M.Jones 36-22-195 1 TD/0 INTs..

**RECEIVING: BUF** - S.Diggs 7-92-1 TD, J.Cook 6-41, I.McKenzie 5-44, G.Davis 2-15-1 TD, N.Hines 1-21, K.Shakir 1-10. **NE** - R.Stevenson 6-24, J.Meyers 3-22, Ma.Jones 2-51-1 TD, T.Thornton 2-31, N.Agholor 2-17,

D.Parker 2-16, H.Henry 2-13, J.Smith 2-6, K.Bourne 1-15.





# PATRIOTS AT BUFFALO BILLS

		3		
	FOR	MER COLLEC	SE TEAMMATES	5
B	NE BUF	WR Tyquan Thorn LB Terrel Bernard		2018-21 2017-21
P	NE BUF	OL Asst. Billy Yates TE Quintin Morris		)16-17 )17-20
FAU	NE BUF	TE Coach Nick Ca DT Brandin Bryan		2014 012-15
Up	NE BUF	WR Tre Nixon WR Gabe Davis		)18-20 )17-19
FIU	NE BUF	TE Jonnu Smith LB Coach Bobby E		013-16 2016
6	NE NE BUF	C David Andrews OL Isaiah Wynn WR Isaiah McKen:	2	011-14 014-17 014-16
125	NE BUF	OL James Ferentz S Micah Hyde	_	008-12 009-12
LSU	NE NE NE BUF BUF BUF	DL Davon Godcha OL Chasen Hines DB Jalen Mills LS Reid Ferguson CB Tre'Davious W QB Coach Joe Bra	2 2 2 2 hite 2	014-16 018-21 012-15 012-15 013-16 2019
OleMiss	NE BUF	WR Tre Nixon TE Dawson Knox		016-17 015-18
	NE BUF	WR Jakobi Meyers RB Nyheim Hines		)16-18 )15-17
ş	NE NE BUF	WR Nelson Agholo ST Asst. Joe Hous QB Matt Barkley	ton [player] 20	12-14 07-10 09-12
5	NE NE BUF	Senior Football Ac Off. Asst. Evan Ro Asst. S&C Hal Lut		001-03 010-11 000-12
Ucla	NE BUF	OL Conor McDerr DT Eli Ankou		2012-16 2012-16
W]F	NE BUF	TE Scotty Washin DE Boogie Bashar		015-19 016-20
	F	ORMER NFL	TEAMMATES	
DB Brad H	lawking	ATLANTA 2022^	FALCONS  DE Dean Marlowe	2022
סט Didu H	iawkiiis			2022
QB Garret P Michael		2017-18 2016-20	S Dean Marlowe C/G Greg Van Roten GM Brandon Beane HC Sean McDermott QB Coach Joe Brady OC Ken Dorsey Snr. Off. Asst. Mike Sh DL Coach Eric Washingt Asst. Oll Ryan Wendel	ton 2011-19

CINCINNATI BENGALS

TE Scotty Washington 2020-22^

CLEVELAND BROWNS  LB Jamie Collins Sr. 2016-18 DL Carl Davis Jr. 2018 QB Garrett Gilbert 2019-20 DL Daniel Ekuale 2018-19 QB Brian Hoyer 2013-14 P Michael Palardy 2016^ LB Coach Bobby Bal Dabrill Peppers 2017-18 LB Mack Wilson Sr. 2019-21  DALLAS COWBOYS  QB Garrett Gilbert 2020 DT Eli Ankou  DENVER BRONCOS  S&C Asst. Deron Mayo 2011'^ LB Von Miller  HOUSTON TEXANS QB Brian Hoyer 2015 DE Shaq Lawson T/G David Quessent PG/DB Coach John B  INDIANAPOLIS COLTS  DL Carl Davis Jr. 2019 DT RB Nyheim Hines  RB Duke Johnson QB Case Keenum S Jordan Poyer LB Coach Bobby Bal DT Eli Ankou  DENVER BRONCOS  LB Von Miller  RB Duke Johnson QB Case Keenum S Jordan Poyer LB Coach Bobby Bal DT Eli Ankou  DENVER BRONCOS  LB Von Miller  RB Duke Johnson QB Case Keenum S Jordan Poyer LB Coach Bobby Bal DT Eli Ankou  DENVER BRONCOS  RB Nyheim Hines  RB Nyheim Hines	202 2011-2 2021- perry 2013-1
LB Jamie Collins Sr. 2016-18 DL Carl Davis Jr. 2018 QB Garrett Gilbert 2019-20 DL Daniel Ekuale 2018-19 QB Brian Hoyer 2013-14 P Michael Palardy 2016^ LB Coach Bobby Bal DB Jabrill Peppers 2017-18 LB Mack Wilson Sr. 2019-21  D ALLAS COWBOYS QB Garrett Gilbert 2020 DT Eli Ankou  DE NVER BRONCOS S&C Asst. Deron Mayo 2011'^ LB Von Miller  HOUSTON TEXANS QB Brian Hoyer 2015 DE Shaq Lawson T/G David Quessent PG/DB Coach John B  INDIANAPOLIS COLTS DL Carl Davis Jr. 2019 QB Brian Hoyer 2019  RB Nyheim Hines	2015-1 2020-2 2013-1 Dich 2013-1 2022 2011-2 2021- perry 2013-1
DL Carl Davis Jr. QB Garrett Gilbert DL Daniel Ekuale QB Brian Hoyer P Michael Palardy DB Jabrill Peppers LB Mack Wilson Sr.  DE NVER BRONCOS S&C Asst. Deron Mayo  DE NVER BRONCOS  LB Von Miller  HOUSTON TEXANS QB Brian Hoyer OL Marcus Cannon  INDIANAPOLIS COLTS DR Syndem Hines  DE Nyler BRONCOS  LB Von Miller  DE Shaq Lawson T/G David Quessent PG/DB Coach John B  RB Nyheim Hines	2015-1 2020-2 2013-1 Dich 2013-1 2022 2011-2 2021- perry 2013-1
QB Garrett Gilbert DL Daniel Ekuale QB Brian Hoyer P Michael Palardy DB Jabrill Peppers LB Mack Wilson Sr.  QB Garrett Gilbert  DALLAS COWBOYS  QB Garrett Gilbert  DENVER BRONCOS  S&C Asst. Deron Mayo  DENVER BRONCOS  LB VON Miller  DENVER BRONCOS  LB VON Miller  DE NOCOS  LB VON Miller  DE NOCOS  LB VON Miller  DE NOCOS  DD EN VER BRONCOS  LB VON Miller  DE NOCOS  DE Shaq Lawson T/G David Quessent PG/DB Coach John B  INDIANAPOLIS COLTS  DL Carl Davis Jr. QB Brian Hoyer 2019  RB Duke Johnson QB Case Keenum S Jordan Poyer S DE COACH Bobby Bal  S Jordan Poyer S Jordan Poy	2015-1 2020-2 2013-1 Dich 2013-1 202 2011-2 2021- perry 2013-1
DL Daniel Ekuale QB Brian Hoyer P Michael Palardy DB Jabrill Peppers LB Mack Wilson Sr.  DENVER BRONCOS S&C Asst. Deron Mayo  DENVER BRONCOS DE SWEAR BRONCOS D	2020-2 2013-1 Dich 2013-1 202 2011-2 2021- perry 2013-1
QB Brian Hoyer 2013-14 S Jordan Poyer LB Coach Bobby Bal 2016 LB Coach Bobby Bal 2017-18 LB Mack Wilson Sr. 2019-21  DALLAS COWBOYS  QB Garrett Gilbert 2020 DT Eli Ankou  DENVER BRONCOS  S&C Asst. Deron Mayo 2011'^ LB Von Miller  HOUSTON TEXANS  QB Brian Hoyer 2015 DE Shaq Lawson T/G David Quessent PG/DB Coach John B  INDIANAPOLIS COLTS  DL Carl Davis Jr. 2019  QB Brian Hoyer 2019  RB Nyheim Hines	2013-1 2013-1 202 2011-2 2021- 2021- 2021-2
P Michael Palardy DB Jabrill Peppers LB Mack Wilson Sr.  DALLAS COWBOYS  QB Garrett Gilbert  DENVER BRONCOS  S&C Asst. Deron Mayo  2011'^  LB Von Miller  HOUSTON TEXANS  DE Shaq Lawson T/G David Quessent PG/DB Coach John B  INDIANAPOLIS COLTS  DL Carl Davis Jr. QB Brian Hoyer 2019  RB Nyheim Hines	2021-2 2011-2 2021-2
DB Jabrill Peppers LB Mack Wilson Sr.  DALLAS COWBOYS  QB Garrett Gilbert  2020  DF NVER BRONCOS  S&C Asst. Deron Mayo 2011'^  LB Von Miller  HOUSTON TEXANS  QB Brian Hoyer  DL Marcus Cannon  2021  INDIANAPOLIS COLTS  CL Carl Davis Jr.  QB Brian Hoyer  2019  RB Nyheim Hines	202 2011-2 2021- perry 2013-1
DENVER BRONCOS  S&C Asst. Deron Mayo 2011'^  DE NUSTON TEXANS  QB Brian Hoyer 2015  QL Marcus Cannon 2021  INDIANAPOLIS COLTS  QB Brian Hoyer 2019  QB Brian Hoyer 2019  RB Nyheim Hines	2011-2 2021 <sup>,</sup> perry 2013-1
DALLAS COWBOYS  QB Garrett Gilbert 2020 DT Eli Ankou  DENVER BRONCOS  S&C Asst. Deron Mayo 2011'^ LB Von Miller  HOUSTON TEXANS  QB Brian Hoyer 2015 DE Shaq Lawson T/G David Quessent PG/DB Coach John B  INDIANAPOLIS COLTS  QB Brian Hoyer 2019 RB Nyheim Hines	2011-2 2021 <sup>,</sup> perry 2013-1
QB Garrett Gilbert 2020 DT Eli Ankou  DENVER BRONCOS  S&C Asst. Deron Mayo 2011'^ LB Von Miller  HOUSTON TEXANS  QB Brian Hoyer 2015 DL Marcus Cannon 2021 T/G David Quessent PG/DB Coach John B  INDIANAPOLIS COLTS  DL Carl Davis Jr. 2019 QB Brian Hoyer 2019 RB Nyheim Hines	2011-2 2021 <sup>,</sup> perry 2013-1
DENVER BRONCOS  S&C Asst. Deron Mayo 2011'^  LB Von Miller  HOUSTON TEXANS  QB Brian Hoyer 2015 DE Shaq Lawson T/G David Quessent PG/DB Coach John B  INDIANAPOLIS COLTS  CL Carl Davis Jr. 2019 QB Brian Hoyer 2019 RB Nyheim Hines	2011-2 2021 <sup>,</sup> perry 2013-1
Brian Hoyer  CL Marcus Cannon	2021 <sup>2</sup> perry 2013-1
DL Carl Davis Jr.  QB Brian Hoyer  2015  2021  DE Shaq Lawson  T/G David Quessent  PG/DB Coach John B  RB Nyheim Hines  RB Nyheim Hines	2021 <sup>2</sup> perry 2013-1
QB Brian Hoyer 2015 OL Marcus Cannon 2021  IN DIANAPOLIS COLTS  DL Carl Davis Jr. 2019 QB Brian Hoyer 2019  QB Brian Hoyer 2019	erry 2013-1
QB Brian Hoyer 2015 OL Marcus Cannon 2021  IN DIANAPOLIS COLTS  DL Carl Davis Jr. 2019 QB Brian Hoyer 2019  QB Brian Hoyer 2019	erry 2013-1
T/G David Quessent PG/DB Coach John B  INDIANAPOLIS COLTS  DL Carl Davis Jr. 2019 QB Brian Hoyer 2019  T/G David Quessent PG/DB Coach John B  RB Nyheim Hines	erry 2013-1
PG/DB Coach John B  INDIANAPOLIS COLTS  DL Carl Davis Jr. 2019  QB Brian Hoyer 2019  RB Nyheim Hines	
DL Carl Davis Jr. 2019 QB Brian Hoyer 2019 RB Nyheim Hines	
DL Carl Davis Jr. 2019 QB Brian Hoyer 2019 RB Nyheim Hines	
QB Brian Hoyer 2019	2018-2
JACKSONVILLE JAGUARS	
DL Carl Davis Jr 2019-20 DT Eli Ankou	2017-1
DB Cody Davis 2018-19 LB Joe Giles-Harris	2019-2
DL Daniel Ekuale 2020 RB Duke Johnson	2021
TE Matt Sokol 2019^	
2021^	
LAS VEGAS RAIDERS	2011 1
QB Garrett Gilbert 2015-16^ P Michael Palardy 2014^ RB Taiwan Jones	2011-1
LOS ANGELES RAMS	
QB Garrett Gilbert 2014^ QB Case Keenum 20	014, 2015-1
DB Cody Davis 2013-17 G Rodger Saffold	2010-1
P Michael Palardy 2015^ 🔼 TE Coach Rob Boras	2012-1
OL Coach Aaron Kro	mer 2017-2
MIAMI DOLPHINS	
WR Lynn Bowden Jr. 2020-21 DT Brandin Bryant	2020 <sup>-</sup>
DL Davon Godchaux 2017-20 T/G Bobby Hart	2021
LB Raekwon McMillan 2017-19 🎒 DE Shaq Lawson	202
_B Calvin Munson 2019-21 DT Jordan Phillips	2015-1
P Michael Palardy 2021	
WR DeVante Parker 2015-21	
DETROIT LIONS  B Jahlani Tavai 2019-20 S Dean Marlowe	202
	202 2013-1
IR Jamio Colling Sr. 2020-21 D. Cam Martin	∠013-1
QB Garrett Gilbert 2015^	
QB Garrett Gilbert 2015^ // FB Advisor/OL Matt Patricia 2018-20	
QB Garrett Gilbert 2015^ FB Advisor/OL Matt Patricia 2018-20 Off. Asst. Evan Rothstein2012-20	
QB Garrett Gilbert 2015^ FB Advisor/OL Matt Patricia 2018-20 Off. Asst. Evan Rothstein2012-20 Asst. OL Billy Yates 2018-20	
QB Garrett Gilbert 2015^ FB Advisor/OL Matt Patricia 2018-20 Off. Asst. Evan Rothstein 2012-20 Asst. OL Billy Yates 2018-20  GREEN BAY PACKERS	2017.1
QB Garrett Gilbert 2015^ FB Advisor/OL Matt Patricia 2018-20 Off. Asst. Evan Rothstein 2012-20 Asst. OL Billy Yates 2018-20  GREEN BAY PACKERS  DL Lawrence Guy 2011-12 WR Jake Kumerow	2017-1
QB Garrett Gilbert 2015^ FB Advisor/OL Matt Patricia 2018-20 Off. Asst. Evan Rothstein 2012-20 Asst. OL Billy Yates 2018-20  GREEN BAY PACKERS  DL Lawrence Guy 2011-12 WR Jake Kumerow	
QB Garrett Gilbert 2015^ FB Advisor/OL Matt Patricia 2018-20 Off. Asst. Evan Rothstein 2012-20 Asst. OL Billy Yates 2018-20  GREEN BAY PACKERS  DL Lawrence Guy 2011-12 WR Ty Montgomery II 2015-18  C/G Greg Van Roter	n 2012-1
QB Garrett Gilbert 2015^ FB Advisor/OL Matt Patricia 2018-20 Off. Asst. Evan Rothstein 2012-20 Asst. OL Billy Yates 2018-20  GREEN BAY PACKERS  DL Lawrence Guy 2011-12 WR Ty Montgomery II 2015-18  WR Jake Kumerow C/G Greg Van Roter S Micah Hyde  NEW ORLEANS SAINTS	2012-1 2013-1
QB Garrett Gilbert 2015^ FB Advisor/OL Matt Patricia 2018-20 Off. Asst. Evan Rothstein 2012-20 Asst. OL Billy Yates 2018-20  GREEN BAY PACKERS  DL Lawrence Guy 2011-12 WR Ty Montgomery II 2015-18  WR Jake Kumerow C/G Greg Van Roter S Micah Hyde  NEW ORLEANS SAINTS	n 2012-1
QB Garrett Gilbert 2015^ FB Advisor/OL Matt Patricia 2018-20 Off. Asst. Evan Rothstein 2012-20 Asst. OL Billy Yates 2018-20  GREEN BAY PACKERS  DL Lawrence Guy 2011-12 WR Ty Montgomery II 2015-18  WR Jake Kumerow C/G Greg Van Roter S Micah Hyde  NEW ORLEANS SAINTS	2012-1 2013-1
QB Garrett Gilbert 2015^ FB Advisor/OL Matt Patricia 2018-20 Off. Asst. Evan Rothstein 2012-20 Asst. OL Billy Yates 2018-20  GREEN BAY PACKERS  DL Lawrence Guy 2011-12 WR Ty Montgomery II 2015-18 WR Jake Kumerow C/G Greg Van Roter S Micah Hyde  NEW ORLEANS SAINTS	2012-1 2013-1

K Nick Folk

2010-16

OL Conor McDermott 2019-22

Asst. OL Ryan Wendell 2016

T/G Bobby Hart Def. QC Kyle Shurmur 2020-21^

DT Brandin Bryant DE Shaq Lawson

2016

2019

# **RIOTS** AT BUFFALO BILLS

2019^ 2015-19 WR Nelson Agholor G/C Ryan Bates

DB Jalen Mills 2016-20

2017

WR Kendrick Bourne 2017-20 2015-17 OL Trent Brown QB Brian Hoyer 2017

K Nick Folk

QB Matt Barkley

G/T Justin Murray

2017^

2017^

ENNESSEE TITANS

2014-20 TE Jonnu Smith 2017-20 DT DaQuan Jones T/G David Quessenberry 2018-21

G Rodger Saffold 2019-21

MMANDER

QB Garrett Gilbert 2021 DT Tim Settle 2018-21

Player WR 2017^ Player WR 2021-**Jake Kumerow** Player C 2008-15 Ryan Wendell Asst. OL Coach 2020-

# **WORTH NOTING**

Buffalo Bills Assistant Offensive Line Coach, Ryan Wendell, was originally signed by the New England Patriots in 2008 as undrafted free agent. He spent the first season on the practice squad and was elevated to the active roster during the 2009 season. He played in 15 games in the 2010 season and started in the final two games. In 2012, counting special teams, he played a total of 1,379 snaps, the most of any NFL player. He transitioned to right guard in 2014 and was part of the offensive lien that won Super bowl XLIX.

Patriots offensive lineman Conor McDermott spent three seasons with the Bills from 2017-19. He appeared in eight games.



Conor McDermott Player OL 2017-19 Player OL 2022-

# **BILLS TIES TO NEW ENGLAND**

LB Tyler Matakevich Hometown: East Haven, CT

High School: St. Joseph College: Boston College

TE Tommy Sweeney College: Boston College

LB Matt Milano

T Ryan Van Demark College: Connecticut

S&C Eric Ciano College: Springfield College

Asst. S&C Hal Luther

S Coach Jim Salgado

Coach: Northeastern

College: Springfield College Coach: Western Connecticut Coach: Boston College

# **PATRIOT TIES TO NEW YORK**

DB Devin McCourty Hometown: Nyack, New York

College: Hofstra 2007-09 S&C Asst. Deron Mayo

Senior Advisor Matt Patricia Hometown: Sherrill, NY

College: RPI 1992-95 Coached: RPI 1996

Coached: Syracuse 2001-03

Hometown: Oakdale, NY CBC Mike Pellearino High School: Connetquot HS

Off. Asst. Evan Rothstein Hometown: Merrick, NY

High School: John F. Kennedy HS College: SUNY Cortland 2006-09

Coaching: Syracuse 2010-11

Owner Robert Kraft College: Columbia Class of 1963



# **CEO S CHAIRMAN** ROBERT KRAFT

### WHAT TO LOOK FOR...

• With a win this week New England will qualify for the playoffs for the 29th time in the team's 63-year history. The Patriots have earned 22 of those playoff berths in the 28 seasons since Robert Kraft purchased the team in 1994. New England has won 22 division crowns overall (21 AFC East crowns) and has qualified as a Wild Card team on five occasions (1976, '85, '94, '98 and 2021). The Patriots also qualified for the playoffs in 1982 as part of a 16-team tournament following a players' strike.

# **PLAYOFF SEASONS SINCE 1994**

New England Patriots	22
Green Bay Packers	21
Indianapolis Colts	18
Pittsburgh Steelers	18

### **WINNING SEASONS SINCE 1994**

24......Rew England 22......Green Bay 21......Pittsburgh



# TEAM NOTES...

The Patriots have 35 seasons since the 1970 merger in which the team has finished above .500, second only to the Pittsburgh Steelers (38). New England
also had 19 consecutive winning seasons from 2001-19, the second longest streak in NFL history.

# MOST WINNING SEASONS SINCE THE 1970 MERGER

### MOST WINNING SEASONS SINCE 2001

<u>Team</u>	Seasons
Pittsburgh	38
New England	35
Dallas	35
Miami	32
Minnesota	32
Kansas City	30
Denver	29
San Francisco	29

Team	Seasons
New England	20
Green Bay	16
Pittsburgh	16
Indianapolis	15
Philadelphia	15
Seattle	15
Baltimore	15
Kansas City	14

- The Patriots can become the first team since the NFL merger in 1970 to finish in the top 10 in 11 straight seasons in fewest points allowed. The 2022 New England team is 5th in the NFL, allowing 19.5 points per game. The Patriots have finished in the top 10 for fewest points allowed in each of the last 10 seasons (2012-2021) to tie Tampa Bay, who became the last team to reach 10 straight seasons (1996-2005) for the fewest points allowed.
- New England enters the final week of the season tied with Pittsburgh for first in the NFL with 18 interceptions. Overall, the Patriots have led the NFL in interceptions four times (2003, 2010, 2019 and 2020).
- The Patriots enter the final week of the season tied with Philadelphia for second with 27 turnovers (18 interceptions and 9 fumble recoveries) to the 32 turnovers by Dallas. The last time the Patriots led the NFL in turnovers was in 1994 with 40 total takeaways (22 interceptions and 18 fumble recoveries).
- The Patriots have an NFL-leading eight non-offensive touchdowns in 2022 (5 interception returns, 2 fumble returns and 1 punt return). The team record for most non-offensive touchdowns in a season is nine in 2010 (4 interception returns, 2 kickoff returns, 1 punt return, 1 blocked field goal return and 1 fumble return) and 1961 (2 interception returns, 2 kickoff returns, 2 blocked punt returns and 3 fumble returns). The last NFL team with nine non-offensive touchdowns in a season was the 2021 Dallas Cowboys. The NFL record for most non-offensive touchdowns in a season is 13 by the 1998 Seattle Seahawks.
- The Patriots have returned five interceptions for touchdowns so far in 2022, the most in the NFL. The Patriots need one more interception returned for a
  touchdown to set the team record. The team also returned five interceptions for touchdowns in 2001 and 2003. Only 14 teams have had more than five
  returns in a season with nine teams reaching six returns, two teams reaching seven returns, two teams reaching eight returns and one team with nine
  returns in a season.
- The Patriots scored on defense for the seventh time in 2022 vs. Miami, the most defensive touchdowns scored in 2022. It is the most defensive scores in a single season in team history. Minnesota with 8 defensive touchdowns in 2007 and Chicago with 9 defensive touchdowns in 2012 were the last teams with more defensive scores in a season.
- . The Patriots have scored a defensive touchdown in each of the last four games with 23-yard fumble return for a touchdown by LB Raekwon McMillan at Arizona on Dec. 12, a 16-yard interception return by DB Kyle Dugger at Las Vegas on Dec. 18, a 69-yard interception return for a touchdown by DB Marcus Jones vs. Cincinnati on Dec. 24 and a 39-yard interception returned for a touchdown by Dugger vs. Miami on Jan. 1. It is the first time in team history that the Patriots have scored a defensive touchdown in four straight weeks. The last NFL team to score a defensive touchdown in five straight games was the Los Angeles Raiders in 1994.
- The Patriots now have 52 sacks for the year, first in the AFC and second in the NFL to the 68 sacks by Philadelphia. It is the fifth-most in team history.

# MOST SACKS IN NEW ENGLAND HISTORY

Sacks	Year	Sacks	Years
66	1963	55	1984
58	1977	52	2022
57	1979	51	1985



# **HEAD COACH** BILL BELICHICK

### WHAT TO LOOK FOR...

• Bill Belichick has led his teams to 19 postseason berths, tied for first all-time among NFL head coaches. He can break a tie with his 20th playoff berth if the Patriots qualify for the postseason in 2022.

# NFL HEAD COACHES WITH THE MOST POSTSEASON BERTHS

Head Coach	Postseason Appearances
Bill Belichick	19
Don Shula	19
Tom Landry	18
	18

- Belichick has 21 winning seasons, behind George Halas (34) and Don Shula (27) and Curly Lambeau (27).
- Belichick secured his 21st winning season as a head coach in 2021, including his 20th winning season as the head coach of the Patriots.

# WINNING SEASONS AS A HEAD COACH

Head Coach	Winning Seasons
George Halas	34
Don Shula	27
Curly Lambeau	27
Bill Belichick	21
Tom Landry	20



# **QB** MAC JONES

WHAT TO LOOK FOR...



• QB Mac Jones has a 66.5 completion percentage through his first two seasons. If that number stands, it will be the second-highest in a quarterback's first two NFL seasons behind the 68.2 completion percentage Joe Burrow recorded in 2020 and 2021.

### HIGHEST PASS COMPLETION IN FIRST TWO SEASONS

<u>Player</u>	Completions Percentage
Joe Burrow	68.2
Mac Jones	66.5
Deshaun Watsor	1 66 4

- Jones became one of 11 rookie quarterbacks who started more than 10 games during their first season to lead their team to the playoffs Dak Prescott (Dallas in 2016), Robert Griffin III (Washington in 2012), Kyle Orton (Chicago in 2005) and Ben Roethlisberger (Pittsburgh in 2004) led their teams to a division title. Andrew Luck (Indianapolis in 2012), Russell Wilson (Seattle in 2012), Matt Ryan (Atlanta in 2008), Joe Flacco (Baltimore in 2008), Andy Dalton (Cincinnati in 2011), Mark Sanchez (New York Jets in 2009) and Jones led their teams to playoff berths.
- Jones can become one of seven quarterbacks since 2000 to start in the postseason in each of their first two seasons if the Patriots reach the 2022 postseason, joining Lamar Jackson, Andrew Luck, Russell Wilson, Andy Dalton, Mark Sanchez, Joe Flacco and Ben Roethlisberger.

# **LB** JA'WHAUN BENTLEY

# WHAT TO LOOK FOR...

• LB Ja'Whaun Bentley has a team-leading and career-high 115 total tackles. With five total tackles this week he can become the 13th New England player to reach 120 total tackles in a season and the first Patriots player to do so since Jerod Mayo had 147 total tackles in 2012.



# **DB** KYLE DUGGER

# WHAT TO LOOK FOR...

- S Kyle Dugger returned a third quarter interception 39 yards for a touchdown last week vs. Miami. He will
  look to become the first Patriots player with a pick-six in back-to-back games and the first NFL player to do
  so since Green Bay's Rasul Douglas had a 33-yard return for a touchdown vs. L.A. Rams on Nov. 28, 2021
  followed by a 55-yard touchdown return on Dec. 12, 2021 vs. Chicago.
- Dugger is the first Patriots player to score three defensive touchdowns in a season with two interceptions returned for a touchdown and one fumble returned for a touchdown. Since 1990, only three players have scored four defensive touchdowns in a season Janoris Jenkins in 2012 with St. Louis (3 interception returns and 1 fumble return), Derrick Brooks in 2002 with Tampa Bay (3 interception returns and 1 fumble return) and Eric Allen with Philadelphia in 1993 (4 interception returns).
- Dugger will look to become the first Patriots player to return three interceptions for a touchdown in a season. The Patriots have had a player return two picks for a touchdown in a season 10 times.

# PATRIOTS PLAYERS WITH AT LEAST TWO DEFENSIVE TOUCHDOWNS IN A SEASON

III A SEASOII		
Year	Player	Touchdowns
	Kyle Dugger	3
2019	Stephon Gilmore	2
2010	Gary Guyton	2
2003	Tedy Bruschi	2
	Tedy Bruschi	
2001	Ty Law	2
	Otis Smith	
1996	Willie McGinest	2
1994	Ricky Reynolds	2
1992	Vincent Brown	2
1987	Ronnie Lippett	2
1976	Prentice McCrav	2



# **DB** MARCUS JONES

WHAT TO LOOK FOR...



- DB Marcus Jones, who won the 2021 Paul Hornung Award as the nation's most versatile player after returning two punts and two kickoff returns for a touchdown in college in 2021, ranks third in the NFL with 900 total return yards (337 punt return yards and 563 kickoff return yards).
- Jones ranks second in the NFL with a 13.0-yard punt return average and fifth in the NFL with a 24.5-yard kickoff return average.

# MOST TOTAL RETURN YARDS IN THE NFL

Player	Total Return Yards
Keisean NIxon	1,032
Kene Nwangwu	920
Marcus Jones	900

# HIGHEST PUNT RETURN AVERAGE (MINIMUM OF 10 RETURNS)

Player	Punt Return Average
Kalif Raymond	13.2
Marcus Jones	13.0

# HIGHEST KICKOFF RETURN AVERAGE (MINIMUM OF 10 RETURNS)

Player	Kickoff Return Average
Keisean NIxon	30.0
Justin Jackson	26.9
Kene Nwangwu	26.3
Jerome Ford	25.2
Marcus Iones	24 5

- Jones returned a punt 84 yards for a touchdown in the win against the Jets on Nov. 20. He looks to become the first Patriots player to ever return a kickoff for a touchdown and punt for a touchdown in the same season and the first NFL player to accomplish the feat since 2019 when Jamal Agnew did so for Detroit.
- Jones will join Troy Brown (2001), Irving Fryar (1985) and Mike Haynes (1976) as the only Patriots players with two
  punt returns for a touchdown in a season if he records one in the last game.
- Jones, who scored on a 48-yard pass from Mac Jones vs. Buffalo on Dec. 1, looks to become the second Patriots
  defensive player to have more than one offensive touchdown in a season, joining LB Mike Vrabel who had two
  touchdown receptions in 2004, three in 2005 and two in 2007. The last defensive player with two touchdowns in
  a single season in the NFL was DL J.J. Watt in 2014 with Houston with three touchdown receptions.



# **DB** DEVIN MCCOURTY

# WHAT TO LOOK FOR...

· DB Devin McCourty will move past Stephen Gostkowski for fifth in team history with his 205th game played as a member of the Patriots.

# MOST GAMES PLAYED IN NEW ENGLAND HISTORY

Player	Games Played
Tom Brady	285
Matthew Slater	222
Bruce Armstrong	212
Julius Adams	206
Devin McCourty	204
Stephen Gostkowski	204

McCourty enters this week tied with Harrison Smith for the most interceptions among all active NFL players with 34. McCourty, Smith, Patrick Peterson,
Marcus Peters and Tashaun Gipson are the only active players with at least 30 interceptions. The Patriots are 26-5 when McCourty has a pick in a regular
season game. McCourty's 34 interceptions are third in team history to the 36 by Ty Law and Raymond Clayborn.

# **ACTIVE PLAYERS WITH THE MOST INTERCEPTIONS**

Player	Interceptions
Devin McCourty	34
Harrison Smith	34
Patrick Peterson	33
Marcus Peters	32
Tashaun Gipson	30

### PATRIOTS ALL-TIME INTERCEPTION LIST

Player	Interceptions
Ty Law	36
Raymond Claybo	rn 36
Devin McCourty	34
Ron Hall	29
Fred Marion	29
Roland James	29
Mike Haynes	28

 McCourty's 551 return yards are third in team history. He needs five return yards to move past Clayborn for second on the all-time team list.



<u>Player</u>	Seasons	Interception Yards
Ty Law	1995-2004	583
Raymond Clayborn	1977-89	555
Devin McCourty	2010-present	551
Ron Hall	1961-67	476
Fred Marion	1982-91	457

McCourty has 40 career takeaways, tied with Ty Law for third in franchise history. He needs one
more to break a tie and move into sole possession of third place in team history.



Player	Total Takeaways
Raymond Clayborn	44 (36 INT, 8 FR)
Fred Marion	42 (29 INT, 13 FR)
Devin McCourty	40 (34 INT, 6 FR)
Ty Law	40 (36 INT, 4 FR)
Roland James	36 (29 INT, 7 FR)
Mike Haynes	35 (28 INT, 7 FR)



# **DB** BRENDEN SCHOOLER

# WHAT TO LOOK FOR...

 Undrafted rookie DB Brenden Schooler is leading the team with 14 total special teams tackles, including being tied for second in the NFL with 11 solo special teams tackles. He needs three more special teams tackles to set the team record for most special teams tackles by a rookie. DB Willie Andrews had 16 total special teams tackles as a rookie in 2006.





# **LB** JOSH UCHE

# WHAT TO LOOK FOR...

LB Josh Uche needs one more sack to tie Chandler Jones, Matthew Judon and Mike Vrabel at 12½ sacks for the year for the second-most sacks in a season under Bill Belichick for New England, behind the 15½ sacks by Matthew Judon in 2022.

# MOST SACKS UNDER BILL BELICHICK WITH NEW ENGLAND

Player	Sacks
Matthew Judon (2022)	15½
Matthew Judon (2021)	121/2
Chandler Jones (2015)	121/2
Mike Vrabel (2007)	121/2
Josh Uche (2022)	11½
Chandler Jones (2013)	111/2

- Uche has a career-high 11½ sacks, all in the last nine games. He is tied with Haason Reddick of Philadelphia for the most sacks during that time.
- Uche has two 3-sack games in 2022 with 3 sacks at Arizona on Dec. 12 and 3 sacks vs. Indianapolis
  on Nov. 6. Andre Tippett (three games with 3 sacks in 1985 and 1987) and Mike Vrabel (two games
  with 3 sacks in 2007) are the only other Patriots players with multiple 3-sack games in a season.

# **LB** MATTHEW JUDON

### WHAT TO LOOK FOR...

- LB Matthew Judon is third in the NFL to Nick Bosa (17½) and Hasson Reddick (16) with 15½ sacks.
   The Patriots have never had a player lead the NFL in sacks.
- Andre Tippett is the only Patriots player that has had more sacks in a season than Judon. Tippett had 18  $\frac{1}{2}$  sacks in 1984 and 16  $\frac{1}{2}$  sacks in 1985.

# MOST SACKS IN PATRIOTS HISTORY

<u>Player</u>	Sacks	<u>Season</u>
Andre Tippett	181/2	1984
Andre Tippett	161/2	1985
Matthew Judon	151/2	2022
Matthew Judon	121/2	2021
Chandler Jones	121/2	2015
Mike Vrabel	121/2	2007
Andre Tippett	121/2	1987

# **MOST SACKS IN 2022**

Player	Sacks
Nick Bosa	171/2
Haason Reddick	16
Matthew Judon	151/2





# **RB** RHAMONDRE STEVENSON

### WHAT TO LOOK FOR...

RB Rhamondre Stevenson enters this week with 986 rushing yards and needs 14 more to reach 1,000 rushing yards for the first time in his career. It would be the first 1,000-yard season for New England since 2016 when LeGarrette Blount rushed for 1,161 yards and the 17th time in team history that a player has reached 1,000 yards rushing in a season.

# PATRIOTS WITH 1,000 YARDS RUSHING IN A SEASON



Player	Yards	Year
LeGarrette Blount	1,161	2016
Stevan Ridley	1,263	2012
BenJarvus Green-Ellis	1,008	2010
Corey Dillon	1,635	2004
Antowain Smith	1,157	2001
Robert Edwards	1,115	1998
Curtis Martin	1,160	1997
Curtis Martin	1,152	1996
Curtis Martin	1,487	1995
Leonard Russell	1,088	1993
John Stephens	1,168	1988
Craig James	1,227	1985
Tony Collins	1,049	1983
Sam Cunningham	1,015	1977
Jim Nance	1,216	1967
Jim Nance	1,458	1966

 Stevenson enters this week fourth in the NFL among running backs with 64 receptions and eighth in with 393 receiving yards.

# **MOST RECEPTIONS BY A RUNNING BACK IN 2022**

Player	Receptions
Austin Ekeler	103
Christian McCaffrey	82
Leonard Fournette	72
Rhamondre Stevenson	64

# **MOST RECEIVING YARDS BY A RUNNING BACK IN 2022**

Player	Receiving	<b>Yards</b>
Christian McCaffrey		707
Austin Ekeler		686
Leonard Fournette		519
Jerick McKinnon		512
Alvin Kamara		487
Joe Mixon		400
Josh Jacobs		395
Rhamondre Stevense	on	393

• Stevenson is tied with Jakobi Meyers for team lead with 64 receptions the fifth-most receptions in a single-season by a New England running back trailing the 87 by James White in 2018, the 77 by Tony Collins in 1986, the 72 by James White in 2019 and the 65 by Leroy Thompson in 1994. New England has had a running back lead the team in receptions eight times.

# PATRIOTS RUNNING BACKS LEADING THE TEAM IN RECEPTIONS

2018 – James White with 87 receptions

1988 – Reggie Dupard with 34 receptions

1987 - Tony Collins with 44 receptions

1985 - Tony Collins with 52 receptions

1977 – Sam Cunningham with 42 receptions 1976 – Andy Johnson with 29 receptions

1974 – Mack Herron with 38 receptions

1969 – Carl Garrett with 29 receptions

- Stevenson has averaged 6.0 yards per carry in three games so far in 2022 with a 6.1 average (12-73) vs. Baltimore (9/25), a 6.4 average (25-161) vs. Detroit (10/9) and a 9.1-yard average (19-172) at Las Vegas (12/18). The most games in a season for the Patriots with a 6.0-yard average is RB Carl Garrett with four games in 1969.
- Stevenson leads the team in rushing attempts (196) and receptions (62). The Patriots have had a player lead the team in rushing attempts and receptions three
  times Tony Collins (1987), Sam Cunningham (1977) and Mack Herron (1974).



# **WR** TYQUAN THORNTON

# WHAT TO LOOK FOR...



WR Tyquan Thornton scored on a 19-yard touchdown run at Cleveland on Oct. 16, 2022. He is
the sixth Patriots wide receiver to score on a touchdown run and first since Cordarrelle Patterson in 2018. If Thornton has a rushing touchdown this week he will become the first Patriots
wide receiver with two rushing touchdowns in the same season and would join Darryl Stingley
as the only other Patriots wide receiver with two rushing touchdowns for his Patriots career.

# RUSHING TOUCHDOWNS BY A PATRIOTS RECEIVER (REGULAR SEASON)

Tyquan Thornton – 19-yard run at Cleveland on Oct. 16, 2022

Cordarrelle Patterson – 5-yard touchdown run vs. Green Bay on Nov. 4, 2018

David Patten – 29-yard touchdown run at Indianapolis on Oct. 21, 2001

Irving Fryar – 8-yard touchdown run at Seattle on Nov. 17, 1985

Darryl Stingley – 34-yard touchdown run vs. Kansas City on Sept. 18, 1977

Darryl Stingley – 23-yard touchdown run vs. Baltimore on Oct. 6, 1974

# **K** NICK FOLK

### WHAT TO LOOK FOR...

- K Nick Folk enters this week ranked seventh in team history with 435 total points. He
  needs 8 points to move past Tony Franklin (442) into sixth place on the franchise's alltime scoring list. Rob Gronkowski is fifth in points with 482 total points.
- Folk also enters this week 4-of-5 on field goals from 50 or more yards. With one more 50-yard field goal this year he will tie the franchise record for most 50-yard field goals in a season. Folk (2021) and Stephen Gostkowski (2013) share the record for most 50yard field goals made in a season with five.
- Folk enters this week with 59 straight field goals made under 40 yards. His last miss under 40 yards was a 31-yard field goal attempt on Oct. 12, 2017 vs. New England when he played for Tampa Bay. The NFL record for most consecutive field goals made under 40 yards is 70 by Baltimore's Justin Tucker (2016-20).
- Folk is fourth in the NFL in 2022, with 31 field goals, behind the 34 field goals by Justin Tucker and 32 by Danie Carlson and Eddy Piniero. He needs five field goals to match the career-high 36 field goals he had in 2021.



# **NEW ENGLAND 23, MIAMI 21**

	1	2	3	4	Final
Miami Dolphins	0	7	7	7	21
New England Patriots	7	0	9	7	23

# **TEAM NOTES**

# PATRIOTS SCORE ON DEFENSE FOR FOURTH STRAIGHT WEEK

The Patriots scored on defense for the fourth straight week after DB Kyle Dugger returned an interception 39 yards for a touchdown in the third quarter. It is the first time in team history that the Patriots have scored on defense in four straight weeks. The last NFL team to score in four straight weeks on defense was Tampa Bay in 2002.

# PATRIOTS SCORE ON DEFENSE FOR SEVENTH TIME IN 2022 TO SET A TEAM RECORD

The Patriots scored on defense for the seventh time in 2022 to establish a team record. The Patriots scored on defense six times in 2003 (5 interceptions and 1 fumble return) and 2007 (3 interception returns and 3 fumble returns). It is the most defensive touchdowns in a season since the 2017 Jacksonville Jaguars had seven defensive touchdowns.

### **PATRIOTS DEFENSIVE TOUCHDOWNS IN 2022**

- DB Jack Jones returned an interception 40 yards for a touchdown at Green Bay on Oct. 2
- S Kyle Dugger returned a fumble 59 yards for a touchdown vs. Detroit on Oct. 9.
- CB Jonathan Jones returned an interception 17 yards for a touchdown vs. Indianapolis on Nov. 6.
- LB Raekwon McMillan returned a fumble 23 yards for a touchdown at Arizona (12/12).
- S Kyle Dugger returned an interception 13 yards for a touchdown at Las Vegas on Dec. 18.
- DB Marcus Jones returned an interception 69 yards for a touchdown vs. Cincinnati on Dec. 24.
- S Kyle Dugger returned an interception 39 yards for a touchdown vs. Miami on Jan. 1, 2023.

# PATRIOTS RETURNED AN INTERCEPTION FOR A TOUCH-DOWN FOR FIFTH TIME IN 2022

The Patriots have returned five interceptions for touchdowns so far in 2022 to tie a team record. The Patriots also returned five interceptions for touchdowns in 2001 and 2003.

# PATRIOTS HAVE NFL-HIGH OF EIGHT NON-OFFENSIVE TOUCHDOWNS

The Patriots have an NFL-leading eight non-offensive touchdowns in 2022 (5 interception returns, 2 fumble returns and 1 punt return). The team record for most non-offensive touchdowns in a season is nine in 2010 (4 interception returns, 2 kickoff returns, 1 punt return, 1 blocked field goal return and 1 fumble return) and 1961 (2 interception returns, 2 kickoff returns, 2 blocked punt returns and 3 fumble returns). The 2007 team also had eight non-offensive touchdowns (3 interception returns, 2 kickoff returns and 3 fumble returns).

# PATRIOTS HAVE SECOND OPENING DRIVE SCORE OF THE 2022 SEASON

The Patriots scored on their opening drive of the game with a 10-play, 81-yard drive that ended with a 7-yard touchdown pass from QB Mac Jones to WR Tyquan Thornton. It is the second time in 2022 that the Patriots scored on their first possession. On Thanksgiving night at Minnesota on No. 24, the Patriots capped a 5-play, 75-yard drive on their opening possession with a 34-yard touchdown pass from Jones to WR Nelson Agholor.

# **WARM IN JANUARY**

The game day temperature at kickoff was 51 degrees. The last time the Patriots played a home game in December or January with the temperature at 51 degrees or more was Dec. 2, 2018 vs. Minnesota when it was 53 degrees at kickoff.

# PATRIOTS SNAP A FOUR-GAME LOSING STREAK AGAINST MIAMI

The Patriots snapped a four-game losing streak against Miami with the 23-21 victory.

# INDIVIDUAL NOTES

# **DUGGER SCORES THIRD TOUCHDOWN OF THE SEASON**

DB Kyle Dugger scored his third touchdown of the season after returning a third quarter interception 39 yards for a touchdown. He is the first New England player since 1970 with three defensive touchdowns in a single season. He had a 59-yard fumble returned for a touchdown vs. Detroit on Oct. 9 and a 16-yard interception returned for a touchdown at Las Vegas on Dec. 18. The last NFL player with three defensive touchdowns in a season was Darius Slay of Philadelphia in 2021 with one interception returned for a touchdown and two fumbles returned for a touchdown.

# PATRIOTS PLAYERS WITH AT LEAST TWO DEFENSIVE TOUCHDOWNS IN A SEASON

<u>Year</u>	Player	Touchdowns
2022	Kyle Dugger	3
2019	Stephon Gilmore	2
2010	Gary Guyton	2
2003	Tedy Bruschi	2
2002	Tedy Bruschi	2
2001	Ty Law	2
2001	Otis Smith	2
1996	Willie McGinest	2
1994	Ricky Reynolds	2
1992	Vincent Brown	2
1987	Ronnie Lippett	2
1976	Prentice McCray	2

# DUGGER PLAYS ROLE IN FOUR OF THE SEVEN DEFENSIVE TOUCHDOWNS

Dugger has played a major role in four of the seven defensive touchdowns. In addition to his pick-six against Miami, he returned a pick 16 yards for a touchdown at Las Vegas, returned a fumble 59 yards for a touchdown vs. Detroit and forced a fumble that LB Raekwon McMillan returned 23 yards for a touchdown in the third quarter at Arizona.

# MCCOURTY TIES STEPHEN GOSTKOWSKI FOR FIFTH IN GAMES PLAYED

DB Devin McCourty tied former Patriots placekicker Stephen Gostkowski for fifth in team history with his 204th game played as a member of the Patriots.

# MOST GAMES PLAYED IN NEW ENGLAND HISTORY

Player	Games Played
Tom Brady	285
Matthew Slater	222
Bruce Armstrong	212
Julius Adams	206
Devin McCourty	204
Stephen Gostkowski	204

# **BENTLEY SETS CAREER-HIGH IN TACKLES**

LB Ja'Whaun Bentley had a team-leading 9 tackles to increase his 2022 season total to 115 tackles, a single-season career high. His previous high was the 108 total tackles he had in 2021.

### SLATER'S SPECIAL

Team Captain Matthew Slater had two special teams tackles to increase his 2022 total to 12 special teams tackles. He has recorded at least 10 special teams tackles for a season for the 11th time.

# MOST SEASONS WITH 10 OR MORE SPECIAL TEAMS TACKLES SINCE 2000

	IACILLO SIITOL 2000	
<u>Player</u>	Seasons with 10 Special Teams	Tackles
Matthew SI	ater	11
Larry Izzo		9
Nick Bellore	e	8
Justin Bethe	el	8
Gary Stills		8

# MAC JONES HAS SECOND BEST COMPLETION PERCENTAGE IN FIRST TWO SEASONS

QB Mac Jones completed 20-of-33 passes for 203 yards with two touchdowns and now has a 66.5 completion percentage through his first two seasons. If that number stands, it will be the second-highest in a quarterback's first two NFL seasons behind the 68.2 completion percentage Joe Burrow recorded in 2020 and 2021.

# HIGHEST PASS COMPLETION IN FIRST TWO SEASONS

<u>Player</u>	Completion	<u>is Percentage</u>
Joe Burr	ow	68.2
Mac Jon	es	66.5
Deshaur	n Watson	66.4

# **RHAMONDRE STEVENSON NEARING 1,000 YARDS**

RB Rhamondre Stevenson added 42 rushing yards and now has 986 rushing yards and needs 14 yards to reach 1,000 rushing yards for the first time in his career. It would be the first 1,000-yard season for a New England Patriots player since 2016 when LeGarrette Blount rushed for 1,161 yards and the 17th time in team history that a player has reached 1,000 yards rushing in a season.

# JONATHAN JONES SETS CAREER-HIGH WITH FOURTH IN-TERCEPTION

DB Jonathan Jones intercepted Miami QB Skylar Thompson in the fourth quarter for his fourth interception of the season, a new single-season career-high. He had three interceptions in 2018.

# **TYQUAN THORNTON HAS TWO 20-YARD RECEPTIONS**

WR Tyquan Thornton had two receptions of more than 20 yards with a 24-yard pass from QB Mac Jones in the first quarter and 29-yard reception in the third quarter for his two longest receptions. His previous best was a 21-yard reception at Cleveland on Oct. 16. Thornton finished with 3 receptions for a team-leading 60 yards.

# THORNTON HAS SECOND TOUCHDOWN RECEPTION OF 2022

Thornton capped a 10-play, 81-yard drive with a 7-yard touchdown reception from Jones. It marked his second receiving touchdown of the season and his first from Jones. He had a 2-yard touchdown reception from QB Bailey Zappe at Cleveland on Oct. 16.

# **MYLES BRYANT RETURNED PUNTS**

Myles Bryant returned punts in place of Marcus Jones, who was inactive. Bryant returned punts for the first three weeks of the season before Jones took over. Bryant had two punt returns for 10 yards against Miami.

# PIERRE STRONG JR RETURNED KICKS

RB Pierre Strong Jr. lined up to return kicks in place of Jones. He had a 21-yard kickoff return in the third quarter.

# **LINEUP NOTES**

- **RB Damien Harris** returned to action after missing four games due to injury. He had 9 rushing attempts for 32 yards and caught 3 passes for 18 yards.
- DB Tae Hayes made his debut in a New England uniform after being signed to the 53-man roster from the practice squad. He had 2 solo tackles.
- DB Quandre Mosely made his NFL debut after being elevated to the active roster.





# PATRIOTS PROJECTED CONTRIBUTORS: DEFENSE

DL 91



# DEATRICH WISE JR. | 6-5 | 275 | ARKANSAS

- Named a defensive team captain for the first time in his career in 2022.
- Named the 2022 Ron Burton Award winner for his community service.
- Selected in the fourth round of the 2017 NFL Draft by the Patriots and re-signed with New England in 2021.
- Has two brothers who play football, Daniel (DT, Washington Commanders for part
  of the 2022 season) and Solomon (DB. Philadelphia Stars of the USFL).

JALEN MILLS | 6-0 | 191

OB 2

Signed with the Patri

Signed with the Patriots prior to the 2021 season after spending his first five years with Philadelphia.



- Totaled nine tackles and two passes defended in Super Bowl LII against the Patriots
- · Nicknamed the Green Goblin.
- Wears No. 2 to honor his late uncle Uhkoto

**DL** 93



# LAWRENCE GUY SR. | 6-4 | 315 | ARIZONA STATE

- Twelve-year NFL veteran with stints with the Packers, Colts, Chargers and Ravens.
- · Three-time honorable mention All-Pac-10 selection at Arizona State.
- · Was named to the Patriots All-Decade team for the 2010's.
- · Was named the 2021 Ron Burton Award winner

# DL 92



# DAVON GODCHAUX | 6-3 | 311 | LSU

- Fifth-round pick by the Dolphins out of LSU.
- Calls former Patriots nose tackle Vince Wilfork a "mentor" after training with him this
  offseason in South Florida.
- His hometown of Plaquemine, Louisiana honored him in 2017 by making May 9th "Davon Godchaux Dav"
- Started his own clothing brand called, Chauxdown, built around fitness and street fashion

**DL** 98



# **CARL DAVIS JR. | 6-5 | 320 | IOWA**

- Spent time with Baltimore, Cleveland, Indianapolis and Jacksonville before New England signed him to the 53-man roster from the Jaguars practice squad in 2020.
   Has been a regular in the New England defensive line rotation.
- Originally a third-round draft pick by Baltimore out of lowa in 2015.

LB 9



# MATT JUDON | 6-3 | 261 | GRAND VALLEY STATE

- Drafted by the Ravens in the fifth round of the 2016 NFL Draft out of Grand Valley State.
- Selected to the Pro Bowl each of the last three seasons.
- Signed with the Patriots in 2021 an unrestricted free agent.
- Chose number 9 in New England to represent his nine siblings.
- Set new single-season personnel career with  $15\frac{1}{2}$  sacks in 2022.

LB 8



# JA'WHAUN BENTLEY | 6-2 | 244 | PURDUE

- Drafted by the Patriots in the fifth round of the 2018 NFL draft and was re-signed this offseason.
- Set new single-season personnel career-high in total tackles (115) tackles in 2022.
   He had 108 tackles in 2021.
- Was the first three-time captain in Purdue history. Named a defensive team captain for the second time in 2022 after also serving as a captain in 2020.

LB 48



# JAHLANI TAVAI | 6-2 | 246 | HAWAII

- Originally drafted by Detroit in the second round of the 2019 NFL draft out of Hawaii.
- Was signed to the New England Patriots 53-man roster in October of the 2021 season after spending time on the practice squad.
- Comes from an athletic family: older brother J.R. is a former Tennessee Titans linebacker and younger brothers, Justis and Jonah played along the defensive line for San Diego State. Also has multiple cousins playing professional rugby.

S 32



# DEVIN MCCOURTY | 5-10 | 195 | RUTGERS

- Named captain every year since 2011, his second season in the NFL
- · Was named to the Patriots 2010's All-Decade team as a safety.
- Has started every game he has played in since entering the NFL (204).
- Returned two kickoffs last season for the first time since 2017.

**DB 21** 



# ADRIAN PHILLIPS | 5-11 | 210 | TEXAS

- Led the team in tackles in 2021 (107), his first season with the Patriots.
- An extremely versatile defensive player, Phillips made the Pro Bowl as a special teamer in 2018 with the Chargers.
- Scored his first career touchdown in 2021 after returning an interception 26 yards against the Los Angeles Chargers.
- Phillips' wife, Camille, is a pediatrician, joining Shahrzad Slater, wife of Matthew Slater, and Michelle Powell, wife of Devin McCourty, as other Patriots wives in the medical field.

# JONATHAN JONES | 5-10 | 190

# **OB** 31

Has emerged as a top cornerback after originally signing in New England as a rookie



free agent in 2016 out of Auburn.

- Played 71% of defensive snaps and 42% of special teams snaps in 2020.
- Played in all 19 games of the 2016 and 2018 Super Bowl Championship seasons.
- Established the Jonathan Jones Next Step Foundation Inc. which aims to empower the youth

# MYLES BRYANT | 5-9 | 185

# DB 2



 Originally signed by the Patriots as a rookie free agent in 2020.

This is a signed by



 This year marks his first starting the season on the 53-man roster.

 Walked on at Washington but quickly found a role on the team playing in 11 games his true freshman season.



# PATRIOTS PROJECTED CONTRIBUTORS: OFFENSE



# MAC JONES | 6-3 | 214 | ALABAMA

- Was the Patriots first-round draft pick in the 2021 NFL Draft out of Alabama. Jones led all rookie quarterbacks with 3,801 passing yards in 2021, the fifth-highest total by a rookie quarterback.
- Jones' 10 wins are the most in a season by a Patriots rookie quarterback.
- Jones was named an offensive team captain in 2022.
- Jones was named to the PFWA All-Rookie Team as well as his first Pro Bowl.



# DAMIEN HARRIS | 5-11 | 213 | ALABAMA

- · Third-round draft pick out of Alabama in 2019.
- Harris had a team-leading 15 rushing touchdowns in 2021. That tied for second in the NFL for most rushing touchdowns.
- Harris had 929 yards rushing with 15 TDs in 2021, moving past the 641 yards and 5 TDs he had in 2020.



# RHAMONDRE STEVENSON | 6-0 | 230 | OKLAHOMA

- Played in 12 games with two starts and finished with 606 rushing yards on 133 attempts with five touchdowns and 14 receptions for 123 yards.
- Scored his first NFL touchdown on a 1-yard run vs. Dallas (10/17).
- Compiled two 100-yard performances against Cleveland and Jacksonville as a rookie. He scored two touchdowns in each game.



# CONOR MCDERMOTT | 6-8 | 310

- Originally drafted by New England in the sixth-round of the 2017 NFL Draft out of UCLA.
- Spent time with Buffalo and the New York Jets after leaving New England.
- Signed by New England from the Jets practice squad on Nov. 22, 2022.



# MIKE ONWENU | 6-3 | 350 | MICHIGAN

- Selected in the sixth round of the 2020 NFL Draft and started all 16 games. Earned a spot on the PFWA All-Rookie Team and Pro Football Focus ranked him as the eighth-best tackle in the NFL.
- Played in 16 of the 17 regular season games with eight starts last season, four at left guard, three at right tackle and one at tackle eligible



# DAVID ANDREWS | 6-3 | 300 | GEORGIA

- Signed as a rookie free agent in 2015 and has played in 102 games and started 99 at center.
- Two-time Super Bowl winner with the Patriots
- Has been named team captain the last six seasons (2017-22).
- Was named to the Patriots All-Decade 2010's team at center.
- Led the team in snaps last season (1040).



# COLE STRANGE | 6-5 | 305 | CHATTANOOGA

- Was the Patriots first-round draft pick in 2022 NFL Draft out of Chattanooga. 2021 All-America First Team: Stats Perform, AFCA, Walter Camp, HERO
- Sports & Phil Steele. Part of an offensive line that tied the school record with only nine sacks
- allowed.
- The first Patriots player drafted out of Chattanooga since 1996. Also the highest drafted player from Chattanooga.



# TRENT BROWN | 6-8 | 370 | FLORIDA

- Has 84 total career starts 51 at right tackle and 33 at left tackle.
- Won Super Bowl LIIII with the Patriots as the team's starting left tackle.
- Traded to New England prior to last season for the second time in his career and is the starting right tackle.



# **HUNTER HENRY | 6-5 | 250 | ARKANSAS**

- Signed with the Patriots prior to the 2021 season as an unrestricted free agent after spending the first five years of his career in Los Angeles with the Chargers
- Set a single season career-high mark with 9 receiving touchdowns in 2021. He tied for the NFL lead among tight ends.
- Coach Belichick has been following Henry's career since the tight end was in high school at Pulaski Academy in Little Rock, Ark., from 2009 to 2013. Belichick has a relationship with Henry's former high school coach. Kevin Kelley
- Henry wears No. 85, which is a tribute to his former teammate and legendary tight end. Antonio Gates.

# JAKOBI MEYERS | 6-2 | 200

Signed by New England as an undrafted free agent out of North Carolina State University in 2019.



- Coming off his best season to date, Meyers set new career highs for receptions (83), receiving yards (866), touchdowns (2), and longest reception (39).
  - He has led the team in receptions and receiving yards for the past two seasons. In 2020 he had 59 receptions and 729 receiving yards.
- Played quarterback in high school and threw two touchdown passes in 2020. He also completed two passes for 45 yards last season.

# NELSON AGHOLOR | 6-0 | 198

Born in Lagos, Nigeria; one of only nine active Nigerian-born players



- Spent four seasons in Philadelphia after being selected by the Eagles in the first round of the 2015 NFL Draft and one season with Las Vegas in 2020.
- Recorded nine receptions for 84 yards for the Eagles in Philadelphia's Super Bowl LII victory over New England.
- Played in 15 games with 13 starts and recorded 37 receptions for 473 receiving yards and three touchdown receptions

### **DEVANTE PARKER** | 6-3 | 219

1st-round pick (14th overall) by Miami in the 2015 NFL Draft.



- Acquired by New England in a trade with the Dolphins on April 5, 2022.
- His best statistical season was in 2019 when he finished with 72 receptions for 1,202 yards and nine touchdowns. Last season. Parker started eight of the 10 games that he played and finished with 40 receptions for 515 yards with two touchdowns.

# JONNU SMITH | 6-3 | 248





- Had 28 receptions for 294 yards and one touchdown in 2021.
- Played a major role in the blocking game last season. Including serving as a blocker for three of the Patriots four rushing touchdowns against Jacksonville (1/2).
- In 2020 he had his best NFL season with 41 receptions for 448 yards and eight touchdowns.





# INDIVIDUAL AND TEAM NOTES



# ROBERT KRAFT CHAIRMAN 8 CEO

6

**SUPER BOWL** 

**WINS** 

10

CONFERENCE

THE MOST BY ANY SINGLE OWNER IN PRO FOOTBALL HISTORY

FASTEST OWNER IN NFL HISTORY TO REACH

**300 WINS** 

**23-YEAR** 

SEASON TICKET HOLDER
BEFORE BUYING THE TEAM IN 1994

Under Kraft's leadership since he purchased the team in 1994, the Patriots have experienced one of the most dramatic turnarounds in the history of sports.

Kraft has led the two most dominant decades in NFL history in terms of overall wins – 141 (2010-19) and 126 (2000-09).

Kraft is the most successful owner since he purchased the team in 1994 in terms of wins (349), division titles (19), winning percentage (.679), playoff wins (33) and playoff seasons (22).



Since Robert Kraft purchased the team in 1994, the Patriots have experienced one of the most dramatic turnarounds in the history of sports. In his 28 seasons of ownership, he has transformed one of the league's least successful clubs into what many observers view as a model NFL franchise. In the five seasons immediately preceding his purchase (1989-93), the Patriots were a moribund team, winning just 19 of 80 games (.238 pct.), the worst record in the NFL over that span. When he bought the franchise on Jan. 21, 1994, Kraft announced his intention



to bring a championship to New England, a tall order considering the team's previous success rate. But under Kraft's leadership, the Patriots have won more division titles (19), conference crowns (10) and Super Bowl championships (6) than any other NFL team. Additionally, the Patriots have achieved the most winning seasons (24) and are tied with Pittsburgh for the fewest losing seasons (3) since Kraft assumed ownership beginning in 1994. Super Bowl LIII was the 10th Super Bowl appearance since Kraft purchased the team, a period during which no other team has appeared in more than four Super Bowls. In Kraft's 28 seasons, the Patriots have qualified for the playoffs 22 times, more than doubling the franchise's accomplishments during its first 34 seasons, and finished with a winning record 24 times.

# SINCE ROBERT KRAFT PURCHASED THE TEAM IN 1994

	TEAM I	11 155	_	
OTAL VICTORIES SINC	E 1994 (R	EGULAR	SEASO	N)
New England Patriots				
Green Bay Packers				
Pittsburgh Steelers				
OTAL VICTORIES SINC				
New England Patriots				
Green Bay Packers				
Pittsburgh Steelers				
Indianapolis Colts				28
IOST HOME VICTORIES	S SINCE 1	994 (INC	CL. POST	TSEASO
New England Patriots				19
Green Bay Packers				
Pittsburgh Steelers				
Minnesota Vikings				
/INNING PERCENTAGE				
TEAM	<b>W</b> 349	<i>L</i> 165	<b>7</b> 0	<b>Pct.</b> .679
New England Patriots Green Bay Packers	<b>349</b> 318	186	2	.630
Pittsburgh Steelers	311	187	3	.624
Indianapolis Colts	281	215	1	.566
•			100.5	
LAYOFF WINNING PER	CENTAGE W	L	1994 T	Det
<b>TEAM</b> New England Patriots	<b>W</b> 33	<i>L</i> 16	0	<b>Pct.</b> .673
Los Angeles Rams	13	7	0	.650
Denver Broncos	14	9	Ö	.609
Baltimore Ravens	16	11	0	.593
San Francisco 49ers	16	11	0	.593
UPER BOWL CHAMPIC	NSHIPS S	SINCE 19	94	
New England Patriots				
Denver Broncos				
Baltimore Ravens				
Green Bay Packers				
Los Angeles Rams				
•				
Pittsburgh Steelers				
Pittsburgh Steelers N.Y. Giants				
Pittsburgh Steelers N.Y. Giants Tampa Bay Buccaneers				
Pittsburgh Steelers N.Y. Giants Tampa Bay Buccaneers  ONFERENCE CHAMPIC	ONSHIPS	SINCE 1	994	
Pittsburgh Steelers  N.Y. Giants  Tampa Bay Buccaneers  ONFERENCE CHAMPIC  New England Patriots	ONSHIPS	SINCE 1	994	1
Pittsburgh Steelers  N.Y. Giants  Tampa Bay Buccaneers  ONFERENCE CHAMPIC  New England Patriots  Pittsburgh Steelers	ONSHIPS	SINCE 1	994	1
Pittsburgh Steelers N.Y. Giants Tampa Bay Buccaneers  ONFERENCE CHAMPIC New England Patriots Pittsburgh Steelers Denver Broncos	ONSHIPS	SINCE 1	994	1
Pittsburgh Steelers  N.Y. Giants  Tampa Bay Buccaneers  ONFERENCE CHAMPIC  New England Patriots  Pittsburgh Steelers  Denver Broncos  Los Angeles Rams	ONSHIPS	SINCE 1	994	1
Pittsburgh Steelers N.Y. Giants Tampa Bay Buccaneers  ONFERENCE CHAMPIC New England Patriots Pittsburgh Steelers Denver Broncos	ONSHIPS	SINCE 1	994	1
Pittsburgh Steelers  N.Y. Giants  Tampa Bay Buccaneers  ONFERENCE CHAMPIO  New England Patriots  Pittsburgh Steelers  Denver Broncos  Los Angeles Rams  Green Bay Packers	ONSHIPS	SINCE 1	994	1
Pittsburgh Steelers  N.Y. Giants  Tampa Bay Buccaneers  ONFERENCE CHAMPIO  New England Patriots  Pittsburgh Steelers  Denver Broncos  Los Angeles Rams  Green Bay Packers  N.Y. Giants	ONSHIPS	SINCE 1	994	1
Pittsburgh Steelers  N.Y. Giants  Tampa Bay Buccaneers  ONFERENCE CHAMPIC  New England Patriots  Pittsburgh Steelers  Denver Broncos  Los Angeles Rams  Green Bay Packers  N.Y. Giants  San Francisco 49ers  Seattle Seahawks	ONSHIPS	SINCE 1	994	1
Pittsburgh Steelers  N.Y. Giants  Tampa Bay Buccaneers  ONFERENCE CHAMPIC  New England Patriots  Pittsburgh Steelers  Denver Broncos  Los Angeles Rams  Green Bay Packers  N.Y. Giants  San Francisco 49ers  Seattle Seahawks	ONSHIPS HIPS SINC	SINCE 1	994	1
Pittsburgh Steelers	ONSHIPS HIPS SINC	SINCE 1	994	1
Pittsburgh Steelers  N.Y. Giants	ONSHIPS HIPS SINC	SINCE 1	994	1
Pittsburgh Steelers	ONSHIPS HIPS SINC	SINCE 1	994	1
Pittsburgh Steelers N.Y. Giants Tampa Bay Buccaneers  ONFERENCE CHAMPION New England Patriots Pittsburgh Steelers Denver Broncos Los Angeles Rams Green Bay Packers N.Y. Giants San Francisco 49ers Seattle Seahawks  IVISION CHAMPIONSI New England Patriots Green Bay Packers Pittsburgh Steelers Kansas City Chiefs	ONSHIPS HIPS SINC	SINCE 1	994	1
Pittsburgh Steelers N.Y. Giants Tampa Bay Buccaneers  ONFERENCE CHAMPION New England Patriots Pittsburgh Steelers Denver Broncos Los Angeles Rams Green Bay Packers N.Y. Giants San Francisco 49ers Seattle Seahawks  IVISION CHAMPIONSI New England Patriots Green Bay Packers Pittsburgh Steelers Kansas City Chiefs	ONSHIPS HIPS SINC	SINCE 1	994	1
Pittsburgh Steelers N.Y. Giants Tampa Bay Buccaneers  ONFERENCE CHAMPION New England Patriots Pittsburgh Steelers Denver Broncos Los Angeles Rams Green Bay Packers N.Y. Giants San Francisco 49ers Seattle Seahawks  IVISION CHAMPIONSI New England Patriots Green Bay Packers Pittsburgh Steelers Pittsburgh Steelers Kansas City Chiefs  LAYOFF VICTORIES SI	ONSHIPS HIPS SINC	SINCE 1	994	1
Pittsburgh Steelers  N.Y. Giants	ONSHIPS HIPS SINC	SINCE 1	994	1111
Pittsburgh Steelers  N.Y. Giants  Tampa Bay Buccaneers  ONFERENCE CHAMPION  New England Patriots  Pittsburgh Steelers  Denver Broncos  Los Angeles Rams  Green Bay Packers  N.Y. Giants  San Francisco 49ers  Seattle Seahawks  IVISION CHAMPIONSI  New England Patriots  Green Bay Packers  Pittsburgh Steelers  Kansas City Chiefs  LAYOFF VICTORIES SII  New England Patriots  Green Bay Packers  New England Patriots  Green Bay Packers  New England Patriots  Green Bay Packers  Green Bay Packers  Green Bay Packers  Green Bay Packers  Server Steelers  Server Steelers  Server Steelers  New England Patriots  Green Bay Packers  Green Bay Packers	ONSHIPS HIPS SINC	SINCE 1	994	1111
Pittsburgh Steelers N.Y. Giants Tampa Bay Buccaneers  ONFERENCE CHAMPION New England Patriots Pittsburgh Steelers Denver Broncos Los Angeles Rams Green Bay Packers N.Y. Giants San Francisco 49ers Seattle Seahawks  IVISION CHAMPIONSI New England Patriots Green Bay Packers Pittsburgh Steelers Kansas City Chiefs  LAYOFF VICTORIES SII New England Patriots Green Bay Packers Pittsburgh Steelers LAYOFF VICTORIES SII New England Patriots Green Bay Packers Pittsburgh Steelers Baltimore/San Francisco	ONSHIPS HIPS SINC	SINCE 1	994	1111
Pittsburgh Steelers N.Y. Giants Tampa Bay Buccaneers  ONFERENCE CHAMPION New England Patriots Pittsburgh Steelers Denver Broncos Los Angeles Rams Green Bay Packers N.Y. Giants San Francisco 49ers Seattle Seahawks  IVISION CHAMPIONSI New England Patriots Green Bay Packers Pittsburgh Steelers Kansas City Chiefs  LAYOFF VICTORIES SII New England Patriots Green Bay Packers Pittsburgh Steelers LAYOFF VICTORIES SII New England Patriots Green Bay Packers Pittsburgh Steelers Baltimore/San Francisco	ONSHIPS HIPS SINC	SINCE 1	994	111
Pittsburgh Steelers N.Y. Giants Tampa Bay Buccaneers  ONFERENCE CHAMPION New England Patriots Pittsburgh Steelers Denver Broncos Los Angeles Rams Green Bay Packers N.Y. Giants San Francisco 49ers Seattle Seahawks  IVISION CHAMPIONSI New England Patriots Green Bay Packers Pittsburgh Steelers Kansas City Chiefs LAYOFF VICTORIES SI Beltimore/San Francisco LAYOFF VICTORIES AL	ONSHIPS HIPS SINCE NCE 1994 LL TIME (1933-presi	SINCE 1:	994	
Pittsburgh Steelers N.Y. Giants	NCE 1994  LL TIME (1933-presert)	SINCE 1:	994	
Pittsburgh Steelers	NCE 1994  LL TIME (1933-presoresent) Id Patriots (	SINCE 1.	994	
Pittsburgh Steelers	NCE 1994  LL TIME (1933-present) Id Patriots (	SINCE 1.	994 	11
Pittsburgh Steelers	NCE 1994  LL TIME (1933-presoresent)d Patriots (	SINCE 1.	994 	111
Pittsburgh Steelers	NCE 1994  LL TIME (1933-present) Id Patriots (	SINCE 1.	994 	11
Pittsburgh Steelers	NCE 1994  LL TIME (1933-presoresent)	SINCE 1.	994 	11
Pittsburgh Steelers N.Y. Giants Tampa Bay Buccaneers  ONFERENCE CHAMPION New England Patriots Pittsburgh Steelers Denver Broncos Los Angeles Rams Green Bay Packers N.Y. Giants San Francisco 49ers Seattle Seahawks  IVISION CHAMPIONSI New England Patriots Green Bay Packers Pittsburgh Steelers Kansas City Chiefs LAYOFF VICTORIES SII New England Patriots Green Bay Packers Pittsburgh Steelers Baltimore/San Francisco LAYOFF VICTORIES AL Rooney Family, Pittsburgh Green Bay Packers (1919-p. Robert Kraft, New England LAYOFF GAMES PLAYI New England Patriots Green Bay Packers	DNSHIPS  HIPS SINCE  NCE 1994  LL TIME  (1933-present)  INCE D SINCE	SINCE 1.	994 sent)	1
Pittsburgh Steelers N.Y. Giants Tampa Bay Buccaneers  ONFERENCE CHAMPIONE STATEMENT STATEMENT STEELERS STATEMENT STAT	DNSHIPS  HIPS SINCE  NCE 1994  LL TIME  (1933-pressoresent)  INCE D SINCE	SINCE 1.	994 sent)	1
Pittsburgh Steelers	NCE 1994  L. TIME (1933-presoresent) Ind Patriots (1994)	SINCE 1.	994 sent)	11

# **DYNASTY VS. DYNASTY**

Of all the great teams throughout the Super Bowl era, the New England Patriots and the San Francisco 49ers have set a standard of extended excellence above all of the others.

49ERS (1981-98)	PATRIOTS (2001-2019
5Super Bow	l Appearances9
5Super E	Bowl Titles6
10 in 18 yearsConferenc	e Title Games13 in 19 years
22-11 (.667)Playor	ff Record30-11 (.732)
13 Divisi	on Titles17
16Playof	f Seasons17
207-72-1 (.741) Regular Se	eason Record232-72 (.763)
108Pro Bow	Selections94
21 in 18 yearsHome Pla	ayoff Games24 in 19 years
13 in 18 years First-Ro	ound Byes13 in 19 years
4 in 18 years Playoff On	ne-and-Dones3 in 19 years
122 (1990-99)Most Wins	s in a Decade141 (2010-19)

	Pre-Kraft	Pre-Kraft	Kraft Era
	1960-93	1989-93	1994-22
Overall Record	225-276-9	19-61	349-165
Winning Pct.	.450	.238	.679
Super Bowl Titles	0	0	6
Conference Titles	1	0	10
Division Titles	3	0	19
Playoff Seasons	6	0	22
Playoff Record	4-6		33-16
Home Playoff Games	1	0	27
Home Playoff Record	0-1		23-4

# WHAT TO KNOW

Robert Kraft has 33 career postseason wins as an owner, third most in NFL history behind the Rooney Family in Pittsburgh (36) and the Green Bay Packers (36). Kraft needs three postseason wins to match the Rooney family and the Green Bay Packers for the most postseason wins in NFL history.

The 2022 Week 2 game at Pittsburgh was Kraft's 500th game as owner of the New England Patriots.





# **TEN CONFERENCE TITLES**

The 2018 AFC Championship marked the 10th conference championship for Robert Kraft as Patriots owner. His 10 conference crowns are more than any other owner in the Super Bowl Era (since 1966).

# MOST CONFERENCE CHAMPIONSHIPS BY AN OWNER IN SUPER BOWL ERA

<b>Owner</b> Robert Kraft	<i>TEAM</i> New England	<i>#</i> 10	<b>SEASONS</b> 1996, 2001, 2003, 2004, 2007	SUPER BOWL APPEARANCES XXXI, XXXVI, XXXVIII, XXXIX,
	-		2011, 2014, 2016, 2017, 2018	XLII, XLVI, XLIX, LI, LII, LIII
Pat Bowlen	Denver	7	1986, 1987, 1989, 1997, 1998,	XXI, XXII, XXIV, XXXII,
			2013, 2015	XXXIII, XLVIII, 50
Jack Kent Cooke	Washington	5	1972, 1982, 1983, 1987, 1991	VII, XVII, XVIII, XXII, XXVI
Al Davis	Oakland/L.A. Raiders	5	1967, 1976, 1980, 1983, 2002	II, XI, XV, XVIII, XXXVII
Eddie DeBartolo	San Francisco	5	1981, 1984, 1988, 1989, 1994	XVI, XIX, XXIII, XXIV, XXIX
Clint Murchison	Dallas	5	1970, 1971, 1975, 1977, 1978	V, VI, X, XII, XIII
Packers Stockholders	Green Bay	5	1966, 1967, 1996, 1997, 2010	I, II, XXXI, XXXII, XLV
Joe Robbie	Miami	5	1971, 1972, 1973, 1982, 1984	VI, VII, VIII, XVII, XIX

# A WINNING TRADITION I

Robert Kraft won his 300th game overall as owner of the New England Patriots against Miami on Sept. 30, 2018. Kraft reached the milestone in his 25th NFL season and in his 432nd game, the fastest an owner has reached the milestone. Al Davis of the Raiders accomplished the feat in 495 games (31 seasons) while Pat Bowlen of Denver reached 300 career wins in 501 games (30 seasons).

# A WINNING TRADITION II

Kraft's winning percentage with the Patriots (.679) since taking over the team in 1994 is the highest among all owners/ownership groups with at least 200 wins (regular and postseason) with one team. He is one of just four owners with at least 200 wins and a winning percentage over .600.

Owner	Team	Years	Winning Pct.
Robert Kraft	<b>Patriots</b>	1994-present	.679
Eddie DeBartolo, Jr.	49ers	1977-1999	.636
Clint Murchison, Jr.	Cowboys	1960-1983	.634
Joe Robbie	Dolphins	1966-1989	.609
Pat Bowlen	Broncos	1984-2018	.596

### **ALL-TIME POSTSEASON WINS**

Robert Kraft has 33 career postseason wins, which are the third-most in NFL history.

OWNERSHIP	<b>YEARS</b>	WINS
The Rooney Family, Pittsburgh (1933-present)	89	36
Green Bay Packers (1919-present)	103	36
Robert Kraft, New England (1994-present)	28	33
The Mara Family, N.Y. Giants (1925-present)	97	24
Eddie DeBartolo, Jr., San Francisco (1977-1999).	23	22
Al Davis, Oakland/Los Angeles (1972-2011)	40	21
Pat Bowlen, Denver (1984-2018)	35	21

### **KRAFT PASSES OTHER OWNERS**

The Patriots have 348 wins overall under Robert Kraft. He has produced more victories than every other Patriots owner combined. Under Kraft, the Patriots are 349-165 overall since he purchased the team in 1994. Kraft's predecessors in the owner's office went 225-276-9 in the 34 years prior to his purchase of the team.

# **CONTINUITY BREEDS SUCCESS**

New England is the first team in NFL history to win six Super Bowls with the same owner (Robert Kraft), head coach (Bill Belichick) and quarterback (Tom Brady).

# **PATRIOTS IN THE PLAYOFFS**

The Patriots have qualified for the playoffs 28 times in their 62-year history. Twenty-two of those playoff berths have come in the 28 seasons since Robert Kraft purchased the team in 1994, a dramatic contrast to the six total playoff berths the team earned in its first 34 years of existence. The Patriots have won 22 division crowns.

# **PATRIOTS PLAYOFF SEASONS (28)**

Year	How Qualified	Seed	Rec.	Result
2021	Wild Card	6	0-1	Wild Card Round
2019	Division Champions	3	0-1	Wild Card Round
2018	Division Champions	2	3-0	Super Bowl Champions
2017	Division Champions	1	2-1	AFC Champions
2016	Division Champions	1	3-0	Super Bowl Champions
2015	Division Champions	2	1-1	AFC Championship Game
2014	Division Champions	1	3-0	Super Bowl Champions
2013	Division Champions	2	1-1	AFC Championship Game
2012	Division Champions	2	1-1	AFC Championship Game
2011	Division Champions	1	2-1	AFC Champions
2010	Division Champions	1	0-1	AFC Divisional Round
2009	Division Champions	3	0-1	Wild Card Round
2007	Division Champions	1	2-1	AFC Champions
2006	Division Champions	4	2-1	AFC Championship Game
2005	Division Champions	4	1-1	AFC Divisional Round
2004	Division Champions	2	3-0	Super Bowl Champions
2003	Division Champions	1	3-0	Super Bowl Champions
2001	Division Champions	2	3-0	Super Bowl Champions
1998	Wild Card	6	0-1	Wild Card Round
1997	Division Champions	3	1-1	AFC Divisional Round
1996	Division Champions	2	2-1	AFC Champions
1994	Wild Card	5	0-1	Wild Card Round
1986	Division Champions	3	0-1	AFC Divisional Round
1985	Wild Card	5	3-1	AFC Champions
1982*	16-Team Format	7	0-1	First Round
1978	Division Champions	2	0-1	AFC Divisional Round
1976	Wild Card	4	0-1	AFC Divisional Round
1963	Division Champions		1-1	AFL Championship Game

\*-Strike Year | Bold indicates Kraft era

37-22 Record

Now England

# A MODEL OF CONSISTENCY

Since Kraft took ownership of the team in 1994, the Patriots have had just three head coaches - Bill Parcells (1994-96), Pete Carroll (1997-99) and current head coach Bill Belichick (2000-present). The only team with fewer head coaches since 1994 is the Pittsburgh Steelers, who have had two: Bill Cowher (1992-2006) and Mike Tomlin (2007-present).

# **FEWEST HEAD COACHES SINCE 1994**

Pittsburgh	. 2
New England	. 3
Baltimore Ravens*	. 3
NFL average	3.3

# **AFC EAST HEAD COACHES SINCE 1994**

New Eligialiu	3
N.Y. Jets	10
Buffalo	10
Miami	13

\*Since 1996



# PATRIOTS POINTS OF INTEREST 2022

# **PATRIOTS**

- The New England Patriots are tied with the Pittsburgh Steelers for the most Super Bowl wins in the NFL with six.
- The Patriots have played in 11 Super Bowls, the most by any team in NFL history. Dallas, Denver and Pittsburgh have played in eight.
- The Patriots are third in NFL history with 15 Conference Championship Game appearances, one behind the 16 by Pittsburgh and San Francisco
- The New England Patriots have 37 postseason victories, the most in NFL history. Pittsburgh and Green Bay are second with 36 playoff wins all-time.
- The New England Patriots have earned seven No. 1 seeds, behind San Francisco (9) and Denver (8) since playoff seeding began in 1975
- The Patriots have earned a first-round playoff bye an NFL-best 14 times since 1990. Pittsburgh and San Francisco are second with nine byes since 1990. New England is the only team in NFL history with nine straight first-round byes (2010-18).
- The Patriots have played in 59 postseason games, fourth-most in NFL history behind Dallas (64), Pittsburgh (63) and Green Bay (61).
   The Patriots need to play in one more postseason game in 2022 to become the fourth NFL team to play in 60 postseason games.
- The Patriots are second with 13 seasons of 12 wins since 1970, behind San Francisco's 14 seasons with 12 victories
- New England has won 13 games in a single season seven times in franchise history. Only San Francisco has more 13-win seasons with 10
- The New England Patriots have won 14 or more games in a season five times, most in NFL history. San Francisco is second with four 14-win seasons.
- New England has 28 undefeated months since 2000, most in the NFL over that span. Green Bay is second with 21 undefeated months during that time.
- The Patriots have 35 winning seasons since 1970, second all-time behind Pittsburgh's 38



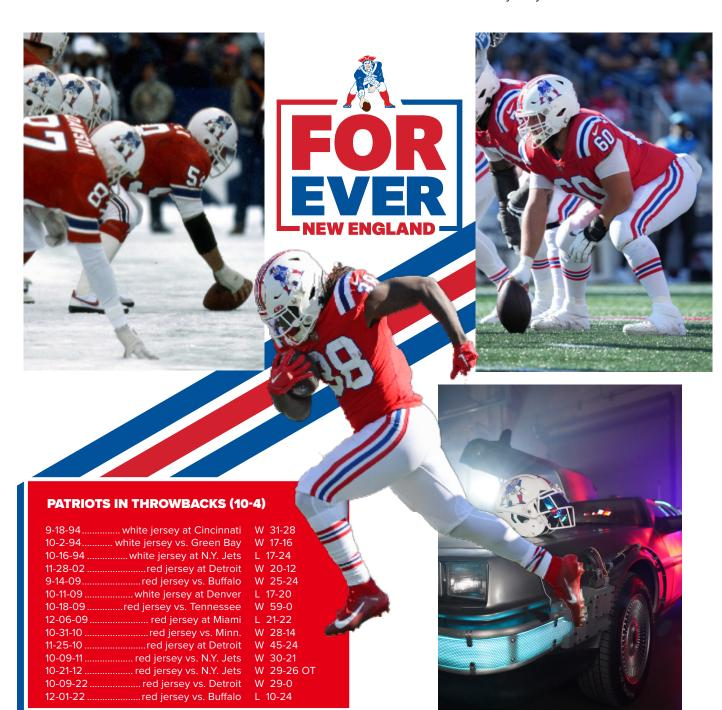
- The Patriots have 574 total victories, the fourth-most wins since 1960, behind the 585 wins by Pittsburgh and Dallas and the 575 by Green Bay.
- New England (1,024) played their 1,000th game in franchise history (regular season and playoffs combined) against Cleveland on Nov. 14, 2021 and became the first original AFL team to play in 1,000 games.
- With rookie free agents DL DaMarcus Mitchell and DB Brenden Schooler making the initial 53-man roster in 2022, the Patriots have now had a rookie free agent make the opening day roster for 19 straight seasons, tied with Denver for the longest streak in the NFL
- The Patriots have finished in the top 10 for fewest points allowed in each of the last 10 seasons (2012-2021) to tie Tampa Bay, who became the last team to reach 10 straight seasons (1996-2005) for the fewest points allowed. The 2021 Patriots finished second in the NFL with 17.8 points allowed per game. Buffalo finished first with 17.0 points allowed per game. The 2022 New England team is tied for 5th in the NFL, allowing 19.5 points per game. They can become the first team since the NFL merger in 1970 finish in the top 10 in 11 straight seasons.





# PATRIOTS THROWING IT BACK TO THE FUTURE

The Patriots announced the return of the red throwback uniforms late in the spring. The team wore the uniform vs. Detroit on Oct. 9 and vs. Buffalo on Dec. 1. The uniform's design, a red jersey with timeless blue and white stripes across the sleeves and white numbers outlined in blue, is based on the uniform worn from 1984-1992 and sporadically worn from 1994-2012 as an alternate uniform. In 2013, the NFL announced a rule mandating every club stick to one helmet all season. Unfortunately for the Patriots, this meant sidelining the throwback uniforms as the silver helmet with the modern-day logo did not feel right to blend with the classic throwback threads. In June of 2021, a memo was sent to teams announcing the approval of a second helmet for the following season. The rule change allowed the Patriots to complete the throwback uniforms with a white helmet, white face mask and the Pat the Patriot logo to officially revive the red throwback uniforms for the upcoming season. The announcement of the long-awaited revival included the original Delorean from the Back to the Future movie franchise and players repping the throwback threads. The social media posts instantly generated national attention as fans and media alike welcomed back the beloved red jerseys.



# **2022 TEAM NOTES**



# 2022 TEAM CAPTAINS WERE ELECTED BY TEAMMATES

### **OFFENSE**

C David Andrews and QB Mac Jones

### DEFENSE

DB Devin McCourty, LB Ja'Whaun Bentley and DL Deatrich Wise Jr.

### SPECIAL TEAMS

· WR Matthew Slater

McCourty and Slater were chosen as captains for the 12th consecutive season. Andrews is a captain for the sixth straight year. Bentley is a captain for the second time after also serving as a captain in 2020. Jones and Wise are first time captains.

# **DIFFERENT POSITIONS**

The Patriots have nine players on the roster that have played different positions in during their career.

**CHASEN HINES -** Began his college career as a defensive lineman before be switched to the offensive line.

**MARCUS JONES -** Played defensive back and wide receiver in college.

**JAKOBI MEYERS** – Moved from a quarterback during his first year at North Carolina State to a wide receiver.

**MIKE ONWENU** – Onwenu began his collegiate career at Michigan as a defensive lineman before switching to offensive line following his freshman season.

**DAMARCUS MITCHELL** – Played linebacker and defensive end during his college career.

**TY MONTGOMERY II**— Has played both running back and wide receiver in college and the NFL.

 $\ensuremath{\mathsf{JABRILL}}$   $\ensuremath{\mathsf{PEPPERS}}$  – Played wide receiver, running back and defensive back in college.

**RONNIE PERKINS** – Perkins moved from a defensive lineman at Oklahoma to an NFL linebacker.

**BRENDEN SCHOOLER -** Played defensive back and wide receiver in college.

# **GONE AND BACK**

27 players have had at least two stints with New England since 2000 (on the active roster with the Patriots for at least one game in each stint; on the active roster with another team for at least one game in between). The Patriots current roster has three such players returning for at least a second stint on the 53-man roster: Trent Brown, Marcus Cannon and Brian Hoyer (3 stints). The 27 players is tied with Pittsburgh for second in that category, behind the 28 players by Seattle. LB Jamie Collins (3 stints) and LB Calvin Munson are on the practice

### **PLAYERS WITH MULTIPLE STINTS IN NEW ENGLAND**

Player	Years
Tully Banta-Cain	2003-06, 2009-10
Caleb Benenoch	2019, 2020
Martelllus Bennett	2016, 2017
LeGarrette Blount	2013, 2014-16
Brandon Bolden	2012-17, 2019-21
Deion Branch	2002-05, 2010-12
Chad Brown	2005, 2007
Trent Brown	2018, 2021-22
Marcus Cannon	2011-19, 2022
Andre Carter	
Patrick Chung	2009-12, 2014-19
Thomas Clayton	2010, 2010
Michael Cloud	•
Jamie Collins Sr	2013-16, 2019, 2021-22
Jonathan Freeny	2015-16, 2017
Jonathan FreenyBrian Hoyer	2015-16, 2017 2009-11, 2017-18, 2020-22
Jonathan Freeny	2015-16, 2017 2009-11, 2017-18, 2020-22
Jonathan FreenyBrian Hoyer	2015-16, 2017 2009-11, 2017-18, 2020-22 2016-19, 2021
Jonathan Freeny	2015-16, 2017 2009-11, 2017-18, 2020-22 2016-19, 2021 2017, 2021-22 2010, 2014
Jonathan Freeny Brian Hoyer Ted Karras Harvey Langi	2015-16, 2017 2009-11, 2017-18, 2020-22 2016-19, 2021 2017, 2021-22 2010, 2014
Jonathan Freeny	2015-16, 2017 2009-11, 2017-18, 2020-22 2016-19, 2021 2017, 2021-22 2010, 2014 2015-17, 2019
Jonathan Freeny  Brian Hoyer  Ted Karras  Harvey Langi  Steve Maneri  Jordan Richards	2015-16, 2017 2009-11, 2017-18, 2020-22 2016-19, 2021 2017, 2021-22 2010, 2014 2015-17, 2019 2012, 2012
Jonathan Freeny.  Brian Hoyer	2015-16, 20172009-11, 2017-18, 2020-222016-19, 20212017, 2021-222010, 20142015-17, 20192012, 20122005, 20062007, 2012
Jonathan Freeny.  Brian Hoyer	2015-16, 20172009-11, 2017-18, 2020-222016-19, 20212017, 2021-222010, 20142015-17, 20192012, 20122005, 20062007, 2012
Jonathan Freeny.  Brian Hoyer	2015-16, 20172009-11, 2017-18, 2020-222016-19, 20212017, 2021-222010, 20142015-17, 20192012, 20122005, 20062007, 2012
Jonathan Freeny.  Brian Hoyer	2015-16, 20172009-11, 2017-18, 2020-222016-19, 20212017, 2021-222010, 20142015-17, 20192012, 20122005, 20062007, 20122000-01, 20022016-19, 2021



# **500TH GAME FOR KRAFT**

The game at Pittsburgh (9/18) was the 500th game of the Robert Kraft era. Kraft is the most successful owner since he purchased the team in 1994 in terms of Super Bowl wins (6), overall wins (349), division titles (19), winning percentage (.679), playoff wins (33) and playoff seasons (22).

# PATRIOTS RUN OFF FINAL 6:33 TO SECURE THE VICTORY

The Patriots offense was holding a 17-14 lead when Pittsburgh punted the ball to the Patriots with 6:33 left in the game at Pittsburgh (9/18). Despite the Steelers still having all three timeouts, the Patriots were able to run out the clock on a 13-play, 56-yard drive.



# PATRIOTS SCORE ON DEFENSE FOR SEVENTH TIME IN 2022

The Patriots scored on defense for the seventh time in 2022, the most in the NFL and the most in team history. The Patriots eight non-offensive touchdowns are the most in 2022 (including DB Marcus Jones' punt return for a TD).

#### **PATRIOTS DEFENSIVE TOUCHDOWNS IN 2022**

- DB Jack Jones returned an interception 40 yards for a touchdown at Green Bay on Oct. 2
- S Kyle Dugger returned a fumble 59 yards for a touchdown vs. Detroit on Oct. 9.
- CB Jonathan Jones returned an interception 17 yards for a touchdown vs. Indianapolis on Nov. 6.
- LB Raekwon McMillan returned a fumble 23 yards for a touchdown at Arizona (12/12).
- S Kyle Dugger returned and interception 13-yard yards for a touchdown at Las Vegas on Dec. 18.
- DB Marcus Jones returned an interception 69 yards for a touchdown vs. Cincinnati on Dec. 24.
- S Kyle Dugger returned an interception 39 yards for a touchdown vs. Miami on Jan. 1.

# PATRIOTS RECORD SEASON-HIGH WITH 206 YARDS RUSHING

The Patriots gained a season-high 206 yards rushing at Las Vegas on Dec. 18. It is the 18th time under Bill Belichick that the team has rushed for at least 200 yards, and the first time since gaining 222 yards rushing at Buffalo on Dec. 6, 2021.

# TWO ROOKIES SCORE IN A GAME FOR FIRST TIME SINCE 2006

RB Kevin Harris scored on a 14-yard touchdown and RB Pierre Strong Jr. scored on 3-yard urn in the win at Arizona on Dec. 12, 2022. It is the first time New England had two rookies score in the same game since RB Laurence Maroney and TE David Thomas scored at Jacksonville on Dec. 24, 2006

### **GETTING DEFENSIVE**

The Patriots defense recorded six sacks, two takeaways, a touchdown and four fourth-down stops in the win vs. Arizona on Dec. 12.

# PATRIOTS HAVE TWO PLAYERS REACH DOUBLE-DIGIT SACKS FOR FOURTH TIME IN TEAM HISTORY

With LB Matt Judon leading the team with 15½ sacks and LB Josh Uche reaching 11½ sacks, the Patriots have two players reach double-digit sacks for the fourth time in team history (1977, 1985, 2011 and 2022). In 1977 Tony McGee (12.0) and Ray Hamilton (10.0) finished with double digit sacks, in 1985 Andre Tippett (16.5) and Garin Veris (10.0) reached at least 10 sacks and then in 2011 Andre Carter (10.0) and Mark Anderson (10.0) both reached double-digit sacks.

## PATRIOTS HAVE 50 SACKS SO FAR IN 2022

The Patriots now have 52 sacks for the year, second in the NFL behind Philadelphia (68). The 52 sacks most are the most under Bill Belichick, besting the 49 sacks by the 2015 team.. They are the fifth-most in team history in a single season.

#### MOST SACKS IN NEW ENGLAND HISTORY

Sacks	<u>Year</u>
66	1963
58	1977
57	1979
55	1984
52	2022
51	1985

## NO OFFENSIVE OR DEFENSIVE TDS IN JETS GAME

The Patriots 10-3 victory over the Jets on Nov. 20 was the fifth time since the NFL merger that a game featured no offensive or defensive touchdowns but did include a special teams touchdown.

### FIFTH GAME SINCE NFL MERGER

Date	Team	Result
Sept. 7, 1980	Green Bay vs. Chicago	12-6
Dec. 18, 1994	Indianapolis vs. Miami	10-6
Nov. 24, 2002	Baltimore vs. Tennessee	13-12
Nov. 15, 2009	Cincinnati at Pittsburgh	18-12
Nov. 20, 2022	New York Jets at New England	10-3

# PATRIOTS HOLD JETS TO JUST 103 TOTAL YARDS; THIRD-FEWEST IN TEAM HISTORY

The Patriots held the Jets to just 103 total yards (59 yards rushing and 44 yards passing) in the 10-3 win on Nov. 20. It is the third-fewest yards allowed by the Patriots in team history.

### FEWEST YARDS ALLOWED BY THE PATRIOTS

<b>Yards</b>	Opponent
65	vs. Seattle, Dec. 4, 1988
86	vs. Baltimore, Oct. 23, 1977
103	vs. New York Jets, Nov. 20, 2022
105	vs. New York Jets, Sept. 20, 2019

## PATRIOTS HOLD JETS TO JUST 2 TOTAL YARDS IN SECOND HALF

The Patriots limited the Jets to just 2 yards on seven offensive possessions in the second half on Nov. 20. It is the fewest yards allowed by the team in a half in franchise history. The previous low was 25 yards by the Los Angeles Rams in the first half on Dec. 4, 2016.

## PATRIOTS HOLD JETS TO JUST SIX FIRST DOWNS

The Patriots held the Jets to just six first downs on Nov. 20, the fewest since allowing just five in a game at Green Bay on Nov. 19, 2006. The Patriots last held the Jets to just six first downs on Sept. 22, 2019.

# PATRIOTS DEFENSE DOES NOT ALLOW A TOUCHDOWN FOR SECOND STRAIGHT GAME

The Patriots did allow a touchdown in two consecutive games, following a 26-3 win vs Indianapolis (11/6) and a 10-3 win against the Jets (11/20). The last time the Patriots didn't allow a touchdown in consecutive games was in 2019 when they prevented an offensive touchdown in each of their first three games of the season.

# PATRIOTS HAVE FIRST WIN WITHOUT AN OFFENSIVE TD SINCE 2003

The Patriots 10-3 victory over the Jets on Nov. 20 was the team's first win without an offensive touchdown since a 12-0 win vs. Miami on Dec. 7, 2003, when the team scored on a field goal, a 5-yard interception return by LB Tedy Bruschi and a safety. The Patriots win was the first game in at least 40 seasons in which the first touchdown was a defensive or special teams touchdown in the final minute of the game.

## WARMEST NOVEMBER HOME GAME IN THE BILL BELICHICK ERA

The game time temperature vs. Indianapolis (11/6) at kickoff was 75 degrees, the warmest game in November in the Bill Belichick era. The Patriots have had three other home games in November or later in the 60s - Nov. 25, 2002 vs. New Orleans (62 degrees), Nov. 8, 2009 vs. Miami (65 degrees) and Nov. 11, 2012 vs. Buffalo (60 degrees).

## INDIANAPOLIS SHUTOUT ON THIRD DOWNS

The Patriots defense forced Indianapolis (11/6) to go 0-for-14 on third down. Since 1991, the Patriots are the third team to hold an opponent to 0-for-14 or more on third down in a game. The New York Jets held the Arizona Cardinals to 0-for-15 on third down on Dec. 2, 2012 and the Jets held the Tampa Bay Buccaneers to 0-for-14 on third down on Dec. 13, 2009. Since 1991, the Patriots twice held a team to 0-for-12 on third down — Dec. 31, 2017 vs. the New York Jets and Sept. 22, 2019 vs. the New York Jets.



# PATRIOTS DEFENSE GENERATES SEASON-HIGH NINE SACKS; TIED FOR THE MOST UNDER BELICHICK

The Patriots defense generated a season-high nine sacks vs. Indianapolis (11/6), tied for the most under Bill Belichick. It is also tied for the second-most sacks in team history.

### MOST PATRIOTS SACKS IN BELICHICK ERA

Date	Opponent	Sacks
11/06/22	vs. Indianapolis	9
11/04/01	at Atlanta	9
09/14/03	at Philadelphia	8
09/20/15	at Buffalo	8
12/17/05	vs. Tampa Bay	7
09/15/19	at Miami	7
11/26/17	vs. Miami	7
12/30/12	vs. Miami	7
12/23/07	vs. Miami	7

### MOST SACKS IN TEAM HISTORY

Date	Opponent	Sacks
09/22/63	At Oakland	11
11/06/22	vs. Indianapolis	9
12/08/63	at Houston	9
11/28/76	vs. Denver	9
09/09/79	vs. N.Y. Jets	9
10/17/99	vs. Miami	9
11/04/01	at Atlanta	9

### PATRIOTS HAVE SECOND GAME WITH TWO PLAYERS EACH RECORDING THREE SACKS

LB Matthew Judon and LB Josh Uche each recorded three sacks vs. Indianapolis (11/6). It is the second time in team history that the Patriots have had two players reach three sacks in a game. Don Blackmon and Andre Tippett each had a three-sack game on Sept. 9, 1985 vs. Green Bay. Judon and Uche are the second Patriots players to record 3 sacks in a game in 2022. Deatrich Wise Jr. had 3 sacks vs. Baltimore (9/25/22). It is the first game with a pair of teammates with at least three sacks since Aaron Donald and Troy Reeder in Week 5 of the 2020 season with the Los Angeles Rams.

# PATRIOTS DEFENSE HELD INDIANAPOLIS TO JUST 121 TOTAL YARDS OVERALL

The Patriots defense held Indianapolis (11/6) to just 64 total first half yards, including just 19 yards in their first six drives. Overall, Indianapolis had just 121 total yards, The Patriots held the Colts to 43 net yards passing, the lowest total since holding Tennessee to a franchise low -7 yards on Oct. 18, 2009. It is the 11th time the team has held the opponent to 43 net yards passing or less.

# PATRIOTS EARN 14TH STRAIGHT VICTORY OVER JETS

The Patriots secured a 10-3 on Nov. 20 for their 14th straight victory over the New York Jets and their seventh straight series sweep. It is the second-longest current winning streak against an opponent in the NEI

### PATRIOTS LONGEST WINNING STREAKS

Win Streak	Opponent	Date Begun	Date Ended
15	Buffalo Bills	12/27/03	12/26/10
14	New York Jets	11/27/16	current
11	Buffalo Bills	01/02/83	12/20/87
10	San Diego Charge	rs 12/02/73	10/14/01

### LONGEST CURRENT NFL WINNING STREAKS

Team	Opponent	Win Streak
Kansas City Chiefs	Denver Broncos	15
New England Patriots	New York Jets	14
Philadelphia Eagles	New York Jets	12

### LONGEST NFL WINNING STREAKS OVER A SINGLE OPPONENT

Team	Opponent	Win Streak (Dates)
Miami Dolphins	Buffalo Bills	20 (1970-79)
San Francisco 49ers	St. Louis Rams	17 (1990-98)
Washington	Detroit Lions	16 (1968-97)
New England Patriots	Buffalo Bills	15 (2003-10)
Green Bay Packers	Chicago Cardinals	15 (1937-46)
Kansas City	Denver	15 (2015-current)
New England Patriots	New York Jets	14 (2016-current)
Oakland Raiders	Denver Broncos	14 (1965-71)
Miami Dolphins	Indianapolis Colts	14 (1980-87)

### THE PATRIOTS HAVE 23 SERIES SWEEPS OVER THE JETS; SEVEN STRAIGHT SERIES SWEEPS

The Patriots now have 23 series sweeps over the New York Jets after a series sweep in 2022, second in team history to the 27 series sweeps over Buffalo. The Patriots seven straight series sweeps over the Jets are tied for the third-most consecutive series sweeps in NFL history and tied for the most consecutive sweeps by New England over an opponent.

### MOST CONSECUTIVE SERIES SWEEPS IN NFL HISTORY

Swe	eeps Team
10	Miami over Buffalo (1970-79)
8	San Francisco over the Rams (1990-1998)
7	New England over New York Jets (2016-present)
7	New England over Buffalo (2016-2021)
7	Oakland over Denver (1965-71)

### MOST CONSECUTIVE SERIES SWEEPS IN NEW ENGLAND HISTORY

<u>S</u>	weeps Team
7	New England over New York Jets (2016-present)
7	New England over Buffalo (2016-2021)

### **MOST SEASON SERIES SWEEPS SINCE 2000**

Swe	<u>eps                                    </u>
15	New England over Buffalo
14	New England over New York Jets
14	Pittsburgh over Cleveland
13	Minnesota over Detroit

### **COLLEGE TEAMMATES REUNITING**

The Patriots drafted two players from Alabama (QB Mac Jones and DL Christian Barmore) with their first two picks and drafted two players from Oklahoma with their next two picks (LB Ronnie Perkins and RB Rhamondre Stevenson) in the 2021 NFL Draft. Since 1970, the only other team to have two picks from one school followed by their next two picks from one school was the 1992 Los Angeles Rams who drafted DE Sean Gilbert (Pittsburgh) in the first round followed by DB Steve Israel (Pittsburgh) in the second round and then used two third-round picks for DL Marc Boutte (LSU) and WR Todd Kinchen (LSU).

### **KEEPING UP WITH THE JONES'**

The Patriots have four players with the last name Jones with QB Mac Jones, DB Jonathan Jones, DB Jack Jones and DB Marcus Jones. It is the second time in team history that the team has had four players with the same last name. In 2000, the Patriots had four players with the last name Johnson with LB Ted Johnson, LB Olrick Johnson, P Lee Johnson and NT Garrett Johnson.



### **25TH ROOKIE**

2022 first-round draft pick, OL Cole Strange, started at left guard in the season-opener at Miami (9/11) and became the 25th Patriots rookie under Bill Belichick to start on opening day. Strange joins five other current Patriots to start as a rookie on opening day, joining Mac Jones (2021), Mike Onwenu (2020), Ja'Whaun Bentley (2018), David Andrews (2015) and Devin McCourty (2010).

### ROOKIES IN THE STARTING LINEUP UNDER BILL BELI-CHICK WITH THE PATRIOTS

2022 - OL Cole Strange (first-round)

2021 – QB Mac Jones (first-round)

2020 – OL Mike Onwenu (sixth-round)

2018 - LB Ja'Whaun Bentley (fifth-round)

 $2016-\mbox{OL}$  Joe Thuney (third-round), WR Malcolm Mitchell (fourth-round) and OL Ted Karras (sixth-round)

2015 – DL Malcom Brown (first-round), OL Tre Jackson (fourth-round) and OL David Andrews (rookie free agent)

2013 - WR Kenbrell Thompkins (rookie free agent)

2012 – DL Chandler Jones (first-round) and LB Dont'a Hightower (first-round)

2011 – OL Nate Solder (first-round) and DB Ras-I Dowling (second-round)

2010 – DB Devin McCourty (first-round), TE Rob Gronkowski (second-round)

and TE Aaron Hernandez (fourth-round)

2008 – LB Jerod Mayo (first-round) 2006 – OL Ryan O'Callaghan (fifth-round)

2005 – OL Ryan O Canagnan (inti-round)

2004 – DL Vince Wilfork (first-round) and TE Ben Watson (first-round)

2002— TE Daniel Graham (first-round)

2001 - DL Jace Salyer (rookie free agent)

# PATRIOTS EARN 31ST SHUTOUT IN TEAM HISTORY: 14TH UNDER BELICHICK

The Patriots earned their 31st shutout in franchise history and the 14th under Bill Belichick with the 29-0 victory vs. Detroit (10/9). It was the team's first shutout since a 25-0 win at Atlanta on Nov. 18, 2021. It was the first shutout at Gillette Stadium since a 27-0 win vs. Houston on Sept. 22, 2016.

# SECOND STRAIGHT VISIT BY DETROIT WITH A TOP RANKED UNIT

Detroit (10/9) entered the game with the top ranked offense averaging an NFL-high 35 points per game and 437 yards per game and were held to 0 points and 312 total yards. It was the second straight time the Lions traveled to New England with a top ranked unit. When the Lions ast played at Gillette Stadium on Nov. 23, 2014, the Patriots rolled to a 34-9 win against the Lions' top ranked defense. Detroit scored at least 24 points in each of their first four games this season.

# 100-YARD RUSHER AND A 100-YARD RECEIVER IN THE SAME GAME FOR FIRST TIME SINCE 2014

RB Rhamondre Stevenson had 161 yards rushing and WR Jakobi Meyers had 111 receiving yards vs. Detroit (10/9). It is the first time the Patriots had a 100-yard rusher and 100-yard receiver in the same game since Oct. 5, 2014 when RB Stevan Ridley had 113 yards rushing and TE Rob Gronkowski had 100 yards receiving.

# PATRIOTS STOP DETROIT ON ALL 6 FOURTH DOWN ATTEMPTS

The Patriots defense forced six unsuccessful fourth down attempts vs. Detroit (10/9). It is the most since New England was held to 0-for-5 on fourth down attempts on Oct. 8, 1995 vs. Denver. The previous best for the Patriots defense was stopping an opponent on all four attempts, which they had done twice before, vs. Denver (11/2/14) and vs. Tampa Bay (9/22/13).

## PATRIOTS AVERAGE 5-YARDS PER CARRY FOR THIRD STRAIGHT GAME

The Patriots gained 176 yards rushing on 35 attempts for a 5.0-yards per carry vs Detroit (10/9). It was the third straight week that they averaged at least 5 yards per carry. They averaged 5.2-yards per carry vs. Baltimore on Sept. 25 and 5.1-yard per carry at Green Bay on Oct. 2. The Patriots have had three 3-game stretches averaging 5-yards per carry in a game (1977, 2020 and 2022)

# PATRIOTS HAVE FIRST ROOKIE-TO-ROOKIE TD CONNECTION SINCE 1993

QB Bailey Zappe's 2-yard touchdown pass to WR Tyquan Thornton in the third quarter at Cleveland (10/16) marked the first time the Patriots had a rookie-to-rookie touchdown connection since the season finale of the 1993 season when QB Drew Bledsoe threw an 11-yard touchdown pass to WR Vincent Brisby in the third quarter vs. Miami on Jan. 2. 1994.

## PATRIOTS DEFENSE WAS FIRST TO HOLD CLEVELAND UNDER 170 RUSHING YARDS

Cleveland (10/16) entered the game with the top ranked rushing attack, posting five consecutive games of 170 rushing yards and was averaging 192.4-yards per game. Nick Chubb had rushed for 100 yards in four of the first five games and had 100 scrimmage yards in all five games. Cleveland rushed for 70 yards and Chubb had 70 yards from scrimmage (56 rushing yards and 14 receiving yards)

### PATRIOTS DEFENSE EXTENDED MARK TO SEVEN STRAIGHT STOPS ON FOURTH DOWN

The Patriots stopped Cleveland (10/16) on a 4th-and-1 situation in the second quarter for their seventh straight hold on fourth down. The Patriots stopped Detroit on six fourth-down attempts the week before. The last team with at least seven straight fourth-down stops was Denver with eight straight in 2021. Cleveland converted on fourth down late in the fourth quarter to end the streak.

### **STRONG BACK-TO-BACK GAMES**

The Patriots had two strong weeks going against two top ranked teams. Detroit (10/9) entered the game with the top ranked offense and was averaging 35 points a game in a 29-0 shutout and Cleveland (10/16) entered with the top ranked rushing attack (192.4) and were held to 70 yards.

### **2022 HONORS**

### AFC DEFENSIVE PLAYER OF THE WEEK

LB Matthew Judon in Week 5 vs. Detroit

### AFC SPECIAL TEAMS PLAYER OF THE WEEK

K Nick Folk in Week 8 at N.Y. Jets

### AFC SPECIAL TEAMS PLAYER OF THE WEEK

DB Marcus Jones in Week 11 vs. N.Y. Jets

### AFC DEFENSIVE PLAYER OF THE WEEK

LB Josh Uche in Week 14 vs. Arizona

### **ARCHIVED TEAM NOTES**

### TWO DECADES OF DOMINANCE

The Patriots finished the 2010s with 125 regular season and 16 postseason wins (141 total), the most ever in a single decade.

### **TEAMS OF THE DECADES**

Team	Years	Reg. Season	Postseason	Total
New England	2010-19	125-35 (.781)	16-7 (.696)	141-42 (.770)
New England	2000-09	112-48 (.700)	14-4 (.778)	126-52 (.708)
Indianapolis	2000-09	115-45 (.719)	9-8 (.529)	124-53 (.701)
San Francisco	1990-99	113-47 (.706)	9-7 (.563)	122-54 (.693)

### **TRIUMPH IN THE 2000S**

The Patriots record of 292-119 (.710) since Bill Belichick became head coach in 2000 is the best in the NFL over that span.

### BEST RECORDS SINCE 2000 (INCLUDING POSTSEASON)

Team	W	L	<b>T</b>	Pct.
New England	292	119	0	.710
Pittsburgh	249	144	3	.633
Green Bay	245	151	2	.618
Baltimore	235	161	0	.593
Indianapolis	234	161	1	.592

### **AFC EAST SUPREMACY**

The New England Patriots own a 100-33 (.752) record in regular season AFC East games since the beginning of the 2001 season, compiling the best intra-division record of any team in the NFL.

### **NFL'S TOP DIVISIONAL RECORDS SINCE 2001**

Team	W	L	<b>T</b>	Pct.
New England	100	33	0	.752
Pittsburgh	92	42	1	.685
Green Bay	90	41	2	.684
Indianapolis	87	45	1	.658

### **AFC EAST DIVISIONAL RECORDS SINCE 2001**

Team	W	L	T	Pct.	Div. Titl	les Years
<b>New England</b>	100	33	0	.752	17	2001, 03-07, 09-19
Miami	58	75	0	.436	1	2008
Buffalo	57	76	0	.429	3	2020-22
N.Y. Jets	52	81	0	.391	1	2002

The New England Patriots have won 16 division titles and have 17 playoff berths since realignment in 2002, most in the NFL.

### MOST DIVISION TITLES SINCE 2002 REALIGNMENT

Team	<b>Division Titles</b>	Playoff Berths
New England	16	17
	12	
Indianapolis	9	14
	9	
Pittsburgh	9	13
•	9	
,	8	

### **MOST DIVISION TITLES IN A DECADE**

The New England Patriots won 10 division titles in the 2010s, the most ever by a team in a single decade. The Patriots also won 11 straight division crowns overall from 2009-19, an NFL record.

### MOST DIVISION TITLES IN A DECADE

Team	Decade	<b>Division Titles</b>
New England	2010-19	10
Minnesota	1970-79	8
New England	2000-09	7
San Francisco	1980-89	7
Dallas	1970-79	7
L.A. Rams	1970-79	7
Pittsburgh	1970-79	7
Cleveland	1950-58	7

### **ALL-TIME WINNING SEASONS**

The Patriots have 35 seasons since the 1970 merger in which the team has finished above .500, second only to the Pittsburgh Steelers (38). New England also had 19 consecutive winning seasons from 2001-19, the second longest streak in NFL history.

### MOST WINNING SEASONS SINCE THE 1970 MERGER

Team	Seasons
Pittsburgh	38
New England	35
Dallas	35
Miami	32
Minnesota	32
Kansas City	30
Denver	29
San Francisco	29

### **MOST WINNING SEASONS SINCE 2001**

Team	Seasons
New England	20
Green Bay	16
Pittsburgh	16
Indianapolis	15
Philadelphia	15
Seattle	15
Baltimore	15
Kansas City	14

### **MOST CONSECUTIVE SEASONS AT .500**

### MOST CONSECUTIVE SEASONS WITH A .500 RECORD OR BETTER

Team	Seasons	Consecutive Seasons
Dallas	1965-85	21
New England	2001-19	19
Pittsburgh	2004-present	18
Cleveland	1957-73	17

### **17 STRAIGHT 10-WIN SEASONS**

New England reached at least 10 regular season wins for 17 consecutive seasons (2003-19), most in the NFL since the 1970 merger.

### **MOST CONSECUTIVE 10-WIN SEASONS**

Team	Years	Consec. Seasons w/10+ Wins
New England	. 2003-19.	17
San Francisco	1983-18 .	16
Indianapolis	.2002-10	9
Kansas City	. 2015-22	8
Dallas	1975-81	7

### **15 WINNING STREAKS OF 6 OR MORE**

The Patriots won their seventh game in a row at Buffalo (12/6/21) last season and now have 15 winning streaks of six or more games in a season since 2001, the most in the NFL.

Team	Winning Streaks of at least 6 games
New England	15
Green Bay	8
Indianapolis	7
New Orleans	7
Philadelphia	7
Kansas City	6
Pittsburgh	6

### **MOST 11-WIN SEASONS**

The Patriots have won 11 games 21 times in team history, including an NFL record 10 consecutive seasons from 2010-19.

### **MOST 11-WIN SEASONS SINCE 1970 MERGER**

Team	11+ Win Seasons
New Englan	d21
Dallas	19
Pittsburgh	18
San Francisc	co17
Denver	15

### **TEN STRAIGHT 11-WIN SEASONS**

### **MOST CONSECUTIVE 11-WIN SEASONS**

Team	Years	Consec. Seasons w/11+ Wins
New England	2010-19.	10
Indianapolis	2003-09	7
Dallas	.1976-81	6
Kansas City	2018-22	5
San Francisco	1994-98	5
Dallas	.1991-95	5
Philadelphia	2000-04	5

### **SEASONS WITH A DOZEN W'S**

The Patriots have 13 seasons of 12 or more wins since 1970, including an NFL-record of eight straight 12-win seasons from 2010-17.

### **MOST 12-WIN SEASONS SINCE 1970 MERGER**

Team	12+ Win Seasons
San Francisco	15
Dallas	14
New England	13
Denver	11
Pittsburgh	11

### **FLOATING ABOVE .500**

Since 2001, the New England Patriots have held a record below .500 for only 33 weeks, fewest in the NFL over that span.

### **FEWEST WEEKS UNDER .500 SINCE 2001**

Team	Weeks Under .500
New England	35
Baltimore	69
Pittsburgh	80
Green Bay	82
Denver	108

### **MOST WINS AMONG ORIGINAL AFL TEAMS**

The Patriots have the most overall wins among the original eight AFL teams.

### OVERALL VICTORY TOTAL OF ORIGINAL AFL TEAMS (INCLUDING PLAYOFFS)

Team	W	L	<b>T</b>
New England	574	441	9
Kansas City	537	454	12
Denver	522	475	10
Las Vegas	522	477	11
L.A. Chargers	490	494	11
Tennessee	487	512	6
Buffalo	478	514	8
N.Y. Jets	433	549	8

### **FOURTH IN WINS SINCE 1960**

Since the Patriots franchise began play in 1960, they have the fourth-most wins overall with 573 total wins.

### MOST WINS IN PRO FOOTBALL SINCE 1960 (INCLUDING PLAYOFFS)

Team	W	L	T
Dallas Cowboys	585	436	6
Pittsburgh Steelers	585	429	11
Green Bay Packers	575	429	15
New England Patriots	574	441	9

### **NFL'S BEST AT HOME**

Since Gillette Stadium opened in 2002, the Patriots own the NFL's best home record. The Patriots hold a 134-35 (.793) record at home in regular season games and a 153-39 (.797) record including playoffs. The Patriots are an NFL-best 197-63 at home since 1994, the year Robert Kraft purchased the team.

### BEST HOME RECORDS SINCE 2002 (INCLUDING PLAYOFFS)

Team	W	L	<b>T</b>	Pct
New England	153	39	0	.797
Green Bay	128	52	2	.709
Pittsburgh	125	53	2	.700
Baltimore	123	52	0	.703
Seattle	123	57	0	683



### **ROAD WARRIORS**

Since the start of the 1994 season when Robert Kraft purchased the team, the Patriots have the best regular season road record in the NFL. New England has finished undefeated on the road twice (2007 and 2016).

### **BEST ROAD RECORDS SINCE 1994**

Team	W	L	<b>T</b>	Pct
New England	142	90	0	.612
Pittsburgh	128	104	1	.552
Green Bay	120	113	0	.515
Philadelphia	119	112	2	.515
New Orleans	118	115	0	.506
Indianapolis	117	115	1	.504

### WINNING THE CLOSE ONES

Since 2001, New England owns the NFL's best record (including postseason) in games decided by three points or fewer. New England is 7-2 in those close games in the playoffs.

### BEST RECORD IN GAMES DECIDED BY 3 POINTS OR FEWER SINCE 2001 (INCLUDING PLAYOFFS)

Team	W	L	T	Win Pct
New England	48	23	0	.676
Indianapolis	52	34	1	.603
Pittsburgh	53	40	3	.568
N.Y. Jets	40	31	0	.563
Seattle	49	39	1	.556
Tennessee	53	43	0	.552
New Orleans	47	41	0	.534

### **INTER-CONFERENCE RECORD**

The New England Patriots own a 63-23 (.733) record vs. NFC teams since realignment in 2002, the best inter-conference record in the NFL during that time.

### **NFL'S BEST INTER-CONFERENCE RECORD SINCE 2002**

Team	W	L	<b>T</b>	Pct.
New England	63	23	0	.733
Pittsburgh	57	27	2	.674
Baltimore	54	32	0	.628
Kansas City	53	33	0	.616

### **MODEL OF CONSISTENCY**

The New England Patriots have had only one head coach since 2000, showing a level of stability unparalleled in the AFC East.

### **HEAD COACHES IN AFC EAST SINCE 2000**

Team	Head Coaches
New England	1
N.Y. Jets	7
Buffalo	10
Miami	11

### **DECADES OF VICTORY**

The Patriots own nine of the ten highest winning percentages in any 10 consecutive seasons since 1970.

### HIGHEST WINNING PERCENTAGE IN 10 CONSECUTIVE SEASONS (SINCE 1970)

Winning Percentage	Team	Years
.788	<b>Patriots</b>	2003-12
.788	<b>Patriots</b>	2007-16
.781	<b>Patriots</b>	2010-19
.775	<b>Patriots</b>	2004-13
.775	<b>Patriots</b>	2006-15
.769	<b>Patriots</b>	2002-11
.769	<b>Patriots</b>	2008-17
.769	<b>Patriots</b>	2009-18
.769	49ers	1989-98
.763	<b>Patriots</b>	2005-14

### **OFFENSE**

### PUT A RUSH ON THAT

The Patriots have had a strong running game in two consecutive seasons. The Patriots finished fourth in the NFL with 2,346 rushing yards in 2020, the fourth-highest single-season rushing total in team history. The 2021 Patriots finished 8th in rushing with 2,151 yards.

### MOST RUSHING YARDS IN A SEASON IN PATRIOTS HISTORY

Season	Attempts	Yards	Average/Gm
1978	671	3,165	197.8
1976	591	2,948	184.3
1983	538	2,605	162.8
2020	502	2,346	146.6
1985	565	2,331	145.7
1977	603	2.303	164.5

### **2 PLAYERS WITH 2**

The Patriots have had three games in their history where two different running backs scored two rushing touchdowns each in a single game with two games occurring in 2021.

### Patriots vs. Jaguars on Jan. 2, 2022

Damien Harris with two rushing touchdowns Rhamondre Stevenson with two rushing touchdowns

### Patriots vs. Jets on Oct. 24, 2021

Damien Harris with two rushing touchdowns

J.J. Taylor with two rushing touchdowns

### Patriots vs. Jets on Oct. 29, 1978

Horace Ivory with two rushing touchdowns James McAlister with two rushing touchdowns

### 20 AND 20

The Patriots scored 20 rushing touchdowns in back-to-back seasons for the first time in team history with 20 in 2020 and 24 in 2021. The 24 rushing touchdowns were second in 2021 to the 25 by Philadelphia.

### MOST RUSHING TDS IN A SEASON IN TEAM HISTORY

Season	Rush TDs
1978	30
2012	25
2021	24
1976	24
1981	23
2008	21
1974	21
2020	20
2006	20

### **PENALTY-FREE FOOTBALL**

The Patriots committed an NFL-low 62 penalties in 2020, tied for sixth-fewest in a 16-game season.

#### **FEWEST PENALTIES IN A 16-GAME SEASON**

Season	Team	Penalties
2012	Atlanta Falcons	55
2008	New England Patriots	57
2010	Atlanta Falcons	58
2007	Seattle Seahawks	59
1992	New Orleans Saints	60
2020	New England Patriots	62
2001	New York Jets	62
1991	Miami Dolphins	62

### **400-POINT SEASONS**

The Patriots set an NFL record with 13 straight seasons of at least 400 total points (2007-19). The Chargers previously held the record by scoring at least 400 points in eight consecutive seasons from 2004-11.

### PROTECTING THE BALL

Since 2008, the Patriots are second to Green Bay with 93 regular season games without turning the ball over. The Patriots are 80-13 in those games.

### ZERO TURNOVER GAMES (SINCE 2008)

Green Bay	94
New England	93
Kansas City	78
Seattle	73
San Francisco	70
Indianapolis	68

### **BALL SECURITY PAYS OFF**

Since 2001, the Patriots are an NFL-best 157-33 when not throwing an interception.

### **ZERO INT GAMES**

Team	<b>Games with No Ints</b>	W-L-T	Win Pct.
New England	190	157-33-0.	826
Green Bay	178	143-33-2 .	809
Kansas City	173	121-52-0	699
Seattle	170	120-49-1	709
Jacksonville	164	91-73-0	555

### **RUSH TO VICTORY**

Since 2000, New England is 58-7 in the regular season when a Patriot reaches 100 yards rushing. The only losses during the Bill Belichick era came in loss at Miami (12/20/04) when Corey Dillon rushed for 121 yards, at Kansas City (10/05/20) when Damien Harris had 100 yards rushing at Buffalo (11/01/20) when Harris had 102 yards rushing, when Harris had 100 yards, vs. Dallas (10/17/21) when Harris had 101 yards, vs. Buffalo (12/26/21) when Harris had 103 yards and at Las Vegas (12/18/22) when RB Rhamondre Stevenson had 172 yards.

### **DEFENSE**

### **FORCING THE ISSUE**

The Patriots lead the NFL with a plus-242 turnover margin since 1994.

#### **NFL TURNOVER MARGIN SINCE 1994**

New England	+242
Kansas City	+160
Green Bay	+134

### **LIMITING OFFENSES**

The 2021 New England Patriots finished 2nd in the NFL for fewest points allowed with 17.8 points allowed per game. The Patriots have finished in the top 10 in fewest points allowed in each of the last 10 seasons, which is the longest current streak. The last team to do that in 10 consecutive seasons was Tampa Bay (10 straight from 1996 to 2005).

### **GETTING DEFENSIVE**

The 2021 Patriots finished second in the NFL, allowing 17.8 points per game. Since 2001, the Patriots have recorded 14 seasons of 20.0 points allowed or fewer, tied with Baltimore for the most in the NFL. The Patriots are currently tied for 5th in the NFL, allowing 19.5 points per game.

### SEASONS ALLOWING 20 POINTS PER GAME OR FEWER SINCE 2001

Team	Seasons	Years
New England	14	2001, 03-04, 06-10, 14-17, 19, 21
Baltimore	14	2001, 03-06, 08-11, 14, 17-20
Pittsburgh	13	2001, 04-08, 10-12, 15, 17, 20
Denver	9	2003-06, 12, 15-16, 19, 21
Miami	8	2001-03, 05-06, 08, 11-12
Chicago	8	2001, 2005-06, 10, 12, 17-19
Seattle	8	2005, 07, 11-16
Jacksonville	8	2001-02, 04-07, 17-18

### **SPECIAL TEAMS**

### **BLOCKED KICKS SINCE 2014**

The Patriots and Philadelphia are tied for the NFL lead with 21 blocked kicks since 2014.

New England	21 (9 FGs, 3 XPs & 9 Punts)
Philadelphia	21
Denver	20
Miami	19



### **REGULAR SEASON HOME RECORD SINCE 2002**

Team	W	L	<b>T</b>	Pct.
New England	134	35	0	.793
Green Bay	121	45	2	.726
Baltimore	121	48	0	.716
Pittshurah	118	48	2	708

### **HOME PLAYOFF RECORD SINCE 2002**

Team	W	L	Pct.
Seattle	10	2	.833
San Francisco	5	1	.833
New England	19	4	.826
Indianapolis	8	3	.727
New Orleans	7	3	.700

### HOME RECORD SINCE 2002 (INCLUDING PLAYOFFS)

Team	W	L	<b>T</b>	Pct.
New England	153	39	0	.797
Green Bay	128	52	2	.709
Baltimore	123	52	0	.703
Pittsburgh	125	53	2	.700
Seattle	123	57	0	.683
Indianapolis	120	59	0	.670

### HOME RECORD AFTER HALLOWEEN SINCE 2002 (INCLUDING PLAYOFFS)

Team	W	L	<b>T</b>	Pct.
New England	89	23	0	.795
Baltimore	75	30	0	.714
Pittsburgh	74	30	2	.707
Indianapolis	72	33	0	.686
Seattle	74	35	0	.679

### **HOME RECORD VS. NFC SINCE 2002**

Team	W	L	T	Pct.
Pittsburgh	33	8	2	.791
Baltimore	33	10	0	.767
Kansas City	32	11	0	.744
New England	31	12	0	.721

### **HOME RECORD VS. DIVISIONAL OPPONENTS SINCE 2002**

Team	W	L	<b>T</b>	Pct.
New England	51	12	0	.810
Indianapolis	47	15	0	.758
Green Bay	45	15	2	.742
Pittsburgh	45	17	0	.726
Seattle	42	20	0	.677

### POINT DIFFERENTIAL AT HOME SINCE 2002 (INCLUDING PLAYOFFS)

Team	Point Differential
New England	1,966
Green Bay	1,347
Baltimore	1,241
Seattle	1,152
Pittsburgh	1,136

### POINTS ALLOWED PER GAME AT HOME SINCE 2002 (INCLUDING PLAYOFFS)

Team	Point Average
Baltimore	17.4
New England	17.7
Pittsburgh	19.2
Seattle	19.2
Green Bay	19.5
Philadelphia	19.8

### POINTS SCORED PER GAME AT HOME SINCE 2002 (INCLUDING PLAYOFFS)

Team	Point Average
New England	28.0
New Orleans	27.5
Green Bay	26.9
Dallas	25.9
Seattle	25.6
Pittsburgh	25.5



### TEAM

2

The Patriots have two Cliff Harris Award winners on the roster with DB Kyle Dugger (2019) and DL Sam Roberts (2021). The award is given to the best defensive player from a small school and is named after Dallas Pro Football Hall of Famer Cliff Harris. The Patriots are the third team to have at least two Cliff Harris Award winners on the same team since the award was first handed out in 2013, joining the 2021 Chicago Bears with DB Marqui Christian (2015) and DB Michael Joseph (2017) and the 2020 New York Jets with DB Marqui Christian (2015), DB Corey Ballentine (2018) and DB Pierre Desir (2013).

2

The Patriots played two opponents in 2022 whose head coaches were drafted by New England - Kliff Kingsbury (6th round pick in 2002) at Arizona on Dec. 12 and Kevin O'Connell (3rd round pick in 2008) at Minnesota on Nov. 24. The last team to face two drafted players as a head coach was Chicago in 2014 (Jim Harbaugh and Ron Rivera).

2

The Patriots had two players with three sacks in the win vs. Indianapolis (11/6/22 - (Matthew Judon and Josh Uche). It is the second time in team history that has happened. Andre Tippett and Don Blackmon each had three sacks vs. Green Bay on Sept. 8, 1985.

3

RB Kevin Harris, RB Pierre Strong Jr. and LB Raekwon McMlllan all scored their first NFL touchdowns at Arizona on Dec. 12. Arizona also had three players score their first NFL touchdowns in a game in 2022 on Oct. 20 vs. New Orleans.

Δ

The Patriots have three sets of twins on the team with Kyle Dugger (Kaelyn), Davon Godchaux (Devin), Tae Hayes (Trey) and Devin McCourty (Jason). Jason played 13 years in the NFL, including two with the Patriots.

4

DB Marcus Jones scored on a 48-yard TD pass from QB Mac Jones vs. Buffalo on Dec. 1, 2022. He joins LB Mike Vrabel, LB Elandon Roberts and LB/DE John Tanner as the only New England defensive players to catch touchdowns.

6

The Patriots played on Thanksgiving for the sixth time in team history when they traveled to play at Minnesota on Nov. 24.

10

The Patriots have finished in the top 10 in fewest points allowed in each of the last 10 seasons, which is the longest current streak in the NFL. The last team to do that in 10 consecutive seasons was Tampa Bay (10 straight from 1996 to 2005).

19

The Patriots have had a rookie free agent make the team for 19 straight seasons with DL DaMarcus Mitchell and DB Brenden Schooler making the initial 53-man roster in 2022.

19

The Patriots went 19 straight seasons (2001-19) without being swept in a series by a division opponent, the longest such streak since the 1970 NFL merger.

70

Mac Jones became the first NFL quarterback to start his career with two straight 70-plus completion percentage games (74.4) and (73.3).

108-3

The Patriots are 108-3 all-time at Gillette Stadium in the regular season when leading at halftime.

2.540

The Patriots have 2,540 total touchdowns since 1960, the fourthmost in the NFL since 1960, behind the L.A. Chargers (2,547), Green Bay (2,554) and Dallas (2,595).

### **ROBERT KRAFT**

6

The number of Super Bowl championships the Patriots have won since Robert Kraft purchased the team in 1994, twice as many as any other team. In the 56-year history of the Super Bowl, no franchise has won more than six.

10

The number of conference championships the Patriots have won since Robert Kraft purchased the team in 1994, the NFL record for most conference championships as an owner.

19

The number of division championships won by the Patriots since Kraft purchased the team in 1994.

22

The number of playoff berths earned by the Patriots in the 28 seasons since Robert Kraft purchased the team.

49

The number of playoff games the Patriots have appeared in since 1994, the most in the NFL. Green Bay is second with 41.

349

The number of games the Patriots have won, including playoffs, since Robert Kraft purchased the franchise in 1994. Prior to Kraft's ownership, the team had won 225 total games in its entire 34-year history from 1960-93.

### **BILL BELICHICK**

2

Bill Belichick's 329 wins (regular season and playoffs combined) are second among all-time NFL head coaches, just 19 wins behind Don Shula (347).

4

Belichick is the first head coach to lead his team to four 500-point seasons (2007, 10-12).

6

Belichick has won six Super Bowls as a head coach, the most Super Bowl wins by a head coach in NFL history.

7

The number of 13-win seasons by Bill Belichick, the most among all NFL coaches.

9

Belichick has the most conference championships by a head coach with nine.

12

Super Bowl LIII was Belichick's 12th Super Bowl overall, including nine as a head coach and three as an assistant coach.

19

Bill Belichick led the Patriots to 19-straight seasons with a winning record (2001-19), second all-time behind Tom Landry, whose Dallas Cowboys accomplished the feat 20 straight seasons from 1966-85.

31


Bill Belichick has the most postseason victories by an NFL coach with 31. Tom Landry is second with 20 postseason wins.

50

Bill Belichick has won at least one game in 50 different stadiums, including the postseason. The only two current stadiums where he hasn't recorded a win are Allegiant Stadium and U.S. Bank Stadium. Andy Reid is second wins in 43 different stadiums.



# BILL BELICHICK NEWS 8 NOTES



### **BELICHICK BY THE NUMBERS**

48<sup>TH</sup> COACHING SEASON 48<sup>TH</sup> NFL SEASON
23<sup>RD</sup> SEASON AS PATRIOTS HEAD COACH
28<sup>TH</sup> HEAD COACHING SEASON

### **SUPER BOWL WINS (8):**

'86 | '90 | '01 | '03 | '04 | '14 | '16 | '18

### **CONFERENCE TITLES (12):**

'86 | '90 | '96 | '01 | '03 | '04 | '07 | '11 | '14 | '16 | '17 | '18

### **DIVISION TITLES (24):**

'75 | '78 | '86 | '89 | '90 | '96 | '98 | '01 | '03 | '04 | '05 | '06 | '07 | '09 | '10 | '11 | '12 | '13 | '14 | '15 | '16 | '17 | '18 | '19

CAREER RECORD: **329-164 (.667)**REGULAR SEASON: **298-151 (.664)**POSTSEASON: **31-13 (.705)**PATRIOTS RECORD: **292-119 (.710)** 

Bill Belichick is the only head coach in NFL history to win six Super Bowl titles. He won more games overall (141) during a 10-year stretch (2010-19) than any other coach in NFL history. In 2007, Belichick led the Patriots to the fourth undefeated and untied regular season in NFL history and the first since the NFL established a 16-game schedule in 1978. His 48 consecutive years as an NFL coach are most in NFL history. The only other NFL coaches with at least 40 consecutive NFL coaching seasons are Dick LeBeau (45) and Tom Moore (41).



- Bill Belichick has an NFL-best six Super Bowl championships as a head coach, joining George Halas and Curly Lambeau as the only NFL coaches with six championships since the league began postseason play in 1933.
- Belichick is third all-time with 298 career regular season wins, behind Don Shula (328) and George Halas (318).
- Belichick has 329 total victories (regular season and playoffs combined), second all-time behind Don Shula (347).
- Belichick's 17 division titles are the most by a head coach in NFL history. Andy Reid, Don Shula and Tom Landry are tied for second with 13.
- Belichick owns the NFL record with 17 seasons of 11 wins in the regular season. Andy Reid is second with 14.
- Belichick has the NFL record with 13 seasons with 12 regular season victories. Andy Reid is second with nine.
- Belichick is in his 23rd season as the head coach of the New England Patriots to tie Chuck Noll (23 with Pittsburgh) and Steve Owen (23 with N.Y. Giants) for the fourth-longest tenure with one team as a head coach.

### **BELICHICK POINTS OF INTEREST**

- Belichick is the only head coach in NFL history with seven seasons of 13-plus wins. George Seifert is second with four 13-win seasons.
- Belichick has five 14-win seasons. George Seifert is second with three 14-win seasons.
- Belichick has led his teams to 19 postseason berths as a head coach, tied with Don Shula for the most among NFL head coaches all-time.
   He needs to lead his team to a postseason berth in 2022 to break the tie for the most postseason berths by a head coach in NFL history.
- The 2022 season is Belichick's 48th consecutive NFL season as a coach, the most consecutive coaching seasons in NFL history.
- Belichick is second with 262 regular season wins with the Patriots, behind George Halas (318). He is the fourth coach with at least 250 career regular season wins with one team.
- Belichick has coached teams that have won in 50 different stadiums, the only coach to reach that mark. The only two stadiums where he hasn't recorded a win are Allegiant Stadium in Las Vegas and U.S. Bank Stadium in Minnesota.

### **ACCOMPLISHMENTS**

- Belichick (493 games) coached in his 455th game at the L.A. Chargers (12/06/20), moving past Tom Landry for the third-most games coached, behind the 526 by Don Shula and the 506 by George Halas.
- Belichick has 21 winning seasons, behind George Halas (34) and Don Shula (27) and Curly Lambeau (27).
- Belichick is in his 28th season as a head coach in 2022, the fifth-most seasons as a head coach, behind George Halas (40), Don Shula (33), Curly Lambeau (33) and Tom Landry (29).

### THE SECOND HIGHEST WINNING PCT.

Bill Belichick's 329 career wins as a head coach are the second-most in NFL history and his career winning percentage of .667 is second in NFL history.

### TOP WINNING PERCENTAGE AMONG HEAD COACHES WITH AT LEAST 160 WINS (INCL. POSTSEASON)

Head Coach	Team(s)	Years	W	L	<b>T</b>	Pct.
George Halas	Chicago	1920-29, 33-41,	324	151	31	.682
		46-55, 58-67				
Bill Belichick	CLE/NE	1991-95, 2000-22	329	164	0	.667
Don Shula	BLT/MIA	1963-95	347	173	6	.666
Andy Reid	PHI/KC	1999-22	265	154	1	632

**NOTE:** Winning percentage calculated using current NFL rules, counting a tie as a half-win, half-loss.

### **MOVING ON UP**

Bill Belichick is second with 329 career wins, 18 games behind Don Shula

### MOST WINS BY NFL COACHES (INCL. POSTSEASON)

Team(s)	Years	W	L	T
BLT/MIA	1963-95	347	173	6
CLE/NE	1991-95, 2000-22	329	164	0
Chicago	1920-29, 33-41,	324	151	31
	46-55, 58-67			
Dallas	1960-88	270	178	6
PHI/KC	1999-2022	265	154	1
GB/CHI/WAS	1921-53	229	134	22
	BLT/MIA CLE/NE Chicago Dallas PHI/KC	BLT/MIA 1963-95  CLE/NE 1991-95, 2000-22  Chicago 1920-29, 33-41, 46-55, 58-67  Dallas 1960-88  PHI/KC 1999-2022	BLT/MIA 1963-95 347  CLE/NE 1991-95, 2000-22 329  Chicago 1920-29, 33-41, 324  46-55, 58-67  Dallas 1960-88 270  PHI/KC 1999-2022 265	BLT/MIA       1963-95       347       173         CLE/NE       1991-95, 2000-22       329       164         Chicago       1920-29, 33-41, 46-55, 58-67       324       151         Dallas       1960-88       270       178         PHI/KC       1999-2022       265       154

### **SUPER SUCCESS**

Bill Belichick has won six Super Bowls, the most by a head coach.

### MOST SUPER BOWL VICTORIES

Head Coach	Team	Titles	Seasons
Bill Belichick	New England	6	2001, 03-04, 14, 16, 18
Chuck Noll	Pittsburgh	4	1974-75, 78-79
Joe Gibbs	Washington	3	1982, 87, 91
Bill Walsh	San Francisco	3	1981, 84, 88
Joe Gibbs	Washington	3	1982, 87, 91

**NOTE:** Sorted by most recent championship. Super Bowls have determined the NFL champion since 1966.

### **ELITE COMPANY**

Bill Belichick joined George Halas and Curly Lambeau as the only coaches with six NFL championships.

### HEAD COACHES WITH FOUR OR MORE NFL TITLES

Coach	NFL Titles	Championship Teams
Bill Belichick	6	New England (SB XXXVI, XXXVIII,
		XXXIX, XLIX, LI and LIII)
George Halas	6	Chicago (1921, 33, 40, 41, 46 & 63)
Curly Lambeau	6	Green Bay (1929, 30, 31, 36, 39 & 44)
Vince Lombardi	5	Green Bay (1961, 62, 65, SB I & II)
Chuck Noll	4	Pittsburgh (SB IX, X, XII, XIV)

### **12 SUPER BOWL APPEARANCES**

Super Bowl LIII was Bill Belichick's 12th career Super Bowl appearance, the most appearances by a coach who eventually became a head coach.

### MOST SUPER BOWL APPEARANCES AS A HEAD COACH (INCLUDING YEARS AS AN ASSISTANT)

Bill Belichick	12 (nine as a head coach)
Dan Reeves	7 (four as a head coach)
Don Shula	6 (six as head coach)
Tom Landry	5 (five as a head coach)
Chuck Noll	5 (four as a head coach)
Marv Levy	5 (four as a head coach)
Andy Reid	5 (three as a head coach)

### NINE CONFERENCE TITLES ARE THE MOST IN SUPER BOWL ERA

The 2018 AFC Championship was Bill Belichick's ninth conference championship, the most in NFL history during the Super Bowl era (since 1966).

### MOST CONFERENCE CHAMPIONSHIPS BY A HEAD COACH IN SUPER BOWL ERA

HEAD COACH	TEAM	#	SEASONS	SUPER BOWL APPEARANCES
Bill Belichick	New England	9	2001, 2003, 2004, 2007, 2011, 2014, 2016, 2017, 2018	XXXVI, XXXVIII, XXXIX, XLII, XLVI, XLIX, LI, LII, LIII
Don Shula	Baltimore/Miami	6	1968, 1971, 1972, 1973, 1982, 1984	III, VI, VII, VIII, XVII, XIX
Tom Landry	Dallas	5	1970, 1971, 1975, 1977, 1978	V, VI, X, XII, XIII
Joe Gibbs	Washington	4	1982, 1983, 1987, 1991	XVII, XVIII, XXII, XXVI
Bud Grant	Minnesota	4	1969, 1973, 1974, 1976	IV, VII, IX, XI
Marv Levy	Buffalo	4	1990, 1991, 1992, 1993	XXV, XXVI, XXVII, XXVIII
Chuck Noll	Pittsburgh	4	1974, 1975, 1978, 1979	IX, X, XIII, XIV
Dan Reeves	Denver/Atlanta	4	1986, 1987, 1989, 1998	XXI, XXII, XXIV, XXIII

#### POSTSEASON COACHING MARK

Bill Belichick coached in his NFL-record 37th postseason game in the 2017 AFC Divisional Playoff against Tennessee, moving past Tom Landry and Don Shula for the most in NFL history. He has now coached in 44 postseason games.

### MOST POSTSEASON GAMES AS A HEAD COACH

Head Coach	Team(s)	Games
Bill Belichick	Cleveland/New England	44
Tom Landry	Dallas	36
Don Shula	Baltimore/Miami	36
Andy Reid	Philadelphia/Kansas City	35
Chuck Noll	Pittsburgh	24
Mike Holmgren	Green Bay/Seattle	24
Joe Gibbs	Washington	24

### 13 CONFERENCE CHAMPIONSHIP GAME APPEARANCES

Coach Belichick reached his 13th conference championship game as a head coach in 2018, extending his record for the most since the 1970 merger.

### MOST CONFERENCE CHAMPIONSHIP GAMES AS A HEAD COACH

Head Coach	<b>Conference Championship Games</b>
Bill Belichick	13
Tom Landry	10
Andy Reid	9
Don Shula	7
Chuck Noll	7
John Madden	6
Bill Cowher	6

### **MOST POSTSEASON WINS**

Coach Belichick earned his NFL-record 21st postseason victory after the Patriots defeated the Indianapolis Colts in the 2014 AFC Championship Game. He now has 31 career postseason victories.

### MOST PLAYOFF WINS BY AN NFL HEAD COACH

Coach	Team(s)	Wins
Bill Belichick	CLE/NE	31
Tom Landry	Dallas	20
Andy Reid	KC/PHI	19
Don Shula	BLT/MIA	19
Joe Gibbs	Washington	17
Chuck Noll	Pittsburgh	16

## BEST NFL POSTSEASON WIN PERCENTAGE (MINIMUM 10 GAMES)

Head Coach Team		W	L	PCT.
Vince Lombardi	GB/WAS	9	1	.900
Tom Flores	Oakland	8	3	.727
Bill Walsh	San Francisco	10	4	.714
Joe Gibbs	Washington	17	7	.708
Bill Belichick	CLE/NE	31	13	.705
Sean McVay	L.A. Rams	7	3	.700
Jimmy Johnson	DAL/MIA	9	4	.6

### **DIVISION TITLES RECORD**

Coach Belichick 17 division titles are the most by a head coach in NFL history. Andy Reid, Don Shula and Tom Landry are second with 13 titles.

#### **POSTSEASON BERTHS**

Bill Belichick has led his teams to 19 postseason berths, tied for first all-time among NFL head coaches.

### NFL HEAD COACHES WITH THE MOST POSTSEASON BERTHS

<b>Head Coach</b>	Postseason Appearances
Bill Belichick	19
Don Shula	19
Tom Landry	18
Andy Reid	18

#### **MOST CONSECUTIVE DIVISION TITLES**

Coach Belichick is the first NFL coach to lead his team to 11 consecutive division titles, after claiming the AFC East crown in 2019. Andy Reid (2016-22) has led his team to seven straight titles.

### NFL COACHES WITH THE MOST CONSECUTIVE DIVISION TITLES

Head Coach	Team	Consec. Div. Titles
Bill Belichick	New England	11 (2009-19)
Andy Reid	Kansas City	7 (2016-22)
Paul Brown	Cleveland	6 (1950-55)
Tom Landry	Dallas	6 (1966-71)
Bud Grant	Minnesota	6 (1973-78)
Chuck Noll	Pittsburgh	6 (1974-79)

#### **CAREER MILESTONE**

Coach Belichick is the third NFL head coach to reach 290 career regular season victories. His 298 regular season wins are third-most all-time.

### MOST REGULAR SEASON WINS, NFL HEAD COACHES

Head Coach	Team(s)	W	L	<b>T</b>
Don Shula	BLT/MIA	328	156	6
George Halas	Chicago	318	148	31
Bill Belichick	CLE/NE	298	151	0
Tom Landry	Dallas	250	162	6
Andy Reid	PHI/KC	246	138	1
Curly Lambeau	GB/CHI/WAS	226	132	22

### **CLIMBING THE WINS LADDER**

Belichick has 262 career regular season wins with the Patriots, the second-most regular season wins with one team among head coaches.

## NFL HEAD COACHES WITH THE MOST REGULAR SEASON WINS WITH ONE TEAM

Coach	Team	W	L	<b>T</b>
George Halas	Chicago	318	148	31
Bill Belichick	New England	262	107	0
Don Shula	Miami	257	133	2
Tom Landry	Dallas	250	162	6
Curly Lambeau	Green Bay	209	104	21

### 3X COACH OF THE YEAR

The Associated Press named Bill Belichick the NFL's Coach of the Year in 2003, 2007 and 2010. He joined Don Shula (four-time winner) and Chuck Knox as the only three-time winners.



### PATRIOTS RENAISSANCE

Once head coach Bill Belichick implemented his coaching design on the Patriots, his approach has given him the best record of any NFL head coach since 2001 (including the postseason).

### NFL COACHES RECORDS SINCE 2001 (MINIMUM 70 GAMES)

Coach	Team(s)	W	L	T	Pct.
Bill Belichick	New England	287	108	0	.727
Tony Dungy	TB/IND	101	41	0	.711
Matt LaFleur	Green Bay	49	21	0	.700
Jim Harbaugh	San Francisco	49	22	1	.688
Bill Cowher	Pittsburah	70	35	1	.665

#### ABOVE THE CENTURY MARK

Bill Belichick has an overall record of 329-164, 165 games above the .500 mark. Belichick, Don Shula, George Halas and Andy Reid are the only coaches with 100 more wins than losses.

### **COACHES WITH 100 OR MORE WINS THAN LOSSES**

<b>Head Coach</b>	Team(s)	W	L	T	Wins above .500
Don Shula	BLT/MIA	347	173	6	174
George Halas	Chicago	324	151	31	173
Bill Belichick	CLE/NE	329	163	0	165
Andy Reid	PHI/KC	265	154	1	111

#### **500+ FOR 3 STRAIGHT YEARS**

Coach Belichick became the first head coach in NFL history to lead his team to three straight 500-point seasons (2010-12) and four overall (2007-589, 2010-518, 2011-513 and 2012-557). St. Louis was the only other team to have done it three times (1999-526, 2000-540, 2001-503).

### **BILL BELICHICK'S 500-POINT SEASONS**

Season	Points Scored
2007	589
2010	518
2011	513
2012	557

### TWO DECADES WITH THE PATRIOTS

The 2022 season is Bill Belichick's 23rd year as head coach of the New England Patriots. He is one of seven to coach one team for at least 20 years.

### 20 YEAR HEAD COACHES WITH ONE TEAM

Head Coach	Years with Team
George Halas	40 with Chicago
Curly Lambeau	29 with Green Bay
Tom Landry	29 with Dallas
Don Shula	26 with Miami
Bill Belichick	23 with New England
Chuck Noll	23 with Pittsburgh
Steve Owen	23 with N.Y. Giants

### BELICHICK HAS 21 WINNING SEASON AS A HEAD COACH

Bill Belichick secured his 21st winning season as a head coach in 2021, including his 20th winning season as the head coach of the Patriots.

### **WINNING SEASONS AS A HEAD COACH**

Head coach	Winning Seasons
George Halas	34
Don Shula	27
Curly Lambeau	27
Bill Belichick	21
Tom Landry	20

#### **BETTER THAN AVERAGE**

Coach Belichick led the Patriots to 19 straight seasons with a winning record (2001-19), second all-time behind Tom Landry, whose Dallas Cowboys accomplished the feat 20 straight seasons.

### MOST CONSECUTIVE SEASONS WITH A WINNING RECORD

Head Coach	Team	Years
Tom Landry	. Dallas	20 – 1966-85
Bill Belichick	New England	19 – 2001-19
Curly Lambeau	Green Bay	14 – 1934-47
Curly Lambeau	Green Bay	12 – 1921-32
Andy Reid	. Kansas City	10 - 2013-22
George Halas	Chicago	10 – 1933-42
John Madden	Oakland	10 – 1969-78

### **DOUBLE-DIGIT WINS**

Coach Belichick led New England to 17 consecutive seasons with at least 10 wins, an NFL record.

### **MOST CONSECUTIVE 10-WIN SEASONS**

Team	Years	Consec. Seasons w/10+ Wins
New England	.2003-19	17
		16
Indianapolis	2002-10	9
Kansas City	2015-22	8
Dallas	1975-81	7

### **DIVISIONAL SUCCESS**

### HIGHEST WIN PCT. VS. DIVISION OPPONENTS (SINCE 1970 - MINIMUM 60 GAMES)

Head Coach	Team(s)	W	L	T	Win Pct.
George Allen	LAR/WAS	42	18	2	.700
Bud Grant	Minnesota	69	31	1	.688
Tom Landry	Dallas	101	46	0	.687
Mike Tomlin	Pittsburgh	63	29	1	.682
Bill Belichick	CLE/NE	117	56	0	.676

### **MOST WINS VS. DIVISION OPPONENTS SINCE 1970**

Head Coach	Team(s)	Wins vs. Div. Opponents
Don Shula	Miami	132
Bill Belichick	CLE/NE	117
Tom Landry	Dallas	101
Dan Reeves	DEN/NYG/	ATL95
Marty Schottenheimer	CLE/KC/SE	)/WAS95

### BELICHICK COACHES IN 400TH GAME OVERALL AS HEAD COACH OF THE PATRIOTS

Belichick is the fourth NFL head coach to reach 400 games coached with one team, joining George Halas (506 with Chicago), Tom Landry (454 with Dallas) and Don Shula (422 with Miami).

### MOST GAMES COACHING WITH ONE TEAM (INCLUDING POSTSEASON)

(			
Coach	Total Games	Team_	
George Halas	506	Chicago	
Tom Landry	454	Dallas	
Don Shula	422	Miami	
Bill Belichick	411	New England	





#### A DEEP THREAT

 WR Nelson Agholor finished second in the NFL in 2020 by averaging a career-high 18.7 yards per reception.

### 2020 NFL YARDS PER RECEPTION LEADERS (MINIMUM 30 RECEPTIONS)

Player	Team	Rec.	Yds.	Avg.
1. M. Valdes-Scantling	Green Bay	33	690	20.9
2. Nelson Agholor	Las Vegas	48	896	18.7
3. DJ Moore	Carolina	66	1,193	18.1
4. Gabriel Davis	Buffalo	35	599	17.1
5. Breshad Perriman	N.Y. Jets	30	505	16.8



### WR KENDRICK BOURNE COMPLETES FIRST NFL PASS FOR A TOUCHDOWN

 WR Kendrick Bourne completed his first NFL pass attempt for a 25yard touchdown pass to WR Nelson Agholor in the first quarter vs. New York Jets on Oct. 24, 2021, giving him a perfect passer rating of 158.3.

### **BOURNE 10-YARD RUNS**

 Prior to the 2021 season, Bourne never had a rushing attempt in his NFL career. He had six 10-yard runs in 2021, including a 16-yard run on his first ever rushing attempt at the New York Jets on Sept. 19. He had three 10-yard runs vs. Cleveland on Nov. 14, 2021 with a 15-yard run in the first quarter, an 11-yard run in the second quarter and a 17yard run in the third quarter.

### **BOURNE FINISHES WITH 43 YARDS RUSHING**

 Bourne finished the game against Cleveland (11/14/21) with 43 yards rushing on three carries. His 43 yards rushing are the fifth-best rushing total by a Patriots wide receiver in a game.

### MOST RUSHING YARDS BY A PATRIOTS WIDE RECEIVER IN A GAME

Date	Player	Yards	Opp.
12/23/2018	Cordarrelle Patterson	66	Buffalo
11/04/2018	Cordarrelle Patterson	61	Green Bay
10/03/1976	Darryl Stingley	48	vs. Oakland
11/18/2012	Julian Edelman	47	vs. Indianapolis
11/14/2021	Kendrick Bourne	43	vs. Cleveland
10/29/2019	Cordarrelle Patterson	38	vs. Buffalo

### **BOURNE HAD SECOND CAREER TWO-TD GAME**

Bourne scored on a 4-yard touchdown pass in the first quarter and a 41-yard touchdown pass in the third quarter vs. Tennessee (11/28/21). It was his second career two-touchdown game. He had two touchdowns at New Orleans on Dec. 8, 2019 when he played for San Francisco.

### BOURNE TIES HIS CAREER HIGH FOR RECEIVING TOUCH-DOWNS IN A SEASON

 Bourne increased his 2021 totals to five receiving touchdowns with his two against Tennessee (11/28/21) to match his career high. He had five receiving touchdowns in 2019 with San Francisco.

### BOURNE SETS SINGLE-SEASON HIGH IN RECEPTIONS AND YARDS

Bourne set a single-season high with 800 receiving yards and 55 receptions in 2021. His previous high was 667 yards on 47 receptions in 2020 with San Francisco.

#### **BOURNE HAD CAREER-HIGH IN RECEIVING YARDS**

 Bourne registered his first career 100-yard game vs. Cincinnati on Dec. 24, 2022 with 6 receptions for 100 yards.



### **BACK TO NEW ENGLAND**

When the Patriots acquired OL Trent Brown in 2021 via trade for the second time, he became the fourth NFL player since 1980 to be traded to the same team multiple times.

### PLAYERS TRADED MULTIPLE TIMES TO SAME TEAM (SINCE 1980)

Player	Team	Trade #1	Trade #2
Walter White	Arizona	1980	1980
Mark Hermann	Indianapolis	1983	1988
Jerome Harrison	Philadelphia	2010	2011
Trent Brown	New England	2018	2021



### WHAT TO LOOK FOR

- RB Damien Harris has 2,047 career rushing yards and needs 807 rushing yards to move into the all-time Top-10 in team history.
- Harris has eight career 100-yard rushing games and needs two more to become the fifth New England running back to reach at least 10 career 100-yard rushing games, joining Jim Nance (17), Curtis Martin (14), Corey Dillon (11) and Sam Cunningham (11).



#### **2022 ACCOMPLISHMENTS**

 Harris scored his 20th rushing touchdown at Green Bay (10/2/22) and became the 14th Patriots player to reach 20 career rushing touchdowns and needs three more to move into the Top-10 in team history.

### **BACK-TO-BACK RUSHING AVERAGE**

 Harris averaged 5.04 yards per carry in 2020 and 4.6 yards per carry in 2021 for a two-year total of 4.8 yards per carry. That total matches Craig James' mark of 4.8 from 1984-1985 for the best backto-back average in team history.

### **BETTER THAN AVERAGE**

Harris averaged 5.04-yards per carry (137 rushing attempts for 691 yards) in 2020. Four other Patriots have finished with at least a 5.0-yard average (minimum 100 attempts) in a single season. Harris finished 2020 with the fourth-highest single-season rushing average in team history.

### HIGHEST RUSH AVERAGE IN A SEASON/PATRIOTS HISTORY (MINIMUM 100 ATTEMPTS)

<u>Player</u>	Season	<u>Attempts</u>	Yards	<u>Average</u>
Don Calhoun	1976	129	721	5.59
Mosi Tatupu	1983	106	578	5.45
LeGarrette Blount	2013	153	772	5.05
Damien Harris	2020	137	691	5.04
Carl Garrett	1969	137	691	5.04

### HARRIS SETS CAREER HIGH

 Harris had 929 yards rushing with 15 TDs in 2021, moving past the 641 yards and 5 TDs he had in 2020. He tied for second in the NFL with the 15 touchdowns in 2021.

### HARRIS SCORES ON A CAREER-LONG TOUCHDOWN RUN

Harris scored on a career-long 64-yard touchdown run in the first quarter
at Buffalo (12/6/21). Harris's previous long was a 41-yard run on Oct. 5,
2020 at Kansas City. It is the longest run and longest touchdown run
by the Patriots in the regular season since a 70-yard touchdown run by
Curtis Martin on Sept. 21, 1997 vs. Chicago. LeGarrette Blount had a 73yard touchdown run vs. Indianapolis on Jan. 11, 2014 in an AFC Divisional
Playoff Game.

### FOURTH-HIGHEST RUSHING AVERAGE IN A SINGLE GAME

Harris finished with 111 yards on 10 carries for an 11.1-yard average at Buffalo (12/6/21). Harris' 11.1 average is the fourth-highest among all Patriots running backs in a single game with at least 10 rushing attempts.

### HARRIS REACHES DOUBLE-DIGIT RUSHING TOUCHDOWNS

Harris had 15 rushing touchdowns in 2021 to become the 12th New England player to reach double-digit rushing touchdowns in a season. He joined LeGarrette Blount, Curtis Martin, Corey Dillon, BenJarvus Green-Ellis, Steve Grogan, Cam Newton, Stevan Ridley, Antowain Smith, Horace Ivory, Jim Nance and Tony Collins. It was the first time a Patriots running back reached double-digit rushing touchdowns since LaGarrette Blount with 18 in 2016.

### MOST RUSHING TDS/SEASON IN PATRIOTS HISTORY

TDs	Player, Year
18	LeGarrette Blount , 2016
15 .	Damien Harris, 2021
14	Curtis Martin, 1996
14	Curtis Martin 1995

### **MOST RUSHING TDS IN 2021**

Player	Tds
Jonathan Taylor	18
Damien Harris	15
James Conner	15



#### HENRY SCORES TWO LONGEST TD PASSES OF HIS CAREER

TE Hunter Henry scored on a 31-yard touchdown pass from QB Bailey Zappe in the third quarter at Cleveland on Oct. 16, 2022 and had a 37-yard touchdown from Mac Jones at Minnesota in the third quarter on Nov. 24, 2022, his longest touchdown receptions of his career. His previous best was a 30-yard touchdown pass at Jackson-ville on Dec. 8, 2019 when he played for the Chargers. In 2021.

#### SINGLE-SEASON CAREER HIGH IN TDS

 Henry set a single season career-high mark with 9 receiving touchdowns in 2021. He tied for the NFL lead among tight ends.

### MOST RECEIVING TOUCHDOWNS BY TIGHT ENDS IN 2021

<u>Player</u>	Team	Receiving TDs
Hunter Henry	New England	9
Mark Andrews	Baltimore	9
Travis Kelce	Kansas City	9
Dawson Knox	Buffalo	9



### **WHAT TO LOOK FOR IN 2022**

 QB Mac Jones has the highest completion percentage in team history at 66.5. The best completion percentage in a player's first two NFL seasons is Joe Burrow with a 68.2 completion percentage.

### **2022 ACCOMPLISHMENTS**

Jones moved into 7th place on the Patriots all-time passing list in Week 3 vs. Baltimore (9/25) and now has 6,554 career passing yards. Jim Plunkett is in 6th place on the list with 9,932 passing yards.

### JONES SETS CAREER-HIGH WITH 382 YARDS PASSING

 Jones set a career-high with 382 yards passing at Minnesota on Nov. 24, 2022 for his second 300-yard game of the 2022 season. Jones previous best was 321 yards vs. Baltimore on Sept. 25, 2022. Jones finished 28-of-39 (.718) for 382 yards with two touchdowns for a passer rating of 119.8 against the Vikings.



### JONES HAD TWO TOUCHDOWNS OF 30 YARDS OR MORE

Jones had two touchdown passes of more than 30 yards vs. Minnesota (11/24/22), completing a 34-yard touchdown pass to WR Nelson Agholor and a 37-yard touchdown pass to TE Hunter Henry. Overall he had four passes of 30 or more yards against Minnesota, the most he has had in one game, besting the three he had vs. Baltimore on Sept. 25, 2022 and at Miami on Jan. 9, 2022.

#### **CAREER-HIGH WITH .851 COMPLETION PERCENTAGE**

Jones set a career-high with a .851 completion percentage after completing 23-of-27 passes for 246 yards vs. the New York Jets (11/20/22).
 It is fourth highest in team history. Jones' previous best was .846 at Atlanta (23-of-26) on Nov. 18, 2021.

# HIGHEST COMPLETION PERCENTAGE IN A GAME/PATRIOTS HISTORY (MINIMUM 20 ATTEMPTS)

.885	Tom Brady vs. Jacksonville, Dec. 27, 2009 (26-23)
.857	Tom Brady vs. Chicago, Oct. 26, 2014 (35-30)
.853	Tom Brady vs. Tennessee, Oct. 18, 2009 (34-29)
.851	Mac Jones vs. N.Y. Jets, Nov. 20, 2022 (27-23)
.846	Mac Jones at Atlanta, Nov. 18, 2021 (26-22)

#### 12TH ROOKIE QB TO LEAD TEAM TO WINNING RECORD

 Jones is the 12th rookie quarterback to lead his team to a winning record and the eighth to lead his team to 10 or more wins during his rookie season.

### **MOST WINS BY A ROOKIE QUARTERBACK (SINCE 1970)**

PLAYER	YEAR	WINS
Dak Prescott	2016	13
Ben Roethlisberger	2004	13
Andrew Luck	2012	11
Russell Wilson	2012	11
Matt Ryan	2008	11
Joe Flacco	2008	11
Mac Jones	2021	10
Kyle Orton	2005	10
Robert Griffin III	2012	9
Andy Dalton	2011	9
Chris Chandler	1988	9
Joe Ferguson	1973	9

### JONES HAS MOST WINS BY A PATRIOTS ROOKIE OB

 Jones' 10 wins are the most in a season by a Patriots rookie quarterback, surpassing the six wins by Jim Plunkett in 1971 and the five by Drew Bledsoe in 1993. Jones notched 10 wins while the rest of the 2021 rookie quarterback class won a combined 10 games.

### JONES LED ROOKIE QBS IN PASSING YARDS

 Jones led all rookie quarterbacks with 3,801 passing yards in 2021, the fifth-highest total by a rookie quarterback

### MOST PASSING YARDS BY ROOKIE QUARTERBACKS IN 2021

<u>Player</u>	Passing Yards
Mac Jones	3,801
Trevor Lawrence	3,641
Davis Mills	2,664

### MOST PASSING YARDS IN A SEASON BY A ROOKIE QB

Passing Yds	Player - Team	Year
4,374	Andrew Luck – Indianapolis	2012
4,336	Justin Herbert – LA Chargers	2020
4,051	Cam Newton – Carolina	2011
4,042	Jameis Winston – Tampa Bay	2015
3,801	Mac Jones – New England	2021
3,782	Carson Wentz – Philadelphia	2016
3,739	Peyton Manning – Indianapolis	1998
3,725	Baker Mayfield – Cleveland	2018
3,722	Kyler Murray – Arizona	2019
3,667	Dak Prescott – Dallas	2016
3,641	Trevor Lawrence - Jacksonville	2021

#### **JONES FINISHED SEASON WITH 22 TOUCHDOWNS**

 Jones finished with 22 touchdowns in 2021, the eighth-highest ever for a rookie quarterback.

### MOST TOUCHDOWNS BY ROOKIE QUARTERBACKS IN 2021

Player	TDs
Mac Jones	
Davis Mills	16
Trevor Lawrence	12

### MOST PASSING TOUCHDOWNS BY A ROOKIE QB

Player (Team)	Tds	Year
Justin Herbert (Chargers)	31	2020
Baker Mayfield (Browns)	27	2018
Peyton Manning (Colts)	26	1988
Russell Wilson (Seahawks)	26	2012
Daniel Jones (Giants)	24	2019
Dak Prescott (Cowboys)	23	2016
Andrew Luck (Colts)	23	2012
Mac Jones (Patriots)	22	2021
Jameis Winston (Buccaneers)	22	2015

### PASS COMPLETIONS AMONG ROOKIE QUARTERBACK

Jones completed 352 passes in 2021, the fifth-best for a rookie quarterback.

### MOST COMPLETIONS IN A SEASON BY A ROOKIE QUARTERBACK

Player	Completions
Justin Herbert (Chargers in 2020)	396
Carson Wentz (Eagles in 2016)	379
Trevor Lawrence (Jaguars in 2021)	359
Sam Bradford (Rams in 2010)	354
Mac Jones (Patriots in 2021)	352
Kyler Murray (Cardinals in 2019)	349
Derek Carr (Raiders in 2014)	348

### SECOND BEST COMPLETION PERCENTAGE FOR A ROOKIE

Jones' completion percentage of 67.6 in 2021 was the second-best for a rookie quarterback. The best completion percentage for a season by a rookie quarterback belongs to Dak Prescott at 67.7 percent in 2016. It was also second best in team history to the Tom Brady (68.7 in 2007).

### HIGHEST PASS COMPLETION PERCENTAGE BY A ROOKIE QB

Comp.	Pct Player, Team, Year
67.7	Dak Prescott, Dallas 2016
67.6	Mac Jones, New England 2021
66.6	Justin Herbert LA Chargers 2020
66.4	Ben Roethlisberger Pittsburgh 2004



#### JONES WINS FIRST SIX ROAD GAMES

 Jones won his first six road games, joining Dak Prescott (6 in 2016) and Ben Roethlisberger (6 in 2004) as the only rookie quarterbacks to win each of their first six road games in league annals.

### JONES IS FOURTH ROOKIE QB TO LEAD HIS TEAM TO A 7-GAME WINNING STREAK OR MORE

 Jones helped lead the Patriots to seven straight wins in 2021. He is the fourth rookie quarterback in the Super Bowl era to lead his team to win at least seven consecutive games.

### **ROOKIE QBS TO WIN 6+ CONSECUTIVE GAMES / SB ERA**

Player	Year	Winning Streak
Ben Roethlisberger (Pittsburgh)	2004	13
Dak Prescott (Dallas)	2016	11
Kyle Orton (Chicago)	2005	8
Mac Jones (New England)	2021	7
Mike Kruczek (Pittsburgh)	1976	6
Vince Young (Tennessee)	2006	6
Robert Griffin III (Washington)	2012	6

#### HIGH COMPLETION PCT.

 Jones made his first NFL start in the season-opener vs. Miami on Sept. 12, 2021 and completed 29-of-39 passes for 281 yards with one touch-down for a completion percentage of 74.4. That is the fourth-highest completion percentage by a rookie in Week 1 since 1970 (min. 10 attempts).

Date	Player	Att.	Comp.	PCT.
09/08/2019	Gardner Minshew (Jacksonville)	25	22	.880
09/13/2015	Marcus Mariota (Tennessee)	15	13	.867
09/10/2018	Sam Darnold (New York Jets)	21	16	.762
09/12/2021	Mac Jones (New England)	39	29	.744
09/05/1993	Rick Mirer (Seattle)	27	20	.741

### FIRST NFL QB WITH 70-PLUS COMPLETION PERCENTAGE IN FIRST TWO GAMES

Jones followed a 74.4 completion percentage in the opener against Miami by completing 73.3 percent of his passes (22-of-30 passes) for 186 yards at the N.Y. Jets (9/19). He is the first quarterback with a 70-plus completion percentage in each of his first two games (min. 10 attempts in each game). He completed over 70 percent of his passes in nine of his first 17 NFL games. He tied Dak Prescott for the most such games by a rookie quarterback in a season.

### 19 CONSECUTIVE PASSES TO TIE TEAM MARK

Jones completed 19 straight passes during a stretch from the second quarter to the fourth quarter vs. Tampa Bay on Oct. 3, tied for the longest streak in team history. Tom Brady had a streak of 19 consecutive completions in Week 1 of the 2015 season vs. Pittsburgh. The streak of 19 consecutive completions is the most by a rookie in at least the last 40 years.

### JONES BECOMES 13TH ROOKIE QUARTERBACK TO REACH 300 COMPLETIONS

 Jones became the 13th rookie quarterback to reach 300 completions in a season and finished with 352 completions

### JONES TIES RECORD FOR MOST COMPLETIONS BY A ROOK-IE IN FIRST FIVE STARTS

Jones tied Joe Burrow (135 completions in 2020) for the most completions by a rookie quarterback in his first five starts in NFL history.

### ROOKIE QUARTERBACKS WITH THE MOST COMPLE-TIONS IN THEIR FIRST FIVE STARTS

Player	Team	Season	Completions
Mac Jones	New England	2021	135
Joe Burrow	Cincinnati	2020	135
Kyler Murray	Arizona	2019	126
Justin Herbert	L.A. Chargers	2020	124

### JONES FINISHES WITH AN 80 PERCENT PASS COMPLETION FOR SECOND STRAIGHT WEEK

Jones completed 22-of-26 passes for an .846 pass completion percentage
at Atlanta (11/18/21). Jones was 19-of-23 for an .826 completion percentage
vs. Cleveland on Nov. 14, 2021. Jones is the first rookie quarterback in NFL
history and the first New England player to ever complete at least 80 percent of his passes in back-to-back games (min. 20 attempts). The NFL record for most 80 percent completion games (min. 20 attempts) in a season
is four by Drew Brees in 2018 and Kirk Cousins in 2019.

#### **3-TOUCHDOWN PERFORMANCE**

Jones had his first career three-touchdown performance against Cleveland on Nov. 14 and also had three touchdowns vs. Jacksonville (01/02). He had seven games in 2021 with at least two touchdowns. The NFL record for most games with at least two touchdown passes by a rookie quarterback is Justin Herbert of the Los Angeles Chargers with 10 games in 2020.

### JONES BECOMES 15TH ROOKIE QUARTERBACK TO REACH 3.000 PASSING YARDS AND 20 TDS

 Jones is the 15th rookie quarterback to reach 3,000 passing yards and 20 touchdown passes and now has 3,801 passing yards with 22 touchdowns.

### OFFENSIVE ROOKIE OF THE MONTH

Jones was named Offensive Rookie of the Month for November by the National Football League. Jones is the first Patriots rookie to receive a rookie of the month honor since DL Chandler Jones in September of the 2012 season. Jones led the Patriots to a perfect record in November, completing 76-of-99 passes for 854 yards and seven touchdown passes. He completed 76.8 percent of his passes and had a quarterback rating of 117.2.



### **WHAT TO LOOK FOR IN 2022**

 WR Jakobi Meyers (232 receptions for 2,725 yards) has the most career receptions and receiving yards by any undrafted Patriots receiver that began his career with the team. His 59 receptions for 729 yards in 2020 were also the most in a single season by a rookie free agent that was originally signed by the team. He surpassed that number with 83 receptions and 866 receiving yards in 2021 for the best statistical receiving season for an undrafted Patriots receiver.

### **2022 ACCOMPLISHMENTS**

 Meyers has scored on four two-point plays in his career to tie Julian Edelman and Gino Cappelletti for the most in team history.

### A SPECIAL BIRTHDAY PERFORMANCE

Meyers set career highs on his 24th birthday (11/09/20) with 12 receptions for 169 yards in a win over the New York Jets. The 12 receptions were the most by a Patriot since Julian Edelman caught 13 passes at Miami on Dec. 15, 2013.



#### **MEYERS MAKES HIS MARK**

 Meyers has the most receptions and receiving yards of any undrafted player who signed with the Patriots as an undrafted free agent.

### MOST RECEPTIONS & YARDS BY AN UNDRAFTED PATRIOT (SINCE 1970)

<u>Player</u>	Seasons	Rec.	Yds	Avg.	<b>TDs</b>
Jakobi Meyers	2019-22	232	2,725	11.7	7
Brandon Bolden	2012-17, 19	56	484	8.6	3
Will Moore	1995-96	46	539	11.7	1
Ray Crittenden	1993-94	44	672	15.3	4
Kenbrell Thompkins	2013-14	38	519	13.7	4

### MOST RECEPTIONS & YARDS BY AN UNDRAFTED PATRIOT (SINGLE SEASON SINCE 1970)

<u>Player</u>	Season	Rec.	Yds	Avg.	<b>TDs</b>
Jakobi Meyers	2021	83	866	10.4	2
Jakobi Meyers	2022	64	771	12.0	5
Jakobi Meyers	2020	59	729	12.4	0
Will Moore	1995	43	502	11.7	1
Kenbrell Thompkins	2013	32	466	14.6	4
Ray Crittenden	1994	28	379	13.5	3
Jakobi Meyers	2019	26	359	13.8	0

### **MEYERS JOINS ELITE CLUB**

 Meyers, who threw touchdown passes in Weeks 10 and 17 in 2020, became the fourth wide receiver with two touchdown passes in a single season in the Super Bowl era, joining Rod Gardner (2003), Antwaan Randle El (2010) and Odell Beckham Jr. (2018).

### **MEYERS COMPLETES TWO PASSES IN ONE GAME**

• Meyers completed two passes vs. Tampa Bay on Oct. 3, 2021. He caught a backwards pass from QB Mac Jones and then threw across the field to RB Brandon Bolden, who managed a 15-yard gain in the second quarter. He completed a 30-yard pass to WR Nelson Agholor in the fourth quarter on a flea flicker. The only other wide receiver to complete two passes in single game for New England was Julian Edelman vs. Denver on Oct. 18, 2020. The only other non-quarterbacks to complete two passes in a game for New England were running backs – Dick Christy on Nov. 18, 1960 vs. Dallas Texans and Andy Johnson on Sept. 6, 1981 vs. Baltimore Colts.

### **PERFECT PASSER RATING**

 Meyers has completed 4-of-4 passes for 88 yards with two touchdown passes for a perfect 158.3 passer rating in his career.

### **MEYERS PASSES - REGULAR SEASON**

- Nov. 15, 2020 vs. Baltimore 1-for-1 for a 24-yard touchdown to RB Rex Burkhead (second quarter)
- Jan. 3, 2021 vs. N.Y. Jets 1-for-1 for a 19-yard touchdown to QB Cam Newton (third quarter)
- Oct. 3, 2021 vs. Tampa Bay 2-for-2 for 45 yards (15 yards to RB Brandon Bolden (second quarter) and 30-yards to WR Nelson Agholor (fourth quarter)

### **POSITIONAL SWITCH AND A CHANCE MEETING**

• Meyers and Cam Newton were teammates in 2020, but the wide receiver and former quarterback looked up to Newton and had a chance meeting with him while at an impressionable age. "When I was younger in high school, I made [Newton's] 7-on-7 team – his all-star team – and we traveled to Florida to play in a league," Meyers said. "We ended up losing, but it was still a great experience. It was a good experience to meet Cam when I was very young. A lot of guys where I come from look up to him, so that was definitely a once-in-a lifetime opportunity for me."

### **MEYERS SCORES FIRST NFL RECEIVING TOUCHDOWN**

Meyers has thrown for two touchdown passes but scored his first NFL receiving touchdown on an 11-yard pass from QB Brian Hoyer in the fourth quarter against Cleveland (11/14/21).

### **MEYERS USING HIS ARM**

Meyers threw two touchdown passes in 2020. He completed a 24-yard touchdown pass to RB Rex Burkhead vs. Baltimore (11/15) and a 19-yard touchdown pass to QB Cam Newton vs. N.Y. Jets (1/3). Overall, Patriots wide receivers completed four passes in 2020. WR Julian Edelman also completed two passes. The four pass completions by wide receivers are the most in team history. They had three in 2021.

### **MULTIPLE TDS FROM JAKOBI**

Meyers (two touchdown passes) became the third Patriots wide receiver to throw a touchdown pass under head coach Bill Belichick. David Patten threw a 60-yard touchdown pass on Oct. 21, 2001, at Indianapolis and WR Julian Edelman threw a 15-yard touchdown pass to WR Phillip Dorsett at Philadelphia on Nov. 17, 2019. Kendrick Bourne became the fourth to do so with a 25-yard touchdown pass to WR Nelson Agholor vs. N.Y. Jets on Oct. 24, 2021.



### RHAMONDRE STEVENSON'S STORY

"I have a very special story, I feel like," Rhamondre Stevenson told the Boston Globe. "Thinking about it is kind of crazy, because of all the hardships I've been through. Some of it was just my fault, but it's crazy being where I am now compared to where I came from."

### **DEDICATION TO HIS GOALS**

• While in high school, Stevenson started gaining attention for the impressive stats he posted as a junior. Unfortunately, due to his grades, Stevenson was academically ineligible to receive a football scholarship despite being recruited. Following his senior year of high school, Stevenson took a year off from football working part-time jobs at Wal-Mart and Jimmy John's. But after a year away, he decided to follow a group of his friends and enroll in Cerritos Community College. During his time at Cerritos, he shared a two-bedroom apartment with up to six other guys at times and rode his bicycle 20 minutes to and from practice every day. After putting up monster stats in his second season at Cerritos, he committed to Oklahoma. Oklahoma led him to the 2021 NFL Draft where in the fourth round on the third day the Patriots selected Stevenson. In addition he worked on his academics and made the Dean's List while at Oklahoma.

### STEVENSON RECORDS FIRST RECEIVING TOUCHDOWN

Stevenson had his first career touchdown reception on a 3-yard pass from QB Mac Jones in the second quarter vs. Indianapolis on Nov. 6 2022.

### **CAREER HIGHS IN RECEPTIONS AND RECEIVING YARDS**

Stevenson set career highs in receptions and receiving yards after finishing with 9 receptions for 76 yards at Minnesota on Nov. 24, 2022.
His previous high in receptions was 8 vs. Chicago on Oct. 24, 2022 and his previous high in receiving yards was 72 yards on Oct. 30, 2022 at the New York Jets.



#### STEVENSON HAS CAREER LONG RUNS

 Stevenson had a career-long 49 yard run in the first quarter vs. Detroit on Oct. 9, 2022. His previous long was a 21-yard run on Nov. 18, 2021 at Atlanta. It is the longest run by a Patriots running back since RB Damien Harris scored on a 64-yard run at Buffalo on Dec. 6, 2021. Stevenson broke free for a 31-yard touchdown run at Cleveland on Oct. 16, 2022 and a 35-yard run at the New York Jets on Oct. 30, 2022.

#### STEVENSON HAS FOURTH CAREER 100-YARD GAME

 Stevenson had a career-high 172 yards rushing at Las Vegas on Dec. 18, 2022. It was his second 100-yard game of the year and fourth overall. He had 161 yards rushing vs. Detroit on Oct. 9, 2022. It is the 14th time in franchise history that a Patriots player has rushed for 160 yards or more.

### STEVENSON RECORDS FOURTH CAREER GAME WITH A 6.0-YARD AVERAGE PER CARRY

 Stevenson finished with 19 rushing attempts for 172 yards for a 9.1yard average at Las Vegas on Dec. 18, 2022. It is the fourth time in his career and third time in 2022 he has finished with a 6.0-yard average.

### **MOST TOUCHES**

 Stevenson had 27 overall offensive touches with 25 rushing attempts and two receptions vs. Detroit (on Oct. 9, 2022. It is the most offensive touches since RB Dion Lewis had 32 offensive touches with 26 rushing attempts and 6 receptions on Dec. 31, 2017 vs. the New York Jets.



### STRANGE FACEMASK

2022 first-round draft pick OL Cole Strange started wearing the vertical bar facemask his senior season at Chattanooga. The idea started when the veteran offensive line group, who had been together for four years, wanted to do something different to finish out their final season playing alongside each other. So they decided to all wear the same facemask and landed on the vertical bar. Strange brought the bar with him to the NFL and is one of only



three NFL regulars to sport the vertical bar in their facemask.



### 2022 SECOND-ROUND SCORES FIRST NFL TOUCHDOWN

 2022 second-round draft pick WR Tyquan Thornton scored his first NFL touchdown on a 2-yard pass from QB Bailey Zappe in the third quarter at Cleveland on Oct. 16, 2022.

### THORNTON SCORES SECOND TOUCHDOWN OF THE DAY ON A 19-YARD RUN

Thornton scored his second touchdown of the day on a 19-yard touchdown run in the fourth quarter at Cleveland on Oct. 16. He is the sixth Patriots wide receiver to score on a touchdown run and first since Cordarrelle Patterson in 2018. Thornton is the first Patriots wide receiver with a rushing touchdown and a receiving touchdown in the same game since David Patten at Indianapolis on Oct. 21, 2001.

### RUSHING TOUCHDOWNS BY A PATRIOTS RECEIVER (REGULAR SEASON)

### **Tyquan Thornton**

19-yard run at Cleveland on Oct. 16, 2022

Cordarrelle Patterson

5-yard touchdown run vs. Green Bay on Nov. 4, 2018 David Patten

29-yard touchdown run at Indianapolis on Oct. 21, 2001 Irving Fryar

8-yard touchdown run at Seattle on Nov. 17, 1985

Darryl Stingley

34-yard touchdown run vs. Kansas City on Sept. 18, 1977 Darryl Stingley

23-yard touchdown run vs. Baltimore on Oct. 6, 1974

#### (postseason)

Deion Branch

23-yard touchdown run in AFC Championship at Pittsburgh Jan. 23. 2005



### FROM HOUSTON BAPTIST, TO WESTERN KENTUCKY, TO NEW FINGLAND

 2022 fourth-round draft pick QB Bailey Zappe played his first four college seasons at Houston Baptist before playing at Western Kentucky in 2021.
 While at Western Kentucky, Zappe set new all-time single season FBS records with 5,987 yards and 62 touchdown passes. He moved past Texas Tech's B.J. Symons (5,833 in 2013) and Joe Burrow (60 touchdown passes in 2019).

### BAILEY ZAPPE THROWS FOR OVER 300 YARDS

• Zappe made his second straight start of the season at Cleveland on Oct. 16, 2022 and finished 24-of-34 for 309 yards with two touchdown passes en route to a 38-15 victory. He became the first Patriots rookie quarterback to win in his first home and first road games after starting in the 29-0 victory at home against Detroit on Oct. 9. Zappe had a passer rating of 118.4 against the Browns. He is the first rookie quarterback to win and record a 100-plus passer rating in his first two starts since Sonny Jurgensen in 1957. Zappe had a passer rating of 100 in his first start against the Lions.





### NEWLY ENSHRINED PRO FOOTBALL HALL OF FAMER RICHARD SEYMOUR SEES GREATNESS AHEAD FOR CHRISTIAN BARMORE

- For a defensive lineman, if Patriots and Pro Football Hall of Famer Richard Seymour's is in your corner, there are few better compliments or endorsements.
- "I think he has a ton of ability, natural ability, and he plays hard," Seymour told the Herald recently. "I think he's going to be a problem for (opposing teams) for a long time to come. Hopefully he stays healthy and continues on the path he's on. I think he has a really bright future."

#### SECOND-MOST QUARTERBACK PRESSURES

 Barmore posted the second-most quarterback pressures for a first-year defensive tackle since 2006, according to Pro Football Focus. His 48 pressures were two more than Aaron Donald had during his rookie season.



### **2022 ACCOMPLISHMENTS**

 LB Ja'Whaun Bentley set single-season career-highs with 115 tackles in 2022. He surpassed his previous best of 108 total tackles in 2021.



Ja'Whaun and his family were homeless starting his freshman year of high school, living with one set of grandparents, then the other, then an aunt. Ja'Whaun and his brother slept on couches and floors at times over the course of several years. Once Ja'Whaun entered the NFL, he was able to secure permanent housing for his family.



### **DUGGER SCORES THIRD TOUCHDOWN OF THE SEASON**

• DB Kyle Dugger scored his third touchdown of the season after returning a third quarter interception 39 yards for a touchdown. He is the first New England player since 1970 with three defensive touchdowns in a single season. He had a 59-yard fumble returned for a touchdown vs. Detroit on Oct. 9 and a 16-yard interception returned for a touchdown at Las Vegas on Dec. 18. The last NFL player with three defensive touchdowns in a season was Darius Slay of Philadelphia in 2021 with one interception returned for a touchdown and two fumbles returned for a touchdown.

### PATRIOTS PLAYERS WITH AT LEAST TWO DEFENSIVE TOUCHDOWNS IN A SEASON

Year	Player Touchdo	own
2022	Kyle Dugger	3
2019	Stephon Gilmore	2
2010	Gary Guyton	2
2003	Tedy Bruschi	2
2002	Tedy Bruschi	2
2001	Ty Law	2
2001	Otis Smith	2
1996	Willie McGinest	2
1994	Ricky Reynolds	2
1992	Vincent Brown	2
1987	Ronnie Lippett	2
1976	Prentice McCray	2

### DUGGER PLAYS ROLE IN FOUR OF THE SEVEN DEFENSIVE TOUCHDOWNS

 Dugger has played a major role in four of the seven defensive touchdowns. In addition to his pick-six against Miami, he returned a pick 16 yards for a touchdown at Las Vegas, returned a fumble 59 yards for a touchdown vs. Detroit and forced a fumble that LB Raekwon McMillan returned 23 yards for a touchdown in the third guarter at Arizona.

### S KYLE DUGGER SCORES ON A 59-YARD FUMBLE RETURN

 Dugger recovered a fumble vs. Detroit (10/9/22) that was forced on a 13-yard sack by LB Matthew Judon and returned the ball 59 yards for a touchdown in the second quarter. It is the fourth-longest fumble return in team history. It was Dugger's first career touchdown.

### LONGEST FUMBLE RETURNS IN TEAM HISTORY

<u>Player</u>	Game	Fumble Return
Shea McClellin	at Miami (Jan. 1, 2017)	69-yard return
Richard Seymour	at Buffalo (Oct. 3, 2004)	68-yard TD return
Rob Ninkovich	at San Diego (Oct. 24, 2010)	63-yard return
Kyle Dugger	vs. Detroit (Oct. 9, 2022)	59-yard TD return





### A PICK SIX AND A FORCED FUMBLE IN NFL STARTING DEBUT

Patriots 2022 fourth-round pick Jack Jones was in the starting lineup at cornerback at Green Bay on Oct. 2, 2021 in place of the injured Jalen Mills. It was Jones's first NFL start. He forced and recovered a fumble on WR Romeo Doubs in the first quarter to give the Patriots a first down at the 50-yard line. Later in the second quarter he intercepted a QB Aaron Rodgers pass and returned it 40 yards for a touchdown. It was only the second time that Rodgers has had an interception returned for a touchdown at Lambeau Field (3,511 pass attempts). Jones is the first rookie in NFL history with a forced fumble, a fumble recover and an interception returned for a touchdown in a single game.

### JACK JONES HAS SECOND STRAIGHT GAME WITH A PICK

 Jones intercepted a QB Jared Goff vs. Detroit (10/9/22) pass at the New England 3-yard line in the first quarter for his second straight game with a pick. At Green Bay he intercepted QB Aaron Rodgers and returned it 40 yards for a touchdown. Jones is the first New England rookie with a pick in back-to-back games since 2013 when Logan Ryan and Duron Harmon each had games with back-to-back interceptions.



### JONATHAN JONES SCORES FIRST NFL TOUCHDOWN

 CB Jonathan Jones picked off a pass from Indianapolis (11/6/22) QB Sam Ehlinger in the fourth quarter and returned it 17 yards for his first career touchdown.

### JONATHAN JONES BLOCK PARTY

Jones returned an interception for a touchdown and blocked a punt vs.
 Indianapolis on Nov. 6, 2022. He is the fifth player to have a pick-6 and a blocked kick in the same game since 2000 and first to have a blocked punt and a pick-6 in the same game since Patrick Chung in 2010 with the Patriots at Miami on Oct. 4, 2010.

### PLAYERS WITH A PICK-6 AND A BLOCKED KICK IN THE SAME GAME (SINCE 2000)

Player	Team	Opponent
Jonathan Jones	Patriots	vs Indianapolis (Nov. 6, 2022) – Blocked Punt
Minkah Fitzpatrick	Steelers	at Cincinnati (Sept. 11, 2022) – Blocked Extra Point
Patrick Chung	Patriots	at Miami (Oct. 4, 2010) – Blocked punt and Field Goal
Julius Peppers	Panthers	at Tampa Bay (Nov. 28, 2004) – Blocked Field Goal
Chad Williams	Baltimore	at Cincinnati (Dec. 1, 2002) – Blocked Punt



### 2022 ACCOMPLISHMENTS

 LB Matthew Judon has been selected to represent the New England Patriots in the 2023 NFL Pro Bowl.
 Judon is headed to his fourth consecutive Pro Bowl and second straight with the Patriots.



- Judon led the team with a career-high 12½ sacks in 2021 and reached a career-high and 15½ sacks in 2022 to become the fourth Patriots player with back-to-back 10-plus sack totals, joining Garin Veris (10 in 1985 and 11 in 1986), Andre Tippett (18½ in 1984 and 16½ in 1985) and Tony McGee (12 in 1977, 11½ in 1978 and 10½ in 1979). Judon also joined Tippett (3), McGee (3), Veris (2) and Jones (2) as the only Patriots to register more than one double-digit sack total.
- Judon registered a sack in each of the first five games of the 2022 season. He is the first New England player to start a season with at least one sack in each of the first five games to start a season. Patriots and Pro Football Hall of Famer Andre Tippett began the 1986 season with one sack in each of the first four games.
- Pro Football Hall of Famer Andre Tippett is the only Patriots player to record more sacks in season than Judon's 15½ so far in 2022 with Tippett recording 18½ in 1984 and 16½ in 1985.

### **WEEK 5 AFC DEFENSIVE PLAYER OF THE WEEK**

Judon was named AFC Defensive Player of the Week by the National Football League for his performance in the Patriots 29-0 shutout victory over the Detroit Lions on Oct. 9, 2022. Detroit entered the game with the top ranked offense and was averaging 35 points per game. It is the second Player of the Week Award for Judon in his career. He earned AFC Defensive Player of the Week honors following a Week 11 performance in 2017 while with Baltimore. Judon had a 9-yard sack of QB Jared Goff in the second quarter and then forced a fumble on a 13-yard sack later in the second quarter that was returned for a 59vard touchdown.



### JUDON HAS 11TH MULTI-SACK GAME; FIVE WITH PATS

 Judon tied a career-high with 3 sacks vs. Indianapolis (11/6/22), registering his third game in 2022 with at least two sacks.

### JUDON'S TWO-SACK GAMES

Sacks	Opponent	Date
3	Indianapolis	11/06/2022
3	Oakland	11/25/2018
21/2	Chicago	10/24/2022
21/2	New Orleans	9/26/2021
2	Detroit	10/9/2022
2	at Houston	10/10/2021
2	at Washington	10/04/2020
2	Houston	11/17/2019
2	at Green Bay	11/19/2017
2	Chicago	10/15/2017
2	at N.Y. Jets	10/23/2016

### **JUDON IS ONE OF 12 ACTIVE LBS WITH 50 CAREER SACKS**

Judon is one of 12 active linebacker with 50 career sacks.

### MOST SACKS AMONG ACTIVE LINEBACKERS

Player	Team
Von Miller	123.5
Justin Houston	111.0
Jason Pierre-Paul	94.5
Khalil Mack	84.5
T.J. Watt	77.0
Danielle Hunter	71.0
Matthew Judon	62.5
Preston Smith	58.0
Melvin Ingram II	57.0
Shaquil Barrett	54.5
Za'Darius Smith	54.5
Bruce Irvin	54.0

#### JUDON HITS THE QB

 Judon is one of seven NFL players with at least 100 quarterback hits since 2018 and is third in the NFL during that time. He is sixth in 2022 with 27 quarterback hits.

### **MOST QUARTERBACK HITS SINCE 2018**

Player	Team	QB Hits
T.J. Watt	Pittsburgh	148
Aaron Donald	LA Rams	129
Matthew Judon	Patriots	126
Myles Garrett	Cleveland	122
Chris Jones	Kansas City	117
Za'Darius Smith	BAL/GB/MIN	109
Nick Bosa	San Francisco	105

### REPRESENTING FAMILY

Judon wore jersey #99 during his five seasons with the Baltimore Ravens, but chose jersey #9 upon joining New England in 2021. Said Judon, "I'm one of 10 children, so I got nine siblings. Every time I go out there, I represent them. I like nine. That's one of the reasons I rock it. Ninety-nine was taken, so I chose to use the new rule and getting on it."

### **TEAM RECORD FOR MOST SACKS IN FIRST FIVE GAMES**

 Judon set a team record with 6½ sacks through the first five games in 2021. He had 6 sacks int he first five games of the 2022 season. The previous record was 5½ sacks by Chandler Jones in 2015 and Andre Tippett in 1984.

### **JUDON SETS CAREER-HIGH WITH 151/2 SACKS IN 2022**

### PATRIOTS 10-PLUS SACK SEASONS

Sacks	Player	Year
12	Tony McGee	1977
10	Ray Hamilton	1977
111/2	Tony McGee	1978
101/2	Tony McGee	1979
181/2	Andre Tippett	1984
161/2	Andre Tippett	1985
10	Garin Veris	1985
11	Garin Veris	1986
121/2	Andre Tippett	1987
11	Willie McGinest	1995
121/2	Mike Vrabel	2007
10	Tully Banta-Cain	2009
10	Mark Anderson	2011
10	Andre Carter	2011
111/2	Chandler Jones	2013
121/2	Chandler Jones	2015
<b>12</b> ½	Matthew Judon	2021
<b>15</b> ½	Matthew Judon	2022
<b>11</b> ½	Josh Uche	2022



#### **NOTES OF INTEREST**

- Devin McCourty is tied with Ty Law for the second-most Pro Bowl invitations as a Patriots defensive back with four. Only CB Mike Haynes
   (6) had more Pro Bowl nods as a Patriots defensive back.
- McCourty (34) became the third Patriots player to reach 30 interceptions with his pick at Atlanta on Nov. 18, 2021. He is third on the all-time interception list, behind Ty Law (36) and Raymond Clayborn (36).
- McCourty has played in 204 career regular season games, tied for the 6th-most games in New England history. He will have played in the 5th-most games in New England history with 205 after he plays this week.
- McCourty has 551 interception return yards in his regular season career and became the third Patriot with 500 return yards at the NY Jets (9/19 behind Ty Law (583) and Raymond Clayborn (555).
- McCourty tied Brett Favre and Gene Upshaw for the fourth-most postseason starts in NFL history with 24 after starting in the 2022 Wild Card game at Buffalo.

### MOST POSTSEASON STARTS IN NFL HISTORY

Player	Team/s	Starts
Tom Brady		
Jerry Rice	.SF/OAK/SEA	29
Peyton Manning	.IND/DEN	27
Devin McCourty	New England	24
Brett Favre	.GB/MIN	24
Gene Upshaw	.Oakland	24
Joe Montana	.SF/KC	23
Larry Cole	.Dallas	23

### **2022 ACCOMPLISHMENTS**

 McCourty has started every game he has played (204) and is third in team history in starts and 6th in team history in games played. Only 90 NFL players have started 200 games and only 24 have started 200 games with one team.

### MOST GAMES STARTED IN NEW ENGLAND HISTORY

<u>Player</u>	Games Played
Tom Brady	283
Bruce Armstro	ng 212
Devin McCour	rty 204
John Hannah	183

### MOST GAMES PLAYED IN NEW ENGLAND HISTORY

Player	Games Played
Tom Brady	285
Matthew Slater	222
Bruce Armstron	ig 212
Julius Adams	206
<b>Devin McCourt</b>	y 204
Stephen Gostko	owski 204

#### **INCHING CLOSER**

- McCourty is tied for third all-time in New England history with 40 total takeaways, joining Raymond Clayborn (44), Fred Marion (42) and Ty Law (40) as the only players in team history with 40 total takeaways.
- McCourty tied for fourth in the NFL with five interceptions in 2019, his
  third career season with at least five interceptions. That mark tied Marcus Peters and Earl Thomas for most seasons with at least five interception seasons since 2010. Additionally, McCourty's 34 regular season
  interceptions since he entered the league in 2010 are tied for the second-most in the NFL over that span.

### **NFL INTERCEPTION LEADERS SINCE 2010**

INI E IINI EIVOE	I IION LLADENS	SHITCE ZOIO
Player	Team(s)	Interceptions
Richard Sherman	SEA/SF/TB	37
Harrison Smith	Minnesota	34
Devin McCourty	New England	34
Patrick Peterson	Arizona/Minnesota	33
Marcus Peters	KC/LAR/BAL	32
Reggie Nelson	CIN/OAK	31
Tashaun GibsonC	LE/JAX/HOU/CHI/SF	30
Earl Thomas III	SEA/BAL	30

### MOST TAKEAWAYS IN PATRIOTS HISTORY

No.	Player	Total Takeaways
44	Raymond Clayborn	(36 INT, 8 FR)
42	Fred Marion	(29 INT, 13 FR)
40	Ty Law	(36 INT, 4 FR)
40	Devin McCourty	(34 INT, 6 FR)
36	Roland James	(29 INT, 7 FR)
35	Mike Haynes	(28 INT, 7 FR)

#### THE MOST IMPORTANT ABILITY IS AVAILABILITY

 McCourty has played in the most defensive snaps since he entered the NFL in 2010 with 12,448 defensive snaps. Patrick Peterson (Arizona and Minnesota) is second with 11,527 defensive snaps.

### McCOUR-TD

 McCourty has four career touchdowns following a return of a blocked field goal for a touchdown at L.A. Chargers (12/6/20) and his 43-yard interception return for a touchdown at Seattle (9/20/20). McCourty also had an 84-yard interception return for a touchdown at Buffalo in 2018 and a 104-yard kickoff return vs. N.Y. Jets in 2012.

### IN GOOD COMPANY

 McCourty earned Associated Press All-Pro Second Team honors at safety in 2013 and 2016. He also earned Second Team All-Pro Honors as a rookie in 2010 when he played cornerback. McCourty joined Pro Football Hall of Famers Rod Woodson and Ronnie Lott as the only NFL players to earn All-Pro honors at both safety and cornerback.



#### MOST INTERCEPTIONS AMONG ALL ACTIVE PLAYERS

McCourty is one of five active players with 30 interceptions. The Patriots are 26-5 when McCourty has a pick in a regular season game.

### **ACTIVE PLAYERS WITH THE MOST INTERCEPTIONS**

<u>Player</u>	Interceptions
Devin McCourty	34
Harrison Smith	34
Patrick Peterson	33
Marcus Peters	32
Tashaun Gipson	30

### PATRIOTS ALL-TIME INTERCEPTION LIST

6
6
4
9
9
9
8



### THE RISE OF THE GREEN GOBLIN

- DB Jalen Mills has embraced his nickname "The Green Goblin." The
  origins of the nickname started out as a joke during his rookie season
  with Philadelphia when he dyed his hair green. Mills is not sure whether it was a coach or the media, but the spiderman villain nickname
  stuck.
- Said Mills, "It just kind of came from my rookie year and then just throughout my years playing for the Eagles, my style of play. That's what I get it from. It's kind of something that I stuck with."

### A NUMBER CHANGE WITH A STORY

Late in the Eagles' eventual Super Bowl-winning season, Jalen's Uncle Uhkoto lost his battle with cancer. The once-close relatives had long since drifted apart and fallen out of touch. As a result, only in the wake of Uhkoto's death did Jalen learned that his uncle – a man who otherwise shunned sports – could quote his nephew's NFL statistics chapter and verse: every pass breakup, every interception, every tackle, every game, Uhkoto was keeping track of Jalen. The discovery left him with a heavy heart.

"It kind of broke me down," Jalen revealed, "because we had grown apart. We were close at one point in time. It took that moment for me to realize, this is a man I looked up to as a younger kid, and now he was looking up to me, keeping up with sports that he didn't even care about. So, I wanted to honor him in my own quiet way."

In 2021, Mills would get that opportunity. After signing his free-agent contract with New England, Jalen learned that the NFL would relax its jersey number restrictions, allowing certain positions beyond kicker, punter, and quarterback to wear single-digits on their uniforms.

Mills, who wore 31 and 21 at times as an Eagle, chose No. 2 here in New England. You see, almost no one ever called Uhkoto – pronounced uh-COO-too – by his full name. They preferred his shortened nickname: Two.

# PATRIOTS DEFENSIVE NOTES



#### VERSATILITY

- "I'm one of the guys that when you ask me what position I play, I say 'defense.' I want to be able to line up everywhere, and most importantly, I want to be able to produce everywhere."
- Began his career in 2014 in San Diego focusing on special teams and was selected to his first Pro Bowl in 2018 as a special teamer. His 2018 Pro Bowl berth was the only one that Matthew Slater did not get voted to from 2011-2021.
- Started all 16 games at safety in 2020 for the Patriots and led the team in tackles with a career-high 107.

#### ADRIAN PHILLIPS HAS FIRST CAREER PICK SIX

 Phillips picked off a fourth quarter pass from QB Justin Herbert and returned it 26 yards for a touchdown at the L.A. Chargers on Oct. 31, 2021. It was Phillips' first career touchdown. It is the Patriots first interception returned for a touchdown since DB Devin McCourty returned a pick 43 yards for a touchdown at Seattle on Sept. 20, 2020. He was named AFC Defensive Player of the Week for his performance.

### PHILLIPS HAS FIRST CAREER TWO-INTERCEPTION GAME

Phillips finished with two interceptions against the Chargers. He also picked off Herbert in the second quarter. He earned AFC Defensive Player of the Week honors for his effort.



### ASK AND JAHLANI RECEIVED

LB Jahlani Tavai starred in high school as a nose guard. He was undersized and did not attract attention of many colleges. But after finding out one of the English teachers at his high school was the son of then-Hawaii coach Norm Chow, he reached out to the teacher, Cameron Chow, and asked if Cameron could tell his dad scout Jahlani. Cameron followed up and passed along Jahlani's tape to his dad and the very next day Jahlani had a scholarship offer. According to Jahlani, his football career would have been over after high school if it wasn't for this connection.



### LB JOSH UCHE HAS CAREER-HIGH THREE SACKS

LB Josh Uche registered a career-high three sacks after dropping Indianapolis (11/6/22) QB Sam Ehlinger for a 2-yard loss and an 8-yard loss in the second quarter and a 1-yard sack in the third quarter. He has three career games with at least two sacks. He had his first two-sack game after registering two fourth quarter sacks at the New York Jets on Sept. 19, 2021 and also had two sacks vs. Buffalo on Dec. 1 2022.

#### LB JOSH UCHE HAS SECOND 3-SACK GAME OF 2022

 Uche had his second 3-sack game of the 2022 season at Arizona on Dec. 12. He also had three sacks at the New York Jets on Oct. 30.
 Andre Tippett (3 in 1985 and 3 in 1987) and Mike Vrabel (2 in 2007) are the only Patriots players with multiple 3-sack games in a season. He was named AFC Defensive Player of the Game for his efforts.

### **UCHE FOLLOWS A 2- SACK GAME WITH 3 SACKS**

 Uche had two sacks vs. Buffalo on Dec. 1 and followed that game with three sacks against Arizona. He is the first Patriots player since Trey Flowers in 2016 to have back-to-back games with at least two sacks. Flowers had two sacks at Buffalo (10/30) followed by two sacks vs. Seattle (11/13).



### FIRST TIME TEAM CAPTAIN

Deatrich Wise Jr. was named a team captain for the first time in his career in 2022

### DEATRICH WISE JR. RECORDS THREE SACKS VS. BALTIMORE

- Wise had his first career three-sack game after a 3-yard sack in the first quarter and an 8-yard sack and a 1-yard sack in the second quarter vs. Baltimore on Sept. 25, 2022. His previous best was 1½ sacks, which he accomplished three times – vs. Buffalo (12/24/17), vs. Houston (9/9/18) and vs. Cleveland (11/14/21).
- Wise is the fifth Patriots player to register three sacks in a half. DL
  Henry Thomas had three sacks in the first half at St. Louis on Dec. 13,
  1998. LB Tully Banta-Cain had three sacks in the second half at Buffalo
  on Dec. 20, 2009, DL Jarvis Green had three sacks in the second half
  at Cincinnati on Oct. 1, 2006 and Josh Uche at Arizona on Dec. 12.

### **2022 RON BURTON COMMUNITY SERVICE AWARD WINNER**

Wise was honored with the 2022 Ron Burton Community Service Award at the Patriots Premiere this past September for his dedication to serving his community. After receiving the award, Wise said, "You don't go out in the community for the gratification. You just do it because it's in your heart to do. It's an honor to win an award of this prestige and to be in the same group as everybody who's won that before and have my name with the Burton family."



#### **2022 ACCOMPLISHMENTS**

- K Nick Folk kicked moved past Tony Franklin (93) into fifth place on New England's all-time list and vs. Indianapolis (11/6/22) and now has 107 field goals. John Smith is fourth with 128 career field goals.
- Folk extended his NFL record to 64 consecutive regular season field goals made under 50 yards at Cleveland on Oct. 16, 2022 before the streak ended on a missed 45-yard field goal in the fourth quarter. He moved past K Ryan Succop of Tennessee (56 straight 2014-17). Folk has kicked 59 straight field goals under 40 yards. His last miss was a 31-yarder on Oct. 5, 2017 vs. New England when he played for Tampa Bay. The NFL record is 70 by Justin Tucker (2016-2020).
- Folk moved past Stanley Morgan (408) into 7th place on New England's all-time scoring list vs. Buffalo (12/1/22) and not has 435 total points. Tony Franklin is in 6th place (442 points).
- Folk is one of six NFL players to have at least five seasons with 30 field goals after reaching an NFL-leading 30 field goals at Las Vegas on Dec. 18

### MOST SEASONS WITH 30 FIELD GOALS

	•
Player	Seasons
Justin Tucker	8
Stephen Gostkowski	5
Robbie Gould	5
John Carney	5
David Akers	5
Nick Folk	5
Graham Gano	4
Adam Vinatieri	4
Matt Prater	4
Jay Feely	4
Matt Stover	4
Matt Bryant	4

### FOLK MOVES INTO 7TH PLACE ON NEW ENGLAND'S ALL-TIME SCORING LIST

Folk is in 7th place on New England's all-time scoring list with 430 total points. Tony Franklin is in 6th place with 442 total points.

### MOST POINTS IN NEW ENGLAND HISTORY

<u>Player</u>	<u>Points</u>
Stephen Gostkowski	1775
Adam Vinatieri	1158
Gino Cappelletti	1130
John Smith	692
Rob Gronkowski	482
Tony Franklin	442
Nick Folk	435
Stanley Morgan	408

#### FOLK IS FIFTH TO REACH 100 CAREER FIELD GOALS

 Folk kicked four field goals (34, 46, 23 and 25) vs. Minnesota (11/24/22) to become the fifth New England player to reach 100 career field goals.

### MOST FIELD GOALS IN NEW ENGLAND HISTORY

Player	Field Goals
Stephen Gostkows	ski 374
Adam Vinatieri	263
Gino Cappelletti	176
John Smith	128
Nick Folk	107
Tony Franklin	93
Matt Bahr	55

#### **LOCAL LINEAGE**

 Folk's mother is a direct descendant of William Bradford, a founder, settler and longtime governor of the Plymouth Colony settlement. Bradford was also a passenger on the Mayflower's original voyage to America.

### HIGH FIVE FOR FOLK

Folk connected on all five field goals (31, 42, 49, 45 and 52) at the New York Jets on Oct. 30, 2022 to tie a career high. He also connected on five goals vs. Detroit on Oct. 9, 2022. It is the fifth time in his career and third as a member of the Patriots that he has had a five-field goal game. He was named AFC Special Teams Player of the Week for his performance.

### **NICK FOLK'S FIVE FIELD GOAL GAMES**

5 at New York Jets (10/30/22) 5 vs. Detroit (10/9/22) 5 vs. Tennessee (11/28/21) 5 at Minnesota (12/7/14) (with the NY Jets) 5 vs. Minnesota (10/11/10) (with the NY Jets)

### **FOLK HERO**

• Folk kicked his second game-winning field goal as time expired in 2020, connecting on a 50-yard field goal against Arizona (11/29/20) to give the Patriots a 20-17 win. He had a 51-yard game-winning field goal as time expired at the New York Jets on Nov. 9, 2020 to give the Patriots a 30-27 victory. He is the first NFL kicker with two game-winning field goals as time expired in a single season. Overall, he has three game-winning field goals as time expired. He also kicked a 53-yard game-winning field goal as time expired at Buffalo on Oct. 8, 2007, when he was a rookie with the Dallas Cowboys.

### LONGEST GAME-WINNING KICKS

Folk owns the record for the two longest field goals as time expired in franchise history with a 50-yard game-winning field goal vs. Arizona (11/29/20) and a 51-yarder he hit at N.Y. Jets (11/9/20). The previous longest game-winning kick as time expired was 48 yards by Adam Vinatieri in Super Bowl XXXVI vs. the St. Louis Rams.

### **FOLK SETS TEAM RECORD FOR CONSECUTIVE FIELD GOALS**

• Folk set the team record with 33 consecutive field goals after connecting on field goals of 46, 49, 32 and 26 yards at the New York (9/19/21) and extended that mark to 36 straight field goals with a 27-yarder vs. Tampa Bay before missing a 56-yarder in the fourth quarter. He passed Stephen Gostkowski, who connected on 31 straight field goals. After missing his first two field goals of the 2020 season, he kicked 36 straight field goals. Folk's previous longest streak was 23 straight field goals in 2013 when he played for the New York Jets. The NFL record is 44 straight field goals by Adam Vinatieri.

### MOST CONSECUTIVE FIELD GOALS/PATRIOTS HISTORY

36	Nick Folk
31	Stephen Gostkowski
25	Adam Vinatieri
23	Adam Vinatieri
21	Stephen Gostkowski

### MOST CONSECUTIVE FIELD GOALS/NFL HISTORY

Field Goals	Player	Team	<u>Year</u>
44	Adam Vinatieri	Indianapolis	2015-16
42	Mike Vaderjagt	Indianapolis	2002-04
40	Gary Anderson	SF/MIN	1997-98
37	Graham Gano	New York Giants	2020-2021
37	Jason Myers	Seattle	2019-2021
36	Nick Folk	Patriots	2020-2021
36	Matt Stover	Baltimore	2005-2006
35	Justin Tucker	Baltimore	2015-16
35	Adam Vinatieri	Indianapolis	2013-14
33	Robbie Gould	San Francisco	2017-18
33	Justin Tucker	Baltimore	2013

#### TWO GAMES WITH TWO 50-YARD FIELD GOALS

- Folk had his second NFL game with two 50-yard field goals at Houston (10/10/21). He had two 51-yard field goals on Nov. 18, 2012 at St. Louis as a member of the New York Jets.
- Folk is the second Patriots player to have two 50-yard field goals in one game after he drilled two 52-yard field goals at Houston on Oct. 10, 2021.
   K Stephen Gostkowski accomplished the feat three times, with the most recent happening against Oakland on Nov. 19, 2017 in Mexico City.

### **FOLK IS 25TH IN FIELD GOALS**

 Folk is tied with Eddie Money for 23rd in NFL history with 352 career field goals is fifth among active kickers.

### MOST FIELD GOALS AMONG ACTIVE PLAYERS

446	Robbie Gould
392	Mason Crosby
373	Matt Prater
360	Justin Tucker
352	Nick Folk
319	Ryan Succop
312	Graham Gano

### FOLK MAKES 5TH 50-YARD FIELD GOAL OF THE 2021 SEASON

Folk connected on a 52-yard field goal vs. Tennessee on Nov. 28, 2021 in the fourth quarter. It was his fifth 50-yard field goal of the 2021 season to tie the team record for most 50-yard field goals in one season. Stephen Gostkowski had five 50-yard field goals in 2013.

### FOLK HITS 30 FIFLD GOAL MARK

 Folk had a career high with 36 field goals in 2021, tied for the third-most in a single season in team history. Folk reached 30 field goals in season for the fifth time in his career in 2022

### PATRIOTS RECORD FOR MOST FIELD GOALS IN A SEASON

Player	Field Goals
Stephen Gostkowski	38 in 2013
Stephen Gostkowski	37 in 2017
Nick Folk	36 in 2021
Stephen Gostkowski	36 in 2008
Stephen Gostkowski	35 in 2014
Stephen Gostkowski	33 in 2015
Tony Franklin	32 in 1986
Nick Folk	31 in 2022
Adam Vinatieri	31 in 1998
Adam Vinatiori	31 in 2004

### HISTORICALLY ACCURATE

 Folk posted the third-best field goal percentage in New England history in 2020. He was 36-of-39 (92.3) in 2021.

### HIGHEST FIELD GOAL PERCENTAGE IN SEASON/PATRIOTS

Player	Field Goal Percentage
Stephen Gostkowski	94.6 (35-of-37) in 2014
Adam Vinatieri	93.9 (31-of-33) in 2004
Nick Folk	92.9 (26-of-28) in 2020
Stephen Gostkowski	92.7 (38-of-41) in 2013



#### **JONES SCORES ON OFFENSE, DEFENSE AND SPECIAL TEAMS**

• Rookie DB Marcus Jones returned a third quarter interception 69 yards for a touchdown vs. Cincinnati last week. He has now scored on a punt return for a touchdown, a touchdown reception and an interception returned for a touchdown to become the fourth player in NFL history to do so, joining Frank Bacon (1920), Bill Dudley (1947) and Tommy Harmon (1947). Jones returned a punt 84 yards for a touchdown vs. the New York Jets on Nov. 20 and scored on a 48-yard touchdown pass vs. Buffalo on Dec 1 in addition to the pick-six against the Bengals. The only other player in the Super Bowl era to score a 40-plus touchdown in each of those ways in their entire career is Deion Sanders.

### FIRST DB TO CATCH A TD ON OFFENSE SINCE 2000

Jones, who made his first career start on defense vs. Buffalo on Dec. 1, 2022, also lined up on offense and scored on a 48-yard touchdown pass from QB Mac Jones on his first play from scrimmage in the first quarter. Jones became the first defensive back to record a touchdown reception on offense since 2000 when S Marcus Coleman of the New York Jets caught a 45-yard touchdown pass from QB Vinny Testaverde against Buffalo on Sept 17, 2000. Jones caught 15 passes for 137 yards with a one receiving touchdown during his college career. He scored on a 47-yard touchdown pass vs. Navy on Sept. 25, 2021. Jones joins LB Mike Vrabel (six 1-yard touchdowns and four 2-yard touchdowns from Tom Brady), LB Elandon Roberts (38-yard touchdown pass from Brady vs. Miami on Dec. 29, 2019) and LB/DE John Tanner (2-yard as the only pass from QB Jim Plunkett on Nov. 24, 1974 at Baltimore) as the only New England defensive players to catch touchdowns.

### FIRST PAT TO CATCH A TD ON FIRST RECEPTION SINCE 2019

Jones is the first Patriots player to catch a touchdown on his first reception since LB Elandon Roberts caught a 38-yard touchdown pass in the third quarter vs Miami on Dec 29, 2019. Jones's 48-yard touchdown on his first offensive play is the longest by a Patriots player on his first play since WR Stephen Starring caught a 73-yard touchdown pass from Steve Grogan on his first offensive play vs. Baltimore on Sept. 4, 1983.





### 9TH PATRIOT TO SCORE ON FIRST CAREER RECEPTION

 Since 1990, DB Marcus Jones is the 9th Patriots player with a touchdown reception on his first NFL reception.

DB Marcus Jones, vs. Buffalo, Dec. 1, 2022 – 48-yd TD reception LB Elandon Roberts, vs. Miami, Dec. 29, 2019 – 38-yd TD reception TE Matt Lengel, vs. NY Jets, Dec. 24 – 18-yd TD reception WR Aaron Dobson, vs. NY Jets, Sept. 12, 2013 – 39-yd TD reception TE Rob Gronkowski, vs. Cincinnati, Sept. 12 2010 – 1-yd TD reception OL Tom Ashworth, vs. Tampa Bay, Dec. 17, 2005 – 1-yd TD reception LB Mike Vrabel, at San Diego, Sept. 29, 2002 – 1-yd TD reception TE Lovett Purnell, vs. N.Y. Jets, Sept. 14, 1997 – 10-yd TD reception TE Mike Bartrum, at Baltimore, Oct. 6, 1996 – 1-yd reception

#### JONES MAKES FIRST NFL START

Jones made his first NFL start as a defensive back in a nickel defensive alignment vs. Buffalo on Dec. 1, 2022. He finished the game with one pass defensed. He also had one special teams tackle.

#### **JONES RETURNS PUNT 84 YARDS FOR TOUCHDOWN**

Jones, the 2021 Paul Hornung Award winner as the nation's most versatile player, returned a fourth quarter punt 84 yards for a touchdown vs. the New York Jets on Nov. 20, 2022 with five seconds to play. It is tied with Julian Edelman (84-yard touchdown return vs. Denver on Nov. 2, 2014) for the fifth-longest punt return in team history. Jones is the first player with a punt return for a touchdown in 2022. Jones's punt return for a touchdown is the first for the Patriots since Gunner Olszewski's 70-yard return at the LA Chargers on Dec. 6, 2020.

### LAST MINUTE GAME WINNER

- Jones is the sixth player to record a game-winning punt-return touchdown in the final two minutes of regulation or in overtime since 1970, joining Patrick Peterson (November 6, 2011), DeSean Jackson (December 19, 2010), Brian Westbrook (October 19, 2003), Tamarick Vanover (October 9, 1995) and Walter Stanley (November 27, 1986).
- Jones' punt-return touchdown with five seconds remaining vs the New York Jets (11/20) marked the second-latest game-winning punt-return touchdown in regulation since 1970, trailing only DeSean Jackson (no time remaining on December 19, 2010) who returned a punt 65-yards for a touchdown in Philadelphia's win at the New York Giants.

### JONES' 84-YARD PUNT RETURN IS SECOND LONGEST GO-AHEAD TO IN 4TH QUARTER IN TEAM HISTORY

 Jones's 84-yard punt return for a touchdown is the second longest goahead 4th quarter touchdown in team history. The only longer return was the 91-yard missed field goal return for a touchdown by Ron Burton at Denver on Nov. 11, 1962.

### **WEEK 11 AFC SPECIAL TEAMS PLAYER OF THE WEEK**

 Jones was named AFC Special Teams Player of the Week by the National Football League for his performance in the Patriots 10-3 victory over the New York Jets in Week 11.



### JONES JOINS DEION SANDERS AS TRIPLE-THREAT

Jones registered his first career interception in the third quarter at Arizona on Dec. 12. He had a 48-yard touchdown reception vs. Buffalo (12/1) and returned a punt 84 yards for a touchdown vs. the New York Jets (11/20). The only other NFL player with a receiving touchdown, a punt or kick returned for a touchdown and an interception in the same season is Deion Sanders in 1992.



### ROOKIE BRENDEN SCHOOLER RECOVERS SECOND FUMBLE

 Rookie Brenden Schooler recovered his second fumble on the punt return team when he a recovered a muffed punt return by WR Chester Rogers in the fourth quarter at Cleveland (10/16). Schooler also recovered a muffed punt at Pittsburgh (9/18). Schooler has a team-leading 14 special teams tackles, including 11 solo special teams tackles.



### **2022 ACCOMPLISHMENTS**

- Matthew Slater (222) played in his 213th regular season game vs. Chicago (10/24/22) to move past Bruce Armstrong for second place on the New England all-time list, behind the 285 games by Tom Brady.
- Slater (12) reached 10 special teams tackles in 2022 for his 11th season with double-digit special teams tackles.

### MOST SEASONS WITH 10 OR MORE SPECIAL TEAMS TACKLES SINCE 2000

<u>Player</u>	Seasons with	10 Special	<u>Teams</u>	<u>Tackles</u>
Matthew SI	ater			11
Larry Izzo				9
Nick Bellore	è			8
Justin Bethe	el			8
Gary Stills				8

### **NOTEWORTHY**

- Slater earned his 10th Pro Bowl invitation in 2021, extending his NFL record for most Pro Bowl selections as a special teamer. Slater has the second-most Pro Bowl selections as a Patriot with 10. Tom Brady holds the franchise record with 14. He is one of three active players to be selected to 10 Pro Bowls, joining Tom Brady (15) and Aaron Rodgers (10).
- Slater is in his 15th season with the Patriots in 2022, tied with Troy Brown and Julius Adams, behind only the 20 by Tom Brady and the 16 by Steve Grogan.
- Slater has played in 110 games at Gillette Stadium, the second-most games played at Gillette as a member of the Patriots, behind Tom Brady (134).
- Slater has played in 25 postseason games, tied for the eighth-most postseason games played in NFL history.



#### REGARDED HIGHLY BY HEAD COACH BILL BELICHICK

ESPN Patriots beat writer Mike Reiss reported Bill Belichick complimenting Slater on being one of the best in special teams. "[He] will go up there, in the kicking game, with [Tom] Brady on offense and [Lawrence] Taylor on defense. So I feel very, very fortunate to have the opportunity to coach all the players, but I'd say those three in particular."

#### **SLATER REACHES 200 GAMES**

 Slater played in his 200th career regular season game against the Atlanta Falcons (11/18/21). He is one of six Patriots players to reach 200 regular season games.

### MOST REGULAR SEASON GAMES PLAYED

285	Tom Brady
222	Matthew Slater
212	Bruce Armstrong
206	Julius Adams
204	Devin McCourty
204	Stephen Gostkowski

 Slater is one of four Patriots player to play in 100 career regular season games at Gillette Stadium in the game vs. Tennessee on Nov. 28, 2021.

### MOST REGULAR SEASON GILLETTE STADIUM GAMES PLAYED FOR THE PATRIOTS

134	Tom Brady	
110	Matthew Slater	
102	Devin McCourty	
102	Stephen Gostkowski	

#### LIKE FATHER LIKE SON

Slater is one of 10 sons of Hall of Fame members to be drafted in NFL history.

### HALL OF FAME FATHERS WITH SONS DRAFTED IN THE NFL

Jackie Slater (class of 2001) - son, Matthew Slater (NE)

Bobby Bell (class of 1983) – son, Bobby Bell (NYJ)
Tony Dorsett (class of 1994) – son, Anthony Dorsett (HOU)
Bob Griese (class of 1990) – son, Brian Griese (DEN)
Russ Grimm (class of 2010) – son, Cody Grimm (TB)

Howie Long (class of 2000) – sons Chris Long (STL) and Kyle Long (CHI) Bruce Matthews (class of 2007) – son, Jake Matthews (ATL) Don Shula (class of 1997) – son, Mike Shula (TB)

Kellen Winslow (class of 1995) – son, Kellen Winslow (CLE)

### **ELECTED TEAM LEADER**

- Slater has been named to 10 Pro Bowls for his special teams work, but perhaps more revealing of his value to New England is the fact that he was elected a captain by his teammates for the 12th straight season in 2022.
- He shared what it means to be a captain in a story published by The Boston Globe. "You have to be able to put others before yourself. Being a captain and leadership is about serving, and to me, that means a great deal of sacrifice putting aside personal agendas for the greater common goal. Leadership is equated with sacrifice. I think you have to be willing to do whatever it takes for the unit to succeed. I think you need to lead by example. A lot of times, it's about what you do, not what you say."

### **PRO BOWL RECORD**

Slater has earned 10 Pro Bowl invitations (2011-17, 19-21) as a special teams player. Steve Tasker (1987, 90-95) has the second-most with seven Pro Bowl selections. Slater is also the only special teams player to earn seven consecutive Pro Bowls, which he did from 2011-17.



#### **ALL-STAR COMBINATION**

Slater was voted to the Pro Bowl for seven straight seasons from 2011-17 and three more from 2019-21. Those 10 selections are three more than the seven that his father earned with the L.A. Rams. The Slater family's 17 combined Pro Bowls are the second-most among father-son contingents to have been voted to at least one Pro Bowl each.

#### MOST FATHER AND SON PRO BOWL SELECTIONS

Players	Pro Bowls
Archie (2), Peyton (14) and Eli Manning (4)	20
Jackie (7) and Matthew Slater (10)	17

#### SLATER'S EMERGENCE WAS SPECIAL

Bill Belichick acknowledged Matthew Slater's role as a gunner on special teams: "Matt is one of the best in the league," Belichick said. "Any time the punt return team has to double somebody, that makes it one less guy they can use somewhere else in the return. He almost always draws two guys out there unless they're in an eight-man rush. Most of the time, there's two guys out there — fourth-and-short, where they're trying to protect the box — but he draws a lot of double teams, and deservedly so. He does an outstanding job of covering punts."

### SLATER'S SCORE

 During a 2007 game against Arizona State, UCLA's Matthew Slater returned a kickoff 89 yards for the final touchdown of his collegiate career. In the Patriots 16-10 win over Buffalo on Sept. 29, 2019, DB J.C. Jackson blocked a punt, which Slater returned 11 yards for his first NFL touchdown, 12 seasons after his last touchdown.

### SLATER IS THE PATRIOTS ALL-TIME SPECIAL TEAMS LEADER

Slater is the team's all-time leader in special teams tackles with 171
 Since 1994, Slater is third among all NFL players, behind only Larry Izzo (205) and Keith Burns (197).

### MOST REGULAR SEASON SPECIAL TEAMS TACKLES

171	Matthew Slate
143	Larry Izzo
91	Nate Ebner

### SLATER EXTENDS HIS SPECIAL TEAMS LEAD

 Slater added two special teams tackles in the 2021 postseason and now has 23 total postseason special teams tackles, the most postseason special teams tackles since the statistic was tracked beginning in 1994.

### PATRIOTS ALL-TIME LEADING POSTSEASON SPECIAL TEAMS TACKLES

<u>Player</u>	Special Teams Tackles
Matthew Slater	23
Larry Izzo	17
Eric Alexander	13
Matt Chatham	13
Je'Rod Cherry	12

### MOST POSTSEASON SPECIAL TEAMS TACKLES IN NFL HISTORY (SINCE 1994)

<u>Player</u>	Special Teams Tackles
Matthew Slater	23
Larry Izzo	21
-	16
Mark Pike	16

# PATRIOTS PLAYER FOUNDATION WORK



From Sickle Cell to Education to Criminal Justice to Healthcare Equity, Devin's work is prolific. He has steered the New England Patriots' Players Social Justice Fund since it was established at the end of the 2018 season, and has served as a Players Coalition Task Force Member and Chair of its Education & Economic Advancement Committee since its founding in 2018. Devin serves as a member of the Board of Boston Medical Center and on the Advisory Board of Boston Uncornered, which redirects gang-involved individuals from violence and incarceration to education and careers. Devin is an advocate for a number of other issues that affect the community. His positive and meaningful impact on others has been immeasurable.



- The Josh Uche Foundation was created to empower and provide at-risk youth with educational advancement, resource programming, mentorship, and mental health empowerment.
- Josh plans to start an annual football camp that incorporates yoga and athletic mobility to show young athletes that there's more to physical fitness than just lifting weights and running fast.
- On top of the introduction of the football camps, Josh Uche is currently in the process of developing a mental health app for athletes.



The Chauxdown Foundation empowers at-risk youth through fitness, literacy and educational programming. The foundation has helped serve and impact over 2,000 youth in the Miami, Florida and Plaquemine, Louisiana communities. Chauxdown has impacted the community in a variety of ways, from giving children toys to play with, to making sure they have the proper school supplies to receive proper education at school.



- Wise Up & Co. is a foundation started by Patriots defensive lineman Deatrich Wise Jr. and his brothers, Daniel and Solomon Wise. The brothers started the foundation to leverage their name off the field with the aim to have a positive impact on the community.
- Deatrich has been a community pillar by supporting organizations that share the same mission, to assist youth, fight hunger, and celebrate individuality. He has been involved with Big Brothers, Big Sisters and on a yearly basis, runs a Thanksgiving and Christmas drive to support those in the local Massachusetts community.
- To support the Wise Up & Co. Foundation or to find out more, scan the QR code.



- The Lawrence Guy Family Foundation is a 501c(3) organization that provides resources and opportunities for financially disadvantaged families. Lawrence and his wife, Andrea Guy, established the foundation in 2019 with the goal to inspire and help families to achieve their full potential.
- The Guy family hosted their 11th annual "Guy Family Thanksgiving Giveaway" event at Orchard Gardens Boys & Girls Club of Boston on Tuesday, November 16, 2021. The foundation partnered with Roche Bros. Supermarkets to provide 150 families in need with groceries for their Thanksgiving meals. Each family received a turkey, fresh vegetables, sides, and fixings.
- On Tuesday, November 23, 2021 Lawrence & Andrea Guy donated 400 turkeys and Thanksgiving dinners to the students and families of the Martin Luther King School in Dorchester, MA.



- The Nu Family Foundation Inc. empowers at-risk youth and families in need through resource driven programming, faith based mentorship, educational advancement, and overall wellness.
- The Foundation teamed up with Albertsons Market in an effort to adopt 40 families in need within the greater Boston community. Jonnu was on hand to engage with the families and their youth and was able to present each with a food security gift card, and a special gift for each child.

# PATRIOTS PLAYER FOUNDATION WORK



- Founded by Carl Davis of the New England Patriots, Trenchwork Foundation, Inc. focuses on revitalizing Carl's hometown of Detroit, Michigan through construction of new and renovation of existing homes. The Trenchwork Foundation will help create opportunities for the children of our future.
- To support the Trenchwork Foundation or to find out more, scan the OR code
- On top of the Trenchwork Foundation, Carl partnered up with his aunt, Pazzella Colston Bonner, to fight homelessness among military veterans through the creation of a non-profit organization - Homes for Heroic Forgotten Veterans.



The mission of the Jonathan Jones Next Step Foundation, Inc. is to educate youth on practical life application, to encourage professional development and to empower them through education and mentorship. Established in 2019, the idea was born from Jones' love and recognition for developing youth; whether it is by way of football camps, meal distributions or fundraisers, and to pour back into them. However, he was no stranger to volunteerism; growing up, he would volunteer in the community at a local soup kitchen and became a change agent at a young age. He knew that when he became a professional football player, he would then have the vehicle and platform to give back on a larger scale.



- The mission of TB77 Cares is To change lives of under privileged youth by providing effective means and tools that will advance their opportunities and inspire hope.
- During the offseason, Trent visited the Old Colony YMCA for their final Digital Design Class put on in partnership with Ticker and Create. TB77 Cares sponsored the event where students learned how to use the game development platform, The Unreal Engine, to design their own 2D and 3D games.
- Over 450 kids in the Auburn City Schools District face food insecurity
  in the summer months. Trent was asked by his former professor at
  Florida if he wanted to be part of the event run by the Auburn College
  of Human Sciences. Trent agreed to match dollar for dollar of all donations to the Summer Sustenance Project that helped kids get their
  proper nutrition. Kids were able to pick up a week's worth of food and
  snacks each week throughout the summer.



- The Children's Tumor Foundation has a special place in Patriots kicker Nick Folk's heart. His cousin, Blake, has neurofibromatosis (NF), a genetic disorder that causes tumors to grow on nerves throughout the body. The term NF represents three distinct disorders: NF1, NF2 and schwannomatosis. For Blake, his NF impacts him most where his optic nerves cross in his brain. He currently has 5 brain tumors.
- Though NF affects over 2.5 million people worldwide, it is still relatively unknown in the general public. The Children's Tumor Foundation's MAKE NF VISIBLE campaign brings awareness and inclusion to all NF patients. Those with visible signs of NF struggle to be seen as more than just their NF, while patients whose NF is invisible struggle to make others understand. MAKE NF VISIBLE is about seeing NF, and seeing the person living with it. Learn more at makenfvisible.org.



- The Slater Family Foundation was established in 2020 by Matthew Slater and his wife Dr. Shahrzad Slater. The Foundation aims at empowering individuals, churches, schools, and community groups in all aspects of health and well-being including: spiritual, relational, medical, educational, economical, environmental and to the Glory of God.
- In addition to the Foundation, Matthew and Shahrzad have over the years supported a range of non-profit organizations including; International Justice Mission, Compassion International, Ron Burton Training Village, World Vision, the ELISHA Project, Barnabas Fund, Voice of the Martyrs, and Open Doors.
- In addition to building a foundation of their own, the Slaters hope to continue to work alongside non-profits, bringing attention to multiple causes and organizations.

### **ALL-TIME PLAYOFF RESULTS**

The Patriots have compiled a 37-22 record in their 59 playoff games and their .627 playoff winning percentage is the best in NFL history among teams that have played at least 15 postseason games.

### PATRIOTS PLAYOFF RECORD BY ROUND

Round	Record
First Round*	0-1
Wild Card Round	4-5
Divisional Round	16-6
AFC Championship	11-4
AFL Championship	0-1
Super Bowl	6-5
Total	37-22

\*1982 Strike Season

### ALL-TIME BEST NFL PLAYOFF RECORDS (MINIMUM 15 POSTSEASON GAMES)

Team	Wins	Losses	Win Pct.
New England	37	22	.627
San Francisco	34	22	.607
Baltimore	16	11	.593
Green Bay	36	25	.590
Pittsburgh	36	27	.571
Las Vegas	25	20	.556
Denver	23	19	.548

### MOST POSTSEASON WINS ALL-TIME

Team	Wins
New England Patriots	37
Green Bay Packers	36
Pittsburgh Steelers	36
Dallas Cowboys	35
San Francisco 49ers	34
Los Angeles Rams	26

### **PATRIOTS IN THE PLAYOFFS**

The Patriots have qualified for the playoffs 28 times in their 62-year history. Twenty-two of those playoff berths have come in the 28 seasons since Robert Kraft purchased the team in 1994, a dramatic contrast to the six total playoff berths the team earned in its first 34 years of existence. The Patriots have won 22 division crowns - 19 since Robert Kraft's purchase in 1994 and 17 in the last 21 seasons.

### **PATRIOTS PLAYOFF SEASONS (28)**

	PATRIOTS PLATOFF SEASONS (26)				
Year	How Qualified	Seed	Rec.	Result	
2021	Wild Card	6	0-1	Wild Card Round	
2019	Division Champions	3	0-1	Wild Card Round	
2018	Division Champions	2	3-0	Super Bowl Champions	
2017	Division Champions	1	2-1	AFC Champions	
2016	Division Champions	1	3-0	Super Bowl Champions	
2015	<b>Division Champions</b>	2	1-1	AFC Championship Game	
2014	Division Champions	1	3-0	Super Bowl Champions	
2013	Division Champions	2	1-1	AFC Championship Game	
2012	<b>Division Champions</b>	2	1-1	AFC Championship Game	
2011	Division Champions	1	2-1	AFC Champions	
2010	Division Champions	1	0-1	AFC Divisional Round	
2009	<b>Division Champions</b>	3	0-1	Wild Card Round	
2007	<b>Division Champions</b>	1	2-1	AFC Champions	
2006	Division Champions	4	2-1	AFC Championship Game	
2005	Division Champions	4	1-1	AFC Divisional Round	
2004	<b>Division Champions</b>	2	3-0	Super Bowl Champions	
2003	Division Champions	1	3-0	Super Bowl Champions	
2001	Division Champions	2	3-0	Super Bowl Champions	
1998	Wild Card	6	0-1	Wild Card Round	
1997	Division Champions	3	1-1	AFC Divisional Round	
1996	Division Champions	2	2-1	AFC Champions	
1994	Wild Card	5	0-1	Wild Card Round	
1986	Division Champions	3	0-1	AFC Divisional Round	
1985	Wild Card	5	3-1	AFC Champions	
1982*	16-Team Format	7	0-1	First Round	
1978	Division Champions	2	0-1	AFC Divisional Round	
1976	Wild Card	4	0-1	AFC Divisional Round	
1963	Division Champions		1-1	AFL Championship Game	

\*-Strike Year | Bold indicates Kraft era

37-22 Record

### **PLAYOFF BERTHS UNDER KRAFT**

New England has qualified for the playoffs 28 times in the team's 62-year history. The Patriots have earned 22 of those playoff berths in the 28 seasons since Robert Kraft purchased the team in 1994.

New England has won 22 division crowns overall (21 AFC East crowns) and has qualified as a Wild Card team on five occasions (1976, '85, '94, '98 and 2021). The Patriots also qualified for the playoffs in 1982 as part of a 16-team tournament following a players' strike.



### ANNUAL ACHIEVEMENT

The Patriots are also the only team to win more than half of their games in 19 straight seasons since the 1970 AFL-NFL merger, more than the 49ers (16 straight from 1983-98) and the Cowboys (16 straight from 1970-85).

The Patriots have now won nine or more games in 24 of the 28 seasons Robert Kraft has owned the team.

### MOST CONSECUTIVE WINNING SEASONS (SINCE 1970 NFL MERGER)

Team	Years	Winning Seasons
New England	2001-19	19
San Francisco	1983-98	16
Dallas	1970-85	16
Oakland	1970-80	11

### MOST CONSECUTIVE WINNING SEASONS ALL-TIME

Team	Years	Winning Season
Dallas	1966-85	20
New England	2001-19	19
San Francisco	1983-98	16
Oakland	1965-80	16
Chicago	1930-44	15
Green Bay	1934-47	14
Cleveland	1957-69	13

### **CONTINUED ADVANCEMENT**

### TEAMS TO WIN AT LEAST ONE PLAYOFF GAME IN CONSECUTIVE SEASONS

III CONSECUTIVE SEASONS			
Team	Years	Consec. Seasons	Wins
New England	2011-18	8	16
Dallas	1991-96	6	12
Seattle	2012-16	5	8
New England	2003-07	5	11
Baltimore	2008-12	5	9
Philadelphia	2000-04	5	7
Green Bay	1993-97	5	9
Oakland	1973-77	5	7

### **AFC EAST CHAMPIONS**

The New England Patriots claimed the AFC East Division title for the 11th consecutive season and for the 19th time under Robert Kraft in 2019. New England joined the Atlanta Braves as the only franchises from the NFL, NBA, MLB or NHL to win at least 10 straight division titles. Atlanta won 14 consecutive division championships from 1991-2005.

### **DIVISION CHAMPIONSHIPS SINCE 1994**

New England	19
Green Bay	
Pittsburgh	14
Kansas City	. 11

### **PLAYOFF TRENDS SINCE 1970**

### PATRIOTS PLAYOFF TRENDS (SINCE 1970 NFL MERGER)

All-Time (36-21)	Record
vs. AFC	30-16
vs. NFC	6-5
Home	23-5
Away	7-11
Neutral	6-5
Leading at Halftime	27-4
Trailing at Halftime	6-15
Tied at Halftime	3-2
Leading After 3 Quarters	26-4
Tied After 3 Quarters	
Trailing After 3 Quarters	6-17
Decided by 7 Points or Fewer	15-10
Decided by 3 Points or Fewer	7-4
When Scoring First	27-8
When Not Scoring First	
Positive Turnover Ratio	
Even Turnover Ratio	
Negative Turnover Ratio	
Winning or Even Penalty Ratio	
Losing Penalty Ratio	
With a 100-Yard Rusher	
Without a 100-Yard Rusher	
With a 100-Yard Receiver	
Without a 100-Yard Receiver	
When Allowing a 100-Yard Rusher	
When Not Allowing a 100-Yard Rusher	
When Allowing a 100-Yard Receiver	
When Not Allowing a 100-Yard Receiver	27-13
With a 300-Yard Passer	
Without a 300-Yard Passer	
Allowing a 300-Yard Passer	
Not Allowing a 300-Yard Passer	28-17

### **RECORD PLAYOFF PARTICIPATION**

The Patriots played at least one postseason game for 11 straight seasons from 2009-19, the most consecutive seasons participating in a postseason game in NFL history.

### MOST CONSECUTIVE SEASONS PARTICIPATING IN A PLAYOFF GAME

Team	Consec. Seasons (Yrs)		
New England	11 (2009-19)		
Dallas	9 (1975-83)		
Indianapolis	9 (2002-10)		
Kansas City	8 (2015-present)		
Dallas	8 (1966-73)		
Green Bay	8 (2009-16)		
L.A. Rams	8 (1973-80)		
Pittsburgh	8 (1972-79)		
San Francisco	8 (1983-90)		

### **MOST PLAYOFF WINS IN A DECADE**

The Patriots won 16 playoff games in the 2010's, a new record for the most playoff victories by any NFL team in a decade.

### **MOST PLAYOFF VICTORIES IN A DECADE**

Team	Decade	Playoff Wins	Championships
New England	2010s	16	2014, 16, 18
New England	2000s	14	2001, 03, 04
Dallas	1970s	14	1971, 77
Pittsburgh	1970s	14	1974-75, 1978-79
San Francisco	1980s	13	1981, 84, 1988-89
Dallas	1990s	12	1992-93, 95
Washington	1980s	11	1982, 87
Buffalo	1990s	10	
Philadelphia	2000s	10	-
Pittsburgh	2000s	10	2005, 08

### **SUSTAINED PLAYOFF SUCCESS**

The Patriots won 12 playoff games from 2014-18, the NFL's highest playoff victory total over a five-season span.

### MOST PLAYOFF VICTORIES IN A FIVE-YEAR SPAN

Team	5-Year Span	Playoff Wins	SB Wins
New England	2014-18	12	3
New England	2003-07	11	2
Dallas	1991-95	11	3
Dallas	1992-96	11	3
New England	2013-17	10	2
New England	2001-05	10	3
Pittsburgh	1974-78	10	3
Pittsburgh	1975-79	10	3

### **PATS REACH 50 PLAYOFF GAMES**

The Patriots are one of six NFL teams with 50 or more postseason games played in their franchise's history.

### **MOST POSTSEASON GAMES PLAYED**

Team	Games Played
Dallas	64
Pittsburgh	63
Green Bay	61
New England	59
San Francisco	56
L.A. Rams	52
Minnesota	51

### PATRIOTS AT HOME IN THE PLAYOFFS

The Patriots are 23-5 (.821) at home in the playoffs in their history. Twenty-seven of the franchise's 28 home playoff games have taken place since Robert Kraft purchased the team in 1994. After Kraft bought the team, the Patriots won 11 consecutive home playoff games before experiencing a home loss.

### PATRIOTS AT HOME IN THE PLAYOFFS (23-5)

Date	Round	Opponent	W/L	Score
01/04/20	AFC Wild Card	Tennessee	L	13-20
01/13/19	AFC Divisional	L.A. Chargers	W	41-28
01/21/18	AFC Championship	Jacksonville	W	24-20
01/13/18	AFC Divisional	Tennessee	W	35-14
01/22/17	AFC Championship	Pittsburgh	W	36-17
01/14/17	AFC Divisional	Houston	W	34-16
01/16/16	AFC Divisional	Kansas City	W	27-20
01/18/15	AFC Championship	Indianapolis	W	45-7
01/10/15	AFC Divisional	Baltimore	W	35-31
01/11/14	AFC Divisional	Indianapolis	W	43-22
01/20/13	AFC Championship	Baltimore	L	13-28
01/13/13	AFC Divisional	Houston	W	41-28
01/22/12	AFC Championship	Baltimore	W	23-20
01/14/12	AFC Divisional	Denver	W	45-10
01/16/11	AFC Divisional	N.Y. Jets	L	21-28
01/10/10	AFC Wild Card	Baltimore	L	14-33
01/20/08	AFC Championship	San Diego	W	21-12
01/12/08	AFC Divisional	Jacksonville	W	31-20
01/07/07	AFC Wild Card	N.Y. Jets	W	37-16
01/07/06	AFC Wild Card	Jacksonville	W	28-3
01/16/05	AFC Divisional	Indianapolis	W	20-3
01/18/04	AFC Championship	Indianapolis	W	24-14
01/10/04	AFC Divisional	Tennessee	W	17-14
01/19/02	AFC Divisional	Oakland	W	16-13 (OT)
12/28/97	AFC Wild Card	Miami	W	17-3
01/12/97	AFC Championship	Jacksonville	W	20-6
01/05/97	AFC Divisional	Pittsburgh	W	28-3
12/31/78	AFC Divisional	Houston	L	14-31

### **CONSECUTIVE SEASONS AT .500**

The Patriots have 35 seasons in which the team has finished above .500 since the 1970 merger. New England also led the NFL with 19 consecutive winning seasons (2001-19).

#### MOST CONSECUTIVE SEASONS AT .500 OR BETTER

Team	Seasons	Consecutive Seasons
Dallas	1965-85	21
New England	2001-19	19
Pittsburgh	2004-21	18
Cleveland	1957-73	17

### STRONG IN THE SECOND HALF

Since 2001, the Patriots have done a remarkable job of finishing the season strong, compiling an NFL-best 120-42 (.741) record in games on or after Thanksgiving.

### PATRIOTS BEFORE AND AFTER THANKSGIVING SINCE 2001

Season	<b>Pre-Thanksgiving</b>	Post-Thanksgiving	Overall
2001	5-5 (.500)	9-0 (1.000)	14-5*
2002	6-5 (.545)	3-2 (.600)^	9-7
2003	9-2 (.818)	8-0 (1.000)	17-2*
2004	9-1 (.900)	8-1 (.889)	17-2*
2005	6-4 (.600)	5-3 (.625)	11-7*
2006	7-3 (.700)	7-2 (.778)	14-5*
2007	10-0 (1.000)	8-1 (.889)	18-1*
2008	7-4 (.636)	4-1 (.800)	11-5
2009	7-3 (.700)	3-4 (.429)	10-7*
2010	8-2 (.800)	6-1 (.857)^	14-3*
2011	7-3 (.700)	8-1 (.889)	15-4*
2012	7-3 (.700)	6-2 (.750)^	13-5*
2013	8-3 (.727)	5-2 (.714)	13-5*
2014	9-2 (.818)	6-2 (.750)	15-4*
2015	10-0 (1.000)	3-5 (.375)	13-5*
2016	8-2 (.800)	9-0 (1.000)	17-2*
2017	8-2 (.800)	7-2 (.778)	15-4*
2018	7-3 (.700)	7-2 (.778)	14-5*
2019	10-1 (.909)	2-4 (.333)	12-5*
2020	4-6 (.400)	3-3 (.500)	7-9
2021	7-4 (.636)	3-4 (.429)	10-8
2022	6-4 (.600)	2-4 (.333)^	??
Totals	165-62 (.727)	122-46 (.726)	279-100

<sup>\*-</sup>Includes playoffs ^Includes games played on Thanksgiving

### BEST RECORDS ON OR AFTER THANKSGIVING SINCE 2001 (INCLUDING PLAYOFFS)

Team	W	L	T	Pct.
New England	122	46	0	.726
Pittsburgh	100	55	0	.645
Green Bay	100	55	0	.645
Philadelphia	91	62	0	.594
Baltimore	87	63	0	.580

### **FORCING THE ISSUE**

The Patriots lead the NFL with a plus-242 turnover margin since 1994.

### **NFL TURNOVER MARGIN SINCE 1994**

New England	+242
Kansas City	+160
Green Bay	+134

### **SHARP AT GILLETTE**

The Patriots not only have the second-best home record at their home stadium in the NFL since 1970, but the club also owns three 20-plus home win streaks in Gillette Stadium history: a 20-game regular season win streak from 2008-11 and two 21-game win streaks that includes the playoffs.

# Gillette STADIUM

### HIGHEST HOME WINNING PERCENTAGE SINCE 1970 (MINIMUM 25 GAMES)

Team	Stadium	W-L-T	Win Pct.
Miami	Orange Bowl	101-22-1	.819
New England	Gillette Stadium	134-35-0	.793
Minnesota	Metropolitan Stadium	64-23-1	.733
Pittsburgh	Three Rivers Stadium	169-67-0	.716
Denver	Mile High Stadium	167-66-4	.715
Pittsburgh	Acrisure Stadium	124-49-2	.714
Baltimore	MT&T Bank Stadium	141-60-0	.701
Seattle	Lumen Field	113-55-0	.673

### LONGEST HOME WINNING STREAK/PATRIOTS HISTORY (REGULAR SEASON ONLY)

Streak	First Win	Last Win
20	Dec. 21, 2008	Oct. 16, 2011
18	Oct. 22, 2017	Nov. 24, 2019
18	Dec. 29, 2002	Sept. 8, 2005
16	Dec. 30, 2012	Dec. 28, 2014
12	Nov. 26, 2006	Sept. 7, 2008
10	Sept. 18, 1976	Oct. 30, 1977

### LONGEST HOME WINNING STREAK/NFL HISTORY (REGULAR SEASON)

Streak	ream
27	Miami (1971-74)
25	Green Bay (1995-98)
24	Denver (1996-98)
20	New England (2008-11)
20	Green Bay (1928-32)

### LONGEST HOME WINNING STREAK/PATRIOTS HISTORY (REGULAR SEASON AND POSTSEASON)

Streak	First Win	Last Win
21	Oct. 22, 2017	Nov. 24, 2019
21	Dec. 29, 2002	Sept. 8, 2005

### LONGEST HOME WINNING STREAK/NFL HISTORY (REGULAR SEASON AND POSTSEASON)

Streak	Team
31	Miami (1971-74)
29	Green Bay (1995-98)
21	New England (2017-19)
21	New England (2002-05)
20	Green Bay (1929-32)

### **TOP OFFENSE**

The Patriots finished in the top-10 in offense for seven straight seasons (2007-13), third behind the San Francisco 49ers with 15 (1982-96) and the 11 straight by New Orleans (2006-16).

### **TOP-10 OFFENSE**

Since the 1970 merger, the Patriots offense has finished with a top-10 ranking 23 times, including 13 times under Bill Belichick.

### **TOP-10 OFFENSE UNDER BILL BELICHICK**

Year	Rank	Yards per Game
2018	5	393.4
2017	1	394.2
2016	4	386.3
2015	6	374.4
2013	7	384.5
2012	1	427.9
2011	2	428.0
2010	8	363.8
2009	3	397.3
2008	5	365.4
2007	1	411.3
2005	7	352.0
2004	7	411.3

### **BEND DON'T BREAK**

The Patriots finished first in the NFL in total defense for the first time in team history in 2019 and first in points allowed for the third time in team history.

### PATRIOTS DEFENSIVE RANKINGS SINCE 2000

Year	Avg. Points Allowed	Avg. Yds Allowed
2022	19.5.(5)	320.7 (8)
2021	17.8 (2)	310.8 (4)
2020	22.1 (7)	353.8 (15)
2019	14.0 (1)	275.9 (1)
2018	20.3 (7)	359.1 (21)
2017	18.5 (5)	366.0 (29)
2016	15.6 (1)	326.4 (8)
2015	19.7 (10)	339.4 (9)
2014	19.5 (8)	344.1 (13)
2013	21.1 (10)	373.1 (26)
2012	20.7 (9t)	373.3 (25)
2011	21.4 (15)	411.1 (31)
2010	19.6 (8)	365.5 (25)
2009	17.8 (5)	320.2 (11)
2008	19.3 (8)	309.0 (10)
2007	17.1 (4)	288.3 (4)
2006	14.8 (2)	294.4 (6)
2005	21.1 (17)	330.2 (26)
2004	16.3 (2t)	310.6 (9)
2003	14.9 (1)	291.6 (7)
2002	21.6 (17)	336.1 (23)
	17.0 (6)	
	21.1 (17)	

### HISTORIC SCORING CLIP

The Patriots had a historic scoring output over a three-game span in October and November 2014. New England tied a team record by scoring 40 or more points in three consecutive games from Oct. 26 to Nov. 16. The Patriots also scored 40 or more in three straight games in 2007. The Patriots have scored 40 or more points 71 times in team history, including 44 times since Bill Belichick became head coach in 2000, and 28 times since 2010.

### MOST CONSECUTIVE GAMES WITH 40+ POINTS IN PATRIOTS HISTORY

Gm	Year	Game 1	Game 2	Game 3
3	2014	10/26/14 (51-23 v. CHI)	11/02/14 (43-21 v. DEN)	11/16/14 (42-20 @ IND)
3	2007	10/14/07 (48-27 @ DAL)	10/21/07 (49-28 @ MIA)	10/28/07 (52-7 v. WAS)
2	1962	09/21/62 (41-16 v. DEN)	10/06/62 (43-14 @ NYT)	
2	2002	09/15/02 (44-7 @ NYJ)	09/22/02 (41-38 v. KC)	
2	2008	12/14/08 (49-26 @ OAK)	12/21/08 (47-7 v. ARZ)	
2	2010	11/25/10 (45-24 @ DET)	12/06/10 (45-3 v. NYJ)	
2	2012	11/18/12 (59-24 v. IND)	11/22/12 (49-19 @ NYJ)	
2	2015	09/20/15 (40-32 @ BUF)	09/27/15 (51-17 vs. JACK)	

### **SCORING FLURRY**

The Patriots scored three touchdowns in a 57-second span during the final two minutes of the first half against Chicago on Oct. 26, 2014, turning a 17-7 lead into a 38-7 cushion. It was the fastest three-touchdown flurry in the NFL since the Patriots had three touchdowns in 52 seconds against the New York Jets on Nov. 22, 2012. The Patriots are one of three teams to score three touchdowns in under a minute since the 1970 merger, and are the only team to have achieved the feat twice

### NFL TEAMS TO SCORE THREE TDS IN LESS THAN ONE MINUTE

Team	Opponent	Date
New England	Chicago	10/26/14
New England	N.Y. Jets	11/22/12
Seattle	Minnesota	09/29/02
Atlanta	Carolina	10/04/98

### **COMEBACKS FOR THE AGES**

The Patriots have staged two historic come-from-behind victories over the past several seasons:

Bill Belichick coached the Patriots back from a 25-point deficit to win Super Bowl LI. A comeback of that magnitude is extremely rare. There had been 2,656 games in which a team led by 25 points or more in NFL history, including the postseason. Teams leading by 25 had recorded 2,647 wins, seven losses and two ties, a winning percentage of .997.

New England came back from a 24-point deficit to defeat the Broncos, 34-31, in overtime in a Sunday Night Football matchup on Nov. 24, 2013, marking the largest regular season comeback win in team history, after trailing 24-0 at halftime.

New England's previous best comeback win was from a 23-0 deficit to win, 38-23, vs. Seattle (09/16/84). The Patriots also came back from 22 points down to win at the New York Giants, 23-22 (12/21/96). The Patriots have come from 21 points down to win four times, most recently vs. Buffalo (01/01/12).

The Patriots Football Network (PFN) is the full portfolio of media offerings from the six-time Super Bowl Champion New England Patriots. PFN provides Patriots content produced both in-house and with media partners spanning print, television, radio and the Internet.

### PATRIOTS ALL ACCESS

The Emmy Award-winning "Patriots All-Access" airs weekly throughout the season on WBZ-TV Channel 4 in Boston and regional affiliates throughout New England. "Patriots All-Access" features exclusive behind-the-scenes access and in-depth weekly features on Patriots players and personnel. Hosted by WBZ's Steve Burton, the show features weekly sit-downs with Bill Belichick, including the popular "Belestrator" segment where the coach breaks down upcoming opponents with Scott Zolak. T "Patriots All-Access" airs Fridays from 7-8 p.m. on WBZ-TV and Sunday from 9-10 a.m. on myTV38 in Boston. Check local listings for airtime.

### PATRIOTS THIS WEEK

Insider information. Passionate debate. Timely analysis. That's what "Patriots This Week" delivers. The show is hosted by Bob Socci and features former Patriots QB Scott Zolak and Levin Reid for this fast-paced, half-hour of football talk. The show airs on Friday at 8:00 p.m. on TV-38.

### PATRIOTS.COM

#### **NEWS**

Patriots.com features daily updates and exclusive content offering everything from breaking news to player features and the popular "Unfiltered Mailbag" postings.

#### **VIDEO**

The Patriots offer video ready for any device with a screen. Live video includes every Bill Belichick and Mac Jones press conference, the Dunkin Pregame Show and the Postgame Show presented by Cyberseason, along with other events such as special episodes of Patriots All Access and the Patriots Hall of Fame induction ceremony. On demand video ranges from daily news updates, special features, player interviews, game highlights and Patriots Cheerleaders. Video offerings also include exclusive content such as postgame locker room celebrations and the "Belichick Breakdown" where Coach gives his unique insight into opponents and plays.

### **AUDIO**

Live, original radio shows and on demand podcasts produced from the studios at Gillette Stadium are available on Patriots.com, the Patriots app, iTunes, Spotify and other podcast platforms. The line-up includes "Patriots Unfiltered." the team's flagship show featuring the content producers from Patriots.com and "Patriots Playbook" with John Rooke. New for 2022: Find Patriots radio programming on SiriusXM's Patriots channel! Also, Patriots Senior Editor, Paul Perillo and Executive Producer Matt Smith, team up to host "Pats From the Past,", sitting down for extended conversations with former Patriots. Perillo and Smith's combined 40 years of experience with the team makes for great interviews with fan favorites over the decades. Additional audio content includes video conferences and conference calls, player interviews, Training Camp-cast, Patriots Prospect Reports and special live NFL Draft shows. Patriots audio ... anytime, anywhere. Check Patriots.com for in-season and offseason schedules.

### **PHOTOS**

The Patriots in-house photographers produce the largest selection of Patriots game action and behind-the-scenes photos in the world. Hundreds of player and cheerleader galleries will keep you clicking!

### **PATRIOTS SOCIAL MEDIA**

The Patriots social media accounts bring the fans closer to the team with unmatched behind-the-scenes access. From press releases and roster transactions to action photos and exclusive videos. Patriots social media is a must follow for all Patriots fans. The Patriots are active on multiple platforms, providing on-field statistics and milestones, offthe-field lifestyle content as well as information, news and updates. Follow the team's official accounts: Facebook (NewEnglandPatriots), Twitter (@patriots), Instagram (@patriots), Snapchat ('patriots'), You-Tube (patriots), TikTok (@patriots) and Pinterest (patriots).

### PATRIOTS MONDAY ON WEEL

WEEI Sports Radio broadcasts Patriots Monday each week, offering fans unique insight and analysis from Bill Belichick and Patriots players. WEEI will broadcast Patriots Monday each Monday, kicking off with The Greg Hill Morning Show at 6 a.m., followed by Andy Gresh and Rich Keefe at 10 a.m. and Lou Merloni, Christian Fauria and Meghan Ottolini from 2 to 6 p.m.

### PATRIOTS FRIDAY ON WEEL

WEEI also broadcasts Patriots Friday each week, offering fans a look ahead at the weekend's game, match ups and rivalries. Various Patriots players will be featured on air. WEEI will broadcast Patriots Fridays each week throughout the season with.

### 98.5 THE SPORTS HUB PATRIOTS RADIO NETWORK





### FLAGSHIP STATION OF THE NEW ENGLAND PATRIOTS

98.5 The Sports Hub is the Patriots flagship station, broadcasting every Patriots game across its radio network and featuring broadcasting duo Bob Socci and Scott Zolak. Three hours prior to kickoff, during halftime and after the game, Marc Bertrand and Chris Gasper nd

will be serving up all the timely news and notes, while Jim Murray will join Joe Murray for the postgame news, including live sound from the postgame press conferences.					
FLAGSHIP STATION					
WBZ-FM	Boston	98.5 FM	NEW !	HAMPSHIRE	
			WFNQ	Nashua	106.3 FM
MASSAC	HUSETTS		WPKQ	North Conway	103.7 FM
WBZ-FM	Boston	98.5 FM	WSAK	Hampton	102.1 FM

WSHK

WNNH

WLNH

WINQ

MITCH

WINQ

.5 FM
.0 1 111
2.1 FM
0 AM
05.3 FM
O AM
0 AM
.3 FM
O AM
5.1 FM
90 AM
80 AM

	urg 1280 AM/105.3 FM
WNAW North	Adams 1230 AM
WBSM New E	Bedford 1420 AM
WPVQ Green	field 95.3 FM
WSAR Fall Ri	ver 1480 AM
WXTK Hyanr	nis 95.1 FM
WMRC Milford	d 103.1 FM/1490 AM
WTAG Worces	ster 94.9 FM/580 AM

WISV	Claremont	94.3, 94.5 FIVI/
		1230 AM
VERM	IONT	
WCPV	Burlington	101.3 FM
WDEV	Waterbury5	550 AM/96.1 FM
WDVT	Rutland	94.5 FM

Concord

Laconia

Keene

Portsmouth/Dover 105.3 FM

Clauses 042 04 F FM/

99.1 FM

98.3 FM

98.7 FM

1490 AM

### MAINE

WBLM	Portland	102.9 FM
WEBB	Augusta	98.5 FM
WWMJ	Bangor	92.9 FM
WOZI	Presque Isle	101.9 FM

### RHODE ISLAND

	WPRO	Providence	630, 790 AM
	WPRO	Providence	99.7 FM

Brattleboro

### CONNECTICUT

WTIC	Hartford	1080 AM
WINY	Putnam	1350 AM
WGCH	Greenwich149	90ΔM/105 5FM

### NEW YORK

	<i>i</i> OAA	
WHTK	Rochester	1280 AM



### WINNINGEST MEN'S PRO SPORTS TEAMS SINCE 1994

### PATRIOTS ARE WINNINGEST MEN'S PRO SPORTS FRANCHISE SINCE 1994

Since the 1994 season, the Patriots have won 68.0 percent of their regular season games (316-149), which is the highest winning percentage in men's major American professional sports over that period. Since 1994, there have been 148 franchises that have fielded teams in the five major American sports leagues (NFL, MLB, NBA, NHL and MLS) and completed more than two full seasons of competition. On the women's side the Toronto Six (27-5-3) and the Boston Pride (88-29-10) of the PHF hold the two highest winning percentages of all women's professional sports teams.

### HIGHEST WINNING PERCENTAGE IN MEN'S MAJOR AMERICAN PROFESSIONAL SPORTS, 1994-PRESENT

(Regular Season - Includes National Football League, Major League Baseball, National Basketball Association, National Hockey League and Major League Soccer)

### Records updated through games completed on January 1, 2023

Rk	Records since 1994		w	L	T/OTL	PCT.
1	New England Patriots	NFL	316	149	0	0.680
2	San Antonio Spurs	NBA	1481	783	0	0.654
3	Green Bay Packers	NFL	296	167	2	0.639
4	Pittsburgh Steelers	NFL	291	171	3	0.629
5	Vegas Golden Knights	NHL	241	137	34	0.626
6	Los Angeles FC	MLS	79	43	36	0.614
7	Detroit Red Wings	NHL	1142	701	301	0.603
8	Boston Bruins	NHL	1110	733	308	0.588
9	New York Yankees	MLB	2659	1866	0	0.588
10	Dallas Stars	NHL	1114	751	287	0.584
11	Utah Jazz	NBA	1328	945	0	0.584
12	Pittsburgh Penguins	NHL	1122	772	255	0.581
13	Colorado Avalanche/Quebec Nordiques	NHL	1128	776	259	0.581
14	St. Louis Blues	NHL	1108	761	290	0.580
15	Washington Capitals	NHL	1104	768	275	0.578
16	Seattle Sounders FC	MLS	211	141	104	0.577
17	Indianapolis Colts	NFL	266	198	1	0.573
18	Kansas City Chiefs	NFL	265	200	0	0.570
19	Philadelphia Flyers	NHL	1050	761	320	0.568
20	Los Angeles Lakers	NBA	1284	979	0	0.567
21	New Jersey Devils	NHL	1072	784	288	0.567
22	New York City FC	MLS	117	82	62	0.567
23	Miami Heat	NBA	1288	986	0	0.566
24	Nashville FC	MLS	33	21	37	0.566
25	Baltimore Ravens	NFL	243	189	1	0.562
26	Nashville Predators	NHL	912	693	234	0.560
27	Minnesota Wild	NHL	835	638	218	0.558
28	Atlanta Braves	MLB	2523	2003	0	0.557
29	Philadelphia Eagles	NFL	257	205	2	0.556
30	San Jose Sharks	NHL	1053	813	285	0.556
31	Los Angeles Dodgers	MLB	2515	2015	0	0.555
32	Denver Broncos	NFL	258	207	0	0.555
33	Oklahoma City/Seattle Thunder	NBA	1256	1008	0	0.555
34	Dallas Mavericks	NBA	1262	1024	0	0.552
35	Dallas Cowboys	NFL	256	209	0	0.551
36	Seattle Seahawks	NFL	255	209	1	0.549
37	Atlanta United FC	MLS	83	64	46	0.549
38	Houston Rockets	NBA	1243	1021	0	0.549
39	Los Angeles Galaxy	MLS	377	297	180	0.547
40	Boston Red Sox	MLB	2473	2055	0	0.546
41	Toronto Maple Leafs	NHL	1036	839	277	0.546
42	Indiana Pacers	NBA	1235	1030	0	0.545
43	Minnesota Vikings	NFL	253	210	14	0.545
44	New York Rangers	NHL	1050	857	259	0.545
45	St. Louis Cardinals	MLB	2459	2066	0	0.543
46	Vancouver Canucks	NHL	1010	843	283	0.539
46	Portland Trail Blazers	NBA	1215	1050	0	0.536
47	Montreal Canadiens	NHL	991	840	289	0.536
48	Anaheim Ducks	NHL	998	847	300	0.535
49	Cleveland Guardians/Indians	MLB	2415	2110	0	0.534
50	Phoenix Suns	NBA	1216	1063	0	0.534

**NOTES:** This analysis uses NFL rules when calculating winning percentage, counting ties as a half-win and a half-loss. For NHL teams, overtime losses (OTL) and ties from 2001-2004 (the NHL abolished ties in 2005-2006 and instituted a shootout system) are counted as ties when calculating winning percentage.

### HIGHEST WINNING PERCENTAGE AMONG BOSTON-AREA MAJOR PROFESSIONAL SPORTS TEAMS, 1994-PRESENT

(Rankings listed below are each team's overall ranking among the 148 men's major American pro sports teams that have completed more than two full seasons of competition)

### Records updated through games completed on January 1, 2023

Rank	Team	Lg.	W	L	T/OTL	Pct.
1	New England Patriots	NFL	316	149	0	0.680
8	Boston Bruins	NHL	1110	733	308	0.588
40	Boston Red Sox	MLB	2473	2055	0	0.546
57	Boston Celtics	NBA	1199	1089	0	0.524
94	New England Revolution	MLS	324	344	188	0.488