






WEEK 14
GAME 13
VS. BAL
SUNDAY
DEC. 12
I P.M. ET

WEEK 15 GAME 14 VS. LV SAT OR SUN DEC. 18 OR 19 TIME TBD





WEEK 18 GAME 17 VS. CIN SUNDAY JAN. 9 I P.M. ET



AT NEW ENGLAND PATRIOTS
WEEK 10, GAME 10
SUNDAY, NOV. 14, 2021, 1 P.M. ET
GILLETTE STADIUM
FOXBOROUGH, MASS.

NOTABLE STORYLINES AND GAME INFORMATION

- The Browns (5-4) travel to Foxboro, Mass. this week to face the New England Patriots (5-4) at Gillette Stadi-um. Week 10 will mark the 26th game between the two, with Cleveland holding the advantage in the all-time series, 13-12. With New England winning the last three meetings, Cleveland is looking for their first victory against the Patriots since the 2010 season, when they won 34-14.
- Last week the Browns topped the Bengals 41-16 in Cincinnati. The team hit on all cylinders as they became the first club since the 1967 San Diego Chargers to record a defensive score (Denzel Ward interception re-turned for touchdown, 99 yards), receiving touchdown (Donovan Peoples-Jones, 60 yards) and rushing touch-down (Nick Chubb, 70 yards) all of 60-plus yards in a single game. In addition, the Browns are the fourth team NFL history to record a passing touchdown, rushing touchdown and defensive touchdown of 60-plus yards all in the same game.
- Through nine games, the Browns have one of the league's best rushing attacks, ranking first in the NFL in rushing yards (1,442), rushing average (5.28) and rushing touchdowns (16). Since 1999, the 16 rushing touchdowns are only behind the 2004 Kansas City Chiefs (18) for the most rushing touchdowns by a team in the first nine games of a season.
- The team's 3,421 total net yards on offense through nine games are the most by any Browns team in that span. The unit is also leading the AFC and is third in the league with an average of 31.5 points per away game.
- The Browns defense set the tone last week, accounting for five sacks and adding three takeaways that led to 13 points off of turnovers. The unit leads the AFC (tied for second in NFL) in sacks with 27.
- QB Baker Mayfield finished the day 14 of 21 for 218 yards with two touchdowns and a season-high 132.6 rating. He's now No. 5 on the Browns' all-time passing TD leaderboard. He also threw his 84th career touch-down last week, passing Cam Newton (82) for sole possession of fifth on the list of most passing TDs by a No.1 overall pick in their first four years in NFL history.
- NFL sack leader DE Myles Garrett upped his season total to 12 after logging 1.5 against Cincinnati. He's notched at least one sack in the last five games and is now just 2.0 behind Reggie Camp (14 in 1984) for the Browns single season record.

TABLE OF CONTENTS

How they compare	5
Notable connections	6
Head-to-head	6 7
Series history	7
The last time	7
Probable starters	8-10
What to look for	11
Team notes	12-13
Player notes	14-20
Head coach bio	21-22
Rosters	23-26
How the team was built	27
Depth chart	28
Pronunciation guide	28
Participation	29
Transactions	30-35
The last time	36-38
Statistics	39-41
Game summaries	42-46
Supplemental stats	47-60
Supplemental bios	61

BROADCAST INFORMATION



TELEVISION

CBS (WKYC Cleveland)

- PLAY-BY-PLAY Ian Eagle
- ANALYST Charles Davis
- SIDELINE REPORTER Evan Washburn



NATIONAL RADIO

ESPN Radio Network

- PLAY-BY-PLAY Jay Alter
- ANALYST Rob Ninkovich
- SIDELINE REPORTER Dan Graziano



LOCAL RADIO

University Hospitals Cleveland Browns Radio Network

- FLAGSHIP STATIONS 92.3 The Fan (WKRK-FM), 850 ESPN Cleveland and WNCX (98.5 FM).
- PLAY-BY-PLAY Jim Donovan
- ANALYST Doug Dieken
- SIDELINE REPORTER Nathan Zegura

- CB Denzel Ward returned a 99-yard interception for a touchdown on the opening drive of the game, his first interception of the season. It was the second-longest interception return in team history, behind Brodney Pool's 100-yard interception for a TD on Nov. 18, 2007 and was the longest in the NFL since Houston S Justin Reid returned one 101 yards on Nov. 18, 2018.
- RB Nick Chubb ranks third in the league in rushing yards with 731, despite missing Weeks 6-7. After reach-ing the end zone twice in Cincinnati, he passed Otto Graham (33) for sole possession of the fifth-most rush-ing touchdowns in Browns history. Chubb places second in the NFL with an average of 103.0 rushing yards per game and is tied for the NFL lead with 22 rushes of 10-plus yards.
- S John Johnson snagged his second interception of the season and returned it for 31 yards. In addition, Johnson forced a fumble on Jamar Chase in the second quarter, marking the first game of his career record-ing an interception and a forced fumble.
- CB Troy Hill posted two sacks, a single-game career high and LB Anthony Walker Jr. tallied a season-high 14 tackles, his third double-digit tackle performance of the season, while adding one sack.
- TE David Njoku scored his second touchdown of the season and led the team in catches (21) and receiving yards (32) on the day.

UPCOMING MEDIA SCHEDULE

WEDNESDAY, NOV. 10

- 11:10 a.m. Select players available
- 1 p.m. Kevin Stefanski available
- 1:35 p.m. Practice

THURSDAY, NOV. 11

- 11:10 a.m. Select players available
- 12:30 p.m. Mike Priefer available
- 12:45 p.m. Alex Van Pelt available
- 1 p.m. Joe Woods available
- 1:35 p.m. Practice

FRIDAY, NOV. 12

- Before practice Bill Callahan and Jason Tarver available
- 11 a.m. Practice
- After practice Kevin Stefanski and select players available

SATURDAY, NOV. 13

No media availability

SUNDAY, NOV. 14

• 1 p.m. - Cleveland Browns at New England Patriots

All times and availability are Eastern unless noted, approximate and subject to change. Please feel free to confirm times with the Browns communications staff.

MEDIA PRACTICE ACCESS AND REPORTING POLICY

In your coverage of daily practice sessions, we ask for your cooperation in observing the following practice policies:

- Practice sessions are open to approved local media through the individual period of practice (approximately 30 minutes).
- Do not report on offensive or defensive strategy without addressing questions to the head coach. This includes describing formations, personnel groups, deployment of personnel, starting lineups, players working in first-team, second-team or third-team, or non-conventional plays.
- Do not quote, paraphrase or report the comments made by coaches or players during a practice session.
- No reporting during the open portion of practice. This includes tweeting, blogging, radio updates or phone interviews (exception made for tweeting on injured players return to practice participation).
- Media are prohibited from interacting with players and coaches during practice.
- Media are asked to silence cell phones before entering the practice area.
- Only pre-approved media are permitted to attend practice and must be approved 24 hours in advance of any practice. All requests to attend practice must be submitted to Rob McBurnett via email (rmcburnett@clevelandbrowns.com) at least 48 hours in advance.
- · All requests to conduct live shots from facility, including the parking lot, must be submitted to Rob McBurnett via email.
- All media will be screened upon entering the Browns practice field, including a pre-screening form prior to heading to the facility. All media are subject to the same standards and policies as Browns staff, stadium employees and other individuals.
- The Browns reserve the right to change their access policy without prior notice.


HOW THEY COMPARE



KEVIN STEFANSKI

KEVIN STEFANSKI: 16-9, SECOND SEASON AS A HEAD COACH. SECOND WITH THE BROWNS. On January 13, 2020, the Cleveland Browns announced the hiring of Kevin Stefanski as the 18th full-time head coach in franchise history. In his first season with the Browns, he led the club to their first playoff appearance since 2002 and first playoff victory in 26 years, earning him AP Coach of the Year. The 38-year old victory in 26 years, earning him AP Coach of the Year. The 38-year old spent 14 seasons in various roles with the Minnesota Vikings prior to Cleveland. Stefanski joined the Vikings in 2006 as an assistant to the head coach and elevated up the coaching ladder, serving as assistant quarterbacks coach (2009-13), tight ends (2014-15) and lone season (2016) coaching running backs. From 2017-18, he coached the quarterbacks and added the role of interim offensive coordinator for the final three games in 2018 before being named the team's offensive coordinator in 2019. Stefanski played defensive back at University of Pennsylvania back at University of Pennsylvania.

BILL BELICHICK: 285–140, 27TH SEASON AS A HEAD COACH, 22ND WITH THE PATRIOTS. Bill Belichick was named the head coach of the New England Patriots on Jan. 27, 2000. This is Belichick's 22nd season with the Patriots and 27th as a head coach in the NFL. Belichick is a seven-time Super Bowl champion in New England (2001, 2003, 2004, 2014, 2016, 2018 and 2019). Belichick is also a three-time recipient of the AP NFL Coach of the Year award (2003, 2007 and 2010). Before becoming head coach in New England, Belichick spent five years as the head coach of the Cleveland Browns from 1991-95. Belichick posted a record of 36-44 in Cleveland, including the 1994 season where the Browns finished 11-5. Belichick previously coached in various special teams and receiving roles for the Baltimore Colts (1975), Detroit Lions (1976-77) and Denver Broncos (1978). In 1979, Belichick was hired by the New York Giants, where he coached for 12 seasons as a was hired by the New York Giants, where he coached for 12 seasons as a special teams coach, linebackers coach and defensive coordinator from 1985-90. After coaching for the Browns, Belichick spent the 1996 season with the Patriots as an assistant head coach and defensive backs coach. Before becoming head coach for the Patriots in 2000, Belichick served as the defensive coordinator for the New York Jets from 1997-99.



BILL BELICHICK

STEFANSKI BY THE NUMBERS

CAREER RECORD

2021 RECORD

CAREER RECORD ON THE ROAD

CAREER RECORD VS. PATRIOTS

BELICHICK BY THE NUMBERS

021 RECORD

RECORD AT HOME

REER RECORD VS. BROWNS











COACHING EXPERIENCE





NOTABLE CONNECTIONS

- Browns pass game coordinator/wide receivers coach Chad O'Shea was the Patriots' wide receivers coach from 2009-2018.
- Browns LS Charley Hughlett spent time on the Patriots' practice squad in 2014, while CB Troy Hill spent one week on Ne England's active roster in 2015. Additionally, G Hjalte Froholdt was a fourth-round (118th overall) pick by the Patriots in 2019 and played in eight games for them last year.
- Patriots Head Coach Bill Belichick served as the Browns HC from 1991-1995.
- Patriots LB Jamie Collins, Sr. played for the Browns from 2016-2018, while DT Carl Davis was also with the Browns in 2018.
- Patriots QB Brian Hoyer played for the Browns from 2013-2014. Hoyer is also a native of Cleveland and attended St. Ignatius High School.
- Patriots offensive coordinator/quarterbacks coach Josh McDaniels is a native of Barberton, OH and attended college at John Carroll University.
- Patriots tight ends/fullbacks coach Nick Caley is a native of Canton, OH and attended college at John Carroll University.
- Browns DT Malik Jackson and Patriots WR Nelson Agholor played on the Eagles together in 2019.
- Browns DE Takkarist McKinley and Patriots WR Nelson Agholor played together on the Raiders in 2020.
- Browns TE Austin Hooper and DE Takkarist McKinley played with Patriots DB Justin Bethel on the Falcons in 2018.
- Browns LB Malcolm Smith played with Patriots WR Kendrick Bourne on the 49ers from 2017-2018. Browns K Chase McLaughlin also played on the 49ers with Bourne during the 2019 season.
- Browns LB Anthony Walker, Jr. and K Chase McLaughlin played with Patriots DL Carl Davis on the Colts during 2019.
- Browns S Ronnie Harrison, Jr. and LB Malcolm Smith played with Patriots DL Carl Davis on the Jaguars in 2019. Patriots DB Cody Davis also played on the Jaguars from 2018-2019.
- Browns CB Troy Hill played with Patriots DB Cody Davis on the Rams from 2016-2017. Browns S John Johnson III played with Davis on the Rams during the 2017 season.

- Browns DT Malik Jackson and Patriots OL James Ferentz played together on the Broncos during 2015. Browns FB Andy Janovich played with Ferentz on the Broncos during 2016.
- Browns WR Jarvis Landy played with Patriots DT Davon Godchaux on the Dolphins during the 2017 season.
- Browns DE Jadeveon Clowney and Patriots QB Brian Hoyer played together on the Texans during the 2015 season.
- Browns LB Malcolm Smith played with Patriots QB Brian Hoyer on the 49ers in 2017.
- Browns K Chase McLaughlin and LB Anthony Walker, Jr. played with Patriots QB Brian Hoyer on the Colts in 2019.
- Browns DT Malik Jackson and Patriots CB Jalen Mills played together on the Eagles from 2019-2020.
- Browns T Jack Conklin and Patriots TE Jonnu Smith played together on the Titans from 2017-2019. Browns DE Jadeveon Clowney played with Smith on the Titans in 2020.

HEAD TO HEAD

A head-to-head look at each teams' top offensive and defensive weapons:

Att Yds

TD

Int Rate

Cmp

PASSING

QB

4	<u> </u>	,,,,,,			2110	
Baker Mayfield	150	225	1,917	8	3	99.4
Mac Jones	204	300	2,135	10	7	89.8
RUSHING						
RB		\tt	Yds	Α	vg	TD
Nick Chubb	1	.20	721	6	.01	6
Damien Harris	1	.33	547	4	.11	7
RECEIVING						
WR	F	Rec	Yds	Yds	/Rec	TD
Jakobi Meyers	ı	46	434	9	.43	0
David Njoku		21	341	16	3.24	2
TACKLES						
Player	Α	sst	S	olo		Tot
Anthony Walker Jr.		19		37		56
Kyle Dugger		13		40		53
SACKS						
Player						Sacks
Myles Garrett						12
Matt Judon						9.0
PASS DEFE	NSES	6				
Player						PD
J.C. Jackson						12
Greedy Williams						6
INTERCEPT	IONS	3				
Player						Int
J.C. Jackson						5
John Johnson						2

SERIES HISTORY

GAME RESULTS VERSUS THE NEW ENGLAND PATRIOTS

	DATE	RESULT	SCORE
New England Patriots	11/21/71	W	27-7
at New England Patriots	11/10/74	W	21-14
New England Patriots	9/26/77	W	30-27 OT
at New England Patriots	9/7/80	L	17-34
New England Patriots	11/21/82	W	10-7
at New England Patriots	11/20/83	W	30-0
New England Patriots	10/7/84	L	16-17
New England Patriots	10/6/85	W	24-20
at New England Patriots	10/4/87	W	20-10
at New England Patriots	9/8/91	W	20-0
at New England Patriots	10/25/92	W	19-17
New England Patriots	12/19/93	L	17-20
New England Patriots	11/6/94	W	13-6
^ New England Patriots	10/1/95	W	20-13
at New England Patriots	9/3/95	L	14-17
New England Patriots	10/3/99	L	7-19
New England Patriots	11/12/00	W	19-11
at New England Patriots	12/9/01	L	16-27
at New England Patriots	10/26/03	L	3-9
New England Patriots	12/5/04	L	15-42
at New England Patriots	10/7/07	L	17-34
New England Patriots	11/7/10	W	34-14
at New England Patriots	12/8/13	L	26-27
New England Patriots	10/9/16	L	13-33
at New England Patriots	10/27/19	L	13-27
^ denotes playoff game			
REGULAR-SEASON TOTALS			.520
HOME	7-5-0		.583
AWAY PLAYOFFS	5-5-0 1-0-0		.500 1.000
FLATUFFO	T-0-0		1.000

BROWNS COMMUNICATIONS STAFF

PETER JOHN-BAPTISTE

SENIOR VICE PRESIDENT, COMMUNICATIONS

pjohn-baptiste@clevelandbrowns.com, (440) 891-5015

DAN MURPHY

DIRECTOR, FOOTBALL COMMUNICATIONS

dmurphy@clevelandbrowns.com, (440) 824-3659

ROB MCBURNETT

DIRECTOR, COMMUNITY & CORPORATE COMMUNICATIONS

rmcburnett@clevelandbrowns.com, (440) 824-6175

MIKE ANNARELLA

COORDINATOR, COMMUNICATIONS

mannarella@clevelandbrowns.com, (440) 891-5096

DOMINIQUE PAGE COORDINATOR, COMMUNICATIONS

dpage@clevelandbrowns.com, (440) 891-5025

GREG KORN

INTERN, COMMUNICATIONS

gkorn@clevelandbrowns.com, (510) 919-5094

THE LAST TIME VS. THE PATRIOTS



BROWNS 13 PATRIOTS 27

Oct. 27, 2019 Gillette Stadium, Foxborough, Mass.



TEAM	1	2	3	4	F
Cleveland	0	7	3	3	13
New England	17	0	7	3	27

SCORING SUMMARY TEAM Q TIME PLAY

Patriots	1	6:35	M.Nugent 20 yd. Field Goal (12-71, 5:53)
Patriots	1	5:45	D.Hightower 26 yd. fumble return (M.Nugent kick)
Patriots	1	1:47	J.Edelman 8 yd. pass from T.Brady (M.Nugent kick) (2-11, 0:44)
Browns	2	7:44	D.Harris 21 yd. pass from B.Mayfield (A.Seibert kick) (6-54, 3:28)
Browns	3	8:37	A.Seibert 38 yd. Field Goal (12-55, 6:23)
Patriots	3	6:11	J.Edelman 14 yd. pass from T.Brady (M.Nugent kick)
Patriots	4	7:43	M.Nugent 29 yd. Field Goal (11-62, 5:27)
Browns	4	2:33	A.Seibert 47 yd. Field Goal (7-47, 1:34)

TEAM STATISTICS	CLE	CIN
FIRST DOWNS:	15	19
TIME OF POSSESSION:	27:45	32:15
TOTAL NET YARDS: (RU/PA):	310(159/151)	318(79/239)
SACKS/YARDS	3/20	5/43
PUNTS/AVERAGE:	4/44.5	5/45.4
PENALTIES/YARDS:	13/85	4/32
FUMBLES/LOST:	3/2	1/0

INDIVIDUAL STATISTICS

PASSING: CLE: B.Mayfield 20-31-194 (TD, INT) **NE:** T.Brady 20-36-259 (2 TD)

RUSHING: CLE: N.Chubb 20-131, B.Mayfield 1-18, D.Hilliard 1-10; NE: S.Michel 21-74, R.Burkhead 3-4. J.White 2-4. J.Edelman 1-(-3).

RECEIVING: CLE: J.Landry 5-65, O.Beckham Jr. 5-52, D.Hilliard 4-24, D.Harris 2-33 (TD), A.Callaway 2-11, N.Chubb 1-7, R.Higgins 1-2; NE: J.Edelman 8-78 (2 TD), J.White 4-75, P.Dorsett 3-43, M.Sanu 2-23, B.Watson 1-26, R.Burkhead 1-9, J.Meyers 1-5.

2021 NFL REGULAR SEASON RANKINGS

	BROWNS	PATRIOTS
Points PG	24.9 (13)	25.6 (10)
Total YPG	380.1 (11)	345.6 (19)
Rushing YPG	160.2 (2)	106.8 (19)
Passing YPG	219.9 (25)	238.8 (15)
Points APG	21.8 (10t)	18.9 (4)
Total Defensive YPG	309.7 (3)	340.3 (9)
Rushing Defensive YPG	84.8 (3)	108.9 (14)
Passing Defensive YPG	224.9 (9)	231.4 (11)
Turnover Ratio	O (17t)	+2 (12t)

PROBABLE STARTERS

OFFENSIVE STARTERS

WR JARVIS LANDRY Eighth year-vet registered five receptions for 65 yards Week 8 vs. Pit...Spent time on injured reserve Weeks 3-6... Five-time Pro Bowl selection (2015-19)...Only player in NFL history with at least 70 catches in each of his first seven NFL seasons... His 655 career receptions place him with DeAndre Hopkins, Julio Jones, and Travis Kelce as the only five players to have 655-plus catches since 2014.

LT JEDRICK WILLS JR. Part of Browns offensive line that has helped the Browns' rank first in the league with 16 rushing touchdowns...Inactive (ankle) Weeks 5-6...Second-year player out of Alabama...Named to PFWA's 2020 NFL All-Rookie team.

LG JOEL BITONIO Earned third consecutive Pro Bowl nod last season and became the first Browns guard named to three consecutive Pro Bowls since Hall of Famer Gene Hickerson (1966-71)...Longest-tenured Brown has not missed an offensive snap since the start of the 2017 season...Part of Browns rushing game that has totaled 20 games with more than 100 yards on the ground since last season...Started all 104 games appeared in since being drafted by the Browns in the second round (35th overall) of the 2014 NFL Draft.

C JC TRETTER Has played 100% of offensive snaps since joining the Browns in 2017...Part of an offensive line that contributed to the team's NFL-best 1,442 rushing yards this season...Voted NFLPA President in 2020.

RG WYATT TELLER Signed a four-year contract extension on Nov. 9, 2021...Earned second-team All-Pro honors in 2020...Part of offensive line that blocks for league's best 16 rushing touchdowns this season and tied for second since 2020 with 37...Fifth-round pick by the Buffalo Bills in 2018 and was traded to Cleveland prior to the start of the 2019 season.

G BLAKE HANCE Started at RT Weeks 7 and 9...Started at LT Weeks 5-6...Filled in for LT Jedrick Wills Jr. on multiple occasions Weeks 2-3...First-year player spent Weeks 1-16 on the Jets' practice squad prior to joining the Browns during Week 17 last season...Made NFL debut in AFC Wild Card game against Pit...Spent the entire 2019 season on the Jacksonville Jaguars' practice squad.

TE AUSTIN HOOPER Converted a two-point conversion Week 5 at LAC...Recorded his first touchdown reception of the season Week 3 vs. Chi...Started every game at TE this season...Two-time Pro Bowl selection (2018-19)...Third-round pick by Atlanta in 2016...Joined the Browns as an unrestricted free agent in 2020.

QB BAKER MAYFIELD Threw for 218 yards on 14-of-21 passing and two touchdowns with a 132.6 rating at Cin...Inactive (shoulder) Week 7 vs. Den...His 83 touchdown passes are fifth on the team's all-time list and fifth most by a No. 1 overall pick in their first four seasons...First-overall pick by the Browns in the 2018 NFL Draft.

WR DONOVAN PEOPLES-JONES Recorded a 60-yard touchdown catch Week 9 at Cin after being inactive (groin) Week 8 vs. Pit... Did not play Week 7 vs. Den after injuring groin during pregame warm-ups...Second-year wide receiver garnered career highs in receiving yards (101) and touchdowns (two) on four receptions Week 6 vs. Ari...Appeared in 19 games in two seasons with the Browns...Sixth-round (187th overall) selection by the Browns in the 2020 NFL Draft.

RB NICK CHUBB Led game in rushing with 14 carries for 137 yards and 2 TDs at Cin...Third in NFL with 721 rushing yards...Inactive (calf) Weeks 6-7...Earned back-to-back Pro Bowl nods (2019-20)... PFWA All-AFC teams 2019-20...Second-round pick in 2018 and signed three-year contract extension in 2021.

FB ANDY JANOVICH Helped the Browns to a league best 1,442 rushing yards this season...Played in 69 games with 24 starts in six-year career...Traded to Cleveland from Denver in March 2020.

OFFENSIVE RESERVES

TE HARRISON BRYANT Started Week 3 vs. Chi and Week 5 at LAC this season...Named to PFWA's 2020 NFL All-Rookie team...11 catches for 143 yards this season...Led all NFL rookie tight ends with three receiving touchdowns last season...Fourth-round selection (115th overall) by the Browns in the 2020 NFL Draft.

G MICHAEL DUNN Inactive (coach's decision) Weeks 3-4...Played on special teams vs. Hou after being inactive (back) Week 1 at KC... Started first-ever NFL contest in AFC Wild Card against Pit...Spent nine weeks on the Jacksonville Jaguars' practice squad in 2018.

RB DEMETRIC FELTON Browns primary punt returner...Carried the ball for the first time in career and finished Week 7 vs. Den with two rushes for 13 yards and three receptions for 13 yards... Recorded 103 punt return yards Week 3 vs. Chi, the most by a Brown since Sept. 20, 2015...Scored first NFL touchdown on first NFL reception Week 2 vs. Hou...Appeared in all nine games this season...Drafted by the Browns in the sixth round (211th overall) of the 2021 NFL Draft.

G HJALTE FROHOLDT Inactive (coach's decision) Weeks 7-9... Appeared in first game as a Brown Week 5 at LAC and played on special teams...Signed off the Houston Texans' practice squad during Week 5...Originally a fourth-round draft pick by the Patriots in 2019.

C NICK HARRIS Spent all of his playing time on special teams Weeks 1-4...Spent Weeks 5-9 on injured reserve (knee)...Protected Chase McLaughlin while he converted a career-long 57-yard field goal Week 3 vs. Chi...Originally drafted by the Browns in the fifth round (160th overall) in the 2020 NFL Draft.

WR RASHARD HIGGINS Started at WR Week 8 vs. Pit...Sixth-year vet scored his first touchdown of the season Week 5 at LAC...Appeared in all nine games this season...One of the Browns' longest tenured players...Appeared in 76 games with 13 starts since entering the league as a fifth round (172nd overall) selection by the Browns in 2016.

T JAMES HUDSON III Started at RT Week 6 vs. Ari...Filled in for LT Jedrick Wills Jr. Week 4 at Min and RT Week 5 at LAC after Jack Conklin injured his knee...Spent all of his playing time on special teams Weeks 2-3...Inactive (coach's decision) Week 1 at KC... Fourth-round (110th overall) selection by the Browns in the 2021 NFL Draft.

RB D'ERNEST JOHNSON Scored second career rushing touchdown Week 8 vs. Pit...Started first NFL game Week 7 vs. Den and scored first NFL touchdown, also rushing for a career-high 146 yards on 22 carries...Appeared in every game this season...Played in all 16 contests last season and averaged 25.1 yards as the team's primary kick returner.

QB CASE KEENUM Started his first game since Dec. 29, 2019 in Week 7 matchup vs. Den and completed 21-of-33 passes (63.6%) for 199 yards and a touchdown without an interception for a rating of 90.3...Saw action Week 6 vs. Ari and completed a pass for six yards...Ninth-year pro has appeared in 73 regular season games (63 starts) and two postseason games (both starts)...Came to the Browns as an unrestricted free agent in 2020.

TE DAVID NJOKU Leads team in receiving yards with 341 and receptions (21)...Has a career high 16.2 yards per catch through nine games this season...Collected a career-high 149 receiving yards Week 5 at LAC...Originally a first-round (29th overall) pick by the Browns in the 2017 NFL Draft.

WR ANTHONY SCHWARTZ Made NFL debut and recorded his first career reception on first NFL target Week 1 at KC...Finished at KC with three catches for 69 yards, and his 60 yards in the first quarter were the most by a Browns rookie in the first quarter of a game...Selected by the Browns in the third round (91st overall) of the 2021 NFL Draft.

DEFENSIVE STARTERS

DE MYLES GARRETT NFL leader in sacks with 12.0...His 54.5 career sacks are second most sacks in franchise history...2020 Browns Walter Payton Man of the Year is lone Brown with multiple double-digit sack seasons, reaching the mark in each of the past four seasons...Named to the 2020 PFWA All-NFL team and Sporting News 2020 All-Pro Team selection.

DT MALIK JACKSON 10-year vet tallied 17 tackles, a half-sack, and three pass breakups (tied for third on team) this season... Signed to the Browns this offseason after spending the previous two seasons with the Eagles...2018 Pro Bowler.

DT MALIK MCDOWELL Collected second-career sack Week 8 vs. Pit...Started the past eight games and tallied 19 tackles with two sacks and a fumble recovery this season...First-year player signed to the Browns in May...Selected by the Seattle Seahawks in the second round (35th overall) of the 2017 NFL Draft.

DE JADEVEON CLOWNEY Eighth-year vet signed to the Browns this offseason has 19 tackles and 3.5 sacks this season...Inactive (elbow/knee) Week 5 at LAC...Entered the league as the first overall draft pick by the Houston Texans in 2014...Four career touchdowns (three fumble recoveries and one interception return)...Three consecutive Pro Bowl appearances (2016-18).

MIKE ANTHONY WALKER JR. Leads team in tackles with 57... Tallied season-high 14 tackles Week 9 at Cin...Spent Weeks 2-4 on reserve/injured...Signed to the Browns in March after spending his first four years in the league with the Indianapolis Colts...Lone player in NFL last season to tally 15 tackles in two games.

SAM SIONE TAKITAKI Third-year pro started in Week 4 and recorded three tackles after being inactive (hamstring) Week 3 vs. Chi...Joined the Browns as a third-round (80th overall) pick by the Browns in 2019...Recovered a muffed punt in the first quarter vs. Hou...Led team and tied for sixth in the league with 12 special teams tackles in 2020.

CB DENZEL WARD Returned an interception 99 yards for a TD Week 9 at Cin, the second longest INT for touchdown in Browns' history...Inactive (hamstring) Week 8 vs. Pit...Fourth-year player amassed 26 tackles, half-sack and six pass deflections (tied for team lead) this season...The Cleveland native was selected fourth overall by the Browns in the 2018 NFL Draft...2018 Pro Bowler.

CB GREG NEWSOME II Tallied three tackles and two PBs in Week 8 contest vs. Pit...Inactive (calf) Weeks 4-5...19 total tackles and six pass breakups (tied for team lead) this season...Browns first-round (26th overall) selection in the 2021 NFL Draft...Second team All-American by Phil Steele and Football Writer Association of America in 2020.

S RONNIE HARRISON JR. Registered first sack of the season Week 3 vs. Chi...32 tackles, two pass deflections and one sack this season...Joined the Browns after being traded from Jacksonville prior to Week 1 of the 2020 season...Third-round pick by the Jacksonville Jaguars in 2018.

S JOHN JOHNSON III Fifth-year player out of Boston College has started every game this season and registered 30 tackles, two interceptions and a forced fumble...Was one of five players in 2020 to produce 100-plus tackles and more than eight pass deflections...Third-round pick selected by the Los Angeles Rams in 2017...Signed to the Browns as an unrestricted free agent in March 2021.

DEFENSIVE RESERVES

DT ANDREW BILLINGS Inactive (coach's decision) Week 6 vs. Ari and Week 9 at Cin...Did not play Week 3 vs. Chi...Opted out of the 2020 season...Has started 38 of 53 career games tallying 81 tackles and 3.5 sacks...Signed to the Browns as an unrestricted free agent in March 2020.

S GRANT DELPIT Made NFL debut and recorded first-ever sack and forced fumble Week 2 vs. Hou...Inactive (hamstring) Week 1 at KC...Spent the entire 2020 season on the Browns' injured reserve list after suffering an Achilles injury during training camp... Second-round (44th overall) draft choice by the Browns in 2020.

DT JORDAN ELLIOTT Contributed on defense in every game this season...Drafted by the Browns in the third round (88th overall) of the 2020 NFL Draft...Landed on the All-SEC first team (Associated Press) and the All-SEC second team (coaches) in 2019.

LB TONY FIELDS II Spent most of his time on special teams Weeks 3-4 and 7-9...Inactive (coach's decision) Weeks 1-2, and 5-6...Originally drafted by the Browns in the fifth round (153rd overall) of the 2021 NFL Draft...Played in nine games for West Virginia in 2020...Spent the 2017-19 seasons with the Arizona Wildcats.

CB A.J. GREEN Returned Week 9 at Cin after being inactive (shoulder/groin) Weeks 6-8...Appeared in Weeks 1-5...Leads team with five solo special teams stops...First-year player appeared in three games in 2020 and spent the rest of the season on the Browns' practice squad...Signed to the team as an undrafted free agent in 2020.

DE JOE JACKSON Inactive (coach's decision) Week 9 at Cin...Tallied first-career sack and one tackle Week 1 at KC...Third-year player appeared in every game this season and has seven tackles...Fifth round (165th overall) selection by the Dallas Cowboys in 2019.

CB TROY HILL Amassed a single-game career-high two sacks Week 9 at Cin...Led the league last season with three defensive touchdowns (two interceptions and a fumble recovery for a TD) on defense...Started all 16 games for the first time in career in 2020 and posted career bests in tackles (77), interceptions (three) and fumble recoveries (two).

S RICHARD LECOUNTE III Inactive Week 8 vs. Pit...Appeared in Week 6 matchup vs. Ari after being inactive (coach's decision) Weeks 2-3 and 5...Saw first NFL action Week 1 at KC...Rookie drafted by the Browns in the fifth round (169th overall) of the 2021 NFL Draft...Played in 44 games with 33 starts at Georgia.

LB ELIJAH LEE Signed from Browns' practice squad prior to Week 2 vs. Hou...Tallied a tackle vs. Hou and logged a special teams stop Week 1 at KC...Claimed via waivers by the Browns on Oct. 30, 2020.

DE TAKK MCKINLEY Inactive (groin) Week 8 vs. Pit...Collected his first full-sack of the season Week 4 at Min...Registered first sack (half-sack) as a Brown Week 3 vs. Chi...Signed by the Browns as an unrestricted free agent in March...Has seen action in 56 games with 26 starts since entering the league as a first-round (26th overall) pick by the Atlanta Falcons in the 2017 NFL Draft.

DE IFEADI ODENIGBO Inactive (coach's decision) Weeks 3-4 and 7...Spent the first two weeks of the season on the Browns' practice squad...Originally a 2017 seventh-round (220th overall) pick by the Minnesota Vikings.

LB MALCOLM SMITH Started 60th career regular season game vs. Pit...Inactive (abdomen) Week 6 vs. Ari...Snagged sixth career interception vs. Hou...Started 60 of 126 career regular season games with three starts in 11 postseason appearances...Super Bowl XLVIII MVP...Produced back-to-back 100-plus tackle seasons from 2015-16...Originally a seventh-round pick by Seattle in 2011.

DT TOMMY TOGIAI Inactive (coach's decision) Weeks 1-9... Originally drafted by the Browns in the fourth round (132nd overall) of the 2021 NFL Draft...Named second team All-Big Ten in 2020 by both the coaches and media.

CB GREEDY WILLIAMS Tied for team lead with six pass deflections this season...Tallied a career-high 10 tackles and first forced fumble Week 5 at LAC...Made first start since 2019 season and recorded his first career interception with six tackles Week 4 at Min...Missed all of 2020 with a shoulder injury...Selected by the Browns in the second round (46th overall) of the 2019 NFL Draft.

WILL MACK WILSON SR. Started at LB Week 7 vs. Den and collected four tackles...Played in every game this season... Collected 140 tackles, lone sack, interception, and forced fumble since being the fifth-round selection by the Browns in the 2019 NFL Draft.

SPECIAL TEAMS


P JAMIE GILLAN Handled all of Browns' punting duties since earning a roster spot as an undrafted free agent in 2019...Set Browns single-season net punting record with a 41.6 net average in 2019...One of two undrafted free agents selected to the 2019 PFWA All-Rookie team.

K CHASE MCLAUGHLIN Converted a career-long 57-yard field goal Week 3 vs. Chi...Joined Phil Dawson as the only Browns kickers to make at least two field goals of 50-plus (57 and 52) in Week 3...Has gone 25 for 25 on PATs and 13 for 15 on FGs this season... Claimed via waivers by the Browns in May 2021...Third-year player out of Illinois.

LS CHARLEY HUGHLETT Played in his 100th career game Week 4 at Min, becoming the 11th Brown to appear in that many games since 1999...Handled Browns long snapping duties in every game since 2015 in a total of 105 games played...Has logged a total of 20 career special teams stops...Signed to the Browns' active roster the Chiefs' practice squad on Dec. 24, 2014.

2021 AWARDS AND HONORS

- Myles Garrett: AFC Defensive Player of the Week for Week
- D'Ernest Johnson: NFL Fedex Ground Player of the Week for Week 7
- Baker Mayfield: Browns Salute to Service Award
- Greg Newsome: Maurice Bassett Award Winner (most outstanding rookie in training camp)



WR Jarvis Landry

- Breaks tie with Demaryius Thomas for sole possession of seventh on the list of players with the most games recording 5 or more catches in their first eight years.
- Four receptions from passing Larry Fitzgerald (658) and seven from Torry Holt (661) for the eighth-most receptions by a player in their first 117 career games.



DE Myles Garrett

- A forced fumble away from the most by a No. 1 overall pick in their first five seasons. Can also tie Bruce Smith for second most by a No. 1 overall in NFL history.
- Needs a sack to tie Dan Wilkinson (55.5) for fourth-most sacks by a No.1 overall pick in NFL history.
- A sack will surpass Derrick Thomas (55.0) for the most sacks by a first-round pick in their first 61 games. A half-sack ties Thomas.
- Can pass Tim Harris (55.0) for 14th most sacks by a player in their first five years.
- Two sacks from matching Dwight Freeney's 56.5 for eighth on the list of players in their first five years with the most sacks.



CB Denzel Ward

- Passes Eric Wright and Buster Skrine (47) with two passes defensed to tie with Leigh Bodden (48) for third-most in franchise history.
- Three pass deflections from matching Patrick Peterson and Jalen Ramsey and tie for third-most by a top-five pick



RB Nick Chubb

- A rush of 50-or-more yards will seal sole possession for most games in the league since he was drafted in 2018.
- Looking for his 41st game with 50-or-more rushing yards, the fourth-most by an active player behind Ezekiel Elliott (47), Adrian Peterson (45), and Le'Veon Bell (41) in their first 52 games.
- Looking for 100 scrimmage yards in each of his four road games this season.
- A game with 100 rushing yards will place him two behind Derrick Henry for the most games since the beginning of the 2018 season.
- A 70-yard rush can tie Jim Brown (four) for the most in Browns' history.

Team/Misc.

- Needs 361 total yards for the most in the first 10 games by a team in Browns' history.
- A rushing performance of 127 yards will be the second-most by a Browns team since the 1976 ran for 1,680 in the first 10 games.
- Five rushing first downs will be the most by any Browns team in the first 10 games of a season.
- Another game of 150-plus rushing yards will be the eighth this season, tying the 1947 team for the most recorded in the first 10 games of a season, and tied for the third-most by any Browns team in a season.
- Two sacks will tie the 1988 and 2001 teams (29.0) for thirdmost produced by a Browns team in the first 10 games of a season.

A LOOK AT THE 2021 CLEVELAND BROWNS

- The Browns' 160.2 rushing yards per game are second in the NFL through the ninth week of the season and their 152.6 average in the same category is third in the league since 2020.
- The team has a 5.28 rushing average entering Week 10, the best mark in the NFL. Since 2020, the Browns have a 4.97 average, third in the league.
- The team is first in rushing yards (1,442) in 2021 and third (3,816) since last year.
- The Browns are third in the NFL with 80 rushing first downs in 2021, as well as since last year (213).
- The Browns' 31.7 first-down percentage is eighth in the NFL in 2021, while their 31.9 percentage in the same category since last year is ninth.
- The Browns have rushed for 100 yards or more in 20 games since last season, tied for second in the NFL (Patriots), and in seven games in 2021, also tied for second with several teams. The team is 15-5 in those games since last year.
- The Browns have posted the most rushing touchdowns in the NFL this season with 16 and are tied for second since 2020 (37). The 16 rushing touchdowns are also tied for third (1955) in team history through nine weeks and are tied for the second most (2005 Seahawks and 2016 Bills) by any NFL team in the first nine weeks of a season since 2000.
- The Browns have rushed for at least 150 yards in seven games this season, the most in the NFL and tied for the most games in franchise history through nine games (1958 and 1947).
- The team's 224 points scored are the fourth most by a Browns team through the first nine weeks of a season since the merger.
- The Browns' 3,421 total net yards are the most by a Browns team through the first nine weeks of a season in club history.
- The Browns have scored at least 10 points in each of their last 17 games the 10th-longest streak by the team in history and tied for the fifth longest (2009-10) since the merger.


- With an average of 380.1 total net yards per game, the 2021 Browns rank first in the category in team history.
- The Browns' 3,564 scrimmage yards are the second most by the team in the first nine weeks of a season in club history (3,590 in 1981).
- The 2021 Browns rushing attack has the NFL lead with 46 rushes for at least 10 yards.
- The Browns are tied for second (Vikings) in the NFL in sacks (first in AFC) this season (27).
- The team's 27 sacks are the fifth most by a Browns team in the first nine weeks of a season in history.
- The Browns rank third in the NFL, allowing 84.8 rushing yards per game and sixth with 763 rushing yards allowed.
 The 84.8 rushing yards allowed per game are the fewest allowed by the team in the first nine games of a season since the merger.
- The Browns special teams are third in the NFL in punt return yards this season with 218, second in the NFL in opponent average start on kickoff (22.5) and second in the league with 11 tackles inside the 20 on kickoffs.
- The Browns have posted **227 rushes for 10-plus yards and 62 rushes for 20-plus yards** since 2018, both second in the NFL. Additionally, the team's 33 carries for 20-plus yards and 120 for 10-plus yards since last season are second and first, respectively, in the NFL. The Browns also registered 11 rushing attempts for 50-plus yards since 2018 (tied for first with Giants) and five since last year (first).
- The Browns offense has combined for a 4.84 rushing average since 2018, the second-highest average in the NFL. The unit has also posted 7,610 rushing yards, third in that span.
- The Browns have proven to be hard to take down since 2019, posting 4,142 rushing yards after contact since that time (third in the NFL). Since last year, the team ranks second in the category with 2,724. The Browns are first in 2021 (1,105). No other team has reached 1,000 yet this year.
- The 2020-21 Browns offensive line places **fourth in average time to throw (2.97)** in the NFL since last season.












60-YD
RECEIVING TD

In last week's win at Cincinnati, CB Denzel Ward (99-yard interception return), RB Nick Chubb (70-yard run) and WR Donovan Peoples-Jones (60-yard catch) each recorded touchdowns. The Browns became the first team in 54 years and the fourth team all time to record a touchdown reception, rushing touchdown and defensive touchdown each of at least 60 yards in a single game, joining Kansas City (October 30, 1966), Washington (November 27, 1966) and the San Diego Chargers in 1967 (October 15, 1967).

With last week's performance, the Browns became the NFL's only team in 2021 to have at least 16 rushing touchdowns, nine receiving touchdowns and a defensive score.



DE **Myles Garrett** continued to reach the quarterback in Week 9, contributing a 1.5 sacks and upping his league-leading season total to 12. His 12 sacks on the year broke his franchise record for most sacks in the first nine games of a season set in 2019 (10). Garrett also reached 54.5 career sacks in the game, the second most in team history and only trailing Clay Matthews (62) in team annals. In Week 6, Garrett collected his 50th (50.5) career sack. Only Reggie White (40) and Derrick Thomas (54) have reached the milestone faster than Garrett, who did it in his 57th game. His Week 3 outing this season was a recordsetting day, posting a career-high 4.5 sacks, a new single-game Browns record. His 4.5 sacks surpassed Andra Davis' four, a record that stood since 2003. His 54.5 career sacks are the most by an active player in his first 60 career games and the third most in NFL history in the category, behind Hall of Famers Reggie White (72.5) and Derrick Thomas (55). Additionally, he's posted the second-most sacks by a No. 1 overall pick in his first five years, behind Bruce Smith (57.5). His total is also fifth among all active first-round picks in the same span.







IN 2021



SACKS LEAD THE NFL and are tied for the third-most sacks (games 1-9) by a player in his fifth year or younger in history. They're also the most sacks by a player in the same category since Justin Houston had 12 in 2014.

TACKLES FOR LOSS ARE TIED FOR THE NFL LEAD and are the most by a Brown through the first nine games of a season (since 1999) since Jamir Miller (15) in 2001. Overall, they're third behind Miller and Courtney Brown (13) in the same category.

HIS

23

QUARTERBACK HITS LEAD THE

NFL and are the most by a Brown through the first nine games of a season since 2006. They're also the fifth most in the NFL in the same timeframe.

MAGIC MYLES ---

- **3** The number of years it had been since a Brown recorded a sack, forced fumble and fumble recovery in a game before Garrett did in Week 3 (first of his career) last year.
- **6** The number of games Garrett has registered two sacks and a forced fumble since his rookie year, tied for third in the NFL (Yannick Ngakoue and Chandler Jones).
- The number of sacks Garrett had in September 2019 and October 2020, the most by a Brown in any month in history. His September 2019 total is also tied for sixth among all active defenders in the month of September in any given year and his six last October are tied for fourth in the same category.
- The number of games he's recorded a forced fumble and a half-sack since he entered the league, tied for ninth in the NFL (J.J. Watt, Dante Fowler and Terrell Suggs).
- **11** The number of games Garrett has posted two or more sacks, the most by a Brown in his first five years and tied for second overall by a Brown.
- 19 The number of sacks Garrett has in September since 2017, best in the NFL since that time.
- 17 The number of years it had been since a Brown recorded two sacks, a forced fumble and a fumble recovery in a game before Garrett did in Week 3 (first of his career) last year.

THE GARRETT FILE

Garrett has 22.5 sacks in October since he was drafted in 2017 and 18.5 since 2018, first and second in the NFL, respectively. His 15 sacks in October since 2019 are the most in the NFL, as are his 11 since 2020. His six last year tied his total from Sept. 2019 for the most by a Brown in any given month in history. His six sacks also tied for fifth among all active players in the month of October in history.

Since entering the league in 2017, Garrett is fourth in the NFL with 54.5 sacks (second in the AFC), despite playing in the least amount of games than any other player in the top five (60 with Jones).

- His nine career strip-sacks are the most by a Brown since 2000.
- Tied for the fourth-most games with more than one sack in the NFL since 2017 (13).
- His 13 career multi-sack games are tied for the sixth most by a player in his first 59 games in history.
- Garrett's 13 career multi-sack games are the most by a Brown in history.
- \cdot He has 10 forced fumbles in his career, the most by a Brown since 2000.
- Garrett is one of only four players to have at least 54 sacks and 10 forced fumbles since 2017 (Donald, T.J. Watt and Jones).
- After just nine games into his fifth season, Garrett is already just one of eight players in history to have at least 54 sacks and 10 forced fumbles in his first five years. He's seen action in just 60 career games, fewest on the list, with the next highest number of games played being 69. Garrett is the only NFL player to have reached those numbers in 60 career games or fewer.

Garrett is one of just 19 players in history to reach 12 sacks in the first nine games of a season and is the only Brown to accomplish the feat. His 12 sacks rank tied for 11th in NFL history and at just 25 years old, Garrett is tied for the third-youngest player on the list, along with Elvis Dumervil (2009) and Justin Houston (2014).

Garrett posted 27.5 sacks in 30 games played on the road since 2017, fifth in the NFL, while his 27 in 30 games played in Cleveland are third in the span. His six forced fumbles at home are tied for the sixth most by a player since 2017.


Garrett is currently the only player in the NFL to have an active streak of four consecutive seasons with double-digit sacks and he is the only player in Browns history to accomplish the feat.

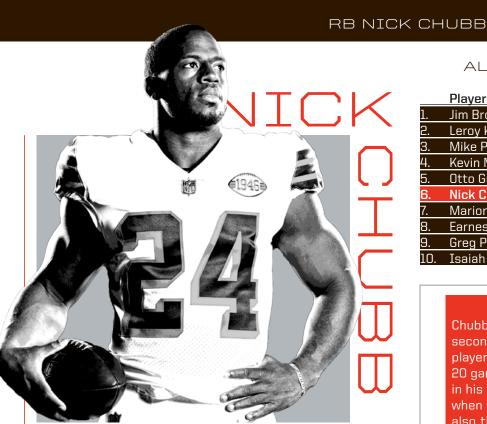
ALL-TIME BROWNS SACKS LEADERS

	Player	Sacks
1.	Clay Matthews (232 games)	62
2.	Myles Garrett (60 games)	54.5
3.	Michael Dean Perry (109 games)	51.5
4.	Rob Burnett (93 games)	40.5
5.	Carl Hairston (92 games)	37.5

ALL-TIME BROWNS SACKS LEADERS: SINGLE SEASON

	Player	Sacks
1.	Reggie Camp (1984)	14
2.	Myles Garrett (2018)	13.5
3.	Jamir Miller (2001)	13
4t.	Myles Garrett (2021)	12
4t.	Myles Garrett (2020)	12
4t.	Clay Matthews (1984)	12





RB Nick Chubb is currently third in the NFL with **721 rushing yards**, despite missing two contests. The tally follows a stellar performance by Chubb, rushing 14 times for 137 yards and a pair of scores versus the Bengals in Week 9. Chubb also passed Otto Graham (33) to take sole possession of the fifthmost rushing touchdowns in Browns history. His twotouchdown performance also broke a tie with Graham and Kevin Mack (seven) for the third-most games of multiple touchdowns in club annals. With his 70-vard touchdown run last week, he has now recorded three rushes of 70-plus yards in his career, one behind Jim Brown for the most in team history. Chubb owns the longest (92 yards in 2018) and third longest (88 vards in 2019) rushes in team history. Chubb's 6.01 rushing average (second), 34 rushing first downs (fifth), 22 rushes for 10-plus yards (tied for first), 103.0 rushing-yards-per-game average (second) and eight rushes for 20-plus yards (first) all rank in the top 10 in the NFL. Chubb is already second on the club's all-time rushing list among Browns in their first four years with 4,278 rushing yards (Jim Brown, 5,055), as well as second in the same category with 34 rushing touchdowns (Brown, 49). He's also sixth on the Browns all-time rushing yards list and is fifth in rushing scores. Chubb signed a three-year contract extension with the team in August.





ALL-TIME BROWNS RUSHING LEADERS: TD

	Player	TD
1.	Jim Brown (118 games played)	106
2.	Leroy Kelly (136 games played)	74 47
3.	Mike Pruitt (124 games played)	47
4.	Kevin Mack (99 games played)	46
5.	Otto Graham (126 games played)	44
6.	Nick Chubb (51 games played)	34
7.	Marion Motley (99 games played)	31
8.	Earnest Byner (99 games played)	34 31 27
9.	Greg Pruitt (118 games played)	25 21
10.	Isaiah Crowell (64 games played)	21

HUNDO

Chubb has 20 100-yard rushing games in his career, second in the NFL since 2018 and are the most by a player in his first four seasons since that time. His 20 games are also the third most by an active player in his first 51 career games and the Browns are 15-5 when Chubb rushes for 100 yards. The 20 games are also the third most by a Brown in his career. Chubb has the third-most games since 2018 with 100 rushing yards and a touchdown (13) and passed Mike Pruitt for sole possession of third on the Browns' all-time list in the same category in 2021.

50 FEAT

Chubb has reached 50 rushing yards in 40 games since he was drafted in 2018, the second most by a Brown in his first four years, only behind Jim Brown (41). The 40 games are also the most among all Browns in their first 51 games.

BIG-PLAY BACK

Chubb ranks first by a Brown since 1991 in carries for 10-plus yards with 123 and has the most carries for 20-plus yards (42) and 50-plus yards (nine) in the same timeframe. Since entering the league in 2018, Chubb ranks second in the NFL with 123 rushes for 10-plus yards, first with 42 rushes for 20-plus yards and tied for first with nine rushes for 50-plus yards.

ANYTHING BUT AVERAGE

Chubb's career rushing average (5.35) through his first four years is tops in Browns history (min. 750 attempts). It's also tied for the second highest (Jonathan Taylor) since 2018 (Lamar Jackson, 6.06) and is tied for the highest among all running backs (min. 300 attempts).



QB **Baker Mayfield** posted one of the best performances of his career last week, completing 14 of 21 passes for 218 yards and two touchdowns. He added a 132.6 QBR on the day and has now completed 150 passes for 1,917 yards and eight touchdowns in 2021. Mayfield (84) also passed Cam Newton (82) for sole possession of **fifth place on the list of most passing touchdowns by a No. 1 overall pick in their first four years in NFL history**. He also ranks **fifth in Browns history in career passing touchdowns** (83) and in passing yards (13,032). He's currently fifth in the NFL with 8.52 passing yards per attempt.



First Brown to reach the total in his first four years.



10 career games with 300 passing yards, second most by a Brown since 1950.

TIMES TWO

Since 2018, Mayfield is fourth in team history in games with at least two touchdown passes and is first by a Brown in his first four years (27 games).

6 FROM 6

Mayfield is already fifth in passing touchdowns (84) among No. 1 overall picks in their first four years in history.

100.0+

Since he was drafted, the Browns are 17-3 when Mayfield posts a 100.0-plus passer rating, 16-3 when he posts a 100.0-plus passer rating and a passing touchdown and 13-3 when he posts a 100.0-plus passer rating and multiple passing touchdowns. The team is also 10-2 when Mayfield completes at least 70 percent of his passes.

HOME SWEET HOME

In 27 games at FirstEnergy Stadium, Mayfield has completed 529 of 840 passes for 6,224 yards with 36 touchdowns and a 17-10 record as a starter.

NO. 1 PASSER


Mayfield's career passer rating of 90.5 is the highest in team history, while his passing yards (13,032) place fifth, his completions (1,082) place third and his touchdowns (83) place fifth. His completions are already a team record by a quarterback in his fourth year or younger, as well as his passing yards. His passing touchdowns total place second behind 0tto Graham (86).

SEASON STREAKS

Mayfield threw at least 20 touchdown passes in each of his first three seasons, the first Brown to do so. He was also the second Brown to reach the streak and the first since Brian Sipe's streak of three seasons from 1978-80. He tossed at least 3,500 passing yards for the third consecutive year in 2020, the first Brown to record the streak since Sipe from 1979-81 and just the second Brown ever. Mayfield was the first Brown to start his career with three straight seasons of 3,500 passing yards. Additionally, Mayfield threw 300 passing completions for the third consecutive year last year, the first Brown ever to record the streak. He was the first Brown to start his career with three straight seasons of 300 passing completions.

KEEP AWAY

Mayfield didn't throw an interception in five games from Games 8-12 last year, a new career high and tied for the second-longest streak by a Brown since 1970 (first time Vinny Testaverde in 1995). It was also tied for the second-longest streak in the league last year. The Browns were 4-1 in those games and the Browns were 7-2 last year when Mayfield didn't throw an interception. The team is also 15-4 all time in such games. His nine games without throwing an interception last year were a single-season career high. He also didn't throw an interception for 187 consecutive passing attempts last year, spanning seven games. The Browns were 5-2 during that stretch and it was the fourth-longest streak in franchise history.




Following a signature performance, in which he batted down three passes and returned one interception 99 yards for a touchdown, CB Denzel Ward is ranked fifth in the NFL in passes defensed since last season (24) and tied for fourth (Janoris Jenkins and Xavien Howard, 46) since he was drafted in 2018. Moreover, his 99-yard interception return was the longest in the NFL since Houston S Justin Reid returned one 101 yards on Nov. 18, 2018. He was the only player in the NFL last year to have three or more passes defensed in three games and is second in the NFL with six games of three-plus pass breakups since 2018. His six career games with three passes defensed rank third in team history and the Browns are 5-0-1 in those contests. His seven career games with at least a pair of pass breakups and an interception are third in team history and are the second most in the NFL since 2018.



MARDEN

- Ward has the most pass breakups versus the AFC North since he was drafted in 2018 with 23.
- Ward's 14 pass breakups versus the Bengals since 2018 are the most by any NFL player versus a single opponent.
- His 23 passes defensed versus the AFC North are also first in the NFL by a player versus his own division since 2018.
- Ward's 33 passes defensed versus the AFC are fourth by a player versus the AFC since 2018.
- Ward's 46 career passes defensed are tied for fourth in the NFL since 2018.
- Ward is ninth on the Browns' all-time passes defensed list.
- Ward has posted the most interceptions versus the AFC North since he was drafted in 2018 with six. His seven total takeaways also place first. His two interceptions returned for touchdowns are also first.
- His 46 passes defensed are also the second most by a Brown who has played in 45 career games or less since the merger and his eight interceptions are fifth in Browns history in the same category.
- Ward is also tied for seventh (Carlton Davis) in passes defensed by an active player in 45 career games or less since the merger.
- Ward led the league with three games consisting of at least three pass breakups last season. The three games tied a single-season high by a Brown.
- Ward is sixth on the Browns' all-time list of games with multiple pass breakups (13).
- Ward became the first Brown since Joe Schobert in Week
 12 of 2019 to have at least four passes defensed and an interception in a game in Week 11 last year.
- Ward posted five games with multiple passes defensed last year, the first time that's been done by a Brown since Buster Skrine (five) and Joe Haden (seven) in 2014.

WARD SET A CAREER HIGH OF 18 PASSES DEFENSED LAST YEAR AND HAS POSTED AT LEAST 11 IN EACH OF HIS FIRST THREE SEASONS. ONLY 22 OTHER PLAYERS SINCE 1970 HAVE HAD SUCH A STREAK IN THEIR FIRST THREE YEARS. WARD IS ALSO THE THIRD BROWN IN THE SAME CATEGORY TO ACCOMPLISH THE FEAT, JOINING JOE HADEN AND ERIC WRIGHT. OVERALL, WARD IS THE FOURTH BROWN TO HOLD THE STREAK.



Prior to being placed on IR following Week 2, WR Jarvis Landry's coveted streak of games with at least a pair of receptions came to an end, reaching 111 consecutive games. Landry had one catch before he exited the game with a knee injury in the first quarter and did not return. The streak ended as the fourth-longest of its kind in NFL history. Landry is the first player in history to have at least 70 catches in each of his first seven seasons. Additionally, Landry has registered at least 70 receptions, 750 receiving yards and three touchdowns every year he's been in the league (seven), tied for the eighthlongest streak in history and tied with DeAndre Hopkins for the longest active streak. The streak has only been reached 12 other times in history and is the first time a player has done it in each of his first seven seasons.













CATCHING ON

Landry ranks 10th in NFL history for most receptions in a player's first 116 career games (655) and sixth in a player's first 100 games (581).

A-8300RD YBAR

In Week 15 last year, Landry started his 100th career game and caught his 587th pass as a starter, the ninth-most receptions by a player in his first 100 starts since 1948. His 587 receptions tied for second with Brandon Marshall, trailing Marvin Harrison (598), in the same category in the first seven years of a player's career. His total is fourth since 2014 in the first 100 starts of a player's career, behind Julio Jones (668), DeAndre Hopkins (627) and Antonio Brown (589).

After throwing a touchdown pass in Week 4 and rushing for a touchdown in Week 17 last year, he became the first Brown with a rushing, receiving and passing touchdown in a season since Eric Metcalf in 1989 (10th time in franchise history).

Finished his seventh NFL season with 636 career receptions, the second most by a player in his first seven years in history. He also became just the fourth player in NFL history to reach 630 career receptions in his first seven seasons and the first player since he was drafted in 2014 to hit the mark.

TWO AT A TIME

Since Week 2 of his rookie season in 2014 until Week 2 this year, Landry caught at least two passes in 111 consecutive games. His streak was the best in the NFL since 2014 and was the second longest that's active.

2014-21 NFL RECEIVING LEADERS: CONSECUTIVE GAMES WITH 2+ REC

	Player	Tot	Streak
1.	Jarvis Landry	111	Sept. 14, 2014-Sept. 19, 2021.
2.	Antonio Brown	86	Spet. 7, 2014-Sept. 9, 2021

ALL-TIME NFL RECEIVING LEADERS: CONSECUTIVE GAMES WITH 2+ REC

	Player	Tot	Streak
1.	Tim Brown	147	Oct. 10, 1993-Oct. 27, 2002
2.	Jerry Rice	146	Sept. 8, 1991-Sept. 9, 2001
3.	Antonio Brown	125	Oct. 23, 2011-Sept. 9, 2021
4.	Jarvis Landry	111	Sept. 14, 2014-Sept. 19, 2021.
5.	Marvin Harrison	110	Oct. 20, 1996-Nov. 2, 2003
6.	Larry Fitzgerald	97	Nov. 21, 2004-Dec. 19, 2010

With 655 career receptions, Landry is one of just five players to have 650-plus catches since 2014, including DeAndre Hopkins (730), Julio Jones (695), Antonio Brown (654) and Travis Kelce (666).

Since the 1970 merger, Landry is the only player to have at least 375 receiving first downs (375) and 15 rushing first downs (16).

Landry's 3,355 career yards after catch rank second since he entered the league (Travis Kelce, 4,010).

In his 100th career game in Week 4 last year, Landry tossed his first career touchdown pass, a 37-yard pass. He has 146 passing yards since 2014, first in the NFL by a WR since that time. It was the first touchdown pass by a Browns WR since Mohamed Massaquoi in Week 16 of 2010 and the longest passing touchdown by a Browns WR in history. He's completed all four of his passes last year, becoming the first NFL wide receiver to complete four passes in a season since Terrelle Pryor in 2016 and the first receiver to complete at least four passes and have a perfect completion percentage in NFL history.

GAMES WITH 5+ REC Tot Player DeAndre Hopkins 90 Travis Kelce 80 79 Julio Jones 4. Jarvis Landry 2014-21 NFL RECEIVING LEADERS: GAMES WITH 5+ REC (FIRST EIGHT YEARS) Player Tot DeAndre Hopkins 87 Jarvis Landry Travis Kelce 2014-21 NFL RECEIVING LEADERS: GAMES WITH 5+ REC AND 50+ REC YDS. Player Tot DeAndre Hopkins 79 Julio Jones 78 Antonio Brown 3t. Travis Kelce 5t. Jarvis Landry Keenan Allen

2014-21 NFL RECEIVING LEADERS:

Landry reached 7,000 career receiving yards (7,221) last year, just the 30th player to reach the mark in his first seven seasons in NFL history and became the seventh player since he was drafted in 2014 to reach the milestone.

Since being drafted in 2014, Landry has been a top player in several receiving categories:

417 655 RECEPTIONS

4 987 TARGETS

375 FIRST DOWN RECEPTIONS

TH 7,221 RECEIVING YARDS



Kevin Stefanski was named the 18th full-time head coach in Cleveland Browns history on January 13, 2020. He spent the previous 14 seasons with the Minnesota Vikings, where he moved up the coaching ladder from assistant to the head coach to offensive coordinator.

In his first season with the Browns, Stefanski led the team to their first playoff appearance since 2002 and first playoff victory in 26 years. He notched the most wins (11) by a first-year Browns head coach since Hall of Famer Paul Brown had 12 in the team's inaugural season in 1946. Stefanski's winning percentage (.688) was the best since Blanton Collier (.714) in 1963 and the third-best overall in franchise history. Stefanski's 11 regular season wins were the most by a first-year head coach in 2020 and marked just the 11th time since 1970 a first-year coach has won 11 or more games. Stefanski was named the NFL Coach of the Year and joined Forrest Gregg (1976) as the second coach in franchise history to earn the honor.

Stefanski's first season was unlike any other in NFL history as he and the club had to navigate the new realities and protocols presented by the COVID-19 pandemic. During his first offseason program, he and the staff had to install a new offensive and defensive system entirely virtual. Stefanski and his coaching staff didn't meet most of the players in-person until training camp, which was completely revamped to adhere to the league's protocols. During the second half of the season, the Browns dealt with numerous stops and starts to their schedule, including complete closures of the team facility, because of positive COVID-19 tests.

Despite the new norms, Stefanski who serves as the team's playcaller, helped the Browns offense to some of its best numbers in generations. Cleveland's 408 points were its second-most in franchise history, while the club also finished with its secondbest total in scrimmage touchdowns (48) and tied for the second-most first downs (355). The Browns finished third in the league in rushing with an average of 148.4 yards per game (the team's best since 1978).

Stefanski helped several Browns earn individual honors as DE Myles Garrett and RT Jack Conklin were named first-team All-Pros by the Associated Press, while G Joel Bitonio and G Wyatt Teller each earned second team honors. Garrett, Bitonio and RB Nick Chubb were selected to the Pro Bowl.

He didn't just bring the team together on the field, he also brought them together in the community. As protests for social justice erupted all across the country during the summer of 2020, Stefanski carved out meeting time to allow the players time to discuss how they felt in the moment. They were also given time off during the funeral of George Floyd, whose controversial death spurred the movement. Stefanski then empowered them to "get in the arena" and use their platform to make a difference however they saw fit.

Stefanski joined the Vikings in 2006 as an assistant to the head coach and remained with the organization under three different head coaches. After serving as assistant quarterbacks coach from 2009-13, Stefanski spent two seasons (2014-15) coaching the tight ends and one season (2016) as running backs coach. From 2017-18, he coached the quarterbacks and added the role of interim offensive coordinator for the final three games before being named the team's offensive coordinator in 2019.

In 2019, the Vikings posted a 10-6 record and earned their first road playoff win since January 9, 2005, after defeating the Saints, 26-20, in New Orleans. Three offensive players were selected to the Pro Bowl as RB Dalvin Cook and FB C.J. Ham were each named to their first career Pro Bowl with Cook voted a starter. QB Kirk Cousins was also named to the Pro Bowl.

In his first full year under Stefanski, Cousins set a singleseason career high for passer rating with a 107.4 mark, fourth best in the NFL in 2019. Cousins also finished with a careerlow six interceptions, while adding 26 touchdowns and a 69.1 completion percentage, fourth in the NFL in 2019. He set a Vikings record for completions in a season with 425 and finished with the second-most passing yards (4,298) and passer rating (107.4) in Vikings history.

With 1,135 rushing yards, Cook became the eighth player in Vikings history to rush for 1,000 yards in a single season and the first since Adrian Peterson in 2015. Despite missing the final two games of the season, Cook finished fourth in the NFL with 13 rushing touchdowns and seventh in scrimmage yards with 1,654.

WR Stefon Diggs set a career high with 1,130 receiving yards, giving him back-to-back 1,000-receiving yard seasons for the first time in his career. Diggs finished fourth in the NFL with an average of 17.9 yards per reception in 2019.

Stefanski was elevated from quarterbacks coach to interim offensive coordinator in Week 15 of the 2018 season and promptly guided the unit to two of its best showings of the season. In his first game calling plays, Minnesota scored a season-high 41 points and recorded 418 yards of offense en route to a 41-17 victory over the Dolphins.

As quarterbacks coach in 2017, the Vikings were forced to go to their backup, Case Keenum, early in the season after starter Sam Bradford went down with an injury. Keenum, who had completed 58 percent of his passes previously owned a 9-15 career record as a starter, went on to complete nearly 68 percent of his throws with 22 touchdowns and seven interceptions while leading the Vikings to a record of 11-3.

In his lone season coaching the running backs in 2016, the Vikings battled injuries along the offensive line and to RB Adrian Peterson that caused the runner to miss 13 games. The running game leaned on veterans Jerick McKinnon and Matt Asiata as the duo combined for 941 yards and eight rushing touchdowns.

As tight ends coach, Stefanski helped develop Pro Bowl TE Kyle Rudolph. In 2015, his unit helped clear the way for Adrian Peterson to lead the NFL in rushing with 1,485 yards.

Stefanski was elevated to assistant quarterbacks coach in 2009, where he had a hands-on role in one of the most successful offense seasons in Vikings history. Veteran QB Brett Favre signed with the team in mid-August and finished the season with 4,202 passing yards and 33 touchdowns. The Vikings finished the season 12-4 and won the NFC North.

Stefanski spent 2006-08 working directly with Head Coach Brad Childress on administrative duties and special projects. Stefanski first worked with Childress during Eagles training camp in 2005 as part of the team's operations department.

Stefanski spent the 2005 season at his alma mater, Pennsylvania, as assistant director of football operations, coordinating all aspects of the Quakers' day-to-day operations.

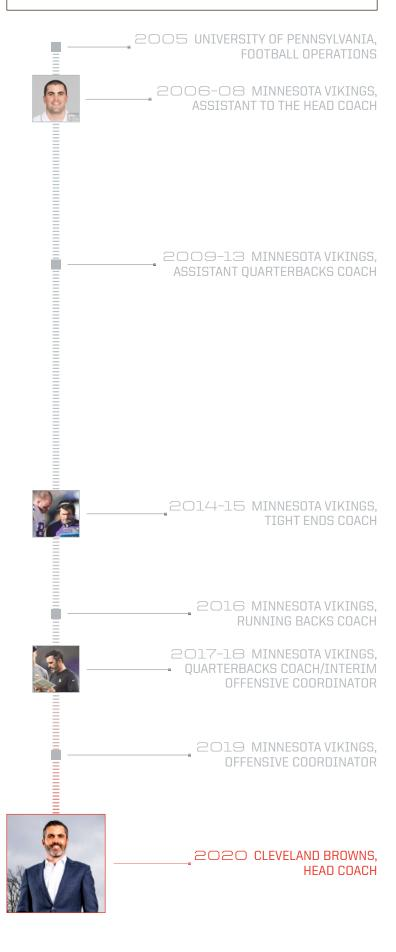
A team captain as a senior in 2003, Stefanski was part of one of the most successful stretches in the history of the Quaker football program. The team won three Ivy League titles (2000, 2002 and 2003), and went 10-0 in 2003 to become the first undefeated Penn team in a decade. During Stefanski's tenure, the squad posted a 42-7 overall record and a 32-3 mark in Ivy League play.

Stefanski earned a bachelor's degree in communications from Pennsylvania and attended St. Joseph's Prep in Philadelphia.

The Stefanski family has made a name in athletics as Kevin's father, Ed, was a basketball standout at Penn and works in the front office of the Detroit Pistons. He has previously held executive positions with the NBA's New Jersey Nets, Philadelphia 76ers, Toronto Raptors and Memphis Grizzlies.

Stefanski and wife, Michelle, have a daughter and two sons.

COACHING TIMELINE



2021 ALPHABETICAL ROSTER

NO	NAME	POS	<u>HT</u>	WT	DOB	AGE	EXP	COLLEGE	HOMETOWN	HOW ACQ	GP/GS/DNP/IA
99	Billings, Andrew	DT	6-1	328	3/6/95	26	5	Baylor	Waco, Texas	UFA (Cin.) - '20	6/0/1/2
75	Bitonio, Joel	G	6-4	320	10/11/91	30	8	Nevada	Long Beach, Calif.	D2 - '14	9/9/0/0
88 24	Bryant, Harrison Chubb, Nick	TE RB	6-5 5-11	230 227	4/23/98 12/27/95	23 25	2 4	Florida Atlantic Georgia	Gray, Ga. Cedartown, Ga.	D4 - '20 D2b - '18	9/2/0/0 7/7/0/2
90	Clowney, Jadeveon	DE	6-5	255	2/14/93	28	8	South Carolina	Rock Hill, S.C.	UFA (Ten.) - '21	8/8/0/1
22	Delpit, Grant	S	6-3	208	9/20/98	23	2	Louisiana State	Houston, Texas	D2 - '20	8/1/0/1
68	Dunn, Michael	G	6-5	315	8/28/94	27	2	Maryland	Bethesda, Md.	FA - '20	6/0/0/3
96	Elliott, Jordan	DT	6-4	303	11/23/97	23	2	Missouri	Missouri City, Texas	D3a - '20	9/0/0/0
25 42	Felton Jr., Demetric	RB LB	5-9 6-0	190 222	7/16/98	23 22	R R	UCLA West Virginia	Memphis, Ten.	D6 - '21 D5a - '21	9/0/0/0
42 72	Fields II, Tony Froholdt, Hjalte	G	6-5	310	6/18/99 8/20/96	25	3	West Virginia Arkansas	Las Vegas, Nev. Svendborg, Denmark	D5a - 21 FA - '21	6/0/0/3 2/0/0/3
95	Garrett, Myles	DE	6-4	272	12/29/95	25	5	Texas A&M	Arlington, Texas	D1a - '17	9/9/0/0
7	Gillan, Jamie	Р	6-1	207	7/4/97	24	3	Arkansas Pine-Bluff	Leonardtown, Md.	FA - '19	9/0/0/0
38	Green, A.J.	СВ	6-2	198	6/9/98	23	1	Oklahoma State	DeSoto, Texas	FA - '21	6/0/0/2
62	Hance, Blake	G	6-6	310	1/11/96	25	1	Northwestern	Jacksonville, III.	FA - '20	9/4/0/0
53	Harris, Nick	С	6-1	293	11/13/98	23	2	Washington	Inglewood, Calif.	D5 - '20	5/0/0/0
33	Harrison Jr., Ronnie	S	6-3	214	4/18/97	24	4	Alabama	Tallahassee, Fla.	Tr. (Jax) - '20	9/9/0/0
82 23	Higgins, Rashard Hill, Troy	WR CB	6-1 5-11	198 180	10/7/94 8/29/91	27 30	6 6	Colorado State Oregon	Dallas, Texas Ventura, Calif.	D5c - '16 UFA (LAR) - '21	9/1/0/0 9/4/0/0
81	Hooper, Austin	TE	6-4	255	10/29/94	27	6	Stanford	San Ramon, Calif.	UFA (Atl.) - '20	9/9/0/0
66	Hudson III, James	T	6-5	313	5/13/99	22	R	Cincinnati	Toledo, Ohio	D4a - '21	8/1/0/1
47	Hughlett, Charley	LS	6-4	248	5/16/90	31	7	Central Florida	Tampa, Fla.	FA - '14	9/0/0/0
91	Jackson, Joe	DE	6-4	278	12/20/96	24	3	Miami (Fla.)	Homestead, Fla.	FA - '21	8/0/0/1
97	Jackson, Malik	DT	6-5	285	1/11/90	31	10	Tennessee	Los Angeles, Calif.	UFA (Phi.) - '21	9/9/0/0
31	Janovich, Andy	FB RB	6-1 5-10	238	5/23/93	28	6 3	Nebraska South Florida	Gretna, Neb.	Tr. (Den.) - '20	6/2/0/0
30 43	Johnson, D'Ernest Johnson III. John	S	6-10	208 208	2/27/96 12/19/95	25 25	5 5	South Florida Boston College	Immokalee, Fla. Hyattsville, Md.	FA - '19 UFA (LAR) - '21	9/1/0/0 9/9/0/0
5	Keenum, Case	QB	6-1	215	2/17/88	33	9	Houston	Abilene, Texas.	UFA (Was.) - '20	4/1/5/0
80	Landry, Jarvis	WR	5-11	196	11/28/92	28	8	Louisiana State	Metairie, La.	Tr. (Mia.) - '18	5/5/0/0
39	LeCounte III, Richard	S	5-11	196	9/11/98	23	R	Georgia	Riceboro, Ga.	D5b - '21	5/0/0/4
52	Lee, Elijah	LB	6-3	230	2/5/96	25	5	Kansas State	Blue Springs, Mo.	FA - '21	9/0/0/0
6	Mayfield, Baker	QB	6-1	215	4/14/95	26	4	Oklahoma	Austin, Texas	D1a - '18	8/8/0/1
58 55	McDowell, Malik McKinley, Takkarist	DT DE	6-6 6-2	295 260	6/20/96 11/2/95	25 26	1 5	Michigan State UCLA	Detroit, Mich. Oakland, Calif.	FA - '21 UFA (L.V.) - '21	8/8/0/0 8/1/0/1
3	McLaughlin, Chase	K	6-0	180	4/9/96	25	1	Illinois	Cypress, Texas	W. (NYJ) - '21	9/0/0/0
20	Newsome II, Greg	СВ	6-0	192	5/18/00	21	R	Northwestern	Chicago, III.	D1 - '21	7/6/0/2
85	Njoku, David	TE	6-4	246	7/10/96	25	5	Miami (Fla.)	Cedar Grove, N.J.	D1c - '17	9/6/0/0
57	Odenigbo, Ifeadi	DE	6-3	258	4/8/94	27	4	Northwestern	Centervillie, Ohio	FA - '21	4/1/0/3
11	Peoples-Jones, Donovan	WR	6-2	204	2/19/99	22	2	Michigan	Detroit, Mich.	D6 - '20	7/3/1/1
10	Schwartz, Anthony	WR	6-0 6-0	186	9/5/00	21	R	Auburn	Pembroke Pines, Fla.	D3 - '21	9/2/0/0
56 44	Smith, Malcolm Takitaki, Sione	LB LB	6-0 6-1	225 238	7/5/89 6/8/95	32 26	10 3	Southern California Brigham Young	Los Angeles, Calif. Fontana, Calif.	FA - '20 D3 - '19	8/4/0/1 8/4/0/1
77	Teller, Wyatt	G	6-4	315	11/21/94	26	4	Virginia Tech	Bealeton, Va.	Tr. (Buf.) - '19	9/9/0/0
93	Togiai, Tommy	DT	6-2	296	9/19/99	22	R	Ohio State	Pocatello, Idaho	D4b - '21	0/0/0/9
64	Tretter, JC	С	6-4	307	2/12/91	30	9	Cornell	Akron, N.Y.	UFA (G.B.) - '17	9/9/0/0
4	Walker Jr., Anthony	LB	6-1	235	8/8/95	26	5	Northwestern	Miami, Fla.	UFA (Ind.) - '21	6/6/0/0
21	Ward, Denzel	СВ	5-11	190	4/28/97	24	4	Ohio State	Macedonia, Ohio	D1b - '18	8/8/0/1
26 71	Williams, Greedy Wills Jr., Jedrick	CB T	6-2 6-4	185 307	12/3/97 5/17/99	23 22	3 2	Louisiana State Alabama	Shreveport, La. Lexington, Ky.	D2 - '19 D1 - '20	9/4/0/0 7/7/0/2
51	Wilson Sr., Mack	LB	6-4	233	2/14/98	23	3	Alabama	Montgomery, Ala.	D1 - 20 D5a - '19	9/4/0/0
-	missir sii, masii		· -		_,, 00		Ū	710001110	ori.goriio.j, / ii.a.	200 20	0, 1, 0, 0
Res	erve/injured (12):										
89	Carlson, Stephen (knee, 8/16)	TE	6-4	240	12/12/96	24	3	Princeton	Jamestown, N.Y.	FA - '19	0/0/0/0
78	Conklin, Jack (elbow, 11/6)	T	6-6	308	8/17/94	27	6	Michigan State	Plainwell, Mich.	UFA (Ten.) - '20	6/6/0/2
86	Davis, Connor (shoulder, 8/23)	TE	6-8	271	10/20/94	27	1	Stony Brook	Bel Air, Md.	FA - '21	0/0/0/0
79	Forbes, Drew (knee, 8/31)	G	6-5	308	1/18/97	24	2	Southeast Missouri State	Bonne Terre, Mo.	D6 - '19	0/0/0/0
37 74	Harbison, Tre (concussion, 8/6) Hubbard, Chris (triceps, 10/12)	RB T	5-11 6-4	218 295	7/1/98 4/23/91	23 30	R 8	Charlotte UAB	Shelby, N.C. Columbus, Ga.	FA - '21 UFA (Pit.) - '18	0/0/0/0 1/0/0/4
27	Hunt, Kareem (calf, 10/19)	RB	5-11	216	8/6/95	26	5	Toledo	Willoughby, Ohio	FA - '19	6/1/0/0
41	Meander, Montrel (Achilles, 8/23)	LB	6-2	215	9/20/94	27	1	Grambling State	Amarillo, Texas	FA - '21	0/0/0/0
28	Owusu-Koramoah, Jeremiah (ankle, 10/19)	LB	6-2	221	11/4/99	22	R	Notre Dame	Hampton, Va.	D2 - '21	6/5/0/0
50	Phillips, Jacob (biceps, 9/1)	LB	6-3	228	4/1/99	22	2	Louisiana State	Nashville, Tenn.	D3b - '20	0/0/0/0
36	*Stewart Jr., M.J. (hamstring, 10/12)	S	5-11	200	9/16/95	26	4	North Carolina	Arlington, Va.	W. (T.B.) - '20	4/0/0/0
15	Switzer, Ryan (foot, 8/16)	WR	5-9	183	11/4/94	27	4	North Carolina	Miami, Fla.	FA - '21	0/0/0/0
Pos	erve/COVID-19 (1):										
41	Kelly Jr., John	RB	5-10	208	10/4/96	25	3	Tennessee	Detroit, Mich.	FA - '21	3/0/0/0
	,,				, ,,		-				-, -, -, -
Prac	ctice Squad (14):										
84	Bradley, Ja'Marcus	WR	6-1	198	12/11/96	24	1	Louisiana-Lafayette	Ackerman, Miss.	FA - '21	0/0/0/0
92	Day, Sheldon	DT	6-1	293	7/1/94	27	6	Notre Dame	Indianapolis, Ind.	FA - '21	2/0/0/0
86	Forristall, Miller	TE	6-5	245	3/11/98	23	R	Alabama	Cartersville, Ga.	FA - '21	0/0/0/1
94 34	Gustin, Porter	DE CB	6-5 6-2	257 197	2/8/97 7/31/95	24 26	3 2	Southern California	Elk Ridge, Utah Richmond, Va.	FA - '21 FA - '21	0/0/0/0 1/0/0/0
34 69	Harris, Tim Hoge, Tristen	G G	6-2 6-5	306	4/23/95	26	R	Virginia Brigham Young	Pocatello, Idaho	FA - '21 FA - '21	0/0/0/0
35	Moffatt, Jovante	S	5-11	213	12/25/96	24	2	Middle Tennessee State	Union City, Tenn.	FA - '21	2/0/0/0
60	Moore, David	G	6-2	320	5/12/98	23	R	Grambling State	Little Rock, Ark.	FA - '21	0/0/0/0
9	Mullens, Nick	QB	6-1	210	3/21/95	26	4	Southern Mississippi	Birmingham, Ala.	FA - '21	0/0/1/0
8	Naggar, Chris	K	6-1	195	12/9/97	23	R	Southern Methodist	Arlington, Texas	FA - '21	0/0/0/1
19	Natson, JoJo	WR	5-7	153	2/1/94	27	5	Akron	Fort Lauderdale, Fla.	FA - '21	0/0/0/0
40 70	Stanton IV, Johnny	FB T	6-2 6-8	240 301	9/7/94	27	2 1	UNLV South Carolina State	Rancho Santa Margarita, Calif.	FA - '21 FA - '21	3/0/0/0
70 59	Taylor, Alex Weaver, Curtis	I DE	6-8 6-2	301 265	4/29/97 8/3/98	24 23	2	Boise State	Moncks Corner, S.C. Long Beach, Calif.	FA - '21 FA - '21	2/0/0/0 0/0/0/0
			-	_55	5, 5, 55		-	_ 5.00 0.010			21 41 41 4
Prac	ctice Squad/COVID-19 (2):										
83	Cager, Lawrence	WR	6-5	220	8/20/97	24	2	Georgia	Baltimore, Md.	FA - '21	0/0/0/0
37	Mills, Bryan	СВ	6-1	174	8/3/99	22	R	North Carolina Central	Palmdale, Calif.	FA - '21	0/0/0/0

2021 NUMERICAL ROSTER

NO	NAME	POS	HT	WT	DOB	<u>AGE</u>	EXP	COLLEGE	<u>HOMETOWN</u>	HOW ACQ	GP/GS/DNP/IA
3	Chase McLaughlin	K	6-0	180	4/9/96	25	1	Illinois	Cypress, Texas	W. (NYJ) - '21	9/0/0/0
4	Anthony Walker Jr.	LB	6-1	235	8/8/95	26	5	Northwestern	Miami, Fla.	UFA (Ind.) - '21	6/6/0/0
5	Case Keenum	QB	6-1	215	2/17/88	33	9	Houston	Abilene, Texas.	UFA (Was.) - '20	4/1/5/0
6	Baker Mayfield	QB	6-1	215	4/14/95	26	4	Oklahoma	Austin, Texas	D1a - '18	8/8/0/1
7	Jamie Gillan	Р	6-1	207	7/4/97	24	3	Arkansas Pine-Bluff	Leonardtown, Md.	FA - '19	9/0/0/0
10	Anthony Schwartz	WR	6-0	186	9/5/00	21	R	Auburn	Pembroke Pines, Fla.	D3 - '21	9/2/0/0
11	Donovan Peoples-Jones	WR	6-2	204	2/19/99	22	2	Michigan	Detroit, Mich.	D6 - '20	7/3/1/1
20	Greg Newsome II	СВ	6-0	192	5/18/00	21	R	Northwestern	Chicago, III.	D1 - '21	7/6/0/2
21	Denzel Ward	СВ	5-11	190	4/28/97	24	4	Ohio State	Macedonia, Ohio	D1b - '18	8/8/0/1
22	Grant Delpit	S	6-3	208	9/20/98	23	2	Louisiana State	Houston, Texas	D2 - '20	8/1/0/1
23	Troy Hill	CB	5-11	180	8/29/91	30	6	Oregon	Ventura, Calif.	UFA (LAR) - '21	9/4/0/0
24	Nick Chubb	RB	5-11	227	12/27/95	25	4	Georgia	Cedartown, Ga.	D2b - '18	7/7/0/2
25	Demetric Felton Jr.	RB	5-9	190	7/16/98	23	R	UCLA	Memphis, Ten.	D6 - '21	9/0/0/0
26	Greedy Williams	CB	6-2	185	12/3/97	23	3	Louisiana State	Shreveport, La.	D2 - '19	9/4/0/0
30	D'Ernest Johnson	RB	5-10	208	2/27/96	25	3	South Florida	Immokalee, Fla.	FA - '19	9/1/0/0
31	Andy Janovich	FB	6-1	238	5/23/93	28	6	Nebraska	Gretna, Neb.	Tr. (Den.) - '20	6/2/0/0
33	Ronnie Harrison Jr.	S	6-3	214	4/18/97	24	4	Alabama	Tallahassee, Fla.	Tr. (Jax) - '20	9/9/0/0
38	A.J. Green	СВ	6-2	198	6/9/98	23	R	Oklahoma State	DeSoto, Texas	FA - '21	6/0/0/3
39	Richard LeCounte III	S	5-11	196	9/11/98	23	R	Georgia	Riceboro, Ga.	D5b - '21	4/0/0/4
42	Tony Fields II	LB	6-0	222	6/18/99	22	R	West Virginia	Las Vegas, Nev.	D5a - '21	6/0/0/3
43	John Johnson III	S	6-1	208	12/19/95	25	5	Boston College	Hyattsville, Md.	UFA (LAR) - '21	9/9/0/0
44	Sione Takitaki	LB	6-1	238	6/8/95	26	3	Brigham Young	Fontana, Calif.	D3 - '19	8/4/0/1
47	Charley Hughlett	LS	6-4	248	5/16/90	31	7	Central Florida	Tampa, Fla.	FA - '14	9/0/0/0
51	Mack Wilson Sr.	LB	6-1	233	2/14/98	23	3	Alabama	Montgomery, Ala.	D5a - '19	9/3/0/0
52	Elijah Lee	LB	6-3	230	2/5/96	25	5	Kansas State	Blue Springs, Mo.	FA - '21	9/0/0/0
53	Nick Harris	С	6-1	293	11/13/98	23	2	Washington	Inglewood, Calif.	D5 - '20	5/0/0/0
55	Takkarist McKinley	DE	6-2	260	11/2/95	26	5	UCLA	Oakland, Calif.	UFA (L.V.) - '21	8/1/0/1
56	Malcolm Smith	LB	6-0	225	7/5/89	32	10	Southern California	Los Angeles, Calif.	FA - '20	8/4/0/1
57	Ifeadi Odenigbo	DE	6-3	258	4/8/94	27	4	Northwestern	Centervillie, Ohio	FA - '21	4/0/0/3
58	Malik McDowell	DT	6-6	295	6/20/96	25	1	Michigan State	Detroit, Mich.	FA - '21	9/9/0/0
62	Blake Hance	G	6-6	310	1/11/96	25	1	Northwestern	Jacksonville, III.	FA - '20	9/4/0/0
64	JC Tretter	С	6-4	307	2/12/91	30	9	Cornell	Akron, N.Y.	UFA (G.B.) - '17	9/9/0/0
66	James Hudson III	T	6-5	313	5/13/99	22	R	Cincinnati	Toledo, Ohio	D4a - '21	8/1/0/1
68	Michael Dunn	G	6-5	315	8/28/94	27	2	Maryland	Bethesda, Md.	FA - '20	6/0/0/3
71	Jedrick Wills Jr.	T	6-4	307	5/17/99	22	2	Alabama	Lexington, Ky.	D1 - '20	7/7/0/2
72	Hjalte Froholdt	G	6-5	310	8/20/96	25	3	Arkansas	Svendborg, Denmark	FA - '21	2/0/0/3
75	Joel Bitonio	G	6-4	320	10/11/91	30	8	Nevada	Long Beach, Calif.	D2 - '14	9/9/0/0
77	Wyatt Teller	G	6-4	315	11/21/94	26	4	Virginia Tech	Bealeton, Va.	Tr. (Buf.) - '19	9/9/0/0
80	Jarvis Landry	WR	5-11	196	11/28/92	28	8	Louisiana State	Metairie, La.	Tr. (Mia.) - '18	5/5/0/0
81	Austin Hooper	TE	6-4	255	10/29/94	27	6	Stanford	San Ramon, Calif.	UFA (Atl.) - '20	9/9/0/0
82	Rashard Higgins	WR	6-1	198	10/7/94	27	6	Colorado State	Dallas, Texas	D5c - '16	9/1/0/0
85	David Njoku	TE	6-4	246	7/10/96	25	5	Miami (Fla.)	Cedar Grove, N.J.	D1c - '17	9/5/0/0
88	Harrison Bryant	TE	6-5	230	4/23/98	23	2	Florida Atlantic	Gray, Ga.	D4 - '20	9/2/0/0
90	Jadeveon Clowney	DE	6-5	255	2/14/93	28	8	South Carolina	Rock Hill, S.C.	UFA (Ten.) - '21	8/8/0/1
91	Joe Jackson	DE	6-4	278	12/20/96	24	3	Miami (Fla.)	Homestead, Fla.	FA - '21	8/0/0/1
93	Tommy Togiai	DT	6-2	296	9/19/99	22	R	Ohio State	Pocatello, Idaho	D4b - '21	0/0/0/9
95	Myles Garrett	DE	6-4	272	12/29/95	25	5	Texas A&M	Arlington, Texas	D1a - '17	9/9/0/0
96	Jordan Elliott	DT	6-4	303	11/23/97	23	2	Missouri	Missouri City, Texas	D3a - '20	9/0/0/0
97	Malik Jackson	DT	6-5	285	1/11/90	31	10	Tennessee	Los Angeles, Calif.	UFA (Phi.) - '21	9/9/0/0
99	Andrew Billings	DT	6-1	328	3/6/95	26	5	Baylor	Waco, Texas.	UFA (Cin.) - '20	6/0/1/2
Rese	erve/injured (12):										
15	Ryan Switzer (foot, 8/16)	WR		183	11/4/94			North Carolina	Miami, Fla.	FA - '21	0/0/0/0
27	Kareem Hunt (calf, 10/19)	RB	5-11		8/6/95	26	5	Toledo	Willoughby, Ohio	FA - '19	6/1/0/0
28	Jeremiah Owusu-Koramoah (ankle, 10/19)	LB	6-2	221	11/4/99	22	R	Notre Dame	Hampton, Va.	D2 - '21	6/5/0/0
36	*M.J. Stewart Jr. (hamstring, 10/12)	S	5-11	200	9/16/95	26	4	North Carolina	Arlington, Va.	W. (T.B.) - '20	5/0/0/0
37	Tre Harbison (concussion, 8/6)	RB	5-11	218	7/1/98	23	R	Charlotte	Shelby, N.C.	FA - '21	0/0/0/0
41	Montrel Meander (Achilles, 8/23)	LB	6-2	215	9/20/94	27	1	Grambling State	Amarillo, Texas	FA - '21	0/0/0/0
50	Jacob Phillips (biceps, 9/1)	LB	6-3	228	4/1/99	22	2	Louisiana State	Nashville, Tenn.	D3b - '20	0/0/0/0
74	Chris Hubbard (triceps, 10/12)	Ţ	6-4	295	4/23/91	30	8	UAB	Columbus, Ga.	UFA (Pit.) - '18	1/0/0/4
78	Jack Conklin (elbow, 11/6)	T	6-6	308	8/17/94	27	6	Michigan State	Plainwell, Mich.	UFA (Ten.) - '20	6/6/0/2
79	Drew Forbes (knee, 8/31)	G	6-5	308	1/18/97	24	2	Southeast Missouri State	Bonne Terre, Mo.	D6 - '19	0/0/0/0
86	Connor Davis (shoulder, 8/23)	TE	6-8	271	10/20/94	27	1	Stony Brook	Bel Air, Md.	FA - '21	0/0/0/0
89	Stephen Carlson (knee, 8/16)	TE	6-4	240	12/12/96	24	3	Princeton	Jamestown, N.Y.	FA - '19	0/0/0/0
P	min (COMID 40 /4)-										
	erve/COVID-19 (1):	DD.	E 40	200	10 /4 /00	05	2	Tennessee	Detucit Mich	EA 104	2/0/0/0
41	John Kelly Jr.	RB	5-10	208	10/4/96	25	3	rennessee	Detroit, Mich.	FA - '21	3/0/0/0
D	tico Sauad (4.4):										
	tice Squad (14):	V		105	40 /0 /0=		_	Couldness \$5 - 15 - 17 -	Aulington Town	EA 104	0/0/0/4
8	Chris Naggar	K	6-1	195	12/9/97	23	R	Southern Methodist	Arlington, Texas	FA - '21	0/0/0/1
9	Nick Mullens	QB	6-1	210	3/21/95	26	4	Southern Mississippi	Birmingham, Ala.	FA - '21	0/0/1/0
19 24	JoJo Natson	WR	5-7 6-2	153	2/1/94 7/31/95	27 26	5	Akron	Fort Lauderdale, Fla.	FA - '21	0/0/0/0
34	Tim Harris	CB	6-2 5 1 1	197	7/31/95	26 24	2	Virginia	Richmond, Va.	FA - '21	1/0/0/0
35 40	Jovante Moffatt	S	5-11	213	12/25/96	24	2	Middle Tennessee State	Union City, Tenn.	FA - '21	2/0/0/0
40 50	Johnny Stanton IV	FB	6-2	240	9/7/94	27	2	UNLV	Rancho Santa Margarita, Calif.	FA - '21	3/0/0/0
59 60	Curtis Weaver	DE	6-2	265	8/3/98	23	2	Boise State	Long Beach, Calif.	FA - '21	0/0/0/0
60	David Moore	G	6-2	320	5/12/98	23	R	Grambling State	Little Rock, Ark.	FA - '21	0/0/0/0
69	Tristen Hoge	G	6-5	306	4/23/97	24	R	Brigham Young	Pocatello, Idaho	FA - '21	0/0/0/0
70	Alex Taylor	T	6-8	301	4/29/97	24	1	South Carolina State	Moncks Corner, S.C.	FA - '21	2/0/0/0
86	Miller Forristall	TE	6-5	245	3/11/98	23	R	Alabama Notre Dame	Cartersville, Ga.	FA - '21	0/0/0/1
92	Sheldon Day	DT	6-1	293	7/1/94	27	6	Notre Dame	Indianapolis, Ind.	FA - '21	2/0/0/0
94	Porter Gustin	DE	6-5	257	2/8/97	24	3	Southern California	Elk Ridge, Utah	FA - '21	0/0/0/0
84	Ja'Marcus Bradley	WR	6-1	198	12/11/96	24	R	Louisiana-Lafayette	Ackerman, Miss.	FA - '21	0/0/0/0
D	des Saued (COVID 40 (C)-										
	ice Squad/COVID-19 (2):	CD.	C 4	174	0/2/02	00	-	North Careline Occident	Polmdolo C-114	EA 104	0/0/0/0
37	Bryan Mills	CB	6-1	174	8/3/99	22	R	North Carolina Central	Palmdale, Calif.	FA - '21	0/0/0/0
83	Lawrence Cager	WR	6-5	220	8/20/97	24	2	Georgia	Baltimore, Md.	FA - '21	0/0/0/0

0114	PTERRA QUO (O)	DOC	ш	147	DOD	405	EVD	0011505	HOMETOWA	HOW ACQ
QUA 5	RTERBACKS (2) Keenum, Case	POS QB	<u>HT</u> 6-1	<u>WT</u> 215	<u>DOB</u> 2/17/88	<u>AGE</u> 33	EXP 9	COLLEGE Houston	HOMETOWN Abilene, Texas.	UFA (Was.) - '20
6	Mayfield, Baker	QB	6-1	215	4/14/95	26	4	Oklahoma	Austin, Texas	D1a - '18
RUN 24	INING BACKS (7) Chubb, Nick	RB	5-11	227	40/07/05	0.5	4	Coordia	Cedartown, Ga.	DOI: 14.0
25	Felton Jr., Demetric	RB	5-11	190	12/27/95 7/16/98	25 23	R	Georgia UCLA	Memphis, Ten.	D2b - '18 D6 - '21
* 37	Harbison, Tre	RB	5-11	218	7/1/98	23	R	Charlotte	Shelby, N.C.	FA - '21
* 27	Hunt, Kareem	RB	5-11	216	8/6/95	26	5	Toledo	Willoughby, Ohio	FA - '19
31	Janovich, Andy	FB	6-1	238	5/23/93	28	6	Nebraska	Gretna, Neb.	Tr. (Den.) - '20
30	Johnson, D'Ernest	RB	5-10	208	2/27/96	25	3	South Florida	Immokalee, Fla.	FA - '19
* 41	Kelly Jr., John	RB	5-10	208	10/4/96	25	3	Tennessee	Detroit, Mich.	FA - '21
WID	E RECEIVERS (5)									
82	Higgins, Rashard	WR	6-1	198	10/7/94	27	6	Colorado State	Dallas, Texas	D5c - '16
80	Landry, Jarvis	WR	5-11	196	11/28/92	28	8	Louisiana State	Metairie, La.	Tr. (Mia.) - '18
11	Peoples-Jones, Donovan	WR	6-2	204	2/19/99	22	2	Michigan	Detroit, Mich.	D6 - '20
10	Schwartz, Anthony	WR	6-0	186	9/5/00	21	R	Auburn	Pembroke Pines, Fla.	D3 - '21
* 15	Switzer, Ryan	WR	5-9	183	11/4/94	27	4	North Carolina	Miami, Fla.	FA - '21
TIGH	IT ENDS (5)									
88	Bryant, Harrison	TE	6-5	230	4/23/98	23	2	Florida Atlantic	Gray, Ga.	D4 - '20
* 89	Carlson, Stephen	TE	6-4	240	12/12/96	24	3	Princeton	Jamestown, N.Y.	FA - '19
* 86	Davis, Connor	TE	6-8	271	10/20/94	27	1	Stony Brook	Bel Air, Md.	FA - '21
81	Hooper, Austin	TE	6-4	255	10/29/94	27	6	Stanford	San Ramon, Calif.	UFA (Atl.) - '20
85	Njoku, David	TE	6-4	246	7/10/96	25	5	Miami (Fla.)	Cedar Grove, N.J.	D1c - '17
OFF	ENSIVE LINEMEN (12)									
75	Bitonio, Joel	G	6-4	320	10/11/91	30	8	Nevada	Long Beach, Calif.	D2 - '14
* 78	Conklin, Jack	T	6-6	308	8/17/94	27	6	Michigan State	Plainwell, Mich.	UFA (Ten.) - '20
68	Dunn, Michael	G	6-5	315	8/28/94	27	2	Maryland	Bethesda, Md.	FA - '20
* 79	Forbes, Drew	G	6-5 6-5	308	1/18/97	24	2	Southeast Missouri State	Bonne Terre, Mo.	D6 - '19
72 62	Froholdt, Hjalte Hance, Blake	G G	6-6	310 310	8/20/96 1/11/96	25 25	3 1	Arkansas Northwestern	Svendborg, Denmark Jacksonville, III.	FA - '21 FA - '20
53	Harris, Nick	Č	6-1	293	11/13/98	23	2	Washington	Inglewood, Calif.	D5 - '20
* 74	Hubbard, Chris	T	6-4	295	4/23/91	30	8	UAB	Columbus, Ga.	UFA (Pit.) - '18
66	Hudson III, James	T	6-5	313	5/13/99	22	R	Cincinnati	Toledo, Ohio	D4a - '21
77	Teller, Wyatt	G	6-4	315	11/21/94	26	4	Virginia Tech	Bealeton, Va.	Tr. (Buf.) - '19
64	Tretter, JC	C -	6-4	307	2/12/91	30	9	Cornell	Akron, N.Y.	UFA (G.B.) - '17
71	Wills Jr., Jedrick	T	6-4	307	5/17/99	22	2	Alabama	Lexington, Ky.	D1 - '20
DEF	ENSIVE LINEMEN (10)									
99	Billings, Andrew	DT	6-1	328	3/6/95	26	5	Baylor	Waco, Texas	UFA (Cin.) - '20
90	Clowney, Jadeveon	DE	6-5	255	2/14/93	28	8	South Carolina	Rock Hill, S.C.	UFA (Ten.) - '21
96 95	Elliott, Jordan Garrett, Myles	DT DE	6-4 6-4	303 272	11/23/97 12/29/95	23 25	2 5	Missouri Texas A&M	Missouri City, Texas Arlington, Texas	D3a - '20
91	Jackson, Joe	DE	6-4	278	12/29/95	24	3	Miami (Fla.)	Homestead, Fla.	D1a - '17 FA - '21
97	Jackson, Malik	DT	6-5	285	1/11/90	31	10	Tennessee	Los Angeles, Calif.	UFA (Phi.) - '21
58	McDowell, Malik	DT	6-6	295	6/20/96	25	1	Michigan State	Detroit, Mich.	FA - '21
55	McKinley, Takkarist	DE	6-2	260	11/2/95	26	5	UCLA	Oakland, Calif.	UFA (L.V.) - '21
57	Odenigbo, Ifeadi Togiai, Tommy	DE DT	6-3	258	4/8/94	27	4 R	Northwestern	Centervillie, Ohio	FA - '21
93	rogiai, rommy	DI	6-2	296	9/19/99	22	к	Ohio State	Pocatello, Idaho	D4b - '21
LINE	EBACKERS (9)									
42	Fields II, Tony	LB	6-0	222	6/18/99	22	R	West Virginia	Las Vegas, Nev.	D5a - '21
52	Lee, Elijah	LB	6-3	230	2/5/96	25	5	Kansas State	Blue Springs, Mo.	FA - '21
* 41	Meander, Montrel	LB	6-2	215	9/20/94	27	1	Grambling State	Amarillo, Texas	FA - '21
* 28 * 50	Owusu-Koramoah, Jeremiah Phillips, Jacob	LB LB	6-2 6-3	221 228	11/4/99 4/1/99	22 22	R 2	Notre Dame Louisiana State	Hampton, Va. Nashville, Tenn.	D2 - '21 D3b - '20
56	Smith, Malcolm	LB	6-0	225	7/5/89	32	10	Southern California	Los Angeles, Calif.	FA - '20
44	Takitaki, Sione	LB	6-1	238	6/8/95	26	3	Brigham Young	Fontana, Calif.	D3 - '19
4	Walker Jr., Anthony	LB	6-1	235	8/8/95	26	5	Northwestern	Miami, Fla.	UFA (Ind.) - '21
51	Wilson Sr., Mack	LB	6-1	233	2/14/98	23	3	Alabama	Montgomery, Ala.	D5a - '19
DEF	ENSIVE BACKS (110)									
22	Delpit, Grant	s	6-3	208	9/20/98	23	2	Louisiana State	Houston, Texas	D2 - '20
38	Green, A.J.	СВ	6-2	198	6/9/98	23	1	Oklahoma State	DeSoto, Texas	FA - '21
37	Harrison Jr., Ronnie	S	6-3	214	4/18/97	24	4	Alabama	Tallahassee, Fla.	Tr. (Jax) - '20
23	Hill, Troy	СВ	5-11	180	8/29/91	30	6	Oregon	Ventura, Calif.	UFA (LAR) - '21
43	Johnson III, John	s s	6-1 5-11	208	12/19/95	25 23	5 P	Boston College	Hyattsville, Md.	UFA (LAR) - '21
39 20	LeCounte III, Richard Newsome II, Greg	S CB	6-0	196 192	9/11/98 5/18/00	23 21	R R	Georgia Northwestern	Riceboro, Ga. Chicago, III.	D5b - '21 D1 - '21
* 36	Stewart Jr., M.J.	S	5-11	200	9/16/95	26	4	North Carolina	Arlington, Va.	W. (T.B.) - '20
21	Ward, Denzel	СВ	5-11	190	4/28/97	24	4	Ohio State	Macedonia, Ohio	D1b - '18
26	Williams, Greedy	СВ	6-2	185	12/3/97	23	3	Louisiana State	Shreveport, La.	D2 - '19
	CIALISTS (3)	-		007	7/4/6-	0.4	_	Automore Din - Di 11	1	F4 140
7	Gillan, Jamie	P	6-1	207	7/4/97	24	3	Arkansas Pine-Bluff	Leonardtown, Md.	FA - '19
47 3	Hughlett, Charley	LS K	6-4 6-0	248 180	5/16/90 4/9/96	31 25	7 1	Central Florida Illinois	Tampa, Fla. Cypress, Texas	FA - '14 W. (NYJ) - '21
3	McLaughlin, Chase	r.	3-0	100	4/9/96	20	_	minus	Oypicss, icads	W. (NIJ) - ZI

^{*} Denotes player on a reserve list

	<u>NO</u>	NAME.	<u>POS</u>	<u>HT</u>	<u>wr</u>	<u>DOB</u>	<u>AGE</u>	<u>EXP</u>	<u>COLLEGE</u>	<u>HOMETOWN</u>	HOW ACQ
10th Year (2)	97	Jackson, Malik	DT	6-5	285	1/11/90	31	10	Tennessee	Los Angeles, Calif.	UFA (Phi.) - '21
	56	Smith, Malcolm	LB	6-0	225	7/5/89	32	10	Southern California	Los Angeles, Calif.	FA - '20
9th Year (2)	5 64	Keenum, Case Tretter, JC	QB C	6-1 6-4	215 307	2/17/88 2/12/91	33 30	9 9	Houston Cornell	Abilene, Texas. Akron, N.Y.	UFA (Was.) - '20 UFA (G.B.) - '17
8th Year (4)	75	Bitonio, Joel	G	6-4	320	10/11/91	30	8	Nevada	Long Beach, Calif.	D2 - '14
	90	Clowney, Jadeveon	DE	6-5	255	2/14/93	28	8	South Carolina	Rock Hill, S.C.	UFA (Ten.) - '21
	* 74	Hubbard, Chris	T	6-4	295	4/23/91	30	8	UAB	Columbus, Ga.	UFA (Pit.) - '18
	80	Landry, Jarvis	WR	5-11	196	11/28/92	28	8	Louisiana State	Metairie, La.	Tr. (Mia.) - '18
7th Year (1)	47	Hughlett, Charley	LS	6-4	248	5/16/90	31	7	Central Florida	Tampa, Fla.	FA - '14
6th Year (5)	* 78	Conklin, Jack	T	6-6	308	8/17/94	27	6	Michigan State	Plainwell, Mich.	UFA (Ten.) - '20
	82	Higgins, Rashard	WR	6-1	198	10/7/94	27	6	Colorado State	Dallas, Texas	D5c - '16
	23	Hill, Troy	CB	5-11	180	8/29/91	30	6	Oregon	Ventura, Calif.	UFA (LAR) - '21
	81	Hooper, Austin	TE	6-4	255	10/29/94	27	6	Stanford	San Ramon, Calif.	UFA (Atl.) - '20
	31	Janovich, Andy	FB	6-1	238	5/23/93	28	6	Nebraska	Gretna, Neb.	Tr. (Den.) - '20
5th Year (8)	99 95	Billings, Andrew	DT DE	6-1 6-4	328 272	3/6/95	26	5 5	Baylor	Waco, Texas	UFA (Cin.) - '20
		Garrett, Myles				12/29/95	25		Texas A&M	Arlington, Texas	D1a - '17 FA - '19
	* 27	Hunt, Kareem	RB	5-11	216	8/6/95	26	5	Toledo	Willoughby, Ohio	
	43 52	Johnson III, John	S LB	6-1 6-3	208 230	12/19/95 2/5/96	25 25	5 5	Boston College Kansas State	Hyattsville, Md.	UFA (LAR) - '21 FA - '21
	52 55	Lee, Elijah McKinley, Takkarist	DE	6-3 6-2	260	2/5/96 11/2/95	26 26	5 5	UCLA	Blue Springs, Mo. Oakland, Calif.	UFA (L.V.) - '21
	85	Njoku, David	TE	6-4	246	7/10/96	25	5	Miami (Fla.)	Cedar Grove, N.J.	D1c - '17
	4	Walker Jr., Anthony	LB	6-1	235	8/8/95	26	5	Northwestern	Miami, Fla.	UFA (Ind.) - '21
	7	Walker Jr., Anthony	LD	0-1	233	8/8/93	20	3	Northwestern	Miaili, i ia.	01 A (IIId.) - 21
4th Year (8)	24	Chubb, Nick	RB	5-11	227	12/27/95	25	4	Georgia	Cedartown, Ga.	D2b - '18
	37	Harrison Jr., Ronnie	S	6-3	214	4/18/97	24	4	Alabama	Tallahassee, Fla.	Tr. (Jax) - '20
	6	Mayfield, Baker	QB	6-1	215	4/14/95	26	4	Oklahoma	Austin, Texas	D1a - '18
	57	Odenigbo, Ifeadi	DE	6-3	258	4/8/94	27	4	Northwestern	Centervillie, Ohio	FA - '21
	* 36	Stewart Jr., M.J.	S	5-11	200	9/16/95	26	4	North Carolina	Arlington, Va.	W. (T.B.) - '20
	* 15	Switzer, Ryan	WR	5-9	183	11/4/94	27	4	North Carolina	Miami, Fla.	FA - '21
	77	Teller, Wyatt	G	6-4	315	11/21/94	26	4	Virginia Tech	Bealeton, Va.	Tr. (Buf.) - '19
	21	Ward, Denzel	СВ	5-11	190	4/28/97	24	4	Ohio State	Macedonia, Ohio	D1b - '18
3rd Year (9)	* 89	Carlson, Stephen	TE	6-4	240	12/12/96	24	3	Princeton	Jamestown, N.Y.	FA - '19
	72	Froholdt, Hjalte	G	6-5	310	8/20/96	25	3	Arkansas	Svendborg, Denmark	FA - '21
	7	Gillan, Jamie	Р	6-1	207	7/4/97	24	3	Arkansas Pine-Bluff	Leonardtown, Md.	FA - '19
	* 41	Kelly Jr., John	RB	5-10	208	10/4/96	25	3	Tennessee	Detroit, Mich.	FA - '21
	91	Jackson, Joe	DE	6-4	278	12/20/96	24	3	Miami (Fla.)	Homestead, Fla.	FA - '21
	30	Johnson, D'Ernest	RB	5- <u>1</u> 0	208	2/27/96	25	3	South Florida	Immokalee, Fla.	FA - '19
	44	Takitaki, Sione	LB	6-1	238	6/8/95	26	3	Brigham Young	Fontana, Calif.	D3 - '19
	26	Williams, Greedy	CB	6-2	185	12/3/97	23	3	Louisiana State	Shreveport, La.	D2 - '19
	51	Wilson Sr., Mack	LB	6-1	233	2/14/98	23	3	Alabama	Montgomery, Ala.	D5a - '19
2nd Year (9)	88	Bryant, Harrison	TE	6-5	230	4/23/98	23	2	Florida Atlantic	Gray, Ga.	D4 - '20
	22	Delpit, Grant	S	6-3	208	9/20/98	23	2	Louisiana State	Houston, Texas	D2 - '20
	68	Dunn, Michael	G	6-5	315	8/28/94	27	2	Maryland	Bethesda, Md.	FA - '20
	96	Elliott, Jordan	DT	6-4	303	11/23/97	23	2	Missouri	Missouri City, Texas	D3a - '20
	* 79	Forbes, Drew	G	6-5	308	1/18/97	24	2	Southeast Missouri State	Bonne Terre, Mo.	D6 - '19
	53	Harris, Nick	C	6-1	293	11/13/98	23	2	Washington	Inglewood, Calif.	D5 - '20
	11	Peoples-Jones, Donovan	WR	6-2	204	2/19/99	22	2	Michigan	Detroit, Mich.	D6 - '20
	* 50 71	Phillips, Jacob Wills Jr., Jedrick	LB T	6-3 6-4	228 307	4/1/99 5/17/99	22 22	2 2	Louisiana State Alabama	Nashville, Tenn. Lexington, Ky.	D3b - '20 D1 - '20
1st Year (6)	* 86	Davis, Connor	TE	6-8	271	10/20/94	27	1	Stony Brook	Bel Air, Md.	FA - '21
101 1041 (0)	38	Green, A.J.	CB	6-2	198	6/9/98	23	1	Oklahoma State	DeSoto, Texas	FA - '21
	62	Hance, Blake	G	6-6	310	1/11/96	25	1	Northwestern	Jacksonville, III.	FA - '20
	58	McDowell, Malik	DT	6-6	295	6/20/96	25	1	Michigan State	Detroit, Mich.	FA - '21
	3	McLaughlin, Chase	K	6-0	180	4/9/96	25	1	Illinois	Cypress, Texas	W. (NYJ) - '21
	* 41	Meander, Montrel	LB	6-2	215	9/20/94	27	1	Grambling State	Amarillo, Texas	FA - '21
Rookie (9)	25	Felton Jr., Demetric	RB	5-9	190	7/16/98	23	R	UCLA	Memphis, Ten.	D6 - '21
- 147	42	Fields II, Tony	LB	6-0	222	6/18/99	22	R	West Virginia	Las Vegas, Nev.	D5a - '21
	* 37	Harbison, Tre	RB	5-11	218	7/1/98	23	R	Charlotte	Shelby, N.C.	FA - '21
	66	Hudson III, James	T	6-5	313	5/13/99	22	R	Cincinnati	Toledo, Ohio	D4a - '21
	39	LeCounte III, Richard	s	5-11	196	9/11/98	23	R	Georgia	Riceboro, Ga.	D5b - '21
	20	Newsome II, Greg	СВ	6-0	192	5/18/00	21	R	Northwestern	Chicago, III.	D1-'21
	* 28	Owusu-Koramoah, Jeremiah	LB	6-2	221	11/4/99	22	R	Notre Dame	Hampton, Va.	D2 - '21
	10	Schwartz, Anthony	WR	6-0	186	9/5/00	21	R	Auburn	Pembroke Pines, Fla.	D3 - '21
	93	Togiai, Tommy	DT	6-2	296	9/19/99	22	R	Ohio State	Pocatello, Idaho	D4b - '21

^{*} Denotes player on a reserve list

YEAR	1st Round Pick	2nd Round Pick	3rd Round Pick	4th Round Pick	5th Round Pick	6th Round Pick	7th Round Pick	Unrestricted Free Agent	Undrafted Free Agent	Street Free Agent	Trade	Waiver
2021	Greg Newsome II	Greg Newsome II *Jeremiah Owusu-Koramoah Anthony Schwartz	Anthony Schwartz	James Hudson III	Tony Fields II	Demetric Felton Jr.	-	Jadeveon Clowney (Ten.)	*Tre Harbison	*Connor Davis		Chase McLaughlin NYJ)
				Tommy Togiai	Richard LeCounte III			Troy Hill (LAR)		Hjalte Froholdt		
								Malik Jackson (Phi.)		A.J. Green		
								John Johnson III (LAR)		* John Kelly Jr.		
			_					Takkarist McKinley (L.V.)		Joe Jackson		
			_					Anthony Walker Jr. (Ind.)		Elijah Lee		
			_							Malik McDowell		
										*Montrel Meander		
										Ifeadi Odenigbo		
										*Ryan Switzer		
2020	Jedrick Wills Jr.	Grant Delpit	Jordan Elliott	Harrison Bryant	Nick Harris	Donovan Peoples-Jones		Andrew Billings (Cin.)		Michael Dunn	Ronnie Harrison Jr. (Jax)	*M.J. Stewart (T.B.)
			*Jacob Phillips					*Jack Conklin (Ten.)		Blake Hance	Andy Janovich (Den.)	
			_					Austin Hooper (Atl.)		Malcolm Smith		
								Case Keenum (Was.)				
2019		Greedy Williams	Sione Talkitalki		Mack Wilson Sr.	*Drew Forbes			*Stephen Carlson	*Kareem Hunt	Wyatt Teller (Buf.)	
									Jamie Gillan			
									D'Ernest Johnson			
2018	Baker Mayfield	Nick Chubb						*Chris Hubbard (Pit.)			Jarvis Landry (Mia.)	
	Denzel Ward		_									
2017	Myles Garrett							JC Tretter (G.B.)				
	David Njoku		_									
2016					Rashard Higgins							
2014	_	Joel Bitonio	_		_					Charley Hughlett		

* Denotes player on a reserve list

Roster breakdown:
26 draft picks (6 first round picks, 5 2nd round picks, 4 3rd round picks, 3 4th round picks, 5 5th round picks, 3 6th round picks, 0 7th round picks).
32 free agents (12 unrestricted free agents, 4 undrafted free agents, 16 street free agents).
4 via trade.
2 via waivers.

OFFENSE

WR	80 Jarvis Landry	10 Anthony Schwartz
LT	71 Jedrick Wills Jr.	66 James Hudson III
LG	75 Joel Bitonio	72 Hjalte Froholdt
С	64 JC Tretter	53 Nick Harris
RG	77 Wyatt Teller	68 Michael Dunn

RT 62 Blake Hance

TE 81 Austin Hooper 85 David Njoku 88 Harrison Bryant

WR 11 Donovan Peoples-Jones 82 Rashard Higgins QB 6 Baker Mayfield 5 Case Keenum

RB 24 Nick Chubb 30 D'Ernest Johnson <u>25 Demetric Felton Jr.</u>

FB 31 Andy Janovich

DEFENSE

FS

DE	95 Myles Garrett	55 Takkarist McKinley	
DT	97 Malik Jackson	96 Jordan Elliott	
DT	58 Malik McDowell	99 Andrew Billings	93 Tommy Togiai
DE	90 Jadeveon Clowney	91 Joe Jackson	57 Ifeadi Odenigbo
WILL	51 Mack Wilson Sr.	42 Tony Fields II	
MIKE	4 Anthony Walker Jr.	52 Elijah Lee	
SAM	44 Sione Takitaki	56 Malcolm Smith	
СВ	21 Denzel Ward	23 Troy Hill	38 A.J. Green
СВ	20 Greg Newsome II	26 Greedy Williams	
SS	33 Ronnie Harrison Jr.	22 Grant Delpit	36 *M.J. Stewart Jr.

39 Richard LeCounte III

SPECIAL TEAMS

P 7 Jamie Gillan
K 3 Chase McLaughlin

K 3 Chase McLaughlin
H 7 Jamie Gillan

KR <u>25 Demetric Felton</u> <u>10 Anthony Schwartz</u>
PR <u>25 Demetric Felton</u> <u>11 Donovan Peoples-Jones</u>

LS 47 Charley Hughlett

Rookies are underlined

43 John Johnson III

Injured players are in [brackets]

*designated for return from injured reserve

PRONUNCIATION GUIDE

Joel Bitonio	buh-TONE-ee-oh	David Njoku	nuh-JOE-koo
Jadeveon Clowney	JUH-deh-VEE-uhn	Ifeadi Odenigbo	if-AH-dee oh-DEN-uh-bo
Demetric Felton	duh-ME-trick	Jeremiah Owusu-Koramoah	oh-WOO-sue COR-ah-MO-uh
Hjalte Froholdt	yell-duh forh-holt	Sione Takitaki	see-OH-nay TOCK-ee-TOCK-ee
Charley Hughlett	HEW-lit	Tommy Togiai	TOE-ghee-eye
Richard LeCounte III	luh-COUNT		

2021 PARTICIPATION CHART

NFL Week	1	2	3	4	5	6	7	8	9	10	11	12	14	15	16	17	18				
Date Opponent	9/12 at KC	9/19 HOU	9/26 CHI	10/3 at MIN	10/10 at LAC	10/17 Ari	10/21 Den	10/31 PIT	11/7 at CIN	11/14 at NE	11/21 Det	11/28 at BAL	12/12 Bal	TBD LV	12/25 at GB	1/3 at PIT	1/9 Cin	GP	GS	DNP	IA
Beckham Jr., Odell	IA	IA	WR	WR	WR	WR	WR	WR	IA	atnı	DLI	at DAL	DAL	LV	at ob	atrii	CIN	6	6	0	3
Billings, Andrew	SUB	SUB	DNP	SUB	SUB	IA	SUB	SUB	IA									6	0	1	5
Bitonio, Joel Bradlev. Ja'Marcus	LG PS	LG PS	LG PS	LG PS/IR	LG PS/IR	LG PS/IR	LG PS/IR	LG PS/IR	LG									8	8	0	0
Bryant, Harrison	SUB	SUB	TE	SUB	TE	SUB	SUB	SUB	SUB									9	5	0	0
Cager, Lawrence Carlson, Stephen	Not on t IR - R or				PS	PS	PS	PS	PS									0	0	0	0
Chubb, Nick	RB	RB	RB	RB	RB	IA	IA	RB	RB									7	7	0	2
Clowney, Jadeveon	DE	DE	DE	DE	IA	DE	DE	DE	DE	11/0								8	8	0	1
Conklin, Jack Davis, Connor	RT IR - R or	RT 18/23	RT	RT	RT	IA	IA	RT	IR-R on	11/6								6 0	6 0	0	<u>2</u> 0
Davis, Davion	Suspend	led	PS	PS		o HOU PS on												0	0	0	0
Day, Sheldon Delpit, Grant	PS IA	PS SUB	PS DB	PS SUB	PS SUB	SUB SUB	PS SUB	PS SUB	SUB SUB									8 5	0 1	0	0 1
Dunn, Michael	IA	SUB	IA	IA	SUB	SUB	SUB	SUB	SUB									6	0	0	3
Elliott, Jordan	SUB	SUB	SUB	SUB	SUB	SUB	SUB	SUB	SUB									9	0	0	0
Felton, Demetric Fields II, Tony	SUB IA	SUB IA	SUB SUB	SUB SUB	SUB IA	SUB SUB	SUB SUB	SUB SUB	SUB SUB									9 6	0	0 0	0
Forbes, Drew	IR - R or	8/31																0	0	0	0
Forrsitall, Miller Franks, Jordan	Not on t PS	eam PS	PS SUB	PS Poloace	PS d on 9/28	PS	PS	PS	IA									0	0	0	1
Froholdt, Hjalte	Not on f		300	Netease	SUB	SUB	IA	IA	IA									5	0	0	3
Garrett, Myles	DE	DE	DE	DE	DE	DE	DE	DE	DE									9	9	0	0
Gillan, Jamie Green, A.J.	SUB SUB	SUB SUB	SUB SUB	SUB SUB	SUB SUB	SUB IA	SUB IA	SUB IA	SUB SUB									9 6	0	0 0	0 3
Gustin, Porter	PS	PS	PS	PS	PS	PS	PS	PS	PS									0	0	0	Ö
Hance, Blake Harbison, Tre	SUB IR - R or	SUB O/G	SUB	SUB	LG	LT	RT	SUB	RT									9	4	0	0
Harris, Nick	SUB	SUB	SUB	SUB	IR-R on 1	10/5			SUB									5	0	0	0
Harris, Tim	PS	PS	PS	PS	PS	PS	PS	SUB	PS									1	0	0	0
Harrison Jr., Ronnie Higgins, Rashard	SS SUB	SS SUB	SS SUB	SS SUB	SS SUB	SS SUB	SS SUB	SS WR	SS SUB									9	9 1	0 0	0
Hill, Troy	CB	SUB	SUB	SUB	CB	CB	SUB	CB	SUB									9	4	0	0
Hooper, Austin Hubbard, Chris	TE SUB	TE IA	TE IA	TE IA	TE IA	TE IR-R on	TE 10/12	TE	TE									9	9 N	0	0 4
Hudson III, James	IA	SUB	SUB	SUB	SUB	RT	SUB	SUB	SUB									8	1	0	l
Hughlett, Charley	SUB	SUB	SUB SUB	SUB	SUB	SUB	SUB	SUB	SUB									9	0	0	0
Hunt, Kareem Jackson, Joe	SUB SUB	SUB SUB	SUB	SUB SUB	SUB SUB	RB SUB	IR-R on SUB	SUB	IA									6 8	0	0	0 1
Jackson, Malik	DT	DT	DT	DT	DT	DT	DT	DT	DT									9	9	0	0
Janovich, Andy Johnson, D'Ernest	FB SUB	FB SUB	SUB SUB	SUB SUB	SUB SUB	IR-R on SUB	10/12 RB	SUB	SUB SUB									6 9	2 1	0 0	0 0
Johnson III, John	FS	FS	FS	FS	FS	FS	FS	FS	FS									9	9	0	0
Keenum, Case	DNP PS	DNP	SUB PS	DNP PS	DNP PS	SUB PS	QB SUB	DNP	SUB SUB									4	1 0	5 0	0 0
Kelly, John Landry, Jarvis	WR	PS WR	IR-Ro		Pο	Põ	WR	SUB WR	WR									5 5	υ 5	0	0
LeCounte III, Richard	SUB	IA	IA	SUB	IA	SUB	SUB	IA	SUB									5	0	0	4
Lee, Elijah Mayfield, Baker	SUB QB	SUB QB	SUB QB	SUB QB	SUB QB	SUB QB	SUB IA	SUB QB	SUB QB									9	0 8	0	0 1
McDowell, Malik	DT	DT	DT	DT	DT	DT	DT	DT	DT									9	9	Ö	0
McKinley, Takkarist McLaughlin, Chase	SUB SUB	SUB SUB	SUB SUB	SUB SUB	DE SUB	SUB SUB	SUB SUB	IA SUB	SUB SUB									8 9	1 0	0 0	1 0
Meander, Montrel	IR - R or		300	300	JUD	300	300	300	300									0	0	0	0
Miller, Herb	Not on t			PS	PS nc	SUB	SUB	SUB	IA									5	0	0	1 0
Mills, Bryan Moffatt, Jovante	Not on 1 PS	ream PS	PS	PS PS	PS SUB	PS PS	PS PS	PS SUB	PS PS									5	0 0	0 0	U 0
Moore, David	PS	PS	PS	PS	PS	PS	PS	PS	PS									0	0	0	0
Mullens, Nick Naggar, Chris	PS IA	PS IA	PS PS	PS PS	PS PS	PS PS	DNP PS	PS PS	PS PS									0	0 0	1 0	5 0
Natson, JoJo	PS	PS	PS	PS	PS	PS	PS	PS	PS									0	0	0	0
Newsome II, Greg Njoku, David	CB SUB	CB TE	CB TE	IA TE	IA TE	SUB TE	CB SUB	CB SUB	CB SUB									7 9	6 5	0 0	5
Odenigbo, Ifeadi	PS	PS	IA	IA	SUB	SUB	IA	SUB	SUB									4	0	0	3
Owusu-Koramoah, Jeremiah	WILL	SUB	WILL	WILL	LB	LB	IR-R on		CUD									6	5	0	0
Peoples-Jones, Donovan Phillips, Jacob	WR IR - R or	SUB 1 9 /1	SUB	WR	SUB	WR	DNP	IA	SUB									7 0	3 0	1 0	0
Schwartz, Anthony	SUB	SUB	SUB	SUB	SUB	SUB	SUB	SUB	WR									8	1	0	0
Senat, Greg Smith, Malcolm	IR - R or SUB	18/31 MIKE	MIKE	MIKE	SUB	IA	SUB	LB	SUB									0 7	0 3	0	<u>0</u> 1
Stanton IV, Johnny	PS	PS	PS	PS	PS	SUB	SUB	SUB	PS									2	0	0	0
Stewart Jr., M.J.	SUB	SUB	SUB	SUB	SUB	IR-R on	10/12											5	0	0	0
Steckler, Jordan Switzer, Ryan	PS IR - R or	PS 18/16	vvalved	on 10/28														0 0	0	0	0
Takitaki, Sione	SUB	WILL	IA	SAM	SUB	SUB	LB	SUB	LB									8	4	0	1
Taylor, Alex Teller, Wyatt	Not on 1 RG	team RG	RG	RG	RG	SUB RG	SUB RG	PS RG	PS RG									2	0 9	0 0	0
Togiai, Tommy	IA	IA	IA	IA	IA	IA	IA	IA	IA									0	0	0	9
Tretter, JC Walker Jr., Anthony	C MIKE	C IR - R or	C n 9/17	C	C LB	C LB	C LB	C LB	C LB									9	9 6	0 0	0 0
Warker Jr., Anthony Ward, Denzel	CB	SUB	CB	CB	CB	CB	CB	IA	CB									8	7	0	u l
Weaver, Curtis	PS	PS	PS	PS	PS	PS	PS	PS	PS									0	0	0	0
Williams, Greedy Wills Jr., Jedrick	SUB LT	SUB LT	SUB LT	CB LT	CB IA	CB IA	SUB LT	CB LT	SUB LT									9 7	4 7	0 0	5 0
Wilson Sr., Mack	SUB	SAM	SUB	SUB	SUB	SUB	LB	SUB	LB									9	3	0	0

Jan. 18	Signed S Elijah Benton to the to the Reserve/Future list. Signed WR Ja'Marcus Bradley to the to the Reserve/Future list. Signed TE Jordan Franks to the to the Reserve/Future list. Signed CB A.J. Green to the to the Reserve/Future list. Signed G Cordel Iwuagwu to the to the Reserve/Future list. Signed QB Kyle Lauletta to the to the Reserve/Future list. Signed DE Cameron Malveaux to the to the Reserve/Future list. Signed TE Kyle Markway to the to the Reserve/Future list. Signed K Matt McCrane to the to the Reserve/Future list. Signed LB Montrel Meander to the to the Reserve/Future list. Signed C Javon Patterson to the to the Reserve/Future list. Signed FB Johnny Stanton to the to the Reserve/Future list. Signed T Alex Taylor to the to the Reserve/Future list. Signed WR Derrick Willies to the to the Reserve/Future list.
Jan. 19	Signed RB John Kelly to the to the Reserve/Future list.
Jan. 23	Signed WR Ryan Switzer to the to the Reserve/Future list.
Feb. 8	Ben Bloom promoted to run game coordinator.
Feb. 9	Waived G Malcolm Prigeon.
March 1	Named Jonathan Decoster offensive quality control coach.
March 5	Tendered exclusive rights free agent TE Stephen Carlson. Tendered exclusive rights free agent DE Porter Gustin.
March 9	Terminated the contract of DE Adrian Clayborn.
March 15	Tendered restricted free agent WR KhaDarel Hodge.
March 17	Agreed to terms with unrestricted free agent S John Johnson III. Agreed to terms with unrestricted free agent DE Takkarist McKinley.
March 18	Re-signed LB Malcolm Smith. Waived T Drake Dorbeck.
March 19	Agreed to terms with WR Rashard Higgins. Agreed to terms with T Greg Senat. Agreed to terms with K Cody Parkey. Agreed to terms with WR JoJo Natson. Agreed to terms with LB Elijah Lee. Agreed to terms with unrestricted free agent LB Anthony Walker. Agreed to terms with unrestricted free agent CB Troy Hill.
March 23	Signed unrestricted free agent DL Malik Jackson.
March 26	Waived DE Trevon Young.
March 29	Re-signed CB Brian Allen.
April 14	Signed unrestricted free agent DE Jadeveon Clowney. Signed DT Sheldon Day. Signed exclusive rights free agent TE Stephen Carlson.
April 15	Signed exclusive rights free agent DE Porter Gustin.
April 16	Terminated the contract of DT Sheldon Richardson.

April 23	Exercised 5th-year option on QB Baker Mayfield. Exercised 5th-year option on CB Denzel Ward.
April 29	Drafted CB Greg Newsome II.
April 30	Traded 2021 2nd and 3rd round picks to Carolina for 2021 2nd and 4th round picks. Drafted LB Jeremiah Owusu-Koramoah. Drafted WR Anthony Schwartz.
May 1	Drafted T James Hudson III. Traded 2021 4th and 7th round picks to Detroit for 2021 5th and 2022 4th round pick. Drafted DT Tommy Togiai. Drafted LB Tony Field II. Drafted S Richard LeCounte III. Drafted RB Demetric Felton.
Мау З	Signed DT Malik McDowell. Agreed to terms with RB Tre Harbison. Agreed to terms with DE Romeo McKnight. Agreed to terms with CB Emmanuel Rugamba. Agreed to terms with CB Kiondre Thomas. Agreed to terms with DT Marvin Wilson.
May 4	Signed DT Damion Square.
May 11	Claimed K Chase McLaughlin via waivers from the Jets. Waived K Matthew McCrane.
May 13	Signed LB Tony Fields II. Signed S Richard LeCounte III. Signed RB Demetric Felton.
May 18	Signed T James Hudson III.
May 21	Signed DL Tommy Togiai.
May 21	Signed TE Connor Davis. Waived TE Kyle Markway.
May 27	Signed restricted free agent WR KhaDarel Hodge.
June 4	Signed LB Jeremiah Owusu-Koramoah.
July 24	Signed DB Greg Newsome II. Signed WR Anthony Schwartz.
July 25	Placed LB Jeremiah Owusu-Koramoah on reserve-COVID-19.
July 30	Placed WR Derrick Willies reserve/retired.
July 31	Signed WR Davion Davis.
Aug. 3	Activated LB Jeremiah Owusu-Koramoah from reserve-COVID-19.
Aug. 6	Signed RB Corey Taylor. Waived RB Tre Harbison with an injury designation.

Aug. 16 Placed TE Stephen Carlson on injured reserve. Placed WR Ryan Switzer on injured reserve. Waived G Cordel Iwuagwu. Waived LB Montrel Meander. Waived CB Kiondre Thomas with an injury designation. Aug. 19 Signed WR JoJo Ward. Waived DT Damion Square. Waived CB Kiondre Thomas from injured reserve. Aug. 20 Signed LB Montrel Meander. Signed LB Willie Harvey Jr. Waived RB Corey Taylor. Waived WR JoJo Ward. Aug. 23 Placed K Cody Parkey on injured reserve. Placed TE Connor Davis on injured reserve. Placed LB Montrel Meander on injured reserve. Waived T Alex Taylor with an injury designation. Waived WR Alexander Hollins. Aug. 24 Waived CB Robert Jackson. Released K Cody Parkey from injured reserve. Aug. 25 Signed LB Tegray Scales. Claimed TE Kyle Markway via waivers from the Rams. Waived DE Romeo McKnight. Aug. 31 Terminated contract of CB Brian Allen. Terminated contract of DT Sheldon Day. Terminated contract of LB Elijah Lee. Terminated contract of WR JoJo Natson. Waived S Elijah Benton. Waived G Colby Gossett. Waived WR Ja'Marcus Bradley. Waived TE Jordan Franks. Waived DE Porter Gustin. Waived LB Willie Harvey. Waived WR KhaDarel Hodge. Waived DE Joe Jackson. Waived RB John Kelly. Waived QB Kyle Lauletta. Waived DE Cameron Malveaux. Waived TE Kyle Markway. Waived S Jovante Moffatt. Waived C Javon Patterson. Waived S Sheldrick Redwine. Waived CB Emmanuel Rugamba. Waived LB Tegray Scales. Waived FB Johnny Stanton IV. Waived DE Curtis Weaver. Waived DT Marvin Wilson. Placed G Drew Forbes on injured reserve. Placed T Greg Senat on injured reserve. WR Davion Davis suspended by commissioner. T Alex Taylor waived from injured reserve.

Sept. 1	Signed WR Ja'Marcus Bradley to the practice squad. Signed DT Sheldon Day to the practice squad. Signed TE Jordan Franks to the practice squad. Signed DE Porter Gustin to the practice squad. Signed RB John Kelly to the practice squad. Signed LB Elijah Lee to the practice squad. Signed S Jovante Moffatt to the practice squad. Signed QB Nick Mullens to the practice squad. Signed WR JoJo Natson to the practice squad. Signed FB Johnny Stanton IV to the practice squad. Signed DE Curtis Weaver to the practice squad. Signed DE Joe Jackson. Placed LB Jacob Phillips on injured reserve.
Sept. 2	Signed CB Tim Harris to the practice squad. Signed G David Moore to the practice squad. Signed K Chris Naggar to the practice squad. Signed T Jordan Steckler to the practice squad.
Sept. 6	Signed DE Ifeadi Odenigbo to the practice squad.
Sept. 9	Waived T Greg Senat from injured reserve.
Sept. 11	Elevated K Chris Naggar from practice squad. Elevated LB Elijah Lee from the practice squad.
Sept. 12	K Chris Naggar reverted to practice squad. LB Elijah Lee reverted to practice squad.
Sept. 17	Placed LB Anthony Walker Jr. on injured reserve.
Sept. 18	Signed LB Elijah Lee to the active roster.
Sept. 20	Waived WR Davion Davis from reserve/suspended. Released T Jordan Steckler from practice squad. Signed TE Miller Forristall to practice squad. Signed G Tristen Hoge to practice squad.
Sept. 21	Placed WR Jarvis Landry on injured reserve. Signed DE Ifeadi Odenigbo to the active roster from practice squad.
Sept. 22	Signed WR Davion Davis to practice squad.
Sept. 26	Elevated TE Jordan Franks from practice squad.
Sept. 27	TE Jordan Franks reverted back to practice squad.
Sept. 28	Signed CB Herb Miller to practice squad. Released TE Jordan Franks from practice squad.
Sept. 29	Placed DB Tim Harris on practice squad/COVID-19.
Sept. 30	Signed CB Bryan Mills to practice squad.
Oct. 1	Placed WR Ja'Marcus Bradley on practice squad/injured.
Oct. 4	Signed WR Lawrence Cager to practice squad.

Oct. 5	Signed G Hjalte Froholdt off Houston's practice squad. Placed C Nick Harris on injured reserve. Terminated the contract of LB Elijah Lee. WR Davion Davis signed off practice squad to Houston's active roster.
Oct. 6	Designated LB Anthony Walker Jr. for return from injured reserve. Signed LB Elijah Lee to practice squad.
Oct. 7	Waived DE Joe Jackson.
Oct. 8	Signed LB Elijah Lee to active roster from practice squad.
Oct. 9	Activated LB Anthony Walker Jr. from injured reserve. Signed DE Joe Jackson to the practice squad. Elevated DE Joe Jackson from practice squad. Elevated S Jovante Moffatt from practice squad.
Oct. 11	DE Joe Jackson reverted back to practice squad. S Jovante Moffatt reverted back to practice squad.
0c. 12	Placed FB Andy Janovich on injured reserve. Placed OL Chris Hubbard on injured reserve. Placed S M.J. Stewart on injured reserve. Signed DE Joe Jackson to active roster from practice squad. Signed FB Johnny Stanton IV to active roster from practice squad. Signed T Alex Taylor to practice squad. Activated DB Tim Harris from practice squad/COVID-19.
Oct. 15	Designated WR Jarvis Landry for return from injured reserve.
Oct. 16	Signed T Alex Tyalor to activer roster from practice squad. Elevated CB Herb Miller from practice squad. Elevated DT Sheldon Day from practice squad.
Oct. 18	CB Herb Miller reverted back to practice squad. DT Sheldon Day reverted back to practice squad.
Oct. 19	Signed RB John Kelly to activer roster from practice squad. Placed RB Kareem Hunt on injured reserve. Placed LB Jeremiah Owusu-Koramoah on injured reserve. Restored WR Ja'Marcus Bradley to practice squad from practice squad/injured.
Oct. 21	Activated WR Jarvis Landry off injured reserve. Elevated CB Herb Miller from practice squad. Elevated QB Nick Mullens from practice squad.
Oct. 22	CB Herb Miller reverted back to practice squad. QB Nick Mullens reverted back to practice squad.
Oct. 28	Signed CB Herb Miller to activer roster from practice squad. Waived T Alex Taylor. Designated C Nick Harris for return from injured reserve.
Oct. 30	Elevated CB Tim Harris from practice squad. Elevated S Jovante Moffatt from practice squad. Signed T Alex Taylor to practice squad.
Nov. 1	CB Tim Harris reverted back to practice squad. S Jovante Moffatt reverted back to practice squad.

Nov. 2	Waived FB Johnny Stanton IV.
Nov. 3	Designated FB Andy Janovich for return from injured reserve.
Nov. 4	Signed FB Johnny Stanton IV to practice squad.
Nov. 5	Designated CB M.J. Stewart to return from injured reserve. Placed CB Bryan Mills on practice squad/COVID-19.
Nov. 6	Activated FB Andy Janovich from injured reserve. Activated C Nick Harris from injured reserve. Placed T Jack Conklin on injured reserve. Elevated DT Sheldon Day from practice squad. Elevated TE Miller Forristall from practice squad.
Nov. 8	DT Sheldon Day reverted back to practice squad. TE Miller Forristall reverted back to practice squad. Waived WR Odell Beckham Jr. Waived CB Herb Miller. Placed RB John Kelly on reserve/COVID-19. Placed WR Lawrence Cage on reserve/COVID-19.

PUNT RETURNED FOR A TD

By Browns

Travis Benjamin, 78 yards (9/20/15 vs. TEN)

By Opponent

Kaelin Clay, 82 yards (11/30/15 vs. BAL)

KICKOFF RETURNED FOR A TD

By Browns

Joshua Cribbs, 100 yards & 103 yards (12/20/09 at KC)

By Opponent

Isaiah Rodgers, 101 yards (10/11/20 vs. IND)

INTERCEPTION RETURNED FOR A TD

By Browns

Denzel Ward, 99 yards (11/7/21 at CIN)

By Opponent

Minkah Fitzpatrick, 33 yards (10/18/20 at PIT)

TWO INTERCEPTIONS IN SAME GAME

By Browns

Joe Schobert (11/24/19 vs. MIA)

By Opponent

Jimmy Smith (12/30/18 at BAL)

THREE INTERCEPTIONS IN SAME

GAME

By Browns

Anthony Henry (11/18/01 at BAL)

By Opponent

Kevin Byard (10/22/17 vs. TEN)

FUMBLE RETURNED FOR A TD

By Browns

Craig Robertson, recovered in end zone (12/7/14 vs. IND)

By Opponent

Dont'a Hightower (10/27/19 at NE)

PUNT BLOCK RETURNED FOR A TD

By Browns

Andre King, 28 yards (11/30/03 at SEA)

By Opponent

Anthony Chickillo, 16 yards (9/10/17 vs. PIT)

PUNT BLOCKED

By Browns

Marlon Moore (11/5/15 at CIN)

By Opponent

Davis Moore (10/13/19 vs. SEA)

SHUTOUT SCORED

By Browns

at Cleveland 8, Buffalo 0 (12/16/07)

By Opponent

vs. Cincinnati 30, Cleveland 0 (12/14/14)

PAT UNSUCCESSFUL

By Browns

Cody Parkey (hit left upright) (12/27/20 at NYJ)

By Opponent

Tristian Vizcaino (wide left) (10/10/21 at LAC)

TWO-POINT CONVERSION

By Browns

Baker Mayfield-Austin Hooper pass (10/10/21 at LAC)

By Opponent

Justin Herbert-Donald Parham pass (10/10/21 at LAC)

FIELD GOAL BLOCKED

By Browns

M.J. Stewart (9/19/21 vs. HOU)

By Opponent

Shelby Harris (10/21/21 vs. DEN)

FIELD GOAL BLOCKED RETURNED

FOR TD

By Browns

Leigh Bodden, 59 yards (11/13/05 at PIT)

By Opponent

Will Hill III, 62 yards (11/30/15 vs. BAL)

SAFETY SCORED

By Browns

Carson Wentz sacked in the end zone by Oliver Vernon

(11/22/20 vs. PHI)

By Opponent

Marlon Humphrey forced Jarvis Landry out of bounds in the end

zone (12/14/20 vs. BAL)

100 YARDS RUSHING

By Browns

Nick Chubb, 137 yards (11/7/21 at CIN)

By Opponent

Lamar Jackson, 124 yards (12/14/20 vs. BAL)

100 YARDS RUSHING IN A HALF

By Browns

Nick Chubb, 104 yards in second half (11/29/20 at JAX)

By Opponent

Joe Mixon, 103 yards in first half (12/29/19 at CIN)

200 YARDS RUSHING

By Browns

Jerome Harrison, 286 yards (12/20/09 at KC)

By Opponent

Ahmad Bradshaw, 200 yards (10/7/12 at NYG)

BACK-TO-BACK 100-YARD RUSHING

GAMES

By Browns

Nick Chubb, 100 yards (10/3/21 at MIN), Nick Chubb, 161 yards

(10/10/21 at LAC)

By Opponent

Lamar Jackson, 103 (12/22/19 vs. BAL), Joe Mixon, 162 yards

(12/29/19 at CIN)

TWO 100-YARD RUSHERS IN SAME

GAME

By Browns

Nick Chubb (126) & Kareem Hunt (104) (11/15/20 vs. HOU)

By Opponent

Arian Foster (124) & Ben Tate (115) (11/6/11 at HOU)

TWO RUSHING TOUCHDOWNS

By Browns

Nick Chubb (11/7/21 at CIN)

By Opponent

Austin Ekeler (10/10/21 at LAC)

THREE RUSHING TOUCHDOWNS

By Browns

Nick Chubb (9/29/19 at BAL)

By Opponent

Kenyan Drake (4) (12/15/19 at ARI)

FOUR RUSHING TOUCHDOWNS

By Browns

Jamal Lewis (11/4/07 vs. SEA)

By Opponent

Kenyan Drake (12/15/19 at ARI)

SUCCESSFUL ONSIDE KICK

By Browns

October 16, 2016 (at TEN)

By Opponent

December 8, 2013 (at NE)

OT GAME WON

By Browns

Cleveland 12 vs. Baltimore 9 (10/7/18)

By Opponent

Tampa Bay 26 vs. Cleveland 23 (10/21/18)

300 YARDS PASSING

By Browns

Baker Mayfield, 305 yards (23-32, 2 TD, 0 INT) (10/10/21 at LAC)

By Opponent

Justin Herbert, 398 yards (26-43, 4 TD, 0 INT) (10/10/21 at

LAC)

BACK-TO-BACK 300-YARD PASSING GAMES

By Browns

Baker Mayfield, 334 yards (25-33, 4 TD) (12/6/21 at TEN), Baker

Mayfield, 343 yards (28-47, 2 TD) (12/14/21 vs. BAL)

By Opponent

Matt Ryan, 330 yards (38-52, 2 TD) (11/11/18 vs. ATL), Patrick

Mahomes, 375 yards (23-32, 3 TD, INT) (11/4/18 vs. KC)

400 YARDS PASSING

By Browns

Josh McCown, 457 yards (36-51, 2 TD) (10/11/15 at BAL)

By Opponent

Joe Burrow, 406 yards (35-47, 3 TD, 1 INT) (10/25/20 at CIN)

200 YARDS PASSING IN A HALF

By Browns

Baker Mayfield, 231 yards in first half (9/12/21 at KC)

By Opponent

Justin Herbert, 261 yards in second half (10/10/21 at LAC)

THREE TOUCHDOWN PASSES

By Browns

Baker Mayfield (4) (12/6/20 at TEN)

By Opponent

Kyler Murray (4) (10/17/21 vs. ARI)

FOUR TOUCHDOWN PASSES

By Browns

Baker Mayfield (12/6/20 at TEN)

By Opponent

Kyler Murray (10/17/21 vs. ARI)

FIVE TOUCHDOWN PASSES

By Browns

Baker Mayfield (5) (10/25/20 at CIN)

By Opponent

Matthew Stafford (11/22/09 at DET)

SIX TOUCHDOWN PASSES

By Browns

None

By Opponent

Carson Palmer (9/16/07 vs. CIN)

100 YARDS RECEIVING

By Browns

Donovan Peoples-Jones, 101 yards (10/17/21 vs. ARI)

By Opponent

Mike Williams, 165 yards (10/10/21 at LAC)

100 YARDS RECEIVING IN A HALF

By Browns

Rashard Higgins, 100 yards (10/25/20 at CIN)

By Opponent

Tyreek Hill, 101 yards in second half (9/12/21 at KC)

TWO 100-YARD RECEIVERS IN SAME

GAME

By Browns

Josh Gordon (151) & Jordan Cameron (121) (12/8/13 at NE)

By Opponent

Cooper Kupp (102) & Brandin Cooks (112) (9/22/19 vs. LAR)

BACK-TO-BACK 100-YARD RECEIVING

GAMES

By Browns

David Njoku 149 yards (10/10/21 at LAC), Donovan Peoples-

Jones, 101 yards (10/17/21 vs. ARI)

By Opponent

Tyrell Williams, 118 yards (10/14/18 vs. LAC), Mike Evans, 107

yards (10/21/18 at TB)

200 YARDS RECEIVING

By Browns

Josh Gordon, 261 yards (12/1/13 vs. JAX)

By Opponent

Terrell Owens, 222 yards (10/3/10 vs. CIN)

TWO RECEIVING TOUCHDOWNS

By Browns

Donovan Peoples-Jones, 101 yards (10/17/21 vs. ARI)

By Opponent

Mike Williams (10/10/21 at LAC)

THREE RECEIVING TOUCHDOWNS

By Browns

Jordan Cameron (9/22/13 at MIN)

By Opponent

Martellus Bennett (10/9/16 vs. NE)

500 YARDS TOTAL OFFENSE

By Browns

531 yards (10/10/21 at LAC)

By Opponent

503 yards (10/25/20 at CIN)

TWO SACKS

By Browns

Troy Hill (11/7/21 at CIN)

By Opponent

Chris Jones (9/12/21 at KC)

THREE SACKS

By Browns

Myles Garrett, 4.5, and Jadeveon Clowney, 2.0 (9/26/21 vs. CHI)

By Opponent

Jordan Hicks, 2.0, and Markus Golden, 2.0 (10/17/21 vs. ARI)

FOUR SACKS

By Browns

Myles Garrett, 4.5 (9/26/21 vs. CHI)

By Opponent

Elivs Dumervil (9/20/09 at DEN)

FOUR FIELD GOALS

By Browns

Chase McLaughlin (9/26/21 vs. CHI)

By Opponent

Randy Bullock (12/8/19 vs CIN)

FIVE FIELD GOALS

By Browns

Phil Dawson (11/4/12 vs. BAL)

By Opponent

Ka'imi Fairbairn (12/2/18 at Hou)

SIX FIELD GOALS

By Browns

Phil Dawson (11/5/06 at SD)

By Opponent

None

Won 5, Lost 4									Rushing			No. 120	Yds 721	Avg 6.0	Long	TD
									N.Chubb			69	361			6
9/12/2021	L	29 - 3				as City (K.Hunt					5.2		5
9/19/2021	W	31 - 2			Houstor	n Texans	3		D.Johnson			37	195	5.3		2
9/26/2021	W	26 - 6			Chicago				B.Mayfield			21	80	3.8		1
10/3/2021	W	14 - 7	7			esota Vi	_		J.Landry			4	18	4.5		1
10/10/2021	L	42 - 4				ngeles	-	ers	D.Felton			3	16	5.3		0
10/17/2021	L	14 - 3				Cardina			O.Beckham			2	14	7.0		0
10/21/2021	W	17 - 1	14		Denver	Broncos	3		J.Kelly			2	13	6.5		0
10/31/2021	L	10 - 1		l	Pittsbur	gh Steel	lers		A.Schwartz			3	12	4.0		0
11/7/2021	W	41 - 1	16	;	at Cincii	nnati Be	ngals		C.Keenum			7	7	1.0		0
					Clev	eland	Oppo	onent	J.Stanton			2	5	2.5		0
Total First Do	wns					189		172	A.Janovich			2	0	0.0		1
Rushing						80		48	J.Gillan			1	0	0.0		0
Passing						97		103	Team			273	1442	5.3		16
Penalty						12		21	Opponents			216	763	3.5	40	8
3rd Down: Mad	de/Att				4	3/107	49	9/117	Receiving			No.	Yds	Avg	Long	TD
3rd Down Pct.					4	0.2%	4	1.9%	D.Njoku			21	341	16.2	71t	2
4th Down: Mad	de/Att					7/18		8/15	A.Hooper			20	183	9.2	34	1
4th Down Pct.						88.9%		3.3%	K.Hunt			20	161	8.1	23	0
Possession A	•				;	32:06		27:54	J.Landry			19	193	10.2	32	0
Total Net Yard	ls					3421		2787	O.Beckham			17	232	13.6	26	0
Avg. Per Game	Э				;	380.1	3	309.7	D.Peoples-Jone	s		15	314	20.9	60t	3
Total Plays						559		549	R.Higgins			14	168	12.0	21	1
Avg. Per Play						6.1		5.1	D.Felton			13	147	11.3	33t	1
Net Yards Rus	•					1442		763	H.Bryant			11	143	13.0	29	0
Avg. Per Game	Э					160.2		84.8	A.Schwartz			8	117	14.6	44	0
Total Rushes						273		216	N.Chubb			8	69	8.6	23	0
Net Yards Pas	_					1979		2024	D.Johnson			4	36	9.0	18	0
Avg. Per Game						219.9		224.9	J.Stanton			2	7	3.5	6	1
Sacked/Yards	Lost				2	5/143		7/179	B.Mayfield			0	11	0.0	11	0
Gross Yards						2122		2203	A.Janovich			0	0	0.0	0	0
Attempts/Comp						1/172		3/191	Team			172	2122	12.3		9
Completion Pc					6	5.9%	6	2.4%	Opponents			191	2203	11.5	75t	17
Had Intercepte					07	3	25	5	Interceptions			No.	Yds	Ανα	Long	TD
Punts/Average					27	7/44.6	35	/49.9	J.Johnson			2	31	15.5	_	0
	va					39.8		43.1						10.0		
Net Punting A					•	4/000	-	1/405	I) Ward			1	99	99.0	99t	1
Penalties/Yard	ds				6	4/602	5′	1/405	D.Ward G Williams			1	99	99.0		1 0
Penalties/Yard Fumbles/Ball	ds				6	11/5	5′	14/3	G.Williams			1	0	0.0	0	0
Penalties/Yard Fumbles/Ball Touchdowns	ds				6-	11/5 26	51	14/3 25	G.Williams M.Smith			1 1	0	0.0	0	0 0
Penalties/Yard Fumbles/Ball Touchdowns Rushing	ds				6-	11/5 26 16	5′	14/3 25 8	G.Williams M.Smith Team			1	0	0.0 0.0 26.0	0	0
Penalties/Yard Fumbles/Ball Touchdowns Rushing Passing	ds				6	11/5 26 16 9	5′	14/3 25 8 17	G.Williams M.Smith Team Opponents			1 1 5 3	0 0 130 47	0.0 0.0 26.0 15.7	0 0 99t 24	0 0 1 0
Penalties/Yard Fumbles/Ball Touchdowns Rushing Passing Returns	ds Lost		04	00		11/5 26 16 9		14/3 25 8 17 0	G.Williams M.Smith Team Opponents Punting		Yds	1 1 5 3 Avg	0 0 130 47 Net	0.0 0.0 26.0 15.7	0 99t 24 n Lg	0 0 1 0
Penalties/Yard Fumbles/Ball Touchdowns Rushing Passing Returns Score By Peri	ds Lost		Q1	Q2	Q3	11/5 26 16 9 1 Q4	ОТ	14/3 25 8 17 0 Pts	G.Williams M.Smith Team Opponents Punting J.Gillan	27	1203	1 5 3 Avg 44.6	0 0 130 47 Net 39.8	0.0 0.0 26.0 15.7 TB I	0 0 99t 24 n Lg 9 65	0 0 1 0 B
Penalties/Yard Fumbles/Ball Touchdowns Rushing Passing Returns Score By Peri Team	ds Lost		38	90	Q3 44	11/5 26 16 9 1 Q4 52	OT 0	14/3 25 8 17 0 Pts 224	G.Williams M.Smith Team Opponents Punting J.Gillan Team	27 27	1203 1203	1 5 3 Avg 44.6 44.6	0 130 47 Net 39.8 39.8	0.0 0.0 26.0 15.7 TB I 1	0 99t 24 n Lg 9 65 9 65	0 0 1 0 B 0
Penalties/Yard Fumbles/Ball Touchdowns Rushing Passing Returns Score By Peri Team Opponents	ds Lost ods		38 41	90 42	Q3 44 41	11/5 26 16 9 1 Q4 52 72	OT 0 0	14/3 25 8 17 0 Pts 224 196	G.Williams M.Smith Team Opponents Punting J.Gillan	27 27	1203	1 5 3 Avg 44.6	0 0 130 47 Net 39.8	0.0 0.0 26.0 15.7 TB I 1	0 0 99t 24 n Lg 9 65	0 0 1 0 B
Penalties/Yard Fumbles/Ball Touchdowns Rushing Passing Returns Score By Peri Team Opponents Scoring	ds Lost ods	Ru	38 41 Pa	90 42 Rt	Q3 44 41 PAT	11/5 26 16 9 1 Q4 52 72 FG	OT 0 0 2Pt	14/3 25 8 17 0 Pts 224 196 Pts	G.Williams M.Smith Team Opponents Punting J.Gillan Team	27 27	1203 1203	1 5 3 Avg 44.6 44.6 49.9	0 130 47 Net 39.8 39.8	0.0 0.0 26.0 15.7 TB I 1	0 99t 24 n Lg 9 65 9 65	0 0 1 0 B 0
Penalties/Yard Fumbles/Ball Touchdowns Rushing Passing Returns Score By Peri Team Opponents Scoring C.McLaughlin	ds Lost ods TD 0	0	38 41 Pa 0	90 42 Rt 0	Q3 44 41 PAT 23/23	11/5 26 16 9 1 Q4 52 72 FG 13/15	OT 0 0 2Pt 0	14/3 25 8 17 0 Pts 224 196 Pts 62	G.Williams M.Smith Team Opponents Punting J.Gillan Team Opponents	27 27	1203 1203 1748	1 5 3 Avg 44.6 44.6 49.9	0 0 130 47 Net 39.8 39.8 43.1	0.0 0.0 26.0 15.7 TB I 1	0 99t 24 n Lg 9 65 9 65 7 63	0 0 1 0 B 0 0
Penalties/Yard Fumbles/Ball Touchdowns Rushing Passing Returns Score By Peri Team Opponents Scoring C.McLaughlin N.Chubb	ods TD 0 6	0 6	38 41 Pa 0 0	90 42 Rt 0 0	Q3 44 41 PAT 23/23 0/0	11/5 26 16 9 1 Q4 52 72 FG 13/15 0/0	OT 0 0 2Pt 0 0	14/3 25 8 17 0 Pts 224 196 Pts 62 36	G.Williams M.Smith Team Opponents Punting J.Gillan Team Opponents Punt Returns	27 27	1203 1203 1748	1 5 3 Avg 44.6 44.6 49.9	0 0 130 47 Net 39.8 39.8 43.1 Yds	0.0 0.0 26.0 15.7 TB I 1 1	0 99t 24 n Lg 9 65 9 65 7 63 Long	0 0 1 0 B 0 0 0
Penalties/Yard Fumbles/Ball Touchdowns Rushing Passing Returns Score By Peri Team Opponents Scoring C.McLaughlin N.Chubb K.Hunt	ods TD 0 6 5	0 6 5	38 41 Pa 0 0	90 42 Rt 0 0	Q3 44 41 PAT 23/23 0/0 0/0	11/5 26 16 9 1 Q4 52 72 FG 13/15 0/0 0/0	OT 0 0 2Pt 0 0 1	14/3 25 8 17 0 Pts 224 196 Pts 62 36 32	G.Williams M.Smith Team Opponents Punting J.Gillan Team Opponents Punt Returns D.Felton	27 27	1203 1203 1748	1 5 3 Avg 44.6 44.6 49.9 et FC	0 0 130 47 Net 39.8 39.8 43.1 Yds 218 218	0.0 0.0 26.0 15.7 TB I 1 1 1 Avg 8.4	0 0 99t 24 n Lg 9 65 9 65 7 63 Long 24 24	0 0 1 0 B 0 0 0 TD
Penalties/Yard Fumbles/Ball Touchdowns Rushing Passing Returns Score By Peri Team Opponents Scoring C.McLaughlin N.Chubb K.Hunt D.Peoples-	ods TD 0 6	0 6	38 41 Pa 0 0	90 42 Rt 0 0	Q3 44 41 PAT 23/23 0/0	11/5 26 16 9 1 Q4 52 72 FG 13/15 0/0	OT 0 0 2Pt 0 0	14/3 25 8 17 0 Pts 224 196 Pts 62 36	G.Williams M.Smith Team Opponents Punting J.Gillan Team Opponents Punt Returns D.Felton Team Opponents	27 27 35	1203 1203 1748	1 1 5 3 Avg 44.6 44.6 49.9 et FC 26 2 25 7	0 0 130 47 Net 39.8 39.8 43.1 Yds 218 218	0.0 0.0 26.0 15.7 TB I 1 1 1 Avg 8.4 7.3	0 99t 24 n Lg 9 65 9 65 7 63 Long 24 24	0 0 1 0 8 0 0 0 0 TD 0 0
Penalties/Yard Fumbles/Ball Touchdowns Rushing Passing Returns Score By Peri Team Opponents Scoring C.McLaughlin N.Chubb K.Hunt D.Peoples- Jones	ods TD 0 6 5 3	0 6 5 0	38 41 Pa 0 0 0 3	90 42 Rt 0 0 0	Q3 44 41 PAT 23/23 0/0 0/0	11/5 26 16 9 1 Q4 52 72 FG 13/15 0/0 0/0	OT 0 0 2Pt 0 0 1 0	14/3 25 8 17 0 Pts 224 196 Pts 62 36 32 18	G.Williams M.Smith Team Opponents Punting J.Gillan Team Opponents Punt Returns D.Felton Team Opponents Kickoff Returns	27 27 35	1203 1203 1748	1 1 5 3 Avg 44.6 44.6 49.9 et FC 26 2 26 2 15 7 No.	0 0 130 47 Net 39.8 39.8 43.1 Yds 218 218 109 Yds	0.0 0.0 26.0 15.7 TB I 1 1 1 Avg 8.4 7.3 Avg	0 99t 24 n Lg 9 65 9 65 7 63 Long 24 24 19	0 0 1 0 B 0 0 0 TD 0
Penalties/Yard Fumbles/Ball Touchdowns Rushing Passing Returns Score By Peri Team Opponents Scoring C.McLaughlin N.Chubb K.Hunt D.Peoples- Jones D.Johnson	ods TD 0 6 5 3	0 6 5 0	38 41 Pa 0 0 0 3	90 42 Rt 0 0 0	Q3 44 41 PAT 23/23 0/0 0/0 0/0	11/5 26 16 9 1 Q4 52 72 FG 13/15 0/0 0/0	OT 0 0 2Pt 0 0 1 0 0	14/3 25 8 17 0 Pts 224 196 Pts 62 36 32 18	G.Williams M.Smith Team Opponents Punting J.Gillan Team Opponents Punt Returns D.Felton Team Opponents Kickoff Returns A.Schwartz	27 27 35	1203 1203 1748	1 1 5 3 Avg 44.6 44.6 49.9 et FC 26 2 26 2 15 7 No. 10	0 0 130 47 Net 39.8 39.8 43.1 Yds 218 109 Yds 225	0.0 0.0 26.0 15.7 TB I 1 1 1 Avg 8.4 7.3 Avg 22.5	0 99t 24 n Lg 9 65 9 65 7 63 Long 24 24 19	0 0 1 0 B 0 0 0 TD 0 0
Penalties/Yard Fumbles/Ball Touchdowns Rushing Passing Returns Score By Peri Team Opponents Scoring C.McLaughlin N.Chubb K.Hunt D.Peoples- Jones D.Johnson D.Njoku	ods TD 0 6 5 3	0 6 5 0	38 41 Pa 0 0 0 3	90 42 Rt 0 0 0 0	Q3 44 41 PAT 23/23 0/0 0/0 0/0	11/5 26 16 9 1 Q4 52 72 FG 13/15 0/0 0/0 0/0	OT 0 0 0 1 0 0 0 0 0 0	14/3 25 8 17 0 Pts 224 196 Pts 62 36 32 18	G.Williams M.Smith Team Opponents Punting J.Gillan Team Opponents Punt Returns D.Felton Team Opponents Kickoff Returns A.Schwartz D.Felton	27 27 35	1203 1203 1748	1 1 5 3 Avg 44.6 44.6 49.9 et FC 26 2 26 2 15 7 No.	0 0 130 47 Net 39.8 39.8 43.1 Yds 218 218 109 Yds 225 65	0.0 0.0 26.0 15.7 TB I 1 1 1 Avg 8.4 7.3 Avg 22.5	0 99t 24 n Lg 9 65 9 65 7 63 Long 24 24 19 Long 35 25	0 0 1 0 B 0 0 0 TD 0 0 TD
Penalties/Yard Fumbles/Ball Touchdowns Rushing Passing Returns Score By Peri Team Opponents Scoring C.McLaughlin N.Chubb K.Hunt D.Peoples- Jones D.Johnson D.Njoku A.Hooper	ods TD 0 6 5 3 2 2 1	0 6 5 0 2 0	38 41 Pa 0 0 0 3 0 2	90 42 Rt 0 0 0 0	Q3 44 41 PAT 23/23 0/0 0/0 0/0 0/0	11/5 26 16 9 1 Q4 52 72 FG 13/15 0/0 0/0 0/0	OT 0 0 0 1 0 0 0 1	14/3 25 8 17 0 Pts 224 196 Pts 62 36 32 18	G.Williams M.Smith Team Opponents Punting J.Gillan Team Opponents Punt Returns D.Felton Team Opponents Kickoff Returns A.Schwartz D.Felton Team	27 27 35	1203 1203 1748	1 1 5 3 Avg 44.6 49.9 et FC 26 2 26 2 15 7 No. 10 4 14	0 0 130 47 Net 39.8 39.8 43.1 Yds 218 218 109 Yds 225 65 290	0.0 0.0 26.0 15.7 TB I 1 1 1 Avg 8.4 7.3 Avg 22.5 16.3 20.7	0 99t 24 n Lg 9 65 9 65 7 63 Long 24 24 19 Long 35 25 35	0 0 1 0 B 0 0 0 0 TD 0 0 TD
Penalties/Yard Fumbles/Ball Touchdowns Rushing Passing Returns Score By Peri Team Opponents Scoring C.McLaughlin N.Chubb K.Hunt D.Peoples- Jones D.Johnson D.Njoku A.Hooper A.Janovich	ods TD 0 6 5 3 2 2 1 1	0 6 5 0 2 0 0	38 41 Pa 0 0 0 3 0 2 1	90 42 Rt 0 0 0 0 0	Q3 44 41 PAT 23/23 0/0 0/0 0/0 0/0 0/0	11/5 26 16 9 1 Q4 52 72 FG 13/15 0/0 0/0 0/0 0/0	OT 0 0 2Pt 0 0 1 0 0 0 1 1 1	14/3 25 8 17 0 Pts 224 196 Pts 62 36 32 18	G.Williams M.Smith Team Opponents Punting J.Gillan Team Opponents Punt Returns D.Felton Team Opponents Kickoff Returns A.Schwartz D.Felton	27 27 35	1203 1203 1748	1 1 5 3 Avg 44.6 44.6 49.9 et FC 26 2 26 2 15 7 No.	0 0 130 47 Net 39.8 39.8 43.1 Yds 218 218 109 Yds 225 65	0.0 0.0 26.0 15.7 TB I 1 1 1 Avg 8.4 7.3 Avg 22.5	0 99t 24 n Lg 9 65 9 65 7 63 Long 24 24 19 Long 35 25 35	0 0 1 0 B 0 0 0 TD 0 0 TD
Penalties/Yard Fumbles/Ball Touchdowns Rushing Passing Returns Score By Peri Team Opponents Scoring C.McLaughlin N.Chubb K.Hunt D.Peoples- Jones D.Johnson D.Njoku A.Hooper A.Janovich R.Higgins	ods TD 0 6 5 3 2 2 1 1 1	0 6 5 0 2 0 0 1	38 41 Pa 0 0 0 3 0 2 1 0	90 42 Rt 0 0 0 0 0	Q3 44 41 PAT 23/23 0/0 0/0 0/0 0/0 0/0 0/0	11/5 26 16 9 1 Q4 52 72 FG 13/15 0/0 0/0 0/0 0/0 0/0	OT 0 0 2Pt 0 0 1 0 0 0 1 1 1 0 0	14/3 25 8 17 0 Pts 224 196 Pts 62 36 32 18 12 12 8 8	G.Williams M.Smith Team Opponents Punting J.Gillan Team Opponents Punt Returns D.Felton Team Opponents Kickoff Returns A.Schwartz D.Felton Team	27 27 35	1203 1203 1748	1 1 5 3 Avg 44.6 49.9 et FC 26 2 26 2 15 7 No. 10 4 14	0 0 130 47 Net 39.8 39.8 43.1 Yds 218 218 109 Yds 225 65 290	0.0 0.0 26.0 15.7 TB I 1 1 1 1 Avg 8.4 7.3 Avg 22.5 16.3 20.7 20.0	0 99t 24 n Lg 9 65 9 65 7 63 Long 24 24 19 Long 35 25 35	0 0 1 0 B 0 0 0 0 TD 0 0 TD
Penalties/Yard Fumbles/Ball Touchdowns Rushing Passing Returns Score By Peri Team Opponents Scoring C.McLaughlin N.Chubb K.Hunt D.Peoples- Jones D.Johnson D.Njoku A.Hooper A.Janovich R.Higgins J.Landry	ods TD 0 6 5 3 2 2 1 1 1 1	0 6 5 0 2 0 0 1	38 41 Pa 0 0 0 3 0 2 1 0 1	90 42 Rt 0 0 0 0 0	Q3 44 41 PAT 23/23 0/0 0/0 0/0 0/0 0/0 0/0 0/0 0/0	11/5 26 16 9 1 Q4 52 72 FG 13/15 0/0 0/0 0/0 0/0 0/0 0/0	OT 0 0 2Pt 0 0 1 1 0 0 0 1 1 0 0 0 0 0 0 0 0 0 0	14/3 25 8 17 0 Pts 224 196 Pts 62 36 32 18	G.Williams M.Smith Team Opponents Punting J.Gillan Team Opponents Punt Returns D.Felton Team Opponents Kickoff Returns A.Schwartz D.Felton Team Opponents	27 27 35	1203 1203 1748 R: 2	1 1 5 3 Avg 44.6 44.6 49.9 et FC 26 2 25 7 No. 10 4 14 25	0 0 130 47 Net 39.8 39.8 43.1 Yds 218 109 Yds 225 65 290 501 30-	0.0 0.0 26.0 15.7 TB I 1 1 1 1 Avg 8.4 7.3 Avg 22.5 16.3 20.7 20.0	0 0 99t 24 n Lg 9 65 7 63 Long 24 24 19 Long 35 25 35	0 0 1 0 B 0 0 0 TD 0 0 0 TD 0
Penalties/Yard Fumbles/Ball Touchdowns Rushing Passing Returns Score By Peri Team Opponents Scoring C.McLaughlin N.Chubb K.Hunt D.Peoples- Jones D.Johnson D.Njoku A.Hooper A.Janovich R.Higgins J.Landry J.Stanton	ods TD 0 6 5 3 2 2 1 1 1 1 1	0 6 5 0 2 0 0 1 0 1	38 41 Pa 0 0 0 3 0 2 1 0 1	90 42 Rt 0 0 0 0 0 0 0	Q3 44 41 PAT 23/23 0/0 0/0 0/0 0/0 0/0 0/0 0/0 0/0 0/0	11/5 26 16 9 1 Q4 52 72 FG 13/15 0/0 0/0 0/0 0/0 0/0 0/0 0/0	OT 0 0 2Pt 0 0 1 1 0 0 0 1 1 0 0 0 0 0 0 0 0 0 0	14/3 25 8 17 0 Pts 224 196 Pts 62 36 32 18 12 12 8 8 6 6	G.Williams M.Smith Team Opponents Punting J.Gillan Team Opponents Punt Returns D.Felton Team Opponents Kickoff Returns A.Schwartz D.Felton Team Opponents Field Goals	27 27 35	1203 1203 1748 R: 2 2 1	1 1 5 3 Avg 44.6 44.6 49.9 et FC 26 2 215 7 No. 10 4 14 25 20-29 3/3 3/3 3/3	0 0 130 47 Net 39.8 39.8 43.1 Yds 218 109 Yds 225 65 290 501 30- 4	0.0 0.0 26.0 15.7 TB I 1 1 1 1 Avg 8.4 7.3 Avg 22.5 16.3 20.7 20.0	0 0 99t 24 n Lg 9 65 9 65 7 63 Long 24 24 19 Long 35 25 35 31	0 0 1 0 B 0 0 0 TD 0 0 0 TD 0 0
Penalties/Yard Fumbles/Ball Touchdowns Rushing Passing Returns Score By Peri Team Opponents Scoring C.McLaughlin N.Chubb K.Hunt D.Peoples- Jones D.Johnson D.Njoku A.Hooper A.Janovich R.Higgins J.Landry J.Stanton B.Mayfield	ods TD 0 6 5 3 2 2 1 1 1 1 1 1	0 6 5 0 2 0 0 1 0 1	38 41 Pa 0 0 0 3 0 2 1 0 1 0 1	90 42 Rt 0 0 0 0 0 0 0 0	Q3 44 41 PAT 23/23 0/0 0/0 0/0 0/0 0/0 0/0 0/0 0/0 0/0	11/5 26 16 9 1 Q4 52 72 FG 13/15 0/0 0/0 0/0 0/0 0/0 0/0 0/0 0/0 0/0	OT 0 0 0 2Pt 0 0 0 1 1 0 0 0 0 0 0 0 0	14/3 25 8 17 0 Pts 224 196 Pts 62 36 32 18 12 12 8 8 6 6 6	G.Williams M.Smith Team Opponents Punting J.Gillan Team Opponents Punt Returns D.Felton Team Opponents Kickoff Returns A.Schwartz D.Felton Team Opponents Field Goals C.McLaughlin	27 27 35	1203 1203 1748 Re 2 2 1 1-19 0/ 0	1 1 5 3 Avg 44.6 44.6 49.9 et FC 26 2 21.5 7 No. 10 4 14 25 20-29 3/3	0 0 130 47 Net 39.8 39.8 43.1 Yds 218 109 Yds 225 65 290 501 30- 4	0.0 0.0 26.0 15.7 TB I 1 1 1 1 Avg 8.4 7.3 Avg 22.5 16.3 20.7 20.0	0 0 99t 24 n Lg 9 65 9 65 7 63 Long 24 24 19 Long 35 25 35 31	0 0 1 0 B 0 0 0 TD 0 0 0 TD 0 0 0 5 5 0 0
Penalties/Yard Fumbles/Ball Touchdowns Rushing Passing Returns Score By Peri Team Opponents Scoring C.McLaughlin N.Chubb K.Hunt D.Peoples- Jones D.Johnson D.Njoku A.Hooper A.Janovich R.Higgins J.Landry J.Stanton B.Mayfield D.Ward	ods TD 0 6 5 3 2 2 1 1 1 1 1 1 1	0 6 5 0 2 0 0 1 0 1 0	38 41 Pa 0 0 0 3 0 2 1 0 1 0 0	90 42 Rt 0 0 0 0 0 0 0 0	Q3 44 41 PAT 23/23 0/0 0/0 0/0 0/0 0/0 0/0 0/0 0/0 0/0 0/	11/5 26 16 9 1 Q4 52 72 FG 13/15 0/0 0/0 0/0 0/0 0/0 0/0 0/0 0/0 0/0 0/	OT 0 0 0 2Pt 0 0 0 1 1 0 0 0 0 0 0 0 0 0 0	14/3 25 8 17 0 Pts 224 196 Pts 62 36 32 18 12 12 8 8 6 6 6 6	G.Williams M.Smith Team Opponents Punting J.Gillan Team Opponents Punt Returns D.Felton Team Opponents Kickoff Returns A.Schwartz D.Felton Team Opponents Field Goals C.McLaughlin Team Opponents	27 27 35	1203 1203 1748 Re 2 2 1 1-19 0/ 0 0/ 0 0/ 0	1 1 5 3 Avg 44.6 44.6 49.9 et FC 26 2 25 7 No. 10 4 14 25 20-29 3/3 3/3 3/3 3/3 3/3	0 0 130 47 Net 39.8 39.8 43.1 Yds 218 109 Yds 225 65 290 501 30- 4 4	0.0 0.0 26.0 15.7 TB I 1 1 1 1 1 1 1 1 1 1 1 1 1 1 1 1 1 1 1	0 0 99t 24	0 0 1 0 B 0 0 0 TD 0 0 0 TD 0 0 0 50+4/4 4/4
Penalties/Yard Fumbles/Ball Touchdowns Rushing Passing Returns Score By Peri Team Opponents Scoring C.McLaughlin N.Chubb K.Hunt D.Peoples- Jones D.Johnson D.Njoku A.Hooper A.Janovich R.Higgins J.Landry J.Stanton B.Mayfield D.Ward D.Felton	ods TD 0 6 5 3 2 2 1 1 1 1 1 1 1 1	0 6 5 0 2 0 0 1 0 1 0 1	38 41 Pa 0 0 0 3 0 2 1 0 1 0 0 1	90 42 Rt 0 0 0 0 0 0 0 0 0 0 0	Q3 44 41 PAT 23/23 0/0 0/0 0/0 0/0 0/0 0/0 0/0 0/0 0/0 0/	11/5 26 16 9 1 Q4 52 72 FG 13/15 0/0 0/0 0/0 0/0 0/0 0/0 0/0 0/0 0/0 0/	OT 0 0 0 2Pt 0 0 0 1 1 0 0 0 0 0 0 0 0 0 0 0 0 0 0	14/3 25 8 17 0 Pts 224 196 Pts 62 36 32 18 12 12 8 8 6 6 6 6 6 6 6	G.Williams M.Smith Team Opponents Punting J.Gillan Team Opponents Punt Returns D.Felton Team Opponents Kickoff Returns A.Schwartz D.Felton Team Opponents Field Goals C.McLaughlin Team Opponents Fumbles Lost: B	27 27 35	1203 1203 1748 Re 2 2 1 1-19 0/ 0 0/ 0 0/ 0	1 1 5 3 Avg 44.6 44.6 49.9 et FC 26 2 25 7 No. 10 4 14 25 20-29 3/3 3/3 3/3 3/3 3/3	0 0 130 47 Net 39.8 39.8 43.1 Yds 218 109 Yds 225 65 290 501 30- 4 4	0.0 0.0 26.0 15.7 TB I 1 1 1 1 1 1 1 1 1 1 1 1 1 1 1 1 1 1 1	0 0 99t 24	0 0 1 0 B 0 0 0 TD 0 0 0 TD 0 0 0 50+4/4 4/4
Penalties/Yard Fumbles/Ball Touchdowns Rushing Passing Returns Score By Peri Team Opponents Scoring C.McLaughlin N.Chubb K.Hunt D.Peoples- Jones D.Johnson D.Njoku A.Hooper A.Janovich R.Higgins J.Landry J.Stanton B.Mayfield D.Ward D.Felton Team	ods TD 065 3 2 2 1 1 1 1 1 1 1 26	0 6 5 0 2 0 0 1 0 1 0 1 0 0 1	38 41 Pa 0 0 0 3 0 2 1 0 1 0 0 1 9	90 42 Rt 0 0 0 0 0 0 0 0 0 0 0 0 0 0 0 0 0 0 0	Q3 44 41 PAT 23/23 0/0 0/0 0/0 0/0 0/0 0/0 0/0 0/0 0/0 0/	11/5 26 16 9 1 Q4 52 72 FG 13/15 0/0 0/0 0/0 0/0 0/0 0/0 0/0 0/0 0/0 0/	OT 0 0 0 2Pt 0 0 0 1 1 0 0 0 0 0 0 0 0 0 3	14/3 25 8 17 0 Pts 224 196 Pts 62 36 32 18 12 12 8 8 6 6 6 6 6 6 6 6 6 6 6 6 7	G.Williams M.Smith Team Opponents Punting J.Gillan Team Opponents Punt Returns D.Felton Team Opponents Kickoff Returns A.Schwartz D.Felton Team Opponents Field Goals C.McLaughlin Team Opponents Fumbles Lost: B N.Chubb 1 Tota	27 27 35 8.Mayi	1203 1203 1748 Re 2 2 1 1-19 0/ 0 0/ 0 0/ 0 0/ 0	1 1 5 3 Avg 44.6 44.6 49.9 et FC 26 2 2.5 7 No. 10 4 14 25 20-29 3/3 3/3 3/3 3 D.People	0 0 130 47 Net 39.8 39.8 43.1 Yds 218 218 109 Yds 225 65 290 501 30- 4 4 3	0.0 0.0 26.0 15.7 TB I 1 1 1 1 1 1 Avg 8.4 7.3 Avg 22.5 16.3 20.7 20.0 39 40 /4 2 /4 3 /4 3 s 1, J.Lai	0 0 99t 24 n Lg 9 65 7 63 Long 24 24 19 Long 35 25 35 31 -49 2/ 4 2/ 4 2/ 4 2/ 4 2/ 3 n dry 1,	0 0 1 0 B 0 0 0 TD 0 0 0 TD 0 0 0 50+4/4 4/4
Penalties/Yard Fumbles/Ball Touchdowns Rushing Passing Returns Score By Peri Team Opponents Scoring C.McLaughlin N.Chubb K.Hunt D.Peoples-Jones D.Johnson D.Njoku A.Hooper A.Janovich R.Higgins J.Landry J.Stanton B.Mayfield D.Ward D.Felton Team Opponents	ods TD 0 6 5 3 2 2 1 1 1 1 1 1 26 25	0 6 5 0 2 0 0 1 0 1 0 1 0 0 1	38 41 Pa 0 0 0 3 0 2 1 0 1 0 0 1 9 1	90 42 Rt 0 0 0 0 0 0 0 0 0 0 0 0 0 0 0 0 0 0 0	Q3 44 41 PAT 23/23 0/0 0/0 0/0 0/0 0/0 0/0 0/0 0/0 0/0 0/	11/5 26 16 9 1 Q4 52 72 FG 13/15 0/0 0/0 0/0 0/0 0/0 0/0 0/0 0/0 0/0 0/	OT 0 0 0 2Pt 0 0 0 1 1 0 0 0 0 0 0 0 0 0 0 0 0 0 0	14/3 25 8 17 0 Pts 224 196 Pts 62 36 32 18 12 12 8 8 6 6 6 6 6 6 6	G.Williams M.Smith Team Opponents Punting J.Gillan Team Opponents Punt Returns D.Felton Team Opponents Kickoff Returns A.Schwartz D.Felton Team Opponents Field Goals C.McLaughlin Team Opponents Fumbles Lost: B N.Chubb 1 Tota Opponent Fumble	27 27 35 35 8.Mayli: 5	1203 1203 1748 Re 2 2 1 1-19 0/ 0 0/ 0 0/ 0 0/ 0	1 1 5 3 Avg 44.6 44.6 49.9 et FC 26 2 2.5 7 No. 10 4 14 25 20-29 3/3 3/3 3/3 3 D.People	0 0 130 47 Net 39.8 39.8 43.1 Yds 218 218 109 Yds 225 65 290 501 30- 4 4 3	0.0 0.0 26.0 15.7 TB I 1 1 1 1 1 1 Avg 8.4 7.3 Avg 22.5 16.3 20.7 20.0 39 40 /4 2 /4 3 /4 3 s 1, J.Lai	0 0 99t 24 n Lg 9 65 7 63 Long 24 24 19 Long 35 25 35 31 -49 2/ 4 2/ 4 2/ 4 2/ 4 2/ 3 n dry 1,	0 0 1 0 B 0 0 0 TD 0 0 0 TD 0 0 0 50+4/4 4/4
Penalties/Yard Fumbles/Ball Touchdowns Rushing Passing Returns Score By Peri Team Opponents Scoring C.McLaughlin N.Chubb K.Hunt D.Peoples-Jones D.Johnson D.Njoku A.Hooper A.Janovich R.Higgins J.Landry J.Stanton B.Mayfield D.Ward D.Felton Team Opponents 2-Pt. Conversion	ods TD 0653 2211 111 111 126 25 cons: Tea	0 6 5 0 2 0 0 1 0 1 0 1 0 0 1 6 8 am 3/3	38 41 Pa 0 0 0 3 0 2 1 0 1 0 0 1 9 17 Oppo	90 42 Rt 0 0 0 0 0 0 0 0 0 0 0 0 1 0 0 0 0 0 0	Q3 44 41 PAT 23/23 0/0 0/0 0/0 0/0 0/0 0/0 0/0 0/0 0/0 0/	11/5 26 16 9 1 Q4 52 72 FG 13/15 0/0 0/0 0/0 0/0 0/0 0/0 0/0 0/0 0/0 0/	OT 0 0 0 0 0 0 0 0 0 0 0 0 0 3 1	14/3 25 8 17 0 Pts 224 196 Pts 62 36 32 18 12 12 8 8 6 6 6 6 6 6 6 6 6 6 6 7	G.Williams M.Smith Team Opponents Punting J.Gillan Team Opponents Punt Returns D.Felton Team Opponents Kickoff Returns A.Schwartz D.Felton Team Opponents Field Goals C.McLaughlin Team Opponents Fumbles Lost: B N.Chubb 1 Tota	27 27 35 35 8.Mayli: 5	1203 1203 1748 Re 2 2 1 1-19 0/ 0 0/ 0 0/ 0 0/ 0	1 1 5 3 Avg 44.6 44.6 49.9 et FC 26 2 2.5 7 No. 10 4 14 25 20-29 3/3 3/3 3/3 3 D.People	0 0 130 47 Net 39.8 39.8 43.1 Yds 218 218 109 Yds 225 65 290 501 30- 4 4 3	0.0 0.0 26.0 15.7 TB I 1 1 1 1 1 1 Avg 8.4 7.3 Avg 22.5 16.3 20.7 20.0 39 40 /4 2 /4 3 /4 3 s 1, J.Lai	0 0 99t 24 n Lg 9 65 7 63 Long 24 24 19 Long 35 25 35 31 -49 2/ 4 2/ 4 2/ 4 2/ 4 2/ 3 n dry 1,	0 0 1 0 B 0 0 0 TD 0 0 0 TD 0 0 0 50+4/4 4/4
Penalties/Yard Fumbles/Ball Touchdowns Rushing Passing Returns Score By Peri Team Opponents Scoring C.McLaughlin N.Chubb K.Hunt D.Peoples- Jones D.Johnson D.Njoku A.Hooper A.Janovich R.Higgins J.Landry J.Stanton B.Mayfield D.Ward D.Felton Team Opponents 2-Pt. Conversion Sacks: M.Garn	ods TD 0 6 5 3 2 2 1 1 1 1 1 26 25 cons: Tea	0 6 5 0 2 0 0 1 0 1 0 0 16 8 am 3/3,	38 41 Pa 0 0 0 3 0 2 1 0 1 0 1 0 0 1 9 17 Oppo	90 42 Rt 0 0 0 0 0 0 0 0 0 0 0 1 0 0 0 0 0 0 0 0	Q3 44 41 PAT 23/23 0/0 0/0 0/0 0/0 0/0 0/0 0/0 0/0 0/0 0/	11/5 26 16 9 1 Q4 52 72 FG 13/15 0/0 0/0 0/0 0/0 0/0 0/0 0/0 0/0 0/0 0/	OT 0 0 0 2Pt 0 0 0 1 1 0 0 0 0 0 0 0 0 0 0 3 1 T.Hill	14/3 25 8 17 0 Pts 224 196 Pts 62 36 32 18 12 12 8 8 6 6 6 6 6 6 6 6 6 6 6 7	G.Williams M.Smith Team Opponents Punting J.Gillan Team Opponents Punt Returns D.Felton Team Opponents Kickoff Returns A.Schwartz D.Felton Team Opponents Field Goals C.McLaughlin Team Opponents Fumbles Lost: B N.Chubb 1 Tota Opponent Fumble	27 27 35 35 8.Mayli: 5	1203 1203 1748 Re 2 2 1 1-19 0/ 0 0/ 0 0/ 0 0/ 0	1 1 5 3 Avg 44.6 44.6 49.9 et FC 26 2 2.5 7 No. 10 4 14 25 20-29 3/3 3/3 3/3 3 D.People	0 0 130 47 Net 39.8 39.8 43.1 Yds 218 218 109 Yds 225 65 290 501 30- 4 4 3	0.0 0.0 26.0 15.7 TB I 1 1 1 1 1 1 1 1 1 1 1 1 1 20.7 20.0 39 40 4 2 4 4 2 7 3 2 8 1, J.Lai	0 0 99t 24 n Lg 9 65 7 63 Long 24 24 19 Long 35 25 35 31 -49 2/ 4 2/ 4 2/ 4 2/ 4 2/ 3 n dry 1,	0 0 1 0 B 0 0 0 TD 0 0 0 TD 0 0 0 50+4/4 4/4
Penalties/Yard Fumbles/Ball Touchdowns Rushing Passing Returns Score By Peri Team Opponents Scoring C.McLaughlin N.Chubb K.Hunt D.Peoples-Jones D.Johnson D.Njoku A.Hooper A.Janovich R.Higgins J.Landry J.Stanton B.Mayfield D.Ward D.Felton Team Opponents 2-Pt. Conversic Sacks: M.Garr T.McKinley 1.5	ods TD 0 6 5 3 2 1 1 1 1 1 26 25 cons: Tea	0 6 5 0 2 0 1 0 1 0 1 0 16 8 am 3/3,	38 41 Pa 0 0 0 3 0 2 1 0 1 0 1 0 1 9 17 Oppo	90 42 Rt 0 0 0 0 0 0 0 0 0 0 0 1 0 0 0 1 0	Q3 44 41 PAT 23/23 0/0 0/0 0/0 0/0 0/0 0/0 0/0 0/0 0/0 0/	11/5 26 16 9 1 Q4 52 72 FG 13/15 0/0 0/0 0/0 0/0 0/0 0/0 0/0 0/0 0/0 0/	OT 0 0 2Pt 0 0 0 1 1 0 0 0 0 0 0 0 0 0 0 3 1 1 T.Hill J.O,	14/3 25 8 17 0 Pts 224 196 Pts 62 36 32 18 12 12 12 8 8 6 6 6 6 6 6 6 6 6 6 7 196 196 196 196 196 196 196 196 196 196	G.Williams M.Smith Team Opponents Punting J.Gillan Team Opponents Punt Returns D.Felton Team Opponents Kickoff Returns A.Schwartz D.Felton Team Opponents Field Goals C.McLaughlin Team Opponents Fumbles Lost: B N.Chubb 1 Tota Opponent Fumble	27 27 35 35 8.Mayli: 5	1203 1203 1748 Re 2 2 1 1-19 0/ 0 0/ 0 0/ 0 0/ 0	1 1 5 3 Avg 44.6 44.6 49.9 et FC 26 2 2.5 7 No. 10 4 14 25 20-29 3/3 3/3 3/3 3 D.People	0 0 130 47 Net 39.8 39.8 43.1 Yds 218 218 109 Yds 225 65 290 501 30- 4 4 3	0.0 0.0 26.0 15.7 TB I 1 1 1 1 1 1 1 1 1 1 1 1 1 20.7 20.0 39 40 4 2 4 4 2 7 3 2 8 1, J.Lai	0 0 99t 24 n Lg 9 65 7 63 Long 24 24 19 Long 35 25 35 31 -49 2/ 4 2/ 4 2/ 4 2/ 4 2/ 3 n dry 1,	0 0 1 0 B 0 0 0 TD 0 0 0 TD 0 0 0 50+4/4 4/4
Penalties/Yard Fumbles/Ball Touchdowns Rushing Passing Returns Score By Peri Team Opponents Scoring C.McLaughlin N.Chubb K.Hunt D.Peoples- Jones D.Johnson D.Njoku A.Hooper A.Janovich R.Higgins J.Landry J.Stanton B.Mayfield D.Ward D.Felton Team Opponents 2-Pt. Conversion Sacks: M.Garn	ods TD 0 6 5 3 2 2 1 1 1 1 1 1 26 25 cons: Tea ett 12.0 i, R.Har M.Jack	0 6 5 0 2 0 1 0 1 0 1 0 1 6 8 am 3/3, , J.Clorrison 1	38 41 Pa 0 0 0 3 0 2 1 0 1 0 1 0 1 9 17 Oppo wney 3 .0, G.E.	90 42 Rt 0 0 0 0 0 0 0 0 0 0 0 0 1 0 0 1 0	Q3 44 41 PAT 23/23 0/0 0/0 0/0 0/0 0/0 0/0 0/0 0/0 0/0 0/	11/5 26 16 9 1 Q4 52 72 FG 13/15 0/0 0/0 0/0 0/0 0/0 0/0 0/0 0/0 0/0 0/	OT 0 0 2Pt 0 0 0 1 1 0 0 0 0 0 0 0 0 0 0 3 1 1 T.Hill J.O,	14/3 25 8 17 0 Pts 224 196 Pts 62 36 32 18 12 12 12 8 8 6 6 6 6 6 6 6 6 6 6 7 196 196 196 196 196 196 196 196 196 196	G.Williams M.Smith Team Opponents Punting J.Gillan Team Opponents Punt Returns D.Felton Team Opponents Kickoff Returns A.Schwartz D.Felton Team Opponents Field Goals C.McLaughlin Team Opponents Fumbles Lost: B N.Chubb 1 Tota Opponent Fumble	27 27 35 35 8.Mayli: 5	1203 1203 1748 Re 2 2 1 1-19 0/ 0 0/ 0 0/ 0 0/ 0	1 1 5 3 Avg 44.6 44.6 49.9 et FC 26 2 2.5 7 No. 10 4 14 25 20-29 3/3 3/3 3/3 3 D.People	0 0 130 47 Net 39.8 39.8 43.1 Yds 218 218 109 Yds 225 65 290 501 30- 4 4 3	0.0 0.0 26.0 15.7 TB I 1 1 1 1 1 1 1 1 1 1 1 1 1 20.7 20.0 39 40 4 2 4 4 2 7 3 2 8 1, J.Lai	0 0 99t 24 n Lg 9 65 7 63 Long 24 24 19 Long 35 25 35 31 -49 2/ 4 2/ 4 2/ 4 2/ 4 2/ 4 2/ 4 2/ 4 2/ 4 2/ 4 2/ 4 3/ 6 3/ 6	0 0 1 0 B 0 0 0 TD 0 0 0 TD 0 0 0 50+4/4 4/4

Passing	Att	Cmp	Yds	Cmp%	Yds/Att	TD	TD%	Int	Int%	Long	Sack	Lost	Rating
B.Mayfield	225	150	1917	66.7%	8.5	8	3.6%	3	1.3%	71t	24/	138	99.4
C.Keenum	36	22	205	61.1%	5.7	1	2.8%	0	0.0%	34	1/	5	86.0
Team	261	172	2122	65.9%	8.1	9	3.4%	3	1.1%	71t	25/	143	97.6
Opponents	306	191	2203	62 4%	72	17	5.6%	5	1.6%	75t	27/	179	95.8

DEFENSIVE STATISTICS

	TACKLES	;			INT	RCEPT	IONS			F	UMBLES	3	
PLAYER	TOTAL	SOLO	ASST	SK	YDS	NO	YDS	LG	TD	PD	FF	FR	YDS
Anthony Walker Jr.	57	37	20	1.0	5	0	0	0	0	2	0	0	0
Troy Hill	36	26	10	2	13	0	0	0	0	1	0	0	0
Myles Garrett	33	20	13	12.0	66.5	0	0	0	0	1	0	0	0
Ronnie Harrison Jr.	32	20	12	1.0	8	0	0	0	0	2	0	0	0
Malcolm Smith	31	21	10	0	0	1	0	0	0	4	0	0	0
John Johnson III	30	20	10	0	0	2	31	31	0	3	1	0	0
Jeremiah Owusu-Koramo		19	8	0.5	2.5	0	0	0	0	4	1	0	0
Greedy Williams	27	21	6	0	0	1	0	0	0	6	1	0	0
Denzel Ward	26	19	7	0.5	2	1	99	99t	0	6	0	0	0
Mack Wilson	21	14	7	0	0	0	0	0	0	0	0	0	0
Jadeveon Clowney	19	12	7	3.5	39.5	0	0	0	0	0	0	0	0
Malik McDowell	19	12	7	2.0	14	0	0	0	0	0	0	1	0
Sione Takitaki	19	9	10	0	0	0	0	0	0	0	0	0	0
Greg Newsome II	19	17	2	0	0	0	0	0	0	6	0	0	0
Grant Delpit	18	11	7	1.0	7	0	0	0	0	1	1	0	0
Malik Jackson	17	3	14	0.5	4	0	0	0	0	3	0	0	0
Takkarist McKinley	13	7	6	1.5	13	0	0	0	0	0	0	0	0
Jordan Elliott	12	4	8	0	0	0	0	0	0	1	0	0	0
M.J. Stewart Jr.	7	6	1	0	0	0	0	0	0	0	0	0	0
Joe Jackson	7	5	2	1.0	4	0	0	0	0	0	0	0	0
A.J. Green	7	6	1	0	0	0	0	0	0	3	0	1	0
Sheldon Day	7	2	5	1	0.5	0	0	0	0	0	0	0	0
Elijah Lee	7	6	1	0	0	0	0	0	0	0	0	0	0
Ifeadi Odenigbo	3	2	1	0	0	0	0	0	0	0	0	0	0
Andrew Billings	1	0	1	0	0	0	0	0	0	0	0	0	0
Totals	495	319	176	27.0	179	5	127	99t	0	43	4	2	0

SPECIAL TEAMS STATISTICS

1	ACKLE	S				
PLAYER	TOTAL	SOLO	ASST	FF	FR	BLK
A.J. Green	7	5	2	0	0	0
Mack Wilson	7	2	5	0	0	0
Sione Takitaki	5	2	3	0	1	0
Elijah Lee	4	3	1	0	0	0
M.J. Stewart Jr.	4	2	2	0	0	1
Demetric Felton	4	2	2	1	1	0
Tony Fields	3	2	1	0	0	0
Grant Delpit	4	1	3	0	0	0
Jamie Gillan	2	1	1	0	0	0
Jeremiah Owusu-Koram	oah2	1	1	0	0	0
Tim Harris	2	1	1	0	0	0
Harrison Bryant	2	0	2	0	0	0
Greedy Williams	1	1	0	0	0	0
D'Ernest Johnson	1	0	1	0	0	0
Joe Jackson	1	1	0	0	0	0
Andy Janovich	1	1	0	0	0	0
Jovante Moffatt	1	1	0	0	0	0
Herb Miller	1	1	0	0	0	0
John Johnson	1	0	1	0	0	0
Richard LeCounte II	I 1	0	1	0	0	0
Totals	54	27	27	1	2	1

MISCELLANEOUS STATISTICS

PLAYER	TKL	FF	FR
Harrison Bryant	1	0	0
Nick Chubb	1	0	1
Jack Conklin	1	0	0
Jamie Gillan	0	0	1
David Njoku	0	0	1
JC Tretter	0	0	1
Totals	3	П	4

DEFENSIVE SCORING STATISTICS

		INT	FUM
PLAYER	TD	RET	RET
Denzel Ward	1	1	0
Totals	1	1	0

1ST	DOWNS	SNI	\simeq	ŭ	CONV.		Ж	$^{\circ}$	21 BR	BROWNS GAME-BY-GAME PASS	GAME- SS	BY-GA		OFFENSIVE	ISI		STATISTICS TDs F	STI	GS FGs		FUM	G	_		PUNTS		
OPP T	ద	PassPen.		3rd '	4th N	Net Yo	Yd#lays Net		Att.	.Avg.	Net 8	Skd-Yċ	-Yd&rossA	зA	ט	TD IN	INT R	P Re	Ret M	A	No.I	No.LostNo		Yds. N	No. A	Avg. E	POSS.
at KC (9/12) 24	σ	14	1 2	2-7	3-4	457	56	153	26	5.9	304	2-17	321	21	28	0 1	4	0 0	0	0	2	-	5 3	30	1 5:	52.0 2	27:13
vs. HOU (9/19) 22	11	10	1 4	4-9	0-0	355	57	156	34	4.6	199	2-14	213	21	19	1 1	ъ	1 0	Н	П	ж	-	2	62	2 4(40.03	35:05
vs. CHI (9/26) 26	11	13	2 8	8-17	1-3	418	78	215	42	5.1	203	5-43	246	31	19	1 0	П	1 0	4	4	0	0	7 9	86	2 4	41.0 3	39:34
at MIN (10/3) 20	10	σ	1 7	7-18	0-1	327	74	184	38	4.8	143	3-12	155	33	15	0 0	н	0	7	7	0	0	7 7	73	7 3.9	39.0	35:32
at LAC (10/10) 25	10	12	3 4	4-12	1-3	531	68	230	35	9.9	301	1-4	305	32	23	0 2	3	2 0	7	7	П	0	7 7	77	3 44	. 7	36:28
vs. ARI (10/17)16	4	11	1 3	3-10	1-4	290	52	73	19	3.8	217	5-23	240	31	20	2 1	0	2 0	0	0	7	7	8	88	2 5.	53.0 2	25:21
vs. DEN (10/21)23	12	11 (6 0	9-15	1-1	376	67	182	33	5.5	194	1-5	199	33	21	1 0	Н	1 0	Н	7	0	0	9 6	09	3 5	51.7	36:51
vs. PIT (10/31)19	7	10	2 3	3-10	0-2	306	28	96	23	4.2	210	4-15	225	31	20	0 0	Н	0 0	Н	Н	⊣	-	5 3	30	4	49.3	28:15
at CIN (11/7) 14	9	7	1 3	3-9	0-0	361	48	153	23	6.7	208	2-10	218	21	14	2 0	7	2 1	7	ж	7	0 1	10 8	84	3 39	39.3	24:38
at NE (11/14)																											
vs. DET (11/21)																											
at BAL (11/28)																											
vs. BAL (12/12)																											
vs. LV (TBD)																											
at GB (12/25)																											
at PIT (1/3)																											
vs. CIN (1/9)																											
TOTAL 189	80	97 1	12 43	43-107 7	7-18	3421	559	1442	273	5.3 1	1979	25-143	2122	261 1	172	7 5	16	9 1	13	15	11	n O	64 6(602 2	27 44	44.60 3	32:06
								2021		BROWNS	3AME-	GAME-BY-GAME		DEFENSIVE	VISI		STATISTICS	STIC	ß								
1ST	DOWNS	SN	DO	DOWN CO	CONV.		ĸ	RUSHING	U	PASS	SS						TDs		FGs		FUM	凸	PEN	PU	PUNTS		
OPP T	ద	PassPen.		3rd	4th N	Net Yo	Yd#lays Net		Att.	.Avg.	Net S	Skd-Yd&rossA	Gross	зA	ט	TD IN	INT R	P Re	Ret M	Ø	No.I	No.LostNo	•	Yds. N	No. A	Avg. E	POSS.
at KC (9/12) 21	4	17 (6 0	9-13	0-0	397	61	73	23		324	2-13	337	36	27	3 0	Н	3 0	0	0	0	0	5 3	36	2 4!	45.5 3	32:47
vs. HOU (9/19) 17	2	10	2 8	8-14	0-0	302	28	82		2.9	220	1-7	227	29	18	2 1	н	2		н	7			78	4	52 2	24:55
vs. CHI (9/26) 6	7	7	2 1	1-11	0-1	4.7	42	46	13	3.5	1	6-67	68	20	9	0 0	0	0 0	2	7	Н	0	5 4	44	7 5	56 2	20:46
at MIN (10/3) 16	4	10	2 5	5-16	1-3	255	63	65	23	4.0	190	2-15	203	38	20	1 1	0	1 0	0	0	0	0		42	6 48	48.5 2	24:28
LAC (10/10) 27	Q	14 ,	4 6	6-13	3-3	493	89	112	23	4.9	381	2-17	398	43	26	4 0	3	4 0	0	0	2	T T	6 4	49	3	53 2	23:32
vs. ARI (10/17)24	∞	11	5	8-15	1-1	352	69	144	37	3.9	208	2-21	229	30	20	0	0	4	4	4	4	0	5 4	45	2 5	50.5 3	34:39
vs. DEN (10/21)15	3	11	1 5	5-11	1-1	223	49	41	14	2.9	182	2-5	187	33	23	2 1	0	2 0	0	0	0	0	2 1	15	4 5	50.5 2	23:09
vs. PIT (10/31)21	7	13	1 4	4-13	2-4	370	69	115	32	3.6	255	2-11	266	35	22	1 0	Н	1 0	Н	П	Н	0	8	. 62	4 4	44.0	31:45
at CIN (11/7) 25	9	15	4 3	3-11	0-2	348	7.0	85	23	3.7	263	5-25	288	42	29	0 2	7	0 0	Н	П	4	, H	4 3	31	3 4	40.7 3	35:22
at NE (11/14)																											
vs. DET (11/21)																											
BAL (11/28)																											
vs. BAL (12/12)																											
vs. LV (TBD)																											
at GB (12/25)																											
at PIT (1/3)																											
vs. CIN (1/9)																											
TOTAL 172	48	103 2	21 49	49-117 8-15		2787	549	763	216	3.6 2	2024	27-179 2203		306	191	17 5	00	17 0	ω	6	14	6	51 4(405 3	35 49	49.9	27:54



BROWNS 29 CHIEFS 33

Sept. 12, 2021 GEHA Field at Arrowhead Stadium, Kansas City, Mo.



TEAM	1	2	3	4	F
Cleveland	8	14	0	7	29
Kansas City	3	7	10	13	33

SCORING SUMMARY TEAM Q TIME PLAY

-		— · — · ·
1	7:53	N.Chubb 4 yd. run (K.Hunt run) (13-75, 7:07)
1	1:51	H.Butker 28 yd. Field Goal (10-71, 6:02)
5	13:28	J.Landry 5 yd. run (C.McLaughlin kick) (6-75, 3:23)
5	6:30	P.Mahomes 5 yd. run (H.Butker kick) (12-75, 6:58)
5	2:55	N.Chubb 18 yd. run (C.McLaughlin kick) (6-81, 3:35)
3	7:27	T.Kelce 11 yd. pass from P.Mahomes (H.Butker kick) (14-75, 7:33)
3	0:32	H.Butker 43 yd. Field Goal (10-28, 5:24)
4	10:24	K.Hunt 2 yd. run (C.McLaughlin kick) (9-75, 5:08)
4	10:10	T.Hill 75 yd. pass from P.Mahomes (H.Butker kick) (1-75, 0:14)
4	7:04	T.Kelce 8 yd. pass from P.Mahomes (pass failed) (3-15, 1:32)
	1 2 2 2 3 3 4 4 4	1 1:51 2 13:28 2 6:30 2 2:55 3 7:27 3 0:32 4 10:24 4 10:10

TEAM STATISTICS	CLE	KC
FIRST DOWNS:	24	21
TIME OF POSSESSION:	27:13	32:47
TOTAL NET YARDS: (RU/PA):	457 (153/304)	397 (73/324)
SACKS/YARDS	2/13	2/17
PUNTS/AVERAGE:	1/52.0	2/45.5
PENALTIES/YARDS:	5/30	5/36
FUMBLES/LOST:	2/1	0/0

INDIVIDUAL STATISTICS

PASSING: CLE: B.Mayfield 21-28-321; KC: P.Mahomes 27-36-337 (3 TDs).

RUSHING: CLE: N.Chubb 15-83 (2 TDs), K.Hunt 6-33 (TD), A.Schwartz 1-17, J.Landry 2-13 (TD), B.Mayfield 1-7, J.Gillan 1-0; **KC:** C.Edwards-Helaire 14-43, P.Mahomes 5-18 (TD), T.Hill 1-4, Da.Williams 1-4, M.Burton 1-2, B.Bell 1-2.

RECEIVING: CLE: D.Njoku 3-76, J.Landry 5-71, A.Schwartz 3-69, K.Hunt 3-28, A.Hooper 3-27, N.Chubb 2-18, H.Bryant 1-17, B.Mayfield 0-11, D.Peoples-Jones 1-4, A.Janovich 0-0; KC: T.Hill 11-197 (TD), T. Kelce 6-76 (2 TDs), C.Edwards-Helaire 3-29, M.Hardman 3-19, D.Robinson 1-9, B.Pringle 1-6, B.Bell 1-3, M.Remmers 1-2.



WEEK 2



TEXANS 21 BROWNS 31

Sept. 19, 2021 FirstEnergy Stadium, Cleveland, Oh.



ГЕАМ	1	2	3	4	F
Houston	7	7	0	7	21
Cleveland	7	7	10	7	31

SCORING SUMMARY TEAM O TIME PLAY

			
Browns	1	9:56	A.Janovich 1 yd. run (C.McLaughlin kick) (4-35, 2:02)
Texans	1	5:18	P.Lindsay 22 yd. pass from Ty.Taylor (J.Slye kick) (8-84, 4:38)
Texans	2	7:06	Ty.Taylor 15 yd. run (J.Slye kick) (6-47, 2:38)
Browns	5	1:14	B.Mayfield 5 yd. run (C.McLaughlin kick) (10-75, 5:52)
Browns	3	7:50	D.Felton 33 yd. pass from B.Mayfield (C.McLaughlin kick) (7-72, 5:52)
Browns	3	4:40	C.McLaughlin 30 yd. Field Goal (4-6, 1:37)
Texans	4	11:32	B.Cooks 2 yd. pass from D.Mills (J.Slye kick) (16-75, 8:08)
Browns	4	5:52	N.Chubb 26 yd. run (C.McLaughlin kick) (9-82, 5:40)

TEAM STATISTICS	CLE	HOU
FIRST DOWNS:	22	17
TIME OF POSSESSION:	35:05	24:55
TOTAL NET YARDS: (RU/PA):	355 (156/199)	302 (82/220)
SACKS/YARDS	1/7	2/14
PUNTS/AVERAGE:	2/40.0	4/52.3
PENALTIES/YARDS:	5/62	9/78
FUMBLES/LOST:	3/1	2/1

INDIVIDUAL STATISTICS

PASSING: CLE: B.Mayfield 19-21-213 (1 TD, 1 INT); **HOU:** Ty. Taylor 10-11-125 (3 TDs); D. Mills 8-18-102 (1 TD, 1 INT)

RUSHING: CLE: N.Chubb 11-95 (TD), K.Hunt 13-51, B.Mayfield 8-10 (TD), A.Janovich 2-0 (TD); HOU: M.Ingram 14-41, D.Johnson 6-25, Ty.Taylor 1-15 (1 TD), P.Lindsay 5-2, D.Mills 2--1.

RECEIVING: CLE: A.Hooper 5-40, H.Bryant 4-49, D.Felton 2-51, R.Higgins 2-27, D.Njoku 2-15, D.Peoples-Jones 1-14, J.Landry 1-9, N.Chubb 1-3, K.Hunt 1-2, A.Schwartz 0-0; HOU: B.Cooks 9-78 (TD), D. Johnson 2-22, A.Roberts 1-35, N.Collins 1-32, P.Lindsay 1-22 (TD), J.Akins 1-17, C.Conley 1-13, D.Amendola 1-9, M. Ingram 1-1, P. Brown 0-0.



2021 Cleveland Browns Weekly Release \cdot Week 10, Game $10\cdot 42$



BEARS 6 BROWNS 26

Sept. 26, 2021 FirstEnergy Stadium, Cleveland, Oh.



TEAM	1	2	3	4	F
Chicago	3	0	3	0	6
Cleveland	0	10	3	13	26

SCORING SUMMARY TEAM Q TIME PLAY

Bears	1	8:40 C. Santos 47 yd. Field Goal (5-24, 2:46)
Browns	2	12:31 C. McLaughlin 57 yd. Field Goal (8-38, 4:32)
Browns	2	0:19 A. Hooper 13 yd. pass from B. Mayfield (C.McLaughlin kick) (12-89, 2:35)
Browns	3	9:32 C.McLaughlin 41 yd. Field Goal (7-21, 4:26)
Bears	3	1:43 C. Santos 22 yd. Field Goal (9-65, 4:02)
Browns	4	14:46 K. Hunt 29 yd. run (C.McLaughlin kick) (6-75, 1:57)
Browns	4	10:40 C. McLaughlin 52 yd. Field Goal (6-37, 3:00)
Browns	4	3:43 C. McLaughlin 28 yd. Field Goal (10-41, 5:35)

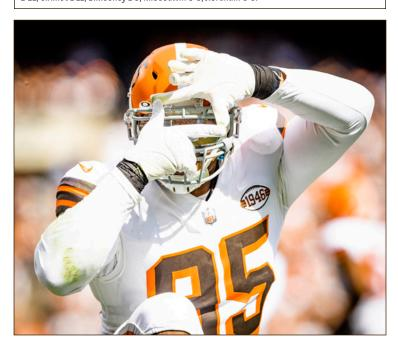
TEAM STATISTICS	CLE	CHI
FIRST DOWNS:	26	6
TIME OF POSSESSION:	39:34	20:26
TOTAL NET YARDS: (RU/PA):	418 (215/203)	47 (46/1)
SACKS/YARDS	9/67	5/43
PUNTS/AVERAGE:	2/41.0	7/56.7
PENALTIES/YARDS:	7/98	4/44
FUMBLES/LOST:	0/0	1/0

INDIVIDUAL STATISTICS

PASSING: CLE: B.Mayfield 19-31-246 (1 TD); CHI: J. Fields 6-20-68

RUSHING: CLE: N.Chubb 22-84, K.Hunt 10-81 (1 TD), B.Mayfield 4-31, O.Beckham 1-10, D.Johnson 2-9, C.Keenum 3-0; **CHI:** D.Montgomery 10-34, J.Fields 3-12.

RECEIVING: CLE: K.Hunt 6-74, O.Beckham 5-77, D.Peoples-Jones 2-39, R.Higgins 2-24, A.Hooper 2-19 (TD), D.Felton 2-13, H.Bryant O-0, A.Schwartz O-0; **CHI:** A.Robinson 2-27, D.Montgomery 2-21, C.Kmet 1-11, D.Mooney 1-9, M.Goodwin O-0, J.Graham O-O.



WEEK 4



BROWNS 14 VIKINGS 7

Oct. 3, 2021 U.S. Bank Stadium, Minneapolis, Mn.



TEAM	1	2	3	4	F
Cleveland	0	11	0	3	14
Minnesota	7	0	0	0	7

SCORING SUMMARY

TEAM Q TIMEPLAY

Vikings 1 7:26 J. Jefferson 12 yd. pass from K. Cousins (G. Joseph kick) (14-75, 7:34)

Browns 2 1:16 K.Hunt 1 yd. run (B.Mayfield-A.Janovich pass) (18-64, 8:39)

Browns 2 0:02 C.McLaughlin 48 yd. Field Goal (8-34, 0:43)
Browns 4 6:16 C.McLaughlin 53 yd. Field Goal (7-36, 3:29)

TEAM STATISTICS	CLE	MIN
FIRST DOWNS:	20	14
TIME OF POSSESSION:	35:32	24:28
TOTAL NET YARDS: (RU/PA):	327 (184/143)	255 (65/190)
SACKS/YARDS	2/13	3/12
PUNTS/AVERAGE:	7/39.9	6/48.5
PENALTIES/YARDS:	7/73	7/42
FUMBLES/LOST:	0/0	0/0

INDIVIDUAL STATISTICS


PASSING: CLE: B.Mayfield 15-33-155; MIN: K. Cousins 20-38-203

RUSHING: CLE: N.Chubb 21-100, K.Hunt 14-69 (1 TD), B.Mayfield 2-11, O.Beckham 1-4; **MIN:**

D.Cook 9-34, A.Mattison 10-20, K.Osborn 1-10, C.Ham 1-1, K.Cousins 2-0.

RECEIVING: CLE: R.Higgins 4-63, O.Beckham 2-27, K.Hunt 2-17, D.Njoku 2-17, D.Felton 2-12,

A.Hooper 1-11, N.Chubb 1-5, H.Bryant 1-3, A. Schwartz 0-0; **MIN**: J.Jefferson 6-84 (1 TD), T.Conklin 4-18, A.Thielen 3-46, K.Osborn 3-26, D.Cook 3-10, D.Westbrook 1-19, A. Abdullah 1-2.





BROWNS 42 CHARGERS 47

Oct. 10, 2021 SoFi Stadium, Inglewood, Ca.



TEAM	1	2	3	4	F
Cleveland	3	17	7	15	42
Los Angeles	7	6	8	26	47

SCORING SUMMARY ΤΕΔΜ Ω ΤΙΜΕΡΙΔΥ

IEAIVI	ų	ITIVII	E PLAT
Browns	1	7:39	C.McLaughlin 35 yd. Field Goal (10-75, 6:32)
Chargers	1	2:44	D.Parham 22 yd. pass from J.Herbert (T.Vizcaino kick) (10-85, 4:55)
Browns	2	12:46	R.Higgins 7 yd. pass from B.Mayfield (C.McLaughlin kick) (8-72, 4:58)
Chargers	2	11:43	M.Williams 72 yd. pass from J.Herbert (kick failed, wl) (4-82, 1:03)
Browns	5	0:54	K.Hunt 3 yd. run (C.McLaughlin kick) (11-53, 6:00)
Browns	2	0:00	C.McLaughlin 31 yd. Field Goal (4-9, 0:38)
Browns	3	12:18	N.Chubb 52 yd. run (C.McLaughlin kick) (5-75, 2:42)
Chargers	3	6:25	J.Herbert 9 yd. run (J.Herbert-D.Parham pass) (14-84, 5:53)
Chargers	4	11:22	M.Williams 42 yd. pass from J.Herbert (T.Vizcaino kick) (4-61, 1:29)
Browns	4	10:40	D.Njoku 71 yd. pass from B.Mayfield (B.Mayfield-A.Hooper pass) (2-78, 0:42)
Chargers	4	7:24	A.Ekeler 4 yd. run (T.Vizcaino kick) (11-75, 3:16)
Browns	4	4:45	K.Hunt 8 yd. run (C.McLaughlin kick) (5-75, 2:39)
Chargers	4	3:15	A.Ekeler 19 yd. pass from J.Herbert (kick failed, wl) (6-75, 1:30)
Chargers	4	1:31	A.Ekeler 3 yd. run (run failed) (5-48, 0:31)

TEAM STATISTICS	CLE	LAC
FIRST DOWNS:	25	27
TIME OF POSSESSION:	36:28	23:32
TOTAL NET YARDS: (RU/PA):	531 (230/301)	493 (112/381)
SACKS/YARDS	2/17	1/4
PUNTS/AVERAGE:	3/44.7	3/53.0
PENALTIES/YARDS:	7/77	6/49
FUMBLES/LOST:	1/0	2/1

INDIVIDUAL STATISTICS

PASSING: CLE: B.Mayfield 23-32-305 (2 TD); LAC: J.Herbert 26-43-398 (4 TD)

RUSHING: CLE: N.Chubb 21-161 (1 TDF, K.Hunt 12-61 (2 TD), B.Mayfield 2-8; LAC: A.Ekeler 17-66 (2 TD), J.Herbert 4-29 (1 TD), J. Kelley 2-17.

RECEIVING: CLE: D.Njoku 7-149 (1 TD), D.Peoples-Jones 5-70, K.Hunt 5-28, R.Higgins 3-29, O.Beckham 2-20, N.Chubb 1-9, A.Schwartz O-0; LAC: M.Williams 8-165 (2 TD), K.Allen 6-75, A.Ekeler 5-53 (1 TD), J.Guyton 2-35, D.Parham 2-29 (1 TD), J.Palmer 2-12, J. Cook 1-29.



WEEK 6



CARDINALS 37 BROWNS 14

Oct. 17, 2021 FirstEnergy Stadium, Cleveland, Oh



EAM	1	2	3	4	F
rizona	7	16	7	7	37
leveland	0	14	0	0	14

SCORING SUMMARY TEAM Q TIME PLAY

Cardinals 1	8:40	C.Kirk 21 yd. pass from K. Murray (M.Prater kick) (9-74, 5:00)
Cardinals 2	14:56	D.Hopkins 13 yd. pass from K. Murray (M.Parter kick) (11-78, 4:41)
Cardinals 2	13:06	M.Prater 36 yd. Field Goal (4-0, 0:51)
Cardinals 2	9:29	M.Prater 51 yd. Field Goal (4-(-5), 2:07)
Browns 2	5:11	D.Peoples-Jones 11 yd. pass from B.Mayfield (C.McLaughlin kick) (8-75, 4:18)
Cardinals 2	0:43	M.Prater 33 yd. Field Goal (12-56, 4:23)
Browns 2	0:03	D.Peoples-Jones 57 yd. pass from B.Mayfield (C.McLasughlin kick) (5-75, 0:43)
Cardinals 3	3:01	D.Hopkins 9 yd. pass from K.Murray (M.Prater kick) (8-54, 3:30)
Cardinals 4	4:51	A.Green 14 yd. pass from K.Murray (11-93, 7:18)
Browns 4	1:21	R.Seals-Jones 1 vd. pass from B.Mayfield (A.Seibert kick) (19-91, 3:57)

TEAM STATISTICS	CLE	ARI
FIRST DOWNS:	16	24
TIME OF POSSESSION:	25:21	34:39
TOTAL NET YARDS: (RU/PA):	290 (73/217)	352 (144/208)
SACKS/YARDS	2/21	5/23
PUNTS/AVERAGE:	2-53.0	2-50.5
PENALTIES/YARDS:	9/88	5/45
FUMBLES/LOST:	2/2	4/0
FUIVIDLES/LUST:	C/C	4/0

INDIVIDUAL STATISTICS

PASSING: CLE: B.Mayfield 19-28-234 (2 TD, 1 INT); ARI: K.Murray 20-30-229 (4 TD) RUSHING: CLE: K.Hunt 14-66, B.Mayfield 3-8, D.Johnson 1-2, A. Schwartz 1-(-3); ARI: J.Conner 16-71, C.Edmonds 4-46, J.Ward 4-14, R.Moore 3-10, K.Murray 7-6, C.McCoy 3-(-3). RECEIVING: CLE: O.Beckham 5-79, D.Peoples-Jones 4-101 (2 TD), K.Hunt 3-12, D.Felton 2-14,

A.Schwartz 2-11, D.Johnson 1-7, D.Njoku 1-6, J.Stanton 1-6, A. Hooper 1-4; ARI: A.Green 5-79 (TD), C.Kirk 5-75 (TD), D.Hopkins 3-55 (2 TD), R.Moore 3-16, C.Edmonds 3-4, J.Conner 1-0.



2021 Cleveland Browns Weekly Release • Week 10, Game 10 • 44



BRONCOS 14 BROWNS 17

Oct. 21, 2021 FirstEnergy Stadium, Cleveland, Oh.



TEAM	1	2	3	4	F
Denver	0	0	7	7	14
Cleveland	10	0	7	0	17

SCORING SUMMARY TEAM O TIME PLAY

l	TEAM	Q	TIMI	E PLAY
I	Broncos	1	12:29	D.Johnson 4 yd. run (C.McLaughlin kick) (5-75, 2:40)
I	Browns	1	3:14	C.McLaughlin 52 yd. Field Goal (5-19, 2:20) (12-43, 7:04)
I	Broncos	3	7:53	M.Gordon 8 yd. pass from T.Bridgewater (B.McManus kick) (13-79,
I				7:12)
I	Browns	3	0:31	J.Stanton 1 yd. pass from C.Keenum (13-75, 7:21)
I	Broncos	4	5:23	J.Williams 10 yd. pass from T. Bridgewater (B.McManus kick) (17-80,
l				6:08)


TEAM STATISTICS	CLE	DEN
FIRST DOWNS:	23	15
TIME OF POSSESSION:	36:51	23:09
TOTAL NET YARDS (RU/PA):	376 (182/194)	223 (41/182)
SACKS/YARDS:	2/5	1/5
PUNTS/AVERAGE:	3/51.7	4/50.5
PENALTIES/YARDS:	9/60	2/15
FUMBLES/LOST:	0-0	0-0

INDIVIDUAL STATISTICS

PASSING: CLE: C.Keenum 21-33-199 (TD) **DEN:** T.Bridgewater 23-33-187 (2 TD, INT).

RUSHING: CLE: D.Johnson 22-146 (TD), D.Felton 2-13, J.Kelly 2-13, C.Keenum 4-7, J.Stanton 2-5, A.Schwartz 1-(-2); **DEN:** J.Williams 4-20, M.Gordon 8-18, T.Bridgewater 2-3.

RECEIVING: CLE: J.Landry 5-37, D.Felton 3-21, A.Hooper 2-42, O.Beckham, Jr. 2-23, A.Schwartz 2-22, D.Johnson 2-22, D.Njoku 2-18, H.Bryant 1-15, J.Stanton 1-1 (TD), R.Higgins 1-(-2); **DEN:** J.Williams 6-32 (TD), C.Sutton 5-68, N.Fant 5-38, T.Patrick 2-16, K.Hinton 2-15, M.Gordon 2-14 (TD), E.Saubert 1-3.



WEEK 8



STEELERS 15 BROWNS 10

Oct. 31, 2021 FirstEnergy Stadium, Cleveland, Oh



ГЕАМ	1	2	3	4	F
Pittsburgh	0	3	6	6	15
Cleveland	3	0	7	0	10

SCORING SUMMARY TEAM Q TIMEPLAY

Browns	1	8:09	C.McLaughlin 30 yd. Field Goal (13-63, 6:51)
Steelers	1	9:18	C.Boswell 31 yd. Field Goal (10-47, 5:36)
Browns	3	9:36	D.Johnson 10 yd. run (C.McLaughlin kick) (8-86, 4:19)
Steelers	3	3:39	N.Harris 8 yd. run (2 pt. coversion failed) (12-78, 5:57)
Steelers	4	11:04	P.Freiermuth 2 yd. pass from B.Roethlisberger
			(2 pt. coversion failed) (13-83, 5:38)

TEAM STATISTICS	CLE	PIT
FIRST DOWNS:	19	21
TIME OF POSSESSION:	28:15	31:45
TOTAL NET YARDS: (RU/PA):	306 (96/210)	370 (115/255)
SACKS/YARDS	2/11	4/15
PUNTS/AVERAGE:	4/49.3	4/44.0
PENALTIES/YARDS:	5/30	8/65
FUMBLES/LOST:	1/1	1/0

INDIVIDUAL STATISTICS

PASSING: CLE: B.Mayfield 20-31-225; PIT: B.Roethlisberger 22-34-266 (TD).

RUSHING: CLE: N.Chubb 16-61, D.Johnson 4-22 (TD), J.Landry 1-5, B.Mayfield 1-5. D.Felton 1-3; PIT: N.Harris 26-91 (TD), C.Claypool 2-16, R.McCloud 1-10, A.McFarland 1-1, B.Roethlisberger 1-0, K.Ballage 1-(-3).

RECEIVING: CLE: J.Landry 5-65, A.Hooper 4-26, D.Njoku 3-39, H.Bryant 2-33, R.Higgins 2-27, D.Felton 1-14, N.Chubb 1-8, D.Johnson 1-7, O.Beckham 1-6 **PIT:** Di.Johnson 6-98, C.Claypool 4-45, P.Freiermuth 4-44 (TD), Z.Gentry 3-39, N.Harris 3-29, B.Snell 1-7, J.Washington 1-4.



2021 Cleveland Browns Weekly Release • Week 10, Game 10 • 45



BROWNS 41 BENGALS 16

Nov. 7, 2021 Paul Brown Stadium, Cincinnati, Ohio



TEAM	1	2	3	4	F
Cleveland	7	17	10	7	41
Cincinnati	7	3	0	6	16

SCORING SUMMARY TEAM O TIME PLAY

IEAM	Ų	I TIVI	E PLAY
Browns	1	8:43	D.Ward 99 interception return (C.McLaughlin kick)
Bengals	1	4:10	J.Mixon 11 yd. run (E.McPherson kick) (9-75, 4:33)
Browns	2	14:45	N.Chubb 1 yd. run (C.McLaughlin kick) (9-75, 4:25)
Browns	2	10:10	D.Peoples-Jones 60 yd. pass from B.Mayfield (C.McLaughlin kick) (1-60,
0:08)			
Browns	2	4:10	C.McLaughlin 28 yd. Field Goal (6-20, 3:21)
Bengals	2	0:02	E.McPherson 27 yd. Field Goal (10-68, 4:08)
Browns	3	8:00	N.Chubb 70 yd. run (C.McLaughlin kick) (2-70, 0:14)
Browns	3	5:14	C.McLaughlin 24 yd. Field Goal (4-2, 1:20)
Bengals	4	13:51	J.Mixon 2 yd. run (run failed) (7-60, 2:16)
Browns	4	4:27	D.Njoku 18 yd. pass from B.Mayfield (C.McLaughlin kick) (6-30, 2:32)

TEAM STATISTICS	CLE	CIN
FIRST DOWNS:	14	25
TIME OF POSSESSION:	24:38	35:22
TOTAL NET YARDS: (RU/PA):	361 (153/208)	348 (85/263)
SACKS/YARDS	5/25	2/10
PUNTS/AVERAGE:	3/39.3	3/40.7
PENALTIES/YARDS:	10/84	4/31
FUMBLES/LOST:	5/0	4/1

INDIVIDUAL STATISTICS

PASSING: CLE: B.Mayfield 14-21-218 (2 TD); **CIN:** J.Burrow 28-40-282 (2 INT), B.Allen 1-2-6. **RUSHING: CLE:** N.Chubb 14-137 (2 TD), D.Johnson 8-16, J.Landry 1-0; **CIN:** J.Mixon 13-64 (2 TD), S.Perine 5-20, J.Burrow 2-1, J.Chase 2-0, B.Allen 1-0.

RECEIVING: CLE: J.Landry 3-11, D.Peoples-Jones 2-86 (TD), N.Chubb 2-26, H.Bryant 2-26, A.Hooper 2-14, D.Felton 1-22, D.Njoku 1-18 (TD), A.Schwartz 1-15; **CIN:** T.Higgins 6-78, J.Chase 6-49, J.Mixon 5-46, C.Uzomah 4-24, D.Sample 3-36, S.Perine 2-17, M.Thomas 1-16, T.Boyd 1-11, C.Evans 1-11.



2021 BROWNS W-L RECORD BREAKDOWN

	2021 SEASON				2020 SEASON			
	OVERALL	VS. AFCN	HOME	ROAD	OVERALL	VS. AFCN	HOME	ROAD
<u>Overall</u>	5-4	1-1	3-2	2-2	11-5	3-3	6-2	<u>5-3</u>
On grass	3-3	0-1	3-2	0-1	8-4	2-3	6-2	5-5
On artificial surfaces	2-1	1-0	0-0	2-1	3-1	1-0	0-0	<u>3-1</u>
When scoring first	3-3	1-1	2-1	1-2	6 - 3	1-1	4-2	2-1
When opponent scores first	2-1	0-0	1-1	1-0	5-2	2-2	2-0	3-2
<u>In overtime</u>	0-0	0-0	0-0	00	0-0	0-0	0-0	0-0
When leading after first quarter	1-2	0-1	1-1	0-1	5-0	2-0	3-0	2-0
When leading at halftime	4-2	1-0	2-0	5-5	10-0	2-0	6-0	4-0
When leading after third quarter	5-3	1-1	3-1	2-2	9-0	2-0	5-0	4-0
When trailing after first quarter	2-2	0-0	1-1	1-1	5 - 3	1-2	2-0	3-3
When trailing at halftime	0-1	0-0	0-1	0-0	1-5	1-3	0-2	1-3
When trailing after third quarter	0-1	0-0	0-1	0-0	2-4	1-3	2-0	<u>1-3</u>
When tied at halftime	1-1	0-1	1-1	0-0	0-0	0-0	0-0	0-0
On Sunday	4-4	1-1	2-2	2-2	10-4	2-2	5-1	5-3
On Monday	0-0	0-0	0-0	0-0	0-1	0-1	0-1	0-0
On Thursday	1-0	0-0	1-0	0-0	1-0	1-0	1-0	0-0
<u>On Saturday</u>	0-0	0-0	0-0	0-0	0-0	0-0	0-0	0-0
Day games (before 5 p.m.)	4-4	1-1	2-2	2-2	9-4	2-2	5-1	4-3
Night games (after 5 p.m.)	1-0	0-0	1-0	0-0	2-1	1-1	1-1	1-0
When CLE had 100-yard rusher	3-1	1-0	1-0	2-1	6-0	2-0	5-0	1-0
When CLE had 100-yard receiver	0-2	0-0	0-1	0-1	2-0	1-0	0-0	2-0
When CLE had 300-yard passer	0-2	0-0	0-0	0-2	1-1	0-1	0-1	1-0
When OPP had 100-yard rusher	0-0	0-0	0-0	0-0	1-3	0-2	0-2	1-1
When OPP had 100-yard receiver	0-2	0-0	0-0	0-2	4-1	2-1	1-0	3-1
When OPP had 300-yard passer	0-2	0-0	0-0	0-2	5-0	3-0	2-0	3-0

2021 REPLAYS AND CHALLENGES

(2021 BROWNS CHALLENGES)

BROWN	IS CHALI	LENGES (2/3)		
DATE	OPP.	TIME	INITIAL CALL	DECISION
9/12	KC	13:33 (Q1)	Landry was short of the goal line	Call reversed for a touchdown
10/3	MIN	11:39 (Q2)	A completed catch by Vikings WR K.Osborn	Call stood for a completed catch

10/3MIN11:39 (Q2)A completed catch by Vikings WR K.OsbornCall stood for a completed catch10/21DEN6:35 (Q4)Fant reception for a first downCall reversed. 4th down

OPPONENT CHALLENGES (1/1)

DATEOPP.TIMEINITIAL CALLDECISION10/21DEN11:36 (Q4)Landry reception for a first downCall reversed. Incomplete pass.

2021 STARTING LINEUPS AND INACTIVES

OFFENSIVE GAME-BY-GAME STARTERS

A. Janovich A. Janovich
D AU I (TE)
D. Njoku (TE)
D. Njoku (TE)
D. Njoku (TE)
D. Njoku (TE)
J. Landry (WR)
J. Landry (WR)
D. Njoku (TE)

DEFENSIVE GAME-BY-GAME STARTERS

GAME	OPP.	DE	DT	DT	DE	WILL	MIKE	CB	CB	CB	S	S
9/12	at KC	M. Garrett	M. McDowell	M. Jackson	J. Clowney	J. Owusu-Koramoah	A. Walker	T. Hill	D. Ward	G. Newsome	R. Harrison	J. Johnson
9/19	HOU	M. Garrett	M. McDowell	M. Jackson	J. Clowney	S. Takitaki	M. Smith	M. Wilson (SAM)	D. Ward	G. Newsome	R. Harrison	J. Johnson
9/26	CHI	M. Garrett	M. McDowell	M. Jackson	J. Clowney	J. Owusu-Koramoah	M. Smith	G. Delpit (DB)	D. Ward	G. Newsome	R. Harrison	J. Johnson
10/3	at MIN	M. Garrett	M. McDowell	M. Jackson	J. Clowney	J. Owusu-Koramoah	M. Smith	S. Takitaki (SAM)	D. Ward	G. Williams	R. Harrison	J. Johnson
10/10	at LAC	M. Garrett	M. McDowell	M. Jackson	T. McKinley	J. Owusu-Koramoah	A. Walker	T. Hill	D. Ward	G. Williams	R. Harrison	J. Johnson
10/17	ARI	M. Garrett	M. McDowell	M. Jackson	J. Clowney	J. Owusu-Koramoah	A. Walker	T. Hill	D. Ward	G. Williams	R. Harrison	J. Johnson
10/21	DEN	M. Garrett	M. McDowell	M. Jackson	J. Clowney	S. Takitaki	A. Walker	M. Wilson (LB)	D. Ward	G. Newsome	R. Harrison	J. Johnson
10/31	PIT	M. Garrett	M. McDowell	M. Jackson	J. Clowney	M. Smith	A. Walker	T. Hill	G. Williams	G. Newsome	R. Harrison	J. Johnson
11/7	at CIN	M. Garrett	M. McDowell	M. Jackson	J. Clowney	M. Wilson	A. Walker	S. Takitaki (SAM)	D. Ward	G. Newsome	R. Harrison	J. Johnson
11/14	at NE											

GAME-BY-GAME INACTIVES

CAME UDD

12/12

TBD 12/25

1/3

1/9

11/21

11/28

12/12

TBD

12/25 1/3

DET

BAL

LV at GB

at BAL

at PIT

BAL LV

at GB

at PIT

CIN

GAIVIE	UPP.
9/12	at KC K C. Naggar, WR O. Beckham, S G. Delpit, LB T. Fields, T J. Hudson, G M. Dunn, DT T. Togiai
9/19	HOU WR O. Beckham, S. R. LeCounte, LB T. Fields, T C. Hubbard, DT T. Togiai
9/26	CHI S R. LeCounte, LB S. Takitaki, DE I. Odenigbo, G M. Dunn, T C. Hubbard, DT T. Togai
10/3	at MIN CB G. Newsome, DE I. Odenigbo, G M. Dunn, T C. Hubbard, DT. T. Togai
10/10	at LAC CB G. Newsome, S R. LeCounte, LB T. Fields, T J. Wills, T C. Hubbard, DE J. Clowney, DT T. Togiai
10/17	ARI RB N. Chubb, CB A. Green, LB M. Smith, T J. Wills, T J. Conklin, DT T. Togiai, DT A. Billings
10/21	DEN QB B. Mayfield, RB N. Chubb, CB A. Green, DE I. Odenigbo, G H. Froholdt, T J. Conklin, DT T. Togiai
10/31	PIT WR D. Peoples-Jones, CB D. Ward, CB A. Green, S R. LeCounte, DE T. McKinley, G H. Froholdt, DT T. Togiai
11/7	at CIN WR O. Beckham, CB H. Miller, G H. Froholdt, TE M. Forristall, DE J. Jackson, DT T. Togiai, DT A. Billings
11/14	at NE
11/21	DET
11/28	at BAL
12/12	BAL
TBD	LV
12/25	at GB
1/3	at PIT
1/9	CIN

2021 DEFENSIVE GAME-BY-GAME STATS

INTERCEPTIONS

GAME	OPP.	NO.	YARDS	LG	TD	PLAYERS
9/12	at KC	0	0	0	0	0
9/19	HOU	1	0	0	0	M. Smith
9/26	CHI	0	0	0	0	0
10/3	at MIN	1	0	0	0	G. Williams
10/10	at LAC	0	0	0	0	0
10/17	ARI	0	0	0	0	0
10/21	DEN	1	0	0	0	J. Johnson
10/31	PIT	0	0	0	0	0
11/7	at CIN	2	130	99	1	D. Ward, J. Johnson
11/14	at NE					
11/21	DET					
11/28	at BAL					
12/12	BAL					
TBD	LV					
12/25	at GB					
1/3	at PIT					
1/9	CIN					
TOTAL	.S 9 GAMES	5	130	99	1	

FUMBLES

	FL	JMBLES	FORCED	FUMI	BLES RECOVERED
GAME	OPP.	NO.	PLAYERS	NO.	PLAYERS
9/12	at KC	0	0	0	0
9/19	HOU	1	G. Delpit	0	0
9/26	CHI	0	0	0	0
10/3	at MIN	0	0	0	0
10/10	at LAC	5	G. Williams, J. Owusu-Koramoah	1	M. McDowell
10/17	ARI	0	0	0	0
10/21	DEN	0	0	0	0
10/31	PIT	0	0	0	0
11/7	at CIN	1	J. Johnson	1	A. Green
11/14	at NE				
11/21	DET				
11/28	at BAL				
12/12	BAL				
TBD	LV				
12/25	at GB				
1/3	at PIT				
1/9	CIN				
TOTALS	9 GAMES	4	4	2	2

OLIARTERBACK SACKS

GAME OPP. NO. YARDS PLAYERS 9/12 at KC 2 13 M. Garrett (1), J. Jackson (1)								
9/12 at KC 2 13 M Garrett (1) lackson (1)								
6/15 00 10 MI ONLIGE (1) 1/2/200/0011 (1)								
9/19 HOU 1 7 G. Delpit								
9/26 CHI 9 67 M. Garrett (4.5), J. Owusu-Koramoah (0.5), J. Clowney (2), R. Harrison (1),	M.							
Jackson (0.5), T. McKinley (0.5)								
10/3 at MIN 2 13 M. Garrett (0.5), D. Ward (0.5), T. McKinley (1)								
10/10 at LAC 2 17 M. Garrett (1), M. McDowell (1)								
10/17 ARI 2 21 M. Garrett (1), J. Clowney (1)								
10/21 DEN 2 5 M. Garrett (1.5), J. Clowney (0.5)								
10/31 PIT 2 11 M. Garrett (1.0), M. McDowell (1)								
11/7 at CIN 5 25 A. Walker (1), T. Hill (2), M. Garrett (1.5), S. Day (0.5)								
11/14 at NE								
11/21 DET								
11/28 at BAL								
12/12 BAL								
TBD LV								
12/25 at GB								
1/3 at PIT								
1/9 CIN								

2021 CLEVELAND BROWNS INDIVIDUAL BESTS

BROWNS

LONGEST RUN FROM SCRIMMAGE:	70, N. Chubb, at CIN (11/7)
LONGEST TOUCHDOWN RUN:	70, N. Chubb, at LAC (11/7)
LONGEST PASS COMPLETION:	71, D. Njoku, at LAC (10/10)
LONGEST TOUCHDOWN PASS:	71, D. Njoku, at LAC (10/10)
	24, D. Felton, vs. CHI (9/26)
LUNGEGT ALLANDER DELINION:	35, A. Schwartz, vs. ARI (10/17)
MOCT INTERCENTIONS.	
MOSI INTERGETITONS:	
LONGFOT THE POPPET ON PETUDIA	D. Ward & J. Johnson, at CIN (11/7)
LUNGEST INTERCEPTION RETURN:	
LONGEST PUNT:	65, J. Gillan, vs. DEN (10/21)
LONGEST FIELD GOAL:	57, C. McLaughlin, vs. CHI (9/26)
MOST RUSHING ATTEMPTS:	22, N. Chubb, vs. CHI (9/26) & D. Johnson, vs. DEN (10/21)
MOST RUSHING YARDS:	161, N. Chubb, at LAC (10/10)
MOST PASS ATTEMPTS:	
MOST VARDS PASSING:	321, B. Mayfield at KC (9/12)
MOST PERFEDTIONS.	7, D. Njoku, at LAC (10/10)
MOCT VADDE DEPETUTALE.	1, D. Njoku, at LAC (10/10)
MOCT INTERCENTIONS TUROWN.	1, B. Mayfield, at KC (9/12) & vs. HOU (9/19) & vs. ARI (10/17)
MUST RUSHING TUUCHUUWNS:	2, N. Chubb. at KC (9/12) & K. Hunt, at LAC (10/10), N. Chubb, at CIN (11/7)
MOST TOUCHDOWN PASSES:	
MOST TOUCHDOWN RECEPTIONS:	
MOST QB SACKS:	

OPPONENTS

—	
LONGEST RUN FROM SCRIMMAGE:	
LONGEST TOUCHDOWN RUN:	
LONGEST PASS COMPLETION:	75. T. Hill. at KC (9/12)
LONGEST TOUCHDOWN PASS:	
LONGEST PUNT RETURN:	
LONGEST KICKOFF RETURN:	
MOST INTERCEPTIONS:	
LONGEST INTERCEPTION RETURN:	24. J. Reid. vs. HOU (9/19)
LONGEST PUNT:	63, P. O'Donnell, vs. CHI (9/26) & T. Long, at LAC (10/10)
LONGEST FIELD GOAL:	
MOST RUSHING ATTEMPTS:	
MOST RUSHING YARDS:	91, N. Harris, vs. PIT (10/31)
MOST PASS ATTEMPTS:	43, J. Herbert, at LAC (10/10)
MOST PASS COMPLETIONS:	28, J. Burrow, at CIN (11/7)
MOST YARDS PASSING:	398, J. Herbert, at LAC (10/10)
MOST RECEPTIONS:	11, T. Hill. at KC (9/12)
MOST YARDS RECEIVING:	
MOST INTERCEPTIONS THROWN:	2, J. Burrow, at CIN (11/7)
MOST RUSHTNG TOUCHDOWNS:	2. A. Ekeler, at LAC (10/10) & J. Mixon, at CTN (11/7)
MOST TOUCHDOWN PASSES:	4, J. Herbert, at LAC (10/10) & K. Murray, vs. ARI (10/17)
MOST TOUCHDOWN RECEPTIONS:	2, T. Kelce, at KC (9/12); M. Williams, at LAC (10/10); D. Hopkins, vs. ARI (10/17)
MOST QB SACKS:	2, C. Jones, at KC (9/12); K. Mack, vs. CHI (9/26); J. Hicks, vs. ARI (10/17); M. Golden, vs. ARI (10/17)

2021 BROWNS TEAM SCORING

				BROWNS				ı		0	PPONENT	S	
GAME	OPP.	1ST	2ND	3RD	4TH	OT	TOTAL	1ST	2ND	3RD	4TH	OT	TOTAL
9/12	at KC	8	14	0	7	0	29	3	7	10	13	0	33
9/19	vs. HOU	7	7	10	7	0	31	7	7	0	7	0	21
9/26	vs. CHI	0	10	3	13	0	26	3	0	3	0	0	6
10/3	at MIN	0	11	0	3	0	14	7	0	0	0	0	7
10/10	at LAC	3	17	7	15	0	42	7	6	8	26	0	47
10/17	vs. ARI	0	14	0	0	0	14	7	16	7	7	0	37
10/21	vs. DEN	10	0	7	0	0	17	0	0	7	7	0	14
10/31	vs. PIT	3	0	7	0	0	10	0	3	6	6	0	15
11/7	at CIN	7	17	10	7	0	41	7	3	0	6	0	19
TOTALS !	9 GAMES	38	90	44	52	0	224	41	42	41	72	0	199

2021 TURNOVER TABLE

		TA	KEAWAY	/S		1	GIVEAWAYS						
GAME	OPP.FUI	MBLES	INTS	TOTAL	PTS OFF		FUMBLES	INT	TOTAL	PTS OFF	DIFFERENCE	RESULT	
9/12	at KC	0	0	0	0		1	1	2	3	-2	L, 29-33	
9/19	vs. HOU	1	1	1	10		1	1	2	7	0	W, 31-21	
9/26	vs. CHI	0	0	0	0		0	0	0	0	0	W, 26-6	
10/3	at MIN	0	1	1	0		0	0	0	0	+]	W, 14-7	
10/10	at LAC	1	0	1	3		0	0	0	0	0	L, 42-47	
10/17	vs. ARI	0	0	0	0		2	1	3	13	-3	L, 14-37	
10/21	vs. DEN	0	1	1	0		0	0	0	0	+]	W, 17-14	
10/31	vs. PIT	0	0	0	0		1	0	1	0	-1	L, 10-15	
11/7	at CIN	1	2	3	13		0	0	0	0	+3	W, 41-16	
TOTALS	9 GAMES	3	5	8	26		5	3	8	23	n		

2021 BROWNS SCORING DRIVES

SEPT. 12 AT KANSAS CITY CHIEFS

TEAM Browns Chiefs Browns Chiefs Browns Chiefs Chiefs Browns Chiefs Browns Chiefs Chiefs	QTR.TIME 1 7:53 1 1:51 2 13:28 2 6:30 2 2:55 3 7:27 3 0:32 4 10:24 4 10:10 4 7:04	SCORING PLAY N.Chubb 4 yd. run (K.Hunt run) (13-75, 7:07) H.Butker 28 yd. Field Goal (10-71, 6:02) J.Landry 5 yd. run (C.McLaughlin kick) (6-75, 3:23) P.Mahomes 5 yd. run (H.Butker kick) (12-75, 6:58) N.Chubb 18 yd. run (C.McLaughlin kick) (6-81, 3:35) T.Kelce 11 yd. pass from P.Mahomes (H.Butker kick) (14-75, 7:33) H.Butker 43 yd. Field Goal (10-28, 5:24) K.Hunt 2 yd. run (C.McLaughlin kick) (9-75, 5:08) T.Hill 75 yd. pass from P.Mahomes (H.Butker kick) (1-75, 0:14) T.Kelce 8 yd. pass from P.Mahomes (pass failed) (3-15, 1:32)	CLE 8 8 15 15 22 22 22 29 29	8 C 0 3 3 10 10 17 20 20 27 33
		SEPT. 19 VS. HOUSTON TEXANS		
TEAM Browns Texans Texans Browns Browns Browns Texans Browns Texans Browns	QTR.TIME 1 9:56 1 5:18 2 7:06 2 1:14 3 7:50 3 4:40 4 11:32 4 5:52	SCORING PLAY A.Janovich 1 yd. run (C.McLaughlin kick) (4-35, 2:02) P.Lindsay 22 yd. pass from Ty.Taylor (J.Slye kick) (8-84, 4:38) Ty.Taylor 15 yd. run (J.Slye kick) (6-47, 2:38) B.Mayfield 5 yd. run (C.McLaughlin kick) (10-75, 5:52) D.Felton 33 yd. pass from B.Mayfield (C.McLaughlin kick) (7-72, 5:52) C.McLaughlin 30 yd. Field Goal (4-6, 1:37) B.Cooks 2 yd. pass from D.Mills (J.Slye kick) (16-75, 8:08) N.Chubb 26 yd. run (C.McLaughlin kick) (9-82, 5:40)	HOU 0 7 14 14 14 14 21 21	7 7 7 14 21 24 24 31
		SEPT. 26 VS. CHICAGO BEARS		
TEAM Bears Browns Browns Browns Bears Browns Browns Browns Browns	QTR.TIME 1 8:40 2 12:31 2 0:19 3 9:32 3 1:43 4 14:46 4 10:40 4 3:43	SCORING PLAY C.Santos 47 yd. Field Goal (5-24, 2:46) C.McLaughlin 57 yd. Field Goal (8-38, 4:32) A.Hooper 13 yd. pass from B.Mayfield (C.McLaughlin kick) (12-89, 2:35) C.McLaughlin 41 yd. Field Goal (7-21, 4:26) C.Santos 22 yd. Field Goal (9-65, 4:02) K.Hunt 29 yd. run (C.McLaughlin kick) (6-75, 1:57) C.McLaughlin 52 yd. Field Goal (6-37, 3:00) C.McLaughlin 28 yd. Field Goal (10-41, 5:35)	CHI 3 3 3 6 6 6	CLE 0 3 10 13 13 20 23 26
		OCT. 3 AT MINNESOTA VIKINGS		
TEAM Vikings Browns Browns Browns	QTR.TIME 1 7:26 2 1:16 2 0:02 4 6:16	SCORING PLAY J.Jefferson 12 yd. pass from K.Cousins (G.Joseph kick) (14-75, 7:34) K.Hunt 1 yd. run (B.Mayfield-A.Janovich pass) (18-64, 8:39) C.McLaughlin 48 yd. Field Goal (8-34, 0:43) C.McLaughlin 53 yd. Field Goal (7-36, 3:29)	CLE 0 8 11 14	MIN 7 7 7 7
TEAM Browns Chargers Browns Chargers Browns Browns Chargers Chargers Browns Chargers Browns Chargers Chargers Chargers Chargers	QTR.TIME 1 7:39 1 2:44 2 12:46 2 11:43 2 0:54 2 0:00 3 12:18 3 6:25 4 11:22 4 10:40 4 7:24 4 4:45 4 3:15 4 1:31	SCORING PLAY C.McLaughlin 35 yd. Field Goal (10-75, 6:32) D.Parham 22 yd. pass from J.Herbert (T.Vizcaino kick) (10-85, 4:55) R.Higgins 7 yd. pass from B.Mayfield (C.McLaughlin kick) (8-72, 4:58) M.Williams 72 yd. pass from J.Herbert (kick failed, wl) (4-82, 1:03) K.Hunt 3 yd. run (C.McLaughlin kick) (11-53, 6:00) C.McLaughlin 31 yd. Field Goal (4-9, 0:38) N.Chubb 52 yd. run (C.McLaughlin kick) (5-75, 2:42) J.Herbert 9 yd. run (C.McLaughlin kick) (5-75, 2:42) J.Herbert 9 yd. run (J.Herbert-D.Parham pass) (14-84, 5:53) M.Williams 42 yd. pass from J.Herbert (T.Vizcaino kick) (4-61, 1:29) D.Njoku 71 yd. pass from B.Mayfield (B.Mayfield-A.Hooper pass) (2-78, 0:42) A.Ekeler 4 yd. run (T.Vizcaino kick) (11-75, 3:16) K.Hunt 8 yd. run (C.McLaughlin kick) (5-75, 2:39) A.Ekeler 19 yd. pass from J.Herbert (kick failed, wl) (6-75, 1:30) A.Ekeler 3 yd. run (run failed) (5-48, 0:31)	CLE 3 3 10 10 17 20 27 27 27 35 35 42 42 42	LAC 0 7 7 13 13 13 13 21 28 28 35 35 41 47

2021 BROWNS SCORING DRIVES

OCT. 17 VS. ARIZONA CARDINALS

TEAM	QTR	TIME	SCORING PLAY	ARI	CLE
Cardinals	1	8:34	C.Kirk 21 yd. pass from K.Murray (M.Prater kick) (9-74, 5:00)	7	0
Cardinals	2	14:49	D.Hopkins 13 yd. pass from K.Murray (M.Prater kick) (11-78, 4:41)	14	0
Cardinals	2	13:02	M.Prater 36 yd. Field Goal (4-0, 0:51)	17	0
Cardinals	2	9:24	M.Prater 51 yd. Field Goal (4–5, 2:07)	20	0
Browns	2	5:06	D.Peoples-Jones 11 yd. pass from B.Mayfield (C.McLaughlin kick) (8-75, 4:18)	20	7
Cardinals	2	0:43	M.Prater 33 yd. Field Goal (12-56, 4:23)	23	7
Browns	2	0:00	D.Peoples-Jones 57 yd. pass from B.Mayfield (C.McLaughlin kick) (5-75, 0:43)	23	14
Cardinals	3	2:56	D.Hopkins 9 yd. pass from K.Murray (M.Prater kick) (8-54, 3:30)	30	14
Cardinals	4	4:48	A.Green 14 yd. pass from K.Murray (M.Prater kick) (11-93, 7:18)	37	14
			OCT. 21 VS. DENVER BRONCOS		
TEAM	OTR	TIME	SCORING PLAY	DEN	CLE
Browns	1	12:20	D.Johnson 4 yd. run (C.McLaughlin kick) (5-75, 2:40)	0	7
Browns	ì	3:09	C.McLaughlin 52 yd. Field Goal (12-43, 7:04)	Ö	10
Broncos	3	7:48	M.Gordon 8 yd. pass from T.Bridgewater (B.McManus kick) (13-79, 7:12)	7	10
Browns	3	0:27	J.Stanton 1 yd. pass from C.Keenum (C.McLaughlin kick) (13-75, 7:21)	7	17
Broncos	4	5:17	J.Williams 10 yd. pass from T.Bridgewater (B.McManus kick) (17-80, 6:08)	14	17
			OCT. 31 VS. PITTSBURGH STEELERS		
			OCT. SI VS. PITTSBUNGH STEELENS		
TEAM	OTR	TIME		РТТ	CLE
TEAM Rrowns	_ *	2. TIME 8.∩9	SCORING PLAY	PIT ∩	CLE 3
Browns	1	8:09	SCORING PLAY C.McLaughlin 30 yd. Field Goal (13-63, 6:51)	0	3
Browns Steelers	1 2	8:09 9:18	SCORING PLAY C.McLaughlin 30 yd. Field Goal (13-63, 6:51) C.Boswell 31 yd. Field Goal (10-47, 5:36)	0 3	3 3
Browns Steelers Browns	1 2 3	8:09 9:18 9:36	SCORING PLAY C.McLaughlin 30 yd. Field Goal (13-63, 6:51) C.Boswell 31 yd. Field Goal (10-47, 5:36) D.Johnson 10 yd. run (C.McLaughlin kick) (8-86, 4:19)	0 3 3	3 3 10
Browns Steelers	1 2	8:09 9:18	SCORING PLAY C.McLaughlin 30 yd. Field Goal (13-63, 6:51) C.Boswell 31 yd. Field Goal (10-47, 5:36)	0 3	3 3
Browns Steelers Browns Steelers	1 2 3 3	8:09 9:18 9:36 3:39	SCORING PLAY C.McLaughlin 30 yd. Field Goal (13-63, 6:51) C.Boswell 31 yd. Field Goal (10-47, 5:36) D.Johnson 10 yd. run (C.McLaughlin kick) (8-86, 4:19) N.Harris 8 yd. run (pass failed) (12-78, 5:57)	0 3 3 9	3 3 10 10
Browns Steelers Browns Steelers Steelers	1 2 3 3 4	8:09 9:18 9:36 3:39 11:04	SCORING PLAY C.McLaughlin 30 yd. Field Goal (13-63, 6:51) C.Boswell 31 yd. Field Goal (10-47, 5:36) D.Johnson 10 yd. run (C.McLaughlin kick) (8-86, 4:19) N.Harris 8 yd. run (pass failed) (12-78, 5:57) P.Freiermuth 2 yd. pass from B.Roethlisberger (pass failed) (13-83, 5:38)	0 3 3 9 15	3 3 10 10 10
Browns Steelers Browns Steelers Steelers	1 2 3 3 4	8:09 9:18 9:36 3:39 11:04	SCORING PLAY C.McLaughlin 30 yd. Field Goal (13-63, 6:51) C.Boswell 31 yd. Field Goal (10-47, 5:36) D.Johnson 10 yd. run (C.McLaughlin kick) (8-86, 4:19) N.Harris 8 yd. run (pass failed) (12-78, 5:57) P.Freiermuth 2 yd. pass from B.Roethlisberger (pass failed) (13-83, 5:38) NOV. 7 AT CINCINNATI BENGALS SCORING PLAY	0 3 9 15	3 3 10 10 10
Browns Steelers Browns Steelers Steelers	1 2 3 3 4 QTR 1	8:09 9:18 9:36 3:39 11:04 .TIME 8:43	C.McLaughlin 30 yd. Field Goal (13-63, 6:51) C.Boswell 31 yd. Field Goal (10-47, 5:36) D.Johnson 10 yd. run (C.McLaughlin kick) (8-86, 4:19) N.Harris 8 yd. run (pass failed) (12-78, 5:57) P.Freiermuth 2 yd. pass from B.Roethlisberger (pass failed) (13-83, 5:38) NOV. 7 AT CINCINNATI BENGALS SCORING PLAY D.Ward 99 yd. interception return (C.McLaughlin kick)	0 3 9 15 CLE 7	3 3 10 10 10 10
Browns Steelers Browns Steelers Steelers TEAM Browns Bengals	1 2 3 3 4 QTR 1 1	8:09 9:18 9:36 3:39 11:04 **TIME 8:43 4:10	C.McLaughlin 30 yd. Field Goal (13-63, 6:51) C.Boswell 31 yd. Field Goal (10-47, 5:36) D.Johnson 10 yd. run (C.McLaughlin kick) (8-86, 4:19) N.Harris 8 yd. run (pass failed) (12-78, 5:57) P.Freiermuth 2 yd. pass from B.Roethlisberger (pass failed) (13-83, 5:38) NOV. 7 AT CINCINNATI BENGALS SCORING PLAY D.Ward 99 yd. interception return (C.McLaughlin kick) J.Mixon 11 yd. run (E.McPherson kick) (9-75, 4:33)	0 3 9 15 CLE 7 7	3 3 10 10 10 10 CIN 0 7
Browns Steelers Browns Steelers Steelers TEAM Browns Bengals Browns	1 2 3 3 4 QTR 1 1 2	8:09 9:18 9:36 3:39 11:04 **TIME 8:43 4:10 14:45	C.McLaughlin 30 yd. Field Goal (13-63, 6:51) C.Boswell 31 yd. Field Goal (10-47, 5:36) D.Johnson 10 yd. run (C.McLaughlin kick) (8-86, 4:19) N.Harris 8 yd. run (pass failed) (12-78, 5:57) P.Freiermuth 2 yd. pass from B.Roethlisberger (pass failed) (13-83, 5:38) NOV. 7 AT CINCINNATI BENGALS SCORING PLAY D.Ward 99 yd. interception return (C.McLaughlin kick) J.Mixon 11 yd. run (E.McPherson kick) (9-75, 4:33) N.Chubb 1 yd. run (C.McLaughlin kick) (9-75, 4:25)	0 3 3 9 15 CLE 7 7 14	3 3 10 10 10 10 CIN 0 7 7
Browns Steelers Browns Steelers Steelers TEAM Browns Bengals Browns Browns	1 2 3 3 4 QTR 1 1 2 2	8:09 9:18 9:36 3:39 11:04 **TIME 8:43 4:10 14:45 10:10	C.McLaughlin 30 yd. Field Goal (13-63, 6:51) C.Boswell 31 yd. Field Goal (10-47, 5:36) D.Johnson 10 yd. run (C.McLaughlin kick) (8-86, 4:19) N.Harris 8 yd. run (pass failed) (12-78, 5:57) P.Freiermuth 2 yd. pass from B.Roethlisberger (pass failed) (13-83, 5:38) NOV. 7 AT CINCINNATI BENGALS SCORING PLAY D.Ward 99 yd. interception return (C.McLaughlin kick) J.Mixon 11 yd. run (E.McPherson kick) (9-75, 4:33) N.Chubb 1 yd. run (C.McLaughlin kick) (9-75, 4:25) D.Peoples-Jones 60 yd. pass from B.Mayfield (C.McLaughlin kick) (1-60, 0:08)	0 3 3 9 15 CLE 7 7 14 21	3 3 10 10 10 10 CIN 0 7 7 7
Browns Steelers Browns Steelers Steelers TEAM Browns Bengals Browns Browns Browns	1 2 3 4 QTR 1 1 2 2	8:09 9:18 9:36 3:39 11:04 **TIME 8:43 4:10 14:45 10:10 4:10	C.McLaughlin 30 yd. Field Goal (13-63, 6:51) C.Boswell 31 yd. Field Goal (10-47, 5:36) D.Johnson 10 yd. run (C.McLaughlin kick) (8-86, 4:19) N.Harris 8 yd. run (pass failed) (12-78, 5:57) P.Freiermuth 2 yd. pass from B.Roethlisberger (pass failed) (13-83, 5:38) NOV. 7 AT CINCINNATI BENGALS SCORING PLAY D.Ward 99 yd. interception return (C.McLaughlin kick) J.Mixon 11 yd. run (E.McPherson kick) (9-75, 4:33) N.Chubb 1 yd. run (C.McLaughlin kick) (9-75, 4:25) D.Peoples-Jones 60 yd. pass from B.Mayfield (C.McLaughlin kick) (1-60, 0:08) C.McLaughlin 28 yd. Field Goal (6-20, 3:21)	0 3 3 9 15 CLE 7 7 14 21 24	3 3 10 10 10 10 CIN 0 7 7 7 7
Browns Steelers Browns Steelers Steelers TEAM Browns Bengals Browns Browns Browns Browns Browns	1 2 3 3 4 QTR 1 1 2 2 2 2	8:09 9:18 9:36 3:39 11:04 **TIME 8:43 4:10 14:45 10:10 4:10 0:02	C.McLaughlin 30 yd. Field Goal (13-63, 6:51) C.Boswell 31 yd. Field Goal (10-47, 5:36) D.Johnson 10 yd. run (C.McLaughlin kick) (8-86, 4:19) N.Harris 8 yd. run (pass failed) (12-78, 5:57) P.Freiermuth 2 yd. pass from B.Roethlisberger (pass failed) (13-83, 5:38) NOV. 7 AT CINCINNATI BENGALS SCORING PLAY D.Ward 99 yd. interception return (C.McLaughlin kick) J.Mixon 11 yd. run (E.McPherson kick) (9-75, 4:33) N.Chubb 1 yd. run (C.McLaughlin kick) (9-75, 4:25) D.Peoples-Jones 60 yd. pass from B.Mayfield (C.McLaughlin kick) (1-60, 0:08) C.McLaughlin 28 yd. Field Goal (6-20, 3:21) E.McPherson 27 yd. Field Goal (10-68, 4:08)	0 3 3 9 15 CLE 7 7 14 21 24 24	3 3 10 10 10 0 7 7 7 7 7
Browns Steelers Browns Steelers Steelers TEAM Browns Bengals Browns Browns Browns Browns Browns Browns	1 2 3 3 4 QTR 1 1 2 2 2 2 3	8:09 9:18 9:36 3:39 11:04 **TIME** 8:43 4:10 14:45 10:10 4:10 0:02 8:00	C.McLaughlin 30 yd. Field Goal (13-63, 6:51) C.Boswell 31 yd. Field Goal (10-47, 5:36) D.Johnson 10 yd. run (C.McLaughlin kick) (8-86, 4:19) N.Harris 8 yd. run (pass failed) (12-78, 5:57) P.Freiermuth 2 yd. pass from B.Roethlisberger (pass failed) (13-83, 5:38) NOV. 7 AT CINCINNATI BENGALS SCORING PLAY D.Ward 99 yd. interception return (C.McLaughlin kick) J.Mixon 11 yd. run (E.McPherson kick) (9-75, 4:33) N.Chubb 1 yd. run (C.McLaughlin kick) (9-75, 4:25) D.Peoples-Jones 60 yd. pass from B.Mayfield (C.McLaughlin kick) (1-60, 0:08) C.McLaughlin 28 yd. Field Goal (6-20, 3:21) E.McPherson 27 yd. Field Goal (10-68, 4:08) N.Chubb 70 yd. run (C.McLaughlin kick) (2-70, 0:14)	0 3 3 9 15 CLE 7 7 14 21 24 24 24	3 3 10 10 10 0 7 7 7 7 7 10 10
Browns Steelers Browns Steelers Steelers TEAM Browns Bengals Browns Browns Browns Browns Browns Browns Bengals Browns	1 2 3 3 4 QTR 1 1 2 2 2 2 3 3	8:09 9:18 9:36 3:39 11:04 **TIME** 8:43 4:10 14:45 10:10 4:10 0:02 8:00 5:14	C.McLaughlin 30 yd. Field Goal (13-63, 6:51) C.Boswell 31 yd. Field Goal (10-47, 5:36) D.Johnson 10 yd. run (C.McLaughlin kick) (8-86, 4:19) N.Harris 8 yd. run (pass failed) (12-78, 5:57) P.Freiermuth 2 yd. pass from B.Roethlisberger (pass failed) (13-83, 5:38) NOV. 7 AT CINCINNATI BENGALS SCORING PLAY D.Ward 99 yd. interception return (C.McLaughlin kick) J.Mixon 11 yd. run (E.McPherson kick) (9-75, 4:33) N.Chubb 1 yd. run (C.McLaughlin kick) (9-75, 4:25) D.Peoples-Jones 60 yd. pass from B.Mayfield (C.McLaughlin kick) (1-60, 0:08) C.McLaughlin 28 yd. Field Goal (6-20, 3:21) E.McPherson 27 yd. Field Goal (10-68, 4:08) N.Chubb 70 yd. run (C.McLaughlin kick) (2-70, 0:14) C.McLaughlin 24 yd. Field Goal (4-2, 1:20)	0 3 3 9 15 CLE 7 7 14 21 24 24 31 34	3 3 10 10 10 0 7 7 7 7 7 10 10
Browns Steelers Browns Steelers Steelers TEAM Browns Bengals Browns Browns Browns Browns Browns Browns	1 2 3 3 4 QTR 1 1 2 2 2 2 3	8:09 9:18 9:36 3:39 11:04 **TIME** 8:43 4:10 14:45 10:10 4:10 0:02 8:00	C.McLaughlin 30 yd. Field Goal (13-63, 6:51) C.Boswell 31 yd. Field Goal (10-47, 5:36) D.Johnson 10 yd. run (C.McLaughlin kick) (8-86, 4:19) N.Harris 8 yd. run (pass failed) (12-78, 5:57) P.Freiermuth 2 yd. pass from B.Roethlisberger (pass failed) (13-83, 5:38) NOV. 7 AT CINCINNATI BENGALS SCORING PLAY D.Ward 99 yd. interception return (C.McLaughlin kick) J.Mixon 11 yd. run (E.McPherson kick) (9-75, 4:33) N.Chubb 1 yd. run (C.McLaughlin kick) (9-75, 4:25) D.Peoples-Jones 60 yd. pass from B.Mayfield (C.McLaughlin kick) (1-60, 0:08) C.McLaughlin 28 yd. Field Goal (6-20, 3:21) E.McPherson 27 yd. Field Goal (10-68, 4:08) N.Chubb 70 yd. run (C.McLaughlin kick) (2-70, 0:14)	0 3 3 9 15 CLE 7 7 14 21 24 24 24	3 3 10 10 10 0 7 7 7 7 7 10 10

2021 BALL POSSESSION AND DRIVE CHART

CLEVELAND BROWNS AT KANSAS CITY CHIEFS (9/12/21)

		BROW	NS (27:13)		1	CHIEFS (32:47) Average Drive Start KC 35							
		AVERAGE DR	IVE START CLE 2	1									
	PLAYS	YARDS	TIME	END		PLAYS	YARDS	TIME	END				
1.	13	75	7:07	Touchdown	1.	10	76	6:02	Field Goal				
2.	6	75	3:23	Touchdown	2.	12	70	6:58	Touchdown				
3.	6	71	3:35	Touchdown	3.	5	37	1:24	Punt				
4.	7	97	1:31	End of Half	4.	14	80	7:33	Touchdown				
5.	3	27	1:31	Fumble	5.	10	33	5:24	Field Goal				
6.	9	75	5:08	Touchdown	6.	1	75	0:14	Touchdown				
7.	4	-10	1:34	Downs	7.	3	15	1:32	Touchdown				
8.	3	8	1:44	Punt	8.	6	13	2:31	Punt				
9.	5	31	1:40	Interception	9.	2	-5	1:09	End of Game				

CLEVELAND BROWNS VS. HOUSTON TEXANS (9/19/21)

			NS (35:05) Ive Start Cle 2	5	TEXANS (24:55) Average drive Start Hou 20					
	PLAYS	YARDS	TIME	END		PLAYS	YARDS	TIME	END	
1.	4	-2	3:02	Punt	1.	8	84	4:38	Touchdown	
2.	4	35	2:02	Touchdown	2.	6	29	3:19	Punt	
3.	6	47	3:05	Fumble	3.	6	47	2:38	Touchdown	
4.	8	35	4:10	Interception	4.	5	50	1:14	Punt	
5.	10	75	5:52	Touchdown	5.	3	4	1:18	Punt	
6.	7	72	5:52	Touchdown	6.	3	0	1:33	Interception	
7.	4	6	1:37	Field Goal	7.	16	63	8:08	Touchdown	
8.	9	82	5:40	Touchdown	8.	3	0	0:33	Punt	
9.	3	8	1:46	Punt	9.	9	55	1:34	Missed FG	
10.	3	-3	1:59	End of Game						

CLEVELAND BROWNS VS. CHICAGO BEARS (9/26/21)

		BROW	NS (39:34)				BEAR	lS (20:26)				
		AVERAGE DR	IVE START CLE 2	5		AVERAGE DRIVE START CHI 23						
	PLAYS	YARDS	TIME	END		PLAYS	YARDS	TIME	END			
1.	10	23	3:34	Downs	1.	5	24	2:46	Field Goal			
2.	7	34	4:22	Downs	2.	3	-1	2:15	Punt			
3.	8	48	4:32	Field Goal	3.	3	-9	2:18	Punt			
4.	8	30	4:36	Punt	4.	5	23	2:43	Punt			
5.	12	89	2:35	Touchdown	5.	1	4	0:19	End of Half			
6.	7	31	4:26	Field Goal	6.	3	-8	1:02	Punt			
7.	3	1	2:01	Punt	7.	3	-1	1:46	Punt			
8.	6	75	1:57	Touchdown	8.	9	27	4:02	Field Goal			
9.	6	37	3:00	Field Goal	9.	4	4	1:06	Punt			
10.	10	41	5:35	Field Goal	10.	3	-12	1:22	Punt			
11.	5	9	2:56	End of Game	11.	5	-4	0:47	Downs			

2021 BALL POSSESSION AND DRIVE CHART

CLEVELAND BROWNS AT MINNESOTA VIKINGS (10/3/21)

		BROW	NS (35:32)			VIKINGS (24:28)					
		AVERAGE DR	IVE START CLE 26	3			AVERAGE DR	IVE START MIN	25		
	PLAYS	YARDS	TIME	END		PLAYS	YARDS	TIME	END		
1.	15	57	7:37	Downs	1.	14	80	7:34	Touchdown		
2.	3	6	1:36	Punt	2.	3	1	1:01	Punt		
3.	18	78	8:39	Touchdown	3.	7	34	2:17	Downs		
4.	8	44	0:43	Field Goal	4.	3	5	0:31	Punt		
5.	3	7	2:12	Punt	5.	1	-1	0:02	End of Half		
6.	6	37	3:59	Punt	6.	3	-5	2:07	Punt		
7.	5	23	3:30	Punt	7.	3	0	2:00	Punt		
8.	3	2	1:04	Punt	8.	8	51	4:01	Punt		
9.	7	36	3:29	Field Goal	9.	3	4	1:22	Punt		
10.	5	32	2:23	Punt	10.	1	0	0:08	Interception		
11.	3	5	0:20	Punt	11.	8	55	2:24	Downs		
					12.	9	28	1:01	End of Game		

CLEVELAND BROWNS AT LOS ANGELES CHARGERS (10/10/21)

		BROW	NS (36:28)				CHAR	GERS (23:32)	
		AVERAGE DR	IVE START CLE 2	9			AVERAGE DI	RIVE START LAC 2	7
	PLAYS	YARDS	TIME	END		PLAYS	YARDS	TIME	END
1.	10	80	6:32	Field Goal	1.	3	4	0:49	Punt
2.	8	63	4:58	Touchdown	2.	10	80	4:55	Touchdown
3.	6	58	3:31	Downs	3.	4	85	1:03	Touchdown
4.	11	53	6:00	Touchdown	4.	3	-5	1:18	Punt
5.	4	9	0:38	Field Goal	5.	1	7	0:16	Fumble
6.	5	75	2:42	Touchdown	6.	14	70	5:53	Touchdown
7.	5	30	4:08	Punt	7.	6	15	2:27	Punt
8.	3	0	1:59	Punt	8.	4	61	1:29	Touchdown
9.	2	78	0:42	Touchdown	9.	11	47	3:16	Touchdown
10.	5	60	2:39	Touchdown	10.	6	85	1:30	Touchdown
11.	3	4	1:13	Punt	11.	5	48	0:31	Touchdown
12.	8	21	1:26	Downs	12.	1	-1	0:05	End of Game

CLEVELAND BROWNS VS. ARIZONA CARDINALS (10/17/21)

			NS (25:21) Ive Start Cle 2	95		CARDINALS (34:39) Average Drive Start ari 27					
	PLAYS	YARDS	TIME	END		PLAYS	YARDS	TIME	END		
1.	3	4	1:26	Punt	l.	9	74	5:00	Touchdown		
2.	8	43	4:04	Downs	2.	11	50	4:41	Touchdown		
3.	5	5	0:56	Fumble	3.	4	-5	0:51	Field Goal		
4.	3	2	1:31	Interception	4.	5	-5	2:07	Field Goal		
5.	8	75	4:18	Touchdown	5.	12	26	4:23	Field Goal		
6.	5	75	0:43	Touchdown	6.	3	6	2:10	Punt		
7.	3	-8	2:10	Punt	7.	3	5	0:45	Punt		
8.	5	32	3:29	Fumble	8.	8	54	3:30	Touchdown		
9.	14	57	5:50	Downs	9.	11	88	7:18	Touchdown		
10.	4	8	0:54	Downs	10.	7	11	3:54	End of Game		

2021 BALL POSSESSION AND DRIVE CHART

CLEVELAND BROWNS VS. DENVER BRONCOS (10/21/21)

		BROW	NS (36:51)			BRONCOS (23:09)					
		AVERAGE DR	IVE START CLI	25		AVERAGE DRIVE START DEN 22					
	PLAYS	YARDS	TIME	END		PLAYS	YARDS	TIME	END		
1.	5	75	2:40	Touchdown	1.	3	9	2:07	Punt		
2.	12	58	7:04	Field Goal	2.	6	46	3:16	Interception		
3.	7	32	4:01	Punt	3.	3	12	2:15	Punt		
4.	13	51	6:47	Missed Field Goal	4.	3	2	0:48	Punt		
5.	3	-2	0:39	Punt	5.	1	7	0:23	End of Half		
6.	13	80	7:21	Touchdown	6.	13	79	7:12	Touchdown		
7.	6	16	3:02	Punt	7.	3	3	1:00	Punt		
8.	10	66	5:17	End of Game	8.	17	65	6:08	Touchdown		

CLEVELAND BROWNS VS. PITTSBURGH STEELERS (10/31/21)

	BROWNS (28:15)					STEELERS (31:45)					
		AVERAGE DR	IVE START CLE 28	3		AVERAGE DRIVE START PIT 25					
	PLAYS	YARDS	TIME	END		PLAYS	YARDS	TIME	END		
1.	13	63	6:51	Field Goal	1.	7	27	3:50	Punt		
2.	8	50	4:25	Downs	2.	10	57	5:36	Field Goal		
3.	3	0	0:48	Punt	3.	3	0	1:14	Punt		
4.	3	-5	1:09	Punt	4.	12	53	4:29	Downs		
5.	5	24	1:17	Punt	5.	1	0	0:21	End of Half		
6.	8	81	4:19	Touchdown	6.	3	5	1:05	Punt		
7.	3	9	1:57	Punt	7.	12	78	5:57	Touchdown		
8.	8	59	5:00	Fumble	8.	13	88	5:38	Touchdown		
9.	8	25	2:29	Downs	9.	3	8	1:42	Punt		
					10.	6	54	1:53	Downs		

CLEVELAND BROWNS AT CINCINNATI BENGALS (11/7/21)

		BROW	NS (24:38)			BENGALS (35:22)					
		AVERAGE DR	IVE START CLE 2	5			AVERAGE DR	IVE START CIN 2	24		
	PLAYS	YARDS	TIME	END		PLAYS	YARDS	TIME	END		
1.	9	74	4:25	Touchdown	1.	11	71	6:17	Interception		
2.	1	60	0:08	Touchdown	2.	9	70	4:33	Touchdown		
3.	6	50	3:21	Field Goal	3.	8	34	4:27	Downs		
4.	0	0	0:02	End of Half	4.	5	26	2:39	Fumble		
5.	6	28	3:21	Punt	5.	10	48	4:08	Field Goal		
6.	2	70	0:14	Touchdown	6.	5	20	3:25	Punt		
7.	4	7	1:20	Field Goal	7.	3	6	1:26	Interception		
8.	3	-4	2:12	Punt	8.	3	0	1:55	Punt		
9.	9	48	4:47	Missed FG	9.	7	45	2:16	Touchdown		
10.	6	40	2:32	Touchdown	10.	4	6	2:05	Downs		
11.	3	13	2:16	Punt	11.	4	5	1:08	Punt		
					12.	2	11	1:03	End of Game		

2021 RED ZONE EFFICIENCY

	BROWNS	OPPONENTS
Number of trips into opponent's red zone	31	30
Total scores	25	24
Touchdowns	17	18
Field goals/attempts	8/8	6/6
Touchdown percentage	54.8	66.7
Scoring percentage		80.0
Turnovers	O	1
Downs	4	1
Missed field goals	O	0
Time expired	1	O
Ended without trying to score	O	O
Scores from outside the red zone	16	9
Touchdowns	8	6
Field goals	8	3
Safeties	0	0

LONGEST DRIVES

GAME-BY-GAME - LONGEST DRIVES - PLAYS

			BROWNS			OPPONENTS	
GAME	:	#PLAYS	NET YARDS/TIME	DRIVE RESULT	#PLAYS	NET YARDS/TIME	DRIVE RESULT
9/12	at KC	13	75/7:07	Touchdown	14	80/7:33	Touchdown
9/19	HOU	10	75/6:52	Touchdown	16	75/8:08	Touchdown
9/26	CHI	12	89/2:35	Touchdown	9	65/4:02	Field Goal
10/3	at MIN	18	64/8:39	Touchdown	14	75/7:34	Touchdown
10/10	at LAC	11	53/6:00	Touchdown	14	84/5:53	Touchdown
10/17	ARI	14	57/5:50	Downs	12	56/4:23	Field Goal
10/21	DEN	13	46/6:47	Missed FG	17	80/6:08	Touchdown
		13	75/7:21	Touchdown			
10/31	PIT	13	63/6:51	Field Goal	13	83/5:38	Touchdown
11/7	at CIN	9	75/4:25	Touchdown	11	75/6:17	Interception
		9	48/4:47	Missed FG			
11/14	at NE						
11/21	DET						

11/28 at BAL 12/12 BAL TBD LV 12/25 at GB 1/3 at PIT 1/9

CIN

2021 GAME-BY-GAME - LONGEST DRIVES - NET YARDS

			BROWNS			OPPONENTS	
GAME	;	#PLAYS	NET YARDS/TIME	DRIVE RESULT	#PLAYS	NET YARDS/TIME	DRIVE RESULT
9/12	at KC	7	87/1:31	End of Half	12	75	Touchdown
					14	75	Touchdown
					1	75	Touchdown
9/19	HOU	9	82/5:40	Touchdown	8	84/4:38	Touchdown
9/26	CHI	12	89/2:35	Touchdown	9	65/4:02	Field Goal
10/3	at MIN	18	64/8:39	Touchdown	14	75/7:34	Touchdown
10/10	at LAC	5	78/0:42	Touchdown	10	85/4:55	Touchdown
10/17	ARI	8	75/4:18	Touchdown	11	93/7:18	Touchdown
		5	75/0:43	Touchdown			
10/21	DEN	5	75/2:40	Touchdown	17	80/6:08	Touchdown
		13	75/7:21	Touchdown			
10/31	PIT	8	86/4:19	Touchdown	13	83/5:38	Touchdown
11/7	at CIN	9	75/4:25	Touchdown	11	75/6:17	Interception
					9	75/4:33	Touchdown
11/14	at NE						
11/21	DET						
11/28	at BAL						
12/12	BAL						

2021 LONGEST PLAYS

LONGEST PLAYS FROM SCRIMMAGE

No. of 40-plus yard plays: 5 (1 rush, 4 pass)

		BROWNS			OPPONENTS
YARDS	OPPONENT	PLAY	YARDS	OPPONENT	PLAY
71	10/10 at LAC	D. Njoku reception	75	9/12 at KC	T. Hill reception
70	11/7 at CIN	N. Chubb rush	72	10/10 at LAC	M. Williams reception
60	11/7 at CIN	D. Peoples-Jones reception	50	10/31 vs. PIT	Di. Johnson reception
57	10/17 vs. ARI	D. Peoples-Jones reception	42	10/10 at LAC	M. Williams reception
52	10/10 at LAC	N. Chubb rush	40	10/17 vs. ARI	C. Edmonds rush
45	9/12 at KC	J. Landry reception	37	10/10 at LAC	K. Allen reception
44	9/12 at KC	A. Schwartz reception	35	9/19 vs. HOU	A. Roberst reception
43	9/12 at KC	D. Njoku reception	34	10/17 vs. ARI	A. Green reception
42	10/10 at LAC	D. Peoples-Jones reception	33	10/17 vs. ARI	D. Hopkins reception
34	10/21 vs. DEN	A. Hooper reception	31	10/3 at MIN	J. Jefferson reception
33	10/3 at MIN	K Hunt Rush	31	10/21 vs. DEN	C. Sutton reception
33	9/19 vs. HOU	D. Felton reception	32	9/19 vs. HOU	N. Collins reception
31	10/10 at LAC	D. Njoku reception	29	10/10 at LAC	J. Cook reception
30	9/12 at KC	D. Njoku reception	28	9/12 at KC	T. Hill reception
29	9/19 vs. HOU	H. Bryant reception	26	11/7 at CIN	C. Evans reception
29	9/26 vs. CHI	K. Hunt rush	24	10/31 vs. PIT	Z. Gentry reception
28	10/10 at LAC	K. Hunt reception	24	9/12 at KC	T. Hill reception
26	11/7 at CIN	D. Peoples-Jones reception	23	9/19 vs. HOU	B. Cooks reception
26	10/31 vs. PIT	N. Chubb rush	55	10/31 vs. PIT	P. Freiermuth reception
26	9/26 vs. CHI	O. Beckham reception	55	9/19 vs. HOU	B. Cooks reception
25	10/17 vs. ARI	O. Beckham reception	55	9/19 vs. HOU	P. Lindsay reception
24	10/31 vs. PIT	D. Njoku reception	55	10/10 at LAC	D. Parham reception
24	10/17 vs. ARI	O. Beckham reception	21	11/7 at CIN	J. Mixon rush
24	10/10 at LAC	N. Chubb rush	21	10/17 vs. ARI	C. Kirk reception
23	11/7 at CIN	N. Chubb reception	21	10/10 at LAC	J. Guyton recepotion
55	11/7 at CIN	N. Chubb rush	20	11/7 at CIN	T. Higgins reception
55	11/7 at CIN	D. Felton reception	20	11/7 at CIN	S. Perine rush
55	10/10 at LAC	D. Njoku reception	20	10/31 vs. Pit	N. Harris reception
21	11/7 at CIN	H. Bryant reception	20	10/17 vs. ARI	C. Kirk reception
21	10/31 vs. PIT	H. Bryant reception	20	10/10 at LAC	K. Allen reception
50	10/10 at LAC	N. Chubb rush	20	10/21 vs. DEN	J. Williams reception
50	10/17 vs. ARI	D. Peoples-Jones reception			,
50	10/21 vs. DEN	D. Johnson rush			
50	10/21 vs. DEN	D. Johnson rush		-plus yard plays: 34	•

No. of 20-plus yard plays: 39 (12 rush, 27 pass) No. of 40-plus yard plays: 9 (2 rush, 7 pass)

2021 LONGEST PLAYS

LONGEST KICK/PUNT RETURNS

BROWNS							OPPONENTS
Type	Yards	Opponent	Returner	Туре	Yards	Opponent	Returner
KR	35	10/17 vs. ARI	A. Schwartz	KR	31	9/26 vs. CHI	K. Herbert
KR	30	10/10 at LAC	A. Schwartz	KR	27	9/19 vs. HOU	A. Roberts
KR	28	10/10 at LAC	A. Schwartz	KR	26	10/3 at MIN	A. Abdullah
KR	26	10/3 at MIN	A. Schwartz	KR	25	10/31 vs. PIT	R. McCloud
KR	26	10/21 vs. DEN	A. Schwartz	KR	23	10/17 vs. ARI	R. Moore
KR	25	9/19 vs. HOU	D.Felton	KR	22	11/7 at CIN	D. Phillips
PR	24	9/26 vs. CHI	D. Felton	KR	21	11/7 at CIN	B. Wilson
KR	24	10/10 at LAC	A. Schwartz	KR	21	10/21 vs. DEN	D. Spencer
PR	21	10/17 vs. ARI	D. Felton				

No. of 20-plus yard returns: 8 (8 kickoff, 0 punt) No. of 40-plus yard returns: 0 (0 kickoff, 0 punt)

No. of 20-plus yard returns: 9 (7 kickoff, 2 punt) No. of 40-plus yard returns: 0 (0 kickoff, 0 punt)



HEIGHT 6-3 WEIGHT 258 SCHOOL NORTHWESTERN BORN 4/8/1984 ACQUIRED FA - '21 EXPERIENCE FOURTH YEAR

CAREER TRANSACTIONS

Selected by the Minnesota Vikings in the seventh round (220th overall) of the 2017 NFL Draft...Waived by the Vikings on Sept. 2, 2017...Signed to the Vikings' practice squad on Sept. 3, 2017... Signed by the Vikings on Jan. 1, 2018...Waived by the Vikings on Sept. 1, 2018...Claimed via waivers by the Cleveland Browns on Sept. 2, 2018...Waived by the Browns on Sept. 22, 2018...Claimed via waivers by the Arizona Cardinals on Sept. 24, 2018...Waived by the Cardinals on Oct. 23, 2018...Signed to the Vikings' practice squad on Oct. 31, 2018...Signed by the Vikings on Jan., 1, 2019... Signed by the New York Giants on March 18, 2021...Released by the New York Giants on Aug. 21, 2021...Signed to the Browns' practice squad on Sept. 6, 2021...Elevated to the Browns' active roster on Sept. 21, 2021.

CAREER

- Started career-best 15 games in 2020.
- Selected in the 7th round (#220) of the 2017 NFL Draft by the Vikings, 1 of 4 picks in the 7th round.
- The 1st Northwestern player drafted by the Vikings since TE Steve Craig in 3rd round in 1974 and joins WR Jim Lash in the 3rd round in 1973 and WR Paul Flatley in the 4th round in 1963 as the only other Wildcats drafted by the Vikings.

PERSONAL

- The middle of 3 children, his parents came to the United States from Nigeria.
- His mother, Linda, is a pediatrician and father, Thomas, is a civil engineer.
- Linda came to the United States in 1992 and 3 years later,
 Thomas made the move.