







NEW ENGLAND PATRIOTS AT MIAMI DOLPHINS
REGULAR SEASON WEEK 18



CAMERICASE REGULAR SEASON WEEK 18



NEW ENGLAND PATRIOTS AT MIAMI DOLPHINS

TABLE OF CONTENTS

TEAM INFORMATION

| | Bye Week Summary | 3 |
|-----|--|------|
| | Tale of the Tape | 3 |
| | 2021 Patriots Schedule | 3 |
| | 2021 AFC East Standings | 3 |
| | 2021 Regular Season Statistics | 4 |
| | 2021 Player Participation | 6 |
| | 2021 Game-By-Game Starters & Inactives | 7 |
| | Rosters & Depth Chart | 8 |
| | Matchup Notes | 15 |
| | What To Look For This Week | 19 |
| | Week 17 Recap | 24 |
| INI | DIVIDUAL AND TEAM NOTES | |
| | Robert Kraft | . 30 |
| | Patriots Team Notes | . 35 |
| | Home Dominance | 42 |
| | Inside the Numbers | 43 |
| | Bill Belichick | 44 |
| | Patriots Offensive Notes | 48 |
| | Patriots Defensive Notes | . 53 |
| | Special Teams Notes | . 58 |
| | Patriots Playoff Notes | . 64 |
| | Patriots Reference Notes | . 68 |
| | Patriots Football Network | 70 |



NEW ENGLAND PATRIOTS

GAMERELEASE

REGULAR SEASON WEEK 18





MEDIA SCHEDULE

ALL TIMES ARE APPROXIMATE (virtual access)

WEDNESDAY, JANUARY 5

11:00-11:452-3 Patriots Player Interviews11:30Bill Belichick video conference12:25Media access at practice4:15Mac Jones plus 2 or 3 players

THURSDAY, JANUARY 6

11:00-11:45 2-3 Patriots Player Interviews 12:25 Media access at practice 4:15 2-3 Patriots Player Interviews

FRIDAY, JANUARY 7

11:00 Bill Belichick video conference11:50 Media access at practice1:45 Patriots player availability (Virtual)

SATURDAY, JANUARY 8

No Scheduled Media Availability

SUNDAY, JANUARY 9

Patriots at Dolphins - 4:25 p.m. ET

2021 PATRIOTS SCHEDULE

REGULAR SEASON (10-6)

| Sun., Sept. 12 | | Miami | 16-17 | L |
|-----------------|----|----------------------|-----------|------|
| Sun., Sept. 19 | at | New York Jets | 25-6 | W |
| Sun., Sept. 26 | | New Orleans | 13-28 | L |
| Sun., Oct. 3 | | Tampa Bay | 17-19 | L |
| Sun., Oct. 10 | at | Houston | 25-22 | W |
| Sun., Oct. 17 | | Dallas | 29-35 OT | L |
| Sun., Oct. 24 | | New York Jets | 54-13 | W |
| Sun., Oct. 31 | at | L.A. Chargers | 27-24 | W |
| Sun., Nov. 7 | at | Carolina | 24-6 | W |
| Sun., Nov. 14 | | Cleveland | 45-7 | W |
| Thurs., Nov. 18 | at | Atlanta | 25-0 | W |
| Sun., Nov. 28 | | Tennessee | 36-13 | W |
| Mon., Dec. 6 | at | Buffalo | 14-10 | W |
| Sun., Dec. 12 | | BYE WEEK | | |
| Sat., Dec. 18 | at | Indianapolis | 17-27 | L |
| Sun., Dec. 26 | | Buffalo | 21-33 | L |
| Sun., Jan. 2 | | Jacksonville | 50-10 | W |
| Sun., Jan. 9 | at | Miami | 4:25 p.m. | CBS* |

2021 AFC EAST FINAL STANDINGS

| TEAM | W | L | T | PCT. | PF | PA |
|----------------------|------|----|----------|------|-----|-----|
| x-Buffalo Bills | 10 | 6 | 0 | .625 | 456 | 279 |
| x-NEW ENGLAND | 10 | 6 | 0 | .625 | 438 | 270 |
| Miami Dolphins | 8 | 8 | 0 | .500 | 308 | 349 |
| New York Jets | 4 | 12 | 0 | .250 | 300 | 477 |
| x-Clinched Playoff B | erth | | | | | |

GAME SUMMARY

NEW ENGLAND PATRIOTS (10-6) AT MIAMI DOLPHINS (8-8)

Sunday, January 9, 2022 • Hark Rock Stadium (64,767) • 4:25 p.m. ET

The New England Patriots will close out the regular season when they travel to face the Miami Dolphins in a rematch of the 2021 season-opener, a 17-16, Miami victory. It marks the sixth time in team history that the Patriots will open and close the season against the same opponent. It also happened in 2003 and 2013 against Buffalo, 1974 and 1987 against Miami and 1981 against the Baltimore Colts.

The Patriots and Dolphins have split the annual series in each of the last four seasons, and Miami has not swept the Patriots since the 2000 season.

With the 17-game schedule being played for the first time, a game on January 9 in the latest the Patriots have ever played in a regular season game. Prior to this season the latest the Patriots ever played in their last regular season game was in 2001 when the Week 2 games were postponed and rescheduled to January 6 in the wake of the September 11 attacks.

BROADCAST INFORMATION

TELEVISION: This week's game will be broadcast by **CBS** and can be seen locally on **WBZ-TV** Channel 4. **Spero Dedes** will handle play-by-play duties with **Jay Feely** as the color analyst. **Jenny Dell** will work from the sidelines. The game will be produced by **Jason Ross** and directed by **Jim Cornell**.

LOCAL RADIO: 98.5 The Sports Hub is the flagship station for the Patriots Radio Network. A complete listing of the network's 35 stations can be found on page 70. Play-by-play broadcaster **Bob Socci** will call the action along with former Patriots quarterback **Scott Zolak**, who will provide color analysis. The games are produced by **Marc Cappello**.

PLAYOFF BERTHS UNDER KRAFT

New England has qualified for the playoffs 28 times in the team's 62-year history. The Patriots have earned 22 of those playoff berths, including an NFL-best 19 division championships, in the 28 seasons since Robert Kraft purchased the team in 1994. New England has won 22 division crowns overall (21 AFC East crowns) and has qualified as a Wild Card team on four occasions (1976, '85, '94 and '98). The Patriots also qualified for the playoffs in 1982 as part of a 16-team tournament following a players' strike.

AIMING FOR AN 11TH WIN

Bill Belichick owns the NFL record with 17 seasons of 11 wins in the regular season. Don Shula and Andy Reid are second with 13. With a victory over Miami this week, Belichick can extend his record to 18 seasons with 11 wins.

MOST 11-WIN SEASONS BY A NFL HEAD COACH

| Coach | 11-Win Seasons |
|------------|----------------|
| | 17 |
| Andy Reid | 13 |
| Don Shula | 13 |
| Tom Landry | 10 |

MEDIA CONTACTS

Stacey James, Vice President of Communications, staceyj@patriots.com, 508-326-6868

Aaron Salkin, Director of Communications, aarons@patriots.com, 508-326-6870

Stephanie Burnham, Communications Coordinator, stephanieb@patriots.com, 508-431-7773

Michael Jurovaty, Corporate Communications Director, mjurovaty@patriots.com, 508-326-6187



2021 REGULAR SEASON OFFENSIVE STATISTICS

| WON 10, LOST 6 | | 65 050 | * RUSHING | No. Yds Avg Long TD |
|--|---|--|---|---|
| 09/12 L 16-17 | Miami | 65,878 | Harris | 191 892 4.7 64t 14 |
| 09/19 W 25- 6 | at N.Y. Jets | 75,626 | Stevenson | 129 572 4.4 21 5 |
| 09/26 L 13-28 | New Orleans | 65 , 878 | Bolden | 37 180 4.9 24 0 |
| 10/03 L 17-19 | Tampa Bay | 65 , 878 | M. Jones | 41 125 3.0 13 0 |
| 10/10 W 25-22 | at Houston | 68,450 | Bourne | 11 117 10.6 18 0 |
| 10/17 L 29-35 OT | | 65 , 878 | White | 10 38 3.8 10 1 |
| 10/24 W 54-13 | N.Y. Jets | 65 , 878 | Taylor | 19 37 1.9 15 2 |
| 10/31 W 27-24 | at L.A. Charger | s 70,240 | J. Smith | 8 35 4.4 9 0 |
| 11/07 W 24- 6 | at Carolina | 72,203 | Agholor | 3 11 3.7 6 0 |
| 11/14 W 45- 7 | Cleveland | 65 , 878 | Meyers | 1 9 9.0 9 0 |
| 11/18 W 25- 0 | at Atlanta | 68,286 | Olszewski | 1 9 9.0 9 0 |
| 11/28 W 36-13 | Tennessee | 65,878 | Ozigbo LG | 1 -3 -3.0 -3 0 |
| 12/06 W 14-10 | at Buffalo | 69,694 | Hoyer | 11 -87 2 0 |
| 12/18 L 17-27 | at Indianapolis | | TEAM | 462 2017 4.4 64t 22 |
| 12/26 L 21-33 | Buffalo | 65,878 | OPPONENTS | 421 1908 4.5 75 8 |
| 01/02 W 50-10 | Jacksonville | 65,878 | * RECEIVING | No. Yds Avg Long TD |
| 01/02 # 30 10 | at Miami | 03,010 | | 79 796 10.1 38 2 |
| 01/09 | | Onn | Meyers | |
| momat Elbom both | N.E. | Opp. | Bourne | |
| TOTAL FIRST DOWN | | 285 | Henry | 45 517 11.5 33 9 |
| Rushing | 128 | 99 | Bolden | 39 385 9.9 28 1 |
| Passing | 179 | 169 | Agholor | 36 450 12.5 44 3 |
| Penalty | 34 | 17 | J. Smith | 28 294 10.5 28 1 |
| 3rd Down: Made | | 70/196 | Harris | 14 96 6.9 21 0 |
| 3rd Down Pct. | 43.2 | 35.7 | Stevenson | 13 121 9.3 41 0 |
| 4th Down: Made | | 17/31 | Harry | 12 184 15.3 43 0 |
| 4th Down Pct. | 64.7 | 54.8 | White | 12 94 7.8 28 0 |
| POSSESSION AVG. | 30:43 | 29:17 | Johnson | 4 43 10.8 29 0 |
| TOTAL NET YARDS | 5629 | 4986 | Wilkerson | 4 42 10.5 20t 2 |
| Avg. Per Game | 351.8 | 311.6 | Taylor | 4 8 2.0 5 0 |
| Total Plays | 993 | 972 | Olszewski | 2 31 15.5 22 0 |
| Avg. Per Play | 5.7 | 5.1 | Ozigbo LG | 1 7 7.0 7 0 |
| NET YARDS RUSHIN | NG 2017 | 1908 | TEAM | 344 3837 11.2 75t 23 |
| Avg. Per Game | 126.1 | 119.3 | OPPONENTS | 304 3328 10.9 67t 20 |
| Total Rushes | 462 | 421 | * INTERCEPTIONS | No. Yds Avg Long TD |
| NET YARDS PASSIN | | 3078 | J. Jackson | 8 92 11.5 88t 1 |
| | | | | |
| Avg. Per Game | 225.8 | 192.4 | Dugger | |
| Sacked/Yards I | | 35/250 | Phillips | 4 39 9.8 26t 1 |
| Gross Yards | 3837 | 3328 | D. McCourty | 3 22 7.3 22 0 |
| Att./Completio | | 516/304 | Van Noy | 1 35 35.0 35t 1 |
| | | | | |
| Completion Pct | t. 68.1 | 58.9 | Bryant | 1 33 33.0 33 0 |
| Completion Pct Had Intercepte | ed 12 | 23 | Bryant Collins LG | 1 1 1.0 1 0 |
| • | | | - | |
| Had Intercepte | ed 12 49/44.4 | 23 | Collins LG | 1 1 1.0 1 0 |
| Had Intercepte | ed 12 49/44.4 | 23 51/46.5 | Collins LG Collins TM | 1 1 1.0 1 0 1 1 1.0 1 0 |
| Had Intercepte PUNTS/AVERAGE NET PUNTING AVG. | ed 12 49/44.4 . 49/39.6 87/776 | 23 51/46.5 51/38.7 | Collins LG Collins TM J. Jones | $\begin{array}{cccccccccccccccccccccccccccccccccccc$ |
| Had Intercepte PUNTS/AVERAGE NET PUNTING AVG PENALTIES/YARDS FUMBLES/BALL LOS | ed 12 49/44.4 . 49/39.6 87/776 | 23 51/46.5 51/38.7 95/798 14/7 | Collins LG Collins TM J. Jones TEAM OPPONENTS | 1 1 1.0 1 0 1 1 1.0 1 0 1 0 0.0 0 0 23 322 14.0 88t 3 12 225 18.8 46 2 |
| Had Intercepte PUNTS/AVERAGE NET PUNTING AVG PENALTIES/YARDS FUMBLES/BALL LOS TOUCHDOWNS | ed 12 49/44.4 . 49/39.6 87/776 ST 18/8 48 | 23 51/46.5 51/38.7 95/798 14/7 31 | Collins LG Collins TM J. Jones TEAM OPPONENTS * PUNTING | 1 1 1.0 1 0 1 1 1.0 1 0 1 0 0.0 0 0 0 23 322 14.0 88t 3 12 225 18.8 46 2 No. Yds Avg Net TB In Lg B |
| Had Intercepte PUNTS/AVERAGE NET PUNTING AVG. PENALTIES/YARDS FUMBLES/BALL LOS TOUCHDOWNS Rushing | ed 12 49/44.4 . 49/39.6 87/776 18/8 48 22 | 23 51/46.5 51/38.7 95/798 14/7 31 8 | Collins LG Collins TM J. Jones TEAM OPPONENTS * PUNTING Bailey | 1 1 1.0 1 0 1 1 1.0 1 0 1 0 0.0 0 0 23 322 14.0 88t 3 12 225 18.8 46 2 No. Yds Avg Net TB In Lg B 46 2178 47.3 39.6 5 21 71 3 |
| Had Intercepte PUNTS/AVERAGE NET PUNTING AVG. PENALTIES/YARDS FUMBLES/BALL LOS TOUCHDOWNS Rushing Passing | ed 12 49/44.4 . 49/39.6 87/776 18/8 48 22 23 | 23 51/46.5 51/38.7 95/798 14/7 31 8 20 | Collins LG Collins TM J. Jones TEAM OPPONENTS * PUNTING Bailey TEAM | 1 1 1.0 1 0 1 1 1.0 1 0 1 0 0.0 0 0 23 322 14.0 88t 3 12 225 18.8 46 2 No. Yds Avg Net TB In Lg B 46 2178 47.3 39.6 5 21 71 3 49 2178 44.4 39.6 5 21 71 3 |
| Had Intercepte PUNTS/AVERAGE NET PUNTING AVG. PENALTIES/YARDS FUMBLES/BALL LOS TOUCHDOWNS Rushing Passing Returns | ed 12 49/44.4 . 49/39.6 87/776 ST 18/8 48 22 23 3 | 23 51/46.5 51/38.7 95/798 14/7 31 8 20 3 | Collins LG Collins TM J. Jones TEAM OPPONENTS * PUNTING Bailey TEAM OPPONENTS | 1 1 1.0 1 0 1 1 1.0 1 0 1 0 0.0 0 0 23 322 14.0 88t 3 12 225 18.8 46 2 No. Yds Avg Net TB In Lg B 46 2178 47.3 39.6 5 21 71 3 49 2178 44.4 39.6 5 21 71 3 51 2371 46.5 38.7 5 7 62 0 |
| Had Intercepte PUNTS/AVERAGE NET PUNTING AVG. PENALTIES/YARDS FUMBLES/BALL LOS TOUCHDOWNS Rushing Passing Returns * SCORE BY PERIO | ed 12 49/44.4 . 49/39.6 87/776 ST 18/8 48 22 23 3 | 23 51/46.5 51/38.7 95/798 14/7 31 8 20 3 | Collins LG Collins TM J. Jones TEAM OPPONENTS * PUNTING Bailey TEAM OPPONENTS * PUNT RETURNS | 1 1 1.0 1 0 1 1 1 1.0 1 0 1 0 0.0 0 0 23 322 14.0 88t 3 12 225 18.8 46 2 No. Yds Avg Net TB In Lg B 46 2178 47.3 39.6 5 21 71 3 49 2178 44.4 39.6 5 21 71 3 49 2178 44.5 38.7 5 7 62 0 Ret FC Yds Avg Long TD |
| Had Intercepte PUNTS/AVERAGE NET PUNTING AVG. PENALTIES/YARDS FUMBLES/BALL LOS TOUCHDOWNS Rushing Passing Returns * SCORE BY PERIO | ed 12 49/44.4 . 49/39.6 ST 18/8 48 22 23 3 ODS Q1 Q2 Q3 77 136 74 | 23 51/46.5 51/38.7 95/798 14/7 31 8 20 3 8 Q4 OT PTS | Collins LG Collins TM J. Jones TEAM OPPONENTS * PUNTING Bailey TEAM OPPONENTS * PUNT RETURNS Olszewski | 1 1 1 0 1 0 1 0 1 0 1 0 1 0 1 0 1 0 1 0 |
| Had Intercepte PUNTS/AVERAGE NET PUNTING AVG. PENALTIES/YARDS FUMBLES/BALL LOS TOUCHDOWNS Rushing Passing Returns * SCORE BY PERIO TEAM OPPONENTS | ed 12 49/44.4 . 49/39.6 87/776 ST 18/8 48 22 23 3 ODS Q1 Q2 Q3 77 136 74 75 74 53 | 23 51/46.5 51/38.7 95/798 14/7 31 8 20 3 3 Q4 OT PTS 151 0 438 62 6 270 | Collins LG Collins TM J. Jones TEAM OPPONENTS * PUNTING Bailey TEAM OPPONENTS * PUNT RETURNS Olszewski Harry | 1 1 1 1 0 1 0 1 0 1 1 0 1 1 0 1 1 0 1 1 0 1 0 1 0 1 0 1 0 1 0 |
| Had Intercepte PUNTS/AVERAGE NET PUNTING AVG. PENALTIES/YARDS FUMBLES/BALL LOS TOUCHDOWNS Rushing Passing Returns * SCORE BY PERIO TEAM OPPONENTS | ed 12 49/44.4 . 49/39.6 87/776 ST 18/8 22 23 3 DDS Q1 Q2 Q3 77 136 74 75 74 53 | 23 51/46.5 51/38.7 95/798 14/7 31 8 20 3 8 Q4 OT PTS 151 0 438 62 6 270 FG S PTS | Collins LG Collins TM J. Jones TEAM OPPONENTS * PUNTING Bailey TEAM OPPONENTS * PUNT RETURNS Olszewski Harry Meyers | 1 |
| Had Intercepte PUNTS/AVERAGE NET PUNTING AVG. PENALTIES/YARDS FUMBLES/BALL LOS TOUCHDOWNS Rushing Passing Returns * SCORE BY PERIO TEAM OPPONENTS * SCORING Folk | ed 12 49/44.4 . 49/39.6 87/776 ST 18/8 48 22 23 3 DDS Q1 Q2 Q3 77 136 74 75 74 53 TD-Ru-Pa-Rt K-PAT 0 0 0 0 39/44 | 23 51/46.5 51/38.7 95/798 14/7 31 8 20 3 3 Q4 OT PTS 151 0 438 62 62 70 FG S PTS 35/38 0 144 | Collins LG Collins TM J. Jones TEAM OPPONENTS * PUNTING Bailey TEAM OPPONENTS * PUNT RETURNS Olszewski Harry Meyers TEAM | 1 1 1 1 0 1 0 1 0 0 0 0 0 0 23 322 14 0 88t 3 12 225 18 8 46 2 No. Yds Avy Net TB In Lg B 46 2178 47 3 39 6 5 21 71 3 49 2178 44 4 39 6 5 21 71 3 51 2371 46 5 38 7 5 7 62 0 Ret FC Yds Avg Long TD 24 10 289 12 0 27 0 1 0 0 0 0 0 0 26 12 296 11 4 27 0 |
| Had Intercepte PUNTS/AVERAGE NET PUNTING AVG. PENALTIES/YARDS FUMBLES/BALL LOS TOUCHDOWNS Rushing Passing Returns * SCORE BY PERIO TEAM OPPONENTS * SCORING Folk Harris | ed 12 49/44.4 . 49/39.6 87/776 ST 18/8 48 22 23 3 DDS Q1 Q2 Q3 77 136 74 75 74 53 TD-Ru-Pa-Rt K-PAT 0 0 0 0 0 39/44 | 23 51/46.5 51/38.7 95/798 14/7 31 8 20 3 8 Q4 OT PTS 151 0 438 62 6 270 8 FG S PTS 35/38 0 144 0 84 | Collins LG Collins TM J. Jones TEAM OPPONENTS * PUNTING Bailey TEAM OPPONENTS * PUNT RETURNS Olszewski Harry Meyers TEAM OPPONENTS | 1 1 1 1 0 1 0 1 0 1 0 1 0 23 322 14.0 88t 3 12 225 18.8 46 2 No. Yds Avg Net TB In Lg B 46 2178 47.3 39.6 5 21 71 3 49 2178 44.4 39.6 5 21 71 3 51 2371 46.5 38.7 5 7 62 0 Ret FC Yds Avg Long TD 24 10 289 12.0 27 0 1 0 0 0.0 0 0 1 2 7 7 7.0 7 0 26 12 296 11.4 27 0 16 12 138 8.6 25 0 |
| Had Intercepte PUNTS/AVERAGE NET PUNTING AVG. PENALTIES/YARDS FUMBLES/BALL LOS TOUCHDOWNS Rushing Passing Returns * SCORE BY PERIO TEAM OPPONENTS * SCORING Folk | 249/44.4 49/49.6 37/776 37 18/8 22 23 3 3 3 3 3 5 5 5 77 136 74 75 74 53 5 5 6 7 7 7 7 7 7 7 7 7 7 7 7 7 7 7 7 7 | 23 51/46.5 51/38.7 95/798 14/7 31 8 20 3 3 Q4 OT PTS 151 0 438 62 62 70 FG S PTS 35/38 0 144 | Collins LG Collins TM J. Jones TEAM OPPONENTS * PUNTING Bailey TEAM OPPONENTS * PUNT RETURNS Olszewski Harry Meyers TEAM | 1 1 1 1 0 1 0 1 0 1 0 1 1 0 1 1 0 1 1 0 1 0 1 0 |
| Had Intercepte PUNTS/AVERAGE NET PUNTING AVG. PENALTIES/YARDS FUMBLES/BALL LOS TOUCHDOWNS Rushing Passing Returns * SCORE BY PERIO TEAM OPPONENTS * SCORING Folk Harris | ed 12 49/44.4 . 49/39.6 87/776 ST 18/8 48 22 23 3 DDS Q1 Q2 Q3 77 136 74 75 74 53 TD-Ru-Pa-Rt K-PAT 0 0 0 0 0 39/44 | 23 51/46.5 51/38.7 95/798 14/7 31 8 20 3 8 Q4 OT PTS 151 0 438 62 6 270 8 FG S PTS 35/38 0 144 0 84 | Collins LG Collins TM J. Jones TEAM OPPONENTS * PUNTING Bailey TEAM OPPONENTS * PUNT RETURNS Olszewski Harry Meyers TEAM OPPONENTS | 1 1 1 1 0 1 0 1 0 1 0 1 0 23 322 14.0 88t 3 12 225 18.8 46 2 No. Yds Avg Net TB In Lg B 46 2178 47.3 39.6 5 21 71 3 49 2178 44.4 39.6 5 21 71 3 51 2371 46.5 38.7 5 7 62 0 Ret FC Yds Avg Long TD 24 10 289 12.0 27 0 1 0 0 0.0 0 0 1 2 7 7 7.0 7 0 26 12 296 11.4 27 0 16 12 138 8.6 25 0 |
| Had Intercepte PUNTS/AVERAGE NET PUNTING AVG. PENALTIES/YARDS FUMBLES/BALL LOS TOUCHDOWNS Rushing Passing Returns * SCORE BY PERIO TEAM OPPONENTS * SCORING Folk Harris Henry | 249/44.4 49/49.6 37/776 37 18/8 22 23 3 3 3 3 3 5 5 5 77 136 74 75 74 53 5 5 6 7 7 7 7 7 7 7 7 7 7 7 7 7 7 7 7 7 | 23 51/46.5 51/38.7 95/798 14/7 31 8 20 3 8 Q4 OT PTS 151 0 438 62 6 270 FG S PTS 35/38 0 144 0 84 0 54 | Collins LG Collins TM J. Jones TEAM OPPONENTS * PUNTING Bailey TEAM OPPONENTS * PUNT RETURNS Olszewski Harry Meyers TEAM OPPONENTS * KICKOFF RETURNS | 1 1 1 1 0 1 0 1 0 1 0 1 0 1 1 0 1 0 1 0 1 0 0 0 0 |
| Had Intercepte PUNTS/AVERAGE NET PUNTING AVG. PENALTIES/YARDS FUMBLES/BALL LOS TOUCHDOWNS Rushing Passing Returns * SCORE BY PERIO TEAM OPPONENTS * SCORING Folk Harris Henry Bourne | 249/44.4 49/49.6 87/776 87/776 87 18/8 48 22 23 3 005 Q1 Q2 Q3 77 136 74 75 74 53 0 0 0 0 39/44 14 14 0 0 9 0 9 0 5 0 5 0 | 23 51/46.5 51/38.7 95/798 14/7 31 8 20 3 3 8 Q4 OT PTS 151 0 438 62 6 270 FG S PTS 35/38 0 144 0 54 0 54 0 30 | Collins LG Collins TM J. Jones TEAM OPPONENTS * PUNTING Bailey TEAM OPPONENTS * PUNT RETURNS Olszewski Harry Meyers TEAM OPPONENTS * KICKOFF RETURNS Olszewski | 1 1 1 1 0 1 0 1 0 1 1 0 1 1 0 1 1 0 1 0 |
| Had Intercepte PUNTS/AVERAGE NET PUNTING AVG. PENALTIES/YARDS FUMBLES/BALL LOS TOUCHDOWNS Rushing Passing Returns * SCORE BY PERIO TEAM OPPONENTS * SCORING Folk Harris Henry Bourne Stevenson Agholor | 249/44.4 49/39.6 87/776 87/776 ST 18/8 48 22 23 3 DDS Q1 Q2 Q3 77 136 74 75 74 53 TD-Ru-Pa-Rt K-PAT 0 0 0 0 39/44 14 14 0 0 9 0 9 0 5 0 5 0 5 5 0 0 | 23 51/46.5 51/38.7 95/798 14/7 31 8 20 3 3 8 Q4 OT PTS 151 0 438 62 6 270 FG S PTS 35/38 0 144 0 84 0 54 0 30 0 30 | Collins LG Collins TM J. Jones TEAM OPPONENTS * PUNTING Bailey TEAM OPPONENTS * PUNT RETURNS Olszewski Harry Meyers TEAM OPPONENTS * KICKOFF RETURNS Olszewski Bolden D. McCourty | 1 |
| Had Intercepte PUNTS/AVERAGE NET PUNTING AVG. PENALTIES/YARDS FUMBLES/BALL LOS TOUCHDOWNS Rushing Passing Returns * SCORE BY PERIO TEAM OPPONENTS * SCORING Folk Harris Henry Bourne Stevenson Agholor Meyers | 249/44.4 49/49.3 87/776 87 18/8 48 22 23 3 0DS Q1 Q2 Q3 77 136 74 75 74 53 TD-Ru-Pa-Rt K-PAT 0 0 0 0 39/44 14 14 0 0 9 0 9 0 5 0 5 0 5 5 0 0 3 0 3 0 | 23 51/46.5 51/38.7 95/798 14/7 31 8 20 3 8 Q4 OT PTS 151 0 438 62 6 270 7 FG S PTS 35/38 0 144 0 84 0 54 0 30 0 30 0 18 | Collins LG Collins TM J. Jones TEAM OPPONENTS * PUNTING Bailey TEAM OPPONENTS * PUNT RETURNS Olszewski Harry Meyers TEAM OPPONENTS * KICKOFF RETURNS Olszewski Bolden D. McCourty Johnson | 1 |
| Had Intercepte PUNTS/AVERAGE NET PUNTING AVG. PENALTIES/YARDS FUMBLES/BALL LOS TOUCHDOWNS Rushing Passing Returns * SCORE BY PERIO TEAM OPPONENTS * SCORING Folk Harris Henry Bourne Stevenson Agholor Meyers Taylor | 249/44.4 49/49.6 37/76 37 18/8 48 22 23 3 3 3 3 3 3 3 5 5 5 7 7 136 7 7 5 7 4 5 3 5 5 7 7 6 6 7 7 7 7 7 7 7 7 7 7 7 7 7 7 | 23 51/46.5 51/38.7 95/798 14/7 31 8 20 3 8 Q4 OT PTS 151 0 438 62 6 270 FG S PTS 35/38 0 144 0 54 0 30 0 30 0 30 0 16 0 12 | Collins LG Collins TM J. Jones TEAM OPPONENTS * PUNTING Bailey TEAM OPPONENTS * PUNT RETURNS Olszewski Harry Meyers TEAM OPPONENTS * KICKOFF RETURNS Olszewski Bolden D. McCourty Johnson Taylor | 1 1 1 1 0 1 0 1 0 1 1 0 1 1 0 1 1 0 1 1 0 1 1 0 0 1 0 |
| Had Intercepte PUNTS/AVERAGE NET PUNTING AVG. PENALTIES/YARDS FUMBLES/BALL LOS TOUCHDOWNS Rushing Passing Returns * SCORE BY PERIO TEAM OPPONENTS * SCORING Folk Harris Henry Bourne Stevenson Agholor Meyers Taylor Wilkerson | 249/44.4 49/49.6 37/776 37/776 387/776 387/776 387/776 387/776 387/776 48 22 23 3 3 3 3 3 3 3 3 3 3 3 3 3 3 3 3 | 23 51/46.5 51/38.7 95/798 14/7 31 8 20 3 8 Q4 OT PTS 151 0 438 62 6 270 FG S PTS 35/38 0 144 0 84 0 54 0 30 0 30 0 18 0 16 0 12 | Collins LG Collins TM J. Jones TEAM OPPONENTS * PUNTING Bailey TEAM OPPONENTS * PUNT RETURNS Olszewski Harry Meyers TEAM OPPONENTS * KICKOFF RETURNS Olszewski Bolden D. McCourty Johnson Taylor TEAM | 1 |
| Had Intercepte PUNTS/AVERAGE NET PUNTING AVG. PENALTIES/YARDS FUMBLES/BALL LOS TOUCHDOWNS Rushing Passing Returns * SCORE BY PERIO TEAM OPPONENTS * SCORING Folk Harris Henry Bourne Stevenson Agholor Meyers Taylor Wilkerson Bolden | ad 12 49/44.4 49/39.6 87/776 ST 18/8 48 22 23 3 DDS Q1 Q2 Q3 77 136 74 75 74 53 TD-Ru-Pa-Rt K-PAT 0 0 0 0 39/44 14 14 0 0 9 0 9 0 5 0 5 0 5 5 0 0 3 0 3 0 2 0 2 0 2 2 0 0 2 0 2 0 1 0 1 0 | 23 51/46.5 51/38.7 95/798 14/7 31 8 20 3 8 Q4 OT PTS 151 0 438 62 6 270 7 FG S PTS 35/38 0 144 0 54 0 30 0 30 0 30 0 18 0 16 0 12 0 12 0 8 | Collins LG Collins TM J. Jones TEAM OPPONENTS * PUNTING Bailey TEAM OPPONENTS * PUNT RETURNS Olszewski Harry Meyers TEAM OPPONENTS * KICKOFF RETURNS Olszewski Bolden D. McCourty Johnson Taylor TEAM OPPONENTS | 1 1 1 1 0 1 0 1 0 1 0 1 1 0 1 1 0 0 1 0 |
| Had Intercepte PUNTS/AVERAGE NET PUNTING AVG. PENALTIES/YARDS FUMBLES/BALL LOS TOUCHDOWNS Rushing Passing Returns * SCORE BY PERIO TEAM OPPONENTS * SCORING Folk Harris Henry Bourne Stevenson Agholor Meyers Taylor Wilkerson Bolden J. Jackson | 249/44.4 49/49.6 87776 87776 87776 87776 877776 8777186 777136 777136 777136 775 777136 74 75 774 75 774 75 774 75 774 75 775 7 | 23 51/46.5 51/38.7 95/798 14/7 31 8 20 3 8 Q4 OT PTS 151 0 438 62 6 270 8 FG S PTS 35/38 0 144 0 30 0 30 0 30 0 30 0 30 0 18 0 16 0 12 0 12 0 12 0 8 | Collins LG Collins TM J. Jones TEAM OPPONENTS * PUNTING Bailey TEAM OPPONENTS * PUNT RETURNS Olszewski Harry Meyers TEAM OPPONENTS * KICKOFF RETURNS Olszewski Bolden D. McCourty Johnson Taylor TEAM OPPONENTS * FIELD GOALS | 1 1 1 1 0 1 0 1 0 1 0 1 1 0 1 1 0 1 1 0 1 1 0 0 1 0 0 0 0 0 0 0 0 23 322 14.0 88t 3 12 225 18.8 46 2 2 |
| Had Intercepte PUNTS/AVERAGE NET PUNTING AVG. PENALTIES/YARDS FUMBLES/BALL LOS TOUCHDOWNS Rushing Passing Returns * SCORE BY PERIO TEAM OPPONENTS * SCORING Folk Harris Henry Bourne Stevenson Agholor Meyers Taylor Wilkerson Bolden J. Jackson Phillips | Ed 12 49/44.4 49/39.6 87/776 ST 18/8 48 22 23 3 DDS Q1 Q2 Q3 77 136 74 75 74 53 TD-Ru-Pa-Rt -PAT 14 14 0 0 9 0 9 0 5 0 5 0 5 0 5 0 5 5 0 0 3 0 3 0 2 0 2 0 2 0 2 0 2 0 2 0 1 0 1 0 1 0 0 1 | 23 51/46.5 51/38.7 95/798 14/7 31 8 20 3 8 Q4 OT PTS 151 0 438 62 6 270 8 PTS 35/38 0 144 0 30 0 30 0 30 0 30 0 30 0 16 0 12 0 12 0 8 6 0 6 | Collins LG Collins TM J. Jones TEAM OPPONENTS * PUNTING Bailey TEAM OPPONENTS * PUNT RETURNS Olszewski Harry Meyers TEAM OPPONENTS * KICKOFF RETURNS Olszewski Bolden D. McCourty Johnson Taylor TEAM OPPONENTS * FIELD GOALS Folk | 1 1 1 1 0 1 0 1 0 1 0 1 1 0 1 1 0 1 1 0 1 1 0 0 1 0 0 0 0 0 0 0 0 0 23 322 14.0 88t 3 12 225 18.8 46 2 2 |
| Had Intercepte PUNTS/AVERAGE NET PUNTING AVG. PENALTIES/YARDS FUMBLES/BALL LOS TOUCHDOWNS Rushing Passing Returns * SCORE BY PERIO TEAM OPPONENTS * SCORING Folk Harris Henry Bourne Stevenson Agholor Meyers Taylor Wilkerson Bolden J. Jackson Phillips J. Smith | Ed 12 49/44.4 49/39.6 87/776 ST 18/8 48 22 23 3 DDS Q1 Q2 Q3 77 136 74 75 74 53 TD-Ru-Pa-Rt K-PAT 0 0 0 0 39/44 14 14 0 0 9 0 9 0 5 0 5 0 5 5 0 0 3 0 3 0 2 0 2 0 2 0 2 0 2 0 2 0 1 0 1 0 1 0 1 1 0 0 1 | 23 51/46.5 51/38.7 95/798 14/7 31 8 20 3 8 Q4 OT PTS 151 0 438 62 6 270 7 FG S PTS 35/38 0 144 0 54 0 30 0 30 0 18 0 16 0 12 0 84 0 66 0 66 | Collins LG Collins TM J. Jones TEAM OPPONENTS * PUNTING Bailey TEAM OPPONENTS * PUNT RETURNS Olszewski Harry Meyers TEAM OPPONENTS * KICKOFF RETURNS Olszewski Bolden D. McCourty Johnson Taylor TEAM OPPONENTS * FIELD GOALS FOLK TEAM | 1 1 1 1 0 1 0 1 0 1 0 1 1 0 1 1 0 1 1 0 1 0 1 0 0 0 0 0 0 0 0 0 0 23 322 14.0 88t 3 12 225 18.8 46 2 2 |
| Had Intercepte PUNTS/AVERAGE NET PUNTING AVG. PENALTIES/YARDS FUMBLES/BALL LOS TOUCHDOWNS Rushing Passing Returns * SCORE BY PERIO TEAM OPPONENTS * SCORING Folk Harris Henry Bourne Stevenson Agholor Meyers Taylor Wilkerson Bolden J. Jackson Phillips J. Smith Van Noy | 249/44.4 49/49.6 37/76 37/776 387/776 387/776 387/776 387/776 387/776 48 22 23 3 3 3 3 3 3 3 3 3 3 3 3 3 3 3 3 | 23 51/46.5 51/38.7 95/798 14/7 31 8 20 3 3 3 3 3 4 4 0 5 438 62 62 62 70 5 FG S PTS 35/38 0 144 0 84 0 0 0 18 0 18 0 18 0 18 0 18 0 18 0 18 0 18 0 18 0 18 0 18 0 0 18 0 0 18 0 0 18 0 0 0 0 18 0 0 0 0 0 0 0 0 0 0 0 0 0 | Collins LG Collins TM J. Jones TEAM OPPONENTS * PUNTING Bailey TEAM OPPONENTS * PUNT RETURNS Olszewski Harry Meyers TEAM OPPONENTS * KICKOFF RETURNS Olszewski Bolden D. McCourty Johnson Taylor TEAM OPPONENTS * FIELD GOALS Folk | 1 1 1 1 0 1 0 1 0 1 0 1 1 0 1 1 0 1 1 0 1 1 0 0 1 0 0 0 0 0 0 0 0 0 23 322 14.0 88t 3 12 225 18.8 46 2 2 |
| Had Intercepte PUNTS/AVERAGE NET PUNTING AVG. PENALTIES/YARDS FUMBLES/BALL LOS TOUCHDOWNS Rushing Passing Returns * SCORE BY PERIO TEAM OPPONENTS * SCORING Folk Harris Henry Bourne Stevenson Agholor Meyers Taylor Wilkerson Bolden J. Jackson Phillips J. Smith Van Noy White | 249/44.4 49/39.6 87/776 87/776 87/776 87 18/8 48 22 23 3 202 77 136 74 75 74 53 TD-Ru-Pa-Rt K-PAI 14 14 0 0 9 0 9 0 5 0 5 0 5 5 0 0 3 0 3 0 2 0 2 0 2 0 2 0 2 0 2 0 2 0 2 0 1 0 1 0 1 0 0 1 1 0 0 1 1 0 0 0 1 1 0 0 0 1 1 0 0 0 1 1 0 0 0 1 | 23 51/46.5 51/38.7 95/798 14/7 31 8 20 3 8 Q4 OT PTS 151 0 438 62 6 270 8 FG S PTS 35/38 0 144 0 30 0 30 0 30 0 30 0 18 0 16 0 12 0 12 0 12 0 12 0 12 0 6 0 6 0 6 0 6 | Collins LG Collins TM J. Jones TEAM OPPONENTS * PUNTING Bailey TEAM OPPONENTS * PUNT RETURNS Olszewski Harry Meyers TEAM OPPONENTS * KICKOFF RETURNS Olszewski Bolden D. McCourty Johnson Taylor TEAM OPPONENTS * FIELD GOALS FOLK TEAM | 1 1 1 1 0 1 0 1 0 1 0 1 1 0 1 1 0 1 1 0 1 0 1 0 0 0 0 0 0 0 0 0 0 23 322 14.0 88t 3 12 225 18.8 46 2 2 |
| Had Intercepte PUNTS/AVERAGE NET PUNTING AVG. PENALTIES/YARDS FUMBLES/BALL LOS TOUCHDOWNS Rushing Passing Returns * SCORE BY PERIO TEAM OPPONENTS * SCORING Folk Harris Henry Bourne Stevenson Agholor Meyers Taylor Wilkerson Bolden J. Jackson Phillips J. Smith Van Noy White TEAM | Ed 12 49/44.4 . 49/39.6 87776 ST 18/8 48 22 23 3 DDS Q1 Q2 Q3 77 136 74 75 74 53 TD-Ru-Pa-Rt K-PAT 14 14 0 0 9 0 9 0 5 0 5 0 5 5 0 0 5 5 0 0 5 5 0 0 2 0 2 0 2 0 2 0 2 0 2 0 2 0 2 0 1 0 1 0 1 0 0 1 1 0 0 1 1 0 0 1 1 0 0 1 1 0 0 0 1 1 1 0 0 0 48 22 23 3 39/44 | 23 51/46.5 51/38.7 95/798 14/7 31 8 20 3 8 Q4 OT PTS 151 0 438 62 6 270 8 FG S PTS 35/38 0 184 0 54 0 30 0 30 0 18 0 16 0 12 0 12 0 12 0 8 6 0 6 0 6 0 6 0 6 0 6 35/38 0 438 | Collins LG Collins TM J. Jones TEAM OPPONENTS * PUNTING Bailey TEAM OPPONENTS * PUNT RETURNS Olszewski Harry Meyers TEAM OPPONENTS * KICKOFF RETURNS Olszewski Bolden D. McCourty Johnson Taylor TEAM OPPONENTS * FIELD GOALS FOLK TEAM | 1 1 1 1 0 1 0 1 0 1 0 1 1 0 1 1 0 1 1 0 1 0 1 0 0 0 0 0 0 0 0 0 0 23 322 14.0 88t 3 12 225 18.8 46 2 2 |
| Had Intercepte PUNTS/AVERAGE NET PUNTING AVG. PENALTIES/YARDS FUMBLES/BALL LOS TOUCHDOWNS Rushing Passing Returns * SCORE BY PERIO TEAM OPPONENTS * SCORING Folk Harris Henry Bourne Stevenson Agholor Meyers Taylor Wilkerson Bolden J. Jackson Phillips J. Smith Van Noy White TEAM OPPONENTS | Ed 12 49/44.4 . 49/39.6 ST 18/8 48 22 23 3 DDS Q1 Q2 Q3 77 136 74 75 74 53 TD-Ru-Pa-Rt K-PAT 14 14 0 0 9 0 9 0 5 0 5 0 5 5 0 0 5 5 0 0 2 0 2 0 2 0 2 0 2 0 2 0 1 0 1 0 1 0 0 1 1 0 0 1 1 0 0 1 1 0 0 0 1 0 0 1 1 0 0 0 48 22 23 3 39/44 31 8 20 3 24/27 | 23 51/46.5 51/38.7 95/798 14/7 31 8 20 3 8 Q4 OT PTS 151 0 438 62 6 270 8 4 0 54 0 30 0 144 0 30 0 30 0 18 0 16 0 12 0 12 0 12 0 86 0 66 0 66 0 66 0 66 0 66 0 66 0 66 | Collins LG Collins TM J. Jones TEAM OPPONENTS * PUNTING Bailey TEAM OPPONENTS * PUNT RETURNS Olszewski Harry Meyers TEAM OPPONENTS * KICKOFF RETURNS Olszewski Bolden D. McCourty Johnson Taylor TEAM OPPONENTS * FIELD GOALS Folk TEAM OPPONENTS | 1 1 1 1 0 1 0 1 0 1 0 1 0 1 1 0 0 0 0 0 |
| Had Intercepte PUNTS/AVERAGE NET PUNTING AVG. PENALTIES/YARDS FUMBLES/BALL LOS TOUCHDOWNS Rushing Passing Returns * SCORE BY PERIO TEAM OPPONENTS * SCORING Folk Harris Henry Bourne Stevenson Agholor Meyers Taylor Wilkerson Bolden J. Jackson Phillips J. Smith Van Noy White TEAM OPPONENTS * PASSING | Ed 12 49/44.4 49/39.6 87/776 ST 18/8 48 22 23 3 DDS Q1 Q2 Q3 77 136 74 75 74 53 TD-Ru-Pa-Rt K-PAT 0 0 0 0 39/44 14 14 0 0 9 0 9 0 5 0 5 0 5 0 5 0 5 5 0 0 3 0 3 0 2 0 2 0 2 0 2 0 2 0 2 0 1 0 1 0 1 0 1 0 1 0 0 1 1 0 0 1 1 0 0 0 1 1 0 0 0 1 1 0 0 0 1 1 0 0 0 1 1 0 0 0 1 1 0 0 0 1 1 0 0 0 1 1 0 0 0 1 1 0 0 0 1 1 0 0 0 1 1 0 0 0 1 1 0 0 0 1 1 0 0 0 1 1 0 0 0 1 1 1 0 0 0 1 1 1 0 0 0 1 1 1 0 0 0 1 1 1 0 0 0 1 1 1 0 0 0 1 1 1 0 0 0 1 1 1 0 0 0 1 1 1 0 0 0 1 1 1 0 0 0 1 1 1 0 0 0 1 1 1 0 0 0 1 1 1 0 0 0 1 1 1 0 0 0 1 1 1 0 0 0 1 1 1 0 0 0 1 1 1 0 0 0 1 1 1 0 0 0 1 1 1 0 0 0 1 | 23 51/46.5 51/38.7 95/798 14/7 31 8 20 3 8 Q4 OT PTS 151 0 438 62 6 270 7 FG S PTS 35/38 0 144 0 54 0 30 0 30 0 18 0 16 0 16 0 12 0 12 0 84 0 66 0 66 0 66 0 66 0 66 0 66 35/38 0 438 20/31 0 270 | Collins LG Collins TM J. Jones TEAM OPPONENTS * PUNTING Bailey TEAM OPPONENTS * PUNT RETURNS Olszewski Harry Meyers TEAM OPPONENTS * KICKOFF RETURNS Olszewski Bolden D. McCourty Johnson Taylor TEAM OPPONENTS * FIELD GOALS Folk TEAM OPPONENTS | 1 1 1.0 1 0 1 0 0.0 0 0 0 23 322 14.0 88t 3 12 225 18.8 46 2 No. Yds Avg Net TB In Lg B 46 2178 47.3 39.6 5 21 71 3 49 2178 44.4 39.6 5 21 71 3 51 2371 46.5 38.7 5 7 62 0 Ret FC Yds Avg Long TD 24 10 289 12.0 27 0 1 0 0 0.0 0 0 1 2 7 7.0 7 0 26 12 296 11.4 27 0 16 12 138 8.6 25 0 No. Yds Avg Long TD 17 392 23.1 37 0 3 62 20.7 25 0 2 27 13.5 18 0 1 14 14.0 14 0 1 25 25.0 25 0 24 520 21.7 37 0 53 1128 21.3 38 0 1-19 20-29 30-39 40-49 50+ 0/ 0 9/ 9 11/11 10/10 5/ 8 0/ 0 9/ 9 11/11 10/10 5/ 8 0/ 0 9/ 9 11/11 10/10 5/ 8 0/ 0 9/ 9 11/11 10/10 5/ 8 0/ 0 9/ 9 11/11 10/10 5/ 8 0/ 0 9/ 9 11/11 10/10 5/ 8 0/ 0 9/ 9 11/11 10/10 5/ 8 |
| Had Intercepte PUNTS/AVERAGE NET PUNTING AVG. PENALTIES/YARDS FUMBLES/BALL LOS TOUCHDOWNS Rushing Passing Returns * SCORE BY PERIO TEAM OPPONENTS * SCORING Folk Harris Henry Bourne Stevenson Agholor Meyers Taylor Wilkerson Bolden J. Jackson Phillips J. Smith Van Noy White TEAM OPPONENTS | Ed 12 49/44.4 49/39.6 87/776 ST 18/8 48 22 23 3 DDS Q1 Q2 Q3 77 136 74 75 74 53 TD-Ru-Pa-Rt K-PAT 0 0 0 0 39/44 14 14 0 0 9 0 9 0 5 0 5 0 5 0 5 0 5 5 0 0 3 0 3 0 2 0 2 0 2 0 2 0 2 0 2 0 1 0 1 0 1 0 1 0 1 0 0 1 1 0 0 1 1 0 0 0 1 1 0 0 0 1 1 0 0 0 1 1 0 0 0 1 1 0 0 0 1 1 0 0 0 1 1 0 0 0 1 1 0 0 0 1 1 0 0 0 1 1 0 0 0 1 1 0 0 0 1 1 0 0 0 1 1 0 0 0 1 1 0 0 0 1 1 1 0 0 0 1 1 1 0 0 0 1 1 1 0 0 0 1 1 1 0 0 0 1 1 1 0 0 0 1 1 1 0 0 0 1 1 1 0 0 0 1 1 1 0 0 0 1 1 1 0 0 0 1 1 1 0 0 0 1 1 1 0 0 0 1 1 1 0 0 0 1 1 1 0 0 0 1 1 1 0 0 0 1 1 1 0 0 0 1 1 1 0 0 0 1 1 1 0 0 0 1 1 1 0 0 0 1 | 23 51/46.5 51/38.7 95/798 14/7 31 8 20 3 Q4 OT PTS 151 0 438 62 62 PTS 35/38 0 144 0 54 0 30 0 30 0 18 0 16 0 16 0 12 0 12 0 18 0 6 0 6 0 6 0 6 0 6 0 6 0 6 0 6 0 6 0 6 | Collins LG Collins TM J. Jones TEAM OPPONENTS * PUNTING Bailey TEAM OPPONENTS * PUNT RETURNS Olszewski Harry Meyers TEAM OPPONENTS * KICKOFF RETURNS Olszewski Bolden D. McCourty Johnson Taylor TEAM OPPONENTS * FIELD GOALS Folk TEAM OPPONENTS | 1 1 1.0 1 0 1 1 1 1.0 1 0 1 0 0.0 0 0 23 322 14.0 88t 3 12 225 18.8 46 2 No. Yds Avg Net TB In Lg B 46 2178 47.3 39.6 5 21 71 3 49 2178 44.4 39.6 5 21 71 3 51 2371 46.5 38.7 5 7 62 0 Ret FC Yds Avg Long TD 24 10 289 12.0 27 0 1 0 0 0.0 0 0 0 1 2 7 7.0 7 0 26 12 296 11.4 27 0 16 12 138 8.6 25 0 No. Yds Avg Long TD 17 392 23.1 37 0 3 62 20.7 25 0 2 27 13.5 18 0 1 14 14.0 14 0 1 25 25.0 25 0 24 520 21.7 37 0 53 1128 21.3 38 0 1-19 20-29 30-39 40-49 50+ 0/ 0 9/ 9 11/11 10/10 5/ 8 0/ 0 9/ 9 9 11/11 10/10 5/ 8 0/ 0 9/ 9 9 11/11 10/10 5/ 8 0/ 0 6/ 6 6/ 9 8/11 0/ 5 |
| Had Intercepte PUNTS/AVERAGE NET PUNTING AVG. PENALTIES/YARDS FUMBLES/BALL LOS TOUCHDOWNS Rushing Passing Returns * SCORE BY PERIO TEAM OPPONENTS * SCORING Folk Harris Henry Bourne Stevenson Agholor Meyers Taylor Wilkerson Bolden J. Jackson Phillips J. Smith Van Noy White TEAM OPPONENTS * PASSING | Ed 12 49/44.4 . 49/39.6 87/776 ST 18/8 48 22 23 3 DDS Q1 Q2 Q3 77 136 74 75 74 53 TD-Ru-Pa-Rt K-PAI 0 0 0 0 3 39/44 14 14 0 0 9 0 9 0 5 0 5 0 5 0 5 0 5 0 5 0 5 0 5 0 2 0 2 0 2 0 2 0 2 0 2 0 2 0 2 0 1 0 1 0 1 0 0 1 1 0 0 1 1 0 0 1 1 0 0 1 1 1 0 0 1 1 1 0 0 0 48 22 23 3 3 39/44 31 8 20 3 24/27 Att Crr 491 3 11 | 23 51/46.5 51/38.7 95/798 14/7 31 8 20 3 8 Q4 OT PTS 151 0 438 62 6 270 8 FG S PTS 35/38 0 144 0 30 0 30 0 30 0 18 0 16 0 12 0 12 0 12 0 12 0 12 0 12 0 6 35/38 0 438 20/31 0 270 10 Yds Cmp% 32 3540 67.6 9 227 81.8 | Collins LG Collins TM J. Jones TEAM OPPONENTS * PUNTING Bailey TEAM OPPONENTS * PUNT RETURNS Olszewski Harry Meyers TEAM OPPONENTS * KICKOFF RETURNS Olszewski Bolden D. McCourty Johnson Taylor TEAM OPPONENTS * FIELD GOALS FOLK TEAM OPPONENTS Yds/Att TD TD* In 7.21 21 4.3 12 20.64 1 9.1 (6) | 1 1 1.0 1 0 1 1 1 1.0 1 0 1 0 0.0 0 0 23 322 14.0 88t 3 12 225 18.8 46 2 No. Yds Avg Net TB In Lg B 46 2178 47.3 39.6 5 21 71 3 49 2178 44.4 39.6 5 21 71 3 51 2371 46.5 38.7 5 7 62 0 Ret FC Yds Avg Long TD 24 10 289 12.0 27 0 1 0 0 0.0 0 0 1 2 7 7.0 7 0 26 12 296 11.4 27 0 16 12 138 8.6 25 0 No. Yds Avg Long TD 17 392 23.1 37 0 3 62 20.7 25 0 2 27 13.5 18 0 1 14 14.0 14 0 1 25 25.0 25 0 24 520 21.7 37 0 53 1128 21.3 38 0 1-19 20-29 30-39 40-49 50+ 0/ 0 9/ 9 11/11 10/10 5/ 8 0/ 0 9/ 9 11/11 10/10 5/ 8 0/ 0 9/ 9 11/11 10/10 5/ 8 0/ 0 9/ 9 11/11 10/10 5/ 8 0/ 0 9/ 9 11/11 10/10 5/ 8 0/ 0 9/ 9 11/11 10/10 5/ 8 0/ 0 9/ 9 11/11 10/10 5/ 8 0/ 0 9/ 9 8/11 0/ 5 |
| Had Intercepte PUNTS/AVERAGE NET PUNTING AVG. PENALTIES/YARDS FUMBLES/BALL LOS TOUCHDOWNS Rushing Passing Returns * SCORE BY PERIO TEAM OPPONENTS * SCORING Folk Harris Henry Bourne Stevenson Agholor Meyers Taylor Wilkerson Bolden J. Jackson Phillips J. Smith Van Noy White TEAM OPPONENTS * PASSING M. Jones | ad 12 49/44.4 . 49/39.6 87/776 ST 18/8 48 22 23 3 DDS Q1 Q2 Q3 77 136 74 75 74 53 TD-Ru-Pa-Rt K-PAI 0 0 0 0 39/44 14 14 0 0 9 0 9 0 5 0 5 0 5 5 0 0 3 0 3 0 2 0 2 0 0 2 0 0 1 0 1 0 1 0 0 1 1 0 0 1 1 0 0 1 1 0 0 1 1 0 0 1 1 0 0 1 1 0 0 1 1 0 0 1 1 1 1 0 0 1 1 1 0 0 1 0 1 1 0 0 1 1 1 0 0 1 0 1 1 0 0 1 1 1 0 0 1 0 1 1 0 0 1 1 0 0 1 0 1 0 0 1 0 1 0 0 1 0 1 0 0 1 0 1 0 0 1 0 1 0 0 1 0 1 0 0 1 0 1 0 0 1 0 1 0 0 1 0 1 0 0 1 0 1 0 0 1 0 1 0 0 1 0 1 0 0 1 0 1 0 0 1 0 1 0 0 1 0 1 0 0 1 0 1 0 0 1 0 1 0 0 1 0 1 0 0 0 1 1 0 0 0 0 | 23 51/46.5 51/38.7 95/798 14/7 31 8 20 3 Q4 OT PTS 151 0 438 62 62 62 87 35/38 0 144 0 54 0 30 0 30 0 18 0 16 0 16 0 12 0 12 0 12 0 12 0 12 0 16 0 66 0 66 0 66 0 66 0 66 0 66 0 66 | Collins LG Collins TM J. Jones TEAM OPPONENTS * PUNTING Bailey TEAM OPPONENTS * PUNT RETURNS Olszewski Harry Meyers TEAM OPPONENTS * KICKOFF RETURNS Olszewski Bolden D. McCourty Johnson Taylor TEAM OPPONENTS * FIELD GOALS FOLK TEAM OPPONENTS Yds/Att TD TD* In 7.21 21 4.3 12 20.64 1 9.1 (6) | 1 1 1.0 1 0 1 0 1 0 1 0 1 1 1 1.0 1 0 1 0 0.0 0 0 23 322 14.0 88t 3 12 225 18.8 46 2 No. Yds Avg Net TB In Lg B 46 2178 47.3 39.6 5 21 71 3 49 2178 44.4 39.6 5 21 71 3 51 2371 46.5 38.7 5 7 62 0 Ret FC Yds Avg Long TD 24 10 289 12.0 27 0 1 0 0 0.0 0 0 1 2 7 7.0 7 0 26 12 296 11.4 27 0 16 12 138 8.6 25 0 No. Yds Avg Long TD 17 392 23.1 37 0 3 62 20.7 25 0 2 27 13.5 18 0 1 14 14.0 14 0 1 25 25.0 25 0 24 520 21.7 37 0 53 1128 21.3 38 0 1-19 20-29 30-39 40-49 50+ 0/ 0 9/ 9 11/11 10/10 5/ 8 0/ 0 9/ 9 11/11 10/10 5/ 8 0/ 0 9/ 9 11/11 10/10 5/ 8 0/ 0 9/ 9 11/11 10/10 5/ 8 0/ 0 9/ 9 11/11 10/10 5/ 8 0/ 0 9/ 9 11/11 10/10 5/ 8 0/ 0 9/ 9 11/11 10/10 5/ 8 0/ 0 9/ 9 11/11 10/10 5/ 8 0/ 0 9/ 9 11/11 10/10 5/ 8 0/ 0 9/ 9 50-5 Int Int% Long Sack/Lost Rating 2 2.4 75t 26/ 225 92.5 0 0.0 48 0/ 0 149.1 |
| Had Intercepte PUNTS/AVERAGE NET PUNTING AVG. PENALTIES/YARDS FUMBLES/BALL LOS TOUCHDOWNS Rushing Passing Returns * SCORE BY PERIO TEAM OPPONENTS * SCORING Folk Harris Henry Bourne Stevenson Agholor Meyers Taylor Wilkerson Bolden J. Jackson Phillips J. Smith Van Noy White TEAM OPPONENTS * PASSING M. Jones Hoyer | Ed 12 49/44.4 . 49/39.6 87/776 ST 18/8 48 22 23 3 DDS Q1 Q2 Q3 77 136 74 75 74 53 TD-Ru-Pa-Rt K-PAI 0 0 0 0 3 39/44 14 14 0 0 9 0 9 0 5 0 5 0 5 0 5 0 5 0 5 0 5 0 5 0 2 0 2 0 2 0 2 0 2 0 2 0 2 0 2 0 1 0 1 0 1 0 0 1 1 0 0 1 1 0 0 1 1 0 0 1 1 1 0 0 1 1 1 0 0 0 48 22 23 3 3 39/44 31 8 20 3 24/27 Att Crr 491 3 11 | 23 51/46.5 51/38.7 95/798 14/7 31 8 20 3 8 Q4 OT PTS 151 0 438 62 6 270 8 FG S PTS 35/38 0 144 0 30 0 30 0 30 0 18 0 16 0 12 0 12 0 12 0 12 0 12 0 12 0 6 35/38 0 438 20/31 0 270 10 Yds Cmp% 32 3540 67.6 9 227 81.8 | Collins LG Collins TM J. Jones TEAM OPPONENTS * PUNTING Bailey TEAM OPPONENTS * PUNT RETURNS Olszewski Harry Meyers TEAM OPPONENTS * KICKOFF RETURNS Olszewski Bolden D. McCourty Johnson Taylor TEAM OPPONENTS * FIELD GOALS Folk TEAM OPPONENTS Yds/Att TD TD% II 7.21 21 4.3 12 20.64 1 9.1 (22.50 0 0.0 (| 1 1 1.0 1 0 1 1 1 1.0 1 0 1 0 0.0 0 0 23 322 14.0 88t 3 12 225 18.8 46 2 No. Yds Avg Net TB In Lg B 46 2178 47.3 39.6 5 21 71 3 49 2178 44.4 39.6 5 21 71 3 51 2371 46.5 38.7 5 7 62 0 Ret FC Yds Avg Long TD 24 10 289 12.0 27 0 1 0 0 0.0 0 0 1 2 7 7.0 7 0 26 12 296 11.4 27 0 16 12 138 8.6 25 0 No. Yds Avg Long TD 17 392 23.1 37 0 3 62 20.7 25 0 2 27 13.5 18 0 1 14 14.0 14 0 1 25 25.0 25 0 24 520 21.7 37 0 53 1128 21.3 38 0 1-19 20-29 30-39 40-49 50+ 0/ 0 9/ 9 11/11 10/10 5/ 8 0/ 0 9/ 9 9 11/11 10/10 5/ 8 0/ 0 9/ 9 11/11 10/10 5/ 8 0/ 0 9/ 9 11/11 10/10 5/ 8 0/ 0 9/ 9 11/11 10/10 5/ 8 0/ 0 9/ 9 11/11 10/10 5/ 8 0/ 0 9/ 9 11/11 10/10 5/ 8 0/ 0 9/ 9 8/11 0/ 5 |
| Had Intercepte PUNTS/AVERAGE NET PUNTING AVG. PENALTIES/YARDS FUMBLES/BALL LOS TOUCHDOWNS Rushing Passing Returns * SCORE BY PERIO TEAM OPPONENTS * SCORING Folk Harris 1 Henry Bourne Stevenson Agholor Meyers Taylor Wilkerson Bolden J. Jackson Phillips J. Smith Van Noy White TEAM OPPONENTS * PASSING M. Jones Hoyer Meyers | Ed 12 49/44.4 . 49/49.6 . 87/776 . 87/776 . 18/8 . 48 . 22 . 23 . 3 . 2005 Q1 Q2 Q3 . 77 136 74 . 75 74 53 . 2005 Q1 Q2 Q3 . 77 136 74 . 75 74 53 . 2006 Q1 Q2 Q3 . 77 136 74 . 75 74 53 . 70 0 0 0 39/44 . 14 0 0 . 9 0 9 0 . 5 0 5 0 . 5 5 0 0 . 5 0 5 0 . 5 5 0 0 . 2 0 2 0 . 2 0 2 0 . 2 0 2 0 . 1 0 1 0 . 1 0 1 . 1 0 0 1 . 1 0 0 1 . 1 0 0 1 . 1 0 0 1 . 1 0 0 0 . 48 22 23 3 3 39/44 . 31 8 20 3 24/27 . Att Cm . 491 3 . 11 . 2 . 1 | 23 51/46.5 51/38.7 95/798 14/7 31 8 20 3 8 Q4 OT PTS 151 0 438 62 6 270 8 PTS 35/38 0 448 0 54 0 30 0 30 0 18 0 16 0 12 0 12 0 12 0 12 0 12 0 6 0 6 0 6 0 6 0 6 0 6 0 6 35/38 0 438 20/31 0 270 12 | Collins LG Collins TM J. Jones TEAM OPPONENTS * PUNTING Bailey TEAM OPPONENTS * PUNT RETURNS Olszewski Harry Meyers TEAM OPPONENTS * KICKOFF RETURNS Olszewski Bolden D. McCourty Johnson Taylor TEAM OPPONENTS * FIELD GOALS Folk TEAM OPPONENTS * TEAM OPPONENTS * 7.21 21 4.3 1.2 20.64 1 9.1 7.2 22.50 0 0.0 0 225.00 1 100.0 0 | 1 1 1.0 1 0 1 0 1 0 1 0 1 1 1 1.0 1 0 1 0 0.0 0 0 0 23 322 14.0 88t 3 12 225 18.8 46 2 No. Yds Avg Net TB In Lg B 46 2178 47.3 39.6 5 21 71 3 49 2178 44.4 39.6 5 21 71 3 51 2371 46.5 38.7 5 7 62 0 Ret FC Yds Avg Long TD 24 10 289 12.0 27 0 1 0 0 0.0 0 0 1 2 7 7.0 7 0 26 12 296 11.4 27 0 16 12 138 8.6 25 0 No. Yds Avg Long TD 17 392 23.1 37 0 3 62 20.7 25 0 2 27 13.5 18 0 1 14 14.0 14 0 1 25 25.0 25 0 2 4 520 21.7 37 0 53 1128 21.3 38 0 1-19 20-29 30-39 40-49 50+ 0/ 0 9/ 9 11/11 10/10 5/ 8 0/ 0 9/ 9 11/11 10/10 5/ 8 0/ 0 9/ 9 11/11 10/10 5/ 8 0/ 0 6/ 6 6/ 9 8/11 0/ 5 |
| Had Intercepte PUNTS/AVERAGE NET PUNTING AVG. PENALTIES/YARDS FUMBLES/BALL LOS TOUCHDOWNS Rushing Passing Returns * SCORE BY PERIO TEAM OPPONENTS * SCORING Folk Harris Henry Bourne Stevenson Agholor Meyers Taylor Wilkerson Bolden J. Jackson Phillips J. Smith Van Noy White TEAM OPPONENTS * PASSING M. Jones Hoyer Bourne Hoyer Bourne Bourn | ad 12 49/44.4 . 49/39.6 87/776 ST 18/8 48 22 23 3 DDS Q1 Q2 Q3 77 136 74 75 74 53 TD-Ru-Pa-Rt K-PAT 0 0 0 0 39/44 14 14 0 0 9 0 9 0 5 0 5 0 5 5 0 0 3 0 3 0 2 0 2 0 2 0 2 0 2 0 2 0 1 0 1 0 1 0 0 1 1 0 0 0 1 1 0 0 | 23 51/46.5 51/38.7 95/798 14/7 31 8 20 3 8 Q4 OT PTS 151 0 438 62 6 270 8 FG S PTS 35/38 0 144 0 30 0 16 0 12 0 12 0 12 0 8 0 6 0 6 0 6 0 6 0 6 0 6 0 6 0 6 0 6 0 6 | Collins LG Collins TM J. Jones TEAM OPPONENTS * PUNTING Bailey TEAM OPPONENTS * PUNT RETURNS Olszewski Harry Meyers TEAM OPPONENTS * KICKOFF RETURNS Olszewski Bolden D. McCourty Johnson Taylor TEAM OPPONENTS * FIELD GOALS Folk TEAM OPPONENTS * TEAM OPPONENTS | 1 1 1.0 1 0 1 0 0.0 0 0 0 23 322 14.0 88t 3 12 225 18.8 46 2 No. Yds Avg Net TB In Lg B 46 2178 47.3 39.6 5 21 71 3 49 2178 44.4 39.6 5 21 71 3 51 2371 46.5 38.7 5 7 62 0 Ret FC Yds Avg Long TD 24 10 289 12.0 27 0 1 0 0 0.0 0 0 1 2 7 7.0 7 0 26 12 296 11.4 27 0 16 12 138 8.6 25 0 No. Yds Avg Long TD 17 392 23.1 37 0 3 62 20.7 25 0 2 27 13.5 18 0 1 14 14.0 14 0 1 25 25.0 25 0 24 520 21.7 37 0 53 1128 21.3 38 0 1-19 20-29 30-39 40-49 50+ 0/ 0 9/ 9 11/11 10/10 5/ 8 0/ 0 9/ 9 11/11 10/10 5/ 8 0/ 0 9/ 9 11/11 10/10 5/ 8 0/ 0 9/ 9 11/11 10/10 5/ 8 0/ 0 9/ 9 11/11 10/10 5/ 8 0/ 0 9/ 9 11/11 10/10 5/ 8 0/ 0 9/ 9 11/11 10/10 5/ 8 0/ 0 9/ 9 11/11 10/10 5/ 8 0/ 0 9/ 9 11/11 10/10 5/ 8 0/ 0 9/ 9 11/11 10/10 5/ 8 0/ 0 9/ 9 11/11 10/10 5/ 8 0/ 0 0 6/ 6 6/ 9 8/11 0/ 5 |



2021 REGULAR SEASON DEFENSIVE STATISTICS

| PLAYER TACKLES | | | | | SACKS | | IN | TERCE | PTIO | NS | | FUM | BLES | | | SP | . TEA | MS | |
|-------------------|-----|-----|-----|------|-------|----|-----|-------|------|----|----|-----|------|----|----|----|-------|----|----|
| Name | TT | UT | Α | S | Yds | QH | Int | Yds | TD | PD | FF | FR | Yds | TD | π | UT | Α | FF | FR |
| JaWhaun Bentley | 90 | 58 | 32 | 1.0 | 0.0 | 5 | 0 | 0 | 0 | 2 | 3 | 0 | 0 | 0 | 1 | 1 | 0 | 0 | 0 |
| Kyle Dugger | 86 | 65 | 21 | 0.0 | 0.0 | 2 | 4 | 100 | 0 | 5 | 0 | 1 | 0 | 0 | 8 | 7 | 1 | 0 | 0 |
| Adrian Phillips | 74 | 43 | 31 | 0.0 | 0.0 | 1 | 4 | 39 | 1 | 8 | 1 | 0 | 0 | 0 | 4 | 3 | 1 | 0 | 0 |
| Dont'a Hightower | 64 | 39 | 25 | 1.5 | 13.5 | 4 | 0 | 0 | 0 | 1 | 0 | 0 | 0 | 0 | 0 | 0 | 0 | 0 | 0 |
| Kyle Van Noy | 59 | 40 | 19 | 4.0 | 31.0 | 6 | 1 | 35 | 1 | 10 | 2 | 1 | 0 | 0 | 0 | 0 | 0 | 0 | 0 |
| Davon Godchaux | 58 | 29 | 29 | 1.0 | 7.0 | 5 | 0 | 0 | 0 | 0 | 1 | 0 | 0 | 0 | 0 | 0 | 0 | 0 | 0 |
| Devin McCourty | 58 | 42 | 16 | 0.0 | 0.0 | 0 | 3 | 22 | 0 | 10 | 0 | 0 | 0 | 0 | 0 | 0 | 0 | 0 | 0 |
| Matthew Judon | 57 | 35 | 22 | 12.5 | 85.0 | 25 | 0 | 0 | 0 | 1 | 0 | 1 | 0 | 0 | 0 | 0 | 0 | 0 | 0 |
| Lawrence Guy | 55 | 36 | 19 | 1.5 | 9.0 | 5 | 0 | 0 | 0 | 0 | 0 | 1 | 0 | 0 | 0 | 0 | 0 | 0 | 0 |
| J.C. Jackson | 54 | 42 | 12 | 0.0 | 0.0 | 0 | 8 | 92 | 1 | 22 | 1 | 0 | 0 | 0 | 0 | 0 | 0 | 0 | 0 |
| Jalen Mills | 44 | 33 | 11 | 0.0 | 0.0 | 0 | 0 | 0 | 0 | 7 | 0 | 1 | 0 | 0 | 0 | 0 | 0 | 0 | 0 |
| Christian Barmore | 41 | 20 | 21 | 1.5 | 15.0 | 9 | 0 | 0 | 0 | 2 | 0 | 0 | 0 | 0 | 0 | 0 | 0 | 0 | 0 |
| Myles Bryant | 41 | 28 | 13 | 1.0 | 8.0 | 2 | 1 | 33 | 0 | 3 | 1 | 0 | 0 | 0 | 0 | 0 | 0 | 0 | 0 |
| Deatrich Wise Jr. | 37 | 25 | 12 | 3.0 | 22.5 | 9 | 0 | 0 | 0 | 4 | 1 | 0 | 0 | 0 | 0 | 0 | 0 | 0 | 0 |
| Jonathan Jones | 18 | 13 | 5 | 0.0 | 0.0 | 0 | 1 | 0 | 0 | 3 | 0 | 0 | 0 | 0 | 2 | 2 | 0 | 0 | 0 |
| Joejuan Williams | 18 | 13 | 5 | 0.0 | 0.0 | 1 | 0 | 0 | 0 | 5 | 0 | 0 | 0 | 0 | 1 | 1 | 0 | 0 | 0 |
| Carl Davis Jr. | 18 | 12 | 6 | 1.0 | 9.0 | 1 | 0 | 0 | 0 | 0 | 0 | 0 | 0 | 0 | 0 | 0 | 0 | 0 | 0 |
| Jamie Collins Sr. | 14 | 8 | 6 | 1.0 | 8.0 | 2 | 1 | 1 | 0 | 3 | 0 | 0 | 0 | 0 | 0 | 0 | 0 | 0 | 0 |
| Josh Uche | 10 | 8 | 2 | 3.0 | 23.0 | 4 | 0 | 0 | 0 | 0 | 0 | 1 | 0 | 0 | 0 | 0 | 0 | 0 | 0 |
| Jahlani Tavai | 7 | 3 | 4 | 0.0 | 0.0 | 0 | 0 | 0 | 0 | 0 | 0 | 1 | 0 | 0 | 8 | 3 | 5 | 0 | 0 |
| Daniel Ekuale | 5 | 4 | 1 | 2.0 | 13.0 | 2 | 0 | 0 | 0 | 0 | 0 | 0 | 0 | 0 | 0 | 0 | 0 | 0 | 0 |
| Chase Winovich | 5 | 2 | 3 | 0.0 | 0.0 | 1 | 0 | 0 | 0 | 0 | 0 | 0 | 0 | 0 | 6 | 4 | 2 | 0 | 0 |
| Justin Bethel | 4 | 4 | 0 | 0.0 | 0.0 | 0 | 0 | 0 | 0 | 1 | 0 | 0 | 0 | 0 | 8 | 5 | 3 | 0 | 0 |
| Henry Anderson | 3 | 3 | 0 | 0.0 | 0.0 | 0 | 0 | 0 | 0 | 0 | 0 | 0 | 0 | 0 | 0 | 0 | 0 | 0 | 0 |
| Tashawn Bower | 3 | 1 | 2 | 1.0 | 6.0 | 1 | 0 | 0 | 0 | 0 | 0 | 0 | 0 | 0 | 0 | 0 | 0 | 0 | 0 |
| Calvin Munson | 3 | 1 | 2 | 0.0 | 0.0 | 0 | 0 | 0 | 0 | 0 | 0 | 0 | 0 | 0 | 6 | 5 | 1 | 0 | 0 |
| Harvey Langi | 1 | 0 | 1 | 0.0 | 0.0 | 0 | 0 | 0 | 0 | 0 | 0 | 0 | 0 | 0 | 2 | 1 | 1 | 0 | 0 |
| Shaun Wade | 1 | 0 | 1 | 0.0 | 0.0 | 0 | 0 | 0 | 0 | 0 | 0 | 0 | 0 | 0 | 0 | 0 | 0 | 0 | 0 |
| Brandon King | 0 | 0 | 0 | 0.0 | 0.0 | 0 | 0 | 0 | 0 | 0 | 0 | 0 | 0 | 0 | 10 | 4 | 6 | 0 | 0 |
| Brandon Bolden | 0 | 0 | 0 | 0.0 | 0.0 | 0 | 0 | 0 | 0 | 0 | 0 | 0 | 0 | 0 | 8 | 6 | 2 | 0 | 0 |
| Cody Davis | 0 | 0 | 0 | 0.0 | 0.0 | 0 | 0 | 0 | 0 | 0 | 0 | 0 | 0 | 0 | 14 | 8 | 6 | 0 | 0 |
| Joe Cardona | 0 | 0 | 0 | 0.0 | 0.0 | 0 | 0 | 0 | 0 | 0 | 0 | 0 | 0 | 0 | 1 | 1 | 0 | 0 | 0 |
| Gunner Olszewski | 0 | 0 | 0 | 0.0 | 0.0 | 0 | 0 | 0 | 0 | 0 | 0 | 0 | 0 | 0 | 7 | 3 | 4 | 0 | 0 |
| Matthew Slater | 0 | 0 | 0 | 0.0 | 0.0 | 0 | 0 | 0 | 0 | 0 | 0 | 0 | 0 | 0 | 10 | 3 | 7 | 0 | 0 |
| | 928 | 607 | 321 | 35.0 | 250.0 | 85 | 23 | 322 | 3 | 87 | 10 | 7 | 0 | 0 | 96 | 57 | 39 | 0 | 0 |

| FUMBLES - | LOST | (18-8 |) | |
|---------------------|------|-------|-----|------|
| | | | Own | |
| | No. | Lost | Rec | O.B. |
| Mac Jones | 6 | 2 | 1 | 0 |
| Damien Harris | 2 | 2 | 2 | 0 |
| N'Keal Harry | 1 | 1 | 0 | 0 |
| Jonnu Smith | 1 | 0 | 2 | 0 |
| Kendrick Bourne | 1 | 1 | 0 | 0 |
| Rhamondre Stevenson | 2 | 1 | 0 | 0 |
| J.J. Taylor | 1 | 1 | 0 | 0 |
| David Andrews | 0 | 0 | 1 | 0 |
| Brandon Bolden | 1 | 0 | 0 | 0 |
| Gunner Olszewski | 3 | 0 | 2 | 1 |
| Yasir Durant | 0 | 0 | 1 | 0 |
| | 18 | 8 | 9 | 1 |

| | KEY |
|-----------------------|--------------------------------------|
| TT-Total Tackles | Int/Yds-Interceptions/Yards Returned |
| UT-Unassisted Tackles | PD-Passes Defensed |
| A-Assisted Tackles | FF-Forced Fumbles |

| BL | OCKED KICK | (S | |
|--------|------------|----|---|
| | XP | FG | P |
| | | | |
| | | | |
| Totals | | | |



NEW ENGLAND PATRIOTS 2021 STATS PACK PATRIOTS PARTICIPATION

| 13 | Re | gular | Sea | son | Ι. | ^'' | 110 | | AIN | TIC | TLW | | | | | | | | | | |
|------------------------------------|----------|---------|-----|-----|------------|-----------|--------------|-----------|-----------|------------|----------|-----------|-----------|-----------|------------|----------|----------|-----------|-----------|-----------|----------|
| | | | DNP | 1 | MIA | 2 | 0 | | 2 | DAL | 2 | Q | ĸ | щ | - | Z | BUF | Ω | BUF | × | ≤ |
| Player | В | GS | ۵ | INA | Σ | at NYJ | 9 | 2 | at HOU | Δ | Ϋ́ | at LAC | at CA | CLE | at ATL | TEN | at Bl | at IND | B | JAX | t MIA |
| Agholor, Nelson | 14 | 12 | 0 | 2 | WR | WR | WR | WR | WR | sub | WR | WR | WR | sub | WR | WR | WR | WR | Х | Х | at |
| Anderson, Henry | 4 | 0 | 0 | 0 | sub | sub | sub | sub | IR | IR | IR | IR | IR | IR | IR | IR | IR | IR | IR | IR | |
| Andrews, David | 16 | 16 | 0 | 0 | С | С | С | С | С | С | С | С | С | С | С | С | С | С | С | С | |
| Asiasi, Devin | 1 | 0 | 0 | 15 | Х | Χ | Х | Χ | Х | Χ | Х | Х | Х | sub | Х | Х | Х | Х | Х | Х | |
| Bailey, Jake | 16 | 0 | 0 | 0 | sub | sub | sub | sub | sub | sub | sub | sub | sub | sub | sub | sub | sub | sub | sub | sub | |
| Barmore, Christian | 16 | 2 | 0 | 0 | sub | sub | sub | sub | sub | sub | DE | sub | sub | DE | sub | sub | sub | sub | sub | sub | |
| Bentley, Ja'Whaun | 15 16 | 15 0 | 0 | 0 | LB | LB | LB | X | LB | LB | LB | LB | LB | LB | LB | LB | LB | LB | LB | LB | |
| Bethel, Justin Bledsoe, Joshuah | 0 | 0 | 0 | 2 | sub | sub | sub | sub | sub | sub | sub | sub | sub | sub | sub | sub | sub | sub | sub | sub | |
| Bolden, Brandon | 16 | 1 | 0 | 0 | sub | sub | sub | sub | sub | sub | sub | sub | RB | sub | sub | sub | sub | sub | sub | sub | |
| Bourne, Kendrick | 16 | 5 | 0 | 0 | sub | sub | WR | WR | sub | sub | sub | sub | sub | sub | sub | WR | WR | sub | sub | WR | |
| Bower, Tashawn | 2 | 0 | 0 | 0 | ps | sub | ps | ps | ps | ps | ps | ps | ps | sub | ps | | | | | | |
| Brown, Trent | 8 | 8 | 0 | 3 | RT | Χ | Х | Х | IR | IR | IR | IR | IR | RT | RT | RT | RT | RT | RT | RT | |
| Bryant, Myles | 12 | 2 | 0 | 0 | ps | ps | ps | sub | sub | ps | sub | sub | sub | sub | sub | sub | DB | sub | DB | sub | |
| Cajuste, Yodny | 7 | 2 | 6 | 0 | Х | sub | sub | dnp | RT | RT | sub | sub | dnp | sub | dnp | dnp | dnp | Х | dnp | * | |
| Cardona, Joe Collins, Jamie | 16 9 | 0 | 0 | 0 | sub | sub | sub d 10/ | sub | sub | sub | sub | sub | sub | sub | sub | sub | sub | sub | sub | sub | - |
| Davis, Carl | 16 | 4 | 0 | 0 | sub | sub | sub | sub | sub | sub | sub | sub | sub | sub | sub | DE | sub | sub | sub | sub | |
| Davis, Cody | 16 | 0 | 0 | 0 | sub | sub | sub | sub | sub | sub | sub | sub | sub | sub | sub | sub | sub | sub | sub | sub | |
| Davis, Sean | 1 | 0 | 0 | 0 | 545 | Jub | 545 | 545 | 545 | 545 | Jub | 545 | 545 | 545 | 545 | Jub | sub | 545 | 545 | 540 | |
| Dugger, Kyle | 15 | 13 | 0 | 0 | DB | DB | DB | DB | DB | S | S | S | sub | sub | DB | S | * | DB | DB | DB | |
| Durant, Yasir | 7 | 1 | 0 | 7 | sub | RT | sub | sub | sub | sub | Х | X | Х | Х | Х | Х | Х | * | * | sub | |
| Ekuale, Daniel | 6 | 0 | 0 | 0 | ps | ps | ps | ps | ps | ps | sub | sub | ps | ps | ps | ps | sub | sub | sub | sub | |
| Ferentz, James | 3 | 2 | 3 | 0 | ps | ps | ps | ps | LG | LG | sub | dnp | dnp | ps | ps | ps | ps | dnp | ps | ps | |
| Folk, Nick | 16 | 0 | 0 | 0 | sub | sub | sub | sub | sub | sub | sub | sub | sub | sub | sub | sub | sub | sub | sub | sub | |
| Godchaux, Davon | 16 | 15 | 0 | 0 | NT | NT | NT | NT | NT | NT | sub | NT | NT | NT | NT | NT | NT | NT | NT | NT | |
| Guy, Lawrence | 16 | 16 | 0 | 0 | DE | DE | DE | DE | DE | DE | DE | DE | DE | DE | DE | DE | DE | DE | DE | DE | |
| Harris, Damien | 14 | 14 | 0 | 2 | RB | RB | RB | RB | RB | RB | RB | RB | RB | X | RB | RB | RB | X | RB | RB | - |
| Harry, N'Keal | 11 16 | 4 | 0 | 0 | IR TE | IR TE | IR | sub TE | sub TE | WR TE | sub | sub TE | X sub | WR TE | WR | sub | sub | sub TE | WR | X TE | - |
| Henry, Hunter Herron, Justin | 15 | 4 | 1 | 0 | sub | sub | sub RT | RT | LT | LT | sub | sub | sub | sub | sub dnp | sub | sub | sub | sub | sub | |
| Hightower, Dont'a | 15 | 15 | 0 | 1 | LB | LB | LB | LB | LB | LB | Х | LB | LB | LB | LB | LB | LB | LB | LB | LB | |
| Hoyer, Brian | 5 | 0 | 11 | 0 | dnp | dnp | dnp | dnp | dnp | dnp | sub | dnp | sub | sub | dnp | sub | dnp | dnp | dnp | sub | |
| Jackson, J.C. | 16 | 16 | 0 | 0 | LCB | LCB | LCB | LCB | LCB | LCB | LCB | LCB | LCB | LCB | LCB | LCB | LCB | LCB | LCB | LCB | |
| Johnson, Jakob | 16 | 6 | 0 | 0 | sub | FB | sub | sub | sub | FB | FB | sub | sub | FB | FB | sub | sub | FB | sub | sub | |
| Jones, Jonathan | 6 | 1 | 0 | 0 | sub | sub | sub | sub | sub | DB | IR | IR | IR | IR | IR | IR | IR | IR | IR | IR | |
| Jones, Mac | 16 | 16 | 0 | 0 | QB | QB | QB | QB | QB | QB | QB | QB | QB | QB | QB | QB | QB | QB | QB | QB | |
| Judon, Matt | 16 | 15 | 0 | 0 | LB | LB | LB | LB | LB | LB | LB | LB | LB | LB | LB | LB | LB | LB | LB | sub | |
| Karras, Ted | 16 15 | 12 | 0 | 0 | sub | sub | sub | sub | RG | RG | LG | LG | LG | LG | LG | LG | LG | LG | LG | LG | <u> </u> |
| King, Brandon | 15 | 0 | 0 | 0 | sub | sub | sub | sub | sub | sub | sub | X | sub | sub | sub | sub | sub | sub | sub | sub | - |
| LaCosse, Matt Langi, Harvey | 7 | 1 | 0 | 0 | ps sub | ps sub | ps sub | ps sub | ps sub | ps sub | ps LB | ps IR | ps IR | sub | ps IR | ps IR | ps IR | ps IR | ps IR | ps IR | |
| Mason, Shaq | 14 | 14 | 0 | 2 | RG | RG | RG | RG | Х | Х | RG | RG | RG | RG | RG | RG | RG | RG | RG | RG | |
| McCourty, Devin | 16 | 16 | 0 | 0 | S | S | S | S | S | S | S | S | S | S | S | S | S | S | S | S | |
| Meyers, Jakobi | 16 | 15 | 0 | 0 | WR | WR | WR | WR | WR | sub | WR | WR | WR | WR | WR | WR | WR | WR | WR | WR | |
| Mills, Jalen | 15 | 15 | 0 | 1 | RCB | RCB | RCB | RCB | Х | RCB | RCB | RCB | RCB | RCB | RCB | RCB | RCB | RCB | RCB | RCB | |
| Munson, Calvin | 6 | 0 | 0 | 0 | sig | ned o | ff Miar | ni pra | ctice s | quad | 10/27 | sub | sub | sub | sub | sub | sub | | | | |
| Nordin, Quinn | 0 | 0 | 0 | 1 | Χ | IR | IR | IR | IR | IR | IR | IR | IR | IR | IR | IR | IR | IR | IR | IR | |
| Olszewski, Gunner | 14 | 0 | 0 | 2 | sub | sub | sub | sub | sub | sub | sub | sub | sub | X | X | sub | sub | sub | sub | sub | |
| Onwenu, Mike | 15 0 | 8 | 0 | 0 | LG | LG | LG | LG | * | sub | RT | RT | RT | sub | sub | sub | sub | sub | TE | sub | <u> </u> |
| Ozigbo, Devine Perkins, Ronnie | 0 | 0 | 0 | 13 | X | Х | Х | Х | Х | Х | Х | X | Х | Х | Х | Х | Х | dnp IR | IR | IR | - |
| Phillips, Adrian | 16 | 12 | 0 | 0 | S | S | S | S | S | sub | sub | S | S | S | S | sub | S | S | sub | S | |
| Redmond, Alex | 0 | 0 | 1 | 0 | ps | ps | ps | ps | dnp | ps | ps | ps | ps | ps | ps | ps | ps | ps | ps | ps | |
| Ross, D'Angelo | 2 | 0 | 0 | 0 | ps | ps | ps | ps | ps | ps | ps | ps | ps | ps | ps | ps | ps | ps | sub | sub | |
| Sherman, William | 1 | 0 | 0 | 0 | ps | ps | ps | ps | sub | ps | ps | ps | ps | ps | ps | ps | ps | ps | ps | ps | |
| Slater, Matthew | 16 | 0 | 0 | 0 | sub | sub | sub | sub | sub | sub | sub | sub | sub | sub | sub | sub | sub | sub | sub | sub | |
| Smith, Jonnu | 15 | 11 | 0 | 1 | TE | sub | TE | sub | TE | TE | TE | TE | TE | Х | TE | TE | TE | sub | TE | sub | |
| Stevenson, Rhamondre | 11 | 2 | 0 | 4 | sub | Х | Х | Х | sub | sub | Χ | sub | sub | RB | sub | sub | sub | RB | * | sub | |
| Stidham, Jarrett | 0 | 0 | 0 | 7 | pup | pup | pup | pup | pup | pup | - | pup | pup | Х | Х | Х | Х | Х | Х | Х | |
| Taylor, J.J. | 5 | 0 | 1 | 8 | X | sub | sub | sub | X | X | sub | X | X | sub | X | X | * | * | dnp | X | - |
| Tavai, Jahlani Uche, Josh | 12 11 | 0 | 0 | 1 | ps | ps | sub | sub | ps | sub | sub | sub | sub | sub | sub | sub | X | sub | sub | sub | |
| Van Noy, Kyle | 15 | 8 | 0 | 1 | sub sub | sub X | sub | sub LB | sub | sub sub | sub | sub | sub LB | sub LB | IR sub | LB | IR LB | sub | sub LB | sub LB | |
| Wade, Shaun | 4 | 0 | 0 | 13 | X | X | X | Х | X | X | Х | X | Х | Х | sub | sub | Х | sub | Х | Х | |
| White, James | 3 | 0 | 0 | 0 | sub | sub | sub | IR | IR | IR | IR | IR | IR | IR | IR | IR | IR | IR | IR | IR | |
| Wilkerson, Kristian | 3 | 1 | 0 | 0 | ps | ps | ps | ps | ps | ps | ps | ps | sub | ps | ps | ps | ps | ps | sub | WR | |
| Williams, Joejuan | 11 | 1 | 0 | 5 | sub | sub | sub | Х | СВ | Х | sub | sub | sub | sub | sub | sub | sub | Х | Х | Х | |
| Winovich, Chase | 12 | 0 | 0 | 0 | sub | sub | sub | sub | sub | sub | IR | IR | IR | IR | sub | sub | sub | sub | sub | sub | |
| Wise Jr., Deatrich | 15 | 7 | 0 | 0 | DE | DE | DE | DE | DE | DE | sub | DE | sub | sub | sub | sub | sub | sub | * | sub | |
| Wynn, Isaiah | 15 | 14 | 0 | 0 | LT | LT | LT | LT | * | sub | LT | LT | LT | LT | LT | LT | LT | LT | LT | LT | |
| Totals | 744 | 352 | 24 | 98 | | | | | | | | | | | | | | | | | |

X - inactive / CAPS - starters / sub - played / dnp - did not play / PS - Practice Squad / * - COVID deactivation

KEY:

Not on active roster





NEW ENGLAND PATRIOTS 2021 STATS PACK

GAME-BY-GAME STARTERS

| | . 5007 | | | | 20 | 24 0555 | ICTVE CT | ADTED C DV | CAME | | | |
|----------------|--------------------------|--------------|--------------------|-----------------|----------|-------------------|-------------|--------------|--------------|--------------|--------------------|-----------|
| Date | Opponent | WR | 1.7 | LG | C 20 | RG | | ARTERS BY | GAME TE | WR | OB | RB |
| 09/12 | Miami | Agholor | LT Wynn | Onwenu | Andrews | Mason | RT Brown | Henry | Smith | Meyers | QB Jones | Harris |
| 09/19 | at N.Y. Jets | Agholor | Wynn | Onwenu | Andrews | Mason | Durant | Henry | Johnson (FB) | Meyers | Jones | Harris |
| 09/26 | New Orleans | Agholor | Wynn | Onwenu | Andrews | Mason | Herron | Bourne (WR) | Smith | Meyers | Jones | Harris |
| 10/03 | Tampa Bay | Agholor | Wynn | Onwenu | Andrews | Mason | Herron | Henry | Bourne (WR) | Meyers | Jones | Harris |
| 10/10 | at Houston | Agholor | Herron | Ferentz | Andrews | Karras | Cajuste | Henry | Smith | Meyers | Jones | Harris |
| 10/17 | Dallas | Harry | Herron | Ferentz | Andrews | Karras | Cajuste | Henry | Smith | Johnson (FB) | Jones | Harris |
| 10/24 | N.Y. Jets | Agholor | Wynn | Karras | Andrews | Mason | Onwenu | Johnson (FB) | Smith | Meyers | Jones | Harris |
| 10/31 | at L.A. Chargers | Agholor | Wynn | Karras | Andrews | Mason | Onwenu | Henry | Smith | Meyers | Jones | Harris |
| 11/07 | at Carolina | Agholor | Wynn | Karras | Andrews | Mason | Onwenu | Bolden (RB) | Smith | Meyers | Jones | Harris |
| 11/14 | Cleveland | Harry | Wynn | Karras | Andrews | Mason | Brown | Henry | Johnson (FB) | Meyers | Jones | Stevenson |
| 11/18 | at Atlanta | Agholor | Wynn | Karras | Andrews | Mason | Brown | Harry (WR) | Smith | Meyers | Jones | Harris |
| 11/28 | Tennessee | Harry | Wynn | Karras | Andrews | Mason | Brown | Agholor (WR) | | Meyers | Jones | Harris |
| 12/06 | at Buffalo | Agholor | Wynn | Karras | Andrews | Mason | Brown | Bourne (WR) | Smith | Meyers | Jones | Harris |
| 12/18 | at Indianapolis | Agholor | Wynn | Karras | Andrews | Mason | Brown | Henry | Smith | Meyers | Jones | Stevenson |
| 12/26 | Buffalo | Harry | Wynn | Karras | Andrews | Mason | Brown | Onwenu (TE) | Smith | Meyers | Jones | Harris |
| 01/02 | Jacksonville | Wilkerson | Wynn | Karras | Andrews | Mason | Brown | Henry | Bourne (WR) | Meyers | Jones | Harris |
| 01/09 | at Miami | WIIKCISOII | vvyiiii | Karras | Allulews | 1103011 | DIOWII | r ici ii y | Dourne (WIC) | 1-icyci3 | JULICS | Harris |
| 01/03 | ac i nami | | | | 20 | 21 DEFEN | ISTVF ST | ARTERS BY | GAME | | | |
| Date | Opponent | DL | DL | DL | LB | LB | LB | DB | LCB | RCB | S | S |
| 09/12 | Miami | Wise | Godchaux | Guy | Judon | Bentley | Hightower | Dugger | Jackson | Mills | Phillips | McCourty |
| 09/19 | at N.Y. Jets | Wise | Godchaux | Guy | Judon | Bentley | Hightower | Dugger | Jackson | Mills | Phillips | McCourty |
| 09/26 | New Orleans | Wise | Godchaux | Guy | Judon | Bentley | Hightower | Dugger | Jackson | Mills | Phillips | McCourty |
| 10/03 | Tampa Bay | Wise | Godchaux | Guy | Judon | Van Noy | Hightower | Dugger | Jackson | Mills | Phillips | McCourty |
| 10/10 | at Houston | Wise | Godchaux | Guy | Judon | Bentley | Hightower | Dugger | Jackson | Williams | Phillips | McCourty |
| 10/17 | Dallas | Wise | Godchaux | Guy | Judon | Bentley | Hightower | Jones | Jackson | Mills | Dugger | McCourty |
| 10/24 | N.Y. Jets | Barmore | Ca. Davis | Guy | Judon | Bentley | Van Noy | Langi (LB) | Jackson | Mills | Dugger | McCourty |
| 10/31 | at L.A. Chargers | Wise | Godchaux | Guy | Judon | Bentley | Hightower | Dugger | Jackson | Mills | Phillips | McCourty |
| 11/07 | at Carolina | Ca. Davis | Godchaux | Guy | Judon | Bentley | | Van Noy (LB) | Jackson | Mills | Phillips | McCourty |
| 11/14 | Cleveland | Barmore | Godchaux | Guy | Judon | Bentley | | Van Noy (LB) | Jackson | Mills | Phillips | McCourty |
| 11/18 | at Atlanta | Wise | Godchaux | Guy | Judon | Bentley | Hightower | Dugger | Jackson | Mills | Phillips | McCourty |
| 11/28 | Tennessee | Ca. Davis | Godchaux | Guy | Judon | Bentley | | Van Noy (LB) | Jackson | Mills | Dugger | McCourty |
| 12/06 | at Buffalo | Wise | Godchaux | Guy | Judon | Bentley | Hightower | Bryant | Jackson | Mills | Phillips | McCourty |
| 12/18 | at Indianapolis | Ca. Davis | Godchaux | Guy | Judon | Bentley | Hightower | Dugger | Jackson | Mills | Phillips | McCourty |
| 12/26 | Buffalo | Van Noy (LB) | Godchaux | Guy | Judon | Bentley | Hightower | Bryant | Jackson | Mills | Dugger | McCourty |
| 01/02 | Jacksonville | Van Noy (LB) | | Guy | Collins | Bentley | Hightower | Dugger | Jackson | Mills | Phillips | McCourty |
| 01/09 | at Miami | , , , | | , | | , | | | | | | , |
| | | | 202 | 21 GAME | -BY-GAN | 1E INACT | VES | | | | | |
| Date | Opponent | | | | | | | | | | | |
| 09/12 | Miami | Asiasi | Perkins | Wade | Cajuste | Taylor | Nordin | | | | | |
| 09/19 | at N.Y. Jets | Asiasi | Perkins | Wade | Brown | Stevenson | Van Noy | | | | | |
| 09/26 | New Orleans | Asiasi | Perkins | Wade | Brown | Stevenson | Uche | | | | | |
| 10/03 | Tampa Bay | Asiasi | Perkins | Wade | Brown | Stevenson | Bentley | Williams | | | | |
| 10/10 | at Houston | Asiasi | Perkins | Wade | Mason | Taylor | Mills | | | | | |
| 10/17 | Dallas | Asiasi | Perkins | Wade | Mason | Taylor | Williams | | | | | |
| 10/24 | N.Y. Jets | Asiasi | Perkins | Wade | Durant | | Hightower | | | | | |
| 10/31 | at L.A. Chargers | Asiasi | Perkins | Wade | Durant | Taylor | King | | | | | |
| 11/07 | at Carolina | Asiasi | Perkins | Wade | Durant | Taylor | Harry | 6 | | | | |
| 11/14 | Cleveland | Stidham | Perkins | Wade | Durant | Harris | Olszewski | Smith | | | | |
| 11/18 | at Atlanta | Asiasi | Perkins | Stidham | Durant | Taylor | | | | | | |
| 11/28 | Tennessee | Asiasi | Perkins | Stidham | Durant | Taylor | \\/e = - | | | | | |
| 12/06 | at Buffalo | Asiasi | Pledses | Stidham | Durant | Tavai | Wade | | | | | |
| 12/18 12/26 | at Indianapolis Buffalo | Asiasi | Bledsoe Bledsoe | Stidham Wade | Cajuste | Harris Agholor | Williams | | | | | |
| | | Asiasi | | | Stidham | Agholor | Wado | Taylor | | | | |
| 01/02 | Jacksonville | Asiasi | Harry | Stidham | Williams | Agholor | Wade | Taylor | | | | |
| 01/09 | at Miami | | | | | | | | | | | |



2021 NEW ENGLAND PATRIOTS ROSTER AS OF JANUARY 4, 2022

| | | | NUMERICAL ROSTER | t | | | | | | | |
|----|-------------------------------|----------|------------------|------------|-----------------------|----|------------------------|---------------------------------|----|---------------------------------|-----|
| # | NAME | POS | HT | WT | BORN | YR | COLLEGE | H.S. HOMETOWN | # | NAME | POS |
| 15 | Agholor, Nelson | WR | 6-0 | 198 | 5/24/1993 | 7 | Southern California | Tampa, Fla. | 1 | N'Keal Harry | WR |
| 60 | Andrews, David | С | 6-3 | 300 | 7/10/1992 | 7 | Georgia | Johns Creek, Ga. | 2 | Jalen Mills | DB |
| 86 | Asiasi, Devin | TE | 6-3 | 257 | 8/14/1997 | 2 | UCLA | Shoreview, Calif. | 4 | Jarrett Stidham | QB |
| 7 | Bailey, Jake | Р | 6-2 | 205 | 6/18/1997 | 3 | Stanford | Solana Beach, Calif. | 5 | Brian Hoyer | QB |
| 90 | Barmore, Christian | DL | 6-5 | 310 | 7/28/1999 | R | Alabama | Philadelphia, Pa. | 6 | Nick Folk | ĸ |
| 8 | Bentley, Ja'Whaun | LB | 6-2 | 255 | 8/24/1996 | 4 | Purdue | Glenarden, Md. | 7 | Jake Bailey | P |
| 29 | Bethel, Justin | DB | 6-0 | 200 | 6/17/1990 | 10 | Presbyterian | Blythewood, S.C. | 8 | Ja'Whaun Bentley | LB |
| 25 | Bolden, Brandon | RB | 5-11 | 220 | 1/26/1990 | 9 | Mississippi | Baton Rouge, La. | 9 | Matthew Judon | LB |
| 84 | Bourne, Kendrick | WR | 6-1 | 190 | 8/4/1995 | 5 | Eastern Washington | Portland, Ore. | 10 | Mac Jones | QB |
| 77 | | OL | 6-8 | 380 | | 7 | Florida | · | 15 | | WR |
| 41 | Brown, Trent Bryant, Myles | DB | 5-9 | 185 | 4/13/1993 1/2/1998 | 2 | Washington | Albany, Ga. Pasadena, Claif. | 16 | Nelson Agholor Jakobi Meyers | WR |
| 72 | | | | | | | | | 18 | | |
| | Cajuste, Yodny | OL | 6-5 | 310 | 2/21/1996 | 3 | West Virginia | Miami, Fla. | | Matthew Slater | WR |
| 49 | Cardona, Joe | LS | 6-3 | 245 | 4/16/1992 | 7 | Navy | El Cajon, Calif. | 21 | Adrian Phillips | DB |
| 58 | Collins Sr., Jamie | LB | 6-3 | 255 | 10/20/1989 | 9 | Southern Mississippi | McCall Creek, Miss. | 22 | Cody Davis | DB |
| 98 | Davis Jr., Carl | DL | 6-5 | 320 | 3/2/1992 | 7 | lowa | Detroit, Mich. | 23 | Kyle Dugger | DB |
| 22 | Davis, Cody | DB | 6-2 | 203 | 6/6/1989 | 9 | Texas Tech | Stephenville, Texas | 25 | Brandon Bolden | RB |
| 23 | Dugger, Kyle | DB | 6-2 | 220 | 3/22/1996 | 2 | Lenoir-Rhyne | Decatur, Ga. | 26 | Shaun Wade | CB |
| 70 | Durant, Yasir | OL | 6-7 | 330 | 5/21/1998 | 2 | Missouri | Philadelphia, Pa. | 27 | J.C. Jackson | DB |
| 6 | Folk, Nick | K | 6-1 | 222 | 11/5/1984 | 14 | Arizona | Sherman Oaks, Calif. | 29 | Justin Bethel | DB |
| 92 | Godchaux, Davon | DL | 6-3 | 311 | 11/11/1994 | 5 | Louisiana State | Plaquemine, La. | 32 | Devin McCourty | DB |
| 93 | Guy, Lawrence | DL | 6-4 | 315 | 3/17/1990 | 11 | Arizona State | Las Vegas, Nev. | 33 | Joejuan Williams | CB |
| 37 | Harris, Damien | RB | 5-11 | 213 | 2/11/1997 | 3 | Alabama | Richmond, Ky. | 36 | Brandon King | LB |
| 1 | Harry, N'Keal | WR | 6-4 | 225 | 12/17/1997 | 3 | Arizona State | Chandler, Ariz. | 37 | Damien Harris | RB |
| 85 | Henry, Hunter | TE | 6-5 | 250 | 12/7/1994 | 6 | Arkansas | Little Rock, Ark. | 38 | Rhamondre Stevenson | RB |
| 75 | Herron, Justin | OL | 6-5 | 305 | 11/27/1995 | 2 | Wake Forest | Potomac, Md. | 41 | Myles Bryant | DB |
| 54 | Hightower, Dont'a | LB | 6-3 | 260 | 3/12/1990 | 9 | Alabama | Lewisburg, Tenn. | 42 | J.J. Taylor | RB |
| 5 | Hoyer, Brian | QB | 6-2 | 216 | 10/13/1985 | 13 | | North Olmstead, Ohio | 47 | Jakob Johnson | FB |
| 27 | Jackson, J.C. | DB | 6-1 | 198 | 11/17/1995 | 4 | Maryland | Immokalee, Fla. | 48 | Jahlani Tavai | LB |
| 47 | Johnson, Jakob | FB | 6-3 | 255 | 12/15/1994 | 3 | Tennessee | Stuttgart, Germany | 49 | Joe Cardona | LS |
| 10 | | | 6-3 | | | R | Alabama | | 50 | | DL |
| 9 | Jones, Mac | QB LB | 6-3 | 214 261 | 9/5/1998 | 6 | | Jacksonville, Fla. | 53 | Chase Winovich | LB |
| | Judon, Matthew | | | | 8/15/1992 | | Grand Valley State | West Bloomfield, Mich. | | Kyle Van Noy | |
| 67 | Karras, Ted | OL | 6-4 | 305 | 3/15/1993 | 6 | Illinois | Indianapolis, Ind. | 54 | Dont'a Hightower | LB |
| 36 | King, Brandon | LB | 6-2 | 220 | 6/8/1993 | 7 | Auburn | Alabaster, Ala. | 55 | Josh Uche | LB |
| 69 | Mason, Shaq | OL | 6-1 | 310 | 8/28/1993 | 7 | Georgia Tech | Columbia, Tenn. | 58 | Jamie Collins Sr. | LB |
| 32 | McCourty, Devin | DB | 5-10 | 195 | 8/13/1987 | 12 | Rutgers | Nyack, N.Y. | 60 | David Andrews | С |
| 16 | Meyers, Jakobi | WR | 6-2 | 200 | 11/9/1996 | 3 | North Carolina State | Lithonia, Ga. | 67 | Ted Karras | OL |
| 2 | Mills, Jalen | DB | 6-0 | 191 | 4/6/1994 | 6 | Louisiana State | Dallas, Texas | 69 | Shaq Mason | OL |
| 80 | Olszewski, Gunner | WR | 6-0 | 190 | 11/26/1996 | 3 | Bemidji State | Alvin, Texas | 70 | Yasir Durant | OL |
| 71 | Onwenu, Mike | OL | 6-3 | 350 | 12/10/1997 | 2 | Michigan | Detroit, Mich. | 71 | Mike Onwenu | OL |
| 21 | Phillips, Adrian | DB | 5-11 | 210 | 3/28/1992 | 8 | Texas | Garland, Texas | 72 | Yodny Cajuste | OL |
| 18 | Slater, Matthew | WR | 6-0 | 205 | 9/9/1985 | 14 | UCLA | Anaheim, Calif. | 75 | Justin Herron | OL |
| 81 | Smith, Jonnu | TE | 6-3 | 248 | 8/22/1995 | 5 | Florida Internnational | Ocala, Fla. | 76 | Isaiah Wynn | OL |
| 38 | Stevenson, Rhamondre | RB | 6-0 | 230 | 2/23/1998 | R | Oklahoma | Las Vegas, Nev. | 77 | Trent Brown | OL |
| 4 | Stidham, Jarrett | QB | 6-3 | 215 | 8/8/1996 | 3 | Auburn | Stephenville, Texas | 80 | Gunner Olszewski | WR |
| 48 | Tavai, Jahlani | LB | 6-2 | 246 | 9/28/1996 | 3 | Hawaii | Inglewood, Calif. | 81 | Jonnu Smith | TE |
| 42 | Taylor, J.J. | RB | 5-6 | 185 | 1/4/1998 | 2 | Arizona | Corona, Calif. | 84 | Kendrick Bourne | WR |
| 55 | | LB | 6-3 | 245 | | 2 | | | 85 | | TE |
| 53 | Uche, Josh | | | | 9/18/1998 | 8 | Michigan | Miami, Fla. | | Hunter Henry | |
| | Van Noy, Kyle | LB | 6-3 | 250 | 3/26/1991 | _ | Brigham Young | Reno, Nev. | 86 | Devin Asiasi | TE |
| 26 | Wade, Shaun | СВ | 6-1 | 191 | 9/16/1998 | R | Ohio State | Jacksonville, Fla. | 90 | Christian Barmore | DL |
| 33 | Williams, Joejuan | СВ | 6-3 | 212 | 12/6/1997 | 3 | Vanderbilt | Nashville, Tenn. | 91 | Deatrich Wise Jr. | DL |
| 50 | Winovich, Chase | DL | 6-3 | 250 | 4/19/1995 | 3 | Michigan | Jefferson Hills, Pa. | 92 | Davon Godchaux | DL |
| 91 | Wise Jr., Deatrich | DL | 6-5 | 275 | 7/26/1994 | 5 | Arkansas | Carrollton, Texas | 93 | Lawrence Guy | DL |
| 76 | Wynn, Isaiah | OL | 6-2 | 310 | 12/9/1995 | 4 | Georgia | St. Petersburg, Fla. | 98 | Carl Davis Jr. | DL |
| | | | | | | | | | | | |

PRACTICE SQUAD H.S. HOMETOWN Kansas City, Mo. NAME Bausby, De'Vante YR COLLEGE Pittsburg State Davis, Sean Ekuale, Daniel 202 305 Washington, D.C. Pago Pago, Amer. Some DB DL OL TE DL WR K RB DB 6-1 6-3 6-2 6-6 6-4 6-2 6-1 6-0 5-9 6-4 10/23/1993 Maryland 1/13/1994 Washington State Ferentz, James LaCosse, Matt 300 255 265 180 196 230 190 6/5/1989 lowa Illinois Iowa City, Iowa 83 97 9/21/1992 Naperville, III. Murray, Bill 7/3/1997 William & Marv Morristown, N.J. Nixon, Tre 1/26/1998 Central Florida Viera, Fla. 3 34 39 Nordin, Quinn 8/16/1998 Michigan Rockford, Mich. Ozigbo, Devine 10/2/1996 Nebraska Sachse, Texas Ross, D'Angelo Sherman, Will La Puente. Calif. 10/29/1996 New Mexico 5/27/1999 Allen, Texas Southeast Missouri St. Memphis, Tenn

1/10/1997

| # | NAME | POS |
|----|--------------------|-----|
| 3 | Quinn Nordin | K |
| 13 | De'Vante Bausby | DB |
| 17 | Kristian Wilkerson | WR |
| 30 | Sean Davis | DB |
| 34 | Devine Ozigbo | RB |
| 39 | D'Angelo Ross | DB |
| 65 | James Ferentz | OL |
| 68 | Will Sherman | OL |
| 83 | Matt LaCosse | TE |
| 87 | Tre Nixon | WR |
| 95 | Daniel Ekuale | DL |
| 97 | Rill Murray | DI |

| RESE | RESERVE/INJURED | | | | | | | | | | | | | |
|------|--------------------|-----|------|-----|------------|----|---------------|----------------------|--|--|--|--|--|--|
| # | NAME | POS | HT | WT | BORN | YR | COLLEGE | H.S. HOMETOWN | | | | | | |
| 94 | Anderson, Henry | DL | 6-6 | 301 | 8/3/1991 | 7 | Stanford | Atlanta, Ga. | | | | | | |
| 24 | Bledsoe, Joshuah | S | 5-11 | 201 | 12/30/1998 | R | Missouri | Houston, Texas | | | | | | |
| 88 | Fumagalli, Troy | TE | 6-6 | 248 | 2/17/1995 | 4 | Wisconsin | Aurora, III. | | | | | | |
| 59 | Jennings, Anfernee | LB | 6-3 | 259 | 5/1/1997 | 2 | Alabama | Dadeville, Ala. | | | | | | |
| 31 | Jones, Jonathan | DB | 5-10 | 190 | 9/20/1993 | 6 | Auburn | Carrollton, Ga. | | | | | | |
| 44 | Keene, Dalton | TE | 6-4 | 251 | 4/14/1999 | 2 | Virginia Tech | Littleton, Colo. | | | | | | |
| 52 | Langi, Harvey | LB | 6-2 | 250 | 9/24/1992 | 4 | Brigham Young | South Jordan, Utah | | | | | | |
| 46 | McMillan, Raekwon | LB | 6-2 | 242 | 11/17/1995 | 5 | Ohio State | Hinseville, Ga. | | | | | | |
| 51 | Perkins, Ronnie | LB | 6-3 | 253 | 9/29/1999 | R | Oklahoma | St. Louis Mo. | | | | | | |
| 28 | White, James | RB | 5-10 | 205 | 2/3/1992 | 8 | Wisconsin | Ft. Lauderdale, Fla. | | | | | | |

| RESE | RVE/INJURED | RESERVE/INJURED | | | | | | | | | |
|------|-------------------|-----------------|--|--|--|--|--|--|--|--|--|
| # | NAME | POS | | | | | | | | | |
| 24 | Joshuah Bledsoe | S | | | | | | | | | |
| 28 | James White | RB | | | | | | | | | |
| 31 | Jonathan Jones | DB | | | | | | | | | |
| 44 | Dalton Keene | TE | | | | | | | | | |
| 46 | Raekwon McMillan | LB | | | | | | | | | |
| 51 | Ronnie Perkins | LB | | | | | | | | | |
| 52 | Harvey Langi | LB | | | | | | | | | |
| 59 | Anfernee Jennings | LB | | | | | | | | | |
| 88 | Troy Fumagalli | TE | | | | | | | | | |
| 94 | Henry Anderson | DL | | | | | | | | | |

| PR | PRACTICE SQUAD RESERVE/INJURED | | | | | | | | | | | |
|----|--------------------------------|-------|-----|-----|-----------|------------|------------------|--|--|--|--|--|
| | # NAME | POS | HT | WT | BORN | YR COLLEGE | H.S. HOMETOWN | | | | | |
| 64 | 4 Redmond, Ale | ex OL | 6-5 | 320 | 1/18/1995 | 5 UCLA | Cerritos, Calif. | | | | | |

| PRAC | TICE SQUAD RESERVE/ | INJURED |
|------|---------------------|---------|
| # | NAME | POS |
| 64 | Alex Redmond | OL |

| RESE | RESERVE/PUP LIST | | | | | | | | | | | | |
|------|------------------|-----|-----|-----|------------|----|----------|---------------|--|--|--|--|--|
| # | NAME | POS | HT | WT | BORN | YR | COLLEGE | H.S. HOMETOWN | | | | | |
| 99 | Cowart, Byron | DL | 6-3 | 300 | 5/20/1996 | 3 | Maryland | Tampa, Fla. | | | | | |
| 59 | Hall, Terez | LB | 6-2 | 235 | 11/18/1996 | 2 | Missouri | Lithonia, Ga. | | | | | |

| 99 | Byron Cowart | DL |
|------|---------------|-------------|
| | | |
| RESE | RVE/NON-FOOTI | BALL INJURY |
| -## | NAME | BOS |

RESERVE/NON-FOOTBALL INJURY

Wilkerson, Kristian

| # | NAME | POS | HT | WT | BORN | YR COLLEGE | H.S. HOMETOWN | # | NAME |
|----|------------------|-----|-----|-----|-----------|------------|--------------------|----|-----------------|
| 45 | McGrone, Cameron | LB | 6-1 | 236 | 6/22/2000 | R Michigan | Indianapolis, Ind. | 45 | Cameron McGrone |
| | | | | | | | | | |

HEAD COACH: BILL BELICHICK

ASSISTANTS: Cam Achord, Special Teams Coordinator; Brian Belichick, Safeties; Steve Belichick, Outside Linebackers; Carmen Bricillo, Offensive Line; Troy Brown, Wide Receivers/Kick Returners; Moses Cabrera, Head Strength and Conditioning; Nick Caley, Tight Ends/Fullbacks; DeMarcus Covington, Defensive Line; Ross Douglas, NFL Coaching Fellowship/Defense; Ivan Fears, Running Backs; Bo Hardegree, Quality Control/Quarterbacks; Joe Houston, Special Teams Assistant; Tyler Hughes, Offensive Assistant; Mick Lombardi, Wide Receivers; Deron Mayo, Strength and Conditioning Assistant; Jerod Mayo, Inside Linebackers; Josh McDaniels, Offensive Coordinator/Quarterbacks; Mike Pellegrino, Cornerbacks; Cole Popovich, Offensive Line; Evan Rothstein, Research and Analysis/Coaching; Vinnie Sunseri, Running Backs; Billy Yates, Assistant Offensive Line; Matt Patricia, Senior Football Advisor.

LB



2021 NUMERICAL ROSTER

| January 4, 2022 | | | | | | | | | | | | |
|-----------------|--------------------------------|-----|------------|------------|----------|--------|---|------------------|--|--|--|--|
| # | NAME | POS | HT | WT | AGE | YR | COLLEGE | HOW ACQ. | | | | |
| 1 | N'Keal Harry | WR | 6-4 | 225 | 24 | 3 | Arizona State | D1-19 | | | | |
| 2 | Jalen Mills | DB | 6-0 | 191 | 27 | 6 | Louisiana State | UFA (PHI)-21 | | | | |
| 4 | Jarrett Stidham | QB | 6-3 | 215 | 25 | 3 | Auburn | D4b-19 | | | | |
| 5 | Brian Hoyer | QB | 6-2 | 216 | 36 | 13 | Michigan State | FA-21 | | | | |
| 6 | Nick Folk | K | 6-1 | 222 | 37 | 14 | Arizona | FA-20 | | | | |
| 7 | Jake Bailey | P | 6-2 | 205 | 24 | 3 | Stanford | D5b-19 | | | | |
| 8 | Ja'Whaun Bentley | LB | 6-2 | 255 | 25 | 4 | Purdue | D5-18 | | | | |
| 9 | Matthew Judon | LB | 6-3 | 261 | 29 | 6 | Grand Valley State | UFA (BAL)-21 | | | | |
| 10 | Mac Jones | QB | 6-3 | 214 | 23 | R | Alabama | D1-21 | | | | |
| 15 | Nelson Agholor | WR | 6-0 | 198 | 28 | 7 | Southern California | UFA (LV)-21 | | | | |
| 16 | Jakobi Meyers | WR | 6-2 | 200 | 25 | 3 | North Carolina State | FA-19 | | | | |
| 18 | Matthew Slater | WR | 6-0 | 205 | 36 | 14 | UCLA | D5-08 | | | | |
| 21 | Adrian Phillips | DB | 5-11 | 210 | 29 | 8 | Texas | UFA (LAC)-20 | | | | |
| 22 | Cody Davis | DB | 6-2 | 203 | 32 | 9 | Texas Tech | UFA (JAX)-20 | | | | |
| 23 | Kyle Dugger | DB | 6-2 | 220 | 25 | 2 | Lenoir-Rhyne | D2a-20 | | | | |
| 25 | Brandon Bolden | RB | 5-11 | 220 | 31 | 9 | Mississippi | UFA (MIA)-19 | | | | |
| 26 | Shaun Wade | СВ | 6-1 | 191 | 23 | Ř | Ohio State | TR (BAL)-21 | | | | |
| 27 | J.C. Jackson | DB | 6-1 | 198 | 26 | 4 | Maryland | FA-18 | | | | |
| 29 | Justin Bethel | DB | 6-0 | 200 | 31 | 10 | Presbyterian | FA-19 | | | | |
| 32 | Devin McCourty | DB | 5-10 | 195 | 34 | 12 | Rutgers | D1-10 | | | | |
| 33 | Joejuan Williams | СВ | 6-3 | 212 | 24 | 3 | Vanderbilt | D2-19 | | | | |
| 36 | Brandon King | LB | 6-2 | 220 | 28 | 7 | Auburn | FA-15 | | | | |
| 37 | Damien Harris | RB | 5-11 | 213 | 24 | 3 | Alabama | D3b-19 | | | | |
| 38 | Rhamondre Stevenson | RB | 6-0 | 230 | 23 | R | Oklahoma | D4-21 | | | | |
| 41 | Myles Bryant | DB | 5-9 | 185 | 24 | 2 | Washington | FA-20 | | | | |
| 42 | J.J. Taylor | RB | 5-6 | 185 | 23 | 2 | Arizona | FA-20 | | | | |
| 47 | Jakob Johnson | FB | 6-3 | 255 | 27 | 3 | Tennessee | FA-19 | | | | |
| 48 | Jahlani Tavai | LB | 6-2 | 246 | 25 | 3 | Hawaii | FA-21 | | | | |
| 49 | Joe Cardona | LS | 6-3 | 245 | 29 | 7 | Navv | D5-15 | | | | |
| 50 | Chase Winovich | DL | 6-3 | 250 | 26 | 3 | Michigan | D3a-19 | | | | |
| 53 | Kyle Van Noy | LB | 6-3 | 250 | 30 | 8 | Brigham Young | FA-21 | | | | |
| 54 | Dont'a Hightower | LB | 6-3 | 260 | 31 | 9 | Alabama | D1b-12 | | | | |
| 55 | Josh Uche | LB | 6-3 | 245 | 23 | 2 | Alabama Michigan | D16-12 D26-20 | | | | |
| 55 58 | Josn Ucne Jamie Collins Sr. | LB | 6-3 6-3 | 245 255 | 23 32 | 9 | Micnigan Southern Mississippi | D2D-2U FA-21 | | | | |
| | | | | | 32 29 | 9 7 | • | | | | | |
| 60 | David Andrews | C | 6-3 | 300 | | - | Georgia | FA-15 | | | | |
| 67 | Ted Karras | OL | 6-4 | 305 | 28 | 6 | Illinois | UFA (MIA)-21 | | | | |
| 69 | Shaq Mason | OL | 6-1 | 310 | 28 | 7 | Georgia Tech | D4c-15 | | | | |
| 70 | Yasir Durant | OL | 6-7 | 330 | 23 | 2 | Missouri | TR (KC)-21 | | | | |
| 71 | Mike Onwenu | OL | 6-3 | 350 | 24 | 2 | Michigan | D6a-20 | | | | |
| 72 | Yodny Cajuste | OL | 6-5 | 310 | 25 | 3 | West Virginia | D3c-19 | | | | |
| 75 | Justin Herron | OL | 6-5 | 305 | 26 | 2 | Wake Forest | D6b-20 | | | | |
| 76 | Isaiah Wynn | OL | 6-2 | 310 | 26 | 4 | Georgia | D1a-18 | | | | |
| 77 | Trent Brown | OL | 6-8 | 380 | 28 | 7 | Florida | TR (LV)-21 | | | | |
| 80 | Gunner Olszewski | WR | 6-0 | 190 | 25 | 3 | Bemidji State | FA-19 | | | | |
| 81 | Jonnu Smith | TE | 6-3 | 248 | 26 | 5 | Florida International | UFA (TEN)-21 | | | | |
| 84 | Kendrick Bourne | WR | 6-1 | 190 | 26 | 5 | Eastern Washington | UFA (SF)-21 | | | | |
| 85 | Hunter Henry | TE | 6-5 | 250 | 27 | 6 | Arkansas | UFA (LAC)-21 | | | | |
| 86 | Devin Asiasi | TE | 6-3 | 257 | 24 | 2 | UCLA | D3b-20 | | | | |
| 90 | Christian Barmore | DL | 6-5 | 310 | 22 | R | Alabama | D2-21 | | | | |
| 91 | Deatrich Wise Jr. | DL | 6-5 | 275 | 27 | 5 | Arkansas | D4-17 | | | | |
| 92 | Davon Godchaux | DL | 6-3 | 311 | 27 | 5 | Louisiana State | UFA (MIA)-21 | | | | |
| 93 | Lawrence Guy | DL | 6-4 | 315 | 31 | 11 | Arizona State | UFA (BAL)-17 | | | | |
| 98 | Carl Davis Jr. | DL | 6-5 | 320 | 29 | 7 | Iowa | FA-20 | | | | |

PRACTICE SQUAD

| | # | NAME | POS | HT | WT | AGE | YR | COLLEGE | HOW ACQ. |
|---|----|--------------------|-----|-----|-----|-----|----|--------------------------|----------|
| ſ | 3 | Quinn Nordin | K | 6-1 | 196 | 22 | R | Michigan | FA-21 |
| ı | 13 | De'Vante Bausby | DB | 6-2 | 190 | 28 | 5 | Pittsburg State | FA-21 |
| ı | 17 | Kristian Wilkerson | WR | 6-1 | 201 | 24 | 1 | Southeast Missouri State | FA-20 |
| ı | 30 | Sean Davis | DB | 6-1 | 202 | 28 | 6 | Maryland | FA-21 |
| ı | 34 | Devine Ozigbo | RB | 6-0 | 230 | 25 | 3 | Nebraska | FA-21 |
| ı | 39 | D'Angelo Ross | DB | 5-9 | 190 | 25 | 2 | New Mexico | FA-19 |
| ı | 65 | James Ferentz | OL | 6-2 | 300 | 32 | 6 | Iowa | FA-17 |
| ı | 68 | Will Sherman | OL | 6-4 | 310 | 22 | R | Colorado | D6b-21 |
| ı | 83 | Matt LaCosse | TE | 6-6 | 255 | 29 | 5 | Illinois | FA-19 |
| ı | 87 | Tre Nixon | WR | 6-2 | 180 | 23 | R | Central Florida | D7-21 |
| ı | 95 | Daniel Ekuale | DL | 6-3 | 305 | 27 | 3 | Washington State | FA-21 |
| ı | 97 | Bill Murray | DL | 6-4 | 265 | 24 | 1 | William & Marv | FA-20 |

RESERVE/INJURED

| # | NAME | POS | HT | WT | AGE | YR | COLLEGE | DATE |
|----|-------------------|-----|------|-----|-----|----|---------------|--------------|
| 24 | Joshuah Bledsoe | S | 5-11 | 201 | 23 | R | Missouri | (12/30/2021) |
| 28 | James White | RB | 5-10 | 205 | 29 | 8 | Wisconsin | (10/1/2021) |
| 31 | Jonathan Jones | DB | 5-10 | 190 | 28 | 6 | Auburn | (10/23/2021) |
| 44 | Dalton Keene | TE | 6-4 | 251 | 22 | 2 | Virginia Tech | (8/7/2021) |
| 46 | Raekwon McMillan | LB | 6-2 | 242 | 26 | 5 | Ohio State | (8/7/2021) |
| 51 | Ronnie Perkins | LB | 6-3 | 253 | 22 | R | Oklahoma | (12/16/2021) |
| 52 | Harvey Langi | LB | 6-2 | 250 | 29 | 4 | Brigham Young | (10/26/2021 |
| 59 | Anfernee Jennings | LB | 6-3 | 259 | 24 | 2 | Alabama | (8/31/2021) |
| 88 | Troy Fumagalli | TE | 6-6 | 248 | 26 | 4 | Wisconsin | (8/18/2021) |
| 94 | Henry Anderson | DL | 6-6 | 301 | 30 | 7 | Stanford | (10/6/2021) |

PRACTICE SQUAD RESERVE/INJURED

| # | NAME | POS | HI | WI | AGE | YK | COLLEGE | DATE |
|----|--------------|-----|-----|-----|-----|----|---------|--------------|
| 64 | Alex Redmond | OL | 6-5 | 320 | 26 | 5 | UCLA | (12/14/2021) |
| | | | | | | | | |

RESERVE/PUP LIST

| # | NAME | POS | HT | WT | AGE | YR | COLLEGE | HOW ACQ. |
|----|--------------|-----|-----|-----|-----|----|----------|----------|
| 59 | Terez Hall | LB | 6-2 | 235 | 25 | 2 | Missouri | FA-19 |
| 99 | Byron Cowart | DL | 6-3 | 300 | 25 | 3 | Maryland | D5a-19 |

RESERVE/NON FOOTBALL INJURY

| # | NAME | POS | HT | WT | AGE | YR | COLLEGE | HOW ACQ. |
|----|-----------------|-----|-----|-----|-----|----|----------|----------|
| 45 | Cameron McGrone | LB | 6-1 | 236 | 21 | R | Michigan | D5-21 |



2021 Positional Roster

| | 73 | | | • | | | _ | |
|-------|----------------------|------|------|-----|--------------|--------------|-----------------------|------------------------|
| | • | | | | January 4, 2 | 022 | | |
| | | | | | DEFENSE (2 | | | |
| # | NAME | POS | HT | WT | BORN | YR | COLLEGE | H.S. HOMETOWN |
| PEFEN | ISIVE LINE (6) | | | | | | | |
| 90 | Barmore, Christian | DL | 6-5 | 310 | 7/28/1999 | R | Alabama | Philadelphia, Pa. |
| 98 | Davis Jr., Carl | DL | 6-5 | 320 | 3/2/1992 | 7 | Iowa | Detroit, Mich. |
| 92 | Godchaux, Davon | DL | 6-3 | 311 | 11/11/1994 | 5 | Louisiana State | Plaquemine, La. |
| 93 | Guy, Lawrence | DL | 6-4 | 315 | 3/17/1990 | 11 | Arizona State | Las Vegas, Nev. |
| 50 | Winovich, Chase | DL | 6-3 | 250 | 4/19/1995 | 3 | Michigan | Jefferson Hills, Pa. |
| 91 | Wise Jr., Deatrich | DL | 6-5 | 275 | 7/26/1994 | 5 | Arkansas | Carrollton, Texas |
| | ACKER (8) | DL | 0 3 | 2,3 | 7/20/1331 | 3 | Aikaiisas | curroncorr, rexus |
| 8 | Bentley, Ja'Whaun | LB | 6-2 | 255 | 0/24/1006 | 4 | Purdue | Glenarden, Md. |
| | Collins Sr., Jamie | | | | 8/24/1996 | 9 | | |
| 58 | , | LB | 6-3 | 255 | 10/20/1999 | | Southern Mississippi | McCall Creek, Miss. |
| 54 | Hightower, Dont'a | LB | 6-3 | 260 | 3/12/1990 | 9 | Alabama | Lewisburg, Tenn. |
| 9 | Judon, Matthew | LB | 6-3 | 261 | 8/15/1992 | 6 | Grand Valley State | West Bloomfield, Mich. |
| 36 | King, Brandon | LB | 6-2 | 220 | 6/8/1993 | 7 | Auburn | Alabaster, Ala. |
| 48 | Tavai, Jahlani | LB | 6-2 | 246 | 9/28/1996 | 3 | Hawaii | Inglewood, Calif. |
| 55 | Uche, Josh | LB | 6-3 | 245 | 9/18/1998 | 2 | Michigan | Miami, Fla. |
| 53 | Van Noy, Kyle | LB | 6-3 | 250 | 3/26/1991 | 8 | Brigham Young | Reno, Nev. |
| EFEN | ISIVE BACK (10) | | | | | | | |
| 29 | Bethel, Justin | DB | 6-0 | 200 | 6/17/1990 | 10 | Presbyterian | Blythewood, S.C. |
| 41 | Bryant, Myles | DB | 5-9 | 185 | 1/2/1998 | 2 | Washington | Pasadena, Calif |
| 22 | Davis, Cody | DB | 6-2 | 203 | 6/6/1989 | 9 | Texas Tech | Stephenville, Texas |
| | | | | | | | | |
| 23 | Dugger, Kyle | DB | 6-2 | 220 | 3/22/1996 | 2 | Lenoir-Rhyne | Decatur, Ga. |
| 27 | Jackson, J.C. | DB | 6-1 | 198 | 11/17/1995 | 4 | Maryland | Immokalee, Fla. |
| 32 | McCourty, Devin | DB | 5-10 | 195 | 8/13/1987 | 12 | Rutgers | Nyack, N.Y. |
| 2 | Mills, Jalen | DB | 6-0 | 191 | 4/6/1994 | 6 | Louisiana State | Dallas, Texas |
| 21 | Phillips, Adrian | DB | 5-11 | 210 | 3/28/1992 | 8 | Texas | Garland, Texas |
| 26 | Wade, Shaun | CB | 6-1 | 191 | 9/16/1998 | R | Ohio State | Jacksonville, Fla. |
| 33 | Williams, Joejuan | CB | 6-3 | 212 | 12/6/1997 | 3 | Vanderbilt | Nashville, Tenn. |
| | | | | | OFFENSE (2 | | | · |
| # | NAME | POS | нт | WT | BORN | YR | COLLEGE | H.S. HOMETOWN |
| | ISIVE LINE (9) | | | | JORN | | 30SI- | |
| 60 | | С | 6-3 | 300 | 7/10/1002 | 7 | Georgia | Johns Creek Co |
| | Andrews, David | | | | 7/10/1992 | 7 | Georgia Florida | Johns Creek, Ga. |
| 77 | Brown, Trent | OL | 6-8 | 380 | 4/13/1993 | | | Albany, Ga. |
| 72 | Cajuste, Yodny | OL | 6-5 | 310 | 2/21/1996 | 3 | West Virginia | Miami, Fla. |
| 70 | Durant, Yasir | OL | 6-7 | 330 | 5/21/1998 | 2 | Missouri | Philadelphia, Pa. |
| 75 | Herron, Justin | OL | 6-5 | 305 | 11/27/1995 | 2 | Wake Forest | Potomac, Md. |
| 67 | Karras, Ted | OL | 6-4 | 305 | 3/15/1993 | 6 | Illinois | Indianapolis, Ind. |
| 69 | Mason, Shaq | OL | 6-1 | 310 | 8/28/1993 | 7 | Georgia Tech | Columbia, Tenn. |
| 71 | Onwenu, Mike | OL | 6-3 | 350 | 12/10/1997 | 2 | Michigan | Detroit, Mich. |
| 76 | Wynn, Isaiah | OL | 6-2 | 310 | 12/9/1995 | 4 | Georgia | St. Petersburg, Fla. |
| | TERBACK (3) | | | 520 | , ,, ,,,,, | | 5 | |
| 5 | Hoyer, Brian | QB | 6-2 | 216 | 10/13/1985 | 13 | Michigan State | North Olmsted, Ohio |
| | | - | | | | | - | |
| 10 | Jones, Mac | QB | 6-3 | 214 | 9/5/1998 | R | Alabama | Jackconville, Fla. |
| 4 | Stidham, Jarrett | QB | 6-3 | 215 | 8/8/1996 | 3 | Auburn | Stephenville, Texas |
| | RECEIVER (6) | | | | | | | |
| 15 | Agholor, Nelson | WR | 6-0 | 198 | 5/24/1993 | 7 | Southern California | Tampa, Fla. |
| 84 | Bourne, Kendrick | WR | 6-1 | 190 | 8/4/1995 | 5 | Eastern Washington | Portland, Ore. |
| 1 | Harry, N'Keal | WR | 6-4 | 225 | 12/17/1997 | 3 | Arizona State | Chandler, Ariz. |
| 16 | Meyers, Jakobi | WR | 6-2 | 200 | 11/9/1996 | 3 | North Carolina State | Lithonia, Ga. |
| 80 | Olszewski, Gunner | WR | 6-0 | 190 | 11/26/1996 | 3 | Bemidji State | Alvin, Texas |
| 18 | Slater, Matthew | WR | 6-0 | 205 | 9/9/1985 | 14 | UCLA | Anaheim, Calif. |
| | ING BACK (5) | •••• | 0.0 | 200 | 3/3/1303 | | 0021 | raiditeitti, editti |
| | Bolden, Brandon | RB | 5-11 | 220 | 1/26/1000 | 9 | Micciccinni | Paten Pougo I a |
| 25 | , | | | | 1/26/1990 | | Mississippi | Baton Rouge, La. |
| 37 | Harris, Damien | RB | 5-11 | 213 | 2/11/1997 | 3 | Alabama | Richmond, Ky. |
| 47 | Johnson, Jakob | FB | 6-3 | 255 | 12/15/1994 | 3 | Tennessee | Stuttgart, Germany |
| 38 | Stevenson, Rhamondre | RB | 6-0 | 230 | 2/23/1998 | R | Oklahoma | Las Vegas, Nev. |
| 42 | Taylor, J.J. | RB | 5-6 | 185 | 1/4/1998 | 2 | Airozna | Corono, Calif. |
| IGHT | END (3) | | | | | | | |
| 86 | Asiasi, Devin | TE | 6-3 | 257 | 8/14/1997 | 2 | UCLA | Shoreview, Calif. |
| 85 | Henry, Hunter | TE | 6-5 | 250 | 12/7/1994 | 6 | Arkansas | Little Rock, Ark. |
| 81 | Smith, Jonnu | TE | 6-3 | 248 | 8/22/1995 | 5 | Florida International | Ocala, Fla. |
| Ė | | | | | SPECIALISTS | | | |
| # | NAME | POS | HT | WT | BORN | YR | COLLEGE | H.S. HOMETOWN |
| | ALISTS (3) | | | | JORN | | 303h | |
| | | n | 6.2 | 205 | 6/10/1007 | 2 | Ctanford | Colona Boach Calif |
| 7 | Bailey, Jake | P | 6-2 | 205 | 6/18/1997 | 3 | Stanford | Solana Beach, Calif. |
| 49 | Cardona, Joe | LS | 6-3 | 245 | 4/16/1992 | 7 | Navy | El Cajon, Calif. |
| 6 | Folk, Nick | K | 6-1 | 222 | 11/5/1984 | 14 | Arizona | Sherman Oaks, Calif. |
| | | | | R | ESERVE/INJUR | ED (10 | | |
| # | NAME | POS | HT | WT | BORN | YR | COLLEGE | H.S. HOMETOWN |
| | VE/INJURED (10) | | | | | | | |
| 94 | Anderson, Henry | DL | 6-6 | 301 | 8/3/1991 | 7 | Stanford | Atlanta, Ga. |
| 24 | Bledsoe, Joshuah | S | 5-11 | 201 | 12/30/1998 | R | Missouri | Houston, Texas |
| | Fumagalli, Troy | | | | | | | |
| 88 | | TE | 6-6 | 248 | 2/17/1995 | 4 | Wisconsin | Aurora, Ill. |
| 59 | Jennings, Anfernee | LB | 6-3 | 259 | 5/1/1997 | 2 | Alabama | Dadeville, Ala. |
| 31 | Jones, Jonathan | DB | 5-10 | 190 | 9/20/1993 | 6 | Auburn | Carrollton, Ga. |
| 44 | Keene, Dalton | TE | 6-4 | 251 | 4/14/1999 | 2 | Virginia Tech | Littleton, Colo. |
| 52 | Langi, Harvey | LB | 6-2 | 250 | 9/24/1992 | 4 | Brigham Young | South Jordan, Utah |
| 46 | McMillan, Raekwon | LB | 6-2 | 242 | 11/17/1995 | 5 | Ohio State | Hinsevilla, Ga. |
| 51 | Perkins, Ronnie | LB | 6-3 | 253 | 9/29/1999 | R | Oklahoma | St. Louis, Mo. |
| | | | | | | | | |
| 28 | White, James | RB | 5-10 | 205 | 2/3/1992 | 8 TGT (2) | Wisconsin | Ft. Lauderdale, Fla. |
| , | | | | | ESERVE/PUP L | | | |
| # | NAME | POS | НТ | WT | BORN | YR | COLLEGE | H.S. HOMETOWN |
| RESER | VE/PUP LIST (2) | | | | | | | |
| 99 | Cowart, Byron | DL | 6-3 | 300 | 5/20/1996 | 3 | Maryland | Tampa, Fla. |
| 59 | Hall, Terez | LB | 6-2 | 235 | 11/18/1996 | 2 | Missouri | Lithonia, Ga. |
| | | | | | /NON-FOOTBA | | | |
| # | NAME | POS | нт | WT | BORN | YR | COLLEGE | H.S. HOMETOWN |
| | VE/NFI (1) | | | | | | | |
| 45 | McGrone, Cameron | LB | 6-1 | 236 | 6/22/2000 | R | Michigan | Indianapolis, Ind. |
| (J | . rearranc, cameron | LU | 0-1 | 230 | 0/22/2000 | ı\ | Michigan | inalanapolis, ina. |



How The Patriots Were Built

| UPDATED | : January 4, 2022 | | WATUEDC (O) / | DOOME AND FIRST VEAD |
|---------------------|---|--|--|--|
| <u>YEAR</u> 2008 | DRAFTEES (23) Matthew Slater (5) | VETERAN FREE AGENTS (19) | WAIVERS (0) / TRADES (3) | ROOKIE AND FIRST-YEAR FREE AGENTS (8) |
| 2010 | Devin McCourty (1) | | | |
| 2012 | Dont'a Hightower (1b) | | | |
| 2015 | Shaq Mason (4c) Joe Cardona (5) | | | David Andrews (fa) Brandon King (fa) |
| 2017 | Deatrich Wise Jr. (4) | Lawrence Guy (7) (GB) | | |
| 2018 | Isaiah Wynn (1a) Ja'Whaun Bentley (5) | | | J.C. Jackson (fa) |
| 2019 | N'Keal Harry (1) Joejuan Williams (2) Chase Winovich (3a) Damien Harris (3b) Yodny Cajuste (3c) Jarrett Stidham (4b) Jake Bailey (5b) | Justin Bethel (6) (ARI) Brandon Bolden (fa) (NE) | | Jakob Johnson (fa) Jakobi Meyers (fa) Gunner Olszewski (fa) |
| 2020 | Kyle Dugger (2a) Josh Uche (2b) Devin Asiasi (3b) Mike Onwenu (6a) Justin Herron (6b) | Carl Davis Jr. (3) (BAL) Cody Davis (fa) (STL) Nick Folk (6) (DAL) Brian Hoyer (fa) (NE) Adrian Phillips (fa) (SD) | | Myles Bryant (fa) J.J. Taylor (fa) |
| 2021 | Mac Jones (1) Christian Barmore (2) Rhamondre Stevenson (4) | Nelson Agholor (1) (PHI) Kendrick Bourne (fa) (SF) Jamie Collins Sr. (2) (NE) Davon Godchaux (5) (MIA) Hunter Henry (2) (LAC) Matthew Judon (5) (BAL) Ted Karras (6) (NE) Jalen Mills (7) (PHI) Jahlani Tavai (2) (DET) Jonnu Smith (3) (TEN) Kyle Van Noy (2) (DET) | Trent Brown (7) (tr-LV) Yasir Durant (fa) (tr-KC) Shaun Wade (5) (tr-BAL) | |
| (#) – indica | im in parenthesis is the playe ates round drafted ates non-drafted free agents | - | RESERVE/PUP LIST Byron Cowart (5a) Terez Hall (fa) RESERVE/NFI LIST Cameron McGrone (5) | RESERVE/INJURED Henry Anderson (3) (IND) Joshua Bledsoe (6a) Troy Fumagalli (5) (DEN) Anfernee Jennings (3a) Jonathan Jones (fa) Dalton Keene (3c) Harvey Langi (fa) (NE) Raekwon McMillan (2) (MIA) Ronnie Perkins (3) James White (4b) |



Unofficial depth chart compiled by Patriots Media Relations

| n | | - | N | ra | |
|---|--|---|-----|------------|--|
| • | | | IV. | ► 1 | |

WR: 15 Nelson Agholor
80 Gunner Olszewski
18 Matthew Slater
LT: 76 Isaiah Wynn
75 Justin Herron
72 Yodny Cajuste

LG: 67 Ted Karras 71 Mike OnwenuC: 60 David Andrews 67 Ted Karras

RG: 69 Shaq Mason 67 Ted Karras

71 Mike Onwenu 70 Yasir Durant RT: 77 Trent Brown TE: 85 Hunter Henry OR 81 Jonnu Smith 86 Devin Asiasi WR: 16 Jakobi Meyers 84 Kendrick Bourne 1 N'Keal Harry QB: 10 Mac Jones 5 Brian Hoyer 4 Jarrett Stidham 37 Damien Harris 25 Brandon Bolden 42 J.J. Taylor

RB: 47 Jakob Johnson (FB) 38 Rhamondre Stevenson

DEFENSE

Particle Wise Jr.
Particle Wise Jr.
Particle Wise Jr.
Particle Wise Jr.
Particle Winovich
Particle Win

LB: 54 Dont'a Hightower 55 Josh Uche 48 Jahlani TavaiLB: 8 Ja'Whaun Bentley 53 Kyle Van Noy 36 Brandon King

DB: 23 Kyle Dugger 33 Joejuan Williams

LCB: 27 J.C. Jackson 41 Myles Bryant <u>26 Shaun Wade</u>

RCB: 2 Jalen Mills 33 Joejuan Williams

S: 21 Adrian Phillips 23 Kyle Dugger

S: 32 Devin McCourty 29 Justin Bethel 22 Cody Davis

SPECIAL TEAMS

K: 6 Nick FolkP: 7 Jake Bailey6 Nick Folk

H: 7 Jake Bailey 80 Gunner Olszewski

PR: 80 Gunner Olszewski 42 J.J. Taylor 16 Jakobi Meyers
KR: 80 Gunner Olszewski 25 Brandon Bolden 42 J.J. Taylor

LS: 49 Joe Cardona

PRONUNICATION GUIDE

Nelson Agholor AGG-uh-lore Devin Asiasi AH-see AH-see ia-WHAN Ja'Whaun Bentley Yodny Cajuste YAHD-nee kuh-JUST Joe Cardona car-DOAN-a Yasir Durant YAH-seer Davon Godchaux duh-VAHN GOD-chaw dav-MEE-en Damien Harris N'Keal Harry nuh-KEEL Justin Herron her-RON don-TAY Dont'a Hightower YAH-kob Jakob Johnson Matthew Judon JOO-don

Ted Karras CARE-us
Jalen Mills JAY-lin
Gunner Olszewski O-sheh-ski
Mike Onwenu oh-WHEN-new
Jonnu Smith JAH-new
Rhamondre Stevenson ruh-MON-dray
Jarrett Stidham STID-um
Jahlani Tavai ia-l AN-FE TAH

Jahlani Tavai ja-LAN-EE TAH-vie-ya
Josh Uche OO-chay
Joejuan Williams joe-WAHN
Chase Winovich WIN-o-vich
Deatrich Wise Jr. DEE-tritch
Isaiah Wynn eye-ZAY-ah WIN



2021 TRANSACTIONS

| UPDATED: JANUARY 4 | 2022 | | AUGUST 2021 | | |
|------------------------|---------------------------------|--|------------------------|--------------------------------------|--|
| OPDATED: JANUART 4 | , 2022 | | 8/9/2021 | Khoury, Brian | Signed |
| JANUARY 2021 | | | 8/10/2021 | Gant, Malik | Signed |
| | Aguayo, Roberto | Signed to a future contract | 8/10/2021 | Gaffney, Tyler | Released |
| 1/4/2021 1/4/2021 | | Signed to a future contract Signed to a future contract | 8/15/2021 8/15/2021 | Berry, Rashod Hawkins, Jerald | Released Released |
| 1/4/2021 | | Signed to a future contract | 8/15/2021 | Wells, David | Released |
| 1/4/2021 | Rohrwasser, Justin | Signed to a future contract | 8/17/2021 | Hall, Marvin | Placed on Reserve/Injured |
| 1/4/2021 | | Signed to a future contract | 8/18/2021 | Fumagalli, Troy | Placed on Reserve/Injured |
| 1/4/2021 1/4/2021 | | Signed to a future contract Signed to a future contract | 8/24/2021 8/24/2021 | Gant, Malik Khoury, Brian | Released Released |
| 1/4/2021 | | Signed to a future contract | 8/24/2021 | Maluia, Cassh | Released |
| | Zuber, Isaiah | Signed to a future contract | 8/24/2021 | Prince, R.J. | Released |
| 1/6/2021 | Pinckney, Michael | Signed to a future contract | 8/24/2021 | Ross, Devin | Released |
| MARCH 2021 | | | 8/24/2021 8/24/2021 | Martin, Marcus Warring, Kahale | Released Claimed off Waivers (Houston) |
| 3/18/2021 | Brown, Trent | Acquired via Trade (Las Vegas) | 8/25/2021 | Michel, Sony | Traded to LA Rams |
| 3/18/2021 | | Traded to Houston | 8/25/2021 | Hall, Marvin | Waived from Reserve/Injured |
| 3/18/2021 | | Released | 8/26/2021 | Wade, Shaun | Acquired via Trade (Baltimore) |
| 3/18/2021 | | Released Traded to Houston | 8/27/2021 | Warring, Kahale Adams, Montravius | Released Released |
| 3/19/2021 | Izzo, Ryan Adams, Montravius | Signed | 8/31/2021 8/31/2021 | Bower, Tashawn | Released |
| 3/19/2021 | | Signed | 8/31/2021 | Bryant, Myles | Released |
| | Anderson, Henry | Signed | 8/31/2021 | Colbert, Adrian | Released |
| 3/19/2021 | | Signed | 8/31/2021 | Cunningham, Korey | Released |
| 3/19/2021 3/19/2021 | | Signed Signed | 8/31/2021 8/31/2021 | Ferentz, James Folk, Nick | Released Released |
| 3/19/2021 | | Signed | 8/31/2021 | Hoyer, Brian | Released |
| 3/19/2021 | | Signed | 8/31/2021 | Jackson, Michael | Released |
| 3/19/2021 | | Signed | 8/31/2021 | LaCosse, Matt | Released |
| 3/19/2021 3/19/2021 | | Signed Signed | 8/31/2021 8/31/2021 | Murray, Bill Newton, Cam | Released Released |
| | Davis, Cody | Re-signed | 8/31/2021 | Nixon, Tre | Released |
| 3/19/2021 | | Re-signed | 8/31/2021 | Redmond, Alex | Released |
| 3/22/2021 | | Placed on Reserve/Retired List | 8/31/2021 | Ross, D'Angelo | Released |
| 3/22/2021 | | Re-signed | 8/31/2021 | Sherman, Will | Released |
| 3/23/2021 3/23/2021 | | Re-signed Signed | 8/31/2021 8/31/2021 | Spence, Akeem Thurman, Nick | Released Released |
| 3/23/2021 | | Released | 8/31/2021 | Virgin, Dee | Released |
| 3/23/2021 | Pinckney, Michael | Released | 8/31/2021 | Wilkerson, Kristian | Released |
| 3/23/2021 | | Released | 8/31/2021 | Zuber, Isaiah | Released |
| 3/24/2021 3/25/2021 | | Signed Re-signed | 8/31/2021 8/31/2021 | Cowart, Byron Gilmore, Stephon | Placed on Reserve/PUP List Placed on Reserve/PUP List |
| 3/25/2021 | | Re-signed | 8/31/2021 | Hall, Terez | Placed on Reserve/PUP List |
| | Guy, Lawrence | Re-signed | 8/31/2021 | Stidham, Jarrett | Placed on Reserve/PUP List |
| | | | 8/31/2021 | Jennings, Anfernee | Placed on Reserve/Injured |
| APRIL 2021 | Woodard, Dustin | Reinstated from Reserve/Retired | 8/31/2021 8/31/2021 | Bledsoe, Joshuah McGrone, Cameron | Placed Reserve/NFI List Placed on Reserve/NFI List |
| 4/9/2021 | | Released | 8/31/2021 | Durant, Yasir | Acquired via Trade (KC) |
| 4/12/2021 | | Retired | ,,,, | , , | 4 |
| 4/12/2021 | | Released | SEPTEMBER 2021 | | |
| 4/16/2021 4/16/2021 | | Re-signed Released | 9/1/2021 9/1/2021 | Thurman, Nick Bower, Tashawn | Placed on Reserve/Injured |
| 4/29/2021 | | Drafted | 9/1/2021 | Bryant, Myles | Signed to the practice squad Signed to the practice squad |
| 4/30/2021 | Dolegala, Jake | Released | 9/1/2021 | Ferentz, James | Signed to the practice squad |
| 4/30/2021 | Barmore, Christian | Drafted | 9/1/2021 | Folk, Nick | Signed to the practice squad |
| 4/30/2021 | Perkins, Ronnie | Drafted | 9/1/2021 9/1/2021 | Hoyer, Brian LaCosse, Matt | Signed to the practice squad Signed to the practice squad |
| MAY 2021 | | | 9/1/2021 | Murray, Bill | Signed to the practice squad |
| 5/1/2021 | Stevenson, Rhamondre | Drafted | 9/1/2021 | Nixon, Tre | Signed to the practice squad |
| 5/1/2021 | | Drafted | 9/1/2021 | Redmond, Alex | Signed to the practice squad |
| 5/1/2021 5/1/2021 | | Drafted Drafted | 9/1/2021 9/1/2021 | Ross, D'Angelo Sherman, Will | Signed to the practice squad Signed to the practice squad |
| 5/1/2021 | Nixon, Tre | Drafted | 9/1/2021 | Wilkerson, Kristian | Signed to the practice squad Signed to the practice squad |
| 5/6/2021 | | Signed | 9/2/2021 | Perry, Malcolm | Claimed off Waivers (Miami) |
| 5/10/2021 | | Signed | 9/2/2021 | Harry, N'Keal | Placed on Reserve/Injured |
| 5/11/2021 | Sherman, Will Nixon, Tre | Signed/Draft Choice Signed/Draft Choice | 9/2/2021 9/2/2021 | Gilbert, Garrett Mason, Ben | Signed to the practice squad Signed to the practice squad |
| | McGrone, Cameron | Signed/Draft Choice | 9/2/2021 | Tavai, Jahlani | Signed to the practice squad |
| 5/17/2021 | | Signed | 9/3/2021 | Thurman, Nick | Released from Reserve/Injured |
| 5/17/2021 | | Signed | 9/5/2021 | Ekuale, Daniel | Signed to the practice squad |
| 5/18/2021 5/18/2021 | | Signed Signed/Draft Choice | 9/11/2021 9/11/2021 | Folk, Nick Hoyer, Brian | Elevated to the active roster Elevated to the active roster |
| 5/18/2021 | | Released | 9/11/2021 | Perry, Malcolm | Placed on Reserve/Injured |
| 5/19/2021 | Stevenson, Rhamondre | Signed/Draft Choice | 9/13/2021 | Folk, Nick | Reverted back to the practice squad |
| 5/20/2021 | Farnsworth, Wes | Signed | 9/13/2021 | Hoyer, Brian | Reverted back to the practice squad |
| 5/21/2021 | | Signed | 9/18/2021 | Hoyer, Brian | Signed from the practice squad |
| 5/21/2021 5/27/2021 | | Signed Signed | 9/18/2021 9/18/2021 | Nordin, Quinn Folk, Nick | Placed on Reserve/Injured Elevated to the active roster |
| 5/27/2021 | | Released | 9/18/2021 | Bower, Tashawn | Elevated to the active roster |
| 5/27/2021 | Vitale, Danny | Released | 9/19/2021 | Bower, Tashawn | Reverted back to the practice squad |
| JUNE 2021 | | | 9/19/2021 | Folk, Nick | Reverted back to the practice squad |
| JUNE 2021 6/4/2021 | Hall, Marvin | Signed | 9/21/2021 9/21/2021 | Folk, Nick Jackson, Drake | Signed from the practice squad Signed to the practice squad |
| 6/17/2021 | Aguayo, Roberto | Released | 9/22/2021 | Eldrenkamp, Jake | Signed to the practice squad Signed to the practice squad |
| 6/17/2021 | | Released | 9/25/2021 | Tavai, Jahlani | Eleavted to the active roster |
| 6/17/2021 | | Signed | 9/25/2021 | Eldrenkamp, Jake | Released from the practice squad |
| 6/21/2021 | Ross, Devin | Signed | 9/27/2021 | Tavai, Jahlani | Reverted back to the practice squad |
| JULY 2021 | | | OCTOBER 2021 | | |
| 7/6/2021 | Jones, Mac | Signed/Draft Choice | 10/1/2021 | White, James | Placed on Reserve/Injured |
| 7/20/2021 | | Signed/Draft Choice | 10/2/2021 | Harry, N'Keal | Activated to the 53-man roster |
| 7/21/2021 7/23/2021 | | Signed/Draft Choice Signed | 10/2/2021 10/2/2021 | Bryant, Myles Tavai, Jahlani | Elevated to the active roster Elevated to the active roster |
| 7/27/2021 | | Released | 10/4/2021 | Bryant, Myles | Reverted back to the practice squad |
| 7/29/2021 | Dolegala, Jake | Claimed off Waivers (GB) | 10/4/2021 | Tavai, Jahlani | Reverted back to the practice squad |
| 7/30/2021 | Hawkins, Jerald | Signed | 10/6/2021 | Gilmore, Stephon | Traded to Carolina |
| AUGUST 2021 | | | 10/6/2021 10/6/2021 | Collins Sr., Jamie Benton, Elijah | Signed Signed to the practice squad |
| 8/7/2021 | Maluia, Cassh | Signed | 10/6/2021 | Anderson, Henry | Placed on Reserve/Injured |
| 8/7/2021 | Keene, Dalton | Placed on Reserve/Injured | 10/9/2021 | Brown, Trent | Placed on Reserve/Injured |
| 8/7/2021 | | Placed on Reserve/Injured | 10/9/2021 | Bryant, Myles | Elevated to the active roster |
| 8/9/2021 | Dolegala, Jake | Released | 10/9/2021 | Ferentz, James | Elevated to the active roster |



2021 TRANSACTIONS

OCTOBER 2021 (continued)

10/9/2021 Redmond, Alex Elavted to the active roster 10/9/2021 Sherman, Alex Elavted to the active roster Bryant, Myles 10/11/2021 Reverted back to the practice squad 10/11/2021 Ferentz, James Reverted back to the practice squad 10/11/2021 Redmond, Alex Reverted back to the practice squad 10/11/2021 Sherman, Alex Reverted back to the practice squad 10/13/2021 Tavai, Jahlani Signed from the practice squad 10/13/2021 Davis, Sean Signed to the practice squad 10/16/2021 Elayted to the active roster Ferentz, James 10/18/2021 Ferentz, James Reverted back to the practice squad 10/19/2021 Bryant, Myles Signed from the practice squad 10/19/2021 Winovich, Chase Placed on Reserve/Injured 10/19/2021 Patterson, Riley Signed to the practice squad 10/23/2021 Jones, Jonathan Placed on Reserve/Injured 10/23/2021 Elavted to the active roster Ekuale, Daniel 10/23/2021 10/24/2021 Ferentz, James Elavted to the active roster Reverted back to the practice squad Ekuale, Daniel 10/24/2021 Ferentz, James Reverted back to the practice squad 10/26/2021 Langi, Harvey Placed on Reserve/Injured 10/26/2021 Released from the practice squad Benton, Elijah 10/27/2021 Ferentz, James Signed from the practice squad 10/27/2021 Munson, Calvin Signed from the Miami practice squad 10/27/2021 Bausby, De'Vante Signed to the practice squad 10/7/2021 Poole, Brain Signed to the practice squad 10/30/2021 Ekuale, Daniel Elayted to the active roster

NOVEMBER 2021

11/2/2021 Ekuale, Daniel Reverted back to the practice squad 11/6/2021 Wilkerson, Kristian Elevated to the active roster 11/8/2021 Wilkerson, Kristian Reverted back to the practice squad 11/8/2021 Ferentz, James 11/8/2021 Jackson, Drake Released from the practice squad 11/8/2021 Mason, Ben Released from the practice squad 11/9/2021 Stidham, Jarrett Activated to the 53-man roster 11/9/2021 Poole, Brian Released from the practice squad 11/10/2021 Signed to the practice squad Ferentz, James Brown, Trent 11/14/2021 Activated to the 53-man roster 11/14/2021 Collins Sr., Jamie Placed on Reserve/Injured 11/14/2021 Bower, Tashawn Elevated to the active roster 11/14/2021 LaCosse, Matt Elevated to the active roster 11/15/2021 Bower, Tashawn Reverted back to the practice squad 11/15/2021 LaCosse, Matt Reverted back to the practice squad 11/17/2021 Winovich, Chase Activated to the 53-man roster 11/17/2021 Uche, Josh Placed on Reserve/Injured 11/17/2021 Perry, Malcolm 11/23/2021 11/25/2021 Waitman, Corliss Signed to the practice squad Scott, Niles Signed to the practice squad Keyes, BoPete 11/30/2021 Signed to the practice squad 11/30/2021 Oziabo, Devine Signed to the practice squad 11/30/2021 Scott, Niles Released from the practice squad

DECEMBER 2021

Nordin, Quinn 12/1/2021 Keyes, BoPete Released from the practice squad 12/3/2021 Nordin, Quinn Signed to the practice squad 12/6/2021 Activated to the 53-man roster Collins Sr., Jamie 12/6/2021 Davis, Sean Elevated to the active roster 12/6/2021 Ekuale, Daniel Elevated to the active roster 12/7/2021 Reverted back to the practice squad 12/7/2021 Ekuale, Daniel Reverted back to the practice squad 12/15/2021 Bledsoe, Joshuah Activated to the 53-man roster 12/15/2021 Munson, Calvin Released 12/15/2021 Placed on practice squad Reserve/Injured Redmond, Alex Perkins, Ronnie 12/16/2021 Placed on Reserve/Injured 12/18/2021 Ekuale, Daniel Elevated to the active roster 12/18/2021 Ferentz, James Elevated to the active roster 12/18/2021 Ozigbo, Devin Elevated to the active roster 12/20/2021 Ekuale, Daniel Reverted back to the practice squad 12/20/2021 Ferentz, James Reverted back to the practice squad 12/20/2021 Ozigbo, Devin Reverted back to the practice squad 12/25/2021 Uche, Josh Activated to the 53-man roster 12/25/2021 Ekuale, Daniel Elevated to the active roster 12/25/2021 Ross, D'Angelo Flevated to the active roster 12/25/2021 Wilkerson, Kristian Elevated to the active roster 12/27/2021 Ekuale, Daniel Reverted back to the practice squad 12/27/2021 Ross, D'Angelo Reverted back to the practice squad 12/27/2021 Wilkerson, Kristian Reverted back to the practice squad 12/30/2021 Bledsoe, Joshuah Placed on Reserve/Injured

JANUARY 2022

1/1/2022 Ekuale, Daniel
1/1/2022 Ross, D'Agelo
1/1/2022 Wilkerson, Kristian
1/3/2022 Ekuale, Daniel
1/3/2022 Ross, D'Agelo
1/3/2022 Wilkerson, Kristian

Elevated to the active roster Elevated to the active roster Elevated to the active roster Revrted back to the practice squad Revrted back to the practice squad Revrted back to the practice squad



SERIES HISTORY

The New England Patriots and Miami Dolphins will square off for the second of two meetings in 2021 when they play this Sunday at Miami. The Patriots will try to avenge a 17-16 loss to Miami in the 2021 season-opener on Sept. 12. The two teams have split the series in each of the last four seasons

This week's game marks the sixth time in New England team history that they will open and close the season against the same opponent. It also happened in 2003 and 2013 against Buffalo, 1974 and 187 against Miami and 1981 against the Buffalo Bills.

The Patriots will be playing against Miami in the final regular game of the season for the 17th time overall. Of the 16 season-finale meetings, eight of them were played in Miami. The Patriots are 8-8 in those games, including 4-4 in those games played at Miami.

The Patriots have had the upper hand at home against Miami, holding a 36-19 record in games played in New England in the regular season, including a 16-4 record at Gillette Stadium. But the Patriots are 17-39 all-time in Miami, including two postseason contests. Miami beat New England at Gillette Stadium for the first time in the final game of the 2005 season.

The Dolphins and Patriots met for the first time in 1966 and began playing twice a year during the 1967 regular season, except in 1982 during a players' strike.

The two have played three times in the postseason with New England holding a 2-1 advantage.

SERIES BREAKDOWN

MIAMI 58, NEW ENGLAND 54 (Including New England 2, Miami 1 in Playoffs)

| Record in New England | 37-19 (Incl. 1-0 in playoffs) |
|--------------------------------|-------------------------------|
| Record in Foxborough | 35-17 (1-0) |
| Record in Boston | 2-2 |
| Record in Miami | 17-39 (Incl. 1-1 in playoffs) |
| Record at Dolphins / Hard Rock | 13-21 |

Record at Orange Bowl 3-18 (1-1)

Record in Tampa* 1-0

Season Sweeps Patriots 10, Dolphins 13
Season Splits 30 (Most recent 2020)
Bill Belichick vs. Miami 26-19 (26-17 with New England)

*A Miami home game was played in Tampa in 1969.

TALE OF THE TAPE

| Miami |
|-----------|
| 8-8 |
| 3rd |
| 4,921 |
| 7.6 (25) |
| 5.8 (31) |
| 21.8 (15) |
| 9.3 (24) |
| 5,359 |
| 4.9 (15) |
| 8.3 (10) |
| .6 (14T) |
| 21.8 (16) |
| 30:01 |
| 39/279 |
| 46/364 |
| 35 |
| 00/792 |
| 74/44.3 |
| 3 (20T) |
| _ |

QUICK HITS

- Since Bill Belichick became Patriots head coach in 2000, New England is 26-17 (.605) against Miami.
- Since 2000, the Patriots are 96-35 (.733) against AFC East opponents. New England is 26-17 against the Dolphins over that span, 34-10 against the New York Jets and 36-8 against the Buffalo Bills. The Patriots were 3-1 against Indianapolis from 2000 through 2001 when they were in the AFC East.

FIRST 2021 MEETING: DOLPHINS 17, PATRIOTS 16 SEPT. 12, 2021 - GILLETTE STADIUM

| | 1 | 2 | 3 | 4 | Score |
|-------------|---|----|---|---|-------|
| Miami | 7 | 3 | 7 | 0 | 17 |
| New England | 0 | 10 | 3 | 3 | 16 |

SCORING SUMMARY

First Quarter:

MIA: T.Tagovailoa 3 yd. run (J.Sanders kick) (10-80, 5:05)

Second Quarter:

NE: N.Folk 27 yd. Field Goal (14-65, 6:56)

NE: N.Agholor 7 yd. pass from M.Jones (N.Folk kick) (7-63, 3:36)

MIA: J.Sanders 48 yd. Field Goal (8-45, 2:30)

Third Quarter:

MIA: J.Waddle 3 yd. pass from T.Tagovailoa (J.Sanders kick) (9-75, 4:09) NE: N.Folk 42 yd. Field Goal (14-67, 8:01)

Fourth Quarter:

NE: N.Folk 33 yd. Field Goal (14-57, 5:37)

| TEAM STATISTICS | MIA | NE |
|----------------------------|---------|---------|
| First Downs | 16 | 24 |
| Rushes-Yds (Net) | 23-74 | 30-125 |
| Passing Yds (Net) | 185 | 268 |
| Passes Comp-Att-Int | 27-16-1 | 39-29-0 |
| Total Offense Plays-Yds | 52-259 | 70-393 |
| Fumble Returns-Yards | 2-0 | 0-0 |
| Punt Returns-Yards | 1-18 | 3-20 |
| Kickoff Returns-Yards | 0-0 | 2-40 |
| Interception Returns-Yards | 0-0 | 1-0 |
| Punts (Number-Avg) | 4-45.0 | 2-49.5 |
| Fumbles-Lost | 0-0 | 4-2 |
| Penalties-Yards | 5-28 | 8-84 |
| Possession Time | 23:17 | 36:43 |
| Third-Down Conversions | 4-11 | 11-16 |
| Fourth-Down Conversions | 0-0 | 1-1 |
| Red-Zone Scores-Chances | 2-2 | 1-4 |
| Sacks By: Number-Yards | 1-13 | 2-17 |
| Attendance: 65,878 | | |

RUSHING: MIA- M.Gaskin 9-49, M.Brown 5-16, S.Ahmed 3-4, J.Brissett 2-4, T.Tagovailoa 4-1-1 TD **NE** - D.Harris 23-100, J.White 4-12, J.Smith 1-6, B.Bolden 1-5, R.Stevenson 1-2.

PASSING: MIA - T.Tagovailoa 27-16-202 1 TD/1 INT. **NE -** M.Jones 39-29-2811 TD/0 INT

RECEIVING: MIA - M.Gaskin 5-27, D.Parker 4-81, J.Waddle 4-61-1 TD, S.Ahmed 2-24, D.Smythe 1-9.. **NE** - J.White 6-49, J.Meyers 6-44, N.Agholor 5-72, J.Smith 5-42, H.Henry 3-31, D.Harris 2-17, K.Bourne 1-17, R.Stevenson 1-9.





CONNECTIONS

| | FORMER COLLEGE | TEAMMATES |
|----------------|---|--|
| A | NE DL Christian Barmore NE RB Damien Harris NE LB Anfernee Jennings NE QB Mac Jones NE ST Asst. Joe Houston NE RBC Vinnie Sunseri MIA DT Raekwon Davis MIA QB Tua Tagovailoa MIA Ast. ST Brendan Ferrell MIA WR Jaylen Waddle | (2018-20)* (2015-18)* (2015-19)* (2018-20)* (2019) (2019) (2016-19)* (2017-19)* (2017-19)* (2018-20)* |
| 1 | NE DE Deatrich Wise Jr. MIA QC Kolby Smith | (2012-16) (2012) |
| | NE QB Jarrett Stidham MIA CB Noah Igbinoghene | (2017-18) (2017-19) |
| 6 | NE C David Andrews NE OL Isaiah Wynn MIA G Solomon Kindley MIA DT John Jenkins | (2011-14) (2014-17) (2016-19) (2011-12) |
| I | NE OL Ted Karras NE TE Matt LaCosse MIA S Clayton Frejedelem | (2011-15) (2011-14) (2014-15) |
| | NE DT Davon Godchaux NE CB Jalen Mills MIA LS Blake Ferguson | (2014-16) (2012-15) (2015-19)* |
| | NE LB Cameron McGrone NE K Quinn Nordin NE OL Mike Onwenu NE LB Josh Uche MIA LBC Anthony Campanile | (2018-20) (2017-20) (2016-19) (2016-19) (2019) |
| DHOSTATE | NE CB Shaun Wade NE LB Raekwon McMillan NE Offensive Asst. Tyler Hughes MIA LB Jerome Baker MIA LB Sam Eguavoen MIA WR Jakeem Grant Sr. | (2017-20) (2014-16)* (2013) (2015-17) (2011-14)* (2011-15)* |
| N [*] | NE LS Joe Cardona NE WR Malcolm Perry MIA Asst. TE Mike Judge | (2011-13) (2016-19) (2008-18) |
| | NE WR Jakobi Meyers MIA Asst. O-Line Shawn Flaherty | (2016-18) (2017-20) |
| \$ | NE P Jake Bailey MIA LB Brennan Scarlett | (2015-18) (2015) |
| R | NE Coach Fellow/Defense Ross Douglas NE S Devin McCourty MIA CB Jason McCourty MIA QC Kolby Smith | (2018-20) (2006-09) (2005-08) (RBC 2019) |
| T | NE FB Jakob Johnson MIA CB Justin Coleman | (2014-17) (2011-14) |
| T | NE DB Cody Davis NE Asst. OLC Billy Yates MIA WR Jakeem Grant Sr. | (2009-12) (2013-15) (2012-15) |
| * | NE DB Adrian Phillips MIA RB Malcom Brown | (2010-13) (2011-14) |
| 女 | NE CB Joejuan Williams MIA DT Adam Butler | (2016-18) (2012-16) |
| 417 | NE RB James White MIA LB Vince Biegel | (2010-13) (2013-16) |

* Won a National Championship

FORMER DOLPHINS

RB Brandon Bolden - (2018)

DT Davon Godchaux - (2017-20)

Quality Control/QBC Bo Hardegree - (2016-18)

C Ted Karras - (2020)

LB Raekwon McMillan - (2018-19)

WR Malcolm Perry - (2020)

LB Kyle Van Noy - (2020)

Asst. OLC Billy Yates - (2003)

FORMER NFL TEAMMATES





DB Justin Bethel (2018)



Duke Riley (2017-19)

DB Justin Bethel (2019) LB Matthew Judon (2016-20)



DL Zach Sieler (2018-19)

DL Carl Davis Jr. (2018)



Emmanuel Ogbah (2016-18)

QB Brian Hoyer (2015)



OL Greg Mancz (2015-20) TEC George Godsey (2014-16)

DB Cody Davis (2013-17)



RB Malcom Brown (2015-20)

DL Henry Anderson (2018-20) K Nick Folk (2010-16) QC/QBs Bo Hardegree (2019-20)



DB Elijah Campbell (2020) DBC Gerald Alexander (2011)

WR Nelson Agholor (2015-19)* DB Jalen Mills (2016-20)*



DB Eric Rowe (2015) WR Mack Hollins (2017-19)* LB Duke Riley (2019-20)

Sr. Football Adv. Matt Patricia (2018-20) R&A Evan Rothstein (2012-20) Asst. O-Line Billy Yates (2018-20)



DB Justin Coleman (2019-20) Asst. Coach Steve Gregory (2018-20) Asst. HC/ST Danny Crossman (2010-12) Co-OC/TE George Godsey (2017-18) OLC Lemuel Jeanpierre (Player 2016)

RBC Ivan Fears (1993-98)



Co-OC/QBs Eric Studesville (1997-2000)

OC Josh McDaniels (2009-10) QC/QBs Bo Hardegree (2014) Asst. S&C Deron Mayo - (Player 2011)



Quality Control Kolby Smith (Player 2010) Co-OC/RBs Eric Studesville (2010-17)*

* Won Super Bowl

FORMER PATRIOTS

QB - Jacoby Brissett (2016)*

DT - Adam Butler (2017-20)*

CB - Justin Coleman (2015-16)*

CB - Jason McCourty (2018-20)*

LB - Calvin Munson (2018-19, 21)*

LB/FB - Elandon Roberts (2016-19)*

DB - Eric Rowe (2016-18)*

GM Chris Grier - (1994-99)

HC Brian Flores - (2005-07, 2010-18)*

DC Josh Boyer - Defensive Assistant Coach (2006-18)*

Co-OC/TE Coach George Godsey - (2011-13)

Quality Control Mike Judge – Coaching Assistant (2005-06)

Coaching Ast. Steve Gregory - Player (2012-13)

* Won Super Bowls with New England

CONNECTIONS

DOLPHINS TIES TO NEW ENGLAND

DT Christian Wilkins Hometown: Springfield, MA OT Larnel Coleman

Hometown: Malden, MA College: UMass

TE Hunter Long College: Boston College

Hometown: Exeter, NH

WR Preston Williams Hometown: Springfield, MA

College: UMass GM Chris Grier

College: Boston College (LB 1999-03) **HC Brian Flores**

DB Byron Jones College: UConn (2010-14)

Hometown: New Britain, CT

Coaching: Bryant College (DBC 2004) DC Josh Boyer

Asst. S&C Coach Jim Arthur Coaching: Springfield College (GA 2000-01)

College: Springfield College Hometown: Cheshire, CT

Coaching: Boston College (DBC 2016-2018) LBC Anthony Campanile

Asst. TE Coach Mike Judge College: Springfield College (QB 2001-04)

Coaching: Harvard (WRC 2007)

WR Coach Josh Grizzard College: Yale

College: Holy Cross (DE 1997-2000) S&C Coach Dave Puloka

Hometown/High School: Arlington, MA

PATRIOTS TIES TO FLORIDA

OL Trent Brown College: Florida

TE Coach Nick Caley Coaching: Florida Atlantic (TEC 2014)

OL Yodny Cajuste Hometown: Tampa, Fla. DL Byron Cowart Hometown: Tampa, Fla

DB J.C. Jackson Hometown: Immokalee, Fla. Hometown: Jacksonville, Fla. **OB Mac Jones**

WR Tre Nixon Hometown: Viera, Fla.

College: UCF

LB Josh Uche Hometown: Miami Fla.

RB James White Hometown: Ft. Lauderdale, Fla. OL Isaiah Wynn Hometown: St. Petersburg, Fla.

WORTH NOTING

Miami Assistant DB's coach Curt Kuntz worked under Patriot's OC Josh McDaniels' father, Thom McDaniels, at Warren G. Harding High School as an O-Line coach from 2002-06.

Dolphins GM Chris Grier is the son of Bobby Grier, who served as the VP of Player Personnel with the Patriots from 1995 until the 1999 season.

Patriots S Devin McCourty and Dophins CB Jason McCourty are twin brothers.





CHAIRMAN 8 CEO ROBERT KRAFT

WHAT TO LOOK FOR...

• A Patriots victory this week and a Buffalo loss will give the Patriots the AFC East Division Title. It would be their 20th division title since Robert Kraft purchased the team in 1994.

MOST DIVISION CHAMPIONSHIPS SINCE 1994

| <u>Team</u> | Division Champs. |
|---------------------|------------------|
| New England | 19 |
| Green Bay Packers | 15 |
| Pittsburgh Steelers | 14 |
| Indianapolis Colts | 10 |



TEAM NOTES...

• The 2021 Patriots are allowing an NFL-low of 16.9 points per game. Since 2001, the Patriots have allowed an average of less than 20 poits per game or the season 13 times. If the Patriots allow fewer than 20 points in the season finale vs. Miami they will tie Baltimore for the league lead since 2001.

SEASONS ALLOWING LESS THAN 20 POINTS PER GAME SINCE 2001

| <u>Team</u> | Seasons | Years |
|-------------|---------|--------------------------------|
| Baltimore | 14 | 2001, 03-06, 08-11, 14, 17-20 |
| New England | 13 | 2001, 03-04, 06-10, 14-17, 19 |
| Pittsburgh | 13 | 2001, 04-08, 10-12, 15, 17, 20 |
| Miami | 8 | |
| Chicago | 8 | 2001, 2005-06, 10, 12, 17-19 |
| | | 2003-06, 12, 15-16, 19 |
| Seattle | 8 | 2005, 07, 11-16 |
| | | 2001-02, 04-07, 17-18 |

- The Patriots will finish in the top 10 for fewest points allowed in each of the last 10 seasons (2012-2021), tying Tampa Bay, who became the last team to reach 10 straight seasons (1996-2005) for the fewest points allowed.
- The Patriots are second to Dallas (25) in 2021 with 23 interceptions and have a chance to take the NFL lead this week. In 2020, the Patriots tied for the NFL lead with Miami, New Orleans and Pittsburgh with 18 interceptions. The 2019 Patriots team led the NFL with 25 interceptions. Two teams have led the NFL in interceptions in three or more straight seasons: Kansas City (5 straight 1966-70) and the New York Giants (3 straight 1937-39). Overall, the Patriots have led the NFL in interceptions four times (2003, 2010, 2019 and 2020).
- With two interceptions this week against Miami, the Patriots will tie for the second- most interceptions under Bill Belichick in a single season. They had 25 picks in 2010 and 2019, second to the 29 interceptions they had in 2003.
- The Patriots have won 11 games 21 times in team history, including an NFL record 10 consecutive seasons from 2010-19. The Patriots have had 11 or more wins 17 times in Robert Kraft's 27 previous seasons of ownership after having only four 11-win seasons prior to Kraft purchasing the team (1976, '78, '85 & '86).

FEWEST POINTS PER GAME IN A SEASON FOR

THE PATRIOTS

| <u>Points</u> | <u>Year</u> |
|---------------|-------------|
| 14.1 | 2019 |
| 14.8 | 2006 |
| 14.9 | 2003 |
| 15.5 | 1977 |
| 15.6 | 2016 |
| 16.3 | 2004 |
| 16.9 | 2021 |
| 16.9 | 1976 |

MOST 11-WIN SEASONS SINCE 1970 MERGER

| Team | 11+ Win Seasons |
|---------------|-----------------|
| New England. | 2 ⁴ |
| Pittsburgh | 18 |
| • | 18 |
| San Francisco | 16 |
| Denver | 15 |

- The Patriots have 48 touchdowns in 2021 and need two this week to reach 50 touchdowns in a season for the 12th time in team history.
- The Patriots have three players with double-digit special teams tackles with Cody Davis (14), Matthew Slater (10) and Brandon King (10). It is the 15th time since 2000 that the Patriots have had at least three players with 10 or more special teams tackles. Justin Bethel, Kyle Dugger Brandon Bolden and Jahlani Tavai each have 8 special teams tackles heading into the final game. The Patriots had seven players with 10 or more special teams tackles in 2007 and eight players accomplished the feat in 2003.
- The Patriots have been successful on three 2-point plays in 2021. The Patriots need one more 2-point play to tie the franchise record of four set in 1960 and 1996.



HEAD COACH BILL BELICHICK

WHAT TO LOOK FOR...

- Bill Belichick has guided the Patriots to 17 AFC East Titles and has a chance to lead the Patriots to a division title this week. His 17 division titles are the most by a head coach in NFL history. Don Shula and Tom Landry are second with 13 titles
- Belichick owns the NFL record with 17 seasons of 11 wins in the regular season. Don Shula and Andy Reid are second with 13. With a victory over Miami this week, Belichick can extend his record to 18 seasons with 11 wins.



MOST 11-WIN SEASONS BY A NFL HEAD COACH

| <u>Coach</u> | <u>11-Win Seasons</u> |
|----------------|-----------------------|
| Bill Belichick | 17 |
| Andy Reid | 13 |
| Don Shula | 13 |
| Tom Landry | 10 |

QB MAC JONES

WHAT TO LOOK FOR...

- Through 16 games, Jones' completion percentage is 67.6. The best completion percentage for a season by a rookie quarterback is Dak Prescott at 67.7 percent in 2016, followed by Justin Herbert at 66.6 in 2020 and Ben Roethlisberger at 66.4 in 2004.
- Jones is the 12th rookie quarterback to lead his team to a winning record and the 8th to lead his team to 10 or more
 wins during his rookie season. He would be the 7th rookie quarterback to lead his team to 11 wins with a victory this
 week against Miami.

HIGHEST PASS COMPLETION PERCENTAGE BY A ROOKIE QB

| Comp. Pct | Player Team Year |
|-----------|------------------------------------|
| 67.7 | Dak Prescott, Dallas 2016 |
| *67.6 | Mac Jones, New England 2021 |
| 66.6 | Justin Herbert LA Chargers 2020 |
| 66.4 | Ben Roethlisberger Pittsburgh 2004 |

*Through 16 Games

MOST WINS BY A ROOKIE QUARTERBACK (SINCE 1970)

| Player | Year | Wins |
|--------------------|------|------|
| Dak Prescott | 2016 | |
| Ben Roethlisberger | 2004 | 13 |
| Andrew Luck | 2012 | 11 |
| Russell Wilson | 2012 | 11 |
| Matt Ryan | 2008 | 11 |
| Joe Flacco | 2008 | 11 |
| Mac Jones | 2021 | 10 |
| Kyle Orton | 2005 | 10 |
| Robert Griffin 111 | 2012 | 9 |
| Andy Dalton | 2011 | 9 |
| Chris Chandler | | |
| Joe Ferguson | 1973 | 9 |
| | | |



- Jones is leading all rookie quarterbacks with 3,540 passing yards in 2021. With at least 200 passing yards against the Dolphins this week, Jones would pass Dak Prescott, Kyler Murray, Baker Mayfield and Peyton Manning to land in 6th place for the most passing yards in a season by a rookie quarterback.
- Jones enters the final week of the season with 21 touchdowns, tied with Gardner Minshew, Derek Carr and Cam Newton for the 9th most touchdown passes in a rookie season. He needs one more this week to move into an 8th place tie with Jameis Winston and two more to move to 6th on the list

MOST PASSING YARDS IN A SEASON BY A ROOKIE QB

| Passing Yds | Player – Team | Year |
|-------------|-------------------------------|------|
| 4,374 | Andrew Luck – Indianapolis | 2012 |
| 4,336 | .Justin Herbert – LA Chargers | 2020 |
| 4,051 | Cam Newton – Carolina | 2011 |
| 4,042 | . Jameis Winston – Tampa Bay | 2015 |
| 3,782 | Carson Wentz – Philadelphia | 2016 |
| 3,739 | Peyton Manning - Indianapolis | 1998 |
| 3,725 | Baker Mayfield – Cleveland | 2018 |
| 3,722 | Kyler Murray – Arizona | 2019 |
| 3,667 | Dak Prescott – Dallas | 2016 |
| 3,540 | Mac Jones – New England | 2021 |

MOST PASSING TOUCHDOWNS BY A ROOKIE QB IN NFL HISTORY

| Player (Team) | Tds | <u>Year</u> |
|-----------------------------|-----|-------------|
| Justin Herbert (Chargers) | | 2020 |
| Baker Mayfield (Browns) | 27 | 2018 |
| Peyton Manning (Colts) | 26 | 1988 |
| Russell Wilson (Seahawks) | 26 | 2012 |
| Daniel Jones (Giants) | 24 | 2019 |
| Dak Prescott (Cowboys) | 23 | 2016 |
| Andrew Luck (Colts) | 23 | 2012 |
| Jameis Winston (Buccaneers) | 22 | 2015 |



TE HUNTER HENRY

WHAT TO LOOK FOR...

- Hunter Henry enters this week tied with Baltimore's Mark Andrews and Buffalo's Dawson Knox for first in the NFL
 among tight ends with nine touchdown receptions (seventh overall). Henry needs one more touchdown reception
 to reach 10. Rob Gronkowski is the only other Patriots tight end to reach double-digit touchdown receptions in a
 single season.
- With one more touchdown reception, Henry will reach 10 touchdown receptions and join Cooper Kupp (15), Ja'Marr Chase (13), Mike Evans (12) DK Metcalf (12), Davante Adams (11) and Adam Thielen (10) as the only players to reach double-digit touchdown receptions in 2021.



MOST TOUCHDOWN RECEPTIONS BY A PATRIOTS TIGHT END

| Player | Touchdowns |
|------------------------|------------|
| Rob Gronkowski (2011) | 17 |
| Rob Gronkowski (2014) | 12 |
| Rob Gronkowski (2012) | 11 |
| Rob Gronkowski (2015) | 11 |
| Rob Gronkowski (2010) | 10 |
| Hunter Henry and Ben C | Coates 9 |


MOST TOUCHDOWNS/NFL TIGHT ENDS IN 2021

| Player | Touchdowns |
|---------------------------|-------------------|
| Hunter Henry (Patriots) . | 9 |
| Mark Andrews (Ravens) | 9 |
| Dawson Knox (Bills) | 9 |

RB DAMIEN HARRIS

WHAT TO LOOK FOR...

- Damien Harris is tied for second in the NFL with 14 rushing touchdowns in 2021. He needs one more rushing touchdowns to move into sole possession of second place for the most rushing touchdowns in a season by a Patriot. Harris has scored five touchdowns in the last two games.
- Harris has five 100-yard rushing games in 2021. Since 1970, only Curtis Martin (9 in 1995) and Corey Dillon (9 in 2004) have had more than five 100-yard games in a season for the Patriots.
- Harris has rushed for a career-high 892 yards and if he gains 108 yards rushing this week, he will reach the 1,000-yard plateau. It would be the 17th time in team history, and first time since 2016, that the Patriots would have a 1,000-yard rusher.
- Harris averaged 5.04-yards per carry (137 rushing attempts for 691 yards) in 2020, becoming the fourth Patriots player to finish with at least a 5.0-yard average (minimum 100 attempts) in a season. The best back-to-back average in team history was Craig James with a 4.9 average in 1984 followed by a 4.7-yard average in 1985. Harris enters the final week of the season with a 4.7-yard average.



MOST RUSHING TDS/SEASON IN PATRIOTS HISTORY

| <u>TD</u> | s Player, Year |
|-----------|-------------------------|
| 18 | LeGarrette Blount, 2016 |
| 14 | Damien Harris, 2021 |
| 14 | Curtis Martin, 1996 |
| 14 | Curtis Martin, 1995 |

MOST RUSHING TDS IN 2021

| Player | |
|-----------------|-----|
| Jonathan Taylor | 18 |
| Damien Harris | 14 |
| lames Conner | 1/1 |

PATRIOTS WITH 1,000 YARDS RUSHING IN A SEASON

| Player | Yards | Year |
|-----------------------|-------|------|
| LaGarrette Blount | 1,161 | 2016 |
| Stevan Ridley | 1,263 | 2012 |
| BenJarvus Green-Ellis | 1,008 | 2010 |
| Corey Dillon | 1,635 | 2004 |
| Antowain Smith | 1,157 | 2001 |
| Robert Edwards | 1,115 | 1998 |
| Curtis Martin | 1,160 | 1997 |
| Curtis Martin | 1,152 | 1996 |
| Curtis Martin | 1,487 | 1995 |
| Leonard Russell | 1,088 | 1993 |
| John Stephens | 1,168 | 1988 |
| Craig James | 1,227 | 1985 |
| Tony Collins | 1,049 | 1983 |
| Sam Cunningham | 1,015 | 1977 |
| Jim Nance | 1,216 | 1967 |
| Jim Nance | 1,458 | 1966 |



WR MATTHEW SLATER

WHAT TO LOOK FOR...

Matthew Slater has played in 205 regular season games for the Patriots. With the game against the Dolphins this
week, Slater will tie Julius Adams for third place for the most games played for New England.

MOST REGULAR SEASON GAMES PLAYED

285 Tom Brady
212 Bruce Armstrong
206 Julius Adams
205 Matthew Slater



DB JUSTIN BETHEL

WHAT TO LOOK FOR...

Justin Bethel has reached double-digit special teams tackles in each of his nine NFL seasons and will try to reach
 10 straight in 2021. He enters the final week with eight special teams tackles.



CB J.C. JACKSON

WHAT TO LOOK FOR...

- J.C. Jackson secured his 25th career interception last week against Jacksonville and is now in sole possession of 9th place on the Patriots all-time interception list. With two interceptions this week at Miami he would tie Maurice Hurst (27) for eighth place on the list.
- · Jackson enters this week second in the NFL with eight interceptions behind Dallas' Trevon Diggs with 11.
- Jackson has 25 career interceptions, tied with Lester Hayes (25 interceptions) and Everson Walls (25) for the most by a player in his first four seasons since 1970 and needs one more to establish a new record.



MOST INTERCEPTIONS IN A SINGLE SEASON IN PATRIOTS HISTORY

| <u>Player</u> | Season | Interceptions |
|----------------|--------|---------------|
| | | 11 |
| Asante Samuel | 2006 | 10 |
| J.C. Jackson | 2020 | 9 |
| Ty Law | 1998 | g |
| J.C. Jackson | 2021 | 8 |
| Ronnie Lippett | 1986 | 8 |
| Mike Havnes | | |

Jackson leads the NFL with a career-high 22 passes defensed in 2021. He is the eighth Patriots player to reach 20 passes defensed in a single season
He needs to defend one pass this week to tie Maurice Hurst (1994) and Ty Law (2003) for the third-most in a season for New England with 23 passes
defensed, behind the 27 by Law in 1998 and the 24 by Asante Samuel in 2006.

MOST PASSES DEFENSED IN A SINGLE SEASON IN PATRIOTS HISTORY

| <u>Player</u> | Passes Defensed |
|------------------------|-----------------|
| Ty Law (1998) | 27 |
| Asante Samuel (2006) | 24 |
| Maurice Hurst (1994) | 23 |
| Ty Law (2003) | 23 |
| J.C. Jackson (2021) | 22 |
| Tyrone Pool (2003) | 21 |
| Stephon Gilmore (2019) | 20 |
| Stephon Gilmore (2018) | 20 |



LB MATTHEW JUDON

WHAT TO LOOK FOR...

 LB Matthew Judon enters this week with 12½ sacks in 2021. Judon is tied with Chandler Jones (12½ in 2015) and Mike Vrabel (12½ in 2007) for the most sacks in a season by a Patriots player under Bill Belichick and needs at least a half sack to have the most under his reign.



PATRIOTS 12-PLUS SACK SEASONS UNDER BILL BELICHICK

| Sacks | Player | rear |
|-------|----------------|------|
| 121/2 | Matthew Judon | 2021 |
| 121/2 | Mike Vrabel | 2007 |
| 121/2 | Chandler Jones | 2015 |

• The Patriots have had only two players eclipse 12½ sacks in a single season. Judon needs at least a half sack to move into third place on the Patriots all-time single-season sack list.

PATRIOTS 121/2-PLUS SACK SEASONS

| Sacks | Player | Year |
|-------|----------------|------|
| 18½ | Andre Tippett | 1984 |
| 161/2 | Andre Tippett | 1985 |
| 121/2 | Andre Tippett | 1987 |
| 121/2 | Mike Vrabel | 2007 |
| 121/2 | Chandler Jones | 2015 |
| 121/2 | Matthew Judon | 2021 |

. K NICK FOLK

WHAT TO LOOK FOR...

- Nick Folk has a career high and is tied with Daniel Carlson (Raiders) for an NFL-leading 35 field goals in 2021. Folk, now in his 14th NFL season, has never led the NFL in field goals made. Since 1970, the Patriots have had a player finish first in the NFL in field goals five times Tony Franklin in 1986, Adam Vinatieri in 2004 and Stephen Gostkowski in 2008, 2013 and 2014.
- Only two NFL players have reached 40 field goals in a season with David Akers (44) in 2011 with San Francisco and Neil Rackers (40) in 2005 with Arizona. Folk needs four field goals to become the third player in NFL history to reach 40 field goals in a season.
- Folk tied the team record for most 50-yard field goals in a season with his five. If he connects on a 50-yard field goal vs. Miami, he will establish the team record for most 50-yard field goals in one season. Stephen Gostkowski had five 50-yard field goals in 2013.
- Folk has connected on 54 straight field goals from under 50 yards, the second-longest streak in NFL history to the 56 straight field goals from under 50 yards by Ryan Succop (2014-17) while with Tennessee. He needs two more successful field goals under 50 yards to tie Succop. Folk's last miss under 50 yards was a 45-yard field goal attempt in the 2020 season-opener vs. Miami on Sept. 13.
- Folk has connected on four or more field goals five times in 2021 and needs to kick at least four field goals this week at Miami to tie the NFL record. The NFL record for most games in a season with at least four field goals is six by David Akers in 2011 with San Francisco.



PATRIOTS 50, JAGUARS 10

JANUARY 2, 2022 • GILLETTE STADIUM

| | 7 | ~ | - 5 | 4 | rınaı |
|----------------------|---|----|-----|---|-------|
| Jacksonville Jaguars | 3 | 0 | 0 | 7 | 10 |
| New England Patriots | 7 | 21 | 13 | 9 | 50 |

TEAM NOTES

- Patriots clinch playoff berth for 22nd time under Robert Kraft, the most by any team since he entered the NFL in 1994.
- Patriots win 10 games for the 27th time in team history, tie Dallas for the most by a team since the 1970 merger.
- Patriots score 50 in second game in 2021. Third time in team history the team has two 50-point games in a season.
- Bill Belichick ties Don Shula for first with 19th postseason berth and 20th 10-win season.
- Patriots reach 20 rushing touchdowns in back-to-back seasons for the first time in team history.
- Damien Harris scores twice for his 13th and 14th rushing touchdown of the season
- J.C. Jackson becomes first Patriots player with two seasons of at least 8 interceptions.

PATRIOTS CLINCH PLAYOFF BERTH

New England has qualified for the playoffs 28 times in the team's 62-year history. The Patriots have earned 22 of those playoff berths in the 28 seasons since Robert Kraft purchased the team in 1994. Since 1994, the Patriots' 22 playoff berths are the most in the NFL.

PLAYOFF SEASONS SINCE 1994

| New England Patriots | 22 |
|----------------------|----|
| Green Bay Packers | 21 |
| Indianapolis Colts | 18 |
| Pittsburgh Steelers | 17 |

KRAFT NOW GUARANTEED A CHANCE TO SET MARK FOR MOST POSTSEASON WINS

Under the direction of Robert Kraft, the Patriots have 33 playoff wins which are the third-most for an owner/ownership family in NFL history.

| OWNERSHIP | YEARS | WINS |
|---|-------|------|
| The Rooney Family, Pittsburgh (1933-present) | 89 | 36 |
| Green Bay Packers (1919-present) | 103 | 36 |
| Robert Kraft, New England (1994-present) | 28 | 33 |
| The Mara Family, N.Y. Giants (1925-present) | 97 | 24 |
| Eddie DeBartolo, Jr., San Francisco (1977-1999) | 23 | 22 |
| Al Davis, Oakland/Los Angeles (1972-2011) | 40 | 21 |
| Pat Bowlen, Denver (1984-2018) | 35 | 21 |

PATRIOTS WIN 10 GAMES FOR 27TH TIME IN TEAM HISTORY, THE MOST BY A TEAM SINCE 1970

The victory over Jacksonville improved New England to a 10-6 record, their 27th 10-win season since the 1970 merger, tied with Dallas for the most since the 1970 merger.

MOST WINNING 10-WIN SEASONS SINCE THE 1970 MERGER

| Team | Seasons |
|---------------|---------|
| New England | 27 |
| Dallas | 27 |
| Pittsburgh | 26 |
| San Francisco | 24 |
| Miami | 23 |

PATRIOTS REACH 20-PLUS RUSHING TOUCHDOWNS IN BACK-TO-BACK SEASONS

The Patriots scored four rushing touchdowns to reach 22 rushing touchdowns for the season. It is the 9th time in team history that the team has reached at least 20 rushing touchdowns in a season. It is the first time in team history that the Patriots had back-to-back years reaching 20 rushing touchdowns after rushing for 20 in 2020.

MOST RUSHING TDS IN A SEASON IN TEAM HISTORY

| Season | Rush TDs |
|--------|----------|
| 1978 | 30 |
| 2012 | 25 |
| 1976 | 24 |
| 1981 | 23 |
| 2021 | 22 |
| 2008 | 21 |
| 1974 | 21 |
| 2020 | 20 |
| 2006 | 20 |

PATRIOTS SCORE ON OPENING POSSESSION FOR 7TH TIME IN 2021

The Patriots capped an 11-play, 70-yard drive with a 2-yard touchdown on their opening drive. It is the seventh time in 2021 the team has scored on its opening drive, the most since they scored on seven opening drives in 2017.

PATRIOTS SCORED TOUCHDOWNS ON ALL FOUR OF THEIR FIRST HALF DRIVES

The Patriots scored touchdowns on all four of their first half drives. It is the third time that has happened under Bill Belichick. The Patriots scored on all four drives at the St. Louis Rams on Oct. 28, 2012 and all five of their first half drives at Buffalo on Nov. 18, 2007.

PATRIOTS SCORE ON ALL FIRST HALF DRIVES FOR THIRD TIME IN 2021

It is the third time in 2021 that the Patriots scored on all of their first half drives. The team scored on all four first half drives vs. Cleveland on Nov. 14 and all five of their first half drives the win vs. the New York Jets on Oct. 24.

PATRIOTS SCORE ON EIGHT OF FIRST NINE OFFENSIVE DRIVES

The Patriots scored on eight of their first nine offensive drives (the 10th possession was a victory formation kneel down). The Patriots also scored on all but one drive (9-of-10) vs. the New York Jets on Oct. 24 and vs. Cleveland on Nov. 14 (7-of-8).

PATRIOTS SCORE 50 POINTS FOR SECOND TIME IN 2021

The Patriots scored 50 or more points for the second time in 2021 after a 50-10 victory. The Patriots had a 54-13 win vs. the New York Jets on Oct. 24. It is the third time in team history that the Patriots have had a season with two games scoring at least 50 points. They also scored 50 points in two games in 2007 and 2012. It is the 10th time scoring at least 50 points under Bill Belichick. It is the second 50-point game against Jacksonville. The Patriots beat the Jaguars, 51-17, on Sept. 27, 2015.

PATRIOTS OFFENSE PRODUCES 32 FIRST DOWNS

The Patriots offense produced 32 first downs, the 13th time in team history that they have had at least 32 first downs and the second time in 2021. The Patriots had 32 first downs vs. the New York Jets on Oct. 24.

INDIVIDUAL NOTES

BILL BELICHICK TIES NFL RECORD WITH 19TH POSTSEASON BERTH AS A HEAD COACH

Bill Belichick has led his teams to 19 postseason berths as a head coach, tied with Don Shula for the most postseason berths as an NFL head coach.



NFL HEAD COACHES WITH THE MOST POSTSEASON BERTHS

| Head Coach | Postseason Appearances |
|----------------|------------------------|
| Bill Belichick | 19 |
| Don Shula | 19 |
| Tom Landry | 18 |
| | 17 |

BILL BELICHICK TIES DON SHULA FOR MOST 10-WIN SEA-SONS

Bill Belichick now has 20 10-win seasons as a head coach, including 19 as head coach of New England. His 20 10-win seasons are tied with Don Shula for the most by an NFL head coach.

MOST 10-WIN SEASONS BY A NFL HEAD COACH

| Coach | 10-Win Seasons |
|------------|----------------|
| | 20 |
| Don Shula | 20 |
| Tom Landry | 16 |
| Andy Reid | 16 |

JONES BECOMES 15TH ROOKIE QUARTERBACK TO REACH 3,000 PASSING YARDS AND 20 TDS

QB Mac Jones entered the game with 18 touchdown passes and threw three against the Jaguars. He is the 15th rookie quarterback to reach 3,000 passing yards and 20 touchdown passes and now has 3,837 passing yards with 23 touchdowns

JONES SETS TEAM RECORD FOR A ROOKIE QUARTERBACK WITH 20 TOUCHDOWN PASSES

Jones has 21 touchdown passes to set a team record for most touchdown passes by a Patriots rookie quarterback in team history. Jim Plunkett had 19 touchdown passes during his rookie season in 1971.

JONES TIES ROOKIE MARK FOR MOST GAMES COMPLETING 70 PERCENT OF HIS PASSES

Jones completed at least 70 percent of his passes for the ninth time to join Dak Prescott (2016 with Dallas) for the most games by a rookie quarterback with a 70 percent completion percentage. Jones completed 22-of-33 passes for 73.3 pass completion percentage.

JONES BECOMES 8TH ROOKIE QB TO WIN 10 GAMES

Mac Jones is the 12th rookie quarterback to lead his team to a winning record and the 8th to lead his team to 10 or more wins during his rookie season.

MOST WINS BY A ROOKIE QUARTERBACK (SINCE 1970)

| Player | Year | Wins |
|--------------------|------|------|
| Dak Prescott | 2016 | 13 |
| Ben Roethlisberger | 2004 | 13 |
| Andrew Luck | 2012 | 11 |
| Russell Wilson | 2012 | 11 |
| Matt Ryan | 2008 | 11 |
| Joe Flacco | 2008 | 11 |
| Mac Jones | 2021 | 10 |
| Kyle Orton | 2005 | 10 |
| Robert Griffin 111 | 2012 | 9 |
| Andy Dalton | 2011 | 9 |
| Chris Chandler | | |
| loe Ferguson | 1973 | 9 |

JONES HAS SEVENTH MULTIPLE-TD GAME OF 2021 AND SEC-OND THREE-TOUCHDOWN GAME

QB Mac Jones threw for three touchdowns, with two to WR Kristian Wilkerson and one to WR Jakobi Meyers. It is his seventh multiple-touchdown game of the season and his second three-touchdown game of the season. He also threw for three touchdowns vs. Cleveland on Nov. 14.

JACKSON IS FIRST PATRIOTS PLAYER WITH TWO SEASONS WITH 8 OR MORE PICKS

J.C. Jackson intercepted Jacksonville QB Trevor Lawrence in the second quarter for his 8th pick of the season. He is the only Patriots player with at least two seasons with 8 or more interceptions.

MOST INTS IN A SINGLE SEASON IN PATRIOTS HISTORY

| Player | Season | Interceptions |
|----------------|--------|---------------|
| Ron Hall | 1964 | 11 |
| Asante Samuel | 2006 | 10 |
| J.C. Jackson | 2020 | 9 |
| Ty Law | 1998 | 9 |
| J.C. Jackson | | |
| Ronnie Lippett | 1986 | 8 |
| Mike Havnes | | |

JACKSON TIES NFL FOR MOST PICKS IN FIRST FOUR NFL SEASONS

Jackson has 25 career interceptions, tied with Lester Hayes and Everson Walls for the most interceptions by a player in his first four seasons since 1970.

JACKSON MOVES INTO SOLE POSSESSION OF 9TH PLACE ON THE PATRIOTS INTERCEPTION LIST

Jackson moved ahead of Ronnie Lippett and Nick Buoniconti and into sole possession of 9th place with his 25th career interception. Maurice Hurst is in 8th place with 27 interceptions.

JACKSON HAS HIGHEST TWO-YEAR INTERCEPTION TOTAL IN TEAM HISTORY

Jackson increased his two-year interception total to 17 (9 in 2020 and 8 in 2021) to move past Asante Samuel who had 16 interceptions in 2006 (10) and 2007 (6) for the most interceptions in consecutive seasons for the

FOLK JOINS THE 300 CLUB

Folk entered the week in 10th place on the team's all-time scoring list with 298 points. Folk scored eight points with five extra points and a field goal to move past Randy Moss (302) and Ben Coates (302) into 8th place on the Patriots all-time scoring list.

FOLK EXTENDS STREAK

Folk extended his streak to 54 straight field goals under 50 yards with a 43-yard field goal in the fourth quarter. It is the second-longest streak in NFL history behind 56 straight field goals from inside 50 yards by Ryan Succop from 2014-2017 while with Tennessee. Folk's last miss from inside the 50-yard line was a 45-yard field goal attempt in the 2020 season-opener vs. Miami on Sept. 13.

KENDRICK BOURNE HAS SINGLE-SEASON HIGHS

Kendrick Bourne entered the week with 47 receptions and added five receptions to push his 2021 totals to 52, a single-season personal high mark. He had 49 receptions in 2020 with San Francisco.

MATTHEW SLATER IS SPECIAL

Matthew Slater (10) reached double-digit special teams totals for the 10th time in his career.

SLATER PLAYS IN 205TH GAME WITH THE PATRIOTS

Slater played in his 205th regular season game and has overtaken Stephen Gostkowski for sole possession for fourth place for most games played in New England history. He also played in his 102nd regular season game at Gillette Stadium to tie Gostkowski for second place, behind the 134 games by Tom Brady.

MOST REGULAR SEASON GAMES PLAYED

285......Tom Brady
212......Bruce Armstrong
206......Julius Adams
205......Matthew Slater
204......Stephen Gostkowski

MOST REGULAR SEASON GILLETTE STADIUM GAMES PLAYED FOR THE PATRIOTS

HARRIS' 14 RUSHING TOUCHDOWNS THIS SEASON TIES CURTIS MARTIN FOR SECOND IN FRANCHISE HISTORY

RB Damien Harris capped the Patriots first touchdown drive with a 2-yard touchdown for his 13th touchdown of the season and then culminated the Patriots second drive with a 7-yard touchdown run for his 14th rushing touchdown of the season. His 14 rushing touchdowns are tied with Curtis Martin (1995 and 1996) for the second-most rushing touchdowns in a single season in team history.

MOST RUSHING TOUCHDOWNS/SEASON IN PATRIOTS HISTORY

18......LeGarrette Blount , 2016
14......Damien Harris, 2021
14......Curtis Martin, 1996
14.....Curtis Martin, 1995
13.....BenJarvus Green-Ellis, 2010
13.....Corey Dillon, 2006
12.....Cam Newton, 2020
12.....Stevan Ridley, 2012
12.....Corey Dillon, 2005
12.....Corey Dillon, 2004
12.....Antowain Smith, 2001
12....Steve Grogan, 1976

HARRIS HAD 10TH GAME WITH A RUSHING TOUCHDOWN

Harris has now scored a rushing touchdown in 10 games in 2021, which is tied for second-most in team history. In 2016, RB LeGarrette Blount had 13 games with a rushing touchdown.

HARRIS HAD THIRD GAME WITH MULTIPLE TOUCHDOWNS

Harris had his second straight game and third game of the season with multiple touchdowns. He had three rushing touchdowns vs. Buffalo on Dec. 26 and two vs. the New York Jets on Oct. 24.

RHAMONDRE STEVENSON HAD SECOND 100-YARD GAME

RB Rhamondre Stevenson had his second 100-yard rushing game after finishing with 107 yards on 19 carries for a 5.6-yard average. He had his first 100-yard game vs. Cleveland on Nov. 14 with 100 yards on 20 carries.

STEVENSON HAD SECOND TWO-TOUCHDOWN GAME

Stevenson scored on a 1-yard touchdown run in the third quarter and a 6-yard run in the fourth quarter for his second two-touchdown game of the season. He also scored two touchdowns in the win vs. Cleveland on Nov. 14.

DB MYLES BRYANT REGISTERS SECOND CAREER PICK

DB Myles Bryant celebrated his birthday on Sunday and picked off a Trevor Lawrence pass in the second quarter and returned it 33 yards to the Jacksonville 33-yard line. It was his second career interception. His first pick came at the LA Rams in the second quarter on Dec. 10, 2020.

WR KRISTIAN WILKERSON HAD FIRST NFL RECEPTION AND SCORES TWO TOUCHDOWNS

WR Kristian Wilkerson made his first NFL start after being elevated to the active roster from the practice squad and caught his first NFL reception – a 7-yard pass from QB Mac Jones during the first drive of the game. He caught his first NFL touchdown pass in the second quarter on a 6-yard pass from Jones and then added a second touchdown on a 20-yard reception in the third quarter. Wilkerson finished with 4 receptions for 42 yards and 2 touchdowns.

CHRISTIAN BARMORE HAD FIRST SOLO SACK

DL Christian Barmore registered his first solo sack when he dropped Jack-sonville QB Trevor Lawrence for a 11-yard loss on the last play of the first half. He combined with LB Matthew Judon on a sack of QB Justin Herbert at the LA Chargers on Oct. 31.

LINEUP NOTES

- RB Rhamondre Stevenson returned to action after missing the Buffalo game.
- LB Jamie Collins Sr. made his first start of the season for New England.
- WR Kristian Wilkerson was elevated to the active roster from the practice squad and made his first NFL start.
- Ted Karras moved to center, Yasir Durant to right guard, Mike Onwenu to left guard and Justin Herron to left tackle late in the fourth guarter.



PATRIOTS PROJECTED CONTRIBUTORS: OFFENSE

QB 10



MAC JONES | 6-3 | 214 | ALABAMA

- Was the Patriots first-round draft pick in the 2021 NFL Draft out of Alabama. Tied Joe Burrow for the most completions in his first five NFL games with 135.
- Has completed over 70 percent of his passes in nine of his 16 NFL games.
- Selected as one of four Heisman Trophy finalists.

RB 37



DAMIEN HARRIS | 5-11 | 213 | ALABAMA

- Third-round draft pick out of Alabama in 2019.
- Averaged 6.4 yards per carry on 477 carries in college to set the Alabama alltime career mark (minimum 400 rushes).
- After only seeing action in two games in 2019, Harris played 10 games in 2020 and led the team in rushing with 691 yards with a 5.04-yard average.

RB



BRANDON BOLDEN | 5-11 | 220 |

- Originally made the Patriots as a rookie free agent in 2012
- Played with the Patriots through 2017, then joined Miami in 2018 before returning
- Changed his jersey from #38 to #25 to honor his grandfather Frank Pitts, who played in the NFL for 10 seasons with the Chiefs, Browns and Raiders

76



ISAIAH WYNN | 6-2 | 310 | GEORGIA

- Drafted 23rd overall in 2018, but missed his rookie season after he was placed on IR.
- Started in all 11 games he played in last season before being placed on IR prior to Week 12. Has started in 14 games in 2021.



TED KARRAS | 6-4 | 305 | ILLINOIS

- In is second stint with the Patriots after re-joining the team following a season in Miami in 2020
- Originally a sixth-round draft pick by New England in 2016.
- Has started at both guard spots as well as center during his career. Made his first starts at left guard in 2021.



DAVID ANDREWS | 6-3 | 300 | GEORGIA

- Signed as a rookie free agent in 2015 and has played in 88 games over seven seasons at center.
- Two-time Super Bowl winner with the Patriots.
- Has been named team captain the last five seasons (2017-21).
- Was named to the Patriots All-Decade 2010's team at center.

69



SHAQ MASON | 6-1 | 310 | GEORGIA TECH

- Drafted in fourth round of the 2015 draft, 131st overall out of Georgia Tech.
- Started at right guard in three consecutive Super Bowls (LI, LII, LIII).
- Was named to the Patriots All-Decade 2010's team at guard.



TRENT BROWN | 6-8 | 380 | FLORIDA

- Played left and right tackle for two years at Georgia Military College before transferring to University of Florida for his final two collegiate years.
- Won Super Bowl LIIII with the Patriots as the team's starting left tackle.
- Traded to New England this offseason for the second time in his career.



HUNTER HENRY | 6-5 | 250 | ARKANSAS

- After spending the first five years of his career in Los Angeles with the Chargers Henry signed with the Patriots in the offseason as an unrestricted free agent.
- Coach Belichick has been following Henry's career since the tight end was in high school at Pulaski Academy in Little Rock, Ark., from 2009 to 2013. Belichick has a relationship with Henry's former high school coach, Kevin Kelley.
- Henry wears No. 85 this season, which is a tribute to his former teammate and legendary tight end, Antonio Gates.



JONNU SMITH | 6-3 | 248 | FLORIDA INT.

- 100th pick in the 2017 NFL Draft by the Tennessee Titans out of Florida International
- Coming off his best NFL season with 41 receptions for 448 yards and eight touchdowns.

JAKOBI MEYERS | 6-2 | 200





- Leading the team in receptions (79) and receiving yards (796).
- Played quarterback in high school and threw two touchdown passes in 2020.

NELSON AGHOLOR | 6-0 | 198



Born in Lagos, Nigeria; one of only nine active Nigerian-born players in the NFL

- Spent four seasons in Philadelphia after being selected by the Eagles in the first round of the 2015 NFL Draft and one season with Las Vegas in 2020.
- Recorded nine receptions for 84 yards for the Eagles in Philadelphia's Super Bowl LII victory over New England.
- Emerged in 2020 with a career-high 876 receiving yards and 8 touchdowns on 67.5% of the offensive snaps for the Las Vegas Raiders.

GUNNER OLSZEWSKI | 6-0 | 190





- hopes of an NFL tryout. Signed by the Patriots in 2019 as a rookie free agent.
- Selected to AP First-Team All-Pro for Special Teams in 2020 after averaging 17.3 yards per punt return with a touchdown.



PATRIOTS PROJECTED CONTRIBUTORS: DEFENSE

DL 91



DEATRICH WISE JR. | 6-5 | 275 | ARKANSAS

- Selected in the fourth round of the 2017 NFL Draft by the Patriots and re-signed with New England this offseason.
- Became the first Patriot since Chandler Jones to record a sack in his first two NFL games as a rookie in 2017.
- Has two brothers who play football, Daniel (DT, Washington Football Team) and Solomon (DB, Alcorn State).

DL 93



LAWRENCE GUY | 6-4 | 315 | ARIZONA STATE

- Ten-year NFL veteran with stints with the Packers, Colts, Chargers and Ravens
- Three-time honorable mention All-Pac-10 selection at Arizona State.
- Was named to the Patriots All-Decade team for the 2010's.

DL 92



DAVON GODCHAUX | 6-3 | 311 LSU

- · Fifth-round pick by the Dolphins out of LSU.
- Calls former Patriots nose tackle Vince Wilfork a "mentor" after training with him this
 offseason in South Florida.
- His hometown of Plaquemine, Louisiana honored him in 2017 by making May 9th "Davon Godchaux Day"

LB 9



MATTHEW JUDON | 6-23 | 261 | GRAND VALLEY STATE

- Drafted by the Ravens in the fifth round of the 2016 NFL Draft out of Grand Valley State.
- · Earned his third straight Pro Bowl in 2021.
- · Signed with the Patriots this offseason as an unrestricted free agent.
- · Chose number 9 in New England to represent his nine siblings.

LB 53



KYLE VAN NOY | 6-3 | 250 | BRIGHAM YOUNG

- Returned to New England this offseason after spending 2020 playing for the Miami Dolphins.
- Served as captain and tallied six sacks last season.
- · Won two Super Bowls with New England in 2016 and 2018.

LB 54



DONT'A HIGHTOWER | 6-3 | 260 | ALABAMA

- Returned to the Patriots this year after opting out of the 2020 season.
- Nicknamed "Mr. February" for making significant plays in the Patriots' last three Super Bowl victories.
- Played four different positions in high school: tight end, running back, defensive end and linebacker.

S 32



DEVIN MCCOURTY | 5-10 | 195 | RUTGERS

- Named captain every year since 2011, his second season in the NFL.
- Was named to the Patriots 2010's All-Decade team as a safety.
- Has started every game he has played in since entering the NFL.
- Led the team in snaps last season (1051).

DB 21



ADRIAN PHILLIPS | 5-11 | 210 | TEXAS

- Led the team in tackles last year (107), his first season with the Patriots.
- An extremely versatile defensive player, Phillips made the Pro Bowl as a special teamer in 2018 with the Chargers.
- Phillips' wife, Camille, is a pediatrician, joining Shahrzad Slater, wife of Matthew Slater, and Michelle Powell, wife of Devin McCourty, as other Patriots wives in the medical field.

DB 27



J.C. JACKSON | 6-1 | 198 | MARYLAND

- Signed as a rookie free agent in March of 2018 of out of Maryland and earned his first Pro Bowl berth in 2021.
- Led the team in interceptions last season with nine, trailing on Miami's Xavier Howard (10) for most in the NFL. Is second in the NFL in 2021 with 8 picks.
- Jackson is first in the NFL with 25 interceptions since entering the NFL in 2018.

DB 23



KYLE DUGGER | 6-2 | 220 | LENOIR-RHYNE

- Drafted by New England in the second round of the 2020 NFL Draft out of Lenoir-Rhyne.
- Awarded the 2020 Cliff Harris Award, which is given to the best defensive player in NCAA Division II football.
- Was the highest drafted defensive back from a Division II school since S Danieal Manning was drafted by Chicago in 2006 in the second round out of Abilene Christian.



INDIVIDUAL AND TEAMNOTES



ROBERT KRAFT CHAIRMAN 8 CEO

6

10

SUPER BOWL WINS

CONFERENCE TITLES

THE MOST BY ANY SINGLE OWNER IN PRO FOOTBALL HISTORY

FASTEST OWNER IN NFL HISTORY TO REACH

300 WINS

23-YEAR

SEASON TICKET HOLDER
BEFORE BUYING THE TEAM IN 1994

Under Kraft's leadership since he purchased the team in 1994, the Patriots have experienced one of the most dramatic turnarounds in the history of sports.

Kraft has led the two most dominant decades in NFL history in terms of overall wins – 141 (2010-19) and 126 (2000-09).

Kraft is the most successful owner since he purchased the team in 1994 in terms of wins (341), division titles (19), winning percentage (.688), playoff wins (33) and playoff seasons (22).



Since Robert Kraft purchased the team in 1994, the Patriots have experienced one of the most dramatic turnarounds in the history of sports. In his 28 seasons of ownership, he has transformed one of the league's least successful clubs into what many observers view as a model NFL franchise. In the five seasons immediately preceding his purchase (1989-93), the Patriots were a moribund team, winning just 19 of 80 games (.238 pct.), the worst record in the NFL over that span. When he bought the franchise on Jan. 21, 1994, Kraft announced his intention



to bring a championship to New England, a tall order considering the team's previous success rate. But under Kraft's leadership, the Patriots have won more division titles (19), conference crowns (10) and Super Bowl championships (6) than any other NFL team. Additionally, the Patriots have achieved the most winning seasons (24) and are tied with Pittsburgh for the fewest losing seasons (3) since Kraft assumed ownership beginning in 1994. Super Bowl LIII was the 10th Super Bowl appearance since Kraft purchased the team, a period during which no other team has appeared in more than four Super Bowls. In Kraft's 28 seasons, the Patriots have qualified for the playoffs 22 times, more than doubling the franchise's accomplishments during its first 34 seasons, and finished with a winning record 24 times.

SINCE ROBERT KRAFT PURCHASED THE TEAM IN 1994

| THE ' | | IN 199 | | |
|--|--|----------|--------------|--------------|
| TOTAL VICTORIES SINC | E 1994 (R | EGULAR | SEASO | N) |
| New England Patriots | | | | |
| Green Bay Packers | | | | |
| Pittsburgh Steelers | | | | |
| TOTAL VICTORIES SINC | E 1994 (II | NCL. PO | STSEAS | ON) |
| New England Patriots | | | | |
| Green Bay Packers | | | | |
| Pittsburgh SteelersIndianapolis Colts | | | | |
| • | | | | |
| MOST HOME VICTORIES | | , | | |
| New England Patriots Green Bay Packers | | | | |
| Pittsburgh Steelers | | | | |
| Denver Broncos | | | | |
| WINNING PERCENTAGE | SINCE 19 | 994 (INC | L. POST | SEASON |
| TEAM | W | L | T | Pct. |
| New England Patriots | 341 | 155 | 0 | .688 |
| Green Bay Packers | 310 | 176 | 2 | .637 |
| Pittsburgh Steelers | 302 | 178 | 3 | .628 |
| Indianapolis Colts | 277 | 203 | 0 | .577 |
| PLAYOFF WINNING PER | CENTAGI | E SINCE | 1994 | |
| TEAM | W | L | T | Pct. |
| New England Patriots | 33 | 15 | 0 | .688 |
| Denver Broncos Tampa Bay Buccaneers | 14 9 | 9 6 | 0 | .609 .600 |
| Baltimore Ravens | 16 | 11 | 0 | .593 |
| New York Giants | 10 | 7 | Ö | .588 |
| SUPER BOWL CHAMPIO | MCUIDO | CINCE 40 | 204 | |
| New England Patriots | | | | |
| Denver Broncos | | | | |
| Baltimore Ravens | | | | |
| | | | | |
| Green Bay Packers | | | | |
| | | | | 2 |
| Green Bay Packers | | | | |
| Green Bay Packers Pittsburgh Steelers | | | | |
| Green Bay Packers Pittsburgh Steelers N.Y. Giants Tampa Bay Buccaneers | | | | |
| Green Bay Packers Pittsburgh Steelers N.Y. Giants Tampa Bay Buccaneers | ONSHIPS | SINCE 1 | 994 | |
| Green Bay Packers Pittsburgh Steelers N.Y. Giants Tampa Bay Buccaneers CONFERENCE CHAMPIC | ONSHIPS | SINCE 1 | 994 | 2 |
| Green Bay Packers Pittsburgh Steelers N.Y. Giants Tampa Bay Buccaneers CONFERENCE CHAMPIC New England Patriots | ONSHIPS | SINCE 1 | 994 | 2 |
| Green Bay Packers Pittsburgh Steelers N.Y. Giants Tampa Bay Buccaneers CONFERENCE CHAMPIC New England Patriots Pittsburgh Steelers | ONSHIPS | SINCE 1 | 994 | 2 |
| Pittsburgh Steelers N.Y. Giants Tampa Bay Buccaneers CONFERENCE CHAMPIC New England Patriots Pittsburgh Steelers Denver Broncos Los Angeles Rams Green Bay Packers | ONSHIPS | SINCE 1 | 994 | 10 |
| Pittsburgh Steelers N.Y. Giants Tampa Bay Buccaneers CONFERENCE CHAMPIC New England Patriots Pittsburgh Steelers Denver Broncos Los Angeles Rams Green Bay Packers N.Y. Giants | ONSHIPS | SINCE 1 | 994 | 10 |
| Green Bay Packers Pittsburgh Steelers N.Y. Giants Tampa Bay Buccaneers CONFERENCE CHAMPIC New England Patriots Pittsburgh Steelers Denver Broncos Los Angeles Rams Green Bay Packers N.Y. Giants San Francisco 49ers | DNSHIPS | SINCE 1 | 994 | 10 |
| Pittsburgh Steelers N.Y. Giants Tampa Bay Buccaneers CONFERENCE CHAMPIC New England Patriots Pittsburgh Steelers Denver Broncos Los Angeles Rams Green Bay Packers N.Y. Giants | DNSHIPS | SINCE 1 | 994 | 10 |
| Green Bay Packers | ONSHIPS | SINCE 1 | 994 | 11 |
| Pittsburgh Steelers N.Y. Giants Tampa Bay Buccaneers CONFERENCE CHAMPIC New England Patriots Pittsburgh Steelers Denver Broncos Los Angeles Rams Green Bay Packers N.Y. Giants San Francisco 49ers Seattle Seahawks DIVISION CHAMPIONSE New England Patriots | ONSHIPS HIPS SINC | SINCE 1 | 994 | |
| Pittsburgh Steelers N.Y. Giants Tampa Bay Buccaneers CONFERENCE CHAMPIC New England Patriots Pittsburgh Steelers Denver Broncos Los Angeles Rams Green Bay Packers N.Y. Giants San Francisco 49ers Seattle Seahawks DIVISION CHAMPIONSI- New England Patriots Green Bay Packers Green Bay Packers Green Bay Packers | ONSHIPS HIPS SINC | SINCE 1 | 994 | |
| Green Bay Packers Pittsburgh Steelers N.Y. Giants Tampa Bay Buccaneers CONFERENCE CHAMPIC New England Patriots Pittsburgh Steelers Denver Broncos Los Angeles Rams Green Bay Packers N.Y. Giants San Francisco 49ers Seattle Seahawks DIVISION CHAMPIONSE New England Patriots Green Bay Packers Pittsburgh Steelers | ONSHIPS HIPS SINC | SINCE 1 | 994 | |
| Pittsburgh Steelers N.Y. Giants Tampa Bay Buccaneers CONFERENCE CHAMPIC New England Patriots Pittsburgh Steelers Denver Broncos Los Angeles Rams Green Bay Packers N.Y. Giants San Francisco 49ers Seattle Seahawks. DIVISION CHAMPIONSI- New England Patriots Green Bay Packers Pittsburgh Steelers Pittsburgh Steelers Indianapolis Colts | ONSHIPS | SINCE 1 | 994 | |
| Pittsburgh Steelers Pittsburgh Steelers N.Y. Giants Tampa Bay Buccaneers CONFERENCE CHAMPIC New England Patriots Pittsburgh Steelers Denver Broncos Los Angeles Rams Green Bay Packers N.Y. Giants San Francisco 49ers Seattle Seahawks DIVISION CHAMPIONSE New England Patriots Green Bay Packers Pittsburgh Steelers Indianapolis Colts PLAYOFF VICTORIES SII | ONSHIPS HIPS SINC | SINCE 1 | 994 | |
| PLAYOFF VICTORIES SII N.Y. Green Bay Packers N.Y. Giants Tampa Bay Buccaneers New England Patriots Denver Broncos Los Angeles Rams Green Bay Packers N.Y. Giants San Francisco 49ers Seattle Seahawks DIVISION CHAMPIONSINES New England Patriots PLAYOFF VICTORIES SII New England Patriots New England Patriots PLAYOFF VICTORIES SII New England Patriots New England Patriots New England Patriots New England Patriots PLAYOFF VICTORIES SII New England Patriots | ONSHIPS HIPS SINC | SINCE 1 | 994 | |
| Pittsburgh Steelers Pittsburgh Steelers N.Y. Giants Tampa Bay Buccaneers CONFERENCE CHAMPIC New England Patriots Pittsburgh Steelers Denver Broncos Los Angeles Rams Green Bay Packers N.Y. Giants San Francisco 49ers Seattle Seahawks DIVISION CHAMPIONSE New England Patriots Green Bay Packers Pittsburgh Steelers Indianapolis Colts PLAYOFF VICTORIES SII New England Patriots Green Bay Packers PLAYOFF VICTORIES SII New England Patriots Green Bay Packers Green Bay Packers PLAYOFF VICTORIES SII New England Patriots Green Bay Packers | ONSHIPS HIPS SINC | SINCE 1 | 994 | |
| Green Bay Packers Pittsburgh Steelers N.Y. Giants Tampa Bay Buccaneers CONFERENCE CHAMPIC New England Patriots Pittsburgh Steelers Denver Broncos Los Angeles Rams Green Bay Packers N.Y. Giants San Francisco 49ers Seattle Seahawks DIVISION CHAMPIONSE New England Patriots Green Bay Packers PITTS DIVISION CHAMPIONSE Indianapolis Colts PLAYOFF VICTORIES SII New England Patriots Green Bay Packers PLAYOFF VICTORIES SII New England Patriots Green Bay Packers PITTS DIVISION CHAMPIONSE SII New England Patriots Green Bay Packers PITTS DIVISION CHAMPIONSE SII New England Patriots Green Bay Packers PITTS DIVISION CHAMPIONSE SII New England Patriots | ONSHIPS HIPS SINC | SINCE 1 | 994 | |
| Green Bay Packers | ONSHIPS HIPS SINC | SINCE 1 | 994 | |
| PLAYOFF VICTORIES ALL Pittsburgh Steelers N.Y. Giants Tampa Bay Buccaneers CONFERENCE CHAMPIC New England Patriots Pittsburgh Steelers Denver Broncos Los Angeles Rams Green Bay Packers N.Y. Giants San Francisco 49ers Seattle Seahawks DIVISION CHAMPIONSE New England Patriots Green Bay Packers Pittsburgh Steelers Indianapolis Colts PLAYOFF VICTORIES SII New England Patriots Green Bay Packers Pittsburgh Steelers Pittsburgh Steelers Playoff Victories SII New England Patriots Baltimore Ravens PLAYOFF VICTORIES AL | ONSHIPS HIPS SINC | SINCE 1 | 994 | |
| PLAYOFF VICTORIES AL ROYN, Giants Pittsburgh Steelers | NCE 1994 L TIME (1933-pres | SINCE 1: | 994 | |
| PLAYOFF VICTORIES SI New England Patriots Freen Bay Packers Pittsburgh Steelers Pittsburgh Steelers Pittsburgh Steelers Denver Broncos Los Angeles Rams Green Bay Packers N.Y. Giants San Francisco 49ers Seattle Seahawks PLAYOFF VICTORIES SII Rooney Family, Pittsburgh Green Bay Packers PLAYOFF VICTORIES AL Rooney Family, Pittsburgh Green Bay Packers (1919-p | NCE 1994 L TIME (1933-pres | SINCE 1 | 994 | |
| Pittsburgh Steelers N.Y. Giants Tampa Bay Buccaneers CONFERENCE CHAMPIC New England Patriots Pittsburgh Steelers Denver Broncos Los Angeles Rams Green Bay Packers N.Y. Giants San Francisco 49ers Seattle Seahawks DIVISION CHAMPIONSI New England Patriots Green Bay Packers PITTSBURGH Steelers Indianapolis Colts PLAYOFF VICTORIES SII Roenen Bay Packers Pittsburgh Steelers PITTSBURGH ST | NCE 1994 L TIME (1933-presoresent)d Patriots | SINCE 1: | 994 | |
| Green Bay Packers | NCE 1994 L TIME (1933-pres present)d Patriots | SINCE 1. | 994 | |
| PLAYOFF VICTORIES SIL Rooney Family, Pittsburgh Steelers | NCE 1994 L TIME (1933-presoresent)d Patriots | SINCE 1. | 994 | |
| Green Bay Packers Pittsburgh Steelers N.Y. Giants Tampa Bay Buccaneers CONFERENCE CHAMPIC New England Patriots Pittsburgh Steelers Denver Broncos Los Angeles Rams Green Bay Packers San Francisco 49ers Seattle Seahawks DIVISION CHAMPIONSE New England Patriots Green Bay Packers PLAYOFF VICTORIES SII New England Patriots Green Bay Packers PITTS VICTORIES SII New England Patriots Baltimore Ravens PLAYOFF VICTORIES AL Rooney Family, Pittsburgh Green Bay Packers (1919-p Robert Kraft, New England Patriots PLAYOFF GAMES PLAYE New England Patriots PLAYOFF GAMES PLAYE Regland Patriots Green Bay Packers | NCE 1994 L TIME (1933-presort)d Patriots | SINCE 1 | 994 | |
| PLAYOFF VICTORIES SIL Rooney Family, Pittsburgh Steelers | NCE 1994 L TIME (1933-presort)d Patriots | SINCE 1. | 994 sent) | |
| Green Bay Packers | NCE 1994 L TIME (1933-pres present)d Patriots | SINCE 1. | 994 sent) | |
| Green Bay Packers Pittsburgh Steelers NY. Giants Tampa Bay Buccaneers NY. Giants Tampa Bay Buccaneers Pittsburgh Steelers Pittsburgh Steelers Pittsburgh Steelers Denver Broncos Los Angeles Rams Green Bay Packers NY. Giants San Francisco 49ers San Francisco 49ers Seattle Seahawks PIVISION CHAMPIONSI New England Patriots Green Bay Packers Pittsburgh Steelers Indianapolis Colts PLAYOFF VICTORIES SII Rooney Family, Pittsburgh Green Bay Packers (1919-p Robert Kraft, New Englan PLAYOFF GAMES PLAYE New England Patriots Green Bay Packers (1919-p Robert Kraft, New Englan PLAYOFF GAMES PLAYE New England Patriots Green Bay Packers Pittsburgh Steelers Indianapolis Colts PLAYOFF SEASONS SIN | NCE 1994 L TIME (1933-presoresent)d Patriots (1951)d Patriots (| SINCE 1. | 994 sent) | |
| Green Bay Packers Pittsburgh Steelers NY. Giants Tampa Bay Buccaneers NY. Giants Tampa Bay Buccaneers Pittsburgh Steelers Pittsburgh Steelers Pittsburgh Steelers Denver Broncos Los Angeles Rams Green Bay Packers N.Y. Giants San Francisco 49ers Seattle Seahawks PIVISION CHAMPIONSE New England Patriots Green Bay Packers Pittsburgh Steelers Indianapolis Colts PLAYOFF VICTORIES SIIN Rooney Family, Pittsburgh Green Bay Packers (1919-p Robert Kraft, New Englan PLAYOFF GAMES PLAYE New England Patriots Green Bay Packers PITTSBURGHER STEELER PLAYOFF GAMES PLAYE New England Patriots Green Bay Packers Pittsburgh Steelers PITTSBURGHER STEELER PLAYOFF GAMES PLAYE New England Patriots Green Bay Packers Pittsburgh Steelers PITTSBURGHER STEALER PLAYOFF SEASONS SINE PLAYO | NCE 1994 L TIME (1933-presoresent)d Patriots (1951)d Patriots (| SINCE 1. | 994 sent) | |
| Green Bay Packers Pittsburgh Steelers NY. Giants Tampa Bay Buccaneers NY. Giants Tampa Bay Buccaneers Pittsburgh Steelers Pittsburgh Steelers Pittsburgh Steelers Denver Broncos Los Angeles Rams Green Bay Packers NY. Giants San Francisco 49ers San Francisco 49ers Seattle Seahawks PIVISION CHAMPIONSI New England Patriots Green Bay Packers Pittsburgh Steelers Indianapolis Colts PLAYOFF VICTORIES SII Rooney Family, Pittsburgh Green Bay Packers (1919-p Robert Kraft, New Englan PLAYOFF GAMES PLAYE New England Patriots Green Bay Packers (1919-p Robert Kraft, New Englan PLAYOFF GAMES PLAYE New England Patriots Green Bay Packers Pittsburgh Steelers Indianapolis Colts PLAYOFF SEASONS SIN | NCE 1994 L TIME (1933-presoresent)d Patriots | SINCE 1. | 994 | |

DYNASTY VS. DYNASTY

Of all the great teams throughout the Super Bowl era, the New England Patriots and the San Francisco 49ers have set a standard of extended excellence above all of the others.

| 49ERS (1981-98) | | PATRIOTS (2001-2019) |
|-----------------|------------------------|----------------------|
| 5 | Super Bowl Appearances | 9 |
| 5 | Super Bowl Titles | 6 |
| 10 in 18 years | Conference Title Games | 13 in 19 years |
| 22-11 (.667) | Playoff Record | 30-11 (.732) |
| 13 | Division Titles | 17 |
| 16 | Playoff Seasons | 17 |
| 207-72-1 (.741) | Regular Season Record | 232-72 (.763) |
| 108 | Pro Bowl Selections | 94 |
| 21 in 18 years | Home Playoff Games | 24 in 19 years |
| 13 in 18 years | First-Round Byes | 13 in 19 years |
| 4 in 18 years | Playoff One-and-Dones | 3 in 19 years |
| 122 (1990-99) | Most Wins in a Decade | 141 (2010-19) |

| | Pre-Kraft | Pre-Kraft | Kraft Era |
|---------------------|-----------|-----------|-----------|
| | 1960-93 | 1989-93 | 1994-21 |
| Overall Record | 225-276-9 | 19-61 | 341-155 |
| Winning Pct. | .450 | .238 | .688 |
| Super Bowl Titles | 0 | 0 | 6 |
| Conference Titles | 1 | 0 | 10 |
| Division Titles | 3 | 0 | 19 |
| Playoff Seasons | 6 | 0 | 22 |
| Playoff Record | 4-6 | | 33-15 |
| Home Playoff Games | 1 | 0 | 27 |
| Home Playoff Record | 0-1 | | 23-4 |
| | | | |

WHAT TO LOOK FOR IN 2021

Robert Kraft has 33 career postseason wins as an owner, third most in NFL history behind the Rooney Family in Pittsburgh (36) and the Green Bay Packers (36). Kraft needs three postseason wins in 2021 to match the Rooney family and the Green Bay Packers for the most postseason wins in NFL history.





TEN CONFERENCE TITLES

The 2018 AFC Championship marked the 10th conference championship for Robert Kraft as Patriots owner. His 10 conference crowns are more than any other owner in the Super Bowl Era (since 1966).

MOST CONFERENCE CHAMPIONSHIPS BY AN OWNER IN SUPER BOWL ERA

| Owner | TEAM | # | SEASONS | SUPER BOWL APPEARANCES |
|----------------------|----------------------|----|-------------------------------|---------------------------------|
| Robert Kraft | New England | 10 | 1996, 2001, 2003, 2004, 2007 | XXXI, XXXVI, XXXVIII, XXXIX, |
| | | | 2011, 2014, 2016, 2017, 2018 | XLII, XLVI, XLIX, LI, LII, LIII |
| Pat Bowlen | Denver | 7 | 1986, 1987, 1989, 1997, 1998, | XXI, XXII, XXIV, XXXII, |
| | | | 2013, 2015 | XXXIII, XLVIII, 50 |
| Jack Kent Cooke | Washington | 5 | 1972, 1982, 1983, 1987, 1991 | VII, XVII, XVIII, XXII, XXVI |
| Al Davis | Oakland/L.A. Raiders | 5 | 1967, 1976, 1980, 1983, 2002 | II, XI, XV, XVIII, XXXVII |
| Eddie DeBartolo | San Francisco | 5 | 1981, 1984, 1988, 1989, 1994 | XVI, XIX, XXIII, XXIV, XXIX |
| Clint Murchison | Dallas | 5 | 1970, 1971, 1975, 1977, 1978 | V, VI, X, XII, XIII |
| Packers Stockholders | Green Bay | 5 | 1966, 1967, 1996, 1997, 2010 | I, II, XXXI, XXXII, XLV |
| Joe Robbie | Miami | 5 | 1971, 1972, 1973, 1982, 1984 | VI, VII, VIII, XVII, XIX |

A WINNING TRADITION I

Robert Kraft won his 300th game overall as owner of the New England Patriots against Miami on Sept. 30, 2018. Kraft reached the milestone in his 25th NFL season and in his 432nd game, the fastest an owner has reached the milestone. Al Davis of the Raiders accomplished the feat in 495 games (31 seasons) while Pat Bowlen of Denver reached 300 career wins in 501 games (30 seasons).

A WINNING TRADITION II

Kraft's winning percentage with the Patriots (.688) since taking over the team in 1994 is the highest among all owners/ownership groups with at least 200 wins (regular and postseason) with one team. He is one of just four owners with at least 200 wins and a winning percentage over .600.

| Owner | Team | Years | Winning Pct. |
|----------------------|-----------------|--------------|--------------|
| Robert Kraft | Patriots | 1994-present | .688 |
| Eddie DeBartolo, Jr. | 49ers | 1977-1999 | .636 |
| Clint Murchison, Jr. | Cowboys | 1960-1983 | .634 |
| Joe Robbie | Dolphins | 1966-1989 | .609 |
| Pat Bowlen | Broncos | 1984-2018 | .596 |

ALL-TIME POSTSEASON WINS

Robert Kraft has 33 career postseason wins, which are the third-most in NFL history.

| OWNERSHIP | YEARS | WINS |
|--|-------|------|
| The Rooney Family, Pittsburgh (1933-present) | 89 | 36 |
| Green Bay Packers (1919-present) | 103 | 36 |
| Robert Kraft, New England (1994-present) | 28 | 33 |
| The Mara Family, N.Y. Giants (1925-present) | 97 | 24 |
| Eddie DeBartolo, Jr., San Francisco (1977-1999). | 23 | 22 |
| Al Davis, Oakland/Los Angeles (1972-2011) | 40 | 21 |
| Pat Bowlen, Denver (1984-2018) | 35 | 21 |

KRAFT PASSES OTHER OWNERS

The Patriots have 341 wins overall under Robert Kraft. He has produced more victories than every other Patriots owner combined. Under Kraft, the Patriots are 341-155 overall since he purchased the team in 1994. Kraft's predecessors in the owner's office went 225-276-9 in the 34 years prior to his purchase of the team.

CONTINUITY BREEDS SUCCESS

New England is the first team in NFL history to win six Super Bowls with the same owner (Robert Kraft), head coach (Bill Belichick) and quarterback (Tom Brady).

PATRIOTS IN THE PLAYOFFS

The Patriots have qualified for the playoffs 28 times in their 62-year history. Twenty-two of those playoff berths have come in the 28 seasons since Robert Kraft purchased the team in 1994, a dramatic contrast to the six total playoff berths the team earned in its first 34 years of existence. The Patriots have won 22 division crowns.

PATRIOTS PLAYOFF SEASONS (28)

| Year | How Qualified | Seed | Rec. | Result |
|-------|---------------------------|------|------|-----------------------|
| 2021 | TBD | TBD | TBD | TBD |
| 2019 | Division Champions | 3 | 0-1 | Wild Card Round |
| 2018 | Division Champions | 2 | 3-0 | Super Bowl Champions |
| 2017 | Division Champions | 1 | 2-1 | AFC Champions |
| 2016 | Division Champions | 1 | 3-0 | Super Bowl Champions |
| 2015 | Division Champions | 2 | 1-1 | AFC Championship Game |
| 2014 | Division Champions | 1 | 3-0 | Super Bowl Champions |
| 2013 | Division Champions | 2 | 1-1 | AFC Championship Game |
| 2012 | Division Champions | 2 | 1-1 | AFC Championship Game |
| 2011 | Division Champions | 1 | 2-1 | AFC Champions |
| 2010 | Division Champions | 1 | 0-1 | AFC Divisional Round |
| 2009 | Division Champions | 3 | 0-1 | Wild Card Round |
| 2007 | Division Champions | 1 | 2-1 | AFC Champions |
| 2006 | Division Champions | 4 | 2-1 | AFC Championship Game |
| 2005 | Division Champions | 4 | 1-1 | AFC Divisional Round |
| 2004 | Division Champions | 2 | 3-0 | Super Bowl Champions |
| 2003 | Division Champions | 1 | 3-0 | Super Bowl Champions |
| 2001 | Division Champions | 2 | 3-0 | Super Bowl Champions |
| 1998 | Wild Card | 6 | 0-1 | Wild Card Round |
| 1997 | Division Champions | 3 | 1-1 | AFC Divisional Round |
| 1996 | Division Champions | 2 | 2-1 | AFC Champions |
| 1994 | Wild Card | 5 | 0-1 | Wild Card Round |
| 1986 | Division Champions | 3 | 0-1 | AFC Divisional Round |
| 1985 | Wild Card | 5 | 3-1 | AFC Champions |
| 1982* | 16-Team Format | 7 | 0-1 | First Round |
| 1978 | Division Champions | 2 | 0-1 | AFC Divisional Round |
| 1976 | Wild Card | 4 | 0-1 | AFC Divisional Round |
| 1963 | Division Champions | | 1-1 | AFL Championship Game |

*-Strike Year | Bold indicates Kraft era

37-21 Record

A MODEL OF CONSISTENCY

Since Kraft took ownership of the team in 1994, the Patriots have had just three head coaches - Bill Parcells (1994-96), Pete Carroll (1997-99) and current head coach Bill Belichick (2000-present). The only team with fewer head coaches since 1994 is the Pittsburgh Steelers, who have had two: Bill Cowher (1992-2006) and Mike Tomlin (2007-present).

FEWEST HEAD COACHES SINCE 1994 AFC EAST HEAD COACHES SINCE 1994

| Pittsburgh2 | New England3 |
|--------------------|--------------|
| New England3 | N.Y. Jets10 |
| Baltimore Ravens*3 | Buffalo10 |
| NFL average7.4 | Miami12 |

*Since 1996

PATRIOTS POINTS OF INTEREST IN 2021

PATRIOTS

- The New England Patriots are tied with the Pittsburgh Steelers for the most Super Bowl wins in the NFL with six.
- The Patriots have played in 11 Super Bowls, the most by any team in NFL history. Dallas, Denver and Pittsburgh have played in eight.
- The Patriots are third in NFL history with 15 Conference Championship Game appearances, one behind the 16 by Pittsburgh and San Francisco.
- The New England Patriots have 37 postseason victories, the most in NFL history. Pittsburgh is second with 36 playoff wins all-time.
- The New England Patriots earned seven No. 1 seeds, behind Denver (8) and San Francisco (9) since playoff seeding began in 1975.
- The Patriots earned a first-round playoff bye an NFL-best 14 times since 1990. Pittsburgh and San Francisco are second with nine byes since 1990. New England is the only team in NFL history with nine straight first-round byes (2010-18).
- The Patriots have played in 58 postseason games, fourth-most in NFL history behind Dallas (63), Pittsburgh (62) and Green Bay (60).
 The Patriots need to play in two more postseason games in 2021 to become the fourth NFL team to play in 60 postseason games.
- The Patriots are second with 13 seasons of 12 wins since 1970, behind San Francisco's 14 seasons with 12 victories
- New England has won 13 games in a single season seven times in franchise history. Only San Francisco has more 13-win seasons with 10.
- The New England Patriots have won 14 or more games in a season five times, most in NFL history. San Francisco is second with four 14-win seasons
- New England has 28 undefeated months since 2000, most in the NFL over that span. Green Bay is second with 20 undefeated months during that time.
- The Patriots have 35 winning seasons since 1970, second all-time behind Pittsburgh's 37



- The Patriots have 566 total victories, the fourth-most wins since 1960, behind the 576 wins by Pittsburgh, the 572 wins by Dallas and the 567 wins by Green Bay.
- New England (1,006) played in their 1,000 games in franchise history (regular season and playoffs combined) against Cleveland on Nov. 14, 2021 and became the first original AFL team to play in 1,000 games.
- With rookie free agent K Quinn Nordin making the initial 53-man roster in 2021, the Patriots have now had a rookie free agent make the opening day roster for the 18th straight season, the third-longest streak in the NFL. The L.A. Chargers have had a rookie free agent make their opening day roster for 25 straight seasons and Indianapolis has had a rookie free agent make their opening day roster for 23 straight seasons.
- The Patriots have finished in the top 10 for fewest points allowed in each of the last nine seasons (2012-2020) and need to accomplish the feat in 2021 to tie Tampa Bay, who became the last team to reach 10 straight seasons (1996-2005) for the fewest points allowed. The 2021 Patriots are first in the NFL with 16.9 points allowed per game.





PATRIOTS PRO BOWL SELECTIONS

THREE PATRIOTS SELECTED TO NFL PRO BOWL





J.C. JACKSON
1ST PRO BOWL SELECTION

New England Patriots cornerback J.C. Jackson, linebacker Matthew Judon and special teams captain Matthew Slater have been selected to represent the New England Patriots in the 2022 NFL Pro Bowl. The 2022 Pro Bowl will be played on Sunday, Feb. 6 at Allegiant Stadium in Las Vegas.

Jackson earned his first Pro Bowl berth. His eight interceptions this season are the second-most in the NFL, behind Dallas' Trevon Diggs (11). Jackson has the most interceptions since entering the NFL in 2018 as a rookie free agent out of Maryland with 25 picks. Those 25 interceptions in his first four NFL seasons are tied with Lester Hayes (25) and Everson Walls (25) for the most by a player in his first four seasons since 1970.



MATTHEW JUDON 3RD PRO BOWL SELECTION

Judon is headed to his third straight Pro Bowl and first with the Patriots. He has a career-high 12 ½ sacks this season and is tied with Chandler Jones and Mike Vrabel for the most sacks in a season under Bill Belichick. Judon signed with the Patriots last offseason as an unrestricted free agent from Baltimore. He originally entered the NFL as a fifth-round draft pick by the Ravens out of Grand Valley State in the 2016 NFL Draft.




MATTHEW SLATER
10TH PRO BOWL SELECTION

Slater has been named to his 10th career Pro Bowl as a special teams player, extending his record for most special teams Pro Bowl honors in NFL history. Steve Tasker is second with seven. Slater moved out of a tie with John Hannah (9) for sole possession for the second-most Pro Bowl selections in franchise history, behind the 14 by Tom Brady. The former fifth-round draft pick out of UCLA earned a roster position with the Patriots as a rookie in 2008 with his contributions on special teams. Entering the 2011 season, teammates elected him as their special teams captain. That year, he was also selected to his first Pro Bowl. Since then, he has earned special teams captain honors to start each season. In addition, he has been voted to the Pro Bowl every year since 2011, except 2018.

2021 TEAM NOTES

2021 TEAM CAPTAINS



2021 TEAM CAPTAINS WERE ELECTED BY TEAMMATES

OFFENSE

C David Andrews and RB James White

DEFENSE

LB Dont'a Hightower and DB Devin McCourty

SPECIAL TEAMS

WR Matthew Slater

McCourty and Slater were chosen captains for the 11th consecutive season. Andrews is a captain for the fifth straight year, and Hightower and White were elected for the fourth time.

DIFFERENT POSITIONS

7 BEGAN CAREERS PLAYING A DIFFERENT SPOTS

JAKOB JOHNSON – Moved from a college linebacker and tight end at Tennessee to an NFL fullback.

BRANDON KING – Moved from safety and defensive end at Auburn to a linebacker in the NFL.

JAKOBI MEYERS – Moved from a quarterback during his first year at North Carolina State to a wide receiver.

GUNNER OLSZEWSKI – Moved from a defensive back at Bemidji State to an NFL wide receiver and kick/punt returner.

MIKE ONWENU – Onwenu began his collegiate career at Michigan as a defensive lineman before switching to offensive line following his freshman season.

HARVEY LANGI – Began college career at Utah as a running back before moving to a linebacker and defensive end at BYU.

RONNIE PERKINS – Perkins moved from a defensive lineman at Oklahoma to an NFL linebacker.

GONE AND BACK

26 players have had at least two stints with New England since 2000 (on the active roster with the Patriots for at least one game in each stint; on the active roster with another team for at least one game in between). That is tied with Seattle for the most in that category. In 2021, the Patriots have five such players returning for a second stint: Trent Brown, Jamie Collins (3 stints), Ted Karras, Harvey Langi and Kyle Van Noy. In addition, Brandon Bolden and Brian Hoyer (3 stints) are two other players on the active roster that have had at least two stints with the team.

PLAYERS WITH MULTIPLE STINTS IN NEW ENGLAND

| Player | Years |
|--|--|
| Tully Banta-Cain | 2003-06, 2009-10 |
| Caleb Benenoch | |
| Martelllus Bennett | 2016, 2017 |
| LeGarrett Blount | 2013, 2014-16 |
| Brandon Bolden | 2012-17, 2019-21 |
| Deion Branch | 2002-05, 2010-12 |
| Chad Brown | 2005, 2007 |
| Trent Brown | 2018, 2021 |
| Andre Carter | |
| Patrick Chung | 2009-12, 2014-19 |
| Thomas Clayton | 2010, 2010 |
| Michael Cloud | 2003, 2005 |
| Jamie Collins | 2013-16, 2019, 2021 |
| | 2015-16, 2017 |
| Brian Hover | 2009-11, 2017-18, 2020-21 |
| Dilaii Hoyei | |
| | 2016-19, 2021 |
| Ted Karras | |
| Ted Karras Harvey Langi | 2016-19, 2021 |
| Ted Karras Harvey Langi Steve Maneri | 2016-19, 2021 2017, 2021 |
| Ted Karras Harvey Langi Steve Maneri Jordan Richards | 2016-19, 2021 2017, 2021 2010, 2014 |
| Ted Karras Harvey Langi Steve Maneri Jordan Richards Mike Rivera | 2016-19, 2021 2017, 2021 2010, 2014 2015-17, 2019 |
| Ted Karras Harvey Langi Steve Maneri Jordan Richards Mike Rivera Guss Scott | |
| Ted Karras Harvey Langi Steve Maneri Jordan Richards Mike Rivera Guss Scott Donté Stallworth | |
| Ted Karras Harvey Langi Steve Maneri Jordan Richards Mike Rivera Guss Scott Donté Stallworth Maugaula Tuitele | |
| Ted Karras Harvey Langi Steve Maneri Jordan Richards Mike Rivera Guss Scott Donté Stallworth Maugaula Tuitele Kyle Van Noy | |

COLLEGE TEAMMATES REUNITING

The Patriots drafted two players from Alabama (QB Mac Jones and DL Christian Barmore) with their first two picks and drafted two players from Oklahoma with their next two picks (LB Ronnie Perkins and RB Rhamondre Stevenson) in the 2021 NFL Draft. Since 1970, the only other team to have two picks from one school followed by their next two picks from one school was the 1992 Los Angeles Rams who drafted DE Sean Gilbert (Pittsburgh) in the first round followed by DB Steve Israel (Pittsburgh) in the second round and then used two third-round picks for DL Marc Boutte (LSU) and WR Todd Kinchen (LSU).



PATRIOTS CLAIM 12 STRAIGHT WINS OVER THE JETS

The Patriots secured a 54-13 victory over the Jets in Week 7 of the 2021 regular season to mark their 12th straight win over the New York Jets.

PATRIOTS LONGEST WINNING STREAKS

| Win Streak | Opponent | Date Begun | Date Ended |
|------------|--------------------|------------|------------|
| 15 | Buffalo Bills | 12/27/03 | 12/26/10 |
| 12 | New York Jets | 11/27/16 | current |
| 11 | Buffalo Bills | 01/02/83 | 12/20/87 |
| 10 | San Diego Chargers | 12/02/73 | 10/14/01 |

LONGEST CURRENT NFL WINNING STREAKS

| Team | Opponent | Win Streak | |
|-----------------------------|----------------|------------|--|
| New England Patriots | New York Jets | 12 | |
| Philadelphia Eagles | New York Jets | 12 | |
| Kansas City Chiefs | Denver Broncos | 12 | |

LONGEST NFL WINNING STREAKS

| Team | Opponent | Win Streak (Dates) |
|----------------------|----------------------|--------------------|
| Miami Dolphins | Buffalo Bills | 20 (1970-79) |
| San Francisco 49ers | St. Louis Rams | 17 (1990-98) |
| Washington | Detroit Lions | 16 (1968-97) |
| New England Patriots | Buffalo Bills | 15 (2003-10) |
| San Francisco 49ers | Arizona Cardinals | 15 (1990-98) |

PATRIOTS DEFENSE PRODUCES FOUR INTERCEPTIONS; END FIRST TWO JETS DRIVES WITH INTERCEPTIONS

The Patriots had four interceptions against the Jets (9/19/21), the most picks in a single game since they had four at Cincinnati on Dec. 15, 2019. The Patriots ended the first two Jets drives with interceptions from CB J.C. Jackson and DB Adrian Phillips, leading to 10 points. Jackson added a second interception in the second quarter, and Devin McCourty had a pick in the third quarter. The Patriots had their second game in 2021 with four picks in the 25-0 shutout win at Atlanta on Nov. 18.

PATRIOTS SCORE 50

The Patriots finished with 54 points against the New York Jets on Oct. 24, 2021 and 50 points against Jacksonville on Jan. 2. The Patriots have scored 50 points 10 times under Bill Belichick The 54 points are the 7th most points scored in team history. It is the third time in team history that the Patriots have had a season with two games scoring at least 50 points. They also scored 50 points in two games in 2007 and 2012.

PATRIOTS SCORE 50 AGAINST THE JETS FOR THE THIRD TIME IN TEAM HISTORY

The 50-point output marks the third 50-point game the Patriots have produced against the Jets. The Patriots scored a 56-3 win vs. the Jets on Sept. 9, 1979 and a 55-21 victory vs. the Jets on Oct. 29, 1978.

PATRIOTS EXPLODE FOR 31 POINTS IN THE FIRST HALF

The Patriots scored 31 points in the first half against the Jets (10/24). It is the 12th time in team history that they have had a 30-point first half, the 10th time under Bill Belichick and the first since a 30-13 halftime lead in a 36-20 win at New Orleans on Sept. 17, 2017.

PATRIOTS TIE TEAM RECORD WITH FOUR RUSHING TDS

The Patriots tied a team record with four rushing touchdowns in the win against the Jets (10/24) and the win vs. Jacksonville (01/02). The Patriots have had four rushing touchdowns in a game 11 times overall. They have accomplished the mark four times against the Jets – Sept. 8, 1963, Oct. 18, 1976, Oct. 29, 1978 and Oct. 24, 2021.

PATRIOTS OFFENSE PRODUCES 32 FIRST DOWNS

The Patriots offense produced 32 first downs in the win against the New York Jets (10/24) and in the win vs. Jacksonville (01/02), the 13th time in team history that they have had at least 32 first downs. It is the most since tying a team record with 35 first downs in the win vs. Jacksonville on Sept. 27, 2015.

PATRIOTS OFFENSE GAINS 551 TOTAL YARDS

The Patriots offense generated 551 total yards against the New York Jets (10/24), the 7th highest total in team history and the most since 555 total yards at New Orleans on Sept. 17, 2017.

MOST TOTAL NET YARDS/GAME

| 551 | vs. N.Y. Jets. Oct. 24, 2021 |
|-----|--------------------------------|
| 555 | at New Orleans, Sept. 17, 2017 |
| 580 | at Buffalo, Sept. 30, 2012 |
| 597 | vs. N.Y. Jets, Sept. 9, 1979 |
| 610 | vs. Pittsburgh, Nov. 3, 2013 |
| 619 | vs. Tennessee, Oct. 18, 2009 |
| 622 | at Miami, Sept. 12, 2011 |
| | |

RECEIVERS HAVE COMPLETED THREE PASSES IN 2021

Kendrick Bourne's 25-yard touchdown pass to Nelson Agholor against the Jets on Oct. 24 was the third pass completion by a Patriots wide receiver in 2021. Jakobi Meyers completed two passes vs. Tampa Bay on Oct. 3. The 2020 Patriots had four completions by wide receivers. The most passes completed by a New England team by non-quarterbacks was seven in 1981.

PATRIOTS 2ND IN THE NFL WITH 23 INTERCEPTIONS

The Patriots are second to Dallas (25) in 2021 with 23 interceptions in 2021. In 2020, the Patriots tied for the NFL lead with Miami, New Orleans and Pittsburgh with 18 interceptions. The 2019 New England team led the NFL with 25 interceptions. Two teams have led the NFL in interceptions in three or more straight seasons: Kansas City (5 straight – 1966-70) and the New York Giants (3 straight – 1937-39). Overall, the Patriots have led the NFL in interceptions four times (2003, 2010, 2019 and 2020).

LOCKDOWN DEFENSE

The 2021 Patriots defense is ranked 3rd in the NFL. Under Bill Belichick, the Patriots have had a defense finish in the top 10 eight times, including the 2019 defense that finished first in the NFL.

PATRIOTS PLAY 1.000 GAME

New England (1,006) played in their 1,000 game in franchise history against Cleveland on Nov. 14, 2021 to become the first original AFL team to play in 1,000 games.

THIRD HIGHEST COMPLETION PERCENTAGE

QB Mac Jones (19-of-23) and QB Brian Hoyer (3-for-3) combined to go 22-for-26 for an 84.6 completion percentage in the 45-7 win against the Cleveland Browns on Nov. 14. Jones was 22-of-26 in the Atlanta game for an 84.6 completions percentage to tie for the third-best completions percentages games in team history.

HIGHEST COMPLETION PERCENTAGE IN TEAM HISTORY/GAME

| Date | Completion Percentage |
|--------------------------------|-----------------------|
| Dec. 27, 2009 vs. Jacksonville | 88.5 (23-of-26) |
| Oct. 26, 2014 vs. Chicago | |
| Nov. 14, 2021 vs. Cleveland | 84.6 (22-of-26) |
| Nov. 18, 2021 at Atlanta | 84.6 (22-of-26) |
| Nov. 3, 2002 at Buffalo | 84.6 (22-of-26) |



SCORING OUTPUT

The Patriots scored 54 points vs. the New York Jets (10/24) and then in their next home game scored 45 points against Cleveland (11/14) for a total of 99 points. It is the second highest output in back-to-back home games in team history to the 101 points following 59 points in the win vs. Indianapolis on Nov. 18, 2012 followed by 42 points in the win vs. Houston on Dec. 10, 2012.

PATRIOTS SCORE ON A 99-YARD DRIVE IN SECOND QUARTER; THIRD DRIVE OF 99 YARDS SINCE 2000

The Patriots capped an 11-play 99-yard drive with a 23-yard touch-down pass from QB Mac Jones to WR Kendrick Bourne against Cleveland on Nov. 14, 2021. It is the first 99-yard drive for New England since a 10-play, 99-yard drive that was culminated by a 10-yard touchdown pass from Tom Brady to Rob Gronkowski vs. San Diego on Sept. 18, 2011. Since 2000, the Patriots have now had three drives of 99 yards. Brady completed a 99-yard touchdown pass to WR Wes Welker at Miami on Sept. 12, 2011. Those are the only 99-yard drive for the Patriots since 1980.

SUNDAY DRIVES

The Patriots offense had three 90-yard drives that resulted in touchdowns against Cleveland on Nov. 14, 2021. The Patriots had an 11-play, 99-yard drive in the second quarter that resulted in a touchdown, an 8-play, 92-yard scoring drive and a 6-play, 95-yard scoring drive. It is the only time in the Bill Belichick era that the team has had three 90-play drives in a game.

THE PATRIOTS SCORED ON EIGHT OF THEIR NINE DRIVES

The Patriots scored on eight of their first nine offensive drives vs. Jacksonville (01/02) - (the 10th possession was a victory formation kneel down). The Patriots also scored on all but one drive (9-of-10) vs. the New York Jets on Oct. 24 and vs. Cleveland on Nov. 14 (7-of-8).

THURSDAY NIGHT DOMINATION

PATRIOTS RETURN THIRD PICK FOR A TOUCHDOWN OF THE 2021 SEASON

LB Kyle Van Noy's 35-yard interception return for a touchdown in the fourth quarter at Atlanta on Thursday Night Football (11/18) is the third touchdown return off an interception in 2021. The Patriots had three picks returned for a touchdown in 2019.

PATRIOTS PICK OFF ALL THREE FALCONS QUARTERBACKS

The Patriots picked off all three Falcons quarterbacks (Matt Ryan, Josh Rosen and Feleipe Franks) vs. Atlanta (11/18). It was the first time three quarterbacks threw picks in the same game since Jim Harbaugh, Ryan Leaf and Moses Moreno did it for the Chargers in a 17-7 loss to the Dolphins on Nov. 12, 2000.

PATRIOTS INTERCEPT THREE DIFFERENT QBS IN THE SAME QUARTER

The Patriots intercepted three different Atlanta quarterbacks in the fourth quarter. They are the first team to intercept three different quarterbacks in the same quarter since Chicago picked off Tampa Bay's Craig Erickson, Steve DeBerg and Casey Weldon in the fourth quarter on Sept. 26, 1993.

PATRIOTS DEFENSE HOLDS ATLANTA TO 40 YARDS RUSHING

The Patriots defense held the Falcons to just 40 yards rushing. It is the lowest since holding the New York Jets to just 36 yards rushing on Sept. 22, 2019. Overall, it is 15th time under Bill Belichick that the Patriots held a team to 40 yards rushing or less.

PATRIOTS EARN 30TH SHUTOUT IN TEAM HISTORY, 13TH UNDER BELICHICK

The Patriots earned their 30th shutout in franchise history and 13th under Bill Belichick with the 25-0 victory over the Atlanta Falcons (11/18). It is the Patriots' first shutout since a 45-0 win at Los Angeles Chargers on Dec.6, 2020

PATRIOTS HAVE 15 WINNING STREAKS OF 6 OR MORE GAMES SINCE 2001

The Patriots won their seventh game in a row at Buffalo (12/6) and now have 15 winning streaks of six or more games in a season since 2001, the most in the NFL.

| Team | Winning Streaks of at least 6 games |
|--------------|--|
| New England | 15 |
| Green Bay | 8 |
| Indianapolis | 7 |
| New Orleans | 7 |
| Philadelphia | 6 |
| Pittsburgh | 6 |

GETTING DEFENSIVE

The 2021 Patriots are first in the NFL, allowing an NFL-low of 16.9 points per game. Since 2001, the Patriots have recorded 13 seasons of 20.0 points allowed or fewer, the most in the NFL during that span.

SEASONS ALLOWING 20 POINTS PER GAME OR FEWER SINCE 2001

| Team | Seasons | Years |
|--------------|---------|--------------------------------|
| Baltimore | 14 | 2001, 03-06, 08-11, 14, 17-20 |
| New England | 13 | 2001, 03-04, 06-10, 14-17, 19 |
| Pittsburgh | 13 | 2001, 04-08, 10-12, 15, 17, 20 |
| Miami | 8 | 2001-03, 05-06, 08, 11-12 |
| Chicago | 8 | 2001, 2005-06, 10, 12, 17-19 |
| Denver | 8 | 2003-06, 12, 15-16, 19 |
| Seattle | 8 | 2005, 07, 11-16 |
| Jacksonville | 8 | 2001-02, 04-07, 17-18 |

PATRIOTS RUSH FOR 200 YARDS FOR 17TH TIME UNDER BELICHICK

The Patriots rushed for over 200 yards for the first time in 2021 and for the 17th time in a single game under Bill Belichick. The Patriots rushed 46 times for 222 yards against the Bills (12/6/21). The Patriots have rushed for over 200 yards seven times under Belichick.

2021 HONORS

AFC SPECIAL TEAMS PLAYER OF THE WEEK

K Nick Folk in Week 5 at Houston

AFC DEFENSIVE PLAYER OF THE WEEK

DB Adrian Phillips in Week 8 at LA Chargers

AFC DEFENSIVE PLAYER OF THE MONTH

CB J.C. Jackson for the Month of November

OFFENSIVE ROOKIE OF THE MONTH

QB Mac Jones for November

ARCHIVED TEAM NOTES

TWO DECADES OF DOMINANCE

The Patriots finished the 2010s with 125 regular season and 16 postseason wins (141 total), the most ever in a single decade.

TEAMS OF THE DECADES

| Team | Years | Reg. Season | Postseason | n Total |
|---------------|---------|---------------|-------------|---------------|
| New England | 2010-19 | 125-35 (.781) | 16-7 (.696) | 141-42 (.770) |
| New England | 2000-09 | 112-48 (.700) | 14-4 (.778) | 126-52 (.708) |
| Indianapolis | 2000-09 | 115-45 (.719) | 9-8 (.529) | 124-53 (.701) |
| San Francisco | 1990-99 | 113-47 (.706) | 9-7 (.563) | 122-54 (.693) |

TRIUMPH IN THE 2000S

The Patriots record of 284-109 (.723) since Bill Belichick became head coach in 2000 is the best in the NFL over that span.

BEST RECORDS SINCE 2000 (INCLUDING POSTSEASON)

| Team | W | L | T | Pct. |
|--------------|-----|-----|---|------|
| New England | 284 | 109 | 0 | .723 |
| Pittsburgh | 240 | 135 | 3 | .639 |
| Green Bay | 237 | 141 | 2 | .626 |
| Indianapolis | 230 | 149 | 0 | .607 |
| Baltimore | 225 | 154 | 0 | .594 |

AFC EAST SUPREMACY

The New England Patriots own a 97-30 (.764) record in regular season AFC East games since the beginning of the 2001 season, compiling the best intra-division record of any team in the NFL.

NFL'S TOP DIVISIONAL RECORDS SINCE 2001

| Team | W | L | T | Pct. |
|--------------|----|----|----------|------|
| New England | 97 | 30 | 0 | .764 |
| Pittsburgh | 89 | 39 | 1 | .694 |
| Green Bay | 87 | 38 | 2 | .693 |
| Indianapolis | 86 | 41 | 0 | .677 |

AFC EAST DIVISIONAL RECORDS SINCE 2001

| Team | W | L | T | Pct. | Div. Titles | Years |
|-------------|----|----|---|------|-------------|--------------------|
| New England | 97 | 30 | 0 | .764 | 17 | 2001, 03-07, 09-19 |
| Miami | 55 | 72 | 0 | .433 | 1 | 2008 |
| Buffalo | 53 | 74 | 0 | .417 | 1 | 2020 |
| N.Y. Jets | 50 | 77 | 0 | .394 | 1 | 2002 |

The New England Patriots have won 16 division titles and have 17 playoff berths since realignment in 2002, most in the NFL.

MOST DIVISION TITLES SINCE 2002 REALIGNMENT

| Team New England | Division Titles | |
|------------------|-----------------|----|
| Green Bay | | |
| Indianapolis | 9 | 14 |
| Seattle | 9 | 14 |
| Pittsburgh | 9 | 12 |
| Philadelphia | 8 | 12 |
| Kansas City | 8 | 11 |

MOST DIVISION TITLES IN A DECADE

The New England Patriots won 10 division titles in the 2010s, the most ever by a team in a single decade. The Patriots also won 11 straight division crowns overall from 2009-19, an NFL record.

MOST DIVISION TITLES IN A DECADE

| Team | Decade | Division Titles |
|---------------|---------|------------------------|
| New England | 2010-19 | 10 |
| Minnesota | 1970-79 | 8 |
| New England | 2000-09 | 7 |
| San Francisco | 1980-89 | 7 |
| Dallas | 1970-79 | 7 |
| L.A. Rams | 1970-79 | 7 |
| Pittsburgh | 1970-79 | 7 |
| • | | 7 |
| | | |

ALL-TIME WINNING SEASONS

The Patriots have 35 seasons since the 1970 merger in which the team has finished above .500, second only to the Pittsburgh Steelers (37). New England also had 19 consecutive winning seasons from 2001-19, the second longest streak in NFL history.

MOST WINNING SEASONS SINCE THE 1970 MERGER

| Team | Seasons |
|-------------|---------|
| Pittsburgh | 37 |
| New England | 35 |
| Dallas | 34 |
| Minnesota | 31 |
| Miami | 31 |
| Denver | 29 |

MOST WINNING SEASONS SINCE 2001

| Team | Seasons |
|--------------|---------|
| New England | 20 |
| Green Bay | 16 |
| Indianapolis | 15 |
| Pittsburgh | 15 |
| Seattle | 15 |
| Baltimore | 14 |
| Philadelphia | 14 |

MOST CONSECUTIVE SEASONS AT .500

MOST CONSECUTIVE SEASONS WITH A .500 RECORD OR BETTER

| Team | Seasons | Consecutive Seasons |
|-------------|--------------|---------------------|
| Dallas | 1965-85 | 21 |
| New England | 2001-19 | 19 |
| Cleveland | 1957-73 | 17 |
| Pittsburgh | 2004-present | 17 |

17 STRAIGHT 10-WIN SEASONS

New England reached at least 10 regular season wins for 17 consecutive seasons (2003-19), most in the NFL since the 1970 merger.

MOST CONSECUTIVE 10-WIN SEASONS

| Team | Years | Consec. Seasons w/10+ Wins |
|---------------|---------|----------------------------|
| New England | 2003-19 | 17 |
| San Francisco | 1983-18 | 16 |
| Indianapolis | 2002-10 | 9 |
| Kansas City | 2015-21 | 7 |
| Dallas | 1975-81 | 7 |

MOST 11-WIN SEASONS

The Patriots have won 11 games 21 times in team history, including an NFL record 10 consecutive seasons from 2010-19. The Patriots have had 11 or more wins 17 times in Robert Kraft's 27 seasons of ownership after having only four 11-win seasons prior to Kraft purchasing the team (1976, '78, '85 & '86).

MOST 11-WIN SEASONS SINCE 1970 MERGER

| Team | 11+ Win Seasons |
|------------|-----------------|
| New Engla | ınd 21 |
| Pittsburgh | 18 |
| Dallas | 18 |
| San Franci | sco16 |
| Denver | 15 |

TEN STRAIGHT 11-WIN SEASONS

MOST CONSECUTIVE 11-WIN SEASONS

| Team | Years | Consec. Seasons w/11+ Wins |
|---------------|-------------|----------------------------|
| New England | . 2010-19 . | 10 |
| Indianapolis | .2003-09 | 7 |
| Dallas | 1976-81. | 6 |
| San Francisco | . 1994-98. | 5 |

SEASONS WITH A DOZEN W'S

The Patriots have 13 seasons of 12 or more wins since 1970, including an NFL-record of eight straight 12-wins season from 2010-17.

MOST 12-WIN SEASONS SINCE 1970 MERGER

| Team | 12+ Win Seasons |
|---------------|-----------------|
| San Francisco | 14 |
| New England | 13 |
| Dallas | 12 |
| Denver | 11 |
| Pittsburgh | 11 |

FLOATING ABOVE .500

Since 2001, the New England Patriots have held a record below .500 for only 29 weeks, fewest in the NFL over that span.

FEWEST WEEKS UNDER .500 SINCE 2001

| Team | Weeks Under .500 |
|-------------|------------------|
| New England | 29 |
| Pittsburgh | 66 |
| Baltimore | 68 |
| Green Bay | 71 |
| Denver | 92 |

MOST WINS AMONG ORIGINAL AFL TEAMS

The Patriots have the most overall wins among the original eight AFL teams.

OVERALL VICTORY TOTAL OF ORIGINAL AFL TEAMS (INCLUDING PLAYOFFS)

| Team | W | L | T |
|---------------|-----|-----|----------|
| New England | 566 | 431 | 9 |
| Kansas City | 521 | 450 | 12 |
| Denver | 518 | 462 | 10 |
| Las Vegas | 515 | 466 | 11 |
| L.A. Chargers | 480 | 487 | 11 |
| Tennessee | 479 | 502 | 6 |
| Buffalo | 464 | 510 | 8 |
| N.Y. Jets | 426 | 539 | 8 |

TOP 4 IN WINS SINCE 1960

Since the Patriots franchise began play in 1960, they have the fourth-most wins

MOST WINS IN PRO FOOTBALL SINCE 1960 (INCLUDING PLAYOFFS)

| Team | W | L | T |
|----------------------|-----|-----|----|
| Pittsburgh Steelers | 575 | 420 | 11 |
| Dallas Cowboys | 572 | 431 | 6 |
| Green Bay Packers | 567 | 419 | 15 |
| New England Patriots | 566 | 431 | 9 |

NFL'S BEST AT HOME

Since Gillette Stadium opened in 2002, the Patriots own the NFL's best home record. The Patriots hold a 130-31 (.807) record at home in regular season games and a 149-35 (.810) record including playoffs. The Patriots are an NFL-best 193-59 at home since 1994, the year Robert Kraft purchased the team.

BEST HOME RECORDS SINCE 2002 (INCLUDING PLAYOFFS)

| Team | W | L | T | Pct |
|-------------|-----|----|----------|------|
| New England | 149 | 35 | 0 | .810 |
| Green Bay | 123 | 48 | 2 | .717 |
| Pittsburgh | 122 | 49 | 2 | .711 |
| Baltimore | 118 | 48 | 0 | .711 |

ROAD WARRIORS

Since the start of the 1994 season when Robert Kraft purchased the team, the Patriots have the best regular season road record in the NFL. New England has finished undefeated on the road twice (2007 and 2016).

BEST ROAD RECORDS SINCE 1994

| Team | W | L | T | Pct |
|--------------|-----|-----|---|------|
| New England | 138 | 85 | 0 | .619 |
| Pittsburgh | 122 | 100 | 1 | .549 |
| Green Bay | 117 | 107 | 0 | .522 |
| Indianapolis | 115 | 108 | 0 | .516 |
| New Orleans | 114 | 110 | 0 | .509 |

WINNING THE CLOSE ONES

Since 2001, New England owns the NFL's best record (including postseason) in games decided by three points or fewer. New England is 7-2 in those close games in the playoffs.

BEST RECORD IN GAMES DECIDED BY 3 POINTS OR FEWER SINCE 2001 (INCLUDING PLAYOFFS)

| Team | W | L | T | Win Pct |
|--------------|----|----|---|---------|
| New England | 46 | 22 | 0 | .676 |
| Indianapolis | 50 | 31 | 0 | .617 |
| Tennessee | 51 | 39 | 0 | .567 |
| N.Y. Jets | 38 | 30 | 0 | .559 |
| Las Vegas | 44 | 35 | 0 | .557 |
| Pittsburgh | 47 | 38 | 3 | .551 |
| Seattle | 47 | 39 | 1 | .546 |
| Seattle | 47 | 39 | 1 | .546 |

INTER-CONFERENCE RECORD

The New England Patriots own a 61-20 (.753) record vs. NFC teams since realignment in 2002, the best inter-conference record in the NFL during that time.

NFL'S BEST INTER-CONFERENCE RECORD SINCE 2002

| Team | W | L | T | Pct. |
|--------------|----|----|----------|------|
| New England | 61 | 20 | 0 | .753 |
| Pittsburgh | 53 | 26 | 2 | .667 |
| Indianapolis | 51 | 30 | 0 | .630 |
| Baltimore | 50 | 31 | 0 | .617 |

MODEL OF CONSISTENCY

The New England Patriots have had only one head coach since 2000, showing a level of stability unparalleled in the AFC East.

HEAD COACHES IN AFC EAST SINCE 2000

| Team | Head Coaches |
|-------------|---------------------|
| New England | 1 |
| N.Y. Jets | 7 |
| Buffalo | 10 |
| Miami | 10 |

OFFENSE

PUT A RUSH ON THAT

The Patriots finished fourth in the NFL with 2,346 rushing yards in 2020, the fourth-highest single-season rushing total in team history.

MOST RUSHING YARDS IN A SEASON IN PATRIOTS HISTORY

| Season | Attempts | Yards | Average/Gm |
|--------|----------|-------|------------|
| 1978 | 671 | 3,165 | 197.8 |
| 1976 | 591 | 2,948 | 184.3 |
| 1983 | 538 | 2,605 | 162.8 |
| 2020 | 502 | 2,346 | 146.6 |
| 1985 | 565 | 2,331 | 145.7 |
| 1977 | 603 | 2,303 | 164.5 |

The Patriots finished the season with 4.67 yards per rushing attempt in 2020, the fourth-highest average in team history.

HIGHEST RUSHING AVERAGE IN A SEASON IN PATRIOTS HISTORY

| Season | Attempts | Yards | Average/Rush |
|--------|----------|-------|--------------|
| 1976 | 591 | 2,948 | 4.99 |
| 1983 | 538 | 2,605 | 4.84 |
| 1978 | 671 | 3,165 | 4.72 |
| 2020 | 502 | 2,346 | 4.67 |
| 1962 | 432 | 1,970 | 4.56 |

The Patriots scored 20 touchdowns in back-to-back seasons for the first time in team history with 20 in 2020 and 22 so far in 2021.

MOST RUSHING TDS IN A SEASON IN TEAM HISTORY

| Season | Rush TDs |
|--------|----------|
| 1978 | 30 |
| 2012 | 25 |
| 1976 | 24 |
| 1981 | 23 |
| 2021 | 22 |
| 2008 | 21 |
| 1974 | 21 |
| 2020 | 20 |
| 2006 | 20 |

PENALTY-FREE FOOTBALL

The Patriots committed an NFL-low 62 penalties in 2020, tied for sixth-fewest in a 16-game season.

FEWEST PENALTIES IN A 16-GAME SEASON

| Season | Team | Penalties |
|--------|----------------------|-----------|
| 2012 | Atlanta Falcons | 55 |
| 2008 | New England Patriots | 57 |
| 2010 | Atlanta Falcons | 58 |
| 2007 | Seattle Seahawks | 59 |
| 1992 | New Orleans Saints | 60 |
| 2020 | New England Patriots | 62 |
| 2001 | New York Jets | 62 |
| 1991 | Miami Dolphins | 62 |
| | | |

400-POINT SEASONS

The Patriots set an NFL record with 13 straight seasons of at least 400 total points (2007-19). The Chargers previously held the record by scoring at least 400 points in eight consecutive seasons from 2004-11. New Orleans has a current streak of 10 straight seasons with 400 points (2011-20).

PROTECTING THE BALL

Since 2008, the Patriots are second to Green Bay with 89 regular season games without turning the ball over. The Patriots are 78-11 in those games.

ZERO TURNOVER GAMES (SINCE 2008)

| 90 |
|----|
| 89 |
| 74 |
| 72 |
| 67 |
| 64 |
| |

BALL SECURITY PAYS OFF

Since 2001, the Patriots are an NFL-best 153-28 when not throwing an interception.

ZERO INT GAMES

| Team | Games with No Ints | W-L-T | Win Pct. |
|--------------|--------------------|--------------|----------|
| New England | 181 | 153-28-0 | 845 |
| Green Bay | 170 | . 139-29-2 . | 824 |
| Kansas City | 165 | 114-51-0 | 691 |
| Seattle | 162 | 115-46-1 | 713 |
| Jacksonville | 153 | 84-69-0 | 549 |

RUSH TO VICTORY

Since 2000, New England is 57-6 in the regular season when a Patriot reaches 100 yards rushing. The only losses during the Bill Belichick era came in a 29-28 loss at Miami (12/20/04) when Corey Dillon rushed for 121 yards, at Kansas City (10/05/20) when Damien Harris had 100 yards rushing in a 26-10 loss, a 24-21 defeat at Buffalo (11/01/20) when Harris had 102 yards rushing. vs. Miami (9/12/21) when Harris had 100 yards, vs. Dallas (10/17/21) when Harris had 101 yards and vs. Buffalo (12/26) when Harris had 103 yards.

DEFENSE

FORCING THE ISSUE

The Patriots lead the NFL with a plus-238 turnover margin since 1994.

NFL TURNOVER MARGIN SINCE 1994

| New England | +238 |
|-------------|------|
| Kansas City | +164 |
| Green Bay | +133 |

LIMITING OFFENSES

The 2020 New England Patriots finished 7th in the NFL for fewest points allowed with 22.1 points allowed per game. The Patriots have finished in top 10 in fewest points allowed in each of the last nine seasons, which is the longest current streak. The last team to do that in nine or more consecutive seasons is Tampa Bay (10 straight from 1996 to 2005). The 2021 Patriots are first with in the NFL with 16.9 points allowed.

SPECIAL TEAMS

BLOCKED KICKS SINCE 2014

The Patriots are second to Philadelphia for the NFL lead with 20 blocked kicks since 2014.

| Philadelphia | 21 |
|--------------|-----------------------------|
| New England | 20 (9 FGs, 3 XPs & 8 Punts) |
| Denver | 19 |
| Miami | 17 |
| Baltimore | 16 |







REGULAR SEASON HOME RECORD SINCE 2002

| Team | W | L | T | Pct. |
|--------------|-----|----|---|------|
| New England | 130 | 31 | 0 | .807 |
| Green Bay | 116 | 42 | 2 | .731 |
| Baltimore | 116 | 44 | 0 | .725 |
| Pittsburgh | 115 | 44 | 2 | .720 |
| Indianapolis | 110 | 51 | 0 | .683 |

HOME PLAYOFF RECORD SINCE 2002

| Team | W | L | Pct. |
|---------------|----|---|------|
| Seattle | 10 | 2 | .833 |
| San Francisco | 5 | 1 | .833 |
| New England | 19 | 4 | .826 |
| New Orleans | 7 | 2 | .778 |
| Indianapolis | 8 | 3 | .727 |

HOME RECORD SINCE 2002 (INCLUDING PLAYOFFS)

| Team | W | L | T | Pct. |
|--------------|-----|----|----------|------|
| New England | 149 | 35 | 0 | .810 |
| Green Bay | 123 | 48 | 2 | .717 |
| Baltimore | 118 | 48 | 0 | .711 |
| Pittsburgh | 122 | 49 | 2 | .711 |
| Seattle | 119 | 53 | 0 | .692 |
| Indianapolis | 118 | 54 | 0 | .686 |

HOME RECORD AFTER HALLOWEEN SINCE 2002 (INCLUDING PLAYOFFS)

| Team | W | L | T | Pct. |
|--------------|----|----|----------|------|
| New England | 86 | 21 | 0 | .804 |
| Baltimore | 72 | 28 | 0 | .720 |
| Pittsburgh | 72 | 28 | 2 | .716 |
| Indianapolis | 72 | 30 | 0 | .706 |
| Seattle | 73 | 32 | Ω | 695 |

HOME RECORD VS. NFC SINCE 2002

| Team | W | L | T | Pct. |
|-------------|----|----|----------|------|
| Pittsburgh | 31 | 8 | 2 | .780 |
| Baltimore | 31 | 10 | 0 | .756 |
| New England | 30 | 11 | 0 | .732 |
| Kansas City | 30 | 11 | 0 | .732 |

HOME RECORD VS. DIVISIONAL OPPONENTS SINCE 2002

| Team | W | L | T | Pct. |
|--------------|----|----|---|------|
| New England | 49 | 11 | 0 | .817 |
| Indianapolis | 46 | 14 | 0 | .767 |
| Pittsburgh | 45 | 15 | 0 | .750 |
| Green Bay | 43 | 15 | 2 | .733 |
| Seattle | 41 | 19 | 0 | .683 |
| Baltimore | 40 | 19 | 0 | .678 |

POINT DIFFERENTIAL AT HOME SINCE 2002 (INCLUDING PLAYOFFS)

| Team | Point Differential |
|-------------|--------------------|
| New England | 1,953 |
| Green Bay | 1,323 |
| Baltimore | 1,230 |
| Pittsburgh | 1,137 |
| Seattle | 1,134 |

POINTS ALLOWED PER GAME AT HOME SINCE 2002 (INCLUDING PLAYOFFS)

| Team | Point Average | | |
|--------------|---------------|--|--|
| Baltimore | 17.4 | | |
| New England | 17.8 | | |
| Seattle | 19.2 | | |
| Pittsburgh | 19.2 | | |
| Green Bay | 19.4 | | |
| Philadelphia | 19.7 | | |

POINTS SCORED PER GAME AT HOME SINCE 2002 (INCLUDING PLAYOFFS)

| Team | Point Average |
|----------------------|---------------|
| New England | 27.61 |
| New Orleans | 26.38 |
| Green Bay | 25.90 |
| Indianapolis | 24.82 |
| Los Angeles Chargers | 24.62 |



TEAM

6

The Patriots opened and then will close the season with Miami, marking the sixth time in team history that the team will open and close the season against the same opponent. It also happened in 2003 and 2013 against Buffalo, 1974 and 1987 against Miami and 1981 against the Baltimore Colts.

9

The Patriots have finished in top 10 in fewest points allowed in each of the last nine seasons, which is the longest current streak. The last team to do that in 9 or more consecutive seasons is Tampa Bay (10 straight from 1996 to 2005).

12.0

Gunner Olszewski is second in the NFL with a 12.0-yard punt return average. He led the NFL with a 17.13-yard average in 2020.

18

With K Quinn Nordin making the 53-man roster, the Patriots have now had a rookie free agent make the team for 18 straight seasons.

19

Mac Jones completed 19 straight passes vs. Tampa Bay on Oct. 3, tied with Tom Brady for the longest streak in Patriots history.

19

The Patriots went 19 straight seasons (2001-19) without being swept in a series by a division opponent, the longest such streak since the 1970 NFL merger.

25

J.C. Jackson (25) leads the NFL in interceptions since entering the NFL in 2018.

35

K Nick Folk is tied for the NFL lead with 35 field goals in 2021 and set a single-season personal high. He had 33 field goal sin 2013 with the NY Jets.

36

Folk made a franchise-record 36 straight field goals, tied for the sixth longest in NFL history.

51

Folk's 51-yard field goal at N.Y. Jets (11/09/20) and his 50-yarder vs. Arizona (11/29/20) are the longest game-winning field goals as time expired in Patriots history. The previous long was 48 yards by Adam Vinatieri in Super Bowl XXXVI vs. the Rams.

70

Mac Jones (74.4) and (73.3) completed over 70 percent of his passes in his first two games and became the first NFL quarterback to start his career with two 70-plus completion games.

99

The Patriots ended an NFL record streak of 99 straight games (regular and postseason) scoring in the first half at Indianapolis on Dec. 18. The Patriots also own the second-longest streak at 82 games with a first-half score (2006-11).

106-3

The Patriots are 106-3 all-time at Gillette Stadium in the regular season when leading at halftime.

1,084

Jakob Johnson has played 1,084 career snaps and his the third NFL International player to reach 1,000 snaps.

2,501

The Patriots have 2,501 total touchdowns since 1960, the fourth-most in the NFL since 1960, behind the LA Chargers (2,504), Green Bay (2,509) and Dallas (2,534).

3,540

Mac Jones leads all rookie quarterbacks with 3,540 passing yards through the first 17 weeks.

ROBERT KRAFT

6

The number of Super Bowl championships the Patriots have won since Robert Kraft purchased the team in 1994. That mark is tied for most in Super Bowl history.

10

The number of conference championships the Patriots have won since Robert Kraft purchased the team in 1994, the NFL record for most conference championships as an owner.

19

The number of division championships won by the Patriots since Kraft purchased the team in 1994.

22

The number of playoff berths earned by the Patriots in the 28 seasons since Robert Kraft purchased the team.

48

The number of playoff games the Patriots have appeared in since 1994, the most in the NFL. Green Bay is second with 36.

341

The number of games the Patriots have won, including playoffs, since Robert Kraft purchased the franchise in 1994. Prior to Kraft's ownership, the team had won 225 total games in its entire 34-year history from 1960-93.

BILL BELICHICK

3

Bill Belichick's 321 wins (regular season and playoffs combined) ranks third among all-time NFL head coaches.

4

Bill Belichick is the first head coach to lead his team to four 500-point seasons (2007, 10-12).

6

Bill Belichick has won six Super Bowls as a head coach, the most Super Bowl wins by a head coach in NFL history.

7

The number of 13-win seasons by Bill Belichick, the most among all NFL coaches.

9

Bill Belichick has the most conference championships by a head coach with nine.

12

Super Bowl LIII was Belichick's 12th Super Bowl overall, including nine as a head coach and three as an assistant coach.

19

Bill Belichick led the Patriots to 19-straight seasons with a winning record (2001-19), second all-time behind Tom Landry, whose Dallas Cowboys accomplished the feat 20 straight seasons from 1966-85.

24


Bill Belichick has the most postseason victories by an NFL coach with 31. Tom Landry is second with 20 postseason wins.

50

Bill Belichick has won at least one game in 50 different stadiums, including the postseason.



BILL BELICHICK NEWS 8 NOTES



BELICHICK BY THE NUMBERS

47TH COACHING SEASON | 47TH NFL SEASON
22ST SEASON AS PATRIOTS HEAD COACH
27TH HEAD COACHING SEASON

SUPER BOWL WINS (8):

'86 | '90 | '01 | '03 | '04 | '14 | '16 | '18

CONFERENCE TITLES (12):

'86 | '90 | '96 | '01 | '03 | '04 | '07 | '11 | '14 | '16 | '17 | '18

DIVISION TITLES (24):

'75 | '78 | '86 | '89 | '90 | '96 | '98 | '01 | '03 | '04 | '05 '06 | '07 | '09 | '10 | '11 | '12 | '13 | '14 | '15 | '16 | '17 | '18 | '19

CAREER RECORD: **321-154** (.676)
REGULAR SEASON: **290-142** (.671)
POSTSEASON: **31-12** (.721)
PATRIOTS RECORD: **284-109** (.723)

Bill Belichick is the only head coach in NFL history to win six Super Bowl titles. He won more games overall (141) during a 10-year stretch (2010-19) than any other coach in NFL history. In 2007, Belichick led the Patriots to the fourth undefeated and untied regular season in NFL history and the first since the NFL established a 16-game schedule in 1978. His 47 consecutive years as an NFL coach are most in NFL history, passing the 45 by Dick LeBeau. The only other NFL coach with at least 40 consecutive NFL coaching seasons is Tom Moore with 41.



BELICHICK POINTS OF INTEREST

- Belichick has an NFL-best six Super Bowl championships as a head coach, joining George Halas and Curly Lambeau as the only NFL coaches with six championships since the league began postseason play in 1933.
- Belichick is third all-time with 290 career regular season wins, behind Don Shula (328) and George Halas (318).
- Belichick has 321 total victories (regular season and playoffs combined), third all-time behind Don Shula (347) and George Halas (324).
- Belichick's 17 division titles are the most by a head coach in NFL history. Don Shula and Tom Landry are tied for second with 13.
- Belichick owns the NFL record with 17 seasons of 11 wins in the regular season. Don Shula and Andy Reid are second with 13.
- Belichick has the NFL record with 13 seasons with 12 regular season victories. Don Shula is second with eight.

BELICHICK POINTS OF INTEREST

- Belichick is the only head coach in NFL history with seven seasons of 13-plus wins. George Seifert is second with four 13-win seasons.
- Belichick has five 14-win seasons. George Seifert is second with three 14-win seasons.
- Belichick has led his teams to 19 postseason berths as a head coach, tied with Don Shula for the most.
- The 2021 is Belichick's 47th consecutive NFL season as a coach, the most consecutive coaching seasons in NFL history.
- Belichick has 254 regular season wins with the Patriots, to move past Tom Landry (250), behind Don Shula (257) and George Halas (318). He is the fourth coach with at least 250 career regular season wins with one team.

ACCOMPLISHMENTS

- Belichick (475 games) coached in his 455th game at L.A. Chargers (12/06/20), moving past Tom Landry for the third-most games coached, behind the 526 by Don Shula and the 506 by George Halas.
- Belichick now has 21 winning seasons, behind George Halas (34) and Don Shula (27) and Curly Lambeau (27).
- Belichick is in his 22nd year as head coach of the New England Patriots in 2020 and is one of seven to serve as head coach for one team for at least 20 years.

THE SECOND HIGHEST WINNING PCT.

Bill Belichick's 321 career wins as a head coach are third-most in NFL history and his career winning percentage of .675 is second in NFL history.

TOP WINNING PERCENTAGE AMONG HEAD COACHES WITH AT LEAST 160 WINS (INCL. POSTSEASON)

| Head Coach | Team(s) | Years | W | L | T | Pct. |
|----------------|------------|------------------|-----|-----|----------|------|
| George Halas | Chicago | 1920-29, 33-41, | 324 | 151 | 31 | .682 |
| | | 46-55, 58-67 | | | | |
| Bill Belichick | CLE/NE | 1991-95, 2000-21 | 321 | 154 | 0 | .676 |
| Don Shula | BLT/MIA | 1963-95 | 347 | 173 | 6 | .666 |
| Curly Lambeau | GB/CHI/WAS | 1921-53 | 229 | 12/ | 22 | .630 |

NOTE: Winning percentage calculated using current NFL rules, counting a tie as a half-win, half-loss.

MOVING ON UP

Bill Belichick ranks third all-time in NFL history with 321 career wins.

MOST WINS BY NFL COACHES (INCL. POSTSEASON)

| Head Coach | Team(s) | Years | W | L | T |
|----------------|------------|------------------|-----|-----|----|
| Don Shula | BLT/MIA | 1963-95 | 347 | 173 | 6 |
| George Halas | Chicago | 1920-29, 33-41, | 324 | 151 | 31 |
| | | 46-55, 58-67 | | | |
| Bill Belichick | CLE/NE | 1991-95, 2000-21 | 321 | 154 | 0 |
| Tom Landry | Dallas | 1960-88 | 270 | 178 | 6 |
| Andy Reid | PHI/KC | 1999-2021 | 249 | 150 | 1 |
| Curly Lambeau | GB/CHI/WAS | 1921-53 | 229 | 134 | 22 |
| Curly Lambeau | GB/CHI/WAS | 1921-53 | 229 | 134 | |
| | | | | | |

SUPER SUCCESS

Bill Belichick has won six Super Bowls, the most by a head coach.

MOST SUPER BOWL VICTORIES

| Head Coach | Team | Titles | Seasons |
|----------------|---------------|--------|-------------------------|
| Bill Belichick | New England | 6 | 2001, 03-04, 14, 16, 18 |
| Chuck Noll | Pittsburgh | 4 | 1974-75, 78-79 |
| Joe Gibbs | Washington | 3 | 1982, 87, 91 |
| Bill Walsh | San Francisco | 3 | 1981, 84, 88 |

NOTE: Sorted by most recent championship. Super Bowls have determined the NFL champion since 1966.

ELITE COMPANY

Bill Belichick joined George Halas and Curly Lambeau as the only coaches with six NFL championships.

HEAD COACHES WITH FOUR OR MORE NFL TITLES

| Coach | NFL Titles | Championship Teams |
|----------------|------------|---------------------------------------|
| Bill Belichick | 6 | New England (SB XXXVI, XXXVIII, |
| | | XXXIX, XLIX, LI and LIII) |
| George Halas | 6 | Chicago (1921, 33, 40, 41, 46 & 63) |
| Curly Lambeau | 6 | Green Bay (1929, 30, 31, 36, 39 & 44) |
| Vince Lombardi | 5 | Green Bay (1961, 62, 65, SB I & II) |
| Chuck Noll | 4 | Pittsburgh (SB IX, X, XII, XIV) |

12 SUPER BOWL APPEARANCES

Super Bowl LIII was Bill Belichick's 12th career Super Bowl appearance, the most appearances by a coach who eventually became a head coach.

MOST SUPER BOWL APPEARANCES AS A HEAD COACH (INCLUDING YEARS AS AN ASSISTANT)

| 12 (nine as a head coach) |
|---------------------------|
| 7 (four as a head coach) |
| 6 (six as head coach) |
| 5 (five as a head coach) |
| 5 (four as a head coach) |
| 5 (four as a head coach) |
| 5 (three as a head coach) |
| |

NINE CONFERENCE TITLES ARE THE MOST IN SUPER BOWL ERA

The 2018 AFC Championship was Bill Belichick's ninth conference championship, the most in NFL history during the Super Bowl era (since 1966).

MOST CONFERENCE CHAMPIONSHIPS BY A HEAD COACH IN SUPER BOWL ERA

| HEAD COACH | TEAM | # | SEASONS | SUPER BOWL APPEARANCES |
|----------------|-----------------|---|---|---|
| Bill Belichick | New England | 9 | 2001, 2003, 2004, 2007, 2011, 2014, 2016, 2017, 2018 | XXXVI, XXXVIII, XXXIX, XLII, XLVI, XLIX, LI, LII, LIII |
| Don Shula | Baltimore/Miami | 6 | 1968, 1971, 1972, 1973, 1982, 1984 | III, VI, VII, VIII, XVII, XIX |
| Tom Landry | Dallas | 5 | 1970, 1971, 1975, 1977, 1978 | V, VI, X, XII, XIII |
| Joe Gibbs | Washington | 4 | 1982, 1983, 1987, 1991 | XVII, XVIII, XXII, XXVI |
| Bud Grant | Minnesota | 4 | 1969, 1973, 1974, 1976 | IV, VII, IX, XI |
| Marv Levy | Buffalo | 4 | 1990, 1991, 1992, 1993 | XXV, XXVI, XXVII, XXVIII |
| Chuck Noll | Pittsburgh | 4 | 1974, 1975, 1978, 1979 | IX, X, XIII, XIV |
| Dan Reeves | Denver/Atlanta | 4 | 1986, 1987, 1989, 1998 | XXI, XXII, XXIV, XXIII |

POSTSEASON COACHING MARK

Bill Belichick coached in his NFL-record 37th postseason game in the 2017 AFC Divisional Playoff against Tennessee, moving past Tom Landry and Don Shula for the most in NFL history. He has now coached in 43 postseason games.

MOST POSTSEASON GAMES AS A HEAD COACH

| Head Coach | Team(s) | Games |
|----------------|--------------------------|-------|
| Bill Belichick | Cleveland/New England | 43 |
| Tom Landry | Dallas | 36 |
| Don Shula | Baltimore/Miami | 36 |
| Andy Reid | Philadelphia/Kansas City | 32 |
| Chuck Noll | Pittsburgh | 24 |
| Mike Holmgren | Green Bay/Seattle | 24 |
| Joe Gibbs | Washington | 24 |

13 CONFERENCE CHAMPIONSHIP GAME APPEARANCES

Coach Belichick reached his 13th conference championship game as a head coach in 2018, extending his record for the most since the 1970 merger.

MOST CONFERENCE CHAMPIONSHIP GAMES AS A HEAD COACH

| Head Coach | Conference Championship Games |
|----------------|--------------------------------------|
| Bill Belichick | 13 |
| Tom Landry | 10 |
| Andy Reid | 8 |
| | 7 |
| Chuck Noll | 7 |
| John Madden | 6 |
| Bill Cowher | 6 |

MOST POSTSEASON WINS

Coach Belichick earned his NFL-record 21st postseason victory after the Patriots defeated the Indianapolis Colts in the 2014 AFC Championship Game. He now has 31 career postseason victories.

MOST PLAYOFF WINS BY AN NFL HEAD COACH

| COACH | TEAM(s) | WINS |
|----------------|------------|------|
| Bill Belichick | CLE/NE | 31 |
| Tom Landry | Dallas | 20 |
| Don Shula | BLT/MIA | 19 |
| Andy Reid | KC/PHIL | 17 |
| Joe Gibbs | Washington | 17 |
| Chuck Noll | Pittsburah | 16 |

BEST NFL POSTSEASON WIN PERCENTAGE (MINIMUM 10 GAMES)

| HEAD COACH | TEAM | w | L | PCT. |
|----------------|---------------|----|----|------|
| Vince Lombardi | GB/WAS | 9 | 1 | .900 |
| Tom Flores | Oakland | 8 | 3 | .727 |
| Bill Belichick | CLE/NE | 31 | 12 | .721 |
| Bill Walsh | San Francisco | 10 | 4 | .714 |
| Joe Gibbs | Washington | 17 | 7 | .708 |
| Jimmy Johnson | DAL/MIA | 9 | 4 | .692 |

POSTSEASON BERTHS

Bill Belichick has led his teams to 19 postseason berths, tied for first all-time among NFL head coaches.

NFL HEAD COACHES WITH THE MOST POSTSEASON BERTHS

| Head Coach | Postseason Appearances |
|----------------|------------------------|
| Bill Belichick | 19 |
| Don Shula | 19 |
| Tom Landry | 18 |
| | 17 |

DIVISION TITLES RECORD

Coach Belichick guided the Patriots to the AFC East title in 2019. His 17 division titles are the most by a head coach in NFL history. Don Shula and Tom Landry are second with 13 titles.

MOST CONSECUTIVE DIVISION TITLES

Coach Belichick is the first NFL coach to lead his team to 11 consecutive division titles, after claiming the AFC East crown in 2019. Paul Brown (1950-55), Tom Landry (1966-71), Bud Grant (1973-78) and Chuck Noll (1974-79) led their teams to six straight titles.

NFL COACHES WITH THE MOST CONSECUTIVE DIVISION TITLES

| Head Coach | Team | Consec. Div. Titles |
|----------------|-------------|---------------------|
| Bill Belichick | New England | 11 (2009-19) |
| Andy Reid | Kansas City | 6 (2016-21) |
| Paul Brown | Cleveland | 6 (1950-55) |
| Tom Landry | Dallas | 6 (1966-71) |
| Bud Grant | Minnesota | 6 (1973-78) |
| Chuck Noll | Pittsburgh | 6 (1974-79) |

CAREER MILESTONE

Coach Belichick is the fourth NFL head coach to reach 250 career regular season victories. His 290 regular season wins are third-most all-time.

MOST REGULAR SEASON WINS, NFL HEAD COACHES

| Head Coach | Team(s) | W | L | T |
|----------------|------------|-----|-----|----------|
| Don Shula | BLT/MIA | 328 | 156 | 6 |
| George Halas | Chicago | 318 | 148 | 31 |
| Bill Belichick | CLE/NE | 290 | 142 | 0 |
| Tom Landry | Dallas | 250 | 162 | 6 |
| Andy Reid | PH/KC | 232 | 135 | 1 |
| Curly Lambeau | GB/CHI/WAS | 226 | 132 | 22 |

CLIMBING THE WINS LADDER

Belichick has 254 career regular season wins with the Patriots and moved past Tom Landry (250) for the third-most regular season wins with one team among head coaches.

NFL HEAD COACHES WITH THE MOST REGULAR SEASON WINS WITH ONE TEAM

| Coach | Team | W | L | T |
|----------------|-------------|-----|-----|----------|
| George Halas | Chicago | 318 | 148 | 31 |
| Don Shula | Miami | 257 | 133 | 2 |
| Bill Belichick | New England | 254 | 98 | 0 |
| Tom Landry | Dallas | 250 | 162 | 6 |
| Curly Lambeau | Green Bay | 209 | 104 | 21 |
| , | | | | _ |



PATRIOTS RENAISSANCE

Once head coach Bill Belichick implemented his coaching design on the Patriots, his approach has given him the best record of any NFL head coach since 2001 (including the postseason).

NFL COACHES RECORDS SINCE 2001 (MINIMUM 60 GAMES)

| Coach | Team(s) | W | L | T | Pct. |
|----------------|---------------|-----|----|---|------|
| Bill Belichick | New England | 279 | 98 | 0 | .740 |
| Tony Dungy | TB/IND | 101 | 41 | 0 | .711 |
| Jim Harbaugh | San Francisco | 49 | 22 | 1 | .688 |
| Sean McVay | L.A. Rams | 58 | 28 | 0 | .674 |
| Bill Cowher | Pittsburah | 70 | 35 | 1 | .665 |

3X COACH OF THE YEAR

The Associated Press has named Bill Belichick the NFL's Coach of the Year in 2003, 2007 and 2010. He joined Don Shula (four-time winner) and Chuck Knox as the only three-time winners.

ABOVE THE CENTURY MARK

Bill Belichick has an overall record of 321-154, 167 games above the .500 mark. Belichick, Don Shula and George Halas are the only coaches with 100 more wins than losses.

COACHES WITH 100 OR MORE WINS THAN LOSSES

| Head Coach | Team(s) | W | L | T | Wins above .500 |
|----------------|---------|-----|-----|----|-----------------|
| Don Shula | BLT/MIA | 347 | 173 | 6 | 174 |
| George Halas | Chicago | 324 | 151 | 31 | 173 |
| Bill Belichick | CLE/NE | 321 | 154 | 0 | 167 |

500+ FOR 3 STRAIGHT YEARS

Coach Belichick became the first head coach in NFL history to lead his team to three straight 500-point seasons (2010-12) and four overall (2007-589, 2010-518, 2011-513 and 2012-557). St. Louis was the only other team to have done it three times (1999-526, 2000-540, 2001-503).

BILL BELICHICK'S 500-POINT SEASONS

| Season | Points Scored |
|--------|---------------|
| 2007 | 589 |
| 2010 | 518 |
| 2011 | 513 |
| 2012 | 557 |

TWO DECADES WITH THE PATRIOTS

The 2021 season is Bill Belichick's 22nd year as head coach of the New England Patriots. He is one of seven to coach one team for at least 20 years.

20 YEAR HEAD COACHES WITH ONE TEAM

| Head Coach | Years with Team |
|----------------|---------------------|
| George Halas | 40 with Chicago |
| Curly Lambeau | 29 with Green Bay |
| Tom Landry | 29 with Dallas |
| Don Shula | 26 with Miami |
| Chuck Noll | 23 with Pittsburgh |
| Steve Owen | 23 with N.Y. Giants |
| Bill Belichick | 22 with New England |

BETTER THAN AVERAGE

Coach Belichick led the Patriots to 19 straight seasons with a winning record (2001-19), second all-time behind Tom Landry, whose Dallas Cowboys accomplished the feat 20 straight seasons.

MOST CONSECUTIVE SEASONS WITH A WINNING RECORD

| Head Coach | Team | Years |
|----------------|-------------|--------------|
| Tom Landry | Dallas | 20 – 1966-85 |
| Bill Belichick | New England | 19 – 2001-19 |
| Curly Lambeau | Green Bay | 14 – 1934-47 |
| Curly Lambeau | Green Bay | 12 – 1921-32 |
| George Halas | Chicago | 10 – 1933-42 |
| John Madden | Oakland | 10 – 1969-78 |

DOUBLE-DIGIT WINS

Coach Belichick led New England to 17 consecutive seasons with at least 10 wins, an NFL record.

MOST CONSECUTIVE 10-WIN SEASONS

| Team | Years | Consec. Seasons w/10+ Wins |
|--------------|---------|----------------------------|
| New England | 2003-19 | 17 |
| | | 16 |
| Indianapolis | 2002-10 | 9 |
| Dallas | 1975-81 | 7 |
| Kansas City | 2015-21 | 7 |

DIVISIONAL SUCCESS

HIGHEST WIN PCT. VS. DIVISION OPPONENTS (SINCE 1970 - MINIMUM 60 GAMES)

| Head Coach | Team(s) | W | L | T | Win Pct. |
|----------------|------------|-----|----|---|----------|
| George Allen | LAR/WAS | 42 | 18 | 2 | .700 |
| Bud Grant | Minnesota | 69 | 31 | 1 | .688 |
| Mike Tomlin | Pittsburgh | 60 | 27 | 1 | .688 |
| Tom Landry | Dallas | 101 | 46 | 0 | .687 |
| Bill Belichick | CLE/NE | 114 | 53 | 0 | .683 |

MOST WINS VS. DIVISION OPPONENTS SINCE 1970

| Head Coach | Team(s) | Wins vs. Div. Opponents |
|----------------------|-----------|-------------------------|
| Don Shula | Miami | 132 |
| Bill Belichick | CLE/NE | 114 |
| Tom Landry | Dallas | 101 |
| Dan Reeves | DEN/NYG/ | ATL95 |
| Marty Schottenheimer | CLE/KC/SI | D/WAS95 |

BILL BELICHICK SECURES 21ST WINNING SEASON AS A HEAD COACH:

Bill Belichick secured his 21st winning season as a head coach in 2021, including his 20th winning season as the head coach of the Patriots.

| Head coach | Winning Seasons |
|----------------|-----------------|
| George Halas | 34 |
| Don Shula | 27 |
| Curly Lambeau | 27 |
| Bill Belichick | 21 |
| Tom Landry | 20 |

WR NELSON **AGHOLOR**



A DEEP THREAT

 WR Nelson Agholor finished second in the NFL in 2020 by averaging a career-high 18.7 yards per reception.

2020 NFL YARDS PER RECEPTION LEADERS (MINIMUM 30 RECEPTIONS)

| Player | Team | Rec. | Yds. | Avg. |
|------------------------|-----------|------|-------|------|
| 1. M. Valdes-Scantling | Green Bay | 33 | 690 | 20.9 |
| 2. Nelson Agholor | Las Vegas | 48 | 896 | 18.7 |
| 3. DJ Moore | Carolina | 66 | 1,193 | 18.1 |
| 4. Gabriel Davis | Buffalo | 35 | 599 | 17.1 |
| 5. Breshad Perriman | N.Y. Jets | 30 | 505 | 16.8 |

RB BRANDON **BOLDEN**

JERSEY SWAP

- In his 9th season in the league, RB Brandon Bolden announced that he would change jersey numbers. Instead of wearing the familiar No. 38 that he wore previously with New England as well as his one season in Miami in 2018, he moved forward in jersey number 25.
- The reason behind the move is in honor of his grandfather Frank Pitts, who wore that number during his time as a pro football player during his 10 seasons with the Kansas City Chiefs, Cleveland Browns and Oakland Raiders.
- "So I was asked 'Why did I change my number?'
 Well, long story short my grandfather wore it for 11 years and I thought it would be best that he at



least saw his oldest grandson play in the same number he played in, even though it's the NFL now and not the AFL he remembers," Bolden said.

Pitts was part of the Kansas City Chiefs team that won Super Bowl
 V and played in the first Super Bowl.

CAREER-HIGHS IN 2021

• Bolden set career highs in receptions (39) and receiving yards (385) in 2021, surpassing the 21 receptions for 152 yards he had in 2013.

WR KENDRICK **Bourne**

WR KENDRICK BOURNE COMPLETES FIRST NFL PASS FOR A TOUCHDOWN

WR Kendrick Bourne completed his first NFL pass attempt for a 25-yard touchdown pass to WR Nelson Agholor in the first quarter against the New York Jets on Oct. 24, 2021, giving him a perfect passer rating of 158.3.

KENDRICK BOURNE HAD THREE 10-YARD RUNS

WR Kendrick Bourne had a 15-yard run in the first quarter, an 11-yard run in the second quarter and a 17-yard run in the third quarter against Cleveland on Nov. 14, 2021. He has six 10-yard runs in 2021. He had a 16-yard run at the New York Jets on Sept. 19, a 12-yard run at Houston on Oct. 10 and an 18-yard run at Indianapolis (12/18). Prior to the 2021 season, Bourne never had a rushing attempt in his NFL career.

BOURNE FINISHES WITH 43 YARDS RUSHING

Bourne finished the game against Cleveland (11/14) with 43 yards rushing on three carries. His 43 yards rushing are the fifth-best rushing total by a Patriots wide receiver in a game.

MOST RUSHING YARDS BY A PATRIOTS WIDE RECEIVER IN A GAME

| Date | Player | Yards | Орр. |
|------------|-----------------------|-------|------------------|
| 12/23/2018 | Cordarrelle Patterson | 66 | Buffalo |
| 11/04/2018 | Cordarrelle Patterson | 61 | Green Bay |
| 10/03/1976 | Darryl Stingley | 48 | vs. Oakland |
| 11/18/2012 | Julian Edelman | 47 | vs. Indianapolis |
| 11/14/2021 | Kendrick Bourne | 43 | vs. Cleveland |
| 10/29/2019 | Cordarrelle Patterson | 38 | vs. Buffalo |

BOURNE HAS CAREER-HIGH IN RECEIVING YARDS

Bourne caught 4 passes for a career-high 98 yards against Cleveland (11/14). His previous best was 96 yards vs. New Orleans on Sept. 26, 2021.

BOURNE HAS SECOND CAREER TWO-TD GAME

WR Kendrick Bourne scored on a 4-yard touchdown pass in the first quarter and a 41-yard touchdown pass in the third quarter vs. Tennessee (11/28/21). It is his second career two-touchdown game. He had two touchdowns at New Orleans on Dec. 8, 2019 when he played for San Francisco.

BOURNE TIES HIS CAREER HIGH FOR RECEIVING TOUCH-DOWNS IN A SEASON

Bourne increased his 2021 totals to five receiving touchdowns with his two against Tennessee (11/28) to match his career high. He had five receiving touchdowns in 2019 with San Francisco.

BOURNE SETS SINGLE-SEASON HIGH IN RECEPTIONS AND YARDS

Bourne set a single-season high with 776 receiving yards and 52 receptions in 2021. His previous high was 667 yards on 47 receptions in 2020 with San Francisco.



OL TRENT **Brown**

BACK IN NEW ENGLAND

• When the Patriots acquired Trent Brown in 2021 via trade for the second time, he became the fourth NFL player since 1980 to be traded to the same team multiple times.

PLAYERS TRADED MULTIPLE TIMES TO SAME TEAM (SINCE 1980)


| PLAYER | TEAM | TRADE #1 | TRADE #2 |
|-----------------|--------------|----------|----------|
| Walter White | Arizona | 1980 | 1980 |
| Mark Hermann | Indianapolis | 1983 | 1988 |
| Jerome Harrison | Philadelphia | 2010 | 2011 |
| Trent Brown | New England | 2018 | 2021 |



RB DAMIEN **HARRIS**

WHAT TO LOOK FOR IN 2021

• Damien Harris averaged 5.04-yards per carry in 2020, becoming the fourth Patriots player to finish with at least a 5.0-yard average (minimum 100 attempts) in a season. The best back-to-back average in team history was Craig James with a 4.9 average in 1984 followed by a 4.7-yard average in 1985. Harris enters the final game with a 4.7-yard average.



BETTER THAN AVERAGE

• Harris averaged 5.04-yards per carry (137 rushing attempts for 691 yards) in 2020. Four other Patriots have finished with at least a 5.0-yard average (minimum 100 attempts) in a single season. Harris finished 2020 with the fourth-highest single-season rushing average in team history.

HIGHEST RUSH AVERAGE IN A SEASON/PATRIOTS HISTORY (MINIMUM 100 ATTEMPTS)

| (| | | | |
|-------------------|--------|----------|-------|---------|
| Player | Season | Attempts | Yards | Average |
| Don Calhoun | 1976 | 129 | 721 | 5.59 |
| Mosi Tatupu | 1983 | 106 | 578 | 5.45 |
| LeGarrette Blount | 2013 | 153 | 772 | 5.05 |
| Damien Harris | 2020 | 137 | 691 | 5.04 |
| Carl Garrett | 1969 | 137 | 691 | 5.04 |

HARRIS SETS CAREER HIGH

Harris has 892 yards rushing with 14 TDs in 2021, moving past the 641 yards and 5 TDs he had in 2020. He is tied for second in the NFL with the 14 touchdowns

HARRIS SCORES ON A CAREER-LONG TOUCHDOWN RUN

Harris scored on a career-long 64-yard touchdown run in the first quarter at Buffalo (12/6/21). Harris's previous long was a 41-yard run on Oct. 5, 2020 at Kansas City. It is the longest run and longest touchdown run by the Patriots in the regular season since a 70-yard touchdown run by Curtis Martin on Sept. 21, 1997 vs. Chicago. LeGarrette Blount had a 73-yard touchdown run vs. Indianapolis on Jan. 11, 2014 in an AFC Divisional Playoff Game.

FOURTH-HIGHEST RUSHING AVERAGE IN A SINGLE GAME

Harris finished with 111 yards on 10 carries for an 11.1-yard average at Buffalo (12/6/21). Harris' 11.1 average is the fourth-highest among all Patriots running backs in a single game with at least 10 rushing attempts.

HARRIS 100 YARDS RUSHING

RB Damien Harris had his fifth 100-yard rushing game of the 2021 season after finishing with 103 yards on 18 attempts vs. Buffalo (1226). Since 1970, only Curtis Martin (9 in 1995) and Corey Dillon (9 in 2004) have had more than five 100-yard games in a season for the Patriots. John Stephens also had five 100-yard games in 1988.

HARRIS REACHES DOUBLE-DIGIT RUSHING TOUCHDOWNS

Harris has 14 rushing touchdowns and became the 12th New England player to reach double-digit rushing touchdowns in a season. He joins LeGarrette Blount, Curtis Martin, Corey Dillon, BenJarvus Green-Ellis, Steve Grogan, Cam Newton, Stevan Ridley, Antowain Smith, Horace Ivory, Jim Nance and Tony Collins as the Patriots players to reach 10 rushing touchdowns in a season. Harris is the first Patriot to reach double-digits in rushing touchdowns since LeGarrette Blount set the team mark with 18 during the 2016 season.


HARRIS AT 14

Harris's 14 rushing touchdowns are tied for the most by a Patriots player in his first or second season. Curtis Martin had 14 in 1995 and 1996.

OB MAC **JONES**

HIGH COMPLETION PCT.

 New England Patriots 2021 first-round draft pick Mac Jones made his first NFL start in the season-opener vs. Miami on Sept. 12 and completed 29-of-39 passes for 281 yards with one touchdown for a completion percentage of 74.4. That is the fourth-highest completion percentage by a rookie in Week 1 since 1970 (min. 10 attempts).



| Date | Player | Att. | Comp. | PCT. |
|------------|--------------------------------|------|-------|------|
| 09/08/2019 | Gardner Minshew (Jacksonville) | 25 | 22 | .880 |
| 09/13/2015 | Marcus Mariota (Tennessee) | 15 | 13 | .867 |
| 09/10/2018 | Sam Darnold (New York Jets) | 21 | 16 | .762 |
| 09/12/2021 | Mac Jones (Patriots) | 39 | 29 | .744 |
| 09/05/1993 | Rick Mirer (Seattle) | 27 | 20 | .741 |

MAC JONES - FIRST NFL QB WITH 70-PLUS COMPLETION PERCENTAGE IN FIRST TWO GAMES

• Jones followed a 74.4 completion percentage in the opener against Miami by completing 73.3 percent of his passes (22-of-30 passes) for 186 yards at the NY Jets (9/19). He is the first quarterback with a 70-plus completion percentage in each of his first two games (min. 10 attempts in each game). He has now completed over 70 percent of his passes in nine of his first 16 NFL games. He tied Dak Prescott for the most such games by a rookie quarterback in a season.

JONES COMPLETES 19 CONSECUTIVE PASSES TO TIE TEAM MARK

Jones completed 19 straight passes during a stretch from the second quarter to the fourth quarter vs. Tampa Bay on Oct. 3, tied for the longest streak in team history. Tom Brady had a streak of 19 consecutive passes in Week 1 of the 2015 season vs. Pittsburgh on Sept. 10, 2015. The streak of 19 consecutive completions is the most by a rookie in at least the last 40 years.

MAC JONES TIES RECORD FOR MOST COMPLETIONS BY A ROOKIE IN FIRST FIVE STARTS

Jones tied Joe Burrow (135 completions in 2020) for the most completions by a rookie quarterback in his first five starts in NFL history.

ROOKIE QUARTERBACKS WITH THE MOST COMPLE-TIONS IN THEIR FIRST FIVE STARTS

| Player | Team | Season | Completions |
|----------------|-------------|--------|-------------|
| Mac Jones | Patriots | 2021 | 135 |
| Joe Burrow | Cincinnati | 2020 | 135 |
| Kyler Murray | Arizona | 2019 | 126 |
| Justin Herbert | LA Chargers | 2020 | 124 |

MAC JONES WINS FIRST SIX ROAD GAMES

Jones won his first six road games, joining Dak Prescott (6 in 2016) and Ben Roethlisberger (6 in 2004) as the only rookie quarterbacks to win each of their first six road games in league annals.

STRONG THROUGH 15

- Mac Jones has passed for 3,540 yards through 16 games He leads all rookie quarterbacks in passing yards (3,540), completion percentage (67.6) and touchdown passes (21).
- Through 16 games, Jones' completion percentage is 67.6. The best completion percentage for a season by a rookie quarterback is Dak Prescott at 67.7 percent in 2016, followed by Justin Herbert at 66.6 in 2020 and Ben Roethlisberger at 66.4 in 2004.

3-TOUCHDOWN PERFORMANCE

 Jones had his first career three-touchdown performance against Cleveland on Nov. 14 and also had three touchdowns vs. Jacksonville (01/02). He now has seven games in 2021 with at least two touchdowns. The NFL record for most games with at least two touchdown passes by a rookie quarterback is Justin Herbert of the Los Angeles Chargers with 10 games in 2020.

JONES FINISHES WITH AN 80 PERCENT PASS COMPLETION FOR SECOND STRAIGHT WEEK

Jones completed 22-of-26 passes for an .846 pass completion percentage at Atlanta (11/18/21). It is tied for the fourth-best in team history. Jones was 19-of-23 for an .826 completion percentage vs. Cleveland on Nov. 14, the sixth-highest in team history. Jones is the first rookie quarterback in NFL history and the first New England player to ever complete at least 80 percent of his passes in back-to-back games (min. 20 attempts). The NFL record for most 80 percent completion games (min. 20 attempts) in a season is four by Drew Brees in 2018 and Kirk Cousins in 2019.

JONES HAS MOST WINS BY A PATRIOTS ROOKIE QB

Jones' 10 wins are the most in a season by a Patriots rookie quarterback, surpassing the six wins by Jim Plunkett in 1971 and the five by Drew Bledsoe in 1993. He has 10 wins while the rest of the 2021 rookie quarterbacks have a combined 10 wins.

MOST PASSING YARDS BY ROOKIE QUARTERBACKS IN 2021

| Player | Passing Yard |
|-----------------|--------------|
| Mac Jones | 3,313 |
| Trevor Lawrence | 3,225 |
| Davis Mills | 2 200 |

MOST TOUCHDOWNS BY ROOKIE QUARTERBACKS IN 2021

| Player | TDs |
|-----------------|-----|
| Mac Jones | 21 |
| Davis Mills | 13 |
| Trevor Lawrence | 10 |

OFFENSIVE ROOKIE OF THE MONTH

Jones was named Offensive Rookie of the Month for November by the National Football League. Jones is the first Patriots rookie to receive a rookie of the month honor since DL Chandler Jones in September of the 2012 season. Jones led the Patriots to a perfect record in November, completing 76-of-99 passes for 854 yards and seven touchdown passes. He completed 76.8 percent of his passes and had a quarterback rating of 117.2.

JONES IS FOURTH ROOKIE QB TO LEAD HIS TEAM TO A 7-GAME WINNING STREAK OR MORE

Jones helped lead the Patriots to seven straight wins. He is the fourth rookie quarterback in the Super Bowl era to lead his team to win at least seven consecutive games.

ROOKIE QBS TO WIN 6+ CONSECUTIVE GAMES / SB ERA

| R WINNING STREAK |
|------------------|
| 13 |
| 11 |
| 5 8 |
| 7 |
| 6 |
| 6 |
| 6 |
| |

MAC JONES BECOMES 13TH ROOKIE QUARTERBACK TO REACH 300 COMPLETIONS

QB Mac Jones became the 13th rookie quarterback to reach 300 completions in a season and enters the final week with 332 completions.

JONES BECOMES 12TH ROOKIE QUARTERBACK TO LEAD TEAM TO WINNING RECORD

Mac Jones is the 12th rookie quarterback to lead his team to a winning record and the 8th to lead his team to 10 or more wins during his rookie season.

MOST WINS BY A ROOKIE QUARTERBACK (SINCE 1970

| PLAYER | YEAR | WINS |
|--------------------|------|------|
| Dak Prescott | 2016 | 13 |
| Ben Roethlisberger | 2004 | 13 |
| Andrew Luck | 2012 | 11 |
| Russell Wilson | 2012 | 11 |
| Matt Ryan | 2008 | 11 |
| Joe Flacco | 2008 | 11 |
| Mac Jones | 2021 | 10 |
| Kyle Orton | 2005 | 10 |
| Robert Griffin III | 2012 | 9 |
| Andy Dalton | 2011 | 9 |
| Chris Chandler | 1988 | 9 |
| Joe Ferguson | 1973 | 9 |

WR JAKOBI **MEYERS**

WHAT TO LOOK FOR IN 2021

• WR Jakobi Meyers (164 receptions for 1,884 yards) has the most career receptions and receiving yards by any undrafted Patriots receiver that began his career with the team. His 59 receptions for 729 yards in 2020 were also the most in a single season by a rookie free agent that was originally signed by the team. He surpassed that number with 79 receptions and 796 receiving yards in 2021 for the best statistical receiving season for an undrafted Patriots receiver.

A SPECIAL BIRTHDAY PERFORMANCE

• Meyers set career highs on his 24th birthday (11/09/20) with 12 receptions for 169 yards in a win over the New York Jets. The 12 receptions were the most by a Patriot since Julian Edelman caught 13 passes at Miami on Dec. 15, 2013.

MEYERS MAKES HIS MARK

• Meyers has the most receptions and receiving yards for any undrafted player who signed with the Patriots as an undrafted free agent.

MOST RECEPTIONS & YARDS BY AN UNDRAFTED PATRIOT (SINCE 1970)

| | (0102 1070) | | | | | |
|--------------------|-------------|------|-------|------|-----|--|
| Player | Seasons | Rec. | Yds | Avg. | TDs | |
| Jakobi Meyers | 2019-21 | 164 | 1,884 | 11.5 | 2 | |
| Brandon Bolden | 2012-17, 19 | 56 | 484 | 8.6 | 3 | |
| Will Moore | 1995-96 | 46 | 539 | 11.7 | 1 | |
| Ray Crittenden | 1993-94 | 44 | 672 | 15.3 | 4 | |
| Kenbrell Thompkins | 2013-14 | 38 | 519 | 13.7 | 4 | |

MOST RECEPTIONS & YARDS BY AN UNDRAFTED PATRIOT (SINGLE SEASON SINCE 1970)

| Player | Season | Rec. | Yds | Avg. | TDs |
|--------------------|--------|------|-----|------|-----|
| Jakobi Meyers | 2021 | 79 | 796 | 10.1 | 2 |
| Jakobi Meyers | 2020 | 59 | 729 | 12.4 | 0 |
| Will Moore | 1995 | 43 | 502 | 11.7 | 1 |
| Kenbrell Thompkins | 2013 | 32 | 466 | 14.6 | 4 |
| Ray Crittenden | 1994 | 28 | 379 | 13.5 | 3 |
| Jakobi Meyers | 2019 | 26 | 359 | 13.8 | 0 |

MEYERS JOINS ELITE CLUB

 Meyers, who threw touchdown passes in Weeks 10 and 17 in 2020, became the fourth wide receiver with two touchdown passes in a single season in the Super Bowl era, joining Rod Gardner (2003), Antwaan Randle El (2010) and Odell Beckham Jr. (2018).

MEYERS COMPLETES TWO PASSES IN ONE GAME

• Meyers completed two passes vs. Tampa Bay on Oct. 3, 2021. He caught a backwards pass from QB Mac Jones and then threw across the field to RB Brandon Bolden, who managed a 15-yard gain in the second quarter. He completed a 30-yard pass to WR Nelson Agholor in the fourth quarter on a flea flicker. The only other wide receiver to complete two passes in single game for New England was Julian Edelman vs. Denver on Oct. 18, 2020. The only other non-quarterbacks to complete two passes in a game for New England were running backs – Dick Christy on Nov. 18, 1960 vs. Dallas Texans and Andy Johnson on Sept. 6, 1981 vs. Baltimore Colts.

PERFECT PASSER RATING

• Meyers has completed 4-of-4 passes for 88 yards with two touchdown passes for a perfect 158.3 passer rating in his career.

MEYERS PASSES = REGULAR SEA-SON

- Nov. 15, 2020 vs. Baltimore 1-for-1 for a 24-yard touchdown to RB Rex Burkhead (second quarter)
- Jan. 3, 2021 vs. N.Y. Jets 1-for-1 for a 19-yard touchdown to QB Cam Newton (third quarter)
- Oct. 3, 2021 vs. Tampa Bay 2-for-2 for 45 yards (15 yards to RB Brandon Bolden (second quarter) and 30-yards to WR Nelson Agholor (fourth quarter).

POSITIONAL SWITCH AND A CHANCE MEETING

 Meyers and Cam Newton were teammates in 2020, but the wide receiver and former quarterback looked up to Newton and had a chance meeting with him while at an impressionable age.
 "When I was younger in high school, I



made [Newton's] 7-on-7 team — his all-star team — and we traveled to Florida to play in a league," Meyers said. "We ended up losing, but it was still a great experience. It was a good experience to meet Cam when I was very young. A lot of guys where I come from look up to him, so that was definitely a once-in-a lifetime opportunity for me."

MEYERS SCORES FIRST NFL TOUCHDOWN

• Meyers scored his first NFL touchdown on an 11-yard pass from QB Brian Hoyer in the fourth quarter against Cleveland (11/14/21). It was his 135th career reception. He has scored on three 2-points plays and thrown for two touchdown passes.

MEYERS USING HIS ARM

Meyers threw two touchdown passes in 2020. He completed a 24-yard touchdown pass to RB Rex Burkhead vs. Baltimore (11/15) and a 19-yard touchdown pass to QB Cam Newton vs. N.Y. Jets (1/3). Overall, Patriots wide receivers completed four passes in 2020. WR Julian Edelman also completed two passes. The four pass completions by wide receivers are the most in team history. They have three so far in 2021.

MULTIPLE TDS FROM JAKOBI

Meyers (two touchdown passes) became the third Patriots wide receiver to throw a touchdown pass under head coach Bill Belichick.
 David Patten threw a 60-yard touchdown pass on Oct. 21, 2001, at Indianapolis and WR Julian Edelman threw a 15-yard touchdown pass to WR Phillip Dorsett at Philadelphia on Nov. 17, 2019. Kendrick Bourne became the fourth to do so with a 25-yard touchdown to WR Nelson Agholor vs. N.Y. Jets on Oct. 24, 2021.

G SHAQ **MASON**

A FAMOUS NAMESAKE

• A noted sports fan and basketball enthusiast, Shaq's mother, Alicia McGuire, named her son Shaquille Olajuwon Mason in 1993 after her two favorite NBA stars at the time, Shaquille O'Neal and Hakeem Olajuwon. The Tennessee native had the opportunity to meet one of his namesakes at a Memphis Grizzlies game while O'Neal was a member of the Miami Heat, receiving a special meet-and-greet and having his jersey signed.







LB JA'WHAIIN BENTLEY

2020 ACCOMPLISHMENTS

• LB Ja'Whaun Bentley set single-season career-highs with 91 tackles and $1\frac{1}{2}$ sacks in 2020. He leads the 2021 team with 90 total tackles.



Ja'Whaun and his family were homeless starting his freshman year of high school, living with one set of grandparents, then the other, then an aunt. Ja'Whaun and his brother slept on couches and floors at times over the course of several years. Once Ja'Whaun entered the NFL, he was able to secure permanent housing for his family.

LB JAMIE COLLINS SR.

PATH TO THE NFL

- The road to the NFL was anything but easy for linebacker and 2013 second-round draft pick Jamie Collins Sr. The youngest of five siblings growing up in Quentin, Miss., Collins Sr. lost both of his parents when he was six years old and was raised by one of his sisters. Collins Sr. turned to football as an outlet to help him through the tough times.
- "It means a lot. It's my living," Collins Sr. told the Boston Herald. "It kept me on track." Collins Sr.'s resiliency in dealing with adversity has made a lasting impact on fellow Mississippi native and former Patriots teammate Stevan Ridley, who grew up 30 miles west of Meadville in Natchez, Miss., and got to know Collins through a family friend.
- "What I've known about him, he really has been a strong person," Ridley told the Herald in 2013. "Anybody that's gone through the things that he's gone through and still finds a way to be successful on the football field, you have to be mentally tough. That's what he's kind of done as a teammate here. He's come in here and accepted his role and done a pretty good job as a rookie."

SACKS AND PICKS

• Since entering the NFL in 2013, Collins is the player in the NFL with at least 25 sacks and 10 interceptions. Collins has accumulated 26 ½ sacks and 12 picks during his career. He is the first player to accomplish the feat within his first 100 career games.

LB DONT'A HIGHTOWER

WINNER ON MULTIPLE LEVELS

 Dont'a Hightower (three Super Bowl championships and two national titles at Alabama) and Russell Maryland (two national championships at Miami and three Super Bowl Championships with Dallas) are the only two players in NFL history with at least two national championships and two Super Bowl wins.

MR. FEBRUARY

- Hightower has made two Super-Bowl altering plays during his career and was part of a record-setting performance in another. Head coach Bill Belichick referred to Hightower as "Mr. February" at the team's Super Bowl LIII ring ceremony.
- In Super Bowl XLIX vs. Seattle, Hightower made a crucial tackle on Seahawks
 RB Marshawn Lynch at the
 1-yard line the play before
 CB Malcolm Butler intercepted Seattle QB Russell
 Wilson to seal the victory in
 the waning moments.
- New England trailed the Atlanta Falcons, 28-12, midway through the fourth quarter when Hightower strip-sacked Falcons QB Matt Ryan at the Atlanta 25-yard line. The fumble was recovered by the Patriots and the turnover led to a touchdown that helped spark the record comeback in Super Bowl LI.
- Led a defensive unit in the Super Bowl LIII win over the L.A. Rams (2/3/19). Hightower recorded two sacks and a pass defensed as part of a stifling defense that became the second team in Super Bowl history to hold its opponent to just three points





DB J.C. JACKSON

2021 ACCOMPLISHMENTS

- J.C. Jackson led the Patriots with nine interceptions in 2020. Jackson has eight interceptions so far in 2021. Jackson has 17 interceptions in back-to-back season and moved past Asante Samuel for the team record for most interceptions in consecutive seasons with 17. Samuel picked off 10 passes in 2006 and six in 2007.
- Jackson has 25 interceptions since 2018, the most in the NFL over that span.



2021 ACCOMPLISHMENTS

Jackson led the NFL with 11 takeaways in 2020. Since 2019, he has 24 total takeaways (22 interceptions and two fumble recoveries) to move past Ron Hall (1964-66 - 20 interceptions in two fumble recoveries) for the most takeaways in a three-year span by a Patriots player.

EXCLUSIVE INT CLUB

 Jackson became the fifth Patriot and first since Asante Samuel (2006-07) to net at least five interceptions in consecutive seasons. Jackson has eight picks so far in 2021 and is the third Patriots player with at least five interceptions in three straight seasons. He is the only NFL player to have at least five picks in the last three seasons.

MOST CONSECUTIVE SEASONS WITH 5+ INTERCEPTIONS

| Player | INTs (Year) | INTs (Year) | INTs (Year) |
|------------------|-------------|-------------|-------------|
| Ron Bolton | 6 (1973) | 7 (1974) | 5 (1975) |
| Mike Haynes | 8 (1976) | 5 (1977) | 6 (1978) |
| J.C. Jackson | 5 (2019) | 9 (2020) | 8 (2021) |
| Raymond Clayborn | 5 (1979) | 5 (1980) | |
| Asante Samuel | 10 (2006) | 7 (2007) | |

ACTION JACKSON

- Jackson has the most interceptions since entering the NFL in 2018 with 25. He has four games with two interceptions, including two games in 2021 with two at the New York Jets on Sept. 19, 2021 and at Carolina on Nov. 7, 2021. Jackson led the NFL in 2020 with 11 total takeaways (nine interceptions and two fumble recoveries).

MOST INTERCEPTIONS SINCE 2018

| Player | Team | Interceptions |
|----------------|-------------|---------------|
| J.C. Jackson | New England | 25 |
| Xavien Howard | Miami | 22 |
| Justin Simmons | Denver | 17 |
| Quandre Diggs | DET/SEA | 16 |
| Kevin Byard | Tennessee | 15 |
| Tyrann Mathieu | HOU/KC | 15 |

JACKSON SETS TEAM PICK RECORD

 Jackson set a team record in the win over Baltimore (11/15/20) with an interception in his fifth consecutive game. Devin McCourty and Mike Haynes held the previous record with picks in four straight games.

MOST CONSECUTIVE GAMES WITH AN INT IN PATRIOTS HISTORY

5- J.C. Jackson (10/18/20 - 11/15/20)

4- Devin McCourty (09/08/19 - 09/29/19)

4 - Mike Haynes (11/07/76-11/28/76)

JACKSON TAKETH AWAY

With fumble recoveries in back-to-back contests in Weeks 3 & 4, followed by an interception in five consecutive games, Jackson had a takeaway in seven straight contests in 2020. That mark is a franchise record and is one short of the NFL record for most consecutive games with a takeaway.

MOST CONSECUTIVE GAMES WITH A TAKEAWAY (SINCE 1970 MERGER)

| Player | Team | Season | Games |
|---------------|----------------|--------|-------|
| Mark Murphy | Washington | 1980 | 8 |
| Al Richardson | Atlanta | 1981 | 8 |
| J.C. Jackson | New England | 2020 | 7 |
| Chris Dishman | Houston Oilers | 1991 | 7 |

J.C. HAS TAKEAWAY RECORD UNDER BELICHICK

• DB Ron Hall set a Patriots franchise record in 1964 with 13 takeaways (11 interceptions & two fumble recoveries) in a single season. J.C. Jackson recorded nine interceptions and recovered two fumbles for an NFL-leading 11 takeaways in 2020. He passed CB Asante Samuel (10 interceptions) for the record for most takeaways in a single season under Bill Belichick as Patriots head coach. His nine interceptions were tied for third-most in a single season in team history.

MOST TAKEAWAYS BY A PATRIOT UNDER BILL BELICHICK

| Player | Year | Takeaways | Interceptions | Fumble Recoveries |
|----------------|------|-----------|---------------|-------------------|
| J.C. Jackson | 2020 | 11 | 9 | 2 |
| Asante Samuel | 2006 | 10 | 10 | 0 |
| Kyle Arrington | 2011 | 8 | 7 | 1 |

MOST INTS IN A SINGLE SEASON IN PATRIOTS HISTORY

| Player | Season | Interceptions |
|----------------|--------|---------------|
| Ron Hall | 1964 | 11 |
| Asante Samuel | 2006 | 10 |
| J.C. Jackson | 2020 | 9 |
| Ty Law | 1998 | 9 |
| J.C. Jackson | 2021 | 8 |
| Ronnie Lippett | 1986 | 8 |
| | 1976 | |
| | | |

J.C. JACKSON HAS A PICK AGAINST JETS FOR FOURTH STRAIGHT GAME

J.C. Jackson registered his first interception of the 2021 season when he intercepted a Zach Wilson pass in the first quarter to give the Patriots a first down at the Jets 35-yard line at the NY Jets (9/19). It was his third straight pick against the Jets after intercepting a pass in both Jets games in 2020. He also picked off a pass in the second Jets game (10/24) in 2021 for his fourth straight game against the Jets with a pick to join Baltimore's Eric Waddle, who had four interceptions against Cleveland (2016-17) as the last player to accomplish the feat.

JACKSON HAD TWO PICKS IN A GAME FOR FOURTH TIME IN HIS CAREER

Jackson had two interceptions at Carolina on Nov. 7, 2021, his fourth time recording two interceptions in a game and the second time in 2021. He had two picks at the N.Y. Jets (9/19). He also had two picks at Buffalo on Sept. 29, 2019 and two picks at Cincinnati on Dec. 15, 2019.

JACKSON HAD FIRST PICK SIX

Jackson returned an interception 88 yards for a touchdown in the win at Carolina on Nov. 7, 2021. It is the sixth-longest interception return in team history.

JACKSON RETURNS PICK 88 YARDS FOR A TOUCHDOWN

Jackson returned a third quarter interception 88 yards for a touchdown for his first career score at Carolina (11/7/21). It was the second straight week that the Patriots have scored on an interception return following Adrian Phillips' pick six at the LA Chargers (10/31). It is also the sixth-longest return in team history. Jackson's previous longest return was 30 yards vs. Denver on Oct 18, 2020.

JACKSON NOW HAS 25 INTERCEPTIONS THROUGH FIRST FOUR SEASONS

J.C. Jackson now has 25 interceptions through his first four NFL seasons, passing Mike Haynes (22) for the most through a player's first four seasons with the Patriots. Jackson's 25 career interceptions are tied with Lester Hayes and Everson Walls for the most interceptions by a player in his first four seasons since 1970.

JACKSON SETS CAREER HIGH WITH 20 PASSES DEFENSED

Jackson is tied for first in the NFL with Trevon Diggs with 21 passes defensed in 2021 and surpassed his previous career high of 14 passes defensed set in 2020.

JACKSON MOVES INTO TOP TEN

Jackson secured his 25th interception to move out of a tie with Ronnie Lippett and Nick Buoniconti for 9th place on the Patriots all-time interception list Maurice Hurst is in 8th place with 27 interceptions.

JACKSON HAS HIGHEST TWO-YEAR INTERCEPTION TOTAL IN TEAM HISTORY

Jackson increased his two-year interception total to 17 (9 in 2020 and 8 in 2021) to move past Asante Samuel (16) - (10 in 2006 and 6 in 2007) for the most interceptions in consecutive seasons for the Patriots.

AFC PLAYER OF THE MONTH

Jackson was named AFC Defensive Player of the Month for November. It is the first NFL honor for Jackson and the first AFC Defensive Player of the Month honor for the Patriots since 2019 when Stephon Gilmore (October) and DB Devin McCourty (September) won the award. Jackson helped New England finish the month of November with a perfect 4-0 record behind a defense that allowed just 26 points (6.5 points per game), including all four games without allowing a point in the second half. Jackson had four interceptions in November, including an 88-yard interception return for a touchdown in the third guarter of the victory at Carolina on Nov. 7.

JACKSON BECOMES 8TH PATRIOTS DEFENSIVE PLAYER TO REACH 20 PASSES DEFENSED

Jackson leads the NFL with a career-high 22 passes defensed. He is the 8th Patriots defensive player to reach 20 passes defensed in a season.

MOST PASSES DEFENSED IN A SINGLE SEASON IN PATRIOTS HISTORY

| Player | Passes Defensed |
|------------------------|-----------------|
| Ty Law (1998) | 27 |
| Asante Samuel (2006) | 24 |
| Maurice Hurst (1994) | 23 |
| Ty Law (2003) | 23 |
| J.C. Jackson (2021) | 2 |
| Tyrone Pool (2003) | 21 |
| Stephon Gilmore (2019) | 20 |
| Stephon Gilmore (2018) | 20 |

LB MATTHEW **JUDON**

REPRESENTING FAMILY

- Matthew Judon wore jersey #99 during his five seasons with the Baltimore Ravens but chose jersey #9 upon joining New England in 2021.
- Said Judon, "I'm one of 10 children, so I got nine siblings. Every time I go out there, I represent them. I like nine. That's one of the reasons I rock it. Ninety-nine was taken, so I chose to use the new rule and getting on it."



LB MATT JUDON HAS EIGHTH TWO-SACK GAME: SECOND OF THE 2021 SEASON

• LB Matt Judon had two sacks in a three-play sequence in the second quarter at Houston (10/10/21). It is the 8th time in his career that he has had a multi-sack game and second time in 2021. He had 2 ½ sacks vs. New Orleans on Sept. 26. His career-best is 3 sacks vs. Oakland on Nov. 25, 2018, when he played for Baltimore.

JUDON SETS TEAM RECORD FOR MOST SACKS IN FIRST FIVE GAMES

- Judon set a team record with 6 1/2 sacks through the first five games. The previous record was 5 1/2 sacks by Chandler Jones in 2015 and Andre Tippett in 1984

JUDON SETS CAREER-HIGH BY REACHING DOUBLE-DIGIT SACKS

• Judon reached double-digit sacks for the first time in his career after a 9-yard sack of QB Matt Ryan in the second quarter at Atlanta (11/18/21) pushed his season total to 10 ½ sacks. It is the 17th time that the Patriots have had a player reach 10 or more sacks in a season. Judon's previous best was 9 ½ in 2019 with Baltimore. He now has 12 ½ sacks and is tied with Chandler Jones (2015) and Mike Vrabel (2007) for the most sacks in a season by a Patriots player under Bill Belichick.


PATRIOTS 10-PLUS SACK SEASONS

| IO I EOS SACI | COLASOI |
|-----------------------|---|
| Player | Year |
| Tony McGee | 1977 |
| Bobby Hamilton | 1977 |
| Tony McGee | 1978 |
| Tony McGee | 1979 |
| Andre Tippett | 1984 |
| Andre Tippett | 1985 |
| Garin Veris | 1985 |
| Garin Veris | 1986 |
| Andre Tippett | 1987 |
| Willie McGinest | 1995 |
| Mike Vrabel | 2007 |
| Tully Banta-Cain | 2009 |
| Mark Anderson | 2011 |
| Andre Carter | 2011 |
| Chandler Jones | 2013 |
| Chandler Jones | 2015 |
| Matthew Judon | 2021 |
| | Tony McGee Bobby Hamilton Tony McGee Tony McGee Andre Tippett Andre Tippett Garin Veris Garin Veris Andre Tippett Willie McGinest Mike Vrabel Tully Banta-Cain Mark Anderson Andre Carter Chandler Jones Chandler Jones |

DB DEVIN McCOURTY

INCHING CLOSER

- Devin McCourty is fourth all-time in New England history with 37 total takeaways. He needs three total takeaways to join Raymond Clayborn (44), Fred Marion (42) and Ty Law (40) as the only players in team history with 40 total takeaways.
- McCourty is tied with Ty Law for second-most Pro Bowl invitations as a Patriots defensive back with four. Only CB Mike Haynes (6) had more Pro Bowl nods as a Patriots defensive back.



- McCourty tied for fourth in the NFL with five interceptions in 2019, his third
 career season with five-plus interceptions. That mark tied Marcus Peters
 and Earl Thomas for most seasons with five-plus interception seasons
 since 2010. Additionally, McCourty's 31 regular season interceptions since
 he entered the league in 2010 are tied for the second-most in the NFL
 over that span.
- McCourty has played in 187 career regular season games. With one more game in 2021, he will have played in the 10th-most games in New England history.



2021 ACCOMPLISHMENTS

- McCourty (31) became the third Patriots player too reach 30 interceptions with his pick at Atlanta on Nov. 18, 2021. He is in third on the all-time interception, behind Ty Law (36) and Raymond Clayborn (36).
- McCourty now has 515 interception return yards in his regular season career and became the third Patriot with 500 return yards at the NY Jets (9/19).

NFL INTERCEPTION LEADERS SINCE 2010

| Player | Team(s) | Interceptions |
|------------------|-------------------|---------------|
| Richard Sherman | SEA/SF/TB | 37 |
| Devin McCourty | New England | 31 |
| Reggie Nelson | CIN/OAK | 31 |
| Marcus Peters | KC/LAR/BAL | 31 |
| Earl Thomas III | SEA/BAL | 30 |
| Joe Haden | CLE/PIT | 29 |
| Harrison Smith | Minnesota | 29 |
| Patrick Peterson | Arizona/Minnesota | 28 |

MOST TAKEAWAYS IN PATRIOTS HISTORY

| Player | Total Takeaways |
|------------------|-------------------------|
| Raymond Clayborn | 44 (36 INT, 8 opp rec) |
| Fred Marion | 42 (29 INT, 13 opp rec) |
| Ty Law | 40 (36 INT, 4 opp rec) |
| Devin McCourty | 37 (31 INT, 6 opp rec) |
| Roland James | 36 (29 INT, 7 opp rec) |
| Mike Haynes | 35 (28 INT, 7 opp rec) |
| | |

THE MOST IMPORTANT ABILITY IS AVAILABILITY

 McCourty has played in the most defensive snaps since he entered the NFL in 2010 with 11,380 defensive snaps. Malcolm Jenkins (New Orleans and Philadelphia) is second with 11,359 defensive snaps.

McCOUR-TD

 McCourty has four career touchdowns following a return of a blocked field goal for a touchdown at L.A. Chargers (12/6/20) and his 43-yard interception return for a touchdown at Seattle (9/20/20). McCourty also had an 84-yard interception return for a touchdown at Buffalo in 2018 and a 104-yard kickoff return vs. N.Y. Jets in 2012.

DOUBLE TROUBLE

- After being selected by the Patriots in the first round of the 2010 NFL Draft, Devin McCourty became part of a select group in league history. McCourty's identical twin brother, Jason, joined the Patriots in 2018 (now with Miami). The two became the 12th set of twins to play in the NFL. In the 2018 season opener, Devin and Jason became the first set of twins to play together on the same NFL team since 1926 when Gene and Tom Golsen suited up together for the Louisville Colonels.
- McCourty became the second twin to suit up for the Patriots, after CB Kato Serwanga was a member of the team from 1998-2000. His twin brother, Jason, played for San Francisco and Minnesota from 1999-2001. According to McCourty's mother, the two can only be told apart by tiny scars on their faces left by chickenpox.

IN GOOD COMPANY

 McCourty earned Associated Press All-Pro Second Team honors at safety in 2013 and 2016. He also earned Second Team All-Pro Honors as a rookie in 2010 when he played cornerback. McCourty joined Pro Football Hall of Famers Rod Woodson and Ronnie Lott as the only NFL players to earn All-Pro honors at both safety and cornerback.

BROTHERS IN ARMS

• Devin and Jason McCourty have seen first-hand the effects of sickle cell disease. Both their aunt and uncle lived with the disease while their father carried the trait. Devin and Jason partnered with Embrace Kids Foundation to form their own "Tackle Sickle Cell" campaign aiming to educate the public, increase blood donations and raise money and awareness for the fight against sickle cell disease. Devin's work with the local Boston Children's Hospital has helped advance research of the disease with doctors now as close as they've ever been to a cure.'

DB JAI FN **MILLS**

THE RISE OF THE GREEN GOBLIN

- Jalen Mills has embraced his nickname "The Green Goblin." The origins of the nickname started out as a joke during his rookie season with Philadelphia when he dyed his hair green. Mills is not sure whether it was a coach or the media but the spiderman villain nickname was inspired and took off with the fans.
- Said Mills, "It just kind of came from my rookie year and then just throughout my years playing for the Eagles, my style of play. That's what I get it from It's kind of s

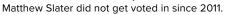


play. That's what I get it from. It's kind of something that I stuck with."

DB ADRIAN **PHILLIPS**

VERSATILITY

- "I'm one of the guys that when you ask me what position I play, I say 'defense.' I want to be able to line up everywhere, and most importantly, I want to be able to produce everywhere."
- Began his career in 2014 in San Diego focusing on special teams and was selected to his first Pro Bowl in 2018 as a special teamer. His 2018 Pro Bowl berth was the only one that





- Started all 16 games at safety last year for the Patriots and led the team in tackles with a career-high 107.
- Phillips scored his first career touchdown on a 26-yard interceptions return at LA Chargers (10/31/21). He has a career-high of four picks in 2021.

ADRIAN PHILLIPS HAS FIRST CAREER PICK SIX

Phillips picked off a fourth quarter pass from QB Justin Herbert and returned it 26 yards for a touchdown at the L.A. Chargers on Oct. 31. It is Phillips' first career touchdown. It is the Patriots first interception returned for a touchdown since DB Devin McCourty returned a pick 43 yards for a touchdown at Seattle on Sept. 20, 2020. He was named AFC Defensive Player of the Week for his performance.

PHILLIPS HAS FIRST CAREER TWO-INTERCEPTION GAME

Phillips finished with two interceptions against the Chargers. He also picked off Herbert in the second quarter. He earned AFC Defensive Player of the Week honors for his effort.

LB KYI F **VAN NOY**

LB KYLE VAN NOY HAS FIFTH CAREER GAME WITH AT LEAST TWO SACKS

LB Kyle Van Noy had two second quarter sacks with a 3-yard sack and a 13-yard sack of Atlanta QB Matt Ryan (11/18/21). It is his fifth career two-sack game. Four of his two sack games came while he played for the Patriots. He had two sacks on Oct. 15, 2017 at the New York Jets, Oct. 29, 2018 at Buffalo and Sept. 29, 2019 at Buffalo. He had a career-high three sacks on Dec. 6, 2020 vs. Cincinnati while he played for Miami. It's the third time in 2021 the Patriots had a player finish with at least two sacks. Matthew Judon has had two multiple sack games in 2021.



VAN NOY SCORES ON AN INTERCEPTION

Van Noy intercepted QB Matt Ryan in the fourth quarter and returned the pick 35 yards for a touchdown at Atlanta (11/18/21). It is his first pick six and fourth career touchdown. He scored touchdowns when he returned a blocked punt at Chicago (10/21/18), returned a fumble for a touchdown vs. NY Jets (12/30/18) and returned a fumble for a touchdown 22 yards vs. NY Giants (10/10/19).



D.JAKF **BAILEY**

BAILEY SETS TEAM RECORD

Jake Bailey finished first in the NFL with 45.6 net yards per punt in 2020, a new single-season team record. The previous record was 41.5 by Zoltan Mesko in 2011. His gross punt average of 48.7 is also a team record, besting the 46.5 gross average by Mesko in 2011. His 45.6 net yards per punt is second all-time in NFL history in a single season to the 46.0 net average by Johnny Hekker in 2016 with the Rams

DIMINISHING [PUNT] RETURNS

Bailey's punting in 2020 allowed a total of just 71 punt return yards on 12 returns. It is the fewest punt return yards allowed by the Patriots in team history and the sixth-fewest punt return yards allowed in a season in NFL history. The 12 punt returns allowed are second in NFL history and team history to the 11 by New England in 2008.

FEWEST PR YARDS ALLOWED IN A 16-GAME SEASON

| Season | Team | PR Yards Allowed |
|--------|-------------|------------------|
| 2020 | New Orleans | 46 |
| 2008 | Atlanta | 49 |
| 1991 | Buffalo | 53 |
| 1997 | Atlanta | 55 |
| 2018 | New Orleans | 60 |
| 2020 | New England | 71 |

FEWEST PR YARDS ALLOWED IN TEAM HISTORY

| Season | PR Yards Allowed |
|--------|------------------|
| 2020 | 71 |
| 2007 | 75 |
| 2017 | 105 |
| 2001 | 124 |
| 2016 | 134 |
| 1973 | 152 |

FEWEST PUNT RETURNS ALLOWED IN A 16-GAME SEASON

| Season | Team | Punt Returns Allowed |
|--------|-------------|----------------------|
| 2008 | New England | 11 |
| 2020 | New England | 12 |
| 2018 | New Orleans | 12 |
| 2018 | L.A. Rams | 12 |
| 2007 | New England | 14 |

DB JUSTIN **BETHEL**



WHAT TO LOOK FOR IN 2021

Justin Bethel has reached double-digit special teams tackles in each of his nine NFL seasons, and will try to reach 10 straight in 2021. Bethel led the team with 14 special teams tackles in 2020. He enters the final week with 8 special teams tackles.

DB CODY **DAVIS**

CODY DAVIS IS SPECIAL

Cody Davis has a single-season personal high with a team-leading 14 special teams tackles, tied for the fourth-most in 2021. He is tied for the third-most special teams tackles in 2021. It is the third time in his career that he has reached double-digit special teams tackles. Davis had 10 special teams tackles in 2015 with St. Louis and 10 special teams tackles in 2018 with Jacksonville.



WR GUNNER **OLSZEWSKI**

WHAT TO LOOK FOR IN 2021

Gunner Olszewski will attempt to become the first New England player to lead the NFL in two straight years in punt return average and the first NFL player to do so since Devin Hester led the NFL in 2010 and 2011.

Olszewski will look to become the first NFL player to average 17.0 yards per punt return or more in back-to-back seasons. Devin Hester owns the best mark with a 17.1-yard average in 2010 followed by 16.2-yard average in 2011. He is currently second in the NFL with an 12.0-yard punt return average so far in 2021.



PUNT RETURN RECORD

Olszewski finished first in the NFL with a 17.3-yard punt return average (20 returns for 346 yards and one touchdown) in 2020. It is the highest return average in Patriots history and the second-highest in the NFL since 1970. Julian Edelman had the highest average in a season at 15.5 in 2012. Olszewski is the fourth Patriots player to lead the league in punt return average. Danny Amendola led the NFL with a 12.0-yard average in 2015, Troy Brown led in 2001 with a 14.2-yard average and Irving Fryar tied for the NFL lead with a 14.1-yard average in 1985.

HIGHEST PUNT RETURN AVERAGE IN A SINGLE SEASON (SINCE 1970 MERGER) (MIN. 20 RETURNS)

| (0 | | | |
|------------------|-------------|--------|---------|
| Player | Team | Season | PR Avg. |
| Leodis McKelvin | Buffalo | 2012 | 18.7 |
| Gunner Olszewski | New England | 2020 | 17.3 |
| Devin Hester | Chicago | 2010 | 17.1 |

OLSZEWSKI SCORES FIRST NFL TD ON A PUNT RETURN

Olszewski scored his first NFL touchdown on a 70-yard punt return at the L.A. Chargers on Dec. 6, 2020. It was the first punt return for a touchdown for New England since WR Julian Edelman returned a punt 84 yards vs. Denver on Nov. 2, 2014. Olszewski's return came on the heels of an 82-yard punt return for a touchdown that was called back due to a penalty in the previous game.



NO. 2 ON SINGLE GAME LIST

Olszewski finished with 145 punt return yards in the win at the L.A. Chargers (12/6/20), the second-most ever by a Patriot in a single game.

MOST PR YARDS IN A SINGLE GAME IN PATRIOTS HISTORY

| Player | Game | PR Yards |
|---------------------|------------------------------|----------|
| Mike Haynes | vs. Buffalo - Nov. 7, 1976 | 156 |
| Gunner Olszewski at | L.A. Chargers - Dec. 6, 2020 | 145 |

GUNNER GOES LONG TWICE

Olszewski scored on a 70-yard punt return touchdown and had a 61-yard return in the Patriots win at the L.A. Chargers on Dec. 6, 2020. He is the first player in Patriots history with two punt returns of at least 60 yards in a single game and the first NFL player to do so since Indianapolis RB Nyheim Hines had 84 and 71-yard punt return touchdowns vs. Carolina on Dec. 22, 2019. Before Olszewski, the two longest punt returns in a single game for the Patriots was Julian Edelman on Nov. 18, 2012, vs. Indianapolis with a 68-yard punt returned for a touchdown and a 49-yard return.

MULTIPLE LONG PUNT RETURNS IN A SINGLE GAME IN PATRIOTS HISTORY

| Player | Opponent | Date | PR Yards | Returns |
|------------------|------------------|----------|----------|---------|
| Gunner Olszewski | at L.A. Chargers | 12/6/20 | 131 | 70t, 61 |
| Julian Edelman | vs. Indianapolis | 11/18/12 | 117 | 68, 49 |

GAME BALL TO GUNNER

Olszewski scored his first touchdown reception on a career-long 38-yard pass in the win at the L.A. Chargers on Dec. 6, 2020. Olszewski joined Julian Edelman (vs. Denver in 2014 and vs. Indianapolis in 2012), Stanley Morgan (vs. Baltimore in 1979) and Irving Fryar (vs. Indianapolis in 1985) as the only Patriots with a punt returned touchdown and a touchdown reception in the same game.

GUNNER OLSZEWSKI GOES LONG THREE TIMES

Olszewski had three 20-yard punt returns at the L.A. Chargers on Oct. 31, 2021 with a 20-yard return, a 21-yard return and a 27-yard return. The last NFL player with three punt returns of 20 or more yards in a single game was Nyheim Hines of Indianapolis on Dec. 22, 2019 vs. Tennessee. The last New England player to do so was Troy Brown on Sept. 11, 2000 at the New York Jets (31, 21 and 38-yard returns).

OLSZEWSKI MOVING UP TO HISTORIC RECORD

Olszewski has returned 64 punts for 814 yards for a 12.7-yard punt return average. The NFL uses 75 punt returns to qualify for the NFL record, which is 12.8 yards per return by George McAfee.

HIGHEST PUNT RETURN AVERAGE IN THE NFL (75 RETURNS)

| Player | Punt Return Avg. | Years |
|------------------------------|------------------|------------------|
| George McAfee (Chicago) | 12.8 (112-1,431) | (1940-41, 45-50) |
| Jack Christiansen (Detroit) | 12.8 (85-1,084) | (1951-58) |
| Claude Gibson (SD, OAK) | 12.6 (110-1,381) | (1961-65) |
| Bill Dudley (PITT, DEN, WAS) | 12.2 (124-1,515) | (1942-53) |
| Rick Upchurch (DEN) | 12.1 (248-3,008) | (1975-83) |

HIGHEST PUNT RETURN AVERAGE IN PATRIOTS HISTORY (20 RETURNS)

12.7 – Gunner Olszewski

12.0 - Mack Herron

11.3 – Carl Garrett 11.2 – Julian Edelman

WR MATTHFW **SLATER**

2021 ACCOMPLISHMENTS

Matthew Slater earned his 10th Pro Bowl invitation in 2021, extending his NFL record for most Pro Bowl selections as a special teamer. Slater has the second-most Pro Bowl selections as a Patriot with 10. Tom Brady holds the franchise record with 14.



• Slater entered his 14th season with the Patriots in 2021, tied with Stephen Gostkowski, Bruce Armstrong and Steve Nelson for the fourth-most

in team history, behind the 15 by Troy Brown and Julius Adams, the 16 by Steve Grogan and the 20 by Tom Brady.

SLATER REACHES 200 GAMES

Slater played in his 200th career regular season game against the Atlanta Falcons (11/18/21). He is the fifth Patriots player to reach 200 regular season games.

MOST REGULAR SEASON GAMES PLAYED

| 285 | Tom Brady |
|-----|--------------------|
| 212 | Bruce Armstrong |
| 206 | Julius Adams |
| 205 | Matthew Slater |
| 204 | Stephen Gostkowski |

 Matthew Slater became the third New England player to play in 100 career regular season games at Gillette Stadium in the game vs. Tennessee on Nov. 28, 2021.

MOST REGULAR SEASON GILLETTE STADIUM GAMES PLAYED FOR THE PATRIOTS

| 134 | Tom Brady |
|-----|--------------------|
| 102 | Matthew Slater |
| 102 | Stephen Gostkowski |

LIKE FATHER LIKE SON

Slater is one of 10 sons of Hall of Fame members to be drafted in NFL history.

HALL OF FAME FATHERS WITH SONS DRAFTED IN THE NFL

Jackie Slater (class of 2001) - son, Matthew Slater (NE)

Bobby Bell (class of 1983) — son, Bobby Bell (NYJ)
Tony Dorsett (class of 1994) — son, Anthony Dorsett (HOU)
Bob Griese (class of 1990) — son, Brian Griese (DEN)
Russ Grimm (class of 2010) — son, Cody Grimm (TB)
Howie Long (class of 2000) — sons Chris Long (STL) and Kyle Long (CHI)
Bruce Matthews (class of 2007) — son, Jake Matthews (ATL)

Don Shula (class of 1997) – son, Mike Shula (TB) Kellen Winslow (class of 1995) – son, Kellen Winslow (CLE)



PRO BOWL RECORD

• Slater has earned 10 Pro Bowl invitations (2011-17, 19-21) as a special teams player. Steve Tasker (1987, 90-95) has the second-most with seven Pro Bowl selections. Slater is also the only special teams player to earn seven consecutive Pro Bowls, which he did from 2011-17.



ALL-STAR COMBINATION

• Slater was voted to the Pro Bowl for seven straight seasons from 2011-17 and three more from 2019-21. Those 10 selections are three more than the seven that his father earned with the L.A. Rams. The Slater family's 17 combined Pro Bowls are the second-most among father-son contingents to have been voted to at least one Pro Bowl each.

MOST FATHER AND SON PRO BOWL SELECTIONS Players Pro Bowls

| Archie (2), Peyton (14) and Eli Manning (4) | 20 |
|---|----|
| Jackie (7) and Matthew Slater (10) | 17 |

ELECTED TEAM LEADER

- Slater has been named to 10 Pro Bowls for his special teams work, but perhaps more revealing of his value to New England is the fact that he was elected a captain by his teammates for the 11th straight season in 2021.
- He shared what it means to be a captain with high school football players in a story published by *The Boston Globe*. "You have to be able to put others before yourself. Being a captain and leadership is about serving, and to me, that means a great deal of sacrifice putting aside personal agendas for the greater common goal. Leadership is equated with sacrifice. I think you have to be willing to do whatever it takes for the unit to succeed. I think you need to lead by example. A lot of times, it's about what you do, not what you say."

SLATER'S EMERGENCE WAS SPECIAL

• Bill Belichick acknowledged Matthew Slater's role as a gunner on special teams: "Matt is one of the best in the league," Belichick said. "Any time the punt return team has to double somebody, that makes it one less guy they can use somewhere else in the return. He almost always draws two guys out there unless they're in an eight-man rush. Most of the time, there's two guys out there — fourth-and-short, where they're trying to protect the box — but he draws a lot of double teams, and deservedly so. He does an outstanding job of covering punts."

SLATER'S SCORE

 During a 2007 game against Arizona State, UCLA's Matthew Slater returned a kickoff 89 yards for the final touchdown of his collegiate career. In the Patriots 16-10 win over Buffalo on Sept. 29, 2019, DB J.C.
 Jackson blocked a punt, which Slater returned 11 yards for his first NFL touchdown, 12 seasons after his last touchdown.

SLATER IS THE PATRIOTS ALL-TIME SPECIAL TEAMS LEADER

Matthew Slater is the team's all-time leader in special teams tackles.
 Since 1994, Slater is third among all NFL players, behind only Larry Izzo (205) and Keith Burns (197).

MOST REGULAR SEASON SPECIAL TEAMS TACKLES

| AIL SEASOI | I DI ECIAL I LANS |
|------------|-------------------|
| 158 | Matthew Slate |
| 143 | Larry Izzo |
| 21 | Nate Ehner |



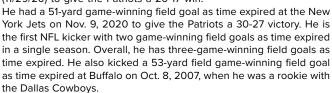
K NICK FOLK

LOCAL LINEAGE

Nick Folk's mother is a direct descendant of William Bradford, a founder, settler and longtime governor of the Plymouth Colony settlement. Bradford was also a passenger on the *Mayflower*'s original voyage to America.



Folk kicked his second game-winning field goal as time expired in 2020, connecting on a 50-yard field goal against Arizona (11/29/20) to give the Patriots a 20-17 win.





FOLK DIGS THE LONG BALL

Folk's 50-yard game-winning field goal vs. Arizona (11/29/20) was the second-longest game-winning field goal with no time left in Patriots history, behind the 51-yarder he hit at N.Y. Jets (11/9). The previous long was 48 yards by Adam Vinatieri in Super Bowl XXXVI vs. the St. Louis Rams.

FOLK SETS TEAM RECORD FOR CONSECUTIVE FIELD GOALS

Folk set the team record with 33 consecutive field goals after connecting on field goals of 46, 49, 32 and 26 yards at the New York (9/19/21) and extended that mark to 36 straight field with a 27-yarder vs. Tampa Bay before missing a 56-yarder in the fourth quarter. He passed Stephen Gostkowski, who connected on 31 straight field goals. After missing his first two field goals of the 2020 season, he kicked 36 straight field goals. Folk's previous longest streak was 23 straight field goals in 2013 when he played for the New York Jets. The NFL record is 44 straight field goals by Adam Vinatieri.

MOST CONSECUTIVE FIELD GOALS/PATRIOTS HISTORY

- 31 Stephen Gostkowski
- 25 Adam Vinatieri
- 23 Adam Vinatieri
- 21 Stephen Gostkowski

MOST CONSECUTIVE FIELD GOALS/NFL HISTORY

| Field Goals | Player | Team | Year |
|-------------|----------------|-----------------|-----------|
| 44 | Adam Vinatieri | Indianapolis | 2015-16 |
| 42 | Mike Vaderjagt | Indianapolis | 2002-04 |
| 40 | Gary Anderson | SF/MIN | 1997-98 |
| 37 | Graham Gano | New York Giants | 2020-2021 |
| 37 | Jason Myers | Seattle | 2019-2021 |
| 36 | Nick Folk | Patriots | 2020-2021 |
| 36 | Matt Stover | Baltimore | 2005-2006 |
| 35 | Justin Tucker | Baltimore | 2015-16 |
| 35 | Adam Vinatieri | Indianapolis | 2013-14 |
| 33 | Robbie Gould | San Francisco | 2017-18 |
| 33 | Justin Tucker | Baltimore | 2013 |

FOLK DRILLS TWO 52-YARD FIELD GOALS LONGEST FIELD GOALS AS A MEMBER OF THE PATRIOTS

Folk drilled a 52-yard field goal in the second quarter and 52-yard field goal in the third quarter at Houston (10/10/21), his longest field goals as a member of the Patriots. He had a 51-yard field goal on Dec. 21, 2019 vs. Buffalo and a 51-yard field goal at the New York Jets on Nov. 9, 2020. His career-long is a 56-yard field goal on Oct. 17, 2010 at Denver when he played for the New York Jets.

FOLK HAS SECOND NFL GAME WITH TWO 50-YARD FIELD GOALS

Folk had his second NFL game with two 50-yard field goals at Houston (10/10/21). He had two 51-yard field goals on Nov. 18, 2012 t St. Louis as a member of the New York Jets.

FOLK BECOMES SECOND PATS PLAYER TO CONNECT ON TWO 50-YARD FIELD GOALS IN ONE GAME

Folk is the second Patriots player to have two 50-yard field goals in one game after he drilled two 52-yard field goals at Houston on Oct. 10, 2021. K Stephen Gostkowski accomplished the feat three times with the most recent happening against Oakland on Nov. 19, 2017 in Mexico City.

FOLK 4-FOR-4 ON FIELD GOALS IN FOUR 2021 ROAD GAMES

Folk connected on all four field goals (52, 52, 32 and 21) at Houston on Oct. 10, 201 and was named AFC Special Teams Player of the Week. He has connected on four field goals in four of the seven 2021 road games - at the NY Jets (9/19), at LA Chargers (10/31) and at Atlanta (11/18). Overall he has had at least four field goals in a game 14 times and six times as a member of the Patriots. He has connected on five field goals in a game three times, including making five field goals vs. Tennessee (11/28/21)

FOLK CONNECTS ON HIS 300TH CAREER FIELD GOAL

Nick Folk (320) became the 35th NFL player to reach 300 career field goals following his 39-yard field goal in the second quarter at the New York Jets on Oct. 24, 2021. He became the fifth active kicker to reach 300 career field goals, joining Robbie Gould (418), Mason Crosby (369), Matt Prater (348) and Justin Tucker (324).

FOLK MAKES 5TH 50-YARD FIELD GOAL OF THE 2021 SEASON

Folk connected on a 52-yard field goal vs. Tennessee on Nov. 28, 2021 in the fourth quarter. It is his fifth 50-yard field goal of the 2021 season to tie the team record for most 50-yard field goals in one season. Stephen Gostkowski had five 50-yard field goals in 2013.

HISTORICALLY ACCURATE

Nick Folk posted the third-best field goal percentage in New England history in 2020. He is 35-of-38 (92.1) so far in 2021.

HIGHEST FIELD GOAL PERCENTAGE IN SEASON/PATRIOTS

| Player | Field Goal Percentage |
|--------------------|-------------------------|
| Stephen Gostkowski | 94.6 (35-of-37) in 2014 |
| Adam Vinatieri | 93.9 (21-of-33) in 2004 |
| Nick Folk | 92.9 (26-of-28) in 2020 |
| Stephen Gostkowski | 92.7 (38-of-41) in 2013 |

FOLK HITS 30 FIELD GOAL MARK

Nick Folk has a career high with an NFL leading 35 field goals in 2021. He reached 30 field goals in season for the fourth time in his career (30 in 2010), (33 in 2013) and (32 in 2014). The Patriots have now had a player reach 30 field goals in a season nine times. Folk is leading the NFL with 31 field goals.

PATRIOTS RECORD FOR MOST FIELD GOALS IN A SEASON

| Player | Field Goals |
|--------------------|-------------|
| Stephen Gostkowski | 38 in 2013 |
| Stephen Gostkowski | 37 in 2017 |
| Stephen Gostkowski | 36 in 2008 |
| Nick Folk | 35 in 2021 |
| Stephen Gostkowski | 35 in 2014 |
| Stephen Gostkowski | 33 in 2015 |
| Tony Franklin | 32 in 1986 |
| Adam Vinatieri | 31 in 1998 |
| Adam Vinatieri | 31 in 2004 |
| | |

FOLK BECOMES 11TH NFL PLAYER WITH FOUR 30+ FIELD GOAL SEASONS

Nick Folk is the 11th NFL player to have at least four seasons with 30 field goals.

MOST SEASONS WITH 30 FIELD GOALS

| Player | Seasor |
|--------------------|--------|
| Justin Tucker | 6 |
| Stephen Gostkowski | 5 |
| Robbie Gould | 5 |
| John Carney | 5 |
| David Akers | 5 |
| Nick Folk | 4 |
| Graham Gano | 4 |
| Adam Vinatieri | 4 |
| Jay Feely | 4 |
| Matt Stover | 4 |
| Matt Bryant | 4 |
| | |



LB JOSH UCHE

THE JOSH UCHE FOUNDATION

- The Josh Uche Foundation was created to empower and provide at-risk youth with educational advancement, resource programming, mentorship, and mental health empowerment.
- Josh plans to start an annual football camp that incorporates yoga and athletic mobility to show young athletes that there's more to physical fitness than just lifting weights and running fast.
- On top of the introduction of the football camps, Josh Uche is currently in the process of developing a mental health app specified for athletes.





DT DAVON **GODCHAUX**

CHAUXDOWN FOUNDATION

•The Chauxdown Foundation empowers atrisk youth through fitness, literacy and educational programming. The foundation has helped serve and impact over 2000 youth in the Miami, Florida, and Plaquemine, Louisiana communities. Chauxdown has impacted the community in a variety of ways from giving children toys to play with, to making sure they have the proper school supplies to receive proper education at school.





LB KYLE **VAN NOY**

THE VAN NOY VALOR FOUNDATION

• The Van Noy Valor Foundation was created in 2014 by Kyle and Marissa Van Noy. Their inspiration to start their own foundation came from their love of helping adopted, foster, and disadvantaged youth who are in need. Kyle was adopted as a baby, as well as Marissa's father and little brother. The Van Noy Valor Foundation strives to provide opportunities to encourage personal valor in youth by giving them resources and tools to grow, which will teach the youth to armor themselves for success. The Van Noys believe that children are 100% of our future and know the importance of providing resources to help children reach their full potential starting from a young age.





DL DEATRICH **WISE JR**.

WISE UP & CO. FOUNDATION

- Wise Up & Co. is a foundation started by Patriots defensive lineman Deatrich Wise Jr. and his brothers, Daniel and Solomon Wise. The brothers started the Foundation to leverage their name off the field with the aim to have a positive impact on the community.
- Deatrich has been a community pillar by supporting organizations that share the same mission, to assist youth, fight hunger, and celebrate individuality. He has been involved with Big Brothers, Big Sisters and on a yearly basis, runs a Thanksgiving and Christmas drive to support those
- in the local Massachusetts community.
- To support the Wise Up & Co. Foundation or to find out more, scan the QR code.







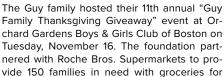
PATRIOTS PLAYER FOUNDATION WORK

DB JONATHAN **JONES**

DL LAWRENCE **GUY**

THE LAWRENCE GUY FAMILY FOUNDATION

· The Lawrence Guy Family Foundation is a 501c(3) organization that provides resources and opportunities for financially disadvantaged families. Lawrence and his wife, Andrea Guy, established the foundation in 2019 with the goal to inspire and help families to achieve their full potential.





their Thanksgiving meals. Each family received a turkey, fresh vegetables, sides, and fixings.

• On Tuesday, November 23rd, Lawrence & Andrea Guy donated 400 turkeys and Thanksgiving dinners to the students and families of the Martin Luther King School in Dorchester, MA.

DL CARL **DAVIS**

THE TRENCHWORK FOUNDATION

- Founded by Carl Davis of the New England Patriots, Trenchwork Foundation, Inc. focuses on revitalizing Carl's hometown of Detroit, Michigan through construction of new and renovation of existing homes. The Trenchwork Foundation will help create opportunities for the children of our
- To support the Trenchwork Foundation or to find out more, scan the QR code.



HOMES FOR HEROIC FORGOTTEN VET-**ERANS**

· On top of the Trenchwork Foundation, Carl partnered up with his aunt, Pazzella Colston Bonner, to fight homelessness among military veterans through the creation of a non-profit organization - Homes for Heroic Forgotten Veterans.



NEXT STEP FOUNDATION

· The mission of the Jonathan Jones Next Step Foundation, Inc. is to educate youth on practical life application, to encourage professional development and to empower them through education and mentorship. Established in 2019, the idea was birthed from Jones' love and recognition for developing youth; whether it is by way of football camps, meal distributions or fundraisers, and to pour back into them. However, he was no stranger to volunteerism; growing up, he would volunteer in the community at a local soup kitchen and became a change agent at a young age. He knew that when he became a professional football player, he would then have the vehicle and platform to give back on a larger scale.





K NICK **FOLK**

CHILDREN'S TUMOR FOUNDATION

- The Children's Tumor Foundation has a special place in Patriots kicker Nick Folk's heart. His cousin, Blake, has neurofibromatosis (NF), a genetic disorder that causes tumors to grow on nerves throughout the body. The term NF represents three distinct disorders: NF1, NF2 and schwannomatosis. For Blake, his NF impacts him most where his optic nerves cross in his brain. He currently has 5 brain tumors.
- Though NF affects over 2.5 million people worldwide, it is still relatively unknown in the general public. The Children's Tumor Foundation's MAKE NF VISIBLE campaign brings awareness and inclusion to all NF patients. Those with visible signs of NF struggle to be seen as more than just their NF, while patients whose NF is invisible struggle to make others understand.





OL TED **KARRAS**

CHILDREN'S TUMOR FOUNDATION

- · With a history of autism running in his familv. Karras connected with the Village of Merici at a young age in his hometown of Indianapolis and has been supporting the organization ever since.
- The Village of Merici is a 501(c)(3) organization based in Indianapolis, Indiana that provides residential and community opportunities for adults with developmental disabilities. By promoting a strong sense of community, the village creates a sense of belonging among its members leading to more purpose-filled lives.





ALL-TIME PLAYOFF RESULTS

The Patriots have compiled a 37-21 record in their 58 playoff games and their .638 playoff winning percentage is the best in NFL history among teams that have played at least 15 postseason games.

PATRIOTS PLAYOFF RECORD BY ROUND

| Round | Record |
|------------------|--------|
| First Round* | 0-1 |
| Wild Card Round | 4-4 |
| Divisional Round | 16-6 |
| AFC Championship | 11-4 |
| AFL Championship | 0-1 |
| Super Bowl | 6-5 |
| Total | 37-21 |

*1982 Strike Season

ALL-TIME BEST NFL PLAYOFF RECORDS (MINIMUM 15 POSTSEASON GAMES)

| Team | Wins | Losses | Win Pct. |
|------------------|------|--------|----------|
| New England | 37 | 21 | .638 |
| San Francisco | 32 | 21 | .604 |
| Green Bay | 36 | 24 | .600 |
| Baltimore | 16 | 11 | .593 |
| Pittsburgh | 36 | 26 | .581 |
| OAK/L.A. Raiders | 25 | 19 | .568 |
| Dallas | 35 | 28 | .556 |

MOST POSTSEASON WINS ALL-TIME

| Team | Wins |
|----------------------|------|
| New England Patriots | 37 |
| Green Bay Packers | 36 |
| Pittsburgh Steelers | 36 |
| Dallas Cowboys | 35 |
| San Francisco 49ers | 32 |
| Oakland Raiders | 25 |

PATRIOTS IN THE PLAYOFFS

The Patriots have qualified for the playoffs 28 times in their 62-year history. Twenty-two of those playoff berths have come in the 28 seasons since Robert Kraft purchased the team in 1994, a dramatic contrast to the six total playoff berths the team earned in its first 34 years of existence. The Patriots have won 22 division crowns - 19 since Robert Kraft's purchase in 1994 and 17 in the last 19 seasons.

PATRIOTS PLAYOFF SEASONS (28)

| Year | How Qualified | Seed | Rec. | Result |
|-------|--------------------|------|------|-----------------------|
| 2020 | TBD | | | |
| 2019 | Division Champions | 3 | 0-1 | Wild Card Round |
| 2018 | Division Champions | 2 | 3-0 | Super Bowl Champions |
| 2017 | Division Champions | 1 | 2-1 | AFC Champions |
| 2016 | Division Champions | 1 | 3-0 | Super Bowl Champions |
| 2015 | Division Champions | 2 | 1-1 | AFC Championship Game |
| 2014 | Division Champions | 1 | 3-0 | Super Bowl Champions |
| 2013 | Division Champions | 2 | 1-1 | AFC Championship Game |
| 2012 | Division Champions | 2 | 1-1 | AFC Championship Game |
| 2011 | Division Champions | 1 | 2-1 | AFC Champions |
| 2010 | Division Champions | 1 | 0-1 | AFC Divisional Round |
| 2009 | Division Champions | 3 | 0-1 | Wild Card Round |
| 2007 | Division Champions | 1 | 2-1 | AFC Champions |
| 2006 | Division Champions | 4 | 2-1 | AFC Championship Game |
| 2005 | Division Champions | 4 | 1-1 | AFC Divisional Round |
| 2004 | Division Champions | 2 | 3-0 | Super Bowl Champions |
| 2003 | Division Champions | 1 | 3-0 | Super Bowl Champions |
| 2001 | Division Champions | 2 | 3-0 | Super Bowl Champions |
| 1998 | Wild Card | 6 | 0-1 | Wild Card Round |
| 1997 | Division Champions | 3 | 1-1 | AFC Divisional Round |
| 1996 | Division Champions | 2 | 2-1 | AFC Champions |
| 1994 | Wild Card | 5 | 0-1 | Wild Card Round |
| 1986 | Division Champions | 3 | 0-1 | AFC Divisional Round |
| 1985 | Wild Card | 5 | 3-1 | AFC Champions |
| 1982* | 16-Team Format | 7 | 0-1 | First Round |
| 1978 | Division Champions | 2 | 0-1 | AFC Divisional Round |
| 1976 | Wild Card | 4 | 0-1 | AFC Divisional Round |
| 1963 | Division Champions | | 1-1 | AFL Championship Game |

*-Strike Year | Bold indicates Kraft era

37-21 Record

PLAYOFF BERTHS UNDER KRAFT

New England has qualified for the playoffs 28 times in the team's 62-year history. The Patriots have earned 22 of those playoff berths

in the 28 seasons since Robert Kraft purchased the team in 1994. New England has won 22 division crowns overall (21 AFC East crowns) and has qualified as a Wild Card team on four occasions (1976, '85, '94 and '98). The Patriots also qualified for the playoffs in 1982 as part of a 16-team tournament following a players' strike.



ANNUAL ACHIEVEMENT

The Patriots are also the only team to win more than half of their games in 19 straight seasons since the 1970 AFL-NFL merger, more than the 49ers (16 straight from 1983-98) and the Cowboys (16 straight from 1970-85).

The Patriots have now won nine or more games in 23 of the 27 seasons Robert Kraft has owned the team.

MOST CONSECUTIVE WINNING SEASONS (SINCE 1970 NFL MERGER)

| Team New England | Years 2001-19 | • |
|------------------|-------------------------|---|
| • | 1983-98 | |
| Dallas | 1970-85 | 16 |
| Oakland | 1970-80 | 11 |

MOST CONSECUTIVE WINNING SEASONS ALL-TIME

| Team | Years | Winning Season |
|---------------|---------|----------------|
| Dallas | 1966-85 | 20 |
| New England | 2001-19 | 19 |
| San Francisco | 1983-98 | 16 |
| Oakland | 1965-80 | 16 |
| Chicago | 1930-44 | 15 |
| Green Bay | 1934-47 | 14 |
| Cleveland | 1957-69 | 13 |

CONTINUED ADVANCEMENT

TEAMS TO WIN AT LEAST ONE PLAYOFF GAME IN CONSECUTIVE SEASONS

| Team | Years | Consec. Seasons | Wins |
|--------------|---------|-----------------|------|
| New England | 2011-18 | 8 | 16 |
| Dallas | 1991-96 | 6 | 12 |
| Seattle | 2012-16 | 5 | 8 |
| New England | 2003-07 | 5 | 11 |
| Baltimore | 2008-12 | 5 | 9 |
| Philadelphia | 2000-04 | 5 | 7 |
| Green Bay | 1993-97 | 5 | 9 |
| Oakland | 1973-77 | 5 | 7 |

2019 AFC EAST CHAMPIONS

The New England Patriots claimed the AFC East Division title for the 11th consecutive season and for the 19th time under Robert Kraft in 2019. New England joined the Atlanta Braves as the only franchises from the NFL, NBA, MLB or NHL to win at least 10 straight division titles. Atlanta won 14 consecutive division championships from 1991-2005.

DIVISION CHAMPIONSHIPS SINCE 1994

| New England | 19 |
|--------------|----|
| Green Bay | 15 |
| Pittsburgh | 14 |
| Indianapolis | 10 |

WWW.PATRIOTS.COM 64 @PATRIOTS

PLAYOFF TRENDS SINCE 1970

PATRIOTS PLAYOFF TRENDS (SINCE 1970 NFL MERGER)

| All-Time (36-20) | Record |
|---------------------------------------|--------|
| vs. AFC | 30-15 |
| vs. NFC | 6-5 |
| Home | 23-5 |
| Away | 7-10 |
| Neutral | 6-5 |
| Leading at Halftime | 27-4 |
| Trailing at Halftime | 6-14 |
| Tied at Halftime | 3-2 |
| Leading After 3 Quarters | 26-4 |
| Tied After 3 Quarters | 4-0 |
| Trailing After 3 Quarters | 6-16 |
| Decided by 7 Points or Fewer | 15-10 |
| Decided by 3 Points or Fewer | 7-4 |
| When Scoring First | 27-8 |
| When Not Scoring First | |
| Positive Turnover Ratio | |
| Even Turnover Ratio | |
| Negative Turnover Ratio | |
| Winning or Even Penalty Ratio | |
| Losing Penalty Ratio | |
| With a 100-Yard Rusher | |
| Without a 100-Yard Rusher | |
| With a 100-Yard Receiver | |
| Without a 100-Yard Receiver | |
| When Allowing a 100-Yard Rusher | 4-6 |
| When Not Allowing a 100-Yard Rusher | |
| When Allowing a 100-Yard Receiver | |
| When Not Allowing a 100-Yard Receiver | |
| With a 300-Yard Passer | |
| Without a 300-Yard Passer | |
| Allowing a 300-Yard Passer | |
| Not Allowing a 300-Yard Passer | 28-17 |

RECORD PLAYOFF PARTICIPATION

The Patriots played at least one postseason game for 11 straight seasons from 2009-19, the most consecutive seasons participating in a postseason game in NFL history.

MOST CONSECUTIVE SEASONS PARTICIPATING IN A PLAYOFF GAME

| Team | Consec. Seasons (Yrs) | | | |
|---------------|-----------------------|--|--|--|
| New England | 11 (2009-19) | | | |
| Dallas | 9 (1975-83) | | | |
| Indianapolis | 9 (2002-10) | | | |
| Dallas | 8 (1966-73) | | | |
| Green Bay | 8 (2009-16) | | | |
| L.A. Rams | 8 (1973-80) | | | |
| Pittsburgh | 8 (1972-79) | | | |
| San Francisco | 8 (1983-90) | | | |

MOST PLAYOFF WINS IN A DECADE

The Patriots won 16 playoff games in the 2010's, a new record for the most playoff victories by any NFL team in a decade.

MOST PLAYOFF VICTORIES IN A DECADE

| Team | Decade | Playoff Wins | Championships |
|---------------|--------|--------------|-------------------|
| New England | 2010s | 16 | 2014, 16, 18 |
| New England | 2000s | 14 | 2001, 03, 04 |
| Dallas | 1970s | 14 | 1971, 77 |
| Pittsburgh | 1970s | 14 | 1974-75, 1978-79 |
| San Francisco | 1980s | 13 | 1981, 84, 1988-89 |
| Dallas | 1990s | 12 | 1992-93, 95 |
| Washington | 1980s | 11 | 1982, 87 |
| Buffalo | 1990s | 10 | |
| Philadelphia | 2000s | 10 | - |
| Pittsburgh | 2000s | 10 | 2005, 08 |

SUSTAINED PLAYOFF SUCCESS

The Patriots won 12 playoff games from 2014-18, the NFL's highest playoff victory total over a five-season span.

MOST PLAYOFF VICTORIES IN A FIVE-YEAR SPAN

| Team | 5-Year Span | Playoff Wins | SB Wins |
|-------------|-------------|--------------|---------|
| New England | 2014-18 | 12 | 3 |
| New England | 2003-07 | 11 | 2 |
| Dallas | 1991-95 | 11 | 3 |
| Dallas | 1992-96 | 11 | 3 |
| New England | 2013-17 | 10 | 2 |
| New England | 2001-05 | 10 | 3 |
| Pittsburgh | 1974-78 | 10 | 3 |
| Pittsburgh | 1975-79 | 10 | 3 |

PATS REACH 50 PLAYOFF GAMES

The Patriots are one of six NFL teams with 50 or more postseason games played in their franchise's history.

MOST POSTSEASON GAMES PLAYED

| Team | Games Played |
|---------------|--------------|
| Dallas | 63 |
| Pittsburgh | 62 |
| Green Bay | 60 |
| New England | 58 |
| San Francisco | 53 |
| Minnesota | 51 |

PATRIOTS AT HOME IN THE PLAYOFFS

The Patriots are 23-5 (.821) at home in the playoffs in their history. Twenty-seven of the franchise's 28 home playoff games have taken place since Robert Kraft purchased the team in 1994. After Kraft bought the team, the Patriots won 11 consecutive home playoff games before experiencing a home loss.

PATRIOTS AT HOME IN THE PLAYOFFS (23-5)

| Date | Round | Opponent | W/L | Score |
|----------|------------------|---------------|-----|------------|
| 01/04/20 | AFC Wild Card | Tennessee | L | 13-20 |
| 01/13/19 | AFC Divisional | L.A. Chargers | W | 41-28 |
| 01/21/18 | AFC Championship | Jacksonville | W | 24-20 |
| 01/13/18 | AFC Divisional | Tennessee | W | 35-14 |
| 01/22/17 | AFC Championship | Pittsburgh | W | 36-17 |
| 01/14/17 | AFC Divisional | Houston | W | 34-16 |
| 01/16/16 | AFC Divisional | Kansas City | W | 27-20 |
| 01/18/15 | AFC Championship | Indianapolis | W | 45-7 |
| 01/10/15 | AFC Divisional | Baltimore | W | 35-31 |
| 01/11/14 | AFC Divisional | Indianapolis | W | 43-22 |
| 01/20/13 | AFC Championship | Baltimore | L | 13-28 |
| 01/13/13 | AFC Divisional | Houston | W | 41-28 |
| 01/22/12 | AFC Championship | Baltimore | W | 23-20 |
| 01/14/12 | AFC Divisional | Denver | W | 45-10 |
| 01/16/11 | AFC Divisional | N.Y. Jets | L | 21-28 |
| 01/10/10 | AFC Wild Card | Baltimore | L | 14-33 |
| 01/20/08 | AFC Championship | San Diego | W | 21-12 |
| 01/12/08 | AFC Divisional | Jacksonville | W | 31-20 |
| 01/07/07 | AFC Wild Card | N.Y. Jets | W | 37-16 |
| 01/07/06 | AFC Wild Card | Jacksonville | W | 28-3 |
| 01/16/05 | AFC Divisional | Indianapolis | W | 20-3 |
| 01/18/04 | AFC Championship | Indianapolis | W | 24-14 |
| 01/10/04 | AFC Divisional | Tennessee | W | 17-14 |
| 01/19/02 | AFC Divisional | Oakland | W | 16-13 (OT) |
| 12/28/97 | AFC Wild Card | Miami | W | 17-3 |
| 01/12/97 | AFC Championship | Jacksonville | W | 20-6 |
| 01/05/97 | AFC Divisional | Pittsburgh | W | 28-3 |
| 12/31/78 | AFC Divisional | Houston | L | 14-31 |

HOME DOMINANCE

The Patriots have a 23-5 (.821) all-time record in home playoff games. The Patriots .821 winning percentage at home in the post-season is first among teams with at least 15 home playoff games and their 23 wins are the most. The Patriots are one of four teams with at least 20 playoff wins at home. Pittsburgh, Dallas and San Francisco have 21 home wins in the postseason.

BEST HOME PLAYOFF RECORDS

| Team | Record | Win Pct. |
|-------------|--------|----------|
| New England | 23-5 | 821 |
| Seattle | 12-3 | 800 |
| Buffalo | 12-3 | 800 |
| Las Vegas | 19-5 | 792 |
| Denver | 17-5 | 773 |
| Green Bay | 20-6 | |

AT HOME IN THE PLAYOFFS

LONGEST CONSECUTIVE HOME PLAYOFF WINNING STREAKS

| Team | Wins | Seasons |
|-------------|------|-----------|
| Green Bay | 13 | 1939-2001 |
| New England | 11 | 1996-2008 |
| Seattle | 10 | 2005-16 |
| New England | 9 | 2013-18 |
| Buffalo | 9 | 1988-95 |
| Washington | 8 | 1942-83 |

PATRIOTS IN THE WILD CARD ROUND

WILD CARD PLAYOFF RESULTS (4-5)

| Date | Round | Opponent | W/L | Score |
|-----------|---------------|-----------------|-----|-------|
| 01/04/20 | AFC Wild Card | Tennessee | L | 13-20 |
| 01/10/10 | AFC Wild Card | Baltimore | L | 14-33 |
| 01/07/07 | AFC Wild Card | N.Y. Jets | W | 37-16 |
| 01/07/06 | AFC Wild Card | Jacksonville | W | 28-3 |
| 01/03/99 | AFC Wild Card | at Jacksonville | L | 10-25 |
| 12/28/97 | AFC Wild Card | Miami | W | 17-3 |
| 01/01/95 | AFC Wild Card | at Cleveland | L | 13-20 |
| 12/28/85 | AFC Wild Card | at N.Y. Jets | W | 26-14 |
| 01/08/83* | First Round | at Miami | L | 13-28 |

^{*16-}Team Format

PATRIOTS IN THE DIVISIONAL ROUND

DIVISIONAL PLAYOFF RESULTS (16-6)

| Date | Round | | Opponent | W/L | Score |
|----------|----------------|----|---------------|-----|------------|
| 01/13/19 | AFC Divisional | | L.A. Chargers | W | 41-28 |
| 01/13/18 | AFC Divisional | | Tennessee | W | 35-14 |
| 01/14/17 | AFC Divisional | | Houston | W | 34-16 |
| 01/16/16 | AFC Divisional | | Kansas City | W | 27-20 |
| 01/10/15 | AFC Divisional | | Baltimore | W | 35-31 |
| 01/11/14 | AFC Divisional | | Indianapolis | W | 43-22 |
| 01/13/13 | AFC Divisional | | Houston | W | 41-28 |
| 01/14/12 | AFC Divisional | | Denver | W | 45-10 |
| 01/16/11 | AFC Divisional | | N.Y. Jets | L | 21-28 |
| 01/12/08 | AFC Divisional | | Jacksonville | W | 31-20 |
| 01/14/07 | AFC Divisional | at | San Diego | W | 24-21 |
| 01/14/06 | AFC Divisional | at | Denver | L | 13-27 |
| 01/16/05 | AFC Divisional | | Indianapolis | W | 20-3 |
| 01/10/04 | AFC Divisional | | Tennessee | W | 17-14 |
| 01/19/02 | AFC Divisional | | Oakland | W | 16-13 (OT) |
| 01/03/98 | AFC Divisional | at | Pittsburgh | L | 6-7 |
| 01/05/97 | AFC Divisional | | Pittsburgh | W | 28-3 |
| 01/04/87 | AFC Divisional | at | Denver | L | 17-22 |
| 01/05/86 | AFC Divisional | at | L.A. Raiders | W | 27-20 |
| 12/31/78 | AFC Divisional | | Houston | L | 14-31 |
| 12/18/76 | AFC Divisional | at | Oakland | L | 21-24 |
| 12/28/63 | AFC Divisional | at | Buffalo | W | 26-8 |

PATRIOTS IN THE AFC TITLE GAME

AFC CHAMPIONSHIP GAME RESULTS (11-4)

| Date | Round | Opponent | W/L | Score |
|----------|---------------------|--------------|-----|------------|
| 01/20/19 | AFC Championship at | Kansas City | W | 37-31 (OT) |
| 01/21/18 | AFC Championship | Jacksonville | W | 24-20 |
| 01/22/17 | AFC Championship | Pittsburgh | W | 36-17 |
| 01/24/16 | AFC Championship at | Denver | L | 18-20 |
| 01/18/15 | AFC Championship | Indianapolis | W | 45-7 |
| 01/19/14 | AFC Championship at | Denver | L | 16-26 |
| 01/20/13 | AFC Championship | Baltimore | L | 13-28 |
| 01/22/12 | AFC Championship | Baltimore | W | 23-20 |
| 01/20/08 | AFC Championship | San Diego | W | 21-12 |
| 01/21/07 | AFC Championship at | Indianapolis | L | 34-38 |
| 01/23/05 | AFC Championship at | Pittsburgh | W | 41-27 |
| 01/18/04 | AFC Championship | Indianapolis | W | 24-14 |
| 01/27/02 | AFC Championship at | Pittsburgh | W | 24-17 |
| 01/12/97 | AFC Championship | Jacksonville | W | 20-6 |
| 01/12/86 | AFC Championship at | Miami | W | 31-14 |

PATRIOTS IN THE SUPER BOWL

SUPER BOWL RESULTS (6-5)

| | | - • | |
|--------------------|--|--|--|
| Round | Opponent | W/L | . Score |
| Super Bowl LIII | L.A. Rams | W | 13-3 |
| Super Bowl LII | Philadelphia | L | 33-41 |
| Super Bowl LI | Atlanta | W | 34-28 (OT) |
| Super Bowl XLIX | Seattle | W | 28-24 |
| Super Bowl XLVI | N.Y. Giants | L | 17-21 |
| Super Bowl XLII | N.Y. Giants | L | 14-17 |
| Super Bowl XXXIX | Philadelphia | W | 24-21 |
| Super Bowl XXXVIII | Carolina | W | 32-29 |
| Super Bowl XXXVI | St. Louis | W | 20-17 |
| Super Bowl XXXI | Green Bay | L | 21-35 |
| Super Bowl XX | Chicago | L | 10-46 |
| | Super Bowl LIII Super Bowl LII Super Bowl LI Super Bowl XLIX Super Bowl XLVI Super Bowl XLII Super Bowl XXXIX Super Bowl XXXIX Super Bowl XXXVIII Super Bowl XXXVIII Super Bowl XXXVI Super Bowl XXXII | Super Bowl LIII L.A. Rams Super Bowl LII Philadelphia Super Bowl LI Atlanta Super Bowl XLIX Seattle Super Bowl XLVI N.Y. Giants Super Bowl XLII N.Y. Giants Super Bowl XXXIX Philadelphia Super Bowl XXXVIII Carolina Super Bowl XXXVII Super Bowl XXXVI St. Louis Super Bowl XXXI Green Bay | Super Bowl LIII L.A. Rams W Super Bowl LII Philadelphia L Super Bowl LI Atlanta W Super Bowl XLIX Seattle W Super Bowl XLVI N.Y. Giants L Super Bowl XLII N.Y. Giants L Super Bowl XXXIX Philadelphia W Super Bowl XXXVIII Carolina W Super Bowl XXXVI St. Louis W Super Bowl XXXI Green Bay L |

WRAPPING IT UP

The Patriots clinched the division title for the 22nd time in their history in 2019. It was the 11th consecutive year that the Patriots won the division.

DIVISION-CLINCHING GAMES

| Year | Date Clinched | Opponent | Score | Record | 2nd Place |
|---------|----------------------|----------|-------|--------|-------------|
| 2019 | 12/21/19 | BUF | 24-17 | 12-4 | BUF (10-6) |
| 2018 | 12/23/18 | BUF | 24-12 | 11-5 | MIA (7-9) |
| 2017 | 12/17/17 | at PIT | 27-24 | 13-3 | BUF (9-7) |
| 2016 | 12/18/16 | at DEN | 16-3 | 14-2 | MIA (10-6) |
| 2015 | 12/13/15 | at HOU | 27-6 | 12-4 | NYJ (10-6) |
| 2014 | 12/14/14 | MIA | 41-13 | 12-4 | BUF (9-7) |
| 2013 | 12/15/13 | at BAL | 41-7 | 12-4 | NYJ (8-8) |
| 2012 | 12/02/12 | at MIA | 23-16 | 12-4 | MIA (7-9) |
| 2011 | 12/18/11 | at DEN | 41-23 | 13-3 | NYJ (8-8) |
| 2010 | 12/26/10 | at BUF | 34-3 | 14-2 | NYJ (11-5) |
| 2009 | 12/27/09 | JAX | 35-7 | 10-6 | NYJ (9-7) |
| 2007 | 11/25/07 | PHI | 31-28 | 16-0 | BUF (7-9) |
| 2006 | 12/24/06 | at JAX | 24-21 | 12-4 | NYJ (10-6) |
| 2005 | 12/17/05 | TB | 28-0 | 10-6 | MIA (9-7) |
| 2004 | 12/12/04 | CIN | 35-28 | 14-2 | NYJ (10-6) |
| 2003 | 12/07/03 | MIA | 12-0 | 14-2 | MIA (10-6) |
| 2001 | 01/06/02@ | at CAR | 38-6 | 11-5 | MIA (11-5) |
| 1997 | 12/22/97@ | at MIA | 14-12 | 10-6 | MIA (9-7) |
| 1996 | 12/15/96 | at DAL | 6-12 | 11-5 | BUF (10-6) |
| 1986 | 12/22/86@ | at MIA | 34-27 | 11-5 | NYJ (10-6) |
| 1978 | 12/10/78 | BUF | 26-24 | 11-5 | MIA (11-5) |
| 1963 | 12/28/63* | at BUF | 26-8 | 7-6-1 | BUF (7-6-1) |
| @Season | Finale | | | | |

[@]Season Finale

^{*}Division-deciding AFL playoff in Buffalo, N.Y.

EIGHT STRAIGHT AFC CHAMP. GAMES

The Patriots advanced to the AFC Championship for the eighth straight season in 2018, the most consecutive conference title game appearances by any team in NFL history.

MOST CONSECUTIVE CONFERENCE CHAMPIONSHIP GAME APPEARANCES SINCE 1970 MERGER

| Team | Years | Results |
|-------------------|-----------------|------------------------|
| New England (8 |) 2011-18 (5-3) | W, L, L, W, L, W, W, W |
| Oakland (5 |) 1973-77 | (1-4) L, L, L, W, L |
| Philadelphia(4) | 2001-04 | (1-3) L, L, L, W |
| Buffalo(4) | 1990-93 | (4-0) W, W, W, W |
| Dallas(4) | 1970-73 | (2-2) W, W, L, L |
| | | (3-1) W, W, L, W |
| Kansas City(3) | 2018-20 | (2-1) L, W, W |
| San Francisco (3 |) 2011-13 | (1-2) L, W, L |
| | | (0-3) L, L, L |
| Green Bay(3) | 1995-97 | (2-1) L, W, W |
| Miami(3 |) 1971-73 | (3-0) W, W, W |
| Pittsburgh(3) |) 1974-76 | (2-1) W, W, L |
| San Francisco (3) | 1992-94 | (1-2) L, L, W |
| San Francisco(3) | 1988-90 | (2-1) W, W, L |
| St. Louis (3) |) 1974-76 | (0-3) L, L, L |

PATRIOTS MOST BYES SINCE 2001

The Patriots secured a first round playoff bye in 2018 for the 13th time since 2001- a feat unmatched by any team in the NFL in the last 18 years.

MOST PLAYOFF BYES SINCE 2001

| Team | Playoff Byes |
|--------------|--------------|
| New England | 13 |
| Denver | 5 |
| Pittsburgh | 5 |
| Atlanta | 4 |
| Chicago | 4 |
| Philadelphia | 4 |

MOST BYES SINCE 1990

The Patriots lead the NFL with 14 first-round byes since the current NFL playoff format was instituted in 1990. The Patriots earned a first-round bye for nine straight seasons from 2010-18, becoming the first team in NFL history to do so. Dallas and San Francisco earned four straight byes from 1992-95 and Denver had four straight from 2012-15.

MOST BYES SINCE 1990

| Team | Playoff Byes |
|---------------|--------------|
| New England | 14 |
| Pittsburgh | 9 |
| San Francisco | 9 |
| Denver | 8 |

TITLE TOWN

The Patriots extended their mark to 11 straight division titles in 2019. They joined the Atlanta Braves (14) as the only franchises from the NFL, NBA, MLB or NHL to win at least 10 straight division titles. The New York Yankees (1998-2006), Colorado Avalanche (1995-2003), LA Lakers (1982-90) and Boston Celtics (1957-65) are the teams from the other major four sports that have streaks of nine straight titles.

MOST CONSECUTIVE NFL DIVISION TITLES

| Team | Division | Titles | Years |
|---------------|------------------------|--------|---------|
| New England | AFC East | 11 | 2009-19 |
| L.A. Rams | NFC West | 7 | 1973-79 |
| Kansas City | AFC West | 6 | 2016-21 |
| Pittsburgh | AFC Central | 6 | 1974-79 |
| Minnesota | NFC Central | 6 | 1973-78 |
| Dallas | NFL Capitol/NFC East | 6 | 1966-71 |
| Cleveland | American/Eastern Conf. | 6 | 1950-55 |
| New England | AFC East | 5 | 2003-07 |
| Denver | AFC West | 5 | 2011-15 |
| Indianapolis | AFC South | 5 | 2003-07 |
| Dallas | NFC East | 5 | 1992-96 |
| San Francisco | NFC West | 5 | 1986-90 |
| Chicago | NFC Central | 5 | 1984-88 |
| Oakland | AFC West | 5 | 1972-76 |

The Patriots won the AFC East for 11 straight seasons from 2009-19, besting the five straight the team won from 2003-07 for the longest streak in AFC East division history. The Patriots have also won 17 of the last 19 division crowns overall and 19 division titles in the 26 seasons since Robert Kraft bought the team in 1994.

MOST CONSECUTIVE AFC EAST TITLES

| Team | Streak | Years |
|-----------------|--------|--------------|
| New England | 11 | 2009-19 |
| New England | 5 | 2003-07 |
| Buffalo | 4 | 1988-91 |
| Miami | 4 | 1981, 83-85* |
| Miami | 4 | 1971-74 |
| Baltimore Colts | 3 | 1975-77 |
| Buffalo Bills | 3 | 1964-66@ |

*Due to 1982 strike, the NFL played just a nine-game season and the standings were not divided into divisions that season.

@AFL

ALL-TIME SUPER BOWL BERTHS

The Patriots advanced to their 11th Super Bowl in the 2018 season, a total that is the most in NFL history.

MOST SUPER BOWL APPEARANCES

| Team | Super Bowls |
|----------------------|-------------|
| New England | 11 |
| Dallas | 8 |
| Denver | 8 |
| Pittsburgh | 8 |
| San Francisco | 7 |
| GB, NYG, OAK, WAS, M | IA5 |

CONSECUTIVE SEASONS AT .500

The Patriots have 35 seasons in which the team has finished above .500 since the 1970 merger. New England also led the NFL with 19 consecutive winning seasons (2001-19).

MOST CONSECUTIVE SEASONS AT .500 OR BETTER

| Team | Seasons | Consecutive Seasons |
|-------------|---------|---------------------|
| Dallas | 1965-85 | 21 |
| New England | 2001-19 | 19 |
| Cleveland | 1957-73 | 17 |
| Pittsburgh | 2004-20 | 17 |

STRONG IN THE SECOND HALF

Since 2001, the Patriots have done a remarkable job of finishing the season strong, compiling an NFL-best 120-40 (.750) record in games on or after Thanksgiving.

PATRIOTS BEFORE AND AFTER THANKSGIVING SINCE 2001

| | 511101 | | |
|--------|------------------|-------------------|---------|
| Season | Pre-Thanksgiving | Post-Thanksgiving | Overall |
| 2001 | 5-5 (.500) | 9-0 (1.000) | 14-5* |
| 2002 | 6-5 (.545) | 3-2 (.600)^ | 9-7 |
| 2003 | 9-2 (.818) | 8-0 (1.000) | 17-2* |
| 2004 | 9-1 (.900) | 8-1 (.889) | 17-2* |
| 2005 | 6-4 (.600) | 5-3 (.625) | 11-7* |
| 2006 | 7-3 (.700) | 7-2 (.777) | 14-5* |
| 2007 | 10-0 (1.000) | 8-1 (.889) | 18-1* |
| 2008 | 7-4 (.636) | 4-1 (.800) | 11-5 |
| 2009 | 7-3 (.700) | 3-4 (.429) | 10-7* |
| 2010 | 8-2 (.800) | 6-1 (.857)^ | 14-3* |
| 2011 | 7-3 (.700) | 8-1 (.889) | 15-4* |
| 2012 | 7-3 (.700) | 6-2 (.750)^ | 13-5* |
| 2013 | 8-3 (.727) | 5-2 (.833) | 13-5* |
| 2014 | 9-2 (.818) | 6-2 (.750) | 15-4* |
| 2015 | 10-0 (1.000) | 3-5 (.375) | 13-5* |
| 2016 | 8-2 (.800) | 9-0 (1.000) | 17-2* |
| 2017 | 8-2 (.800) | 7-2 (.777) | 15-4* |
| 2018 | 7-3 (.700) | 7-2 (.778) | 14-5* |
| 2019 | 10-1 (.909) | 2-4 (.333) | 12-5* |
| 2020 | 4-6 (.400) | 3-3 (.500) | 7-9 |
| 2021 | 7-4 (.636() | 3-2 (.600) | ???? |
| Totals | 159-58 (.733) | 120-40 (.750) | 269-92 |

^{*-}Includes playoffs ^Includes games played on Thanksgiving

BEST RECORDS ON OR AFTER THANKSGIVING SINCE 2001 (INCLUDING PLAYOFFS)

| Team | W | L | T | Pct. |
|--------------|-----|----|---|------|
| New England | 120 | 40 | 0 | .750 |
| Green Bay | 96 | 52 | 0 | .649 |
| Pittsburgh | 94 | 53 | 0 | .639 |
| Philadelphia | 87 | 58 | 0 | .600 |
| Baltimore | 84 | 59 | 0 | .586 |

FORCING THE ISSUE

The Patriots lead the NFL with a plus-238 turnover margin since 1994.

NFL TURNOVER MARGIN SINCE 1994

| New England | +238 |
|-------------|--------|
| Kansas City | . +164 |
| Green Bay | . +133 |

SHARP AT GILLETTE

The Patriots not only have the second-best home record at their home stadium in the NFL since 1970, but the club also owns three 20-game home win streaks in Gillette Stadium history: a 20-game regular season win streak from 2008-11 and two 21-game win streaks that includes the playoffs.

Gillette STADIUM

HIGHEST HOME WINNING PERCENTAGE SINCE 1970 (MINIMUM 25 GAMES)

| Team | Stadium | W-L-T | Win Pct. |
|-------------|----------------------|----------|----------|
| Miami | Orange Bowl | 101-22-1 | .819 |
| New England | Gillette Stadium | 130-31-0 | .807 |
| Minnesota | Metropolitan Stadium | 64-23-1 | .733 |
| Pittsburgh | Heinz Field | 122-45-2 | .728 |
| Pittsburgh | Three Rivers Stadium | 169-67-0 | .716 |
| Denver | Mile High Stadium | 167-66-4 | .715 |
| Baltimore | MT&T Bank Stadium | 136-56-0 | .708 |
| Seattle | Lumen Field | 109-51-0 | .681 |

LONGEST HOME WINNING STREAK/PATRIOTS HISTORY (REGULAR SEASON ONLY)

| Streak | First Win | Last Win |
|--------|----------------|---------------|
| 20 | Dec. 21, 2008 | Oct. 16, 2011 |
| 18 | Oct. 22, 2017 | Nov. 24, 2019 |
| 18 | Dec. 29, 2002 | Sept. 8, 2005 |
| 16 | Dec. 30, 2012 | Dec. 28, 2014 |
| 12 | Nov. 26, 2006 | Sept. 7, 2008 |
| 10 | Sept. 18, 1976 | Oct. 30, 1977 |

LONGEST HOME WINNING STREAK/NFL HISTORY (REGULAR SEASON)

| Streak | ieam |
|--------|-----------------------|
| 27 | Miami (1971-74) |
| 25 | Green Bay (1995-98) |
| 24 | Denver (1996-98) |
| 20 | New England (2008-11) |
| 20 | Green Bay (1928-32) |

LONGEST HOME WINNING STREAK/PATRIOTS HISTORY (REGULAR SEASON AND POSTSEASON)

| Streak | First Win | Last Win |
|--------|---------------|---------------|
| 21 | Oct. 22, 2017 | Nov. 24, 2019 |
| 21 | Dec. 29, 2002 | Sept. 8, 2005 |

LONGEST HOME WINNING STREAK/NFL HISTORY (REGULAR SEASON AND POSTSEASON)

| Streak | Team |
|--------|-----------------------|
| 31 | Miami (1971-74) |
| 29 | Green Bay (1995-98) |
| 21 | New England (2017-19) |
| 21 | New England (2002-05) |
| 20 | Green Bay (1929-32) |

TOP OFFENSE

The Patriots finished in the top-10 in offense for seven straight seasons (2007-13), third behind the San Francisco 49ers with 15 (1982-96) and the 11 straight by New Orleans (2006-16)

TOP-10 OFFENSE

Since the 1970 merger, the Patriots offense has finished with a top-10 ranking 23 times, including 13 times under Bill Belichick.

TOP-10 OFFENSE UNDER BILL BELICHICK

| Year | Rank | Yards per Game |
|------|------|----------------|
| 2018 | 5 | 393.4 |
| 2017 | 1 | 394.2 |
| 2016 | 4 | 386.3 |
| 2015 | 6 | 374.4 |
| 2013 | 7 | 384.5 |
| 2012 | 1 | 427.9 |
| 2011 | 2 | 428.0 |
| 2010 | 8 | 363.8 |
| 2009 | 3 | 397.3 |
| 2008 | 5 | 365.4 |
| 2007 | 1 | 411.3 |
| 2005 | 7 | 352.0 |
| 2004 | 7 | 411.3 |

BEND DON'T BREAK

The Patriots finished first in the NFL in total defense for the first time in team history in 2019 and first in points allowed for the third time in team history.

PATRIOTS DEFENSIVE RANKINGS SINCE 2000

| | DEFENSIVE KANKIN | |
|------|---------------------|------------|
| Year | Avg. Points Allowed | • |
| 2021 | 16.9 (1) | 311.6 (3) |
| 2020 | 22.1 (7) | 353.8 (15) |
| 2019 | 14.0 (1) | 275.9 (1) |
| 2018 | 20.3 (7) | 359.1 (21) |
| 2017 | 18.5 (5) | 366.0 (29) |
| 2016 | 15.6 (1) | 326.4 (8) |
| 2015 | 19.7 (10) | 339.4 (9) |
| 2014 | 19.5 (8) | 344.1 (13) |
| 2013 | 21.1 (10) | 373.1 (26) |
| 2012 | 20.7 (9t) | 373.3 (25) |
| 2011 | 21.4 (15) | 411.1 (31) |
| 2010 | 19.6 (8) | 365.5 (25) |
| 2009 | 17.8 (5) | 320.2 (11) |
| 2008 | 19.3 (8) | 309.0 (10) |
| 2007 | 17.1 (4) | 288.3 (4) |
| 2006 | 14.8 (2) | 294.4 (6) |
| 2005 | 21.1 (17) | 330.2 (26) |
| 2004 | 16.3 (2t) | 310.6 (9) |
| 2003 | 14.9 (1) | 291.6 (7) |
| 2002 | 21.6 (17) | 336.1 (23) |
| | 17.0 (6) | |
| | 21.1 (Ì7) | |
| | | |

IN A RUSH FOR THE END ZONE

Since 2003, the Patriots and Saints are the only teams to average at least one rushing touchdown per game. The Patriots have 337 rushing touchdowns in 304 games.

MOST RUSHING TOUCHDOWNS SINCE 2003 (REGULAR SEASON ONLY)

| , | | | , | |
|-------------|------|-----|------------|--|
| Team | Rush | TDs | since 2003 | |
| New England | | | 337 | |
| New Orleans | | | 305 | |

HISTORIC SCORING CLIP

The Patriots had a historic scoring output over a three-game span in October and November 2014. New England tied a team record by scoring 40 or more points in three consecutive games from Oct. 26 to Nov. 16. The Patriots also scored 40 or more in three straight games in 2007. The Patriots have scored 40 or more points 71 times in team history, including 44 times since Bill Belichick became head coach in 2000, and 28 times since 2010.

MOST CONSECUTIVE GAMES WITH 40+ POINTS IN PATRIOTS HISTORY

| Gm | Year | Game 1 | Game 2 | Game 3 |
|----|------|-------------------------|---------------------------|------------------------|
| 3 | 2014 | 10/26/14 (51-23 v. CHI) | 11/02/14 (43-21 v. DEN) | 11/16/14 (42-20 @ IND) |
| 3 | 2007 | 10/14/07 (48-27 @ DAL) | 10/21/07 (49-28 @ MIA) | 10/28/07 (52-7 v. WAS) |
| 2 | 1962 | 09/21/62 (41-16 v. DEN) | 10/06/62 (43-14 @ NYT) | |
| 2 | 2002 | 09/15/02 (44-7 @ NYJ) | 09/22/02 (41-38 v. KC) | |
| 2 | 2008 | 12/14/08 (49-26 @ OAK) | 12/21/08 (47-7 v. ARZ) | |
| 2 | 2010 | 11/25/10 (45-24 @ DET) | 12/06/10 (45-3 v. NYJ) | |
| 2 | 2012 | 11/18/12 (59-24 v. IND) | 11/22/12 (49-19 @ NYJ) | |
| 2 | 2015 | 09/20/15 (40-32 @ BUF) | 09/27/15 (51-17 vs. JACK) | |

SCORING FLURRY

The Patriots scored three touchdowns in a 57-second span during the final two minutes of the first half against Chicago on Oct. 26, 2014, turning a 17-7 lead into a 38-7 cushion. It was the fastest three-touchdown flurry in the NFL since the Patriots had three touchdowns in 52 seconds against the New York Jets on Nov. 22, 2012. The Patriots are one of three teams to score three touchdowns in under a minute since the 1970 merger, and are the only team to have achieved the feat twice.

NFL TEAMS TO SCORE THREE TDS IN LESS THAN ONE MINUTE

| Team | Opponent | Date |
|-------------|-----------|----------|
| New England | Chicago | 10/26/14 |
| New England | N.Y. Jets | 11/22/12 |
| Seattle | Minnesota | 09/29/02 |
| Atlanta | Carolina | 10/04/98 |

HOW THE PATRIOTS SCORED THREE TOUCHDOWNS IN 57 SECONDS:

- Rob Gronkowski caught a 2-yard touchdown pass from Tom Brady with 1:57 left in the first half to make the score 24-7 and cap off a 10-play, 80-yard drive.
- After the Patriots defense forced a three-and-out, a 42-yard Julian Edelman punt return gave New England possession at the Chicago 9-yard line, and Brady found Brandon LaFell for a 9-yard touchdown on the next play to give the Patriots a 31-7 lead with 1:07 left in the first half.
- On the Bears first play following the LaFell touchdown, Zach Moore forced a Jay Cutler fumble that was recovered by Rob Ninkovich and returned for a 15-yard touchdown that gave the Patriots a 38-7 Patriots lead with 55 seconds left in the first half

COMEBACKS FOR THE AGES

The Patriots have staged two historic come-from-behind victories over the past several seasons:

Belichick coached the Patriots back from a 25-point deficit to win Super Bowl LI. A comeback of that magnitude is extremely rare. There had been 2,656 games in which a team led by 25 points or more in NFL history, including the postseason. Teams leading by 25 had recorded 2,647 wins, seven losses and two ties, a winning percentage of .997.

New England came back from a 24-point deficit to defeat the Broncos, 34-31, in overtime in a Sunday Night Football matchup on Nov. 24, 2013, marking the largest regular season comeback win in team history, after trailing 24-0 at halftime.

New England's previous best comeback win was from a 23-0 deficit to win, 38-23, vs. Seattle (09/16/84). The Patriots also came back from 22 points down to win at the New York Giants, 23-22 (12/21/96). The Patriots have come from 21 points down to win four times, most recently vs. Buffalo (01/01/12).

The Patriots Football Network (PFN) is the full portfolio of media offerings from the six-time Super Bowl Champion New England Patriots. PFN provides Patriots content produced both in-house and with media partners spanning print, television, radio and the Internet.

PATRIOTS ALL ACCESS

The Emmy Award-winning "Patriots All-Access" airs weekly throughout the season on WBZ-TV Channel 4 in Boston and regional affiliates in Hartford, Providence, Springfield, Burlington, Portland and Bangor. "Patriots All-Access" features exclusive behind-the-scenes access and in-depth weekly features on Patriots players and personnel. Hosted by WBZ's Steve Burton, the show features weekly sit-downs with Bill Belichick including the popular "Belestrator" segment where the coach breaks down upcoming opponents with Scott Zolak.

"Patriots All-Access" airs Fridays from 7-8 p.m. on **WBZ-TV** and Sunday from 9-10 a.m. on **myTV38** in Boston. **Check local listings for airtime.**

PATRIOTS THIS WEEK

Insider information. Passionate debate. Timely analysis. That's what "Patriots This Week" delivers. The show, hosted by Bob Socci with former Patriots Scott Zolak and Levin Reid, is a fast-paced, half-hour of football talk. From breaking down the previous contest to game planning the next opponent, there's no better way to get ready for football than "Patriots This Week" — every Friday night at 10:30 p.m. on NBC Sports Boston.

PATRIOTS.COM

NEWS

Patriots.com features daily updates and exclusive content from the writers of Patriots Football Weekly, offering everything from breaking news to player features and the popular "Unfiltered Q&A" postings.

VIDEO

The Patriots offer video ready for any device with a screen. Live video includes every Bill Belichick and player press conference, the Dunkin' pregame and postgame shows and other events such as special episodes of Patriots All-Access and the Patriots Hall of Fame induction ceremony. On demand video ranges from daily news updates, special features, player interviews, game highlights and Patriots Cheerleaders. Video offerings also include exclusive content such as postgame locker room celebrations and "Belichick Breakdowns" where coach gives his unique insight into opponents and plays.

Live, original radio shows and on demand podcasts produced from the studios at Gillette Stadium are available on Patriots.com, the Patriots app, Tuneln Radio, iTunes and other podcast platforms. The line-up includes "Patriots Unfiltered," the team's flagship show John Rooke. Also, "Pats from the Past" has Patriots Hall of Fame Executive Director Bryan Morry and Matt Smith, Patriots Executive Producer, sitting down for extended conversations with former Patriots. Morry and Smith's combined 40 years of experience with the team makes for great interviews with fan favorites over the decades.

Additional audio content includes every press conference and conference call, player interviews, Training Camp-cast, Patriots Roster Report, Patriots Prospect Reports and special live NFL Draft shows. Wherever there's a speaker, there's Patriots audio, anytime, anywhere. Check Patriots.com for in-season and out-of-season schedules

The Patriots in-house photographers produce the largest selection of Patriots game action and behind-the-scenes photos in the world. Hundreds of player and cheerleader galleries will keep you clicking!

PATRIOTS SOCIAL MEDIA

The Patriots social media channels bring the fans closer to the team with unmatched behind-the-scenes access. From press releases and roster transactions to action photos and exclusive videos, the Patriots social media accounts are a must follow for all Patriots fans. The Patriots are active on multiple platforms, providing on-field statistics and milestones, off-the-field lifestyle content as well as information, news and updates. Follow the team's official accounts: Facebook (NewEnglandPatriots), Twitter (@patriots), Instagram (@patriots), Snapchat ('patriots'), YouTube (patriots), Google+ (+patriots) Pinterest (patriots) and TikTok (patriots).

PATRIOTS MONDAY ON WEEI

WEEI Sports Radio broadcasts Patriots Monday each week, offering fans unique insight and analysis from Bill Belichick and Patriots players. WEEI will broadcast Patriots Monday each week, kicking off with "The Greg Hill Show" at 6 a.m., followed by Andy Gresh and Rich Keefe at 10 a.m. and Lou Merloni and Christian Fauria from 2 to 6 p.m.

PATRIOTS FRIDAY ON WEEL

WEEI also broadcasts Patriots Friday each week, offering fans a look ahead at the weekend's game, match ups and rivalries. Various Patriots players will be featured on air. WEEI will broadcast Patriots Fridays each week throughout the season with.

98.5 THE SPORTS HUB PATRIOTS RADIO NETWORK





FLAGSHIP STATION OF THE NEW ENGLAND PATRIOTS

98.5 The Sports Hub is the Patriots flagship station, broadcasting every Patriots game across its radio network and featuring broadcasting duo Bob Socci and Scott Zolak. Three hours prior to kickoff. during halftime and after the game, Marc Bertrand and Chris Gasper will be serving up all the timely news and notes, while Jim Murray will join Bertrand for the postgame news, including live sound from the postgame press conferences

| the postgame press conferences. | | | | | | |
|---------------------------------|--|--------------------|-----------------|------------------|----------|--|
| FLAGSHIP STATION | | | | | | |
| WBZ-FM | Boston | 98.5 FM | M NEW HAMPSHIRE | | | |
| | | | WFNQ | Nashua | 106.3 FM | |
| MASSAC | MASSACHUSETTS WPKQ North Conway 103.7 FM | | | | 103.7 FM | |
| WBZ-FM | Boston | 98.5 FM | WSAK | Hampton | 102.1 FM | |
| | | | WSHK | Portsmouth/Dover | 105.3 FM | |
| WAQY | Springfield | 102.1 FM | WNNH | Concord | 99.1 FM | |
| WBEC | Pittsfield | 1420 AM | | | | |
| WPKZ | Fitchburg 128 | 0 VW/102 3 EW | WLNH | Laconia | 98.3 FM | |
| **! !\Z | i itciibuig izo | O AITH 100.0 1 1VI | WINQ | Keene | 98.7 FM | |

WNAW North Adams 1230 AM **WBSM** New Bedford 1420 AM WPVQ Greenfield 95.3 FM **WSAR** Fall River 1480 AM WWFX 100.1 FM Worcester **WXTK** 95.1 FM Hyannis **WMRC** Milford 103.1 FM/1490 AM **WBOQ** 104.9 FM Gloucester

MAINE

| WBLM | Portland | 102.9 FM |
|------|--------------|----------|
| WEBB | Augusta | 98.5 FM |
| WWMJ | Bangor | 92.9 FM |
| WOZI | Presque Isle | 101.9 FM |

CONNECTICUT

| WTIC | Hartford | 1080 AM |
|------|--------------|--------------|
| WINY | Putnam | 1350 AM |
| WGCH | Greenwich149 | 00AM/105.5FM |

VERMONT

WTSV

| WCPV | Burlington | 101.3 FM |
|------|--------------|------------|
| WDEV | Waterbury550 | AM/96.1 FM |
| WLVB | Morrisville | 93.9 FM |
| WDVT | Rutland | 94.5 FM |
| WINQ | Brattleboro | 1490 AM |

Claremont 94.3, 94.5 FM/

1230 AM

RHODE ISLAND

| WPRO | Providence | 630 AM |
|------|------------|---------|
| WEAN | Providence | 99.7 FM |

NEW YORK

| WHTK | Rochester | 1280 AM |
|------|-----------|-----------|
| *** | Nochester | IZOU AIVI |



WINNINGEST PRO SPORTS TEAMS SINCE 1994

PATRIOTS ARE WINNINGEST PRO SPORTS FRANCHISE SINCE 1994

Since the 1994 season, the Patriots have won 68.8 percent of their regular season games (308-140), which is the highest winning percentage in major American professional sports over that period. Since 1994, there have been 145 franchises that have fielded teams in the five major American sports leagues (NFL, MLB, NBA, NHL and MLS) and completed more than two full seasons of competition.

HIGHEST WINNING PERCENTAGE IN MAJOR AMERICAN PROFESSIONAL SPORTS, 1994-PRESENT

(Regular Season - Includes National Football League, Major League Baseball, National Basketball Association, National Hockey League and Major League Soccer)

Records updated through games completed on January 3, 2022

| Rk. | Records since 1994 | Lg. | w | L | T/OTL | PCT. |
|----------|--------------------------------------|------------|------------|------------|----------|----------------|
| 1 | New England Patriots | NFL | 308 | 140 | 0 | 0.688 |
| 2 | San Antonio Spurs | NBA | 1449 | 732 | 0 | 0.664 |
| 3 | Green Bay Packers | NFL | 288 | 158 | 2 | 0.645 |
| 4 | Pittsburgh Steelers | NFL | 282 | 163 | 3 | 0.633 |
| 5 | Vegas Golden Knights | NHL | 195 | 106 | 25 | 0.637 |
| 6 | Detroit Red Wings | NHL | 1109 | 664 | 287 | 0.608 |
| 7 | Los Angeles FC | MLS | 58 | 34 | 32 | 0.597 |
| 8 | Seattle Sounders FC | MLS | 199 | 124 | 99 | 0.589 |
| 9 | Utah Jazz | NBA | 1285 | 898 | 0 | 0.589 |
| 10 | New York Yankees | MLB | 2560 | 1803 | 0 | 0.587 |
| 11 | Indianapolis Colts | NFL | 262 | 186 | 0 | 0.585 |
| 12 | Dallas Stars | NHL | 1057 | 721 | 276 | 0.582 |
| 13 | Boston Bruins | NHL | 1044 | 709 | 301 | 0.582 |
| 14 | Pittsburgh Penguins | NHL | 1072 | 741 | 242 | 0.581 |
| 15 | St. Louis Blues | NHL | 1055 | 726 | 280 | 0.580 |
| 16 | Washington Capitals | NHL | 1057 | 733 | 264 | 0.579 |
| 17 | Philadelphia Flyers | NHL | 1025 | 711 | 308 | 0.577 |
| 18 | Los Angeles Lakers | NBA | 1255 | 928 | 0 | 0.575 |
| 19 | Colorado Avalanche/Quebec Nordiques | NHL | 1055 | 749 | 250 | 0.574 |
| 21 | Atlanta United FC | MLS | 73 | 50 | 36 | 0.572 |
| 20 | New Jersey Devils | NHL | 1035 | 742 | 281 | 0.571 |
| 22 | Denver Broncos | NFL | 254 | 194 | 0 | 0.567 |
| 23 | Baltimore Ravens | NFL | 233 | 182 | 1 | 0.561 |
| 24 | New York City FC | MLS | 101 | 71 | 55 | 0.566 |
| 25 | Oklahoma City/Seattle Thunder | NBA | 1230 | 952 | 0 | 0.564 |
| 26 | Miami Heat | NBA | 1228 | 947 | 0 | 0.565 |
| 28 | Houston Rockets | NBA | 1223 | 961 | 0 | 0.560 |
| 27 | San Jose Sharks | NHL | 1026 | 771 | 266 | 0.562 |
| 29 30 | Nashville Predators | NHL NFL | 872 251 | 657 197 | 225 0 | 0.561 0.560 |
| 31 | Kansas City Chiefs Atlanta Braves | MLB | 2422 | 1942 | 0 | 0.555 |
| 32 | Minnesota Wild | NHL | 778 | 609 | 211 | 0.553 |
| 33 | Indiana Pacers | NBA | 1204 | 979 | 0 | 0.553 |
| 35 | Seattle Seahawks | NFL | 246 | 201 | 1 | 0.552 |
| 34 | Los Angeles Dodgers | MLB | 2404 | 1964 | 0 | 0.550 |
| 37 | Boston Red Sox | MLB | 2397 | 1971 | Ŏ | 0.549 |
| 36 | Dallas Mavericks | NBA | 1199 | 987 | 0 | 0.548 |
| 38 | Los Angeles Galaxy | MLS | 363 | 285 | 172 | 0.548 |
| 40 | Philadelphia Eagles | NFL | 244 | 201 | 2 | 0.548 |
| 39 | Portland Trail Blazers | NBA | 1184 | 1000 | 0 | 0.542 |
| 42 | Anaheim Ducks | NHL | 974 | 798 | 289 | 0.543 |
| 41 | St. Louis Cardinals | MLB | 2366 | 1997 | 0 | 0.542 |
| 43 | New York Rangers | NHL | 990 | 819 | 251 | 0.542 |
| 44 | Dallas Cowboys | NFL | 243 | 205 | 0 | 0.542 |
| 45 | Toronto Maple Leafs | NHL | 977 | 815 | 265 | 0.539 |
| 47 | Chicago Blackhawks | NHL | 957 | 803 | 284 | 0.538 |
| 46 | Minnesota Vikings | NFL | 240 | 206 | 14 | 0.537 |
| 48 | Vancouver Canucks | NHL | 970 | 811 | 271 | 0.539 |
| 49 | Montreal Canadiens | NHL | 959 | 823 | 279 | 0.533 |
| 50 | Cleveland Indians | MLB | 2323 | 2040 | 0 | 0.532 |
| | | | | | | |

NOTES: This analysis uses NFL rules when calculating winning percentage, counting ties as a half-win and a half-loss. For NHL teams, overtime losses (OTL) and ties from 2001-2004 (the NHL abolished ties in 2005-2006 and instituted a shootout system) are counted as ties when calculating winning percentage.

*The Miami Fusion were contracted following the 2001 MLS season.

HIGHEST WINNING PERCENTAGE AMONG BOSTON-AREA MAJOR PROFESSIONAL SPORTS TEAMS, 1994-PRESENT

(Rankings listed below are each team's overall ranking among the 145 major American pro sports teams that have completed more than two full seasons of competition)

Records updated through games completed on January 3, 2022

| Rank | Team | Lg. | w | L | T/OTL | Pct. |
|------|------------------------|-----|------|------|-------|-------|
| 1 | New England Patriots | NFL | 308 | 140 | 0 | 0.688 |
| 13 | Boston Bruins | NHL | 1044 | 709 | 301 | 0.582 |
| 37 | Boston Red Sox | MLB | 2397 | 1971 | 0 | 0.549 |
| 63 | Boston Celtics | NBA | 1126 | 1056 | 0 | 0.516 |
| 96 | New England Revolution | MLS | 314 | 332 | 176 | 0.489 |