NEW ENGLAND PATRIOTS

GAME RELEASE



REGULAR SEASON WEEK 2

NEW ENGLAND PATRIOTS AT JACKSONVILLE JAGUARS

MEDIA SCHEDULE

TUESDAY, SEPTEMBER 11

2:30 p.m.

Conference call with Patriots head coach Bill Belichick
Conference call with Patriots offensive coordinator Josh McDaniels
Conference call with Patriots special teams coach Joe Judge

WEDNESDAY, SEPTEMBER 12

10:00 a.m. Media workroom opens
11:00 a.m. Patriots head coach Bill Belichick
media availability (media workroom)
12:30 p.m. Media availability at practice

TBD Player media availability
(Patriots locker room)
Tom Brady media availability

Tom Brady media availability (media workroom) Conference call with Jaguars

1:40 p.m.

Conference call with Jaguars head coach Doug Marrone
Conference call with Jaguars
LB Telvin Smith Sr.

THURSDAY, SEPTEMBER 13

TBD Media workroom opens
TBD Media availability at practice
TBD Player media availability
[Patriots locker room]

FRIDAY, SEPTEMBER 14

TBD Media workroom opens
TBD Patriots head coach Bill Belichick
media availability (media workroom)
TBD Media availability at practice
TBD Player media availability

(Patriots locker room)

SATURDAY, SEPTEMBER 15

Team travel to Jacksonville - no media availability

SUNDAY, SEPTEMBER 16

4:25 p.m. Patriots at Jacksonville Jaguars

2018 PATRIOTS SCHEDULE

REGULAR SEASON (1-0)

Sun., Sept. 9	Houston	27-20	W
Sun., Sept. 16	at Jacksonville	4:25 p.m.	CBS
Sun., Sept. 23	at Detroit	8:20 p.m.	NBC
Sun., Sept. 30	Miami	1:00 p.m.	CBS
Thu., Oct. 4	Indianapolis	8:20 p.m.	FOX
Sun., Oct. 14	Kansas City	8:20 p.m.	NBC*
Sun., Oct. 21	at Chicago	1:00 p.m.	CBS*
Mon., Oct. 29	at Buffalo	8:15 p.m.	ESPN
Sun., Nov. 4	Green Bay	8:20 p.m.	NBC*
Sun., Nov. 11	at Tennessee	1:00 p.m.	CBS*
Sun., Nov. 18	BYE WEEK		
Sun., Nov. 25	at N.Y. Jets	1:00 p.m.	CBS*
Sun., Dec. 2	Minnesota	4:25 p.m.	FOX*
Sun., Dec. 9	at Miami	1:00 p.m.	CBS*
Sun., Dec. 16	at Pittsburgh	4:25 p.m.	CBS*
Sun., Dec. 23	Buffalo	1:00 p.m.	CBS*
Sun., Dec. 30	N.Y. Jets	1:00 p.m.	CBS*

2018 AFC EAST FINAL STANDINGS

TEAM	W	L	Т	PCT.	PF	PA
NEW ENGLAND	1	0	0	1.000	27	20
Miami Dolphins	1	0	0	1.000	27	20
New York Jets	1	0	0	1.000	48	17
Buffalo Bills	0	1	0	.000	3	47

GAME SUMMARY

NEW ENGLAND PATRIOTS (1-0) at JACKSONVILLE JAGUARS (1-0) Sunday, Sept. 16, 2018 • TIAA Bank Field (67,814) • 4:25 p.m. ET

The New England Patriots will began a two-week road trip when they travel to face the Jacksonville Jaguars. The Patriots will be on the road the following week as well with a trip to Detroit.

The Patriots hosted the Jaguars in the 2017 AFC Championship Game on Jan. 21, 2018, and scored two fourth-quarter touchdowns to overcome a 20-10 deficit to win the game, 24-20.

The Patriots have won all seven of the regular-season games between the clubs, including all three regular-season matchups played in Jacksonville. New England last played in Jacksonville on Dec. 23, 2013, when the Patriots prevailed, 23-16.

The Patriots won all eight road games inn 2016 and their first six on the road in 2017 for a team-record 14-game road win streak, the second longest streak in NFL history. Overall, the Patriots have the best road record since 1994 when Robert Kraft purchased the team with a 121-71 road record.

BROADCAST INFORMATION

<u>TELEVISION:</u> This week's game will be broadcast by **CBS** and can be seen on **WBZ-TV** Channel 4. Jim Nantz will handle play-by-play duties with **Tony Romo** as the color analyst. **Tracy Wolfson** will work from the sidelines. The game will be produced by **Jim Rikhoff** and directed by **Mike Arnold**.

NATIONAL RADIO: Sunday's game will be broadcast to a national audience on ESPN Radio.

Tom Hart and Bill Polian will call the game with Jeff Darlington as the sideline reporter.

LOCAL RADIO: 98.5 FM, The Sports Hub, is the flagship station for the Patriots Radio Network. A complete listing of the network's 41 stations can be found in this press release. Playby-play broadcaster Bob Socci will call the action along with former Patriots quarterback Scott Zolak, who will provide color analysis. The games are produced by Marc Cappello.

ROBERT KRAFT LOOKING FOR 300TH WIN

Robert Kraft won his 299th game overall as owner of the New England Patriots in the 2018 season opener vs. Houston and will look to win his 300th game this Sunday against Jacksonville. Kraft has a chance to reach the milestone in his 25th NFL season and 430th game, the fastest an owner will have reached the milestone. Pat Bowlen of Denver reached 300 career wins in 30 seasons and 501 games, while Al Davis of Oakland accomplished the feat in 31 seasons over 495 games.

WEEK 2 HIGHLIGHTS

PAGE 10: New England Patriots at Jacksonville Jaguars matchup notes

PAGE 15: What to look for in this week's game

PAGE 31: Tom Brady can tie Indianapolis Colts K Adam Vinatieri for most overall wins in NFL history.

PAGE 45: Tom Brady and Rob Gronkowski can pass Tony Romo and Jason Witten into second place in NFL history for most passing yards between a quarterback and tight end.

MEDIA CONTACTS

PATRIOTS MEDIA RELATIONS OFFICE: 508-384-4203

Stacey James, Vice President of Media Relations, staceyj@patriots.com, 508-326-6868

Aaron Salkin, Director of Media Relations, aarons@patriots.com, 508-326-6870

Michael Jurovaty, Asst. Director of Media Relations, mjurovaty@patriots.com, 508-326-6187

Mark Robbins, Media Relations Coordinator, markr@patriots.com, 508-431-7175

Anne Noland, Media Relations Coordinator, annen@patriots.com, 508-431-7773



2018 REGULAR SEASON OFFENSIVE STATISTICS

WON 1, LOST 0			* RUSHING	No.	Yds	Avg	Long TI
09/09 W 27-20 H	Houston	65 , 878	Burkhead	18	64	3.6	12 0
09/16	at Jacksonville		Hill	4	25	6.3	11 0
09/23	at Detroit		White	5	18	3.6	11 0
09/30	Miami		Patterson	3	13	4.3	10 0
10/04	Indianapolis		Brady	1	2	2.0	2 0
10/14 F	Kansas City		TEAM	31	122	3.9	12 0
10/21	at Chicago		OPPONENTS	34	167	4.9	31 1
10/29	at Buffalo		* RECEIVING	No.	Yds	Avg	Long TD
11/04	Green Bay		Gronkowski	7	123	17.6	30 1
11/11	at Tennessee		Dorsett	7	66	9.4	14 1
11/25	at N.Y. Jets		White	4	38	9.5	12t 1
•	Minnesota		Develin	4	22	5.5	10 0
12/09	at Miami		Hogan	1	11	11.0	11 (
12/16	at Pittsburgh		Hill	1	6	6.0	6 0
12/23 H	Buffalo		Patterson	1	6	6.0	6 0
12/30 h	N.Y. Jets		Burkhead	1	5	5.0	5 0
	N.E.	Opp.	TEAM	26	277	10.7	30 3
TOTAL FIRST DOWNS	23	21	OPPONENTS	17	176	10.4	27 1
Rushing	5	10	* INTERCEPTIONS		Yds		Long TI
Passing	16	8	Gilmore	1	0	0.0	0 0
Penalty	2	3	TEAM	1	0	0.0	0 0
3rd Down: Made/A	Att 4/14	2/11	OPPONENTS	1	0	0.0	0 (
3rd Down Pct.	28.6	18.2	* PUNTING	No. Yds A	vg N	et TB	In Lg E
4th Down: Made/A	Att 1/1	0/1	R. Allen	6 281 46	.8 43	.5 0	2 55 0
4th Down Pct.	100.0	0.0	TEAM	6 281 46	.8 43	.5 0	2 55 0
POSSESSION AVG.	31:10	28:50	OPPONENTS	6 230 38	.3 38	.3 0	3 48 0
TOTAL NET YARDS	389	325	* PUNT RETURNS	Ret FO	Yds	Avg	Long TI
Avg. Per Game	389.0	325.0	McCarron	1 3	0	0.0	
Total Plays	72	71	TEAM	1 3		0.0	
Avg. Per Play	5.4	4.6	OPPONENTS	2 1	20	10.0	11 (
NET YARDS RUSHING	122	167	* KICKOFF RETURNS	No.	Yds	Avg I	ong TI
Avg. Per Game	122.0	167.0	Patterson	1	19 :	19.0	19 0
Total Rushes	31	34	TEAM	1		19.0	19 0
NET YARDS PASSING	267	158	OPPONENTS	- 5		31.2	36 0
Avg. Per Game	267.0	158.0		1-19 20-29			
Sacked/Yards Los		3/18		0/0 0/0			0 0/0
Gross Yards	277	176		0/0 0/0			
Att./Completions		34/17		0/0 0/0			
Completion Pct.	66.7	50.0	Gostkowski: (39G,350		-,	,	, -
Had Intercepted	1	1	OPP: (42G, 36G)	٥,			
PUNTS/AVERAGE	6/46.8	6/38.3	,,				
NET PUNTING AVG.	6/43.5	6/38.3					
PENALTIES/YARDS	6/36	6/44					
FUMBLES/BALL LOST	3/2	1/1					
TOUCHDOWNS	3	2					
Rushing	0	1					
Passing	3	1					
Returns	0	0					
* SCORE BY PERIODS	S Q1 Q2 Q3	Q4 OT PTS					
TEAM	7 14 3	3 0 27					
OPPONENTS	3 3 7	7 0 20					
	-Ru-Pa-Rt K-PAT	FG S PTS					
Gostkowski 0	0 0 0 3/3						
Dorsett 1	0 1 0	0 6					
Gronkowski 1		0 6					
White 1	0 1 0	0 6					
TEAM 3	0 3 0 3/3	2/2027					
OPPONENTS 2	1 1 0 2/2						
2-Pt Conv: TM 0-0,		_, _ 0 _ 20					
SACKS: Flowers 1.5		3. OPP 2					
FUM/LOST: Burkhead							
McCarron 1/1	, , <u></u>	/-/					
· · · · · · · · · · · · · · · · · · ·							

* PASSING	Att	Cmp	Yds	Cmp%	Yds/Att	TD	TD%	Int	Int%	Long	Sack/	Lost	Rating
Brady	39	26	277	66.7	7.10	3	7.7	1	2.6	30	2/	10	102.2
TEAM	39	26	277	66.7	7.10	3	7.7	1	2.6	30	2/	10	102.2
OPPONENTS	34	17	176	50.0	5.18	1	2.9	1	2.9	27	3/	18	62.9



2018 REGULAR SEASON DEFENSIVE STATISTICS

PLAYER	1	TACKLE	S		SACKS		IN	TERCE	PTIO	NS		FUM	BLES			SP	. TEA	MS	
Name	TT	UT	Α	S	Yds	QH	Int	Yds	TD	PD	FF	FR	Yds	TD	TT	UT	Α	FF	FR
Stephon Gilmore	8	7	1	0.0	0.0	0	1	0	0	2	0	0	0	0	0	0	0	0	0
Ja'Whaun Bentley	7	4	3	0.0	0.0	1	0	0	0	0	0	0	0	0	0	0	0	0	0
Devin McCourty	6	2	4	0.0	0.0	0	0	0	0	0	0	0	0	0	1	1	0	0	0
Trey Flowers	5	2	3	1.5	10.5	3	0	0	0	0	0	0	0	0	0	0	0	0	0
Lawrence Guy	5	1	4	0.0	0.0	1	0	0	0	0	0	0	0	0	0	0	0	0	0
Adam Butler	5	1	4	0.0	0.0	0	0	0	0	0	0	0	0	0	0	0	0	0	0
Eric Rowe	4	3	1	0.0	0.0	0	0	0	0	1	0	0	0	0	0	0	0	0	0
Patrick Chung	4	3	1	0.0	0.0	0	0	0	0	0	0	0	0	0	0	0	0	0	0
Danny Shleton	4	0	4	0.0	0.0	0	0	0	0	0	0	0	0	0	0	0	0	0	0
Deatrich Wise Jr.	3	2	1	1.5	7.5	3	0	0	0	0	0	0	0	0	0	0	0	0	0
Duron Harmon	3	2	1	0.0	0.0	0	0	0	0	0	0	0	0	0	0	0	0	0	0
Kyle Van Noy	3	1	2	0.0	0.0	0	0	0	0	0	0	0	0	0	0	0	0	0	0
Elandon Roberts	3	0	3	0.0	0.0	0	0	0	0	0	0	0	0	0	2	1	1	0	0
Malcom Brown	2	1	1	0.0	0.0	1	0	0	0	0	0	0	0	0	0	0	0	0	0
Jonathan Jones	2	0	2	0.0	0.0	0	0	0	0	2	0	0	0	0	2	2	0	0	0
Dont'a Hightower	2	0	2	0.0	0.0	0	0	0	0	0	0	1	0	0	0	0	0	0	0
Nicholas Grigsby	1	1	0	0.0	0.0	0	0	0	0	0	0	0	0	0	0	0	0	0	0
Adrian Clayborn	0	0	0	0.0	0.0	2	0	0	0	0	0	0	0	0	0	0	0	0	0
Keionta Davis	0	0	0	0.0	0.0	1	0	0	0	0	0	0	0	0	0	0	0	0	0
Jason McCourty	0	0	0	0.0	0.0	0	0	0	0	1	0	0	0	0	1	0	1	0	0
Brandon King	0	0	0	0.0	0.0	0	0	0	0	0	0	0	0	0	1	1	0	0	0
Nate Ebner	0	0	0	0.0	0.0	0	0	0	0	0	0	0	0	0	1	1	0	0	0
Matthew Slater	0	0	0	0.0	0.0	0	0	0	0	0	0	0	0	0	1	0	1	0	0
Geneo Grissom	0	0	0	0.0	0.0	0	0	0	0	0	0	0	0	0	1	0	1	0	0
	67	30	37	3.0	18.0	12	1	0	0	6	0	1	0	0	10	6	4	0	0

FUMBLES	S - LOS	Г (3-2)						
		Own						
	No.	Lost	Rec	O.B.				
Rex Burkhead	1	0	0	0				
Rob Gronkowski	1	1	0	0				
Riley McCarron	1	1	0	0				
Chris Hoagan	0	0	1	0				
	3	2	1	0				

	KEY
TT-Total Tackles	Int/Yds-Interceptions/Yards Returned
UT-Unassisted Tackles	PD-Passes Defensed
A-Assisted Tackles	FF-Forced Fumbles

BLOCKED KICKS										
	XP	FG	P							
Jeremy Hill	0	0	1							
Totals	0	0	1							
	<u> </u>									

MISC. OFFENSIVE STATS										
	Tkl	Ast	FF	FR						
James Develin	1	0	0	0						
	1	0	0	0						



2018 NEW ENGLAND PATRIOTS ROSTER

AS OF SEPTEMBER 11, 2018

	ALPHABETICAL ROSTER										
#	NAME	POS	HT	WT	BORN	YR	COLLEGE	H.S. HOMETOWN			
83	Allen, Dwayne	TE	6-3	265	2/24/1990	7	Clemson	Fayetteville, N.C.			
6	Allen, Ryan	P	6-2	220	2/28/1990	6	Louisiana Tech	Salem, Ore.			
60	Andrews, David	C	6-3	300	7/10/1992	4	Georgia	Johns Creek, Ga.			
51	Bentley, Ja'Whaun	LB	6-2	255	8/24/1996	R	Purdue	Glenarden, Md.			
12	Brady, Tom	QB	6-4	225	8/3/1977	19	Michigan	San Mateo, Calif.			
90	Brown, Malcom	DL	6-2	320	2/2/1994	4	Texas	Brenham, Texas			
77	Brown, Trent	OL	6-8	380	4/13/1993	4	Florida	Albany, Ga.			
34	Burkhead, Rex	RB	5-10	215	7/2/1990	6	Nebraska	Plano, Texas			
70	Butler, Adam	DL	6-5	300	4/12/1994	2	Vanderbilt	Duncanville, Texas			
61	Cannon, Marcus	OL	6-6	335	5/6/1988	8	Texas Christian	Odessa, Texas			
49	Cardona, Joe	LS	6-3	245	4/16/1992	4	Navy	El Cajon, Calif.			
23	Chung, Patrick	S	5-11	215	8/19/1987	10	Oregon	Rancho Cucamonga, Calif.			
94	Clayborn, Adrian	DE	6-3	280	7/6/1988	8	Iowa	St. Louis, Mo.			
35	Crossen, Keion	DB	5-10	185	4/17/1996	R	Western Carolina	Garysburg, N.C.			
58	Davis, Keionta	DL	6-4	280	3/1/1994	2	Tennessee-Chattanooga	Chattanooga, Tenn.			
46	Develin, James	FB	6-3	255	7/23/1988	6	Brown	Gilbertsville, Pa.			
13	Dorsett, Phillip	WR	5-10	192	1/5/1993	4	Miami (Fla.)	Ft. Lauderdale, Fla.			
43	Ebner, Nate	DB	6-0	215	12/14/1988	7	Ohio State	Dublin, Ohio			
11	Edelman, Julian	WR	5-10	198	5/22/1986	10	Kent State	Redwood City, Calif.			
98	Flowers, Trey	DL	6-2	265	8/16/1993	4	Arkansas	Huntsville, Ala.			
24	Gilmore, Stephon	CB	6-1	202	9/19/1990	7	South Carolina	Rock Hill, S.C.			
3	Gostkowski, Stephen	K	6-1	215	1/28/1984	13	Memphis	Madison, Miss.			
50	Grigsby, Nicholas	LB	6-2	230	7/2/1992	3	Pittsburgh	Trotwood, Ohio			
96	Grissom, Geneo	DL	6-4	265	6/4/1992	4	Oklahoma	Hutchinson, Kan.			
87	Gronkowski, Rob	TE	6-6	268	5/14/1989	9	Arizona	Pittsburgh, Pa.			
93	Guy, Lawrence	DL	6-4	315	3/17/1990	8	Arizona State	Las Vegas, Nev.			
21	Harmon, Duron	DB	6-1	205	1/24/1991	6	Rutgers	Magnolia, Del.			
54	Hightower, Dont'a	LB	6-3	260	3/12/1990	7	Alabama	Lewisburg, Tenn.			
15	Hogan, Chris	WR	6-1	210	10/24/1987	6	Monmouth	Wykoff, N.J.			
47	Hollister, Jacob	TE	6-4	245	11/18/1993	2	Wyoming	Bend, Ore.			
2	Hoyer, Brian	QB	6-2	216	10/13/1985	10	Michigan State	North Olmsted, Ohio			
27	Jackson, J.C.	DB	6-1	198	11/17/1995	R	Maryland	Immokalee, Fla.			
31	Jones, Jonathan	DB	5-10	190	9/20/1993	3	Auburn	Carrollton, Ga.			
75	Karras, Ted	OL	6-4	305	3/15/1993	3	Illinois	Indianapolis, Ind.			
36	King, Brandon	LB	6-2	220	6/8/1993	4	Auburn	Alabaster, Ala.			
69	Mason, Shaq	OL	6-1	310	8/28/1993	4	Georgia Tech	Columbia, Tenn.			
32	McCourty, Devin	DB	5-10	195	8/13/1987	9	Rutgers	Montvale, N.J.			
30	McCourty, Jason	CB	5-11	195	8/13/1987	10	Rutgers	Montvale, N.J.			
26	Michel, Sony	RB	5-11	215	2/17/1995	R	Georgia	Plantation, Fla.			
84	Patterson, Cordarrelle	WR	6-2	228	3/17/1991	6	Tennessee	Rock Hill, S.C.			
95	Rivers, Derek	DE	6-5	250	5/9/1994	2	Youngstown State	Kinston, N.C.			
52	Roberts, Elandon	LB	6-0	238	4/22/1994	3	Houston	Port Arthur, Texas			
25	Rowe, Eric	DB	6-1	205	10/3/1992	4	Utah	Klein, Texas			
63	Schwenke, Brian	OL	6-3	310	3/22/1991	6	California	Oceaanside, Calif.			
71	Shelton, Danny	DL	6-2	345	8/20/1993	4	Washington	Auburn, Wash.			
18	Slater, Matthew	WR	6-0	205	9/9/1985	11	UCLA	Anaheim, Calif.			
62	Thuney, Joe	OL	6-5	308	11/18/1992	3	North Carolina State	Centerville, Ohio			
53	Van Noy, Kyle	LB	6-3	250	3/26/1991	5	Brigham Young	Reno, Nev.			
68	Waddle, LaAdrian	OL	6-6	315	7/21/1991	6	Texas Tech	Columbus, Texas			
28	White, James	RB	5-10	205	2/3/1992	5	Wisconsin	Ft. Lauderdale, Fla.			
91	Wise Jr., Deatrich	DL	6-5	275	7/26/1994	2	Arkansas	Carrollton, Texas			

.,	NUMERICAL ROSTE	
#	NAME	POS
2	Brian Hoyer	QB
3	Stephen Gostkowski	K
6	Ryan Allen	Р
11	Julian Edelman	WR
12	Tom Brady	QB
13	Phillip Dorsett	WR
15	Chris Hogan	WR
18	Matthew Slater	WR
21	Duron Harmon	DB
23	Patrick Chung	S
24	Stephon Gilmore	CB
25	Eric Rowe	DB
26	Sony Michel	RB
27	J.C. Jackson	DB
28	James White	RB
30	Jason McCourty	CB
31	Jonathan Jones	DB
32	Devin McCourty	DB
34	Rex Burkhead	RB
35	Keion Crossen	DB
36	Brandon King	LB
43	Nate Ebner	DB
46	James Develin	FB
47	Jacob Hollister	TE
49	Joe Cardona	LS
50	Nicholas Grigsby	LB
51	Ja'Whaun Bentley	LB
52	Elandon Roberts	LB
53	Kyle Van Noy	LB
54	Dont'a Hightower	LB
58	Keionta Davis	DL
60	David Andrews	С
61	Marcus Cannon	OL
62	Joe Thuney	OL
63	Brian Schwenke	OL
68	LaAdrian Waddle	OL
69	Shaq Mason	OL
70	Adam Butler	DL
71	Danny Shelton	DL
75	Ted Karras	OL
77	Trent Brown	OL
83	Dwayne Allen	TE
84	Cordarrelle Patterson	WR
87	Rob Gronkowski	TE
90	Malcom Brown	DL
91	Deatrich Wise Jr.	DL
93	Lawrence Guy	DL
94	Adrian Clayborn	DE
95	Derek Rivers	DE
96	Geneo Grissom	DL
98	Trey Flowers	DL
	.,	

NUMERICAL ROSTER

PRACTICE SQUAD

	TOT OGOUD							
#	NAME	POS	HT	WT	BORN	YR	COLLEGE	H.S. HOMETOWN
80	Anderson, Stephen	TE	6-3	230	1/30/1993	3	California	San Jose, Calif.
19	Billingsley, Jace	WR	5-9	189	5/17/1993	1	Eastern Oregon	Winnemucca, Nev.
74	Croston, Cole	OL	6-5	310	12/25/1993	2	lowa	Sergent Bluff, Iowa
5	Etling, Danny	QB	6-3	225	7/22/1994	R	Lousiana State	Terre Haute, Ind.
66	Ferentz, James	OL	6-2	300	6/5/1989	3	lowa	Iowa City, Iowa
45	Harris, Trent	DL	6-2	255	9/17/1995	R	Miami (Fla.)	Winter Park, Fla.
72	Smith, Eric	OL	6-4	308	9/2/1995	2	Virginia	Atlanta, Ga.
99	Valentine, Vincent	DT	6-3	315	2/23/1994	3	Nebraska	Edwarsdsville, Illi.
42	Webb, Ralph	RB	5-10	200	11/21/1994	R	Vanderbilt	Gainesville, Fla.
22	Wiltz, Jomal	DB	5-10	190	10/23/1994	1	Iowa State	Houston, Texas

#	NAME	POS
5	Danny Etling	QB
19	Jace Billingsley	WR
22	Jomal Wiltz	DB
42	Ralph Webb	RB
45	Trent Harris	DL
66	James Ferentz	OL
72	Eric Smith	OL
74	Cole Croston	OL
80	Stephen Anderson	TE

Vincent Valentine

PRACTICE SQUAD

RESERVE/INJURED LIST

#	NAME	POS	HT	WT	BORN	YR	COLLEGE	H.S. HOMETOWN
14	Berrios, Braxton	WR	5-9	190	10/6/1995	R	Miami (Fla.)	Raleigh, N.C.
29	Dawson Jr., Duke	DB	5-10	198	10/13/1995	R	Florida	Cross City, Fla.
33	Hill, Jeremy	RB	6-1	230	10/20/1992	5	Louisiana State	Baton Rouge, La.
85	Izzo, Ryan	TE	6-5	255	12/21/1995	R	Florida State	Sparta, N.J.
67	John, Ulrick	OL	6-6	312	5/20/1992	5	Georgia State	Hinesville, Ga.
44	Sam, Christian	LB	6-2	240	6/7/1996	R	Arizona State	Allen, Texas
76	Wynn, Isaiah	OL	6-2	310	12/9/1995	R	Georgia	St. Petersburg, Fla.

RESERVE/INJURED LIST								
#	NAME	POS						
14	Braxton Berrios	WR						
29	Duke Dawson Jr.	DB						
33	Jeremy Hill	RB						
44	Christian Sam	LB						
67	Ulrick John	OL						
76	Isaiah Wynn	OL						
85	Ryan Izzo	TE						

RESERVE/NON-FOOTBALL INJURY

16 Andrews, Darren WR 5-10 200 8/5/1995 R UCLA Phillips Ranch, Calif.	#	NAME	POS	HT	WT	BORN	YR	COLLEGE	H.S. HOMETOWN
04 11 11 1 0 1 10 10 10 10 10 10 10 10 10	16	Andrews, Darren	WR	5-10	200	8/5/1995	R	UCLA	Phillips Ranch, Calif.
81 Hollister, Cody WR 6-4 215 11/18/1993 1 Arkansas Bend, Ore.	81	Hollister, Cody	WR	6-4	215	11/18/1993	1	Arkansas	Bend, Ore.

RESERVE/NON-FOOTBALL INJURY

#	NAME	POS
16	Darren Andrews	WR
81	Cody Hollister	WR

HEAD COACH: BILL BELICHICK

ASSISTANTS: Cameron Achord, Asst. Special Teams; Steve Belichick, Safeties; Josh Boyer, Cornerbacks; Moses Cabrera, Head Strength and Conditioning; Nick Caley, Tight Ends; Brendan Daly, Defensive Line; Ivan Fears, Running Backs; Brian Flores, Linebackers; Joe Judge, Special Teams; Deron Mayo, Assistant Strength and Conditioning; Josh McDaniels, Offensive Coordinator/Quarterbacks; Chad O'Shea, Wide Receivers; Dante Scarnecchia, Offensive Line; Jerry Schuplinski, Assistant Quarterbacks.





	•			Sep	tember 1	1, 2018		
#	NAME	POS	HT	WT	AGE	YR	COLLEGE	HOW ACQ.
2	Brian Hoyer	QB	6-2	216	32	10	Michigan State	FA-17
3	Stephen Gostkowski	K	6-1	215	34	13	Memphis	D4b-06
6	Ryan Allen	Р	6-2	220	28	6	Louisiana Tech	FA-13
11	Julian Edelman	WR	5-10	198	32	10	Kent State	D7a-09
12	Tom Brady	QB	6-4	225	41	19	Michigan	D6b-00
13	Phillip Dorsett	WR	5-10	192	25	4	Miami (Fla.)	TR (IND)-17
15	Chris Hogan	WR	6-1	210	30	6	Monmouth	RFA (BUF)-16
18	Matthew Slater	WR	6-0	205	33	11	UCLA	D5-08
21	Duron Harmon	DB	6-1	205	27	6	Rutgers	D3b-13
23	Patrick Chung	S	5-11	215	31	10	Oregon	FA-14
24	Stephon Gilmore	СВ	6-1	202	27	7	South Carolina	UFA (BUF)-17
25	Eric Rowe	DB	6-1	205	25	4	Utah	TR (PHI)-16
26	Sony Michel	RB	5-11	215	23	R	Georgia	D1b-18
27	J.C. Jackson	DB	6-1	198	22	R	Maryland	FA-18
28	James White	RB	5-10	205	26	5	Wisconsin	D4b-14
30	Jason McCourty	CB	5-11	195	31	10	Rutgers	TR (CLE)-18
31	Jonathan Jones	DB	5-10	190	24	3	Auburn	FA-16
32	Devin McCourty	DB	5-10	195	31	9	Rutgers	D1-10
34	Rex Burkhead	RB	5-10	215	28	6	Nebraska	UFA (CIN)-17
35	Keion Crossen	CB	5-10	185	22	R	Western Carolina	D7b-18
36	Brandon King	LB	6-2	220	25	4	Auburn	FA-15
43	Nate Ebner	DB	6-0	215	29	7	Ohio State	D6-12
46	James Develin	FB	6-3	255	30	6	Brown	FA-12
47	Jacob Hollister	TE	6-4	245	24	2	Wyoming	FA-17
49	Joe Cardona	LS	6-3	245	26	4	Navy	D5-15
50	Nicholas Grigsby	LB	6-2	230	26	3	Pittsburgh	FA-17
51	Ja'Whaun Bentley	LB	6-2	255	22	R	Purdue	D5-18
52	Elandon Roberts	LB	6-0	238	24	3	Houston	D6b-16
53	Kyle Van Noy	LB	6-3	250	27	5	Brigham Young	TR (DET)-16
54	Dont'a Hightower	LB	6-3	260	28	7	Alabama	D1b-12
58	Keionta Davis	DL	6-4	280	24	2	Tennessee-Chattanooga	FA-17
60	David Andrews	С	6-3	300	26	4	Georgia	FA-15
61	Marcus Cannon	OL	6-6	335	30	8	Texas Christian	D5a-11
62	Joe Thuney	OL	6-5	308	25	3	North Carolina State	D3a-16
63	Brian Schwenke	OL	6-3	310	27	6	California	FA-18
68	LaAdrian Waddle	OL	6-6	315	27	6	Texas Tech	CW (DET)-15
69	Shaq Mason	OL	6-1	310	25	4	Georgia Tech	D4c-15
70	Adam Butler	DL	6-5	300	24	2	Vanderbilt	FA-17
71	Danny Shelton	DL	6-2	345	25	4	Washington	TR (CLE)-18
75	Ted Karras	OL	6-4	305	25	3	Illinois	D6c-16
77	Trent Brown	OL	6-8	380	25	4	Florida	TR (SF)-18
83	Dwayne Allen	TE	6-3	265	28	7	Clemson	TR (IND)-17
84	Cordarrelle Patterson	WR	6-2	228	27	6	Tennessee	TR (OAK)-18
87	Rob Gronkowski	TE	6-6	268	29	9	Arizona	D2a-10
90	Malcom Brown	DL	6-2	320	24	4	Texas	D1-15
91	Deatrich Wise Jr.	DL	6-5	275	24	2	Arkansas	D4-17
93	Lawrence Guy	DL	6-4	315	28	8	Arizona State	UFA (BAL)-17
94	Adrian Clayborn	DE	6-3	280	30	8	Iowa	UFA (ATL)-18
95	Derek Rivers	DE	6-5	250	24	2	Youngstown State	D3a-17
96		Б.		265	26		Oldahama	D2 15
90	Geneo Grissom	DL	6-4	265	26	4	Oklahoma	D3-15

PRACTICE SQUAD

#	NAME	POS	HT	WT	AGE	YR	COLLEGE	(DATE)
5	Danny Etling	QB	6-3	225	24	R	Louisiana State	D7a-18
19	Jace Billingsley	WR	5-9	189	25	1	Eastern Oregon	FA-18
22	Jomal Wiltz	DB	5-10	190	23	1	Iowa State	FA-17
42	Ralph Webb	RB	5-10	200	23	R	Vanderbilt	FA-18
45	Trent Harris	DL	6-2	255	22	R	Miami (Fla.)	FA-18
66	James Ferentz	OL	6-2	300	29	3	Iowa	FA-17
72	Eric Smith	OL	6-4	308	23	2	Virginia	FA-18
74	Cole Croston	OL	6-5	310	24	2	Iowa	FA-17
80	Stephen Anderson	TE	6-3	230	25	3	California	FA-18
99	Vincent Valentine	DT	6-3	315	24	3	Nebraska	D3c-16

RESERVE/INJURED LIST

#	NAME	POS	HT	WT	AGE	YR	COLLEGE	(DATE)
14	Braxton Berrios	WR	5-9	190	22	R	Miami (Fla.)	(09/01/2018)
29	Duke Dawson Jr.	DB	5-10	198	22	R	Florida	(09/06/2018)
33	Jeremy Hill	RB	6-1	230	25	5	Louisiana State	(09/10/2018)
44	Christian Sam	LB	6-2	240	22	R	Arizona State	(09/01/2018)
67	Ulrick John	OL	6-6	312	26	5	Georgia State	(09/01/2018)
76	Isaiah Wynn	OL	6-2	310	22	R	Georgia	(09/01/2018)
85	Ryan Izzo	TE	6-5	255	22	R	Florida State	(09/02/2018)

RESERVE/NON-FOOTBALL INJURY

	#	NAME	POS	HT	WT	AGE	YR	COLLEGE	(DATE)
ſ	16	Darren Andrews	WR	5-10	200	23	R	UCLA	(05/15/2018)
L	81	Cody Hollister	WR	6-4	215	24	1	Arkansas	(07/26/2018)



2018 Positional Roster

	7				September 11,	2018		
					DEFENSE (26)		
#	NAME	POS	HT	WT	BORN	YR	COLLEGE	H.S. HOMETOWN
	SIVE LINE (10)	DL	6.2	320	2/2/1004	4	Tevas	Brenham Toyac
90 70	Brown, Malcom Butler, Adam	DL DL	6-2 6-5	300	2/2/1994 4/12/1994	2	Texas Vanderbilt	Brenham, Texas Duncanville, Texas
94	Clayborn, Adrian	DE	6-3	280	7/6/1988	8	Iowa	St. Louis, Mo.
58	Davis, Keionta	DL	6-4	280	3/1/1994	2	Tennessee-Chattanooga	Chattanooga, Tenn.
98	Flowers, Trey	DL	6-2	265	8/16/1993	4	Arkansas	Huntsville, Ala.
96	Grissom, Geneo	DL	6-4	265	6/4/1992	4	Oklahoma	Hutchinon, Kan.
93	Guy, Lawrence	DL	6-4	315	3/17/1990	8	Arizona State	Las Vegas, Nev.
95	Rivers, Derek	DE	6-5	250	5/9/1994	2	Youngstown State	Kinston, N.C.
71 91	Shelton, Danny Wise Jr., Deatrich	DL DL	6-2 6-5	345 275	8/20/1993 7/26/1994	4 2	Washington Arkansas	Auburn, Wash. Carrollton, Texas
	ACKER (6)	DL	0.0	2/3	7/20/1337	۷	, a Rullous	carrollon, rexus
51	Bentley, Ja'Whaun	LB	6-2	255	8/24/1996	R	Purdue	Glenarden, Md.
50	Grigsby, Nicholas	LB	6-2	230	7/2/1992	3	Pittsburgh	Trotwood, Ohio
54	Hightower, Dont'a	LB	6-3	260	3/12/1990	7	Alabama	Lewisburg, Tenn.
36	King, Brandon	LB	6-2	220	6/8/1993	4	Auburn	Alabaster, Ala.
52	Roberts, Elandon	LB	6-0	238	4/22/1994	3	Houston	Port Arthur, Texas
53 DEEEN	Van Noy, Kyle ISIVE BACK (10)	LB	6-3	250	3/26/1991	5	Brigham Young	Reno, Nev.
23	Chung, Patrick	S	5-11	215	8/19/1987	10	Oregon	Rancho Cucamonga, Calif.
35	Crossen, Keion	DB	5-10	185	4/17/1996	R	Western Carolina	Garysburg, N.C.
43	Ebner, Nate	DB	6-0	215	12/14/1988	7	Ohio State	Dublin, Ohio
24	Gilmore, Stephon	CB	6-1	202	9/19/1990	7	South Carolina	Rock Hill, S.C.
21	Harmon, Duron	DB	6-1	205	1/24/1991	6	Rutgers	Magnolia, Del.
27	Jackson, J.C.	DB	6-1	198	11/17/1995	R	Maryland	Immokalee, Fla.
31	Jones, Jonathan	DB	5-10	190	9/20/1993	3	Auburn	Carrollton, Ga.
32 30	McCourty, Devin	DB CB	5-10 5-11	195	8/13/1987	9 10	Rutgers	Montvale, N.J.
30 25	McCourty, Jason Rowe, Eric	CB DB	5-11 6-1	195 205	8/13/1987 10/3/1992	10 4	Rutgers Utah	Montvale, N.J. Klein, Texas
2.5	NOWC, LIIC	טט	0.1	203	OFFENSE (2		Juli	INCHI, TCAUS
#	NAME	POS	HT	WT	BORN	YR	COLLEGE	H.S. HOMETOWN
	ISIVE LINE (8)							
60	Andrews, David	С	6-3	300	7/10/1992	4	Georgia	Johns Creek, Ga.
77	Brown, Trent	OL	6-8	380	4/13/1993	4	Florida	Albany, Ga.
61	Cannon, Marcus	OL	6-6	335	5/6/1988	8	Texas Christian	Odessa, Texas
75 69	Karras, Ted	OL OL	6-4 6-1	305	3/15/1993	3 4	Illinois Georgia Tech	Indianapolis, Ind.
63	Mason, Shaq Schwenke, Brian	OL OL	6-1 6-3	310 310	8/28/1993 3/22/1991	4 6	Georgia Tech California	Columbia, Tenn. Oceanside, Calif.
62	Thuney, Joe	OL	6-5	308	11/18/1992	3	North Carolina State	Centerville, Ohio
68	Waddle, LaAdrian	OL	6-6	315	7/21/1991	6	Texas Tech	Columbus, Texas
	TERBACK (2)							•
12	Brady, Tom	QB	6-4	225	8/3/1977	19	Michigan	San Mateo, Calif.
2	Hoyer, Brian	QB	6-2	216	10/13/1985	10	Michigan State	North Olmsted, Ohio
	RECEIVER (5)	1445	F 40	100	1/5/1000	,	Minus /FL N	D. Landard C. C.
13	Dorsett, Phillip	WR	5-10 5-10	192	1/5/1993	4	Miami (Fla.)	Ft. Lauderdale, Fla.
11 15	Edelman, Julian Hogan, Chris	WR WR	5-10 6-1	198 210	5/22/1986 10/24/1987	10 6	Kent State Monmouth	Redwood City, Calif. Wykoff, N.J.
84	Patterson, Cordarrelle	WR	6-2	210	3/17/1991	6	Tennessee	Rock Hill, S.C.
18	Slater, Matthew	WR	6-0	205	9/9/1985	11	UCLA	Anaheim, Calif.
	ING BACK (4)							,
34	Burkhead, Rex	RB	5-10	215	7/2/1990	6	Nebraska	Plano, Texas
46	Develin, James	FB	6-3	255	7/23/1988	6	Brown	Gilbertsville, Pa.
26	Michel, Sony	RB	5-11	215	2/17/1995	R	Georgia	Plantation, Fla,
28 TIGHT	White, James END (3)	RB	5-10	205	2/3/1992	5	Wisconsin	Ft. Lauderdale, Fla.
83	Allen, Dwayne	TE	6-3	265	2/24/1990	7	Clemson	Fayetteville, N.C.
87	Gronkowski, Rob	TE	6-6	268	5/14/1989	9	Arizona	Pittsburgh, Pa.
47	Hollister, Jacob	TE	6-4	245	11/18/1993	2	Wyoming	Bend, Ore.
					SPECIALISTS			
#	NAME	POS	HT	WT	BORN	YR	COLLEGE	H.S. HOMETOWN
	ALISTS (3)	<u></u>						
6	Allen, Ryan	P	6-2	220	2/28/1990	6	Louisiana Tech	Salem, Ore.
49	Cardona, Joe	LS	6-3	245	4/16/1992	4	Navy	El Cajon, Calif.
3	Gostkowski, Stephen	K	6-1	215 RES	1/28/1984 SERVE/INJURE	13 DITST	Memphis (7)	Madison, Miss.
#	NAME	POS	нт	WT	BORN	YR	COLLEGE	H.S. HOMETOWN
	RVE/INJURED LIST (7)							
14	Berrios, Braxton	WR	5-9	190	10/6/1995	R	Miami (Fla.)	Raleigh, N.C.
29	Dawson Jr., Duke	DB	5-10	198	10/13/1995	R	Florida	Cross City, Fla.
33	Hill, Jeremy	RB	6-1	230	10/20/1992	5	Louisiana State	Baton Rouge, La.
85	Izzo, Ryan	TE	6-5	255	12/21/1995	R	Florida State	Sparta, N.J.
67	John, Ulrick	OL	6-6	312	5/20/1992	5	Georgia State	Hinesville, Ga.
44 76	Sam, Christian	LB	6-2 6-2	240	6/7/1996	R	Arizona State	Allen, Texas
76	Wynn, Isaiah	OL	6-2	310 RESERV	12/9/1995 E/NON-FOOTBA	R ALL TIND	Georgia	St. Petersburg, Fla.
#	NAME	POS	нт	WT	BORN	YR	COLLEGE	H.S. HOMETOWN
	OOTBALL INJURY (2)							
16	Andrews, Darren	WR	5-10	200	8/5/1995	R	UCLA	Phillips Ranch, Calif.
81	Hollister, Cody	WR	6-4	215	11/18/1993	1	Arkansas	Bend, Ore.



How The Patriots Were Built

UPDATED:	September 11, 2018			
<u>YEAR</u> 2000	DRAFTEES (24) Tom Brady (6b)	VETERAN FREE AGENTS (9)	WAIVERS (1) / TRADES (8)	ROOKIE AND FIRST-YEAR FREE AGENTS (9)
2006	Stephen Gostkowski (4b)			
2008	Matthew Slater (5)			
2009	Julian Edelman (7a)			
2010	Devin McCourty (1) Rob Gronkowski (2a)			
2011	Marcus Cannon (5a)			
2012	Dont'a Hightower (1b) Nate Ebner (6)			James Develin (fa) (CIN)
2013	Duron Harmon (3b)			Ryan Allen (fa)
2014	James White (4b)	Patrick Chung (2) (NE)		
2015	Malcom Brown (1) Geneo Grissom (3) Trey Flowers (4a) Shaq Mason (4c) Joe Cardona (5)		LaAdrian Waddle (fa) CW (DET)	David Andrews (fa) Brandon King (fa)
2016	Joe Thuney (3a) Elandon Roberts (6b) Ted Karras (6c)	Chris Hogan (fa) (SF)	Eric Rowe (2) (tr-PHI) Kyle Van Noy (2) (tr-DET)	Jonathan Jones (fa)
2017	Derek Rivers (3a) Deatrich Wise Jr. (4)	Rex Burkhead (6) (CIN) Stephon Gilmore (1) (BUF) Nicholas Grigsby (fa) (LAR) Lawrence Guy (7) (GB) Brian Hoyer (fa) (NE)	Dwayne Allen (3) (tr-IND) Phillip Dorsett (1) (tr-IND)	Adam Butler (fa) Keionta Davis (fa) Jacob Hollister (fa)
2018	Sony Michel (1b) Ja'Whaun Bentley (5) Keion Crossen (7b)	Adrian Clayborn (1) (TB) Brain Schwenke (4) (TEN)	Trent Brown (7) (tr-SF) Jason McCourty (6) (tr-CLE) Cordarrelle Patterson (1) (tr-OAK) Danny Shelton (1) (tr-CLE)	J.C. Jackson (fa)
(#) – indica	m in parenthesis is the play ates round drafted ates non-drafted free agents		RESERVE/INJURED LIST Braxton Berrios (6b) Duke Dawson Jr. (2) Jeremy Hill (2) (CIN) Ryan Izzo (7c) Ulrick John (7) (IND) Christian Sam (6a) Isaiah Wynn (1a)	RESERVE/NON-FOOTBALL INJURY Darren Andrews (fa) Cody Hollister (fa)



UNOFFICIAL DEPTH CHART

Unofficial depth chart compiled by Patriots media relations

	<u>'</u>	omphica by r united media	OFFENSE
WR:	15 Chris Hogan	84 Cordarrelle Patterson	18 Matthew Slater
LT:	77 Trent Brown	68 LaAdrian Waddle	
LG:	62 Joe Thuney	63 Brian Schwenke	
C:	60 David Andrews	75 Ted Karras	63 Brian Schwenke
RG:	69 Shaq Mason	75 Ted Karras	
RT:	61 Marcus Cannon	68 LaAdrian Waddle	
TE:	87 Rob Gronkowski	83 Dawyne Allen	47 Jacob Hollister
WR:	13 Phillip Dorsett	84 Cordarrelle Patterson	11 Julian Edelman
QB:	12 Tom Brady	2 Brian Hoyer	
RB:	34 Rex Burkhead	46 James Develin (FB)	
RB:	28 James White	26 Sony Michel	
			DEFENSE
LE:	98 Trey Flowers	91 Deatrich Wise Jr.	58 Keionta Davis
DT:	93 Lawrence Guy	71 Danny Shelton	
DT:	90 Malcom Brown	70 Adam Butler	
RE:	94 Adrian Clayborn	95 Derek Rivers	96 Geneo Grissom
LB:	54 Dont'a Hightower	50 Nicholas Grigsby	36 Brandon King
LB:	52 Elandon Roberts	51 Ja'Whaun Bentley	
LB:	53 Kyle Van Noy	51 Ja'Whaun Bentley	
RCB:	: 24 Stephon Gilmore	30 Jason McCourty	27 J.C. Jackson
LCB:	: 25 Eric Rowe	31 Jonathan Jones	35 Keion Crossen
S:	23 Patrick Chung	21 Duron Harmon	
S:	32 Devin McCourty	43 Nate Ebner	
		SPE	CIAL TEAMS

K: 3 Stephen Gostkowski

P: 6 Ryan Allen

H: 6 Ryan Allen

PR: 23 Patrick Chung

KR: 84 Cordarrelle Patterson 18 Matthew Slater

LS: 49 Joe Cardona

	PRO	NUNCIATION GUIDE	
Ja'Whaun Bentley	ja-WAHN	Dont'a Hightower	don-TAY
Joe Cardona	car-DOAN-a	Ted Karras	CARE-us
Keionta Davis	KEY-on-tay	Sony Michel	SO-nee mih-SHELL
Phillip Dorsett	door-SET	Cordarrelle Patterson	cor-DARE-uhl
Stephon Gilmore	steph-AHN	Elandon Roberts	EE-lan-don
Stephen Gostkowski	gost-COW-ski	Joe Thuney	TOO-nee
Geneo Grissom	GEE-no	Deatrich Wise Jr.	DEE-tritch



2018 TRANSACTIONS

UPDATED: SEPTEMBER 11, 2018

FEBRUARY 20	18	
2/6/2018	Ferentz, James	Signed to a future contract
2/6/2018	Hollister, Cody	Signed to a future contract
2/6/2018 2/6/2018	Jones, David King, Jason	Signed to a future contract Signed to a future contract
2/6/2018	Lewis, Ryan	Signed to a future contract
2/6/2018 2/6/2018	McCarron, Riley Travis, Demarius	Signed to a future contract Signed to a future contract
2/6/2018	Tye, Will	Signed to a future contract
2/6/2018	Wiltz, Jomal	Signed to a future contract
MARCH 2018		
3/7/2018	Bennett, Martellus	Released
3/7/2018	Reedy, Bernard	Released
3/15/2018 3/15/2018	Shelton, Danny McCourty, Jason	Acquired Via Trade (Cleveland) Acquired Via Trade (Cleveland)
3/15/2018	Burkhead, Rex	Re-signed
3/17/2018	Clayborn, Adrian	Signed
3/17/2018 3/17/2018	Hill, Jeremy Tobin, Matt	Signed Signed
3/19/2018	McClellin Shea	Released
3/19/2018		Acquired Via Trade (Oakland)
3/21/2018	Slater, Matthew	Re-signed
3/23/2018 3/26/2018	Flowers, Marquis Waddle, LaAdrian	Re-signed Re-signed
	Tradaic, Lariana.	.te digea
APRIL 2018	Cooks Prandin	Traded to Los Angeles Rams
4/4/2018 4/4/2018	Cooks, Brandin Bowanko, Luke	Traded to Los Angeles Rams Signed
4/4/2018	Niklas, Troy	Signed
4/6/2018	Matthews, Jordan	Signed
4/24/2018 4/26/2018	John, Ulrick Wynn, Isaiah	Signed Drafted
4/26/2018	Michel, Sony	Drafted
4/27/2018	Brown, Trent	Acquired Via Trade (San Francisco)
4/27/2018	Dawson Jr., Duke	Drafted
4/28/2018 4/28/2018	Bentley, Ja'Whaun Sam, Christian	Drafted Drafted
4/28/2018	Berrios, Braxton	Drafted
4/28/2018	Etling, Danny	Drafted
4/28/2018	Crossen, Keion	Drafted Drafted
4/28/2018	Izzo, Ryan	Dialted
MAY 2018		
5/10/2018	King, Jason	Released
5/10/2018 5/11/2018	Andrews, Darren	Signed
5/10/2018		
5/10/2018 5/11/2018 5/11/2018 5/11/2018 5/11/2018	Andrews, Darren Atkins, John Harris, Trent Herron, Frank	Signed Signed Signed Signed
5/10/2018 5/11/2018 5/11/2018 5/11/2018 5/11/2018 5/11/2018	Andrews, Darren Atkins, John Harris, Trent Herron, Frank Jackson, J.C.	Signed Signed Signed Signed Signed
5/10/2018 5/11/2018 5/11/2018 5/11/2018 5/11/2018	Andrews, Darren Atkins, John Harris, Trent Herron, Frank	Signed Signed Signed Signed
5/10/2018 5/11/2018 5/11/2018 5/11/2018 5/11/2018 5/11/2018 5/11/2018 5/11/2018 5/11/2018	Andrews, Darren Atkins, John Harris, Trent Herron, Frank Jackson, J.C. Lacy, Chris Moore, A.J. Webb, Ralph	Signed
5/10/2018 5/11/2018 5/11/2018 5/11/2018 5/11/2018 5/11/2018 5/11/2018 5/11/2018 5/11/2018 5/11/2018	Andrews, Darren Atkins, John Harris, Trent Herron, Frank Jackson, J.C. Lacy, Chris Moore, A.J. Webb, Ralph Wimann, Shane	Signed
5/10/2018 5/11/2018 5/11/2018 5/11/2018 5/11/2018 5/11/2018 5/11/2018 5/11/2018 5/11/2018 5/11/2018 5/11/2018	Andrews, Darren Atkins, John Harris, Trent Herron, Frank Jackson, J.C. Lacy, Chris Moore, A.J. Webb, Ralph Wimann, Shane Bentley, Ja'Whaun	Signed
5/10/2018 5/11/2018 5/11/2018 5/11/2018 5/11/2018 5/11/2018 5/11/2018 5/11/2018 5/11/2018 5/11/2018 5/11/2018 5/11/2018 5/11/2018	Andrews, Darren Atkins, John Harris, Trent Herron, Frank Jackson, J.C. Lacy, Chris Moore, A.J. Webb, Ralph Wimann, Shane Bentley, Ja'Whaun Berrios, Braxton Crossen, Keion	Signed Signed/Draft Choice Signed/Draft Choice
5/10/2018 5/11/2018 5/11/2018 5/11/2018 5/11/2018 5/11/2018 5/11/2018 5/11/2018 5/11/2018 5/11/2018 5/11/2018 5/11/2018 5/11/2018 5/11/2018 5/11/2018	Andrews, Darren Atkins, John Harris, Trent Herron, Frank Jackson, J.C. Lacy, Chris Moore, A.J. Webb, Ralph Wimann, Shane Bentley, Ja'Whaun Berrios, Braxton Crossen, Keion Etling, Danny	Signed Signed/Draft Choice Signed/Draft Choice Signed/Draft Choice
5/10/2018 5/11/2018 5/11/2018 5/11/2018 5/11/2018 5/11/2018 5/11/2018 5/11/2018 5/11/2018 5/11/2018 5/11/2018 5/11/2018 5/11/2018 5/11/2018 5/11/2018 5/11/2018	Andrews, Darren Atkins, John Harris, Trent Herron, Frank Jackson, J.C. Lacy, Chris Moore, A.J. Webb, Ralph Wimann, Shane Bentley, Ja'Whaun Berrios, Braxton Crossen, Keion	Signed Signed/Draft Choice Signed/Draft Choice
5/10/2018 5/11/2018 5/11/2018 5/11/2018 5/11/2018 5/11/2018 5/11/2018 5/11/2018 5/11/2018 5/11/2018 5/11/2018 5/11/2018 5/11/2018 5/11/2018 5/11/2018	Andrews, Darren Atkins, John Harris, Trent Herron, Frank Jackson, J.C. Lacy, Chris Moore, A.J. Webb, Ralph Wimann, Shane Bentley, Ja'Whaun Berrios, Braxton Crossen, Keion Etling, Danny Izzo, Ryan Sam, Christian Garcia, Tony	Signed Signed/Draft Choice Signed/Draft Choice Signed/Draft Choice Signed/Draft Choice Signed/Draft Choice
5/10/2018 5/11/2018	Andrews, Darren Atkins, John Harris, Trent Herron, Frank Jackson, J.C. Lacy, Chris Moore, A.J. Webb, Ralph Wimann, Shane Bentley, Ja'Whaun Berrios, Braxton Crossen, Keion Etling, Danny Izzo, Ryan Sam, Christian Garcia, Tony Bojorquez, Corey	Signed Signed/Draft Choice Released Signed
5/10/2018 5/11/2018	Andrews, Darren Atkins, John Harris, Trent Herron, Frank Jackson, J.C. Lacy, Chris Moore, A.J. Webb, Ralph Wimann, Shane Bentley, Ja'Whaun Berrios, Braxton Crossen, Keion Etling, Danny Izzo, Ryan Sam, Christian Garcia, Tony Bojorquez, Corey Andrews, Darren	Signed Signed/Draft Choice Released Signed Released Released
5/10/2018 5/11/2018	Andrews, Darren Atkins, John Harris, Trent Herron, Frank Jackson, J.C. Lacy, Chris Moore, A.J. Webb, Ralph Wimann, Shane Bentley, Ja'Whaun Berrios, Braxton Crossen, Keion Etling, Danny Izzo, Ryan Sam, Christian Garcia, Tony Bojorquez, Corey	Signed Signed/Draft Choice Released Signed
5/10/2018 5/11/2018 5/14/2018 5/14/2018 5/15/2018 5/15/2018 5/18/2018	Andrews, Darren Atkins, John Harris, Trent Herron, Frank Jackson, J.C. Lacy, Chris Moore, A.J. Webb, Ralph Wimann, Shane Bentley, Ja'Whaun Berrios, Braxton Crossen, Keion Etling, Danny Izzo, Ryan Sam, Christian Garcia, Tony Bojorquez, Corey Andrews, Darren Andrews, Darren Andrews, Darren Dawson Jr., Duke King, Jason	Signed Signed/Draft Choice Released Signed Released Placed on Reserve/Non-Football Injury Signed/Draft Choice Signed Signe
5/10/2018 5/11/2018 5/14/2018 5/14/2018 5/14/2018 5/14/2018 5/15/2018	Andrews, Darren Atkins, John Harris, Trent Herron, Frank Jackson, J.C. Lacy, Chris Moore, A.J. Webb, Ralph Wimann, Shane Bentley, Ja'Whaun Berrios, Braxton Crossen, Keion Etling, Danny Izzo, Ryan Sam, Christian Garcia, Tony Bojorquez, Corey Andrews, Darren Andrews, Darren Dawson Jr., Duke	Signed Signed/Draft Choice Released Signed Released Placed on Reserve/Non-Football Injury Signed/Draft Choice
5/10/2018 5/11/2018 5/11/2018 5/11/2018 5/11/2018 5/11/2018 5/11/2018 5/11/2018 5/11/2018 5/11/2018 5/11/2018 5/11/2018 5/11/2018 5/11/2018 5/11/2018 5/11/2018 5/11/2018 5/11/2018 5/11/2018 5/11/2018 5/14/2018 5/14/2018 5/14/2018 5/14/2018 5/14/2018 5/14/2018 5/14/2018 5/14/2018 5/18/2018 5/18/2018	Andrews, Darren Atkins, John Harris, Trent Herron, Frank Jackson, J.C. Lacy, Chris Moore, A.J. Webb, Ralph Wimann, Shane Bentley, Ja'Whaun Berrios, Braxton Crossen, Keion Etling, Danny Izzo, Ryan Sam, Christian Garcia, Tony Bojorquez, Corey Andrews, Darren Andrews, Darren Dawson Jr., Duke King, Jason Lacy, Chris	Signed Signed/Draft Choice Released Signed Released Placed on Reserve/Non-Football Injury Signed/Draft Choice Signed Released
5/10/2018 5/11/2018 5/11/2018 5/11/2018 5/11/2018 5/11/2018 5/11/2018 5/11/2018 5/11/2018 5/11/2018 5/11/2018 5/11/2018 5/11/2018 5/11/2018 5/11/2018 5/11/2018 5/11/2018 5/11/2018 5/11/2018 5/11/2018 5/14/2018 5/14/2018 5/14/2018 5/14/2018 5/14/2018 5/14/2018 5/14/2018 5/14/2018 5/16/2018 5/18/2018	Andrews, Darren Atkins, John Harris, Trent Herron, Frank Jackson, J.C. Lacy, Chris Moore, A.J. Webb, Ralph Wimann, Shane Bentley, Ja'Whaun Berrios, Braxton Crossen, Keion Etling, Danny Izzo, Ryan Sam, Christian Garcia, Tony Bojorquez, Corey Andrews, Darren Andrews, Darren Andrews, Darren Dawson Jr., Duke King, Jason	Signed Signed/Draft Choice Released Signed Released Placed on Reserve/Non-Football Injury Signed/Draft Choice Signed Signe
5/10/2018 5/11/2018 5/11/2018 5/11/2018 5/11/2018 5/11/2018 5/11/2018 5/11/2018 5/11/2018 5/11/2018 5/11/2018 5/11/2018 5/11/2018 5/11/2018 5/11/2018 5/11/2018 5/11/2018 5/11/2018 5/11/2018 5/11/2018 5/14/2018 5/14/2018 5/14/2018 5/14/2018 5/14/2018 5/14/2018 5/14/2018 5/14/2018 5/18/2018 5/18/2018	Andrews, Darren Atkins, John Harris, Trent Herron, Frank Jackson, J.C. Lacy, Chris Moore, A.J. Webb, Ralph Wimann, Shane Bentley, Ja'Whaun Berrios, Braxton Crossen, Keion Etling, Danny Izzo, Ryan Sam, Christian Garcia, Tony Bojorquez, Corey Andrews, Darren Andrews, Darren Dawson Jr., Duke King, Jason Lacy, Chris	Signed Signed/Draft Choice Released Signed Released Placed on Reserve/Non-Football Injury Signed/Draft Choice Signed Released
5/10/2018 5/11/2018 5/14/2018 5/14/2018 5/14/2018 5/14/2018 5/14/2018 5/14/2018 5/14/2018 5/18/2018 5/18/2018 5/18/2018 5/18/2018 JUNE, 2018 6/22/2018 JULY 2018 7/23/2018	Andrews, Darren Atkins, John Harris, Trent Herron, Frank Jackson, J.C. Lacy, Chris Moore, A.J. Webb, Ralph Wimann, Shane Bentley, Ja'Whaun Berrios, Braxton Crossen, Keion Etling, Danny Izzo, Ryan Sam, Christian Garcia, Tony Bojorquez, Corey Andrews, Darren Andrews, Darren Dawson Jr., Duke King, Jason Lacy, Chris Wynn, Isaiah Michel, Sony	Signed Signed/Draft Choice Signed (Draft Choice Released Signed Released Placed on Reserve/Non-Football Injury Signed/Draft Choice Signed Released Signed Signed Released Signed Signed/Draft Choice Signed/Draft Choice
5/10/2018 5/11/2018 5/14/2018 5/14/2018 5/16/2018 5/16/2018 5/18/2018 5/18/2018 JUNE, 2018 7/23/2018 7/23/2018	Andrews, Darren Atkins, John Harris, Trent Herron, Frank Jackson, J.C. Lacy, Chris Moore, A.J. Webb, Ralph Wimann, Shane Bentley, Ja'Whaun Berrios, Braxton Crossen, Keion Etling, Danny Izzo, Ryan Sam, Christian Garcia, Tony Bojorquez, Corey Andrews, Darren Andrews, Darren Andrews, Darren Dawson Jr., Duke King, Jason Lacy, Chris Wynn, Isaiah Michel, Sony Jelks, Andrew	Signed Signed/Draft Choice Released Placed on Reserve/Non-Football Injury Signed/Draft Choice Signed Released Signed Signed/Draft Choice Signed/Draft Choice
5/10/2018 5/11/2018 5/14/2018 5/14/2018 5/14/2018 5/14/2018 5/14/2018 5/14/2018 5/14/2018 5/14/2018 5/18/2018 5/18/2018 5/18/2018 JUNE, 2018 6/22/2018 JULY 2018 7/23/2018	Andrews, Darren Atkins, John Harris, Trent Herron, Frank Jackson, J.C. Lacy, Chris Moore, A.J. Webb, Ralph Wimann, Shane Bentley, Ja'Whaun Berrios, Braxton Crossen, Keion Etling, Danny Izzo, Ryan Sam, Christian Garcia, Tony Bojorquez, Corey Andrews, Darren Andrews, Darren Dawson Jr., Duke King, Jason Lacy, Chris Wynn, Isaiah Michel, Sony	Signed Signed/Draft Choice Signed (Draft Choice Released Signed Released Placed on Reserve/Non-Football Injury Signed/Draft Choice Signed Released Signed Signed Released Signed Signed/Draft Choice Signed/Draft Choice
5/10/2018 5/11/2018 5/14/2018 5/14/2018 5/18/2018 5/18/2018 5/18/2018 5/18/2018 5/18/2018 5/18/2018 5/18/2018 5/18/2018 5/18/2018 5/18/2018 5/18/2018 5/18/2018 7/23/2018 7/23/2018 7/23/2018 7/23/2018 7/23/2018 7/23/2018 7/23/2018	Andrews, Darren Atkins, John Harris, Trent Herron, Frank Jackson, J.C. Lacy, Chris Moore, A.J. Webb, Ralph Wimann, Shane Bentley, Ja'Whaun Berrios, Braxton Crossen, Keion Etling, Danny Izzo, Ryan Sam, Christian Garcia, Tony Bojorquez, Corey Andrews, Darren Andrews, Darren Dawson Jr., Duke King, Jason Lacy, Chris Wynn, Isaiah Michel, Sony Jelks, Andrew Lucien, Devin Jones, David Pleasant, Eddie	Signed Signed/Draft Choice Released Signed Released Signed Released Signed/Draft Choice Signed/Draft Choice Signed/Draft Choice Signed/Draft Choice Signed Released Signed Signed/Draft Choice Signed/Draft Choice Signed/Draft Choice
5/10/2018 5/11/2018 5/14/2018 5/14/2018 5/16/2018 5/18/2018 5/18/2018 5/18/2018 5/18/2018 5/18/2018 5/18/2018 7/23/2018 7/23/2018 7/23/2018 7/23/2018 7/23/2018 7/23/2018 7/23/2018 7/23/2018 7/23/2018 7/23/2018	Andrews, Darren Atkins, John Harris, Trent Herron, Frank Jackson, J.C. Lacy, Chris Moore, A.J. Webb, Ralph Wimann, Shane Bentley, Ja'Whaun Berrios, Braxton Crossen, Keion Etling, Danny Izzo, Ryan Sam, Christian Garcia, Tony Bojorquez, Corey Andrews, Darren Jowson Jr., Duke King, Jason Lacy, Chris Wynn, Isaiah Michel, Sony Jelks, Andrew Lucien, Devin Jones, David Pleasant, Eddie Theaker, Nate	Signed Signed/Draft Choice Released Placed on Reserve/Non-Football Injury Signed/Draft Choice Signed Released Signed Signed/Draft Choice Signed/Draft Choice Signed/Draft Choice Signed/Draft Choice Signed/Draft Choice Signed/Signed Signed Signed Signed Signed Signed
5/10/2018 5/11/2018 5/14/2018 5/14/2018 5/16/2018 5/16/2018 5/18/2018 JUNE, 2018 7/23/2018 7/23/2018 7/23/2018 7/23/2018 7/23/2018 7/24/2018 7/24/2018	Andrews, Darren Atkins, John Harris, Trent Herron, Frank Jackson, J.C. Lacy, Chris Moore, A.J. Webb, Ralph Wimann, Shane Bentley, Ja'Whaun Berrios, Braxton Crossen, Keion Etling, Danny Izzo, Ryan Sam, Christian Garcia, Tony Bojorquez, Corey Andrews, Darren Dawson Jr., Duke King, Jason Lacy, Chris Wynn, Isaiah Michel, Sony Jelks, Andrew Lucien, Devin Jones, David Pleasant, Eddie Theaker, Nate Hollister, Cody	Signed Signed/Draft Choice Released Signed Released Placed on Reserve/Non-Football Injury Signed/Draft Choice Signed Released Signed/Draft Choice Signed/Draft Choice Signed/Draft Choice Signed/Draft Choice Signed/Draft Choice Reserve/Retired Signed Signed Signed Signed Signed Signed Released Released
5/10/2018 5/11/2018 5/14/2018 5/14/2018 5/14/2018 5/16/2018 5/18/2018 5/18/2018 5/18/2018 5/18/2018 5/18/2018 5/18/2018 7/23/2018 7/23/2018 7/23/2018 7/23/2018 7/23/2018 7/24/2018 7/24/2018 7/24/2018 7/24/2018 7/24/2018 7/24/2018 7/24/2018 7/24/2018 7/24/2018	Andrews, Darren Atkins, John Harris, Trent Herron, Frank Jackson, J.C. Lacy, Chris Moore, A.J. Webb, Ralph Wimann, Shane Bentley, Ja'Whaun Berrios, Braxton Crossen, Keion Etling, Danny Izzo, Ryan Sam, Christian Garcia, Tony Bojorquez, Corey Andrews, Darren Andrews, Darren Dawson Jr., Duke King, Jason Lacy, Chris Wynn, Isaiah Michel, Sony Jelks, Andrew Lucien, Devin Jones, David Pleasant, Eddie Theaker, Nate Hollister, Cody Turner, Paul	Signed Signed/Draft Choice Signed/Draft Choice Signed/Draft Choice Signed/Draft Choice Signed/Draft Choice Signed/Draft Choice Released Placed on Reserve/Non-Football Injury Signed/Draft Choice Signed/Draft Choice Signed/Draft Choice Signed Released Signed Released Signed/Draft Choice Signed/Draft Choice Signed/Draft Choice Signed/Draft Choice Reserve/Retired Signed Released Signed Released Signed Released Placed on Reserve/Non-Footaball Injury Signed Released Placed on Reserve/Non-Footaball Injury Signed
5/10/2018 5/11/2018 5/14/2018 5/14/2018 5/16/2018 5/16/2018 5/16/2018 5/18/2018 5/18/2018 7/23/2018 7/23/2018 7/23/2018 7/23/2018 7/23/2018 7/24/2018 7/24/2018 7/24/2018 7/24/2018 7/24/2018 7/24/2018 7/24/2018 7/24/2018 7/24/2018 7/24/2018 7/24/2018 7/24/2018	Andrews, Darren Atkins, John Harris, Trent Herron, Frank Jackson, J.C. Lacy, Chris Moore, A.J. Webb, Ralph Wimann, Shane Bentley, Ja'Whaun Berrios, Braxton Crossen, Keion Etling, Danny Izzo, Ryan Sam, Christian Garcia, Tony Bojorquez, Corey Andrews, Darren Andrews, Darren Andrews, Darren Andrews, Chris Wynn, Isaiah Michel, Sony Jelks, Andrew Lucien, Devin Jones, David Pleasant, Eddie Theaker, Nate Hollister, Cody Hollister, Cody Hollister, Cody Hollister, Cody Hollister, Paul Niklas, Troy	Signed Signed/Draft Choice Released Placed on Reserve/Non-Football Injury Signed/Draft Choice Signed Released Signed Released Signed/Draft Choice Signed/Draft Choice Signed/Draft Choice Signed/Draft Choice Signed/Draft Choice Reserve/Retired Signed Released Signed Released Signed Released Signed Released Released Signed Released
5/10/2018 5/11/2018 5/14/2018 5/14/2018 5/14/2018 5/16/2018 5/18/2018 5/18/2018 5/18/2018 5/18/2018 5/18/2018 5/18/2018 7/23/2018 7/23/2018 7/23/2018 7/23/2018 7/23/2018 7/24/2018 7/24/2018 7/24/2018 7/24/2018 7/24/2018 7/24/2018 7/24/2018 7/24/2018 7/24/2018	Andrews, Darren Atkins, John Harris, Trent Herron, Frank Jackson, J.C. Lacy, Chris Moore, A.J. Webb, Ralph Wimann, Shane Bentley, Ja'Whaun Berrios, Braxton Crossen, Keion Etling, Danny Izzo, Ryan Sam, Christian Garcia, Tony Bojorquez, Corey Andrews, Darren Andrews, Darren Dawson Jr., Duke King, Jason Lacy, Chris Wynn, Isaiah Michel, Sony Jelks, Andrew Lucien, Devin Jones, David Pleasant, Eddie Theaker, Nate Hollister, Cody Turner, Paul	Signed Signed/Draft Choice Signed/Draft Choice Signed/Draft Choice Signed/Draft Choice Signed/Draft Choice Signed/Draft Choice Released Placed on Reserve/Non-Football Injury Signed/Draft Choice Signed/Draft Choice Signed/Draft Choice Signed Released Signed Released Signed/Draft Choice Signed/Draft Choice Signed/Draft Choice Signed/Draft Choice Reserve/Retired Signed Released Signed Released Signed Released Placed on Reserve/Non-Footaball Injury Signed Released Placed on Reserve/Non-Footaball Injury Signed

8/1/2018	Poggi, Henry Matthews, Jordan	Signed Released
8/1/2018 8/2/2018	Theaker, Nate	Released
8/3/2018	Decker, Eric	Signed
8/6/2018 8/22/2018	Mitchell, Malcolm Britt, Kenny	Released Released
8/27/2018	Decker, Eric	Released
8/27/2018	Pleasant, Eddie	Released
8/27/2018	Farrow, Kenneth Maye, K.J.	Signed Signed
8/27/2018 8/27/2018	Muhammad, Khalfani	Signed
3/31/2018	Richards, Jordan	Traded to Atlanta
8/31/2018	Herron, Frank	Released
8/31/2018 8/31/2018	Lewis, Ryan Lucien, Devin	Released Released
8/31/2018	Muhammad, Khalfani	Released
3/31/2018	Turner, Paul	Released
PTEMBER		Discord on December (Technology
9/1/2018 9/1/2018	Berrios, Braxton John, Ulrick	Placed on Reserve/Injured Placed on Reserve/Injured
9/1/2018	Sam, Christian	Placed on Reserve/Injured
9/1/2018	Wynn, Isaiah	Placed on Reserve/Injured
9/1/2018	Atkins, John	Released
9/1/2018 9/1/2018	Bojorquez, Corey Bolden, Brandon	Released Released
9/1/2018	Bowanko, Luke	Released
9/1/2018	Croston, Cole	Released
9/1/2018	Etling, Danny	Released
9/1/2018 9/1/2018	Farrow, Kenneth Ferentz, James	Released Released
9/1/2018	Flowers, Marquis	Released
9/1/2018	Gillislee, Mike	Released
9/1/2018	Harris, Trent	Released
9/1/2018 9/1/2018	Jones, Cyrus King, Jason	Released Released
9/1/2018	Langi, Harvey	Released
9/1/2018	Lee, Eric	Released
9/1/2018	Maye, K.J.	Released
9/1/2018 9/1/2018	McCarron, Riley Moore, A.J.	Released Released
9/1/2018	Poggi, Henry	Released
9/1/2018	Schwenke, Brian	Released
9/1/2018	Tobin, Matt	Released
9/1/2018 9/1/2018	Travis, Demarius Tye, Will	Released Released
9/1/2018	Valentine, Vincent	Released
9/1/2018	Webb, Ralph	Released
9/1/2018	Wiltz, Jomal	Released
9/2/2018 9/2/2018	Darboh, Amara Hansen, Chad	Claimed off Waivers (SEA) Claimed off Waivers (NYJ)
9/2/2018	Izzo, Ryan	Placed on Reserve/Injured
9/2/2018	Croston, Cole	Signed to the practice squad
9/2/2018	Etling, Danny	Signed to the practice squad
9/2/2018 9/2/2018	Ferentz, James Harris, Trent	Signed to the practice squad Signed to the practice squad
9/2/2018	McCarron, Riley	Signed to the practice squad
9/2/2018	Valentine, Vincent	Signed to the practice squad
9/2/2018	Webb, Ralph	Signed to the practice squad Signed to the practice squad
9/2/2018 9/4/2018	Wiltz, Jomal Schwenke, Brian	Signed to the practice squad
9/4/2018	Darboh, Amara	Released
9/4/2018	Billingsley, Jace	Signed to the practice squad
9/4/2018	Smith, Eric	Signed to the practice squad Signed from the practice squ
9/6/2018 9/6/2018	McCarron, Riley Dawson Jr., Duke	Placed on Reserve/Injured
9/6/2018	Anderson, Stephen	Signed to the practice squad
9/10/2018	Hill, Jereemy	Placed on Reserve/Injured
9/10/2018	Hansen, Chad	Released Released
9/10/2018	McCarron, Riley	



PATRIOTS Jaguars





The New England Patriots and Jacksonville Jaguars will meet in a rematch of the 2017 AFC Championship Game on Sunday when the Patriots travel to Jacksonville. Last season, the Patriots overcame a 20-10 fourth-quarter deficit before rallying for a 24-20 victory to advance to Super Bowl LII on Jan. 21, 2018 at Gillette Stadium.

The Patriots have won all seven of the regular-season games between the clubs, including all three regular-season matchups played in Jacksonville.

New England last played in Jacksonville on Dec. 23, 2013, when the Patriots prevailed, 23-16. The teams last played in the regular season on Sept. 27, 2015, when the Patriots came away with a 51-17 victory at Gillette Stadium.

The two teams have faced each other five times in the playoffs, including the 1996 AFC Championship Game at Foxboro Stadium and the 2017 AFC Championship Game at Gillette Stadium. The Patriots defeated the Jaguars, 20-6, in the 1996 AFC Championship Game, the first time New England hosted the AFC Conference Championship Game. The Patriots lead the Jaguars 4-1 overall in postseason games.

REGULAR SEASON - PATRIOTS 7, JAGUARS 0

Date	Result	Score	H/A	Stadium
09/22/96	W (OT)	28-25	H	Foxboro Stadium
12/07/97	W	26-20	Α	Alltel Stadium
12/14/03	W	27-13	Н	Gillette Stadium
12/24/06	W	24-21	Α	Alltel Stadium
12/27/09	W	35-7	Н	Gillette Stadium
12/23/12	W	23-16	Α	EverBank Field
09/27/15	W	51-17	Н	Gillette Stadium

POSTSEASON - PATRIOTS 4, JAGUARS 1

Date	Result	Score	H/A	Stadium		
01/12/97*	W	20-6	Н	Foxboro Stadium		
01/03/99	L	10-25	Α	Alltel Stadium		
01/07/06	W	28-3	Н	Gillette Stadium		
01/12/08	W	31-20	Н	Gillette Stadium		
01/21/18*	W	24-20	Н	Gillette Stadium		
*-AFC Championship Game						

SEDIES TRENING

SERIES I RE	
Overall Record (including 4-1 in playoffs)	11-1
Record in New England	8-0 (4-0 in playoffs)
Foxboro Stadium	
Gillette Stadium	6-0 (3-0 in playoffs)
Record in Jacksonville	3-1 (0-1 in playoffs)
Total Points	. Patriots 327, Jaguars 193
Patriots' Largest Margin of Victory	34 points (09/27/15)
Patriots' Largest Margin of Defeat	15 points (01/03/99)
Highest Combined Point Total	68 points (09/27/15)
Lowest Combined Point Total	26 (01/12/97)
Games Decided by Seven or Fewer Points	
Current Win Streak	Patriots,eight games
Bill Belichick vs. Jacksonville	8-2 (8-0 with New England)

ALE OF THE TAPE

2018 Regular Season	New England	Jacksonville
Record	1-0	1-0
Divisional Standings	1st	1st
Total Yards Gained	389	305
Total Offense (Rank)	389.0 (8)	305.5 (25)
Rush Offense	122.0 (12)	137.0 (10)
Pass Offense	267.0 (10)	168.0 (24)
Points Per Game	27 (9t)	20 (20t)
Touchdowns Scored	3	2
Third Down Conversion Pct.	28.6	30.8
Team Passer Rating	102.2	67.2
Total Yards Allowed	325	324
Total Defense (Rank)	325.0 (11)	324.0 (10)
Rush Defense	167.0 (29)	114.0 (16)
Pass Defense	158.0 (8)	210.0 (11)
Points Allowed/Game	20 (9t)	15 (6)
Touchdowns Allowed	2	1
Third Down Defense (Pct.)	18.2	30.8
Field Goals Made/Attempted	2/2	2/2
Possession Avg.	31:10	29:31
Sacks Allowed/Yards Lost	2/10	1/8
Sacks Made/Yards	3/18	2/14
Passing TD/Int. (Off.)	3/1	1/1
Passing TD/Int. (Def.)	1/1	0/1
Penalties Against/Yards	6/26	11/119
Punts/Avg.	6/46.8	7/37.7
Takeaway/Giveaway Ratio	-1 (20t)	+1 (7t)

PASSING PERFORMANCES

Tom Brady has faced the Jaguars five times in his career in the regular season. Brady has also played Jacksonville three times in the postseason.

TOM BRADY VS. JACKSONVILLE (5-0) **REGULAR SEASON**

Date	A	C	Yd	<u>%</u>	TD		Rating	W/L	<u>Score</u>
12/14/03	34	22	228	.647	2	0	103.6	W	27-13
12/24/06	39	28	249	.718	1	0	97.1	W	24-21
12/27/09	26	23	267	.885	4	0	149.0	W	35-7
12/23/12	23	16	267	.585	2	2	73.9	W	23-16
09/27/15	42	33	358	.786	2	0	118.1	W	51-17
TOTALS	182	130	1369	.714	11	2	108.5		5-0
TOM BRADY VS. JACKSONVILLE (3-0)									

POSTSEASON

Date	Α	С	Yd	%	TD	- 1	Rating	W/L	Score
01/07/06	27	15	201	.556	3	0	116.4	W	28-3
01/12/08	28	26	262	.929	3	0	141.4	W	31-20
01/21/18	38	26	290	.684	2	0	108.4	W	24-20
TOTALS	93	67	463	.720	8	0	124.5		3-0

UNBLEMISHED RECORD

Jacksonville is one of seven NFL teams that Tom Brady has an undefeated regular-season record against.

TEAM	RECORD
Atlanta Falcons	5-0
Jacksonville Jaguars	5-0
Chicago Bears	4-0
Dallas Cowboys	4-0
Detroit Lions	4-0
Minnesota Vikings	4-0
Tampa Bay Buccaneers	

PASSING PERCENTAGE RECORDS

Tom Brady's had his two best single-game completion percentages against the Jaguars. Brady set a franchise record against the Jaguars on Dec. 27, 2009, when he finished with a completion percentage of 88.5, completing 23-of-26 passes for 267 yards and four touchdowns. His 88.5 completion percentage in that game is tied for the 13th best completion percentage in NFL history (min. 20 attempts).

Brady set an NFL postseason single-game completion percentage record when he completed 26-of-28 passes for 262 yards and three touchdowns for a completion percentage of 92.9 in an AFC Divisional Playoff against the Jaguars on Jan. 20, 2008 at Gillette Stadium.







2017 AFC CHAMPIONSHIP GAME: PATRIOTS 24, JAGUARS 20

January 21, 2018 ★ Gillette Stadium

	1	2	3	4	Final
Jacksonville Jaguars	0	14	3	3	- 20
New England Patriots	3	7	0	14	- 24

Quarterback Tom Brady passed for 290 yards and two fourth-quarter touchdowns as the Patriots rallied from a 10-point deficit to claim their 10th AFC title.

The Patriots opened the game with a 10-play drive capped by K Stephen Gostkowski's 31-yard field goal. Following an exchange of punts, the Jaguars needed just seven plays to drive 76 yards, with QB Blake Bortles completing all five of his pass attempts, including 20-and 24-yard connections to RB Corey Grant to set up TE Marcedes Lewis' 4-yard touchdown catch for a 7-3 lead.

The Jaguars defense then forced a three-and-out, and Jacksonville drove 77 yards in 10 plays, with Bortles going 4-for-4and RB Leonard Fournette finishing the drive with a 4-yard touchdown for a 14-3 lead with 7:06 left in the half.

DL Adam Butler had a key sack of Bortles on a third down just before the two-minute warning to get the ball back in Brady's hands. The Patriots needed just 67 seconds to drive 85 yards, highlighted by consecutive defensive penalties by the Jaguars covering 47 yards, with RB James White's 1-yard touchdown run cutting the deficit to 14-10 at halftime.

The Jaguars opened the second half with K Josh Lambo's 54-yard field goal, and later took nearly five minutes off the clock with a 66-yard drive capped by Lambo's 43-yard field goal for a 20-10 lead in the fourth quarter.

The Patriots quickly drove into Jaguars territory, but LB Myles Jack forced RB Dion Lewis to fumble and recovered the ball at the Jaguars 33-yard line. However, defensive backs Devin McCourty and Eric Rowe stopped WR Allen Hurns a yard short of the first-down marker on a third-and-8 to give New England the ball with 12:03 left to play. Brady engineered an 85-yard drive that included a crucial third-18 conversion and a 9-yard touchdown connection to WR Danny Amendola, pulling the Patriots to within three with 8:44 to play.

After both teams exchanged punts, the Jaguars were pinned at their own 10-yard line with 5:53 to play. The Patriots forced a three-and-out, and Amendola fielded the punt at midfield and returned it 20 yards. Five plays later, Amendola caught his second touchdown in the final quarter from 4-yards out, to give New England a 24-20 lead with 2:48 remaining.

On the ensuing drive, Bortles completed a 29-yard pass to reach the Patriots 38-yard line, but DL Trey Flowers sacked Bortles two plays later and a Bortles fourth-and-15 pass was swatted away by CB Stephon Gilmore with 1:47 to play. Lewis' 18-yard run on a third-and-9 on the ensuing drive iced the game for the Patriots.

LAST REGULAR-SEASON MEETING: PATRIOTS 51, JAGUARS 17

September 27, 2015 ★ Gillette Stadium

	1	2	3	4	Final
Jacksonville Jaguars	0	3	7	7	- 17
New England Patriots	10	10	17	14	- 51

Quarterback Tom Brady and K Stephen Gostkowski achieved major career milestones in the New England Patriots 51-17 victory over the Jacksonville Jaguars at Gillette Stadium. It was also the most points ever given up in a game by Jacksonville. The Patriots improved to 3-0 record for the ninth time in team history and for the fifth time under Bill Belichick.

Brady threw for 358 yards and two touchdowns to become the fourth NFL player to reach 400 career touchdown passes. Brady reached 400 on a 1-yard touchdown pass to WR Danny Amendola in the second quarter. Gostkowski delivered six extra points to run his streak to 425 consecutive extra points made, surpassing Matt Stover [422] for the NFL record. Gostkowski reached his milestone with an extra point in the third quarter.

The Patriots scored on each of their first nine possessions and then downed the ball to run out the clock on their 10th possession. It was the first time in team history that the Patriots scored on every possession and then ended the game by running out the clock with kneel downs.

The Patriots offense produced 35 first downs and 471 yards, with TE Rob Gronkowski leading the team with 104 yards on four receptions and RB LeGarrette Blount scoring three 1-yard touchdown runs.

The Patriots built a 20-3 halftime lead and extended their lead to 37-10 with a 17-point third quarter before Blount scored the final two touchdowns for a 51-17 final.

Jacksonville was flagged seven times for 114 yards, including back-to-back pass interference penalties in the third quarter. The first cost the Jaguars 52 yards and the second negated an interception and 82-yard return, instead putting the Patriots on the Jacksonville 1-yard line. Blount punched it in on the next play to conclude a 1-play, 67-yard drive, 66 of which came off penalties.





CONNECTIONS

NEW ENGLAND TIES

- ★ Jaguars executive vice president of football operations Tom Coughlin spent three seasons (1991-93) as the head coach at Boston College. He also coached Boston College's quarterbacks from 1981-83, where he tutored Doug Flutie, who went on to win the Heisman Trophy in 1984 and play in the NFL, including two different stops with the Patriots.
- ★ Jaguars head coach Doug Marrone coached the offensive line at Northeastern University for one year in 1994.
- ★ Jaguars assistant special teams coordinator Mike Mallory was defensive coordinator and linebackers coached at Rhode Island from 1993-95.
- ★ Jaguars assistant offensive line coach Tony Sparano Jr. was an assistant defensive line coach for the Hartford Colonials (Conn.) of the United Football League in 2010.

NORTH FLORIDA TIES

★ Patriots OL Trent Brown, and DB J.C. Jackson all played collegiately at the University of Florida.

FORMER PATRIOTS

- ★ Jaguars defensive line coach Marion Hobby played defensive end for the Patriots from 1990-92. During his three year tenure at New England, Hobby played in 42 regular-season games.
- ★ Jaguars TE James O'Shaughnessy was traded to the Patriots from the Kansas City Chiefs in April 2017. He spent OTAs and training camp with the club before being waived during roster cut downs prior to the start of the 2017 regular season.

FORMER JAGUARS

★ None.

FORMER NFL TEAMMATES

- ★ Patriots head coach Bill Belichick and Jacksonville executive vice president of football operations Tom Coughlin coached together at the Giants from 1988-1990, advancing to the playoffs twice in three years and winning Super Bowl XXV to conclude the 1990 season. Belichick was the defensive coordinator and secondary coach while Coughlin coached the wide receivers.
- ★ Patriots running backs coach Ivan Fears coached the wide receivers at Syracuse when Jaguars head coach Doug Marrone played on the offensive line for the Orange.
- ★ Patriots QB Brian Hoyer played with Jaguars CB A.J. Bouye at Houston in 2015. Hoyer also played with Jaguars DL Calais Campbell at Arizona in Weeks 14-16 of 2012.
- ★ Marrone was the head coach of the Bills from 2013-14 when Patriots CB Stephon Gilmore and WR Chris Hogan played at Buffalo. Several members of the Jacksonville staff also coached for the Bills in recent years, including offensive coordinator Nathaniel Hackett, assistant defensive line coach Jason Rebrovich, assistant offensive line coach Tony Sparano, Jr., and running backs coach Tyrone Wheatley, when current Patriots WR Chris Hogan and Gilmore had stints at Buffalo. Hogan and Gilmore also played with Jaguars DT Marcell Dareus in Buffalo.
- ★ Additionally Gilmore played with Jaguars **DE Lerentee McCray** at Buffalo in 2016.
- ★ Jaguars offensive line coach Pat Flaherty coached Patriots OL Trent Brown in the same role at San Francisco in 2016.
- ★ Flaherty also coached tight ends and special teams at lowa in 1999 while Patriots consultant to the head coach Bret Bielema was the linebackers coach for the Hawkeyes.
- ★ Patriots QB Brian Hoyer played with Jaguars S Tashaun Gipson at Cleveland from 2013-14.
- ★ Jaguars WR Donte Moncrief played for Indianapolis with Patriots TE Dwayne Allen (2014-16) and WR Phillip Dorsett (2015-16).
- ★ Patriots OL Trent Brown played with Jaguars CB Kenneth Acker at San Francisco in 2015.
- ★ Patriots LB Nicholas Grigsby played with Jaguars S Cody Davis for the Rams in 2016.
- ★ Jaguars S Tashaun Gipson played for Cleveland with Patriots QB Brian Hoyer (2013-14) and DL Danny Shelton (2015).
- ★ Patriots director of pro personnel Dave Ziegler worked in Denver's scouting department when Jaguars DT Malik Jackson played there in 2012.
- ★ Jaguars QB Cody Kessler played for Cleveland with Patriots DB Jason Mc-Courty (2017) and DL Danny Shelton (2016-17).

CONNECTIONS

FORMER COLLEGE TEAMMATES

- ★ Patriots offensive coordinator/quarterbacks coach Josh McDaniels and director of player personnel Nick Caserio were college teammates with Jaguars general manager Dave Caldwell at John Carroll University.
- ★ Patriots LB Dont'a Hightower played with Jaguars DT Marcell Dareus on a stout Alabama defense from 2009-10. The pair won the 2009 National Title together and that defense only surrendered 11.7 points per game, good for second in the nation. Hightower also played with Jacksonville RB Corey Grant in 2010 before Grant transferred to Auburn. Finally, Hightower shared the field with Jaguars LS Carson Tinker from 2008-11.
- ★ While at Auburn, Jaguars RB Corey Grant played with DB Jonathan Jones (2012-14) and LB Brandon King (2013-14).
- ★ Patriots C David Andrews was teammates with Jaguars DT Abry Jones at Georgia from 2011-12.
- ★ Patriots CB Stephon Gilmore played with Jaguars OL A.J. Cann at South Carolina from 2010-11.
- ★ Patriots WR Phillip Dorsett was teammates with Jaguars OL Brandon Linder at Miami from 2011-13.
- ★ Patriots TE Dwayne Allen was teammates with Jaguars OL Tyler Shatley at Clemson from 2009-11. Jaguars defensive line coach Marion Hobby was also an assistant defensive coach when Allen played for the Tigers.
- ★ Patriots RB James White played for Wisconsin with Jaguars LB Leon Jacobs in 2013.
- ★ Patriots G Ted Karras attended Illinois, where he played with Jaguars DE Dawuane Smoot.
- ★ Jaguars RB Corey Grant played at Alabama for one year (2010) when Patriots special teams coach Joe Judge was a football analyst and special teams assistant with the Crimson Tide. Grant also played with Patriots DBs Jonathan Jones and Brandon King from 2012-14 when he transferred to Auburn to finish his collegiate career.
- ★ Patriots WR Matthew Slater played at UCLA when Jaguars assistant linebackers coach Mike Rutenberg was a defensive graduate assistant for the Bruins
- ★ Patriots DB Nate Ebner played with Jaguars DT Michael Bennett at Ohio State in 2011.
- ★ Jaguars DL Taven Bryan played for Florida with Patriots OL Trent Brown (2014), and DB J.C. Jackson (2014) Jaguars DE Dante Fowler Jr. also played with Brown (2013-14) and Jackson (2014).
- ★ Patriots RB Rex Burkhead shared the field with Jaguars TE Niles Paul at Nebraska from 2009-10.
- ★ Patriots OL LaAdrian Waddle played at Texas Tech with Jaguars S Cody Davis from 2009-12.
- ★ Patriots DL Adam Butler played for Vanderbilt with Jaguars CB Tre Herndon from 2014-16. Jaguars offensive assistant John Donovan was the offensive coordinator and running backs coach at Vanderbilt from 2011-13 with Butler and Herndon.
- ★ Patriots DL Danny Shelton played with Jaguars WR Jaydon Mickens on Washington from 2012-14 and TE Austin Seferian-Jenkins from 2011-13.
- ★ Patriots coaching assistant DeMarcus Covington worked as a defensive graduate assistant at Mississippi while Jaguars WR Donte Moncrief played there in 2013.
- ★ Patriots **DB Nate Ebner** played for Ohio State with Jaguars **OL Andrew**Norwell from 2010-11
- ★ Patriots OL Joe Thuney played with Jaguars OL Will Richardson Jr. at N.C. State from 2014-15.
- ★ Patriots coaching assistant Atif Austin was the running backs coach at Stetson when Jaguars LB Donald Payne played there in 2013.
- ★ Patriots tight ends coach Brendan Daly coached at Maryland as a graduate assistant while Jaguars assistant special teams coordinator Mike Mallory was a linebackers coach there in 2000.
- ★ Patriots DB J.C. Jackson played at Maryland while Jaguars wide receivers coach Keenan McCardell coached in the same capacity there in 2016.





PATRIOTS

What to Look for this week

TEAM

IF THE PATRIOTS WIN...

- ★ The team will earn a 2-0 start to the season for the 10th time since 2000. The Patriots last 2-0 start came in 2016. It will be the 15th 2-0 start in team history.
- ★ The Patriots will improve to 8-0 against the Jacksonville Jaguars in the regular season and 12-1 overall. The teams last met in the 2017 AFC Championship Game, which New England won, 24-20. With a win, the Patriots will also improve to 4-1 against the Jaguars in games played at Jacksonville.

WHAT TO LOOK FOR...

- ★ The Patriots can extend their streak to 12-straight regular-season games without allowing a 300-yard passer, dating back to Week 7 of the 2017 season. In the Bill Belichick era, the Patriots have accomplished a streak of 10 or more such games just twice, first from 2003-04 [14 games] and again from 2006-07 [14 games].
- ★ If the Patriots do not allow a sack against Jacksonville, they will snap an 11-game streak by the Jaguars defense (regular and postseason), which has registered at least one sack in every game dating back to Nov. 19, 2017. The Patriots will also become just the second team to limit the Jaguars to zero sacks since the start of the 2017 season, as only the Chargers did in Week 10 last year.
- ★ In 2017, the Patriots offense led the league with 42 red zone touchdowns, while the Jaguars defense led the league in fewest touchdowns allowed in the red zone with 11.
- ★ If the Patriots score in the final minute of the first half, they will do so for the second straight week and the 13th time since the start of the 2017 season. They are 10-2 in games when scoring in the final minute of the first half.

ROBERT KRAFT

IF THE PATRIOTS WIN...

★ Robert Kraft will earn his 300th victory (regular and postseason), becoming the fastest owner in NFL history to reach that mark by doing so in 430 games, just two games into his 25th season. He will surpass former Raiders owner Al Davis, who reached 300 wins in 495 games (31st season), followed by Broncos owner Pat Bowlen, who did so in 501 games (30th season).

BILL BELICHICK

IF THE PATRIOTS WIN...

 Bill Belichick will extend his perfect record against the Jaguars to 6-0 in the regular season and 9-0 all-time as head coach of the Patriots.

ROB GRONKOWSKI

WHAT TO LOOK FOR...

- ★ If Rob Gronkowski tallies more than 60 receiving yards from Brady (7,227 yards), the tandem will pass Tony Romo and Jason Witten (7,287 yards) for second-most yards between a quarterback and tight end in NFL history. Philip Rivers and Antonio Gates are first with 8,954 yards.
- ★ With more than 157 receiving yards, Rob Gronkowski will move past Wes Welker (7,459 yards) into second place all-time on the Patriots receiving yards list, behind Stanley Morgan (10,352 yards).
- ★ If Rob Gronkowski has a 100-yard receiving game, he will tie Wes Welker (28) for second-most such games in Patriots history behind Stanley Morgan (38). He will also be just three games from tying Tony Gonzalez (31), who has the most 100-yard games by a tight end in NFL history.

TOM BRADY

IF THE PATRIOTS WIN...

- ★ Tom Brady can tie Adam Vinatieri (if the Colts lose) with 225 career wins, the most by any NFL player in history. He can also extend his own NFL record to 225 career wins by a quarterback.
- ★ Tom Brady will remain undefeated against the Jaguars and improve his mark to 6-0 in the regular season. Brady currently holds a perfect record against seven teams, including Atlanta (5-0), Chicago (4-0), Dallas (4-0), Detroit (4-0), Jacksonville (5-0), Minnesota (4-0) and Tampa Bay (4-0).

WHAT TO LOOK FOR...

- ★ If Tom Brady throws a touchdown pass to one new target, he will tie Vinny Testaverde's NFL-record of 70 different touchdown targets (regular season only).
- ★ With three or more touchdown passes, Tom Brady will pass Warren Moon (37) for most touchdowns by a quarterback age 40 or older. Moon started his last game at 44 years of age, while Brady is 41.
- ★ If Tom Brady throws for more than 300 yards against Jacksonville, he will become the first quarterback to do so against the Jaguars defense in the regular season since Week 5 of last year when Ben Roethlisberger threw for 312 yards.
- ★ Additionally, if Tom Brady throws three or more touchdown passes, he will be the first quarterback to do so against Jacksonville in the regular season since Philip Rivers had four touchdown passes in Week 2 of the 2016 season.
- ★ Tom Brady can extend his NFL record to 56 games with three touchdown passes and no interceptions.

TREY FLOWERS

WHAT TO LOOK FOR...

★ If Trey Flowers registers two or more sacks, he can tie Jacksonville's Calais Campbell for most multi-sack games in the NFL since the start of the 2016 season with six.

DURON HARMON

WHAT TO LOOK FOR...

★ Duron Harmon has 10 interceptions in the fourth quarter since 2013, which is the second-most in the NFL during that time. He needs one more to tie Richard Sherman (11) for most fourth-quarter picks in the NFL.

DEVIN McCOURTY

WHAT TO LOOK FOR...

★ Devin McCourty needs one interception to tie Don Webb (21 interceptions) for 11th all-time in Patriots history.

JAMES WHITE

WHAT TO LOOK FOR...

★ James White can record his 14th touchdown reception, the most touchdown receptions by a running back in the NFL since 2015, which was his first year as a regular contributor in the Patriots offense.







PATRIOTS 27, TEXANS 20

September 9, 2018 ★ Gillette Stadium

		_		-	Fillai
Houston Texans	3	3	7	7	- 20
New England Patriots	7	14	3	3	_ 27

QB Tom Brady threw for 277 yards and three touchdowns and connected with TE Rob Gronkowski for 123 of those yards, including a 21-yard touchdown in the first quarter to help lead New England to a 27-20 win against the Houston Texans on opening day at Gillette Stadium.

Brady connected on all three of his touchdown passes in the first half, as the Patriots built a 21-6 halftime lead. New England extended its lead to 24-6 in the third quarter and were in front 27-13 late in the game when Houston battled back with under five minutes to play.

First-year WR Riley McCarron nuffed a punt that Houston recovered at the New England 16-yard line. Houston converted the turnover into points when QB Deshaun Watson connected with WR Bruce Ellington on a 5-yard touchdown to make the score 27-20 with 2:12 to play.

The Patriots faced a fourth-and-2 from their own 45-yard line when P Ryan Allen booted a 54-yard punt that was downed by DB Jonathan Jones at the Houston 1-yard line with 43 seconds to play. The Texans moved to their 43-yard line before a Watson Hail Mary was batted away by DB Jason McCourty to give the Patriots the win.

After being stopped on the first series of the game, Watson botched a hand off on Houston's first offensive play that was recovered by LB Dont'a Hightower at the Houston 19-yard line. Two plays later, Brady connected with Gronkowski on a 21-yard touchdown pass for a 7-0 lead.

Bradý was intercepted on tipped pass that helped lead to a Texans field goal later in the first quarter. Brady converted a fourth-and-1 on a sneak early in the second quarter to help keep a drive alive that ended with a 12-yard touchdown pass from Brady to RB James White for a 14-3 New England lead. Houston drove deep into Patriots territory on the next series but were held to a field goal.

RB Jeremy Hill got a hand on a punt later in the quarter that held Houston to a 30-yard punt with 1:28 left in the half. Brady connected on a 28-yard pass to Gronkowski to help key a drive that ended in a 4-yard touchdown pass to WR Phillipp Dorsett with 19 seconds to play in the first half that increased the Patriots lead to 21-6 at the break.

K Stephen Gostkowski kicked field goals of 39 and 35 yards on consecutive drives in the third and fourth quarter, sandwiched around a touchdown drive by Houston to make it 27-13 early in the final frame

Dorsett had a career-best seven receptions and also scored his first touch-down as a member of the Patriots.



QUICK HITS

- ★ Patriots remained undefeated at home against Houston.
- ★ Bill Belichick passed Tom Landry for sole possession of third in regular-season wins.
- ★ Brady won his 13th kickoff weekend game, tied for the most all-time.
- ★ The McCourty brothers became the first set of twins to play together on the same team since 1926 when Gene and Tom Golsen suited up together for the Louisville Colonels. Hours later, the Griffin twins (Shaquill and Shaquem) also took the field together for the Seattle Seahawks.

UNBLEMISHED RECORD

The Patriots remained undefeated at home against Houston in the regular season after the 27-20 win improved the team to 5-0 against the Texans at Gillette Stadium. The Texans are one of four teams against which the Patriots own an undefeated regular-season home record [5-0]. The Patriots are 5-0 against Baltimore, 4-0 against Chicago and 4-0 against Jacksonville. The patriots are also 2-0 against Houston in the postseason.

HOLDING THE LEAD

Including the postseason, the Patriots have now won 78 straight home games when leading by 10 or more points at halftime after securing a 21-6 halftime lead against Houston in a 27-20 win. It is the longest such streak in NFL history. Pittsburgh (1946-87) had a streak of 76 games. The last time the Patriots lost a game with a 10-plus lead at halftime at home was when they failed to hold onto a 13-3 halftime lead in a 16-13 overtime loss on Dec. 27, 1992 vs. Miami.

SCORING BIG AGAINST HOUSTON

The Patriots have scored at least 27 points against Houston for the 10th straight game, including the postseason. The Patriots beat Houston 23-20 in overtime in their first ever meeting on Nov. 23, 2003, the lowest offensive output in the series.

DEFENSE HOLDS STRONG AT HOME

The Patriots defense held its opponent under 20 points for the eighth straight game at home, including the postseason.

FINAL MINUTE FLURRY

The Patriots scored in the final minute of the first half when QB Tom Brady connected with WR Phillip Dorsett on a 4-yard touchdown pass with 19 seconds to play. The Patriots scored in the final minute of the first half 11 times in 2017.

FINAL MINUTE FLURRY

The Patriots scored in the final minute of the first half when QB Tom Brady connected with WR Phillip Dorsett on a 4-yard touchdown pass with 19 seconds to play. The Patriots scored in the final minute of the first half 11 times in 2017.



BELICHICK PASSES LANDRY

Bill Belichick now has 251 regular-season wins, moving past Tom Landry for third all-time behind Don Shula (328) and George Halas (318).

Head Coach	Teams	W	L	T
Don Shula	BLT/MIA	. 328	. 156	6
George Halas	Chicago	. 318	. 148	6
Bill Belichick				
Tom Landry				
Curly Lambeau				

MOST WINS AT 40

Brady already has the most passing yards and the most wins in a single season by a quarterback at the age of 40, and his 14 wins overall since turning 40 (13 in 2017 and 1 in 2018) are now the most wins overall ever by a quarterback over the age of 40.

MOST REGULAR-SEASON WINS BY A QB AT THE AGE OF 40

Tom Brady	14
Brett Favre	13
Warren Moon	11

GREAT OUT OF THE GATE

Tom Brady is 13-3 as a starting quarterback on opening day, the best winning percentage among any quarterback on opening day in the Super Bowl era and tied with Peyton Manning for the most opening days wins.

QBS WITH THE BEST RECORD IN SEASON-OPENING GAMES

	(Sup	er Bowl Era)	
Player	Season-O	pening Reco	rd Win Pct.
Tom Brad	dy	13-3	813
Peyton M	lanning	13-4	764
John Elwa	av	12-4	

SEASONED PATRIOT

Brady is now in his 19th season with the Patriots. He joins Jim Marshall (19-Minnesota), Bruce Matthews (19-Houston/Tennessee), Darrell Green (20-Washington), Jackie Slater (20-LA Rams) and Jason Hanson (21-Detroit) as the only players with at least 19 seasons played with one NFL team.







NEARING OVERALL WINS RECORD

Tom Brady has the most wins by an NFL quarterback with 224 overall career wins. His 224 wins are the second-most wins all-time by an NFL player, behind the 225 wins by Adam Vinatieri.

MOST WINS BY AN NFL PLAYER

(Including Postseason)

Player	Wins
Adam Vinatieri	. 225
Tom Brady	224
George Blanda	. 218
Jerry Rice	
Gary Anderson	
Peyton Manning	. 201
Brett Favre	. 201

SPREADING THE WEALTH

Tom Brady connected with WR Phillip Dorsett on a 4-yard touchdown pass in the second quarter. Brady has thrown a touchdown pass to 69 different players in the regular season, one behind Vinny Testaverde, who threw a touchdown to 70 different players.

MOST TD TARGETS BY AN NFL QB

QB	TD Targets
Vinny Testav	erde 70
Tom Brady .	69
Steve DeBer	g 62
Brett Favre	61

STRONG START

Brady threw three touchdowns in the first half for the 18th time in his career and for the second straight time against Houston. When the two teams met on Sept. 24, 2017, Brady threw three of his five touchdowns in the first half. The Patriots are 17-1 in those games with the only loss coming on Sept. 25, 2011 at Buffalo. Brady had two games in 2017 with three touchdowns in the first half. In addition to the Houston game, he also accomplished the feat at New Orleans on Sept. 17, 2017.

CRUNCH TIME GAINS

Brady helped lead an eight-play, 78-yard drive that ended with a 4-yard touch-down pass to WR Phillip Dorsett with 19 seconds to play in the first half. Since 2015, Brady has 15 TD passes and 0 INTs in the last 2 minutes of both halves [17-0 including postseason].

MCCOURTY'S MAKE HISTORY

Devin and Jason McCourty became the second set of twins in NFL history to play together on the same field. They join Gene and Tom Golsen, who played together in 1926 for the Louisville Colonels. Shaquill and Shaquem Griffin of Seattle also aim to accomplish the unique occurrence on kickoff weekend. The McCourtys were lined up next two each other during the Patriots first kickoff in the first quarter.

DOORSETT'S CAREER DAY

WR Phillip Dorsett caught a 4-yard touchdown pass from QB Tom Brady in the second quarter, his first touchdown pass as a member of the Patriots. He finished the game with seven receptions, a single-game high. His previous high was five receptions vs. Kansas City on Oct. 30, 2016 when he played for Indianapolis.

GRONK SCORES; TEAM WINS

TE Rob Gronkowski scored on a 21-yard pass from QB Tom Brady in the first quarter. The Patriots have now won 25 straight games at home (including the postseason) when Gronkowski scores at least one touchdown. The last time the team lost at home when Gronkowski scores was on Sept. 16, 2012 vs. Arizona.

GRONK PLAYS DEFENSE

Gronkowski entered the game on defense for the final play. It marked the fifth time that he has played a snap on defense and the first time since the Patriots game against Houston on Sept. 24, 2017.

GRONKOWSKI CHASING GONZALEZ

TE Rob Gronkowski finished with seven receptions for 123 yards for his 27th 100-yard game of his career. The only tight end with more 100-yard games than Gronkowski is Tony Gonzalez with 31. It was also Gronkowski's first 100-yard game on Kickoff Weekend.

MOST 100-YARD RECEIVING GAMES IN PATRIOTS HISTORY

Player	100-Yard Games
Stanley Morgan	
Wes Welker	28
Rob Gronkowski	27
Randy Moss	18

MOST 100-YARD GAMES BY A PATRIOTS TIGHT END

Player	100-Yard Games
Rob Gronkowski	27
Ben Coates	9

MOST 100-YARD GAMES BY A TIGHT END IN NFL HISTORY

Player	100-Yard Games
Tony Gonzalez	31
Rob Gronkowski	27
Kellen Winslow	24

BRADY TO GRONK ON REPEAT

Rob Gronkowski and Tom Brady connected on a 21-yard touchdown in the first quarter for their 76th touchdown connection, the second-most touchdown connections between a quarterback and a tight end.

THE MOST TD CONNECTIONS BETWEEN A QB AND A TE IN NFL HISTORY

Quarterback	Tight End	Team	TD Connections
Philip Rivers	Antonio Gates	SD/LAC	87
Tom Brady	Rob Gronkowski	New Engla	nd 76
Drew Brees	Jimmy Graham	New Orlean	ns51
Drew Bledsoe	Ben Coates	New Englai	nd45

MOST TOUCHDOWN CONNECTIONS IN NFL HISTORY

Quarterback	Receiver	Team	TD Connections
Peyton Manning	Marvin Harrison	. Indianapol	is112
Philip Rivers	Antonio Gates	. SD/LAC	87
Steve Young	Jerry Rice	. San Franc	cisco85
Dan Marino	Mark Clayton	. Miami	79
Tom Brady	.Rob Gronkowski	New Engl	and76

WHITE IN THE ZONE

RB James White scored on a 12-yard touchdown pass from QB Tom Brady in the second quarter. It marked his 13th receiving touchdown since 2015, the most by a running back in the NFL during that time. It is the third-most by a Patriots running back, behind Larry Garron (26) and Kevin Faulk (15).

MOST RECEIVING TDS BY RUNNING BACKS SINCE 2015

Player	Team(s)	TDs
James White	. New England	13
Theo Riddick	. Detroit	10
David Johnson	. Arizona	8
Chris Thompson	Washington	Q

LINEUP NOTES

DL KEIONTA DAVIS AND WR RILEY MCCARRON SEE FIRST NFL ACTION

DL Keionta Davis, who spent the 2017 season on the non-football injury/reserve list and WR Riley McCarron, who spent last season on the practice squad, played in their first NFL games.

LB DONT'A HIGHTOWER MAKES RETURN

LB Dont'a Hightower made his return to action after being limited to five games last year due to injury. Hightower recovered a fumble at the 19-yard line to help set up the team's first touchdown.

2018 FIFTH-ROUND DRAFT PICK LB JA'WHAUN BENTLEY STARTS

2018 fifth-round draft pick LB Ja'Whaun Bentley was in the starting lineup at linebacker. He is the 21st rookie to start in his first game under Bill Belichick.





QB 12



TOM BRADY | 6-4 | 225 | MICHIGAN

- Entering 19th season as a 13-time Pro Bowler and five-time champion.
- Second all-time with 562 total TDs, just 17 behind Peyton Manning.
- · All-time winningnest quarterback with 224 career victories.

RB 34



REX BURKHEAD | 5-10 | 215 | NEBRASKA

- Played for Cincinnati from 2013-16 before joining New England.
- Set career-highs in touchdowns for both rushing (five) and receiving (three) in 2017 despite only playing in 10 games.
- Made a career-long 46-yard reception in Super Bowl Lll.

RB 28



JAMES WHITE | 5-10 | 205 | WISCONSIN

- Plays a key role in both rushing and receiving and holds record for most receiving TDs by a running back since 2015 with 13.
- Holds three SB records with receptions (14), points (20) and TDs (three).
- Played in 14 regular season games and all three playoff contests in 2017.

WR 15



CHRIS HOGAN | 6-1 | 210 | MONMOUTH

- Played lacrosse at Penn State for four seasons before transferring.
- Scored a career-high five TDs in 2017 despite only playing in nine games.
- Played for Buffalo from 2012-15 before joining New England in 2016.

WR 13



PHILLIP DORSETT | 6-1 | 210 | MIAMI

- Fourth-year player out of the University of Miami.
- Joined New England in 2017 after a trade from Indianapolis, totaling 12 catches for 194 yards.
- Had career-high seven receptions in 2018 season opener.

TE 87



ROB GRONKOWSKI | 6-6 | 268 | ARIZONA

- Has the most touchdown receptions in the NFL since 2010 with 77.
- Brady has found him for 76 touchdowns, second-most in QB/TE history.
- Most 10-plus TD seasons by an NFL TE in league history with five.

T 77



TRENT BROWN | 6-8 | 380 | FLORIDA

- Played for the 49ers from 2015-17 before being traded to the Patriots.
- Started each of the 27 games he appeared in the past three seasons.
- Bill Belichick has referred to him as the biggest player he's ever coached.

G 62



JOE THUNEY | 6-5 | 308 | N.C. STATE

- · Entering his third season out of N.C. State.
- Has started all 33 regular season games and six postseason games.
- USA Today First-Team All-American while at N.C. State.

C 60



DAVID ANDREWS | 6-3 | 300 | GEORGIA

- Earned a starting job in his rookie year and has started 42 of 45 games.
- Nephew of long-time NFL head coach and player Dan Reeves.
- Part of a top-10 total offense all three years as a starter.

G 69



SHAQ MASON | 6-1 | 310 | GEORGIA TECH

- Full name is Shaquille Olajuwon Mason after Shaquille O'Neal and Hakeem Olajuwon.
- Has started 42 of 47 regular season games since joining the team.

T 61



MARCUS CANNON | 6-6 | 335 | TCU

- Made 42 regular season starts and started all 22 over the past three years.
- A two-time SB Champion and named to 2016 AP All-Pro Second Team.
- Lettered in both football and track and field at TCU.

CORDARRELLE PATTERSON | 5-10 | 192

WR







- Enters 2018 seven TD receptions and six rushing TDs.
- Has four touchdown runs of 40 or more yards.

JEREMY HILL | 6-1 | 230

RB

33



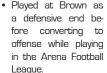
 Played for Cincinnati from 2014-17 before joining the NE as a free agent.

- Enters 2018 tied for fifth-most rushing TDs in the NFL since 2014 with 29 scores
- Started 43 of the 54 regular season games he has played in.

JAMES DEVELIN | 6-3 | 255

FR

40





- In 2017, he became the first Patriots fullback since Sam Cunningham in 1978 to earn Pro Bowl honors.
- Spent time in the AFL and on the Cincinnati practice squad for two seasons before working his way onto the Patriots 53-man roster in 2012.





PROJECTED CONTRIBUTORS

98



TREY FLOWERS | 6-2 | 265 | ARKANSAS

- · Led the team in sacks each of the last two seasons.
- Started all 14 games he played in 2017 with 61/2 sacks and 62 tackles.
- Notched a team-high nine tackles in the 2017 AFC Championship game.
- Finished his career at Arkansas as the active SEC leader in tackles for loss.



| 6-4 | 315 | ARIZONA STATE LAWRENCE GUY

- Started all but one game in his first Patriots season with 58 total tackles.
- Eight-year NFL veteran with stints with the Colts, Chargers and Ravens.
- Three-time honorable mention All-Pac-10 selection at Arizona State.



MALCOLM BROWN | 6-2 | 320 | TEXAS

- · Has started 38 of 46 regular season games since being drafted.
- Recorded 49 total tackles and 2½ sacks in the 2017 regular season.
- · Started all eight playoff games, recording one sack and 29 total tackles.

ADRIAN CLAYBORN | 6-3 | 280



- Set a Falcons franchise record with six sacks vs. Dallas [11/12/17].
- Totaled 30 sacks and 167 tackles while with Tampa Bay and Atlanta.

ΙR 54



DONT'A HIGHTOWER | 6-3 | 260 | ALABAMA

- One of two players in NFL history with multiple national titles and Super Bowl titles along with Russell Maryland.
- Totaled 445 tackles and 19 sacks in first six seasons with New

52



ELANDON ROBERTS | 6-0 | 238 | HOUSTON

- Started 19 of 29 regular season games and totaled 114 tackles.
- Made his first start in 2016 against N.Y. Jets and made seven tackles.
- Emerged as a starter his rookie season after being a sixth-round choice.

B



KYLE VAN NOY | 6-3 | 250 | BYU

- Played a key role in 2017 after the injury to Dont'a Hightower.
- Hit career-highs in tackles (73) and sacks (5½) in first full Patriots season.
- Spent three seasons in Detroit before being traded to New England.

24



STEPHON GILMORE 6-1 202 SOUTH CAROLINA

- · Has started all but two games in his six-year career.
- Totaled 50 tackles, two interceptions and nine passes defensed in 2017.
- Made a game-clinching pass breakup in the 2017 AFC Championship.



ERIC ROWE | 6-1 | 205 |

- · A key postseason player who notched six passes defensed in six games.
- · Has 15 passes defensed, two interceptions and 70 tackles over three seasons and has played in 34 regular season games.

S 23



PATRICK CHUNG | 5-11 | 215 | OREGON

- Played for New England for eight of nine NFL seasons.
- Recorded 78 tackles, nine passes defensed and two fumble recoveries in 2017 while starting 11 of 16 games.

32



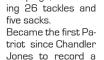
DEVIN MCCOURTY | 5-10 |

- Playing alongside his twin brother Jason for the first time since college.
- Matched a career-high with 94 tackles as last line of defense in 2017.
- Made the Pro Bowl three of the last four seasons

DEATRICH WISE, JR. | 6-5 | 275

91





sack in his first two NFL games.



DANNY SHELTON | 6-2 | 345





- · Joins New England after spending the first three seasons of his career in Cleveland.
- Totaled 132 tackles over his career.
- Has started 45 of 47 potential games.

JONATHAN JONES | 5-10 | 190

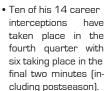
CB

· Emerged as a key reserve in 2017, notching a career-high eight passes defensed.



- · Plays a key role on special teams with 12 tackles over his first two seasons.
- Played in all 32 regular season games the past two years.

DURON HARMON | 6-1 | 205





- · Named a team captain for the first time in 2017.
- Recorded reer-high seven passes defensed in 2017.





INDIVIDUAL

S

TEAM NOTES





KRAFT

Chairman & CEO

Since Robert Kraft purchased the team in 1994, the Patriots have experienced one of the most dramatic turnarounds in the history of sports. Now in his 25th season of ownership, Kraft has transformed one of the league's least successful clubs into what observers view as a model NFL franchise. In the five seasons immediately preceding his purchase [1989-93], the Patriots were a moribund team, winning just 19 of 80 games (.238 pct.) and logging the worst record in the NFL over that span. When he bought the franchise on Jan. 21, 1994, Kraft announced his intention to bring a championship to New



England, a tall order considering the team's previous success rate. But under Kraft's leadership, the Patriots have won more division titles [17], conference crowns [9] and Super Bowl championships [5] than any other NFL team. Additionally, the Patriots have achieved the most winning seasons [21] and have the fewest losing seasons [2] since Kraft assumed ownership beginning in 1994. Super Bowl LII was the ninth Super Bowl appearance since Kraft purchased the team, a period during which no other team has appeared in more than four Super Bowls. In Kraft's 24 seasons, the Patriots have qualified for the playoffs 19 times, more than doubling the franchise's accomplishments during its first 34 seasons. In 2017, Kraft earned his 21st winning season in 24 years of owning the franchise.

		Pre-Kraft 1989-93	
0 "0 "			
Overall Record	. 225-276-9	19-61	299-130
Winning Pct	450		
Super Bowl Titles		0	5
Conference Titles	1	0	9
Division Titles	3	0	17
Playoff Seasons	6	0	19
Playoff Record			
Home Playoff Games	1	0	25
Home Playoff Record .			

WHAT TO LOOK FOR IN 2018

- ★ Since purchasing the team in 1994, Robert Kraft has 30 career postseason wins as an owner, third-most in NFL history behind the Rooney Family in Pittsburgh (36) and the Green Bay Packers (34). The Rooney Family founded the Steelers in 1933 while the Green Bay Packers were founded in 1919.
- ★ Under Robert Kraft's guidance, the 2000-09 Patriots set the NFL record for most wins in a decade in NFL history with 126 overall wins overall. With 11 wins overall in 2018, the Patriots will tie that record for the current decade.

SINCE ROBERT KRAFT PURCHASED THE TEAM IN 1994

TOTAL VICTORIES SINCE 1994 (Regula New England Patriots Pittsburgh Steelers. Green Bay Packers. Denver Broncos Indianapolis Colts.	
TOTAL VICTORIES SINCE 1994 (Incl. Po New England Patriots Pittsburgh Steelers. Green Bay Packers. Denver Broncos Indianapolis Colts.	
MOST HOME VICTORIES SINCE 1994 (I New England Patriots Green Bay Packers Pittsburgh Steelers Denver Broncos	
WINNING PERCENTAGE SINCE 199	94 (Incl. Postseason)

265

264

130

152

156

164

175

181.....

169.....1

635

.598

New England Patriots. Denver Broncos Baltimore Ravens Green Bay Packers. Pittsburgh Steelers N.Y. Giants	3 2 2
CONFERENCE CHAMPIONSHIPS SINCE 1994 New England Patriots. Pittsburgh Steelers Denver Broncos Green Bay Packers. N.Y. Giants Seattle Seahawks	4 3 3
DIVISION CHAMPIONSHIPS SINCE 1994 New England Patriots. 1 Pittsburgh Steelers 1 Green Bay Packers 1 Indianapolis Colts 1	3 2
PLAYOFF VICTORIES SINCE 1994 New England Patriots. 3 Pittsburgh Steelers 5 Green Bay Packers 5 Baltimore Ravens 7 Denver Broncos 7 Indianapolis Colts 7 Philadelphia Eagles 7	20 20 15 14 14
PLAYOFF GAMES PLAYED SINCE 1994 New England Patriots. 4 Green Bay Packers 5 Pittsburgh Steelers 6 Indianapolis Colts 7 Philadelphia Eagles 6	36 34 29
PLAYOFF SEASONS SINCE 1994 New England Patriots. 1 Green Bay Packers. 1 Indianapolis Colts 1 Pittsburgh Steelers 1 Philadelphia Eagles 1 Denver, Minnesota and Seattle 1	8 6 6 3 2
PLAYOFF WINNING PERCENTAGE SINCE 1994 TEAM W L PO	
New England Patriots 30 14 6 Baltimore Ravens 15 8 6 Denver Broncos 14 9 6 Pittsburgh Steelers 20 14 5 N.Y. Giants 10 .7 .5	82 52 09 88

SUPER BOWL CHAMPIONSHIPS SINCE 1994

DYNASTY VS. DYNASTY

Of all of the great teams throughout the Super Bowl era, the New England Patriots and the San Francisco 49ers have set a standard of extended excellence above all of the others. The 49ers run of success spanned two decades, while New England's streak is still in progress.

49ERS (1981-98)		PATRIOTS (2001-PRESENT)
	. Super Bowl Appearances	
	Super Bowl Titles	
10 in 18 years	Conference Title Games	12 in 17 years
22-11 (.667)	Playoff Record	
13	Division Titles	15
16	Playoff Seasons	15
	Regular Season Record	
	Pro Bowl Selections	
21 in 18 years	Home Playoff Games	22 in 17 years
13 in 18 years	First-Round Byes	12 in 17 vears
	Playoff One-and-Dones	
	Most Wins in a Decade	

New England Patriots.....299.

Denver Broncos 244

Indianapolis Colts 239

Baltimore Ravens......206



NINE CONFERENCE TITLES

The 2017 AFC Championship is the ninth conference championship for Robert Kraft as Patriots owner. His nine crowns are more than any other owner in NFL history in the Super Bowl Era (since 1966).

MOST CONFERENCE CHAMPIONSHIPS BY AN OWNER IN SUPER BOWL ERA

OWNER	TEAM	#	SEASONS			SUPER BOWL APPEARANCES
Robert Kraft	New England		1996, 2001,	2003, 2004,		
	•		2007, 2011,	2014, 2016, 2	017	XLII, XLVI, XLIX, LI, LII
Pat Bowlen	Denver	7	.1986, 1987	, 1989, 1997	, 1998,	
						XXXIII, XLVIII, 50
Jack Kent Cooke	Washington	5	.1972, 1982	, 1983, 1987	, 1991	
Al Davis	Oakland L.A. Ra	iders 5	.1967, 1976	, 1980, 1983	, 2002	
Eddie DeBartolo	San Francisco	5	.1981, 1984	, 1988, 1989	, 1994	XVI, XIX, XXIII, XXIV, XXIX
Clint Murchison	Dallas	5	.1970, 1971	, 1975, 1977	, 1978	
Packers Stockholders	Green Bay	5	.1966, 1967	, 1996, 1997	, 2010	I, II, XXXI, XXXII, XLV
Joe Robbie	Miami	5	.1971, 1972	, 1973, 1982	, 1984	
Art Rooney	Pittsburgh	4	.1974, 1975	, 1978, 1979		
Dan Rooney	Pittsburgh	4	.1995, 2005	, 2008, 2010		
Ralph Wilson	Buffalo	4	.1990, 1991	, 1992, 1993		
Max Winter	Minnesota	4	.1969, 1973	, 1974, 1976		

A WINNING TRADITION

Kraft's winning percentage with the Patriots (.697) since taking over the team in 1994 is the highest among all owners/ownership groups with at least 200 wins (regular and postseason) with one team. He is just one of five owners with at least 200 wins and a winning percentage over .600.

OWNER	TEAM	YEARS	WINNING PCT.
Robert Kraft			
Eddie DeBartolo, Jr		•	
Clint Murchison, Jr	.Cowboys	1960-1983	634
Joe Robbie			
Pat Bowlen			

ALL-TIME POSTSEASON WINS

Robert Kraft has 30 career postseason wins, which are the third-most in NFL history.

OWNERSHIP	YEARS	WINS
The Rooney Family, Pittsburgh (1933-present)	. 86	36
Green Bay Packers (1919-present)	. 100	34
Robert Kraft, New England (1994-present)	25	30
The Mara Family, N.Y. Giants (1925-present)	. 94	24
Eddie DeBartolo, Jr., San Francisco (1977-1999)	. 23	22
Al Davis, Oakland/Los Angeles (1972-2011)	. 40	21
Pat Bowlen, Denver (1984-present)	. 35	21

CONTINUITY BREEDS SUCCESS

New England is the first team in NFL history to win five Super Bowls with the same owner (Robert Kraft), head coach (Bill Belichick) and quarterback (Tom Brady).

A MODEL OF CONSISTENCY

Since Kraft took ownership of the team in 1994, the Patriots have had just three head coaches - Bill Parcells (1994-1996), Pete Carroll (1997-1999) and current head coach Bill Belichick (2000-present). The only team with fewer head coaches since 1994 is the Pittsburgh Steelers, who have had two: Bill Cowher (1992-2006) and Mike Tomlin (2007-present).

FEWEST HEAD COACHES SINCE 1994

TEAM	HEAD COACHES SINCE 1994
Pittsburgh	2
New England	
Baltimore Ravens*	
NFL average	6.7
* Since 1996	

AFC EAST TEAM	HEAD COACHES SINCE 1994
New England	
N.Y. Jets	
Buffalo	
Miami	11

MILESTONE WIN FOR KRAFT

The Patriots victory over the New York Jets on Dec. 21, 2014 was the 250th win under Robert Kraft's tenure. His 250 wins in his first 368 total games tied Chicago's George Halas for the fastest an owner has reached 250 victories.

PATRIOTS IN THE PLAYOFFS

The Patriots have qualified for the playoffs 25 times in their 58-year history. Nineteen of those playoff berths have come in the 24 seasons since Robert Kraft purchased the team in 1994, a dramatic contrast to the six total playoff berths the team earned in its first 34 years of existence. The Patriots have won 20 division crowns, including 15 in the last 17 seasons and 17 of which have come since Robert Kraft's purchase in 1994.

PATRIOTS PLAYOFF SEASONS (25)

	How Qualified	5 eea	Hecord	<u> Result</u>
2017	Division Champ	oions1	2-1	AFC Champions
2016	Division Champ	oions1	3-0	Super Bowl Champions
2015	Division Champ	oions2	1-1	AFC Championship Game
2014	Division Champ	oions 1	3-0	Super Bowl Champions
2013	Division Champ	oions 2	1-1	AFC Championship Game
2012	Division Champ	oions2	1-1	AFC Championship Game
2011	Division Champ	oions1	2-1	AFC Champions
2010	Division Champ	oions1	0-1	AFC Divisional Round
				Wild Card Round
2007	Division Champ	oions1	2-1	AFC Champions
2006	Division Champ	oions4	2-1	AFC Championship Game
2005	Division Champ	oions4	1-1	AFC Divisional Round
2004	Division Champ	oions2	3-0	Super Bowl Champions
2003	Division Champ	oions 1	3-0	Super Bowl Champions
				Super Bowl Champions
				Wild Card Round
1997 1	Divinion Chame	oions3	1-1	AFC Divisional Round
100/	JIVISIUII GHAHIF			
1996	Division Champ	oions2	2-1	AFC Champions
1996	Division Champ	oions2	2-1	
1996	Division Champ Wild Card egins	oions2 5	2-1 0-1	AFC Champions Wild Card Round
1996\ 1994\ *Kraft era b 1986	Division Champ Wild Card egins Division Champ	oions5 	2-1 0-1	AFC Champions Wild Card Round AFC Divisional Round
1996\ 1994\ *Kraft era b 1986\ 1985\	Division Champ Wild Card egins Division Champ Wild Card	oions5 5 ions3	2-1 0-1 0-1 .	AFC Champions Wild Card Round AFC Divisional Round AFC Champions
1996\ 1994\ *Kraft era b 1986\ 1985\ 1982*	Division Champ Wild Card egins Division Champ Wild Card 16-Team Form	ions5 ions5	2-1 0-1 	AFC Champions Wild Card Round AFC Divisional Round AFC Champions First Round
1996! 1994\ *Kraft era b 1986! 1985\ 1982*!	Division Champ Wild Card egins Division Champ Wild Card 16-Team Form Division Champ	ions	2-1 0-1 3-1 0-1	AFC ChampionsWild Card RoundAFC Divisional RoundAFC ChampionsFirst RoundAFC Divisional Round
1996\ 1994\ *Kraft era b 1986\ 1985\ 1982*\ 1978\ 1976\	Division Champ Wild Card egins Division Champ Wild Card 16-Team Form Division Champ Wild Card	ions	2-1 0-1 0-1 3-1 0-1 0-1	AFC Champions Wild Card Round AFC Divisional Round AFC Champions First Round AFC Divisional Round AFC Divisional Round
1996\ 1994\ *Kraft era b 1986\ 1985\ 1982*\ 1978\ 1976\	Division Champ Wild Card egins Division Champ Wild Card 16-Team Form Division Champ Wild Card	ions	2-1 0-1 0-1 3-1 0-1 0-1	AFC Champions Wild Card Round AFC Divisional Round AFC Champions First Round AFC Divisional Round AFC Divisional Round
1996\ 1994\ *Kraft era b 1986\ 1985\ 1982*\ 1978\ 1976\	Division Champ Wild Card egins Division Champ Wild Card 16-Team Form Division Champ Wild Card Division Champ	ions	2-1 0-1 0-1 3-1 0-1 0-1	AFC ChampionsWild Card RoundAFC Divisional RoundAFC ChampionsFirst RoundAFC Divisional Round

KRAFT PASSES OTHER OWNERS

The Patriots have 299 wins overall under Robert Kraft. He has produced more victories than every other Patriots owner combined. Under Kraft, the Patriots are 299-130 overall since he purchased the team in 1994. Kraft's predecessors in the owner's office went 225-276-9 in the 34 years prior to his purchase of the team.





WHAT TO LOOK FOR IN 2018

- The Patriots are tied with Dallas (5) and San Francisco (5) with five Super Bowl wins and need one more Super Bowl win to tie the Pittsburgh Steelers (6) for the most Super Bowl wins in NFL history.
- ★ The Patriots have played in the most Super Bowls in NFL history with 10 and look to add to that number in 2018.
- ★ The Patriots extended their NFL record by reaching seven straight conference title games (2011-17) and look to add to that total in 2018.
- ★ The Patriots extended their NFL record to nine straight division titles (2009-17) and look to add to that number in 2018.
- ★ The 2017 New England Patriots set an NFL record by advancing in the postseason for the seventh straight season (2011-17) and will look to add to that number in 2018.
- ★ The Patriots have had a winning record for 17 straight seasons (2001-17), and moved past San Francisco (16) and Dallas (16) for the most consecutive winning seasons since the 1970 merger.
- ★ The Patriots are tied with Cleveland for second all-time with 17 consecutive seasons with a .500 record or better, behind Dallas (21).
- ★ The Patriots have made the playoffs for nine straight seasons (2009-17), tied with Dallas (1975-83) and Indianapolis (2002-10) for the most in NFL history.
- ★ The Patriots will try to join Miami (3) and Buffalo (4) as the only teams to reach three consecutive Super Bowls.
- ★ The New England Patriots enter the 2018 season with 34 postseason wins and need two more postseason wins to tie Pittsburgh for the most postseason wins all-time.
- ★ The New England Patriots have earned seven No. 1 seeds and need one more to tie San Francisco (8) and Denver (8) for the most since playoff seeding began in 1975.
- ★ The Patriots have earned a first-round bye an NFL-best 13 times since the current playoff format was instituted in 1990. Denver, Pittsburgh and San Francisco are second with eight byes since 1990.
- ★ With 10 wins, New England can tie San Francisco (1983-98) for the most consecutive seasons with at least 10 wins with 16.
- ★ The Patriots enter 2018 with an NFL-record eight consecutive seasons with at least 11 wins. Indianapolis is second with seven (2003-09).
- ★ The Patriots are tied with Dallas with 12 12-win seasons since 1970 and need one more to tie San Francisco for the most with 13 12-win seasons.
- New England has won 13 games in a single season seven times in franchise history. Only San Francisco has more 13-win seasons with nine.
- ★ The New England Patriots have won 14 or more games in a season five times, most in NFL history. San Francisco is second with four 14-win seasons.
- ★ The Patriots have tallied six safeties since 2015, most in the NFL over that span. Arizona and Detroit are second with four safeties since 2015.
- ★ New England has 24 undefeated months since 2000, most in the NFL over that span. Indianapolis is second with 15 undefeated months during that time

WHAT TO LOOK FOR IN 2018

- ★ The Patriots have 116 wins (regular and postseason) in this decade and need 10 wins overall in 2018 to tie the 2000-09 Patriots for the most wins in a decade in NFL history with 126 wins.
- ★ The Patriots have 103 regular season wins this decade and need 13 regular season wins over the next two seasons to move past the Indianapolis Colts' record of 115 wins from 2000-09 for the most regular season wins in a decade.
- ★ The Patriots have 215 regular season wins since 2000. The NFL record for most regular season wins over two consecutive decades is 217 by the San Francisco 49ers (1970s/1980s). The Patriots need just three more wins to surpass the 49ers for the most regular season wins in two consecutive decades.
- ★ The Patriots have won 13 postseason games this decade and need one more postseason win to match the NFL record by the Patriots (2000-09), Dallas (1970s) and Pittsburgh (1970s) with 14.

PATRIOTS 2018 CAPTAINS

The New England Patriots 2018 team captains were elected by their teammates

OFFENSE

★ C David Andrews, QB Tom Brady and RB James White

DEFENSE

★ S Patrick Chung and DB Devin McCourty

SPECIAL TEAMS

★ Matthew Slater

Brady was chosen as a captain for the 17th straight season. McCourty and Slater are captains for the eighth time, while David Andrews was elected for the second consecutive year. Patrick Chung and James White were chosen as captains for the first time.

DECADE-PLUS OF DOMINANCE

The Patriots record of 223-68 (.766) since the 2002 season is the best in the NFL. Only four NFL teams have posted a winning percentage of .600 or better. The Patriots are the only team over .700.

BEST RECORDS SINCE 2002

	(Including P	ostseason	J	
Team	W	L	T	Pct.
New England	223.	68 .	0	766
Pittsburgh	180	98.	2.	646
Indianapolis	176	104.	0.	629
Green Bay	169	109.	1 .	608
Philadelphia	161	113.	1.	587
Seattle	159	120.	1.	570
Denver	158	113.	0.	583
Baltimore	155	119.	0.	566
New Orleans	147	122.	0.	546





DIVISIONAL DOMINANCE

The New England Patriots own a 81-23 (.779) record in regular season AFC East games since the beginning of the 2001 season, compiling the best intra-division record of any team in the NFL.

NFL'S TOP DIVISIONAL RECORDS SINCE 2001

Team	W	L	T	Pct.
New England	81	23	0	779
Pittsburgh	75	31	1	706
Green Bay	72	32	1	690
Indianapolis	72	32	Π	692

AFC EAST DIVISIONAL RECORDS SINCE 2001

Team	W	L	T	Pct.	Div. Titles	Years Years
New England	81	23	0.	779.	15	.2001, 03-07, 09-17
N.Y. Jets	. 47	57	0.	452	1	2002
Miami	. 43	61	0.	413	1	2008
Buffalo	38	66	Ω	365	Ω	

The New England Patriots have won 14 division titles and have 14 playoff berths since realignment in 2002, most in the NFL.

MOST DIVISION TITLES SINCE 2002 REALIGNMENT

Team		
New England	14	14
Green Bay		
Indianapolis		12
Pittsburgh		
Seattle		
Philadelphia	7	9

NINE STRAIGHT DIVISION TITLES

The Patriots have won nine straight AFC East titles, the longest streak in NFL history. The Patriots have won 15 of the last 17 AFC East division crowns.

MOST CONSECUTIVE DIVISION TITLES

MOST COMSECUTIVE DIVISION TITLES			
Team	Division	Years	Titles
New England.	AFC East	2009-17	9
L.A. Rams	NFC West	1973-79	7
Pittsburgh	AFC Central	1974-79	6
Minnesota	NFC Central	1973-78	6
Dallas	NFL Capitol/NFC East	1966-71	6
Cleveland	American/Eastern Conf	1950-55	6
New England.	AFC East	2003-07	5
	AFC West		
Indianapolis		2003-07	5
	NFC East		
	NFC West		
Chicago	NFC Central	1984-88	5
Oakland	AFC West	1972-76	5

ROAD WARRIORS

The Patriots ran a 14-game road win streak that started with a victory in the 2016 season opener at Arizona on Sept. 11, 2016 and ended with a loss at Miami on Dec. 11, 2017. The 14-game road streak is a team record, breaking the old mark of 12 straight road wins from Dec. 24, 2006 through Oct. 5, 2008. The 14-game streak is second in NFL history to the 18 road game win streak by the San Francisco 49ers (1988-90).

WINNING THE CLOSE ONES

Since 2001, the New England Patriots own the NFL's best record (including postseason) in games decided by three points or fewer. The Patriots are the only team with a winning percentage above .700 in those games. New England is 7-2 in those close games in the playoffs. The only defeats are a 17-14 loss to the N.Y. Giants in Super Bowl XLII and a 20-18 loss in the 2015 AFC Championship game at Denver.

BEST RECORD IN GAMES DECIDED BY 3 POINTS OR FEWER (Since 2001; Including Playoffs)

Team	W	L	Т	Win Pct
New England	41 .	. 17	0 .	702
Indianapolis	42	. 23	0.	646
Atlanta	38	. 30	1.	558
Denver	38	. 26	0.	594
Seattle	37	. 30	1.	551
Chicago	31	. 27	0.	534

1ST AFL TEAM TO REACH 500

The Patriots have the most overall wins among the original eight AFL teams. They are the first original AFL team to reach 500 victories.

OVERALL VICTORY TOTAL OF ORIGINAL AFL TEAMS [Including playoffs]

Team	W	L	<u> </u>
New England	524	406 .	9
Denver	494.	423 .	10
Oakland	487.	431 .	11
Kansas City	467.	433 .	12
SD/L.A. Chargers .	446.	456 .	11
Tennessee	437.	477 .	6
Buffalo Bills	423.	484 .	8
N.Y. Jets	410.	492 .	8

BETTER THAN AVERAGE

The Patriots are the only NFL team to finish with a record of .500 or better in each of the last 17 years (2001-2017). Each of the other 31 NFL teams has had at least one losing season since 2001. The Patriots are now tied with the Cleveland Browns (1957-73) for the second-longest streak at .500 or better, behind the Dallas Cowboys (1965-85) streak of 21 straight years,

MOST CONSECUTIVE SEASONS WITH A .500 OR BETTER RECORD

Team	Seasons	Consecutive Seasons at .500 or better
Dallas	1965-85	21
New England	. 2001-present .	
Cleveland	1957-73	

NFL'S BEST AT HOME

Since Gillette Stadium opened in 2002, the Patriots own the NFL's best record at home overall. The Patriots own an overall record of 108-21 (.837) at home in regular season games and a 126-24 (.840) record including playoffs. The Patriots are an NFL-best 170-48 at home since 1994 when Robert Kraft purchased the team.

BEST HOME RECORDS SINCE 2002 (Including Playoffs)

Team	W	L	Т	Pct.
New England.	126	24	0	840
Pittsburgh	99	39	1	716
Seattle	99	40	0	712
Indianapolis	97	43	0	693
Baltimore	96	37	0	722
Green Bay	95	43	1	687
Denver	92	46	0	667
Minnesota	86	47	0	647
Philadelphia	86	54	0	614
Atlanta	81	53	0	604
LA Chargers	81	53	0	604
Arizona	80	52	1	605





INTER-CONFERENCE RECORD

The New England Patriots own a 51-13 (.797) record vs. NFC teams since realignment in 2002, the best inter-conference record in the NFL during that time.

NFL'S BEST INTER-CONFERENCE RECORD SINCE 2002

Team	W	L	Т	Pct.
New England	51 .	13	0	797
Pittsburgh				
Indianapolis				
Denver	. 39	26	0	600
Baltimore	. 37	27	0	578
Philadelphia	. 37	26	1	586
Cincinnati	. 36	25	3	586
Tennessee	. 36	28	0	563
Dallas	. 36	28	0	563
Atlanta	. 35	28	1	555
Green Bay	. 35	29	0	547

BOUNCE BACK PATS

Since the beginning of 2003, the Patriots are 45-6 (.882) in regular season games following a loss. They have dropped back-to-back regular season games in 2006, 2009, 2011, 2012 and 2015 (twice). As a starter in his career, Tom Brady is 45-10 in games following a loss.

UNDEFEATED MONTHS

The Patriots have 24 undefeated months since 2000. It is the most undefeated months since 2000, Indianapolis is second with 15 undefeated months during that time.

PATRIOTS UNDEFEATED MONTHS SINCE THE 2000 SEASON (Excluding January)

2001 - December

2003 - October, November, December

2004 - September, November

2005 - December

2006 - October

2007 - September, October, November, December 2008 - December

2010 - October, December

2011 - December

2012 - November

2013 - September

2014 - October

2015 - September, October

2016 - September, December

2017 - November

DEFENSE

DEFENSE DOMINATES AGAIN

The 2017 Patriots finished fifth in the NFL by allowing 18.5 points per game. It is the 12th time since 2001 that the Patriots have finished a season allowing 20 points or fewer per game, the most in the NFL during that time. The Patriots had a streak of eight consecutive games in 2017 when they held their opponent to 20 points or less.

SEASONS ALLOWING 20 POINTS PER GAME OR FEWER SINCE 2001

<u>Team</u>	Seasons	<u>Years</u>
New England	12	2001, 2003-04, 2006-10, 2014-17
Baltimore	11	2001, 2003-06, 2008-11, 2014, 2017
Pittsburgh	11	2001, 2004-08, 2010-12, 2015, 2017
Miami	8	2001-03, 2005-06, 2008, 2011-12
Seattle	8	2005, 2007, 2011-16

DEFENSE DENIES I

The Patriots defense held its opponents to 20 points or less in 11 games in 2017, tied for the most under Bill Belichick. The Patriots held their opponents under 20 points 11 times in 2001, 2006 and 2016. The 2017 Patriots had a streak of eight straight games keeping their opponents under 20 points, the longest streak under Belichick, breaking the previous mark of seven straight

DEFENSE DENIES II

The Patriots were second in the NFL by allowing just six rushing touchdowns in 2017. Tennessee allowed just five. It is the second season in a row that the Patriots allowed just six rushing touchdowns, which is the second fewest in franchise history.

FEWEST RUSHING TOUCHDOWNS ALLOWED BY THE PATRIOTS IN A SEASON

Rush TDs Allowed	Season(s)
5	1991
6	. 2017, 2016, 2014, 2009 and 1999
7	2007, 2001, 1966
8	2015, 2008, 1998, 1977

FORCING THE ISSUE

The Patriots lead the NFL with a +194 turnover margin since the 1994 sea-

NFL TURNOVER MARGIN SINCE 1994

Team	Turnover Margin
New England	+194
Kansas City	+137
Green Bay	+99

RED ZONE TAKEAWAYS

The Patriots defense led the NFL in 2017 with six takeaways in the red zone. Baltimore was second with five takeaways in the red zone.

PATRIOTS DEFENSIVE TAKEAWAYS IN THE RED ZONE

- 1. DL Trey Flowers forced a fumble that was recovered by LB Elandon Roberts vs. Carolina (10/1) when the Panthers reached the New England 13-yard
- 2. CB Malcolm Butler forced a fumble at the 1-yard line that resulted in a touchback at the New York Jets (10/15).
- 3. LB Marquis Flowers forced a fumble that was recovered by DB Patrick Chung at Oakland (11/19) after the Raiders reached the New England 15-
- 4. CB Stephon Gilmore intercepted a pass in the end zone vs. Miami [11/26] after the Dolphins reached the New England 15-yard line.
- 5. LB Eric Lee intercepted a pass at the 1-yard line at Buffalo (12/3) after the Bills reached the New England 6-yard line.
- 6. DB Duron Harmon intercepted a pass in the end zone at Pittsburgh [12/17] with five seconds to play after the Steelers reached the New England 7-yard line.

Additionally, DB Duron Harmon intercepted a pass in the end zone vs. Houston [9/24] on a pass from Houston's 46-yard line, and DB Jonathan Jones intercepted a pass vs. the LA Chargers at the New England 1-yard line on a pass from the 23-yard line.







BLOCK PARTY

The Patriots blocked kicks in three straight weeks in 2017. DL Cassius Marsh blocked a field goal vs. Atlanta (10/22) followed by DL Lawrence Guy blocking a field goal vs. LA Chargers (10/29). Then RB Rex Burkhead blocked a punt at Denver (11/12). It tied for the best stretch of blocked kicks for the Patriots under Bill Belichick. In 2014, they had three straight games with a block. RB Brandon Bolden blocked a punt at San Diego (12/7), LB Jamie Collins blocked a field goal vs. Miami (12/14) and DL Vince Wilfork blocked a field goal at the NY Jets (12/21).

BLOCKED KICKS SINCE 2014

Team	Blocked Kicks Since 2014
Philadelphia	
New England	13 (8 FGs, 2 XPs & 3 Punts)
Miami	
Baltimore	
L.A. Rams	

FIRST FAKE PUNT SINCE 2004

Nate Ebner took a direct snap on a fake punt play vs. Miami [11/26] that resulted in a first down. It is the first fake punt attempt for the Patriots since the team ran a fake punt vs. Cincinnati on Dec. 12, 2004, when Larry Izzo was stopped for no gain.

MOST SAFETIES SINCE 2015

Team	Safeties since 2015
New England	6
Arizona	
Detroit	
Indianapolis	
Seattle	
L.A. Rams	

SAFETY DANCE

LB Brandon King tackled Chargers PR Travis Benjamin in the end zone on a punt return for a safety vs. LA Chargers on Oct. 29, 2017. The Patriots recorded the NFL's first safety on a punt since the New Orleans Saints recorded a safety on a punt at Tennessee on Sept. 21, 2003. It was the Patriots first special teams safety since Dec. 9, 1979, when the Jets fumbled a snap on a punt out of the end zone. It marked the second time in team history that they recorded a safety on a punt return. On Oct. 31, 1965, at the San Diego Chargers. DB Jay Cunningham tackled a Chargers player in the end zone during a punt return.

OFFENSE

TAKING CARE OF BALL PAYS OFF

Since 2002, the Patriots are an NFL-best 122-18 when throwing no interceptions.

ZERO INT GAMES

Team	Games with O Ints	W-L-T	Win Pct.
New Englan	d140.	122-18-0	871
Kansas City	127	83-44-0	654
Green Bay .	115	96-18-1	839
Jacksonville	114	70-44-0	614
Seattle	114	83-30-1	732
San Francis	co113	75-37-1	668
Minnesota .	112	75-36-1	674
Indianapolis	112	90-22-0	804
Philadelphia	111	81-30-0	730
Atlanta	108	79-28-1	736
New Orleans	s 108	83-25-0	769

PROTECTING THE BALL

Since 2008, the Patriots lead the NFL with 67 regular-season games without turning the ball over. The Patriots are 60-7 in those games.

Team	Zero Turnover Games
New England.	67
Green Bay	57
Kansas City	55
San Francisco	48
Seattle	46

BALL SECURITY

The 2017 Patriots had just 12 turnovers (eight interceptions and four fumbles), the second fewest turnovers in the NFL in 2017 to Kansas City, who had 11, and the third fewest in New England history.

FEWEST GIVEAWAYS IN 16-GAME SEASON

Team	Year	Giveaways
San Francisco.	2011	10
New England	2010	10
New England	2016	11
Atlanta	2016	11
Kansas City	2017	11
New England	2017	12
Buffalo	2016	12
Green Bay	2014	13
New England .	2014	13
Miami	2008	13
NY Giants	2008	13





400-POINT SEASONS

The Patriots extended their NFL record to 11 straight seasons with at least 400 total points (2007-17) after finishing with 458 points in 2017. The San Diego Chargers previously held the record by scoring at least 400 points in eight straight seasons from 2004-11. The Patriots 458 points last year were second in the NFL to the 478 by the Los Angeles Rams.

SANDWICH SCORING

The Patriots scored in the final minute of the first half 11 times in 2017.

FINAL MINUTE SCORING

13-yard TD pass with 13 seconds to play at New Orleans [9/17/17] 58-yard field goal with no time remaining vs. Carolina (10/1/17) 23-yard field goal with 40 seconds to play at Tampa Bay (10/5/17) 2-yard TD pass with 9 seconds to play at NY Jets (10/15/17) 2-yard TD pass with 21 seconds to play vs. Atlanta [10/22/17] 36-yard field goal with 24 seconds to play vs. L.A. Chargers (10/29/17) 11-yard TD pass with 25 seconds to play at Denver [11/12/17] 62-yard field goal with no time remaining at Oakland [11/19/17] 39-yard field goal with 15 seconds to play at Buffalo (12/03/17) 46-yard field goal with two seconds to play at Miami [12/11/17] 5-yard TD pass with 20 seconds to play vs. NY Jets (12/31/17)

Additionally, the Patriots had an NFL-best 57 points on the first drive of the second half in 2017. Conversely, the New York Giants were last in the league with 10 points on their first possession of the second half.

RUSH TO VICTORY

Since 2000, New England is 47-1 in the regular season when a Patriot eclipses 100 yards rushing. The only loss during the Bill Belichick era came at Miami on Dec. 20, 2004, when Corey Dillon rushed for 121 yards on 26 carries and the Patriots lost to the Dolphins, 29-28. Since then, New England is 34-0 with a 100-yard rusher. In 2017, RB Dion Lewis rushed for 112 vards on 15 carries in a Patriots 35-17 win over Miami [11/26/17] and 129 on 24 carries vs. Buffalo (12/24/17).

30 CATCHES, 30 CARRIES

The 2017 New England Patriots became the first team to have three running backs with 30 receptions and 30 carries since 1989 when the Atlanta Falcons and the New York Jets had three such players. RB Dion Lewis had 180 carries and 32 receptions, RB James White had 43 rushes and 56 receptions and RB Rex Burkhead had 64 rushes and 30 receptions.

NEW NFL PICK RECORD

The Patriots set an NFL record by throwing just two interceptions in 2016. The previous NFL record for fewest interceptions thrown in a season by an NFL team since the 1970 merger was five. The 2016 Patriots had just two interceptions in 550 pass attempts.

FEWEST INTERCEPTIONS IN A SEASON

Team	Year	Int.	Pass Attempts
New England	.2016 .	2	550
New England	2010		507
San Francisco	2011		451
Kansas City	1990		449
NY Giants	1990		398
Green Bay	1966	5	318
Cleveland	1960	5	264

THREE 1.000-YARD PLAY

The Patriots had three players with 1,000-plus yards in scrimmage yards in the same season for the first time in franchise history in 2017 with WR Brandin Cooks (1,122), TE Rob Gronkowski (1,084) and RB Dion Lewis (1,110).

TWO 1.000-YARD RECEIVERS

Rob Gronkowski [1,084] and Brandin Cooks [1,082] both reached 1,000 yards in 2017. It is the sixth time that the Patriots have had two players reach 1,000 yards in a season. Kansas City and Detroit were the only other teams in 2017 with two 1,000-yard receivers.

TWO 1,000-YARD PATRIOTS RECEIVERS

Year		<u>Players</u>
2017	Brandin Cooks (1,082) and Rob Gronkowski (1,084)
2011	. Wes Welker (1,569) and Rob Gronkowski (1,327
2009	Wes Welker (1,348) and Randy Moss (1,264)
2008	Wes Welker (1,165) and Randy Moss (1,008)
2007	Wes Welker (1,175) and Randy Moss (1,493)
1979 F	Harold Jackson (1 013) and Stanley Morgan (1 0021

TWO SCORE 2 RECEIVING

The Patriots had two players finish with two receiving touchdowns with WR Chris Hogan and WR Brandin Cooks each scoring on two passes in the win vs. Houston (9/24/17). It is the first time the Patriots have had two players finish with two touchdowns since Oct. 28, 2012, when TE Rob Gronkowski and WR Wes Welker each had two touchdown receptions against the Rams in London.

GAMES UNDER TOM BRADY WHERE THE PATRIOTS HAD TWO PLAYERS WITH AT LEAST TWO TOUCHDOWN RECEPTIONS

Game	Players With at Least Two Touchdown Receptions
Sept. 24, 2017 vs. Ho	uston Brandin Cooks (2) and Chris Hogan (2)
Oct. 28, 2012 at St. L	ouisRob Gronkowski (2) and Brandon Lloyd (2)
Sept. 25, 2011 at Buf	falo Rob Gronkowski (2) and Wes Welker (2)
Nov. 25, 2010 at Detr	roitDeion Branch (2) and Wes Welker (2)
Oct. 18, 2009 vs. Ten	nessee Randy Moss (3) and Wes Welker (2)
Oct. 21, 2007 at Miar	niRandy Moss (2) and Wes Welker (2)







THE NUMBERS

3

The Patriots blocked kicks in three consecutive games in 2017 with Cassius Marsh blocking a FG vs. Atlanta (10/22/17), Lawrence Guy blocking a FG vs. LA Chargers (10/29/17) and Rex Burkhead blocking a punt at Denver [11/12/17].

The 2017 Patriots had four rookie free agents make the 53-man opening day roster - DL Adam Butler, OL Cole Croston, TE Jacob Hollister and LB Harvey Langi. It is the third-most rookie free agents in the Bill Belichick era. The Patriots had six rookie free agents make the team in 2013 and five in 2000.

The 2017 Patriots defense finished the 2017 season by not allowing a fourth quarter touchdown in the final five games. In 14 of 16 games they allowed eight points or less in the fourth quarter.

The 2017 Patriots finished with a 6-2 record against teams that had a winning

The Patriots defense had six red zone takeaways in 2017, the most in the NFL. Baltimore was second with five.

The Patriots are the only team that has made the playoffs in each of the last nine seasons (2009-17).

<u>11</u>

The Patriots scored in the final minute of the first half in 11 of 16 games in

From 2016-17, the Patriots had a streak of 14 straight road wins, second best in NFL history to the 18 straight road wins by San Francisco.

<u>15</u>

The Patriots have had a rookie free agent make the 53-man opening day roster for 15 straight seasons, the third-longest streak behind the Chargers (22) and Colts (20).

18

The Patriots have 18 first-team All-Pro selections via the draft since 2000, which ranks behind only Carolina (19) over that span. <u>17</u>

The Patriots have gone 17 straight seasons without being swept by a division opponent after beating each of the AFC East teams in 2017, extending the longest such streak since the 1970 NFL merger.

The Patriots have won nine or more games in 17 straight seasons, the most in the NFL.

<u>22</u>

The Patriots have scored on the final possession of the first half and the opening possession of the second half 22 times since 2009, first in the NFL. New Orleans is second with 16 such occurrences.

48

The Patriots finished tied with Philadelphia for first in the NFL with 48 offensive touchdown drives in 2017.

The Patriots are 51-13 (.797) against NFC teams since re-alignment in 2002, the best inter-conference record in the NFL during that time.

<u>62</u>

Stephen Gostkowski kicked a Patriots record 62-yard field goal in Mexico City against Oakland on Nov. 19, 2017. His previous long was from 58 yards earlier this season vs. Carolina (10/1/17).

<u>76</u>

Rob Gronkowski and Tom Brady have connected on 75 touchdown passes. It is the second-most connections between a quarterback and a tight end in NFL history and is fifth overall between quarterbacks and pass-catchers.

TOM BRADY BY THE NUMBERS

<u>1.1</u>

Tom Brady has the lowest interception percentage since 2015 with a 1.1 percentage. He has thrown just 18 interceptions on 1,676 pass attempts during

Brady is the only QB with five Super Bowl wins. He joined Hall of Fame DL Charles Haley (5) as the only other NFL player with five Super Bowl wins.

Brady won his eighth conference title in 2017. He moved past DL Mike Lodish for the most Super Bowls played with seven in Super Bowl Ll. Lodish played in six (four with Buffalo and two with Denver).

BY THE NUMBERS TOM BRADY

12

Brady played in his 12th conference championship game in 2017, the most in NFL history. Gene Upshaw and George Blanda (10) are second for most conference championship game appearances.

Brady set a Super Bowl record with 16 straight pass completions in Super Bowl XLVI vs. the New York Giants.

The longest streak of consecutive pass completions by Brady in a regular season game (Sept. 10, 2015 vs. Pittsburgh), a team record.

90.2

The percent of quarterback keepers converted by Brady (111 of 123) for first downs (84-of-92 on third-and-2 or less and 27-of-31 on fourth-and-2 or less).

<u>505</u>

Brady set a Super Bowl record with 505 passing yards in Super Bowl LII, breaking the record of 466 yards he set the previous year in Super Bowl LI.

4,577

Brady led the NFL in 2017 with 4,577 yards at age 40 to become the oldest player to lead the NFL. The previous oldest player to lead the league in passing was Fran Tarkenton with 3,468 yards in 1978 at age 38 with Minnesota.

HE KRAFT ERA

5

The number of Super Bowl championships the Patriots have won since Robert Kraft purchased the team in 1994. That mark is the highest total in the NFL over that span.

The number of conference championships the Patriots have won since Robert Kraft purchased the team in 1994, an NFL record for most conference championships as an owner.

17

The number of division championships won by the Patriots since Kraft purchased the team in 1994.

The number of playoff seasons earned by the Patriots in the 24 seasons since Robert Kraft purchased the team.

44

The number of playoff games the Patriots have appeared in since 1994, the most in the NFL. Green Bay has the second most with 36.

<u> 266</u>

The number of consecutive home games that have been sold out, including all playoff and preseason games dating back to the 1994 season opener.

<u> 299</u>

The number of games the Patriots have won since Robert Kraft purchased the franchise in 1994. Prior to Kraft's ownership, the team had won 225 total games in its entire 34-year history from 1960-93.

BELICHICK ERA

Bill Belichick (279 wins) is in third place on the NFL wins list.

Bill Belichick is the first coach to lead his team to four 500-point seasons (2007, 2010-12).

Bill Belichick has won five Super Bowls as a head coach, the most Super Bowl wins by a head coach in NFL history.

The number of 14-win seasons by Bill Belichick, the most among all NFL coach-

Super Bowl LII was Belichick's 11th Super Bowl overall, including eight as a head coach and three as an assistant coach.





24TH SEASON AS HEAD COACH • 44TH NFL SEASON

Overall Record: 279-129 [.684] • Regular Season: 251-118 [.680] • Postseason: 28-11 [.718] With Patriots overall (2000-18): 242-84 [.742]

Super Bowl Titles: 7 (86, 90, 01, 03, 04, 14, 16) • **Conf. Titles:** 11 (86, 90, 96, 01, 03, 04, 07, 11, 14, 16,17) **Division Titles:** 22 (75, 78, 86, 89, 90, 96, 98, 01, 03, 04, 05, 06, 07, 09, 10, 11, 12, 13, 14, 15, 16, 17)



Bill Belichick is the only head coach in NFL history to win five Super Bowl titles. He won more regular season games (123) and more games overall (136) during a 10-year stretch (2002-11) than any other coach in NFL history. In the 2007 season, Belichick led the Patriots to the fourth undefeated and untied regular season in NFL history and the first since the NFL established a 16-game schedule in 1978. His 44 consecutive years as an NFL coach are second in NFL history to 45 by Dick LeBeau.



HIGHEST WINNING PCT.

Bill Belichick has recorded 279 career wins, which is third in NFL history. Belichick owns a career winning percentage of .684 which is the highest all-time, in NFL history.

TOP WINNING PERCENTAGE AMONG HEAD COACHES WITH AT LEAST 160 WINS (INCL. POSTSEASON)

Head Coach	Team(s)	Years	W	L	Т	PCT.
1. Bill Belichick	.CLE/NE	. 1991-95,2000-18	279	129	0.	.684
2. George Halas	Chicago	. 1920-29,33-41,46-55,58	8-67324.	. 151	.31 .	.682
3. Don Shula	.BLT/MIA	. 1963-95	347 .	173	6.	.666
		.1921-53				
NOTE: Winning pe	rcentage calculated	d using current NFL rules, co	unting a tie as	a half-w	in, half-	loss.

MOVING ON UP

Bill Belichick ranks third all-time in NFL history with 278 career wins.

MOST WINS NFL COACHES

Head Coach	Team(s)	Years	W	L	Т
1. Don Shula	BLT/MIA	1963-95	347	. 173	.6
2. George Halas	Chicago	192029, 3341, 46-55, 5867	324	.151	31
3. Bill Belichick	.CLE/NE	1991-95,2000-18	279	129	. 0
4. Tom Landry	Dallas	1960-88	270	.178	.6
5. Curly Lambeau.	GB/CHI/WAS	1921-53	229	.134	22
•					

WHAT TO LOOK FOR IN 2018

- ★ Belichick has an NFL-best five Super Bowl championships as a head coach. If he wins one more championship, he will join George Halas and Curly Lambeau as the only NFL coaches with six championships since the league began postseason play in 1933.
- ★ Belichick entered the 2018 season tied for third all-time with Tom Landry with 250 career regular season wins, behind Don Shula (328) and George Halas (318). The 27-20 opening day win vs. Houston pushed him past Landry.
- ★ Belichick's 15 division titles are the most in NFL history. Don Shula and Tom Landry are second with 13 division crowns.
- ★ Belichick can extend his NFL record with a 10th consecutive division title. Four other coaches are tied for second with six straight division titles.
- Belichick enters 2018 with 17-straight winning seasons, second-most behind Tom Landry with 20 (1966-85).
- ★ Belichick has 15 straight 10-win seasons, an NFL record. George Seifert is second with eight (1989-96).
- ★ Belichick owns the NFL record with 15 11-win seasons. Don Shula is second with 13.
- ★ Belichick has the NFL record with 12 12-win seasons. Don Shula is second with eight.
- ★ Belichick is the only head coach in NFL history with seven seasons of 13-plus wins. George Seifert is second with four 13-win seasons.
- ★ Belichick has five 14-win seasons, an NFL record. George Seifert is second with three 14-win seasons.

SUPER SUCCESS

Bill Belichick has won five Super Bowls, the most by a head coach

MOST SUPER BOWL VICTORIES

Head Coach	Team	Titles				Se	asons
Bill Belichick .	. New England .	5	. 2001,	2003,	2004,	2014,	2016
Chuck Noll	.Pittsburgh	4		. 1974	, 1975,	1978,	1979
Joe Gibbs	.Washington	3			.1982,	1987,	1991
Bill Walsh	.San Francisco.	3			.1981,	1984,	1988

NOTE: Sorted by most recent championship. Super Bowls have determined NFL champion since 1966.

11 SB APPEARANCES

Super Bowl LII was Bill Belichick's 11th Super Bowl in his career, the most appearances by an NFL coach in history.

MOST SUPER BOWL APPEARANCES AS A HEAD COACH OR ASSISTANT

Head Coach	Super Bowls
Bill Belichick11	(eight as a head coach)
Dan Reeves	.7 (four as a head coach)
Don Shula	6 (six as head coach)
Tom Landry	. 5 (five as a head coach)
Chuck Noll	.5 (four as a head coach)
Marv Levy	.5 (four as a head coach)





EIGHT CONFERENCE TITLES ARE THE MOST IN SUPER BOWL ERA

The 2017 AFC Championship was Bill Belichick's eighth conference championship, the most in NFL history during the Super Bowl era (since 1966).

MOST CONFERENCE CHAMPIONSHIPS BY A HEAD COACH IN SUPER BOWL ERA

HEAD COACH	TEAM	#	SEASONS	SUPER BOWL APPEARANCES
Bill Belichick	New England	8	. 2001, 2003, 2004, 2007,	XXXVI, XXXVIII, XXXIX, XLII,
			2011, 2014, 2016, 2017	XLVI, XLIX, LI, LII
Don Shula	BLT/MIA	6	1968, 1971, 1972, 1973, 1982, 1984	III, VI, VII, VIII, XVII, XIX
Tom Landry	Dallas	5		V, VI, X, XII, XIII
Joe Gibbs	Washington	4	1982, 1983, 1987, 1991	XVII, XVIII, XXII, XXVI
Bud Grant	Minnesota	4	1969, 1973, 1974, 1976	IV, VII, IX, XI
Marv Levy	Buffalo	4	1990, 1991, 1992, 1993	XXV, XXVI, XXVII, XXVIII
Chuck Noll	Pittsburgh	4	1974, 1975, 1978, 1979	IX, X, XIII, XIV
Dan Reeves	DEN/ATL	4	1986, 1987, 1989, 1998	XXI, XXII, XXIV, XXIII

ELITE COMPANY

Bill Belichick is one of four NFL head coaches to win five or more championships since the league began postseason play in 1933, but the only one to win five Super Bowls.

HEAD COACHES WITH FOUR OR MORE NFL TITLES

Coach	NFL Titles	Championship Teams
George Halas .	6	Chicago(1921, 33, 40, 41, 46, 63)
Curly Lambeau	6	Green Bay(1929, 30, 31, 36, 39, 44)
Bill Belichick .	5New E	England (SB XXXVI, XXXVIII, XXXIX, XLIX, LI)
Vince Lombard	i 5	

POSTSEASON APPEARANCES

Belichick coached in his NFL record 37th postseason game in the 2017 AFC Divisional Playoff game against Tennessee to move past Tom Landry and Don Shula. He has now coached in 39 postseason games.

MOST POSTSEASON GAMES AS A HEAD COACH

Head Coach	Team(s)	Games
Bill Belichick	CLE/NE	39
Tom Landry	Dallas	36
Don Shula	BLT/MIA	36
Chuck Noll	Pittsburgh	24
Mike Holmgren	GB/SEA	24
Joe Gibbs	Washington	24

12 CONFERENCE CHAMPIONSHIP GAMES

Belichick reached his 12th conference championship game as a head coach in 2017 to extend his record for the most since the 1970 merger.

MOST CONFERENCE CHAMPIONSHIPS AS A HEAD COACH

Head Coach	Conference Championships
Bill Belichick	
Tom Landry	
Don Shula	
Chuck Noll	
John Madden	
Bill Cowher	

MOST POSTSEASON WINS

Belichick earned his NFL-record 21st postseason victory after defeating the Indianapolis Colts in the AFC Championship Game on Jan. 18, 2015.

MOST PLAYOFF WINS BY AN NFL HEAD COACH

WOOTT EATOIT WING BY ANTICE TEAD COACT				
COACH	TEAM(S)	WINS		
	CLE/NE	28		
Tom Landry	Dallas			
Don Shula	BLT/MIA			
Joe Gibbs	Washington			
Chuck Noll	Pittsburgh			

BEST POSTSEASON RECORDS IN NFL HISTORY (Minimum 10 Games)

HEAD COACH	TEAM	W	L	PCT.
Vince Lombardi	. GB/WAS		1	900
Tom Flores	. Oakland		3	727
Bill Belichick	CLE/NE	28 .	. 11	718
Bill Walsh	. San Francisco	10	4	714
Joe Gibbs	. Washington	17	7	708
Jimmy Johnson	. DAL/MIA		4	692

POSTSEASON APPEARANCES

Bill Belichick has led his teams to 16 postseason berths, which is third all-time among NFL head coaches.

NFL HEAD COACHES WITH THE MOST POSTSEASON BERTHS

Head Coach	Playoff Seasons
Don Shula	19
Tom Landry	18
Bill Belichick	16

DIVISION TITLES RECORD

Belichick guided the Patriots to the AFC East title in 2017. His 15 division titles are the most by a head coach in NFL history. Shula and Tom Landry are second with 13 titles.







MOST CONSEC. DIVISION TITLES

Belichick is the first NFL coach to lead his team to nine consecutive division titles after claiming the title in 2017. Paul Brown (1950-55), Tom Landry (1966-71), Bud Grant (1973-78) and Chuck Noll (1974-79) led their teams to six straight titles.

NFL COACHES WITH THE MOST CONSECUTIVE DIVISION TITLES

Head Coach	Team	Consec. Div. Titles (Years)
Bill Belichick	. New England	
Paul Brown	Cleveland	
Tom Landry	Dallas	6 (1966-1971)
Bud Grant	Minnesota	6 (1973-1978)
Chuck Noll	Pittsburgh	6 (1974-1979)

SUPER COMEBACK

Belichick coached the Patriots back from a 25-point deficit to win Super Bowl LI. A comeback of that magnitude is extremely rare. There had been 2,656 games where a team led by 25 points or more in NFL history, including the postseason. Teams leading by 25 have recorded 2,647 wins, 7 losses and 2 ties, a winning percentage of .997.

PATRIOTS RENAISSANCE

Once head coach Bill Belichick implemented his coaching design on the Patriots, his approach has given him the best record of any NFL head coach who has coached over 40 games since 2001 (including the postseason).

NFL COACHES RECORDS SINCE 2001

Coach	Team(s)	W	L	T	Pct.
Bill Belichick	.New England	237	73	0	765
Tony Dungy	TB/IND	101	41	0	711
Jim Harbaugh	San Francisco	49	22	1	688
Bill Cowher	Pittsburgh	70	35	1	665
Mike Tomlin	Pittsburgh	124	67	1	648
Mike McCarthy	Green Bay	132	78	1	628
Pete Carroll	Seattle	88	54	1	619
Mike Martz	St. Louis	46	29	0	613
Bruce Arians	Arizona	50	32	1	608
Andy Reid	PHI/KC	178	116	1	605
Dan Quinn	Atlanta	32	22	0	593
Sean Payton	New Orleans	112	77	0	593

3X COACH OF THE YEAR

The Associated Press named Bill Belichick the NFL's Coach of the Year in 2010, the third time that Belichick earned the honor. He was also named Coach of the Year following the 2003 and 2007 seasons, joining Don Shula [4-time winner] and Chuck Knox as the only three-time winners.

ABOVE THE CENTURY MARK

Bill Belichick has an overall record of 279-129. He joins Don Shula and George Halas as the only coaches with 100 more wins than losses.

MOST WINS AMONG NFL COACHES

Head Coach	Team(s)	W	L	T
Don Shula	BLT/MIA	347	173	6
George Halas	Chicago	324	151	31
Bill Belichick	CLE/NE	279	129	n

200 WINS WITH PATS

Belichick now has 215 career regular season wins with the Patriots, the fourth most regular season wins with one team.

NFL HEAD COACHES WITH THE MOST WINS WITH ONE TEAM

Coach	Team	W	L	T
George Halas				
Don Shula	Miami	257	133	2
Tom Landry	Dallas	250	162	6
Bill Belichick	New England	.215	74	0
Curly Lambeau	Green Bay	209	104	21
Chuck Noll	Pittsburgh	. 193	148	1

BETTER THAN AVERAGE

Belichick has led the Patriots to 17 straight seasons with a winning record (2001-2017), second all-time behind Tom Landry (1966-85), whose Dallas Cowboys accomplished the feat 20 times from 1966-85.

MOST CONSECUTIVE SEASONS WITH A WINNING RECORD

Head Coach	Team	Years
Tom Landry	.Dallas	20 - 1966-1985
Bill Belichick	New England	.17 - 2001-2017
Curly Lambeau .	.Green Bay	14 - 1934-1947
Curly Lambeau .	.Green Bay	.12 - 1921-1932
George Halas	.Chicago	10 - 1933-1942
John Madden	Oakland	10 - 1969-1978

CAREER MILESTONE

Belichick is just the sixth NFL head coach to reach 200 career regular-season victories and his 251 regular-season wins are the third-most regular season wins all-time.

MOST REGULAR-SEASON WINS, NFL HEAD COACHES

Head Coach	Team(s)	W	L	T
Don Shula	.BLT/MIA	. 328 .	. 156 .	6
George Halas	.Chicago	. 318 .	. 148 .	6
Bill Belichick	. CLE/NE	.251	118.	0
Tom Landry	. Dallas	. 250 .	. 162 .	6
Curly Lambeau	.GB/CHI/WAS	. 226 .	. 132 .	22

DIVISIONAL SUCCESS

HEAD COACHES WITH THE HIGHEST WINNING PERCENTAGE AGAINST DIVISION OPPONENTS

(Since 1970 - Minimum 60 Games)

Head Coach	Team(s)	W	L	Т	Win Pct.
Mike McCarthy	.Green Bay	51 .	21	. 1 .	705
George Allen	.L.A. Rams/WAS	42 .	18	. 2 .	700
Bud Grant	. Minnesota	69 .	31	.1.	688
Tom Landry	. Dallas	101.	46	.О.	687
Bill Belichick	. CLE/NE	.99 .	51	.0	666
Marty Schottenheimer	.CLE/KC/SD/WAS	95 .	51	.О.	651

HEAD COACHES WITH THE MOST WINS AGAINST DIVISION OPPONENTS SINCE 1970

Head Coach	Team(s)	Wins vs. Div. Opponents
Don Shula	.Miami	132
Tom Landry	.Dallas	101
Bill Belichick	.CLE/NE	
Dan Reeves	.DEN/NYG/ATL	95
Marty Schottenheimer	.CLE/KC/SD/WAS	95

500+ FOR 3 STRAIGHT YEARS

Belichick is the first head coach in NFL history to lead a team to three straight 500-point seasons (2010-12) and four overall (2007-589, 2010-518, 2011-513 and 2012-557). St. Louis is the only other team to have done it three times (1999-526, 2000-540, 2001-503).






M O TNEWS

CAREER NOTES

Tom Brady has guarterbacked the Patriots to victories in 197 of his 252 career regular-season starts, compiling a .782 winning percentage and giving him the best record of any quarterback in the Super Bowl era (since 1966). Brady's 155 career wins in his first 200 starts are the most in NFL history. Peyton Manning is second with 136 wins in his first 200 career starts.





RECORDING SUCCESS

TOP WINNING PERCENTAGE IN SUPER BOWL ERA (Since 1966, Minimum 50 Starts, Regular Season Only

Player	Team(s)	Years	W	L	Т	Pct.
1. Tom Brady	New England	.2000-18 .	197	.55 .	. 0.	782
2. Roger Staubach	Dallas	. 1969-79	85	.29.	.0	746
3. Joe Montana	SF/KC	. 1979-94.	117	.47 .	0	713

ACTIVE QUARTERBACKS WINNING PERCENTAGE

Minimum 32 Starts (two full seasons), Regular Season Only

Quarterback	Team(s) V	V L	T	Pct.
1. Tom Brady	New England19	755	0	.782
2. Ben Roethlisberger	Pittsburgh13	5 63	1.	681
3. Russell Wilson	Seattle6	5 31	1.	675
4. Dak Prescott	Dallas 2	2 11	0.	667
5. Aaron Rodgers	Green Bay9!	5 48	0.	664
6. Andrew Luck	Indianapolis 43	3 28	0.	605
7. Joe Flacco	Baltimore 93	3 62	0.	600
8. Matt Ryan	Atlanta 9	5 64	0.	597
9. Andy Dalton	Cincinnati 6	4 44	2.	590
10. Alex Smith	SF/KC/WAS .8	9 62	1.	589

12 AFC CHAMPIONSHIP GAME APPEARANCES

The Patriots have reached 12 conference championship games in the Tom Brady - Bill Belichick era (since 2001 with Brady starting at QB). The Patriots have made 12 title games in the 16 seasons with Brady as the starter.

WHAT TO LOOK FOR IN 2018

- If Brady reaches 30 or more touchdowns passes in 2018, he will become just the fourth player in NFL history with 30 or more touchdown passes in eight seasons, joining Brett Favre (9), Peyton Manning (9) and Drew Brees (9).
- Brady is tied with Peyton Manning, Drew Brees and Aaron Rodgers with four seasons with 35 or more touchdowns and needs to reach 35 touchdowns in 2018 for his fifth season with 35 or more touchdowns, for the most in NFL history.
- Brady has passed for 4,000 yards nine times in his career and if he reaches 4,000 yards in 2018, he will be the third player to reach ten seasons with 4,000 yards, joining Peyton Manning (14) and Drew Brees (12).
- Brady led the NFL with 36 touchdowns passes in 2015, his fourth time leading the NFL in passing touchdowns. He tied Drew Brees, Len Dawson, Brett Favre, Peyton Manning, Johnny Unitas and Steve Young for most seasons leading the NFL in touchdown passes.
- ★ Brady has 224 career victories (regular season and postseason) and needs two wins to move past Adam Vinatieri (225) for the most wins all-time by an NFL player.
- Brady enters 2018 with 13 regular-season wins at age 40 or older, tied with Brett, Favre for the NFL record
- ★ Brady has 562 touchdowns overall (491 in the regular season and 71 in the postseason) and needs 18 touchdown passes to move past Peyton Manning (579) to become the all-time leader in touchdown passes.
- Brady has thrown touchdowns to 69 different players in his career, one behind Vinny Testaverde's NFL-record 70 different TD targets.
- ★ Brady is tied with Drew Brees for third all-time with 491 regular season touchdowns and needs nine touchdowns to become the third player to reach 500 touchdowns. He would join (Peyton Manning-539) and (Brett Favre-508).

WHAT TO LOOK FOR IN 2018

- Brady has 66,436 career passing yards. He needs 3,564 yards to become the fourth QB in NFL history with 70,000 career passing yards.
- ★ Brady has 82 300-yard games and needs eight more to become the third NFL player with 90 300-yard games, joining Drew Brees (110) and Peyton Manning
- ★ Brady is tied with seven other NFL players with two games with six or more touchdowns and needs one 6-TD game to tie Peyton Manning, who had three games with six or more touchdowns
- ★ Tom Brady has won 30 Player of the Week awards to set the NFL record for the most Player of the Week honors, and he also leads with 10 Player of the Month
- ★ Brady leads the NFL with 55 career games with three touchdown passes and no interceptions.
- ★ Brady has started 252 regular season games at quarterback. If he starts all 16 games in 2018 he will move past Peyton Manning (265) and be second all-time with 267 starts, behind Brett Favre (298).
- ★ Brady has played in 254 regular season games, which is fifth all-time among NFL quarterbacks. If he plays in all 16 games in 2018 he will move into third place all-time with 269 games played among NFL quarterbacks, behind George Blanda (340) and Brett Favre (302).
- ★ Brady is in his 19th season in 2018 with the Patriots. He joins Jim Marshall [19-Minnesota], Bruce Matthews [19-Houston/Tennessee], Darrell Green (20-Washington), Jackie Slater (20-LA Rams) and Jason Hanson (21-Detroit) as the only players with at least 19 seasons played with one NFL team.
- ★ Brady (13) needs one more Pro Bowl berth to join Tony Gonzalez (14), Peyton Manning (14), Bruce Matthews (14) and Merlin Olsen (14) as the only NFL players with at least 14 Pro Bowl berths.







ALL-TIME WINS LEADER

MOST CAREER WINS BY A STARTING NFL QUARTERBACK (Including Playoffs)

Quarterback	Team(s)	Wins
Tom Brady	New England .	224 (197 reg. season/27 postseason)
Peyton Manning	IND/DEN	200 [186 reg. season/14 postseason]
Brett Favre	ATL/GB/NYJ/MIN	I199 (186 reg. season/13 postseason)
John Elway	Denver	162 (148 reg. season/14 postseason)

MOST GAMES OVER .500 (Including Playoffs)

Quarterback	Games Over .500	W	L	T
Tom Brady	159	224	65	0
	108			

NEARING OVERALL WINS MARK

Brady's 224 career wins are an NFL record by a quarterback and second alltime behind Adam Vinatieri. A win this week against the Jaguars will move him into a tie for the most wins by an NFL player.

MOST WINS BY AN NFL PLAYER (Including Playoffs)

Player	Wins
Adam Vinatieri	
Tom Brady	. 224
George Blanda	. 218
Jerry Rice	. 211
Gary Anderson	. 210
Peyton Manning	. 201
Brett Favre	
Morten Andersen	. 194

PILING UP THE WINS

MOST REGULAR SEASON WINS BY A QB IN NFL HISTORY (Regular Season Only)

Name	W	L	Т	PCT.
Tom Brady	. 197	55	0	782
Brett Favre	. 186.	112	0	624
Peyton Manning	. 186.	79	0	702
John Elway	. 148.	82	1	643
Dan Marino	. 147.	93	0	613
Drew Brees	. 142.	107	0	570
Ben Roethlisberger	. 135.	63	1	681
Fran Tarkenton	. 124.	109	6	531
Johnny Unitas	.119.	64	4	647
Joe Montana	.117.	47	0	713

MVP AWARDS

Brady was named the 2017 MVP for the third time in his career. He is one of five NFL players to win the honor at least three times.

MOST NFL MVP AWARDS

Player	MVP Awards	Years
Peyton Manning		2003, 04, 08, 09, 13
Tom Brady		
Jim Brown		
Brett Favre		
Johnny Unitas		1959, 64, 67

NFL FRANCHISE WINS LEADER

Brady has 197 career regular season wins with the Patriots, the most by a starting quarterback with one team. Brady set the record with his 161st win in his 208th game, breaking Brett Favre's record of 160 wins with the Packers [253 starts].

MOST WINS AS A STARTING QB FOR ONE TEAM

Player	Team	Wins
Tom Brady	New England .	197
Brett Favre	. Green Bay	160
John Elway	. Denver	148
Dan Marino	. Miami	147
Peyton Manning	. Indianapolis	141

RECORD TITLE HOLDER

Tom Brady extended his NFL record with a 15th division championship in 2017.

Quarterback	Division Titles
Tom Brady	15
Peyton Manning	
Joé Montana	9

BRADY'S COMEBACKS

Brady has engineered 54 career game-winning performances to lead his team to a victory from a fourth quarter deficit or tie.

TIME REMAINING PASSING STATISTICS								
DATE	OPP.							INT FINAL
DATE		40.00	IN REG.	<u> </u>	CIVIP	100	חו	024-20
								027-24
								036-33
								0 (ot) 34-28
11/27/16at.	.NYJ	13-17	10:17	15		132	1 .	022-17
								127-26
10/25/15	.NYJ	16-17	15:00	17 .	14 .	150	2	030-23
								028-24
01/10/15	.BAL*.	28-28	15:00	8		72	1 .	035-31
12/21/14at.	.NYJ	10-13	15:00	6	3 .	26.	0	117-13
12/07/14at.	.SD	13-14	15:00	8	7 .	112	1 .	023-14
12/08/13	.CLE	3-19	15:00	20	16 .	142	2	027-26
12/01/13at.	.HOU	21-24	15:00	12	8 .	87.	0	034-31
11/24/13								
								030-27
09/08/13at.	RUF	20-21	4:31	7	7	36	n	n 23-21
10/21/12	NY.I	23-26	1:37	9	13	95	n	O. (ot) 29-26
09/30/12 at	RUE	21-21	15:00	7		78		0 52-28
								123-20
								027-24
								020-16
10/ 10/ 11	.DAL	. 10-ن. 10 م	40.40			0/	. ا	031-27
12/19/10	.68	21-27	13:49	b		82	1 .	031-2/
11/25/10at.	.DEI	24-24	15:00	b	5.	86.	2	045-24
								1(ot) 23-20
								025-24
								038-35
								027-24
								031-28
								024-20
								124-21
								028-21
11/26/06	.CHI	10-10	14:46	7 .	6 .	98.	1 .	0 17-13
								1 19-17
								023-16
								021-16
10/09/05at	.ATL	28-28	3:52	2 .	2 .	17.	0 .	0 31-28
09/25/05at	.PIT	10-13	14:19	12		167	0 .	023-20
02/06/05	.PHI**	14-14	15:00	4	2 .	33.	0 .	024-21
10/03/04at	.BUF	17-17	15:00	4	2 .	8.	1 .	031-17
02/01/04	.CAR**	29-29	1:08	5	4 .	47.	0	032-29
01/10/04	.TEN*.	14-14	15:00	11	6 .	27.	0	017-14
11/30/03at	.IND	31-31	10:21	6	3 .	31.	1 .	038-34
11/23/03at	.HOU	13-20	3:11	14		133.	1 .	O . (ot) 23-20
11/03/03at	.DEN	23-26	2:51	4	5 .	58	1	030-26
10/19/03at	.MIA	13-13	15:00	10	7 .	147	1	O(ot) 19-13
								038-30
								O(ot) 27-24
								033-30
N9/22/N2	KC.	38-38	n:nn	5	Δ	46	n	O. (ot) 41-38
02/03/02	STI **	17-17	1.21	Ω			o	020-17
01/10/02	UVK*	1/-1/	15.00	. ט דפ	 חפ	120		O. (ot) 16-13
								O. [01] 10-13
12/ 10/ U1 at	.DUF		15.00	. ۱۵ ح		ID	u	0[01] 12-9 017-16
10/06/01dt	.ועוט	14-10 16 06	0.40	. /	. ال	JO	. ∪	0 17-16 0(ot) 29-26
^-Statistics are fi	UG.	10-20	8:48	IÖ.	IJ.	I JU	I.	* * Cuper D!
-orangines alle II	om the	unie noted l	лын ине епа	oi uie ga		isiuriai Pla	ayuns	onhei. Romi





42 GAME-WINNING DRIVES

Brady has 42 game-winning drives in the fourth quarter or overtime in the regular season.

MOST GAME WINNING DRIVES IN THE FOURTH QUARTER OR OVERTIME

(Re Player	gular Season Team(s)	Since 1970) 4th Qtr Game-Winning Drives
Peyton Manning	. IND/DEN	54
Brett Favre	. GB/NYJ/M	IN43
Tom Brady	.New Englan	d42
Drew Brees	. SD/NO	
John Elway	Denver	40
Warren Moon	. HOU/MIN/S	SEA/KC35

COMEBACK KID

MOST WINS BY A QB AFTER TRAILING BY 10+ POINTS - SINCE 2000 (Including Dlayoffe)

(including Playoris)	
Player	Wins
Tom Brady	
Peyton Manning	26
Eli Manning	
Ben Roethlisberger	
Drew Brees	

DIVISION TITLE MARK

Brady extended his NFL record by leading the Patriots to their ninth straight division title in 2017.

MOST CONSECUTIVE DIVISION TITLES BY A STARTING QB

Player	Team	Consecutive Division	Titles (Years)
Tom Brady	. New England	l	2009-2017)
Terry Bradshaw	.Pittsburgh	6`	(1974-1979)
Fran Tarkenton	.Minnesota	6	(1973-1978)

NFL RECORD FOR MOST DIVISION TITLES

Player	Division Titles
Tom Brady	15
Peyton Manning	12
Joe Montana	9
Brett Favre	8
Terry Bradshaw	7
John Elway	7

A WINNING COMPARISON

Tom Brady has won 27 postseason games. Only five NFL franchises have won more playoff games than Brady: Pittsburgh (36), New England, Dallas and Green Bay (34) and San Francisco (30).

Additionally, Tom Brady and Bill Belichick have more playoff wins (27) than the Browns, Cardinals and Lions (25) in their combined seasons of existence.

RECORD AS

Overall	REG. SEASON 197-55	PLAYOFFS	
	108-18		
By Yardage Tota			37-43
Less than 200:.		4-1	41-17
200-299:		13-5	104-30
300 or more:	68-14	10-4	78-18
Other Records			
On Artificial Turf:			140-25
Temp Below 40:		14-2	54-8
Thanksgiving or I	ater: 74-18	27-10	101-28
	me: 153-17		
	Otrs: 165-10		
Passer rating >1	00.0:112-7	14-1	126-8
*-Includes eight Supe	r Bowls at neutral sites		

LATE GAME WINNER

Brady now has eight career games in which he threw a game-winning touchdown pass in the final minute of the game to turn a Patriots deficit into a Patriots win.

11/10/02 at Chicago* W 33-30
The Patriots trailed 30-25 when Brady threw a 20-yard touchdown to David Patten with 21 seconds left to give the Patriots a 33-30 win. *Champaign, III.

11/3/03 at Denver W

The Patriots trailed 26-23 when Brady threw an 18-yard touchdown to David Givens with 30 seconds left to give the Patriots a 30-26 win.

12/3/07 at Baltimore W 27-24

The Patriots trailed 24-20 when Brady threw an 8-yard touchdown to Jabar Gaffney with 44 seconds left to give the Patriots a 27-24 win.

vs. Buffalo

The Patriots trailed 24-19 when Brady threw a 16-yard touchdown to Ben Watson with 50 seconds left to give the Patriots a 25-24 win.

10/16/11 vs. Dallas W

The Patriots trailed 16-13 when Brady threw an 8-yard touchdown pass to Aaron Hernandez with 22 seconds left to give the Patriots a 20-16 win.

10/13/13 vs. New Orleans W 30-27
The Patriots trailed 27-23 when Brady threw a 17-yard touchdown pass to Kenbrell Thompkins with five seconds left to give the Patriots a 30-27 win.

12/08/13 vs. Cleveland W 27-26

The Patriots trailed 26-21 when Brady threw a 1-yard touchdown pass to Danny Amendola with 31 seconds left to give the Patriots a 27-26 win.

09/24/17 vs. Houston W 36-33

The Patriots trailed 33-28 with 2:24 to play when Brady threw a 25-yard touchdown pass to WR Brandin Cooks with 23 seconds to play to give the Patriots the lead and then added a two-point play to Cooks for a 36-33 victory.

STERLING CAREER RECORD

Tom Brady's career record is excellent no matter which division or conference foe he is facina.

Record vs. AFC East:	75-19
Record vs. rest of AFC:	74-22
December NEC:	10 1 1

WINNINGEST COACH/QB TANDEM

Bill Belichick and Tom Brady have the best winning percentage and most wins for a head coach/starting quarterback tandem since the 1970 merger.

WINNINGEST COACH/QB TANDEMS SINCE 1970

(Regular Season Only - By Winning Percentage)

Quarterback/Head Coach	Team	W	L	Т	Pct.
Tom Brady/Bill Belichick	NE	197	55	. 0 .	782
Peyton Manning/Tony Dungy	.IND	85 .	. 27	.О.	759
Ken Stabler/John Madden	.OAK	60 .	. 19	. 1 .	756

WINNINGEST COACH/QB TANDEMS SINCE 1970

(Regular Season Only - By Victories) Quarterback/Head Coach Team Terry Bradshaw/Chuck Noll.......PIT......107..51....0...677

MOST WINS IN 200 STARTS

Brady had 155 career regular-season wins in his first 200 regular season starts (.775 win pct.). Peyton Manning is second with 136 victories in his first 200 starts.

MOST WINS BY A STARTING QB THROUGH 200 STARTS

Quarterback	Wins Through 200 Starts
Tom Brady	
Peyton Manning	
Dan Marino	
John Elway	







NO PLACE LIKE HOME

Brady made his 100th career home start against Chicago on Oct. 26, 2014. The win over Chicago gave Brady an 87-13 home record in his first 100 home starts, the best in NFL history since the merger for a quarterback with at least 50 starts. He owns the best regular-season and overall record at home for a quarterback in NFL history.

BEST HOME REGULAR SEASON STARTING RECORDS [Minimum 40 Starts]

Player	Team	W	L	PCT.
Tom Brady	New England	. 108 .	18	856
Terry Bradshaw	. Pittsburgh	67	12	848
Roger Staubach	. Dallas	49	10	831
John Elway	. Denver	95	23	805
Aaron Rodgers	. Green Bay	57	14	803
Joe Flacco	. BAL	59	19	756

BEST HOME STARTING RECORDS (Including Playoffs)

Player	Team	W	L	PCT.
Tom Brady	New England .	127	21 .	858
Terry Bradshaw	. Pittsburgh	75	14 .	843
John Elway	. Denver	104	25 .	806

BEST HOME REGULAR-SEASON RECORD IN FIRST 100 STARTS

Player	Team	W	L	PCT.
Tom Brady	.New England	.87 .	13	870
Brett Favre	. Green Bay	. 82	18	820
John Elway	. Denver	. 77	23	770
Pevton Manning	. Indianapolis	.74	26	740

HOME FIELD ADVANTAGE I

Brady won his 100th regular season at Gillette Stadium on Dec. 24, 2017, when the Patriots beat Buffalo, 37-16. He is the only NFL quarterback with 100 wins in a stadium. He now has 102 wins at Gillette Stadium. John Elway is next with 95 wins at Mile High Stadium.

HOME FIELD ADVANTAGE II

Brady is 71-8 overall at home in the regular season since 2007. That is more wins than five teams have (home and away) combined during that span.

Team	Wins Since 2007
Tampa Bay	69
Oakland	66
Jacksonville	e64
Los Angele	s Rams58
Cleveland	48

HOME COOKIN'

The quarterbacks with the most regular season touchdown passes at a single stadium in NFL history:

<u>Player</u>	Team	Stadium	TD Passes
Drew Brees	New Orleans	. Mercedes-Benz Superdome	234
Tom Brady	New England .	. Gillette Stadium	232
Brett Favre	GB/MIN	. Lambeau Field	214

ROAD WINNER

The win over Denver on Nov. 12, 2017 was Brady's 86th road victory, breaking a tie with Peyton Manning (85) for the most in NFL history. Brady now has 89 road wins, including a 7-1 road record in 2017.

UNDEFEATED AGAINST 7

Brady is undefeated against seven teams – Atlanta (5-0), Chicago (4-0), Dallas (4-0), Detroit (4-0), Jacksonville (5-0), Minnesota (4-0) and Tampa Bay (4-0). Brady is most successful against Buffalo, with a 28-3 career record and the non-divisional team he has beaten the most is Indianapolis (10-3).

BRADY BEATS BUFFALO

Brady owns a 28-3 record against the Buffalo Bills. Brady's 28 wins are most ever by a quarterback against a single team.

MOST WINS BY A STARTING QUARTERBACK AGAINST AN OPPONENT (Regular Season Only)

Player	Wins
Tom Brady	28 wins against Buffalo
	26 wins against Detroit
Tom Brady	25 wins against New York Jets
Brett Favré	23 wins against Chicago
Dan Marino	22 wins against Indianapolis

ONE OF FOUR WITH 500 TOTAL TDS

Brady is second in NFL history in all-time touchdown passes (regular season and playoffs) and ranks first for most touchdowns with one team.

ALL-TIME TOUCHDOWN PASS LEADERS

(Including Playoffs)

<u>Player</u>	Years	Team(s)	Total TD	Reg. Season	Playoffs Playoffs
Peyton Mannin	g1998-2015	IND/DEN	579	539	40
Tom Brady	2000-Prese	nt New England	d 562	491	71
Brett Favre	1991-2010	ATL/GB/NYJ/N	∥N552	508	44
Drew Bree	s2001-preser	nt . SD/NO	520	491	29
Dan Marino	1983-1999	Miami	452	420	32
Ben Roethlisbe	erger 2004-preser	nt . Pittsburgh	360	330	30
Eli Manning	2004-preser	nt . N.Y. Giants .	357	339	18
Philip River	s2004-preser	nt . LA Chargers	356	345	11
Fran Tarken	ton . 1961-1978	MIN/NYG	353	342	11
Aaron Rodg	ers . 2005-preser	nt . Green Bay	352	316	36

MOST TOUCHDOWN PASSES WITH ONE TEAM

(Including Playoffs)

<u>Player</u>	Years	Team	Total TD	Reg. Season	Playoffs Playoffs
T. Brady	2000-Present	.New England	562	491.	71
B. Favré	1992-2007	.Green Bay	481	442	39
D. Marino	1983-1999	.Miami	452	420	32
D. Brees	2006-present	.New Orlean	ıs438	411	27
$P.\ Manning.\ \ldots$	1998-2010	.Indianapolis	428	399	29

NEARING 500-TD CLUB

Tom Brady is tied for third in NFL history with 491 career touchdown passes.

MOST CAREER TOUCHDOWN PASSES (Regular Season Only)

Player	Touchdowns
Peyton Manning	539
Brett Favre	508
Tom Brady	491
Drew Brees	
Dan Marino	420



65,000 YARDS

Tom Brady (66,436) became the fourth NFL player to reach 65,000 passing yards and is fourth all-time on the NFL's passing list. He reached 65,000 passing yards in the win at Buffalo on Dec. 3, 2017

Player	Team(s)	Passing Yards
1. Peyton Manning	. IND/ĎĚN	71,940
2. Brett Favre	. GB/NYJ/MIN	
3. Drew Brees	. SD/NO	
4. Tom Brady	New England	66,436
5. Dan Marino	. Miami	
6. Eli Manning	N.Y. Giants	
7. John Elway	Denver	
8. Ben Roethlisberger	Pittsburgh	
9. Philip Rivers	. SD/LAC	
10. Warren Moon	HOU/MIN/SEA/K	C 49,325







THIRD IN TOTAL YARDS

Brady sits third all-time in NFL history with a combination of passing yards in regular season and postseason as well as regular-season rushing yards and playoff rushing yards s well as receiving yards.

NFL ALL-TIME LEADERS FOR TOTAL YARDS (Including Playoffs)

[,,
Player	Total Yards
Peyton Manning	79,978
Brett Favre	79,602
Tom Brady	77,831
Drew Brees	75,944
Dan Marino	65 953

THIRD-HIGHEST QB RATING

Brady owns the third-highest QB rating in NFL history.

HIGHEST QB RATING IN NFL HISTORY

Player	Team(s)	Years	Rating
Aaron Rodgers	. Green Bay	. 2005-18	. 104.0
Russell Wilson	. Seattle	. 2012-18	98.7
Tom Brady	New England	2000-18	97.6
Tony Romo	. Dallas	. 2004-16	97.1
Drew Brees	.SD/NO	. 2001-18	96.9
Steve Young	. TB/SF	. 1985-99	96.8
Peyton Manning	. IND/DEN	. 1998-2015 .	96.5
Philip Rivers	. LA Chargers	. 2004-18	94.9

BRADY 300-YARD GAMES

Brady has 82 NFL games with 300 or more yards passing and the Patriots are 68-14 in those games. He is one of three players with at least 80 300-yard games.

NFL QUARTERBACK 300-YARD GAMES

<u>Player</u>	300-Yard Games
Drew Brees	
Peyton Manning	j 93
Tom Brady	82
	63
Brett Favre	62
Philip Rivers	58

Brady had a career-best 11 300-yard games in the 2011 season, tied for third in NFL history behind Drew Brees (13 in 2011) and Peyton Manning (12 in 2013).

5,000 COMPLETIONS

Brady has the fourth-most completions by an NFL quarterback.

MOST PASS COMPLETIONS IN NFL HISTORY

Player	Completions
Brett Favre	6,300
Drew Brees	6,259
Peyton Manning	6,125
Tom Brady	5,655
Dan Marino	4,967

FOUR 35-TD SEASONS

Brady, who led the NFL in 2015 with 36 touchdowns, is one of four NFL quarterbacks with at least 35 touchdowns passes in four different seasons.

QBS WITH THE MOST 35+ PASSING TOUCHDOWNS IN NFL HISTORY

<u>Player</u>	35+ TD Seasons
Tom Brady	. 4 (50-2007, 36-2010, 39-2011, 36-2015)
Peyton Manning	.4 (49-2004, 37-2012, 55-2013, 39-2014)
Drew Brees	.4 (46-2011, 43-2012, 39-2013, 37-2016)
Aaron Rodgers	.4 (45-2011, 39-2012, 38-2014, 40-2016).
Brett Favre	.3 (38-1995, 39-1996, 35-1997)

TOUCHDOWN TOM

Brady has seven 30-touchdown seasons overall. The only other Patriots quarter-back to have a 30-touchdown season was Vito "Babe" Parilli in 1964 when he led the AFL with 31. Brady is one of four quarterbacks in NFL history to have 30 or more touchdown passes in at least seven seasons and one of six quarterbacks in NFL history with three or more straight seasons with 30 or more touchdowns.

MOST SEASONS WITH 30-PLUS TOUCHDOWN PASSES

Player	30-TD	Seasons
Brett Favre		9
Peyton Manning		9
Drew Brees		9
Tom Brady		7
Aaron Rodgers		6
Philip Rivers		
Dan Marino		4
Tony Romo		4
Eli Manning		3
Kurt Warner		3

CONSECUTIVE 30 TOUCHDOWN SEASONS

<u>Player</u>	Consec. 30-TD Seasons
Drew Bre	es9 (2008-2016)
Brett Favi	re5 (1994-98)
	nning 5 (2009-10, 12-14)
Tom Brad	ly 3 (2010-2012)
Dan Mari	no
Aaron Ro	dgers3 (2014-2016)

ECLIPSING 3K

Brady reached 3,000 passing yards in 2017 for the 15th time.

MOST 3.000-YARD SEASONS

Player	3,00-Yard Seasons
Brett Favre	18
Peyton Mannir	ng 16
Tom Brady	
Drew Brees	
Dan Marino	13
Eli Manning	

4,000-YARD SEASONS

Brady (4,577) reached 4,000 yards in 2017 for the ninth time in his career.

ALL-TIME 4,000 YARD PASSING SEASONS

PATRIOTS TOP PASSING YARDS/SEASON

I ATTIOTO TO	I ACCITEC I ALIDO/	CLACCIA
Player	Year	Yards
Tom Brady		5,235
Tom Brady		4,827
Tom Brady		4,806
Tom Brady		4,770
Tom Brady	2017	4,577
Drew Bledsoe .	1994	4,555
Tom Brady		4,398
Tom Brady		4,343
Tom Brady		4,110
Tom Brady	2014	4,109
Drew Bledsoe .		4,086

A GOOD RATIO

Brady ranks first in touchdown-to-interception ratio among quarterbacks with 400 career TD passes. He ranks second in TD-to-INT ratio overall, behind only Aaron Rodgers [4.05].

BRADY TOPS 400 CLUB IN TD/INT RATIO

NFL All-Time Rank in Parentheses

Player	Touchdowns	Interceptions	Ratio
Tom Brady	491 (3t)	161 (50t)	3.05 (2)
Peyton Manning			
Drew Brees	.491 (3t)	228 (15)	. 2.15 (7)
Dan Marino	. 420 (5)	. 252 (8) ′	1.67 (26)
Brett Favre	. 508 (2)	(1)	1.51 (35)





ELITE COMPANY

Brady (252 starts in the regular season and 37 postseason starts) and Pro Football Hall of Famer Jerry Rice (284 regular season starts and 29 postseason starts) are the only NFL players with at least 200 regular-season starts and at least 25 postseason starts.

MOST STARTS UNDER ONE HC

Brady made his 185th career start at Carolina on Nov. 18, 2013, all under Bill Belichick. It is the most starts by a quarterback under one head coach in NFL history. Brady surpassed Dan Marino, who had 184 career starts under head coach Don Shula. Brady now has 252 career starts under Belichick.

FRANCHISE LEADING PASSER

PATRIOTS ALL-TIME LEADING PASSERS

Player	Years	ATT	COMP	YDS
Tom Brady	. 2000-18		5,655	66,436
Drew Bledsoe .	1993-01	4,518	2,544	29,657
Steve Grogen	1975-90	3 593	1 879	26,886

NO GAMES OFF

Brady passed Bruce Armstrong at Dallas (10/11/15) with his 213th game played in a Patriot uniform.

MOST GAMES PLAYED IN PATRIOTS HISTORY

Player	Games Played
Tom Brady	254
Bruce Armstrong	212
Julius Adams	206

200-PLUS STARTS

Brady is one of 10 NFL quarterbacks with at least 200 career starts in the regular season.

MOST NFL STARTS BY AN NFL QUARTERBACK

Player	Team(s)	Starts
Brett Favre	.GB/NYJ/MIN	298
Peyton Manning	.INĎ/DEŃ	265
Tom Brady	. New England	252
Drew Brees	.SD/NO	249
	. Miami	
Fran Tarkenton	.MIN/NYG	239
John Elway	. Denver	231
Eli Manning	. N.Y. Giants	215
Vinny Testaverde	.TB/CLE/BAL/DAL/CAR	214
Warren Moon	HÓU/MIN/SÉA/KC	203

SECOND WITH 200 STARTS

Brady (252) is the second New England Patriots player to start in at least 200 games. Patriots Hall of Fame OL Bruce Armstrong started in 212 games during his career.

PLAYER OF THE WEEK HONORS

Brady has earned an NFL-record 30 Player of the Week honors after winning the award in Week 2, 3 and 10 of the 2017 season. Brady has earned at least three awards in one season five times (2007, 09, 11, 12 and 17). Brady was named Offensive Player of the Month for November in 2017. It is his 10th Player of the Month award, the most in NFL history. Peyton Manning is second with eight.

CAREER PLAYER OF THE WEEK AWARDS

Player			
Tom Brady	.2000-present	. New England .	30
Peyton Manning			
Dan Marino	1983-1999	.Miami	18
Brett Favre	1991-2010	.GB/NYJ/MIN	16
John Elway	1983-1998	.Denver	

PER GAME AVERAGE

NFL PLAYERS TO AVG. 250 YARDS PER GAME (Minimum 50 Games)

Team(s)	Yards/Game
SD/NO	283.5
Detroit	278.0
IND/DEN	270.5
Atlanta	264.4
. New England .	261.6
STL/ARI	260.8
Green Bay	258.6
SD/L.A. Charg	ers 257.7
Pittsburgh	255.7
CIN/OAK/ARI	254.1
Miami	253.6
	Team(s) .SD/NODetroit .IND/DENAtlanta . New EnglandSTL/ARIGreen Bay .SD/LA. Charg .PittsburghCIN/OAK/ARI .Miami

SIX TD PERFORMANCES

Brady has thrown six touchdowns in a game two times and is one of eight NFL players to have thrown at least six touchdowns in a game two times. Brady threw six touchdowns at Miami (10/21/07) and vs. Tennessee (10/18/09).

NFL PLAYERS WITH AT LEAST TWO 6+TD GAMES

<u>Player</u>	Team(s)	6+ TD Games
Peyton Manning	IND/DEN3 (T	wo 6 TD games and one 7 TD Game)
George Blanda	Houston	2 games with 7 touchdowns
Y.A. Tittle	N.Y. Giants	.2 (1 game with 7 and 1 with 6 TDs)
Drew Brees	New Orleans	.2 (1 game with 7 and 1 with 6 TDs)
Tom Brady	. New England	2 games with 6 touchdowns
Charley Johnson	St. Louis Cardinals	s2 games with 6 touchdowns
Ben Roethlisberger .	Pittsburgh	2 games with 6 touchdowns
Aaron Rodgers	Green Bay	2 games with 6 touchdowns

MOST 5 TD PERFORMANCES

MOST CAREER GAMES WITH FIVE TOUCHDOWN PASSES

Player	Team(s)	5-TD Games
Drew Brees	SD/NO	10
Peyton Manning.	IND/DEN	9
Tom Brady		
Dan Marino	Miami	6

28 CAREER 4-TD GAMES

Brady has thrown four or more touchdowns in 28 games - 22 four-TD games, four five-TD games and two six-TD games. The Patriots are 27-1 when Brady throws four or more TD passes. He has two 4-TD games in 2017.

MOST GAMES WITH 4+ TOUCHDOWN PASSES

Player	Team(s)	4+ TD Games
Peyton Manning	. IND/DEN	35
Drew Brees		
Tom Brady	.New England	1 28
Brett Favre	. GB/NYJ/MI	N23
Dan Marino	. Miámi	
Aaron Rodgers	. Green Bay	

MOST GAMES WITH 4+ TDS AND NO INTERCEPTIONS

Player	Team(s)	Games
Tom Brady	.New England	22
	. SD/NO	
Peyton Manning	. INĎ/DEN	18
Aaron Rodgers	. Green Bay	16
Brett Favre	. GB/NYJ/MIN	12





300 YARDS, 4 TDS & 0 INTS

Brady had his 15th NFL game with 300 yards, four touchdowns and no interceptions vs. Houston (9/24/17), second in NFL history to the 18 such games by Drew Brees.

3 TD & 0 INTS

Brady had his 55th game with at least three touchdowns and no interceptions in the win at Oakland (11/19/17). The Patriots are 53-2 (.963) in such games.

MOST GAMES WITH THREE TDS & ZERO INTS IN NFL HISTORY

Player	Team(s)	Games with 3+ TD/0 INT
Tom Brady	.New England	
Drew Brees	. SD/NO	
Aaron Rodgers	. Green Bay	42
		N36

PASSING TO WIN

BEST NFL RECORDS FOR A QB WITH 50 OR MORE PASS ATTEMPTS (Including Playoffs)

Player	Team(s)	Record
Tom Brady	. New England 19-9 (6-2 in p	ostseason)
Dan Marino	Miami	5-11
Drew Brees	SD/NO	4-15
Peyton Manning	IND/DEN	4-13

RECORD FOR ATTEMPTS BETWEEN INTS

Brady attempted 358 consecutive regular-season passes without an interception, a streak spanning from Oct. 17, 2010 to Sept. 12, 2011. Brady eclipsed Bernie Kosar's record on Dec. 26, 2010 at Buffalo.

MOST CONSECUTIVE PASS ATTEMPTS WITHOUT AN INTERCEPTION

Player	Team	Season(s)	Att
Tom Brady	. New England	2010-11	358
Alex Smith	.Kansas City	2015	312
Bernie Kosar	.Cleveland	1990-91	308
Drew Brees	.New Orleans	2015-16	305
Bart Starr	.Green Bay	1964-65	294
Alex Smith	.Kansas City	2016-17	292

SPREADING THE WEALTH

Brady connected with WR Phillip Dorsett on a 4-yard touchdown pass in the second quarter of the win over Houston (09/09/18). Brady has thrown a touchdown pass to 69 different players.

MOST TOUCHDOWN	I TARGETS	By an NFL Qua	RTERBACK
<u>Quarterback</u>	Team(s)		TD Targets
Vinny Testaverde	.TB/CLE/E	BAL/DAL/CAR.	70
Tom Brady	. New Engla	ınd	69
Steve DeBerg	.SF/DEN/	ΓB/KC/ATL	62
Brett Favre	.GB/NYJ/	MIN	61

40 YEAR-OLD GBS

Brady joined just 12 other quarterbacks since the 1970 merger to start an NFL game past the age of 40. The oldest player to attempt a pass in a game was George Blanda at age 48 as a member of the Oakland Raiders in the final game of his career on Dec. 21, 1975. Blanda finished with one completion on three attempts for 11 yards. Brady is the fourth Patriots player to play at 40, joining Doug Flutie (43 in 2005), Vinny Testaverde (43 in 2006) and Junior Seau (40 in 2009).

40 YEAR OLDS TO START AT QB SINCE 1970

TO TEAT CEDG TO GTAIN AT GE GINGE 1070			
Player/Team	Age at Last Start	Date of Last Start	
Steve DeBerg/ATL	44 years, 9 mos	10/25/1998 at NYJ	
Warren Moon/KC	44 years, 0 mos	\dots 11/26/2000 at SD	
Vinny Testaverde/CAR	44 years, 0 mos	12/9/2007 at JAX	
Doug Flutie/SD	42 years, 2 mos	1/2/2005 vs. KC	
Earl Morrall/MIA	41 years, 6 mos	$\dots 12/1/1975 \text{vs. NE}$	
Brett Favre/MIN	41 years, 2 mos	12/20/2010 vs. CHI	
Tom Brady/NE	41 years, 1 mos	02/04/18 vs. PHI	
Len Dawson/KC	40 years, 5 mos	$\dots 12/7/1975 \text{ vs. SD}$	
Vince Evans/OAK	40 years, 5 mos	12/3/1995 vs. KC	
Johnny Unitas/SD	40 years, 5 mos	10/7/1973 at PIT	
Matt Hasselbeck/IND .	40 years, 3 mos	12/27/2015 at MIA	
Sonny Jurgensen/WAS	40 years, 3 mos	12/15/1974 vs. CHI	
Brad Johnson/DAL	40 years, 1 mos	11/2/2008 at NYG	
*In NFL history, 13 other	er QBs aged 40+ have starte	d at least 1 game.	

STARTING QUARTERBACKS AT AGE 40-OR-OLDER

NFL HISTORY			
<u>Player</u>	W-L	TD-INT	Rating
Tom Brady			
Brett Favre	13-12		90.2
Warren Moon	11-14		80.4
Vinny Testaverde	8-17		72.3
Matt Hasselbeck	5-3		84.0
Doug Flutie	3-3	10-4	80.4
Sonny Jurgensen		11-5	94.5
Charlie Conerly			61.8
Earl Morrall	2-0	6-6	74.2
Len Dawson	1-4	5-4	90.0
Vince Evans	1-2	6-8	71.5
Brad Johnson	1-2		50.5
Johnny Unitas	1-3	3-7	40.0

Brady led the Patriots to their ninth win of the season in the victory over Miami on Nov. 26, 2017, the most ever by a 40-year old quarterback in the Super Bowl era. Brett Favre in 2009 turned 40 on Oct. 10 and led the Vikings to eight wins in their 12-win season after turning 40. Brady also threw four touchdowns in that win over Miami to push his 2017 total to 26 touchdowns, the most in a single season by a 40-year old quarterback. He moved past Brett Favre (25 in 2009 after he turned 40 in October of that year with Minnesota) and Warren Moon (25 with Seattle in 1997).

Brady led the NFL with 4,577 yards passing in 2017 to become the oldest quarterback to lead the NFL.. The previous oldest player to lead the league in passing was Fran Tarkenton with 3,468 yards in 1978 at age 38. Brady moved past Warren Moon (1997 with 3,678) for the most passing yards in a single season by a 40-year old quarterback

MOST PASSING YARDS BY A PLAYER AT AGE 40

Player	Year	Yards
Tom Brady	2017	4,577
Warren Moon	1997	3,678
Vinny Testaverde .	2004	3,532
Brett Favre	2009	3,365





SIX STRAIGHT WITH NO PICKS

Brady ended a streak of six straight games without an interception at Tampa Bay (10/5/17). To that point he had thrown 264 straight passes without an interception.

BRADY'S MOST CONSECUTIVE STARTS WITHOUT AN INT.

Player	Consec. Starts Without an INT	Dates
Tom Brady		10/24/10-01/02/11
Tom Brady	6	12/18/16 - 10/05/17
*NFL Record		

BRADY'S CONSECUTIVE PASSES WITHOUT AN INTERCEPTION

Player	Consec. Passes Without an INT	<u>Dates</u>
Tom Brady		[10/17/10-9/12/11]
Tom Brady		[12/12/16-10/05/17]
Tom Brady		[10/14/12-12/02/12]
Tom Brady		[12/21/14-10/18/15]
Tom Brady		[09/16/12-10/14/12]
*NFL Record		

THE BRADY SIX

Brady was the seventh quarterback selected in the 2000 NFL Draft

QUARTERBACKS TAKEN IN THE 2000 NFL DRAFT

Rd	Pick	Player	Taken By
1	18	. Chad Pennington	N.Y. Jets
3	65	. Giovanni Carmazzi	.San Francisco
3	75	. Chris Redman	Baltimore
5	163	. Tee Martin	Pittsburgh
6	168	. Marc Bulger	New Orleans
6	. 183	. Spergon Wynn	Cleveland
6	. 199	.Tom Brady	.New England

BRADY SINGLE-SEASON NOTES

BRADY HAS LOW INT PCT.

Brady threw just two interceptions in 432 pass attempts in 2016 for an interception PCT of 0.46, fourth best ever in a single season. Patriots backup QB Brian Hoyer set the NFL record in 2016 with Chicago by attempting 200 passes without an interception.

NFL INTERCEPTION PERCENTAGE (Minimum 150 Attempts)

Player	Team	Year	ATT-INT	Int. Pct.
Brian Hoyer	.Chicago	2016	200-0	
Damon Huard	Kansas City	.2006	244-1	0.41
Josh McCown	Chicago	.2013	224-1	0.45
Tom Brady	.New England	2016	432-2	0.46
David Garrard	Jacksonville	.2005	168-1	0.60
Nick Foles	Philadelphia	.2013	317-2	0.63
Joe Ferguson	Buffalo	.1976	151-1	0.66
Sam Bradford	Minnesota	.2016	519-4	0.77
Tom Brady	.New England	2010	492-4	0.81
Dak Prescott	Dallas	.2016	459-4	0.87
Steve DeBerg	Kansas City	.1990	444-4	0.90
Sam Bradford	Minnesota	.2016	552-5	0.90

50 TD PASSES

Brady threw 50 touchdown passes in 2007.

QUARTERBACKS WITH 45 OR MORE TOUCHDOWN PASSES IN A SEASON

Player	Team	Year	TD Passes
Peyton Manning	. Denver	. 2013	55
Tom Brady	. New England	.2007	50
Peyton Manning	. Indianapolis	. 2004	49
Dan Marino	. Miami	. 1984	48
Drew Brees	. New Orleans	. 2011	46
Aaron Rodgers	Green Ray	2011	15

SINGLE SEASON PASSING LEADERS

Brady owns nine of the 11 4,000-yard passing seasons in Patriots history.

PATRIOTS TOP PASSING YARDS/SEASON

<u>Player</u>	Year	<u>Yards</u>
Tom Brady	. 2011	.5,235
Tom Brady	. 2012	.4,827
Tom Brady	. 2007	.4,806
Tom Brady	. 2015	.4,770
Tom Brady	. 2017	. 4,577
Drew Bledsoe	.1994	. 4,555
Tom Brady	. 2009	.4,398
Tom Brady	. 2013	.4,343
Tom Brady	. 2005	.4,110
Tom Brady	. 2014	.4,109
Drew Bledsoe	.1996	. 4,086

PASSING YARD PACE

Brady owns one of the nine 5,000-yard passing seasons in NFL history.

MOST PASSING YARDS IN A SEASON

Player	Team	Year	Yards
Peyton Manning	. Denver	. 2013	.5,477
Drew Brees	New Orleans	.2011	.5,476
Tom Brady	New England	2011	5,235
Drew Brees	New Orleans	. 2016	.5,208
Drew Brees	New Orleans	.2012	.5,177
Drew Brees	New Orleans	. 2013	.5,162
Dan Marino	. Miami	. 1984	.5,084
Drew Brees	New Orleans	.2008	.5,069
Matthew Stafford	. Detroit	.2011	.5,038

CAREER HIGH COMPLETIONS

Brady set a career high in completions in 2015 with 402. Brady's previous best was 401 completions in 2011 and 2012. Brady (3) joins Drew Brees (9), Matt Ryan (4) and Peyton Manning (3) for the most seasons with 400 completions.

BEST TD/INT RATIO IN NFL HISTORY

Brady threw 28 touchdown passes and just two interceptions in 2016 for an NFL-best single-season TD/INT ratio of 14.0.

BEST SINGLE-SEASON TD/INT RATION IN NFL HISTORY (Minimum of 20 TD Passes)

<u>Player</u>	Team	Year	TD/INT	Ratio
Tom Brady	New England	2016	28/2	. 14.00
Nick Foles	Philadelphia	2013	27/2	13.50
Tom Brady	New England	2010	36/4	9.00
Aaron Rodgers	Green Bay	2014	38/5	7.60
Aaron Rodgers .	Green Bay	2011	45/6	7.50
Tom Brady	New England	2007	50/8	6.25

SINGLE GAME NOTES

300 IN A HALF

Brady had his fifth 300-yard half and his second 300-yard first half after throwing for 302 yards in the first half at New Orleans [9/17/17].

<u>Yards</u>	Game	<u>Half</u>
367	vs. San Francisco (12/16/	'12]2nd half
345	vs. Tennessee (10/18/09) 1st half
323	vs. Cleveland (12/08/13)	2nd half
306		2nd half
302	at New Orleans (9/17/17) 1st half





50-YARD DOUBLE DOWN

Brady has thrown at least two 50-yard passes in the same game 12 times in his career. His career best came in 2009 with three 50-yard strikes in one game.

BRADY'S GAMES WITH AT LEAST TWO 50-YARD PASSES

10/9/05 @ Atlanta

55t (3Q) Bethel Johnson 51 (1Q) Deion Branch

1/14/06 @ Denver *AFC Divisional Playoff Round

73 (4Q) Deion Branch 51 (2Q) Andre' Davis

12/31/06 @ Tennessee

62t (3Q) Reche Caldwell 52 (1Q) Corey Dillon

12/9/07 vs. Pittsburgh

63t (2Q) Randy Moss 56t (3Q) Jabar Gaffney >Flea-flicker w/R. Moss

11/15/09 @ Indianapolis

63t (2Q) Randy Moss 55 (1Q) Randy Moss

12/06/09 @ Miami

58t (1Q) Randy Moss 58 (2Q) Wes Welker 81t (3Q) Sam Aiken

11/22/12 @ NY Jets

83t (2Q) Shane Vereen 56t (2Q) Julian Edelman

11/03/13 vs. Pittsburgh

57 (2Q) Danny Amendola 81t(4Q) Aaron Dobson

11/15/15 at New York Giants

76t (4Q) Rob Gronkowski 54(4Q) Brandon LaFell

10/30/16 at Buffalo

53t (1Q) Chris Hogan 53t(2Q) Rob Gronkowski

12/04/16 vs. Baltimore

61 (2Q) James White 79t (4Q) Chris Hogan

11/19/17 at Oakland

52 (2Q) Brandin Cooks 64t (3Q) Brandin Cooks

TOP-5 PASSING GAMES

MOST PASSING YARDS IN A GAME IN PATRIOTS HISTORY

<u>Player</u>	Date	Орр	Att	Cmp	Yds	<u>TD</u>	<u>Int</u>
Tom Brady	.9/12/11	. MIA	.48	32	517	. 4	. 1
Tom Brady	.9/20/15	. BUF	.59	38	466	. 3	. 0
Tom Brady	. 9/17/17	. NO	.39	30	447	. 3	. 0
Tom Brady	. 12/16/12	. SF	.65	36	443	. 1	. 2
Tom Brady	. 11/03/13	. PIT	.33	23	432	. 4	. 0
Drew Bledsoe	11/13/94	. MIN	. 70	. 45	. 426	3	0
Drew Bledsoe	11/23/98	. MIA	. 54	. 28	. 423	2	2
Tom Brady	.9/18/11	.SD	.40	31	423	. 3	. 0

SPREADING THE WEALTH

Brady completed passes to 10 different receivers in the win at Buffalo (10/12/14). It was the 10th time in his career he has completed passes to 10 different receivers in a game and the first time since 12/8/13 vs. Cleveland.

NIFTY 50

Brady and the Patriots knocked off Jacksonville, 51-17, on Sept. 27, 2015, the eighth time that New England scored at least 50 points in a game started by Brady, the most in NFL history. Pro Football Hall of Famer Len Dawson [6] is second. Brady's eight 50-point games are more than 20 current teams have in their entire history.

Date	Opponent	Score
10/28/07	vs. Washington	52-7
11/18/07	at Buffalo	56-10
10/18/09	vs. Tennessee	59-0
09/30/12 .	at Buffalo	52-28
11/18/12 .	vs. Indianapolis	59-24
11/03/13	vs. Pittsburgh	55-31
10/26/14	vs. Chicago	51-23
09/27/15	vs. Jacksonville	51-17





TOPS IN POSTSEASON STATS LISTS

Tom Brady leads the NFL in postseason touchdowns (71), passing yards (10,226), postseason wins (27) and postseason 300-yard games (14).

NFL ALL-TIME LEADERS: POSTSEASON TOUCHDOWN PASSES

Team(s)	TDs
New England	71
SF/KC	45
GÉ/MIN	
INÓ/DEN	40
STL/ARZ	
	New England. SF/KC GB/MIN IND/DEN Green Bay Miami

NFL ALL-TIME LEADERS: POSTSEASON TD PASSES, SINGLE GAME

Player	Team	Game			TDs
Tom Brady	. NE	AFC-D: N	E vs. DEN ([1/14/12]	6
Daryle Lamonica.					
Steve Young	.SF	SB: SF vs.	SD (1/30)/951	6

NFL ALL-TIME LEADERS: POSTSEASON PASSING YARDS

Player	Team(s)	YDs
Tom Brady	New England	10,226
Peyton Manning	IND/DEŇ	7,339
	GB/MIN	
Joe Montana	SF/KC	5,772
Ben Roethlisberger	Pittsburgh	5,256
John Elway	Denver	4,964

NFL ALL-TIME LEADERS: POSTSEASON COMPLETIONS

Player	Team(s)	Completions
Tom Brady	. New England	920
	.IND/DEN	
	.GB/MIN	
	.SF/KC	

NFL ALL-TIME LEADERS: POSTSEASON COMP. PCT., SINGLE GAME

Player	Team	Game	Comp PCT.
Tom Brady	NE	AFC-D: NE vs. JAX (1/12/08)	92.9 (26-28)
		. SB: NYG vs. DEN, (1/26/87)	
Kurt Warner	ARI	NFC-WC: ARI vs. (2/1/09)	87.9 (29-33)

MOST 300-YARD PASSING GAMES, POSTSEASON HISTORY

Player	Team(s)	300-Yard Games
Tom Brady	. New England	14
Peyton Manning	. IND/DĚN	9
	. SD/NO	
Aaron Rodgers	. Gréen Bay	6
Joe Montana	.SF/KC	6
	. STL/ARZ	
Dan Fouts	. San Diego	5
	. Pittsburgh	

NFL ALL-TIME LEADERS: POSTSEASON TO PASSES, CONSECUTIVE GAMES

Player	Team(s)	Games
Brett Favre	GB/MlN	20 (1995-2009)
	New England	

BRADY IN POSTSEASON

With the win in Super Bowl LI and another MVP award, Brady has the most Super Bowl wins by a quarterback and the most Super Bowl MVP Awards.

QBS WITH 3 OR MORE SUPER BOWL VICTORIES

<u>Player</u>	Team	Wins
Tom Brady	New England	
Terry Bradsh	aw Pittsburgh	
Joe Montana	Sand Francisco	
Troy Aikman.	Dallas	
PLAYERS WIT	H MULTIPLE SUPER BO	OWL MVP AWARDS
		MVPs
<u>Player</u>		MVPs
<u>Player</u> Tom Brady	Team	<u>MVPs</u> 4
Player Tom Brady Joe Montana	<u>Team</u> New England	<u>MVPs</u> 4 3
Player Tom Brady Joe Montana Terry Bradsh	TeamNew EnglandSan Francisco	MVPs 4 3 2

BRADY HAS MOST PLAYOFF WINS

Tom Brady is the winningest quarterback in NFL playoff history among signal callers who have made at least 10 starts.

MOST PLAYOFF WINS BY STARTING QB IN NFL HISTORY

Player	Team(s)	Playoff Wins
Tom Brady	New England	
Joe Montana	SF/KC	16
Terry Bradshaw	Pittsburgh	14
John Elway		14
Peyton Manning	IND/DEN	14
Brett Favre		
Ben Roethlisberger	Pittsburgh	13
Troy Aikman		11
Roger Staubach	Dallas	11

HIGHEST PLAYOFF WIN PCT. BY STARTING QB IN NFL HISTORY

	(Minimum 10 S	tartsj		
Player	Team(s)	W	L	PCT.
Bart Starr	Green Bay	9	1	
Jim Plunkett	OAK/L.A. Raiders	8	2	
Terry Bradshaw	Pittsburgh	14	5	737
Troy Aikman	Dallas	11	4	733
Tom Brady	New England	27	10	730
Joe Montana	SF/KC	16	7	696
Kurt Warner	STĹ/ARZ	9	4	692
Russell Wilson	Seattle	8	4	667
John Elway	Denver	14	7	667
Joe Flacco	Baltimore	10	5	667
Eli Manning	NY Giants	8	4	667

MOST PLAYOFF STARTS BY A QUARTERBACK

Player	Team(s)	Starts
Tom Brady	.New England	37
Peyton Manning	IND/DĔN	27
	GB/MIN	
Joe Montana	SF/KC	23
John Elway	Denver	21
	Pittsburgh	

BRADY IN THE SUPER BOWL

Brady is the all-time leader in Super Bowl passing yards (2,576), completions (235), pass attempts (357) and touchdowns (18). Brady's start in Super Bowl LII was his NFL record eighth Super Bowl start, the most among all NFL players.

SUPER BOWL PASSING YARDS

Player	ATT	CMP	Yards
Tom Brady	357	235	2,576
Kurt Warner	132	83	1,156
Joe Montana	122	83	1,142
John Elway	152	76	1,128
Peyton Manning	155	103	1,001
Terry Bradshaw			
OUDED DOM! D			

SUPER BOWL PASSING TOUCHDOWNS

Player	Appearances	IDs
Tom Brady	Appearances	
Joe Montana	4	11
	4	
	4	
Kurt Warner	3	6
Steve Young		6

SUPER BOWL STARTS BY A QUARTERBACK

			Appearances
Tom Brady	.NE	8.	. XXXVI, XXXVIII, XXXIX, XLII,
•			XLVI, XLIX, LI,LII
John Elway	DEN	.5	XXI, XXII, XXIV, XXXII, XXXIII
Terry Bradshaw	. PIT	.4	IX, X, XIII, XIV
Jim Kelly	BUF	.4	XXV, XXVI, XXVII, XXVIII
Peyton Manning	. IND/DEN .	.4	XLI, XLIV, XLVIII, 50
Joé Montana	. SF. [°]	.4	XVI, XIX, XXIII, XXIV
Roger Staubach	. DAL	.4	VI, X, XII, XIII





EIGHT CONFERENCE TITLES ARE THE MOST OF ANY STARTING QB IN SUPER BOWL ERA

The 2017 AFC Championship was Tom Brady's eighth conference title, the most conference titles in NFL history during the Super Bowl Era (Since 1966).

MOST CONFERENCE CHAMPIONSHIPS AS A STARTING QUARTERBACK IN SUPER BOWL ERA

				•
			Seasons	
Tom Brady	New England	8	2001, 2003, 2004, 2007, XX	XVI, XXXVIII, XXXIX, XLII,
•	<u> </u>		2011, 2014, 2016, 2017	XLVI, XLIX, LI, LII
John Elway	Denver	5	. 1986, 1987, 1989, 1997, 1998 XX	I, XXII, XXIV, XXXII, XXXIII
Terry Bradshaw	Pittsburgh	4	. 1974, 1975, 1978, 1979	IX, X, XIII, XIV
Jim Kelly	Buffalo	4	. 1990, 1991, 1992, 1993	. XXV, XXVI, XXVII, XXVIII
Joe Montana	San Francisco	4	. 1981, 1984, 1988, 1989	XVI, XIX, XXIII, XXIV
Roger Staubach	Dallas	4	. 1971, 1975, 1977, 1978	VI, X, XII, XIII
Peyton Manning	IND/DEN	4	. 2006, 2009, 2013, 2015	XLI, XLIV, XLVIII, 50
Troy Aikman	Dallas	3	.1992, 1993, 1995	XXXVII, XXXVIII, XXX
Bob Griese	Miami	3	.1971, 1972, 1973	
Ben Roethlisberger	Pittsburgh	3	.2005, 2008, 2010	XL, XLIII, XLV
			.1973, 1974, 1976	
Kurt Warner	STL/ARZ	3	.1999, 2001, 2008	XXXIV, XXXVI, XLIII

SUPER COMBINATION

New England head coach Bill Belichick and quarterback Tom Brady won their eighth conference championship together in 2017. Three other coach/quarterback duos have qualified for four Super Bowls - Dallas' Tom Landry and Roger Staubach; Buffalo's Marv Levy and Jim Kelly; and Pittsburgh's Chuck Noll and Terry Bradshaw.

MOST CONFERENCE CHAMPIONSHIPS BY A HEAD COACH-QUARTERBACK TANDEM

Quarterback	Head Coach	Team	Conference Titles	Super Bowl Wins
Tom Brady	Bill Belichick	New England		
Terry Bradshaw	Chuck Noll	Pittsburgh		
Roger Staubach	Tom Landry	Dallas		
Jim Kellv	Marv Lew	Buffalo		

DIVISION

TITLES

Tom Brady added to his NFL record with his 15th division championship in 2017. Peyton Manning has the second-most with 12 division titles.

Quarterback	Division Titles
Tom Brady	15
Peyton Manning	
Joe Montana	
Brett Favre	8
Terry Bradshaw	
John Elway	

MOST CONSECUTIVE DIVISION TITLES

Tom Brady extended an NFL record by leading the Patriots to their ninth straight division title in 2017.

MOST CONSECUTIVE DIVISION TITLES

Player	Team	Cons. Division Titles
Tom Brady	. New England .	9 (2009-17)
Terry Bradshaw	$. \ Pittsburgh \ldots$	6 (1974-79)
Fran Tarkenton	. Minnesota	6 (1973-78)

CONSECUTIVE COMPLETIONS IN SB HISTORY

In Super Bowl XLVI, Brady completed a record 16 straight passes to set a new Super Bowl record. The previous record was held by Joe Montana, who had 13 straight completions in Super Bowl XXIV.

RECORD 12TH CONFERENCE CHAMPIONSHIP

Tom Brady extended his NFL-record to 12 conference championship games in 2017. Gene Upshaw and George Blanda are second after playing in 10 conference championship games.

BRADY POSTSEASON GAMES

Tom Brady has competed in 37 postseason games, most in NFL history.

MOST POSTSEASON GAMES IN NFL HISTORY

Player	Team(s)	Postseason Games
Tom Brady	. New England	
Adam Vinatieri	.NE/IND	30
Jerry Rice	.SF/OAK/SEA	29
D.D. Lewis	.Dallas	27
Peyton Manning	.IND/DEN	27

GOOD THINGS COME IN THREES

Tom Brady threw three TD passes in Super Bowl LII vs. Philadelphia. Brady now has 11 career playoff games with three or more touchdowns, passing Joe Montana for the most in the Super Bowl era. New England is 10-1 in those games.

MOST 3-TOUCHDOWN PASS PLAYOFF GAMES

	3-TD Playoff Games
Tom Brady	y 11
Joe Monta	ına9
Aaron Rod	gers7
Peyton Ma	nning6
Brett Favro	e6





C DAVID ANDREWS

FOOTBALL FAMILY

David Andrews is the nephew of long-time NFL head coach and player Dan Reeves. Andrews said the bond between the two is still strong and he still seeks Reeves' advice.

"Not many people in my family know what it's like to play in the NFL," he told the *Boston Globe.* "So he's kind of the only one I can bounce things off or someone who might understand what it's like, so it's definitely cool."

RB REX BURKHEAD

A SELFLESS CAUSE

As a junior at the University of Nebraska, Rex formed a close bond with a 5-year old fan of his, Jack Hoffman, who had been diagnosed with brain cancer. During that 2011 season, Rex wore a wristband with the phrase "Team Jack – Pray" which helped bring pediatric brain cancer into the national spotlight. Burkhead hosted Hoffman for a lunch, provided a personal tour of Memorial Stadium and has since joined the board of directors of the "Team Jack Foundation," which has raised more than \$4 million dollars to fight pediatric brain cancer since 2013. Rex recently hosted a fund raiser this past offseason at his high school alma mater that raised roughly \$45,000. In 2013, Jack Hoffman's touchdown run during Nebraska's spring football scrimmage went viral and earned him an ESPY award.

WR JULIAN EDEL MAN

WHAT TO LOOK FOR IN 2018

- ★ Enters 2018 in seventh place all-time on the Patriots career receptions list with 425. He needs seven receptions to pass Kevin Faulk for sixth place.
- ★ Needs 40 receiving yards to pass Gino Cappelletti for ninth all-time on the Patriots' career receiving yards list.
- ★ With one 100-yard receiving performance in 2018, he will become the eighth player in team history with at least 10 100-yards receiving games.



- ★ Enters 2018 third in NFL history with 89 postseason receptions, behind Jerry Rice (151) and Reggie Wayne (93) and needs five postseason receptions to move past Wayne into second place alltime.
- ★ Is one of 14 NFL players with at least 1,000 postseason receiving yards and his 1,024 postseason receiving yards are ranked 13th in NFL history. He needs 39 postseason yards to move into the top 10.
- ★ Enters the 2018 season tied with Deion Branch and Rob Gronkowski for first in Patriots history with four postseason 100-yard games.

VERY RECEPTIVE

Julian Edelman has averaged 6.5 receptions per game over the last five seasons (2013-18), third-highest average in the NFL over that span.

Player	Team(s)	Receptions Per Game
Antonio Brown	Pittsburgh	7.6
Julio Jones	Atlanta	6.9
Julian Edelman	.New England.	6.5
Jarvis Landry	Miami/Clevelar	nd 6.3

RECORD RETU<u>RNER</u>

Edelman set a franchise record with his fourth career punt return for a touchdown when he returned a punt 84 yards for a touchdown vs. Denver on Nov. 2, 2014. He set a franchise record with a 94-yard punt returned for a touchdown vs. Miami (1/2/11). The previous longest punt return was an 89-yard touchdown return by Mike Haynes vs. Buffalo (11/7/76). Edelman also returned punts for touchdowns vs. Kansas City (11/21/11 - 72 yards) and vs. Indianapolis (11/18/12 - 68 yards). Edelman is now tied for fourth-most punt return touchdowns in the NFL since 2010.

MOST PUNT RETURN TOUCHDOWNS/PATRIOTS CAREER

Player	Punt Return TDs
Julian Edelmar	1 4
Troy Brown	
Irving Fryar	3
Mike Haynes	9

MOST PUNT RETURN TOUCHDOWNS IN THE NFL SINCE 2010

Player	Team(s)	Punt Return TDs
Devin Hester	CHI/ATL/BAL	7
Marcus Sherels	Minnesota	5
Darren Sproles		
Julian Edelman	New England	4
Travis Benjamin	CLE/SD/LAC	4
Antonio Brown	Pittsburgh	4
Patrick Peterson	Arizona	4
Tyreek Hill	Kansas City	4

NOT YOUR AVERAGE RETURNER

Edelman has returned 157 punts for 1,832 yards during his career and is second in team history and tied for eighth in NFL history with an 11.7 average.

HIGHEST PUNT RETURN AVERAGE, PATRIOTS CAREER (Minimum 20 Returns)

Player	Years	Returns	Yards	Average
Mack Herron	1973-75	74	888	12.0
Julian Edelman	. 2009-preser	nt156	1,832	11.7
Carl Garrett	1969-72	43	487	11.3
Wes Welker	2007-12	114	1,185	10.4

HIGHEST PUNT RETURN AVERAGE IN NFL HISTORY (75 Returns)

Player	Team(s)	Years	Returns	Yards	Avg.
George McAfee	Chicago 1940-4	1, 45-50.	112	1,431	. 12.8
Jack Christiansen.	Detroit	1951-58.	85	1,084	. 12.8
Claude Gibson	SD/OAK	1961-65.	110	1,381	. 12.6
Bill Dudley	PIT/DEN/WAS	1942-53.	124	1,515	. 12.2
Rick Upchurch	Denver	1975-83.	248	3,008	. 12.1
Desmond Howard	WAS/JAX/GB/OAK/DET1	1992-2002.	157	1,832	. 11.7
Billy Johnson	HOU/ATL/WAS	1974-88.	282	3,317	. 11.8
Julian Edelman	New England 2009)-present	157	. 1,832 .	.11.7
Devin Hester	CHI/ATL/BAL	2006-16.	315	3,695	. 11.7
Mack Herron	NE/ATL	1973-75.	84		. 11.7







EDELMAN'S BIG RETURNS

Edelman owns 13 career punt returns of 30 yards or more.

MOST 30-YARD PUNT RETURNS IN PATRIOTS HISTORY

Player	30-yard returns
Troy Brown	14
Julian Edelman	13
Irving Fryar	13
Mike Haynes	13

BEST PUNT RETURN AVERAGE IN A SEASON

Edelman has the two best punt return averages in a single season in New England history. In 2010, Edelman led the AFC and finished second in the NFL with a 15.3 punt return average. Chicago's Devin Hester led the NFL with a 17.1-yard average.

PATRIOTS BEST PUNT RETURN AVERAGE/SEASON

(Minimum15 Returns)

<u>Player</u>	Year	PR Avg.
Julian Edelman	2012	15.5
Julian Edelman	2010	15.3
Mack Herron	. 1974	14.8
Troy Brown	.2001	14.2

RETURNS PILING UP

Edelman is third in team history with 157 punt returns and 1,832 return yards.

MOST PUNT RETURNS IN PATRIOTS HISTORY

Player	Punt Returns
Troy Brown	
Irving Fryar	206
Julian Edelman	157
David Meggett	142
Wes Welker	114
Mike Haynes	

MOST PUNT RETURN YARDS IN PATRIOTS HISTORY

Player	<u>Punt</u>	Return	<u>Yards</u>
Troy Brown			2,625
Irving Fryar			2,055
Julian Edelman			1,832
David Meggett			1,438
Wes Welker			1,185

TWO 1,000-YARD SEASONS

Edelman had his second career 1,000-yard receiving season in 2016 after setting a single-season best with 1,106 yards. He joins Wes Welker (5), Rob Gronkowski (3), Randy Moss (3), Stanley Morgan (3) and Terry Glenn (2) as the only Patriots players with at least two 1,000-yard seasons. Edelman had 1,056 yards receiving in 2013.

MOST 1,000 YARD SEASONS IN PATRIOTS HISTORY

Player	1,000-Yard Seasons
Wes Welker	5
Rob Gronkowski .	4
Stanley Morgan	
Randy Moss	
Julian Edelman .	2
Terry Glenn	

EDELMAN ECLIPSES 1.000 YARDS

Edelman finished the 2016 season with 1,106 receiving yards. He became the 10th Patriots player to register a 1,000-yard season in 2013.

1,000-YARD RECEIVING SEASONS IN PATRIOTS HISTORY

Player	Season	Yards
Wes Welker	2011	1,569
Randy Moss	2007	1,493
Stanley Morgan	1985	1,491
Wes Welker	2012	1,354
Wes Welker		
Rob Gronkowski	2011	1,327
Randy Moss	2009	1,264
Troy Brown	2001	1,199
Rob Gronkowski		
Wes Welker		
Ben Coates		
Wes Welker	2008	1,165
Terry Glenn	1999	1,14/
Terry Glenn	1996	1,132
Rob Gronkowski		
Julian Edelman .		
Rob Gronkowski		
Brandin Cooks		
Julian Edelman .		
Stanley Morgan	1981	1,029
Irving Fryar	1991	1,014
Harold Jackson.		
Randy Moss		
Stanley Morgan	19/9	1,002

INCHING CLOSER TO THE TOP

Edelman ranks third all-time in NFL postseason receptions with 89 receptions. He is ranked 13th all-time in postseason receiving yards and is one of 14 players with at least 1,000 postseason receiving yards. He is the Patriots all-time leader with 89 receptions and 1,024 receiving yards.

MOST POSTSEASON RECEPTIONS

Player	Receptions
Jerry Rice	151
Reggie Wayne	93
Julian Edelman	
Hines Ward	88
Wes Welker	88
Michael Irvin	87
Andre Reed	85
Thurman Thomas.	76

MOST POSTSEASON RECEPTIONS IN PATRIOTS HISTORY

Player	Receptions
Julian Edelman	89
Wes Welker	69
Rob Gronkowski	68
Troy Brown	58
	57

MOST POSTSEASON RECEIVING YARDS IN PATRIOTS HISTORY

Player	Receiving Yards
Julian Edelma	n 1,024
Rob Gronkows	ki
Deion Branch	852
Danny Amendo	ola 709
Troy Brown	694







EDELMAN IN A RUSH

Edelman has 39 rushing attempts for 257 yards, the most rushing attempts and rushing yards by a Patriots wide receiver.

MOST RUSHING ATTEMPTS BY A PATRIOTS WIDE RECEIVER

Player	Rushes
Julian Edelman	39
Irving Fryar	35
Troy Brown	29
Darryl Stingley	28
Stanley Morgan	21

MOST RUSHING YARDS BY A PATRIOTS WIDE RECEIVER

<u>Player</u>	Rushing Yards
Julian Edelman	
Darryl Stingley	244
Irving Fryar	188
Troy Brown	178

ANOTHER TEAM RECORD

Edelman had a 47-yard run in the fourth quarter vs. Indianapolis [11/18/12]. It is the longest run ever by a Patriots receiver, topping Troy Brown's 35-yard run vs. Tampa Bay on (9/3/00) and Terry Glenn's 35-yard run vs. Kansas City (12/4/00).

FROM STANDOUT QB TO WR

Edelman began his college football career with a year at the College of San Mateo (Calif.) before transferring to Kent State, where as a senior, he completed 56 percent of his passes (153-of-275 for 1,820 yards) with 13 touchdowns. He was also the leading rusher, gaining 1,551 yards on 215 attempts (an average of 7.5 yards per carry) and scoring 13 touchdowns. His offensive numbers broke Kent State's single-season record for total offense set by Joshua Cribbs in 2003. Said head coach Bill Belichick on the versatility of Edelman: "He played the quarterback position in college at Kent State and all the positions really that he's played in the NFL – covering kicks, returning kicks, slot receiver, outside receiver, slot defender – he didn't do any of those things in college. I think that really speaks to his versatility and how much he's grown as a player and how many things he's learned how to do that he really didn't have much experience with in college. I'd say that's pretty unusual, especially to be as competent in them as he is."

FATHERLY ADVICE

If there is one thing Julian Edelman has never lacked, it's athletic ability. A dual-threat quarterback at Kent State and former baseball standout in high school, Edelman once wowed Toronto Blue Jays players with his impressive footwork while fielding ground balls in an appearance at batting practice in 2011.

This natural ability may have been overlooked by NFL scouts, who let him fall to the Patriots in the seventh round of the 2009 NFL Draft. Edelman remains focused on the lessons his father, Frank Edelman, taught him at a young age. "I'm still constantly trying to learn," Edelman told *The Boston Herald.* "My dad always put it in my head, when you're green, you're growing, when you're ripe, you're lost. When you're done learning, you're done."

TE ROB GRONKOWSKI

WHAT TO LOOK FOR IN 2018

- ★ Gronkowski [4] needs one more 1,000-yard season to move past Tony Gonzalez and Jason Witten for the most 1,000-yard seasons by an NFL tight end with five.
- ★ Gronkowski has led all tight ends in receiving yards four times in his career (2011, 2014, 2015 and 2017). If he leads his position again in 2018, he will tie Shannon Sharpe for second most all-time with five behind Tony Gonzalez (7).



- ★ Gronkowski has an NFL-leading five seasons with 10 or more touchdowns by a tight end and can add to his record in 2018.
- ★ Gronkowski has 27 career 100-yard games, second in NFL history among tight ends behind Tony Gonzalez (31). His 27 100-yard games are third in Patriots history, behind the 38 by Stanley Morgan and the 28 by Wes Welker.
- ★ Gronkowski and Tom Brady have connected on 76 touchdown passes, second among all quarterback and tight end combinations to the 87 by Philip Rivers and Antonio Gates. The Brady to Gronkowski connection is fifth all-time between pass-catchers and quarterbacks.
- ★ Brady and Gronkowski have teamed up for 7,227 receiving yards, a QB to TE total that is third-most in NFL history behind Philip Rivers/Antonio Gates (8,954) and Tony Romo/Jason Witten (7,287).
- ★ Gronkowski has 7,302 receiving yards, ninth all-time among NFL tight ends, and needs 679 yards to move into the top five among all tight ends in NFL history.
- ★ Gronkowski has 7,302 receiving yards and needs 157 yards to move past Wes Welker (7,459) into second place all-time on the Patriots receiving yards list, behind Stanley Morgan (10,352).
- ★ Gronkowski has 481 receptions, 19th in NFL history among tight ends. He needs 19 receptions to become the 14th NFL tight end to reach 500 receptions.
- ★ Gronkowski has 481 receptions, fifth in team history and the second-most among New England tight ends, behind the 490 by Ben Coates. He needs 10 receptions to move past Coates.
- ★ Gronkowski is third all-time among NFL tight ends with 77 receiving touch-downs, behind Antonio Gates [114] and Tony Gonzalez [111].
- ★ Gronkowski has 16 career multi-TD games, third most all-time for a tight end behind Antonio Gates (21) and Tony Gonzalez (18).
- ★ Gronkowski leads all NFL players with 77 touchdown receptions since 2010, ahead of Dez Bryant (73) and Jimmy Graham (69).
- ★ Gronkowski enters the 2018 season first among all NFL tight ends with 12 postseason touchdowns. His 12 postseason touchdowns are tied with John Stallworth for second all-time for most touchdown receptions in the postseason to the 22 by Jerry Rice.
- ★ Gronkowski has four postseason 100-yard games and needs one more to move past Vernon Davis and Keith Jackson for the most 100-yard games by a tight end in postseason history with five.
- ★ Gronkowski (4) needs one more 100-yard game in the postseason to move past Deion Branch and Julian Edelman for the most in New England postseason history with five.







RECEIVING YARDS RECORD

Gronkowski finished the 2011 season with 1,327 receiving yards, surpassing San Diego's Kellen Winslow's 1980 record of 1,290 receiving yards for most receiving yards in a season by a tight end. Gronkowski (1,176) reached 1,000 yards for the third time in 2015 and had 11 touchdowns in 2015 for his fifth season with 10 or more touchdowns. His 1,176 yards led all tight ends in 2015 and is 10th all-time for a tight end in NFL history.

MOST RECEIVING YARDS BY TIGHT END IN A SINGLE SEASON IN NFL HISTORY

Player	Team	Year	Yards
Rob Gronkowski	. New England	.2011	.1,327
Jimmy Graham	.New Orleans	2011	.1,310
Kellen Winslow	.San Diego	1980	.1,290
Tony Gonzalez	. Kansas City	2004	.1,258
Todd Christensen	. L.A. Rams	1983	.1,247
Jimmy Graham	.New Orleans	2013	.1,215
Jackie Smith	.St. Louis Cardinals	1967	.1,205
Tony Gonzalez	.Kansas City	2000	.1,203
Pete Retzlaff	. Philadelphia	1965	.1,190
Rob Gronkowski	. New England	.2015	.1,176

MOST RECEIVING YARDS BY A PATRIOTS TIGHT END

Player	Year	Yards
Rob Gronkowski	. 2011	. 1,327
Rob Gronkowski	. 2015	. 1,176
Ben Coates	. 1994	. 1,174
Rob Gronkowski	. 2015	. 1,158
Rob Gronkowski	. 2014	1,124
Rob Gronkowski	. 2017	1,084
Ben Coates	. 1995	915
Aaron Hernandez	. 2011	910
Marv Cook	. 1991	808
Don Hasselbeck	. 1981	808

MOST RECEPTIONS BY A PATRIOTS TIGHT END

Player	Year	Receptions
Ben Coates	1994	96
Rob Gronkowski.	2011	90
Ben Coates	1995	84
Rob Gronkowski.	2014	82
Mary Cook	1991	

GRONK LEADS TIGHT ENDS

Gronkowski finished first among all tight ends with 1,084 receiving yards in 2017. It is the fourth time that he has led all tight ends in receiving yards. He led with 1,327 yards in 2011, 1,124 yards in 2014 and 1,176 yards in 2015. Only two tight ends have led in receiving yards at the position more than four times – Tony Gonzalez (7) and Shannon Sharpe (5).

GRONKOWSKI JOINS ELITE CLUB

Gronkowski eclipsed 1,000 yards receiving and 10+ touchdowns for the third time in his career in 2015 and is the only tight end in NFL history with three 1,000-yard and double-digit TD seasons. He had 1,084 yards and eight touchdowns in 2017.

TIGHT ENDS WITH TWO 1,000-YARD RECEIVING & 10+TD SEASONS

Player	Team	Season	Rec. Yards	Touchdowns
Rob Gronkowski	New England	. 2011	1,327.	17
Jimmy Graham	New Orleans	2011	1,310	11
Jimmy Graham	New Orleans	2013	1,215	16
Rob Gronkowski	New England	. 2015	1,176.	11
Rob Gronkowski	New England	. 2014	1,124.	12

SPECIAL CONNECTION

Since Rob Gronkowski entered the NFL in 2010, he and Tom Brady have connected on 76 touchdown passes, the most among any NFL duo in that time.

MOST TOUCHDOWN CONNECTION	NS SINCE 2010
Player Combination	TD Connections
Tom Brady and Rob Gronkowski .	76
Aaron Rodgers and Jordy Nelson .	61
Philip Rivers and Antonio Gates	55

MULTI-SCORE GAMES

Gronkowski has had two or more touchdowns in a game 16 times. Gronkowski passed Randy Moss (15) for the franchise record for most games with at least two touchdowns after he scored two touchdowns vs. Miami on Nov. 26, 2017.

PATRIOTS RECORD FOR MOST GAMES WITH MULTIPLE TDS

<u>Player</u>	Multi-TD 0	<u>Sames</u>
Rob Gro	onkowski	16
Randy N	/loss	15
Corey D	illon	13
Stanley	Morgan	11

MOST GAMES WITH MULTIPLE TOUCHDOWNS BY AN NFL TIGHT END

<u>Player</u>	Multi-TD G	<u>ames</u>
Antonio	Gates	21
Tony Go	nzalez	18
Rob Gro	onkowski	16
Jimmy (Graham	15

DOUBLE-DIGIT TDS

Gronkowski became the first tight end in NFL history to have five seasons with 10 or more touchdowns. Gronkowski finished the 2017 season with 8 TDs.

NFL TIGHT ENDS WITH MOST 10-PLUS TOUCHDOWN SEASONS

<u>Player</u>	Team(s)	10+ TD Seasons	Years (TDs)
Rob Gronkowski.	NE	201	0 (10), 2011 (18), 2012 (11),
			2014 (11), 2015 (11)
Antonio Gates	.SD	4	2004 (13), 2005 (10),
			2010 (10), 2014 (12)
Jimmy Graham.	.NO/SEA	4	2011 (11), 2013 (16),
			2014 (10), 2017 (10)
Tony Gonzalez	.KC		9 (11), 2003 (10), 2008 (10)
			2007 (11), 2009 (10)
Vernon Davis	.SF		2009 (13), 2013 (13)
			1996 (10), 1998 (10)
			1996 (10), 1999 (12)
Julius Thomas	.DEN	2	2013 (12), 2014 (12)

MOST 10-PLUS TOUCHDOWN SEASONS IN PATRIOTS HISTORY

<u>Player</u>	10+ TD Seasons	Years
Rob Gronkowski	2	010-12, 2014-15
Randy Moss		2007-09
Corey Dillon		2004-06
B. Green-Ellis		2010-11
Curtis Martin		1995-96
Stanley Morgan .		1979, 1986

TIGHT END TD RECORD

Gronkowski set an NFL record for most touchdowns by a tight end with 18 overall touchdowns in 2011 (17 receiving and 1 rushing).

MOST TOTAL TDS BY A TIGHT END IN A SINGLE NFL SEASON

<u>Player</u>	Team	Year		TDs
Rob Gronkowski	. New England .	2011.	18 (17 rec., 1	rush)
Jimmy Graham	New Orleans .	2013.	16[1	6 rec.)
Tyler Éifert	Cincinnati	2015.	13[1	3 rec.)
Vernon Davis	San Francisco.	2013.	13(1	3 rec.j
Vernon Davis	San Francisco.	2009.		3 rec.j
Antonio Gates	San Diego	2004.	13 (1	3 rec.)





OFFENSIVE

1,000-YARD SEASONS

Gronkowski (1,084) reached 1,000 yards in 2017 for the fourth time in his career and joins Tony Gonzalez and Jason Witten as the only tight ends in NFL history with four 1,000-yard seasons.

NFL TIGHT ENDS WITH AT LEAST FOUR 1,000-YARD SEASONS

Player	Team	1,000-Yd Seas	ons	<u>Years</u>
Rob Gronkowski	. New Eng	land 4	2011, 14-1	15, 17
Tony Gonzalez	. Kansas Č	City4	2000, 04,	07-08
Jason Witten	. Dallas	4	2007, 09-	10, 12

SPECIAL CONNECTION I

Gronkowski and Tom Brady have connected for 7,227 yards, the third-most between a quarterback and a tight end in NFL history. He needs 61 yards to move past Tony Romo and Jason Witten for the second-most yards.

MOST RECEIVING YARDS BETWEEN A QB AND TE IN NFL HISTORY

Quarterback	Tight End	Team	Rec. Yds.
Philip Rivers	. Antonio Gates	SD/LAC	8,954
Tony Romo	. Jason Witten	DaÍlas	7,287
Tom Brady	Rob Gronkowsk	iNew England	7.227

GRONK LEADS THE WAY

Gronkowski has the most receiving yards and the fourth-most receptions among tight ends since entering the NFL in 2010. Gronkowski's 7,302 receiving yards are ninth all-time among NFL tight ends. His 481 receptions are ranked 19th among NFL tight ends.

MOST RECEIVING YARDS BY TIGHT ENDS SINCE 2010

Player	Team(s)	Games Played	Rec. Yards
Rob Gronkowski	. New England	103	7,302
Jimmy Graham			
Jason Witten			
Greg Olsen	.CHI/CAR	120	6,012
Antonio Gates			

MOST RECEPTIONS BY TIGHT ENDS SINCE 2010

Player	Team(s)	Games Played	Receptions
Jason Witten	. Dallas	128	629
Jimmy Graham	. NO/SEA/GB	122	558
Greg Ólsen	. CHÍ/CAŔ	120	488
Rob Gronkowski	. New England .	103	481
Antonio Gates			

MOST RECEIVING YARDS BY NFL TIGHT ENDS ALL-TIME

<u>Player</u>	Team(s)	Receiving Yards
Tony Gonzalez	.KC/ATL	15,127
Jason Witten	.Dallas	12,448
Antonio Gates	.SD/LAC	11,524
Shannon Sharpe	.DEN/BAL	10,060
Ozzie Newsome	.Cleveland	7,980
Jackie Smith	.STL/DAL	7,918
Greg Olsen	.CHÍ/CAR	7,589
Pete Retzlaff	.Philadelphia	7,412
Rob Gronkowski	New England	7,302
Vernon Davis	.SF/WAS	7,081

TE TO CLUB

Gronkowski now has 77 career touchdown receptions, third all-time by a tight end.

MOST TOUCHDOWN RECEPTIONS BY AN NFL TIGHT END

Player	Team(s	<u> Total Career TDs</u>
		5
Tony Gonzalez	KC/ATL	111
Rob Gronkowski	New En	gland 77
Jimmy Graham	NO/SEA	A/GB69
		[′] 68

SPECIAL CONNECTION II

Gronkowski has 7,227 receiving yards from Tom Brady and moved past Wes Welker for the most receiving yards from Brady.

MOST RECEIVING YARDS FROM TOM BRADY

<u>Player</u>	Receiving Yards
Rob Gronkowski	7,227
Wes Welker	6,300
Julian Edelman	4.264

BRADY TO GRONK ON REPEAT

THE MOST TD CONNECTIONS BETWEEN A QB AND A TE IN NFL HISTORY

Quarterback	Tight End	Team	TD Connections
Philip Rivers	. Antonio Gates	.SD/LAC	87
Tom Brady	. Rob Gronkowski	. New Engla	nd 76
Drew Brees	. Jimmy Graham	. New Orlear	ıs51
Drew Bledsoe	. Ben Coates	. New Englar	nd45
Peyton Manning	. Dallas Clark	. Indianapolis	s44
Sonny Jurgensen	. Jerry Smith	. Washington	n 43
Dan Fouts	. Kellen Winslow	. San Diego .	41
John Elway	. Shannon Sharpe	. Denver	41
Ben Roethlisberger.	. Heath Miller	. Pittsburgh.	41

MOST TOUCHDOWN CONNECTIONS IN NFL HISTORY

Quarterback	Receiver	Team	TD Connections
Peyton Manning	Marvin Harrison	Indianapolis	s112
Philip Rivers	Antonio Gates	SD/LAC.	87
Steve Young	Jerry Rice	San Franci	sco 85
Dan Marino	Mark Clayton	Miami	79
Tom Brady	Rob Gronkowski	New Engla	nd76
Drew Brees	Marques Colston	New Orlea	ns72
Peyton Manning	Reggie Wayne	Indianapoli	s67
Jim Kelly	Andre Reed	Buffalo	65
Aaron Rodgers	Jordy Nelson	Green Bay	65

DOUBLE-DIGIT TD SEASONS

Gronkowski is the first tight end in NFL history to have three straight 10-plus touchdown seasons.

CONSECUTIVE 10-PLUS TD SEASON BY A TE/NFL HISTORY

<u> Player </u>	Leam	Consec	<u> 10+ 10</u>	Seasons	Years	s [I Ds]
Rob Gronkowski	.New Er	ngland	3	2010 (10),	2011 (18), 20	12 (11)
Antonio Gates	San Die	go	2	2	2004 (13), 20	05 (10

THREE STRAIGHT 10-TD SEASONS

Gronkowski had three straight 10-touchdown seasons (10 in 2010, 18 in 2011 and 11 in 2012). Gronkowski joins Randy Moss (2007, 2008 and 2009) and Corey Dillon (2004, 2005, 2006) as the only Patriots with three straight 10-plus touchdown seasons. He is the first Patriot with five 10-plus touchdown seasons overall after reaching 11 touchdowns in 2015.

CONSECUTIVE 10-PLUS TD SEASONS IN PATRIOTS HISTORY

<u>Player</u>	Consec. 10+ TD Seasons	<u>Years</u>
Rob Gronkows	ki	2010-12
Randy Moss		2007-09
Corey Dillon		2004-06
BenJarvus Gree	en-Ellis 2	2010-11
Curtis Martin .	22	1995-96

MOST 10-PLUS TOUCHDOWN SEASONS IN PATRIOTS HISTORY

PI	ayer	10+ TD Seasons	Years
R	ob Gronkowski	5	.2010-12, 14-15
R	andy Moss		2007-09
Co	orey Dillon		2004-06
В	enJarvus Green-Ell	is2	2010-11
С	urtis Martin	2	1995-96
St	anley Morgan	2	1979, 86





GRONK FASTEST TE TO 75 TD REC.

Gronkowski scored his 75th career touchdown reception on a 15-yard pass from QB Tom Brady vs. Miami [11/26/17] and became the fastest tight end to reach 75 career touchdown receptions, doing so in his 98th career game.

FEWEST GAMES TO REACH 75 TD RECEPTIONS AMONG ALL NFL TIGHT ENDS

Player	Team	Games to 75 TDs
Rob Gronkowski	.New Englan	d 98
Antonio Gates	San Diego	129
Tony Gonzalez	Kansas City	189

FEWEST GAMES TO REACH 75 TD RECEPTIONS OVERALL

<u> Player </u>	l eam 💮	Games to /5 IDs
Jerry Rice	. San Francis	co83
Lance Alworth	. San Diego .	89
Don Hutson	. Green Bay .	92
Randy Moss	. Minnesota .	95
Rob Gronkowski	. New Englar	nd98

Gronkowski joined an elite group of players that reached 75 touchdown receptions in their first 100 games.

PLAYERS WITH 75 TOUCHDOWN RECEPTIONS IN FIRST 100 GAMES

Player	Receiving TDs Through 100 Games
Jerry Rice	
Don Hutson	86
Randy Moss	
Lance Alworth.	78
Rob Gronkowsl	d

GRONK GOES OVER 100 AGAIN

Gronkowski matched his personal best with five 100-yard games in 2015. He also had five in 2011. The NFL record for most 100-yard games in a season by a tight end is six by Tony Gonzalez (2004 and 2000) and Jimmy Graham (2013). The Patriots record for most 100-yard games in a season is nine by Randy Moss (2007) and Stanley Morgan (1986). Gronkowski had three 100-yard games in 2017.

MOST 100-YARD RECEIVING GAMES IN A SINGLE SEASON BY A TIGHT END

Player	Team	Season	100-Yard Games
Tony Gonzalez	Kansas City	. 2004	
Tony Gonzalez	Kansas City	. 2000	
Jimmy Graham	New Orleans	.2013	
Rob Gronkowski	New England	. 2015	5
Rob Gronkowski	New England	. 2011	5

MOST TD CATCHES BY A PATS TE

MOST TD CATCHES IN A SEASON BY A PATRIOTS TE

<u>Player</u>	Year	Rec	Yds	Avg Lg	TD
Rob Gronkowski	. 2011	90	1,327	14.752t	17
Rob Gronkowski	. 2014	82	1,124	13.746t	12
Rob Gronkowski	. 2015	72	1,176	16.3 . 76T	11
Rob Gronkowski	. 2012	55	790	14.4 41	11
Rob Gronkowski	. 2010	42	546	13 28	10
Ben Coates	1996	62	682	1184t	9

IN GOOD COMPANY

In 2011, Rob Gronkowski joined Dallas Clark, Jimmy Graham, Tony Gonzalez and Todd Christensen as the only tight ends in NFL history with 90-plus receptions, 1,000-plus yards and 10-plus touchdown receptions in a single season.

TIGHT ENDS WITH 90-PLUS RECEPTIONS, 1,000-PLUS YARDS AND 10-PLUS TOUCHDOWNS IN A SEASON

<u>Player</u>	Team	Year	Rec.	Yards	<u>TDs</u>
Rob Gronkowski	New England	2011 .		1,327	17
Jimmy Graham	New Orleans	2011	99	1,310	11
Dallas Clark	Indianapolis	2009	100	1,106	10
Tony Gonzalez	Kansas City	2008	96	1,058	10
Todd Christensen	I A Rams	1983	92	1 247	12

GRONK NETS 27TH 100-YD GAME

Gronkowski finished with 123 yards in the 2018 season-opner vs. Houston [09/09/18] for his 27th 100-yard game, the second most by a tight end in NFL history to the 31 by Tony Gonzalez.

MOST 100-YARD RECEIVING GAMES IN PATRIOTS HISTORY

Player	100-Yard Games
Stanley Morgan	38
Wes Welker	28
Rob Gronkowski	27
Randy Moss	

MOST 100-YARD GAMES BY A PATRIOTS TIGHT END

<u> Player </u>	<u>100-Yard Games</u>
Rob Gronkowski	27
Ben Coates	

MOST 100-YARD GAMES BY A TIGHT END IN NFL HISTORY

Player	100-Yard Games
Tony Gonzalez	
Rob Gronkowski	27
Kellen Winslow	24
Jackie Smith	22
Antonio Gates	21
Jason Witten	21
Shannon Sharpe	19

Gronkowski had 168 yards receiving in the win at Pittsburgh on Dec. 17, 2017 and now has seven career games with 140 or more yards, tied with Shannon Sharpe [7] for the most by a tight end in NFL history.

SECOND TO ONE

Gronkowski finished the 2011 season with 18 overall touchdowns [17 receiving, 1 rushing], passing Curtis Martin [17 overall in 1996] for the second highest single season total in Patriots history.

MOST TOUCHDOWNS IN A SEASON IN PATRIOTS HISTORY

Player	Year	TD:
Randy Moss	2007	23
Rob Gronkowski .		
LeGarrette Blount	2016	18
Curtis Martin	1996	17

FINDING A WAY TO SCORE

Gronkowski has the second highest touchdown per reception percentage in NFL history among players with at least 200 receptions since the 1970 merger.

HIGHEST TOUCHDOWN PER RECEPTION RATE IN NFL HISTORY

Player	Team(s)	Rec	TD	Pct
Mike Quick	. Philadelphia	. 363	61	.16.8
Rob Gronkowski	. New England	. 481		16.0
Wesley Walker	. N.Y. Jets	. 438	71	.16.2
Randy Moss	. MIN, OAK, NE, TEN, SF	. 982	156	. 15.9

ALL-PURPOSE PLAYER

In 2011, Gronkowski became the second tight end in NFL history to rush for a touchdown, catch a touchdown, record a tackle and return a kickoff in the same season. Bo Scaife was the first to accomplish the feat in 2006 with Tennessee.

END ZONE DOUBLE DOWN

Gronkowski's seven games with two or more touchdowns in 2011 are an NFL record for a tight end. Antonio Gates (San Diego in 2004) and Jerry Smith (Washington in 1967) each had four two-touchdown games. Gronkowski has 15 such games in his NFL career.

MOST GAMES WITH 2+ TD RECEPTIONS IN A SINGLE SEASON

<u>Player</u>	Team	Year	Multi-TD Games
Randy Moss	.New England	.2007	88
Rob Gronkowski			
Cris Carter	.Minnesota	.1995	
Jerry Rice	.San Francisco	.1987	







LEAGUE

LEADER

77

Gronkowski's 77 touchdown receptions since the start of the 2010 season are the most in the NFL. His 77 overall touchdowns are tied with LeSean McCoy for the most during that time.

MOST TOUCHDOWN RECEPTIONS SINCE 2010

Pldytl'		
Rob Gronkowski	New England .	77
Dez Bryant		
Jimmy Graham	NO/SEA/GB.	69
Jordy Nelson		
Calvin Johnson	Detroit	62

MOST TOUCHDOWN RECEPTIONS BY A TIGHT END SINCE 2010

Player		
Rob Gronkowski	.New England	77
Jimmy Graham	.NO/SEĂ/GB	69
Antonio Gates		
Jason Witten	.Daĺlas	41
Greg Olsen	.CHI/CAR	38
Vernon Davis		
Kyle Rudolph	.Minnesota	38
Julius Thomas	.DEN/JAX/MIA .	36

FOUR 3+ TD GAMES

With his three touchdowns against Pittsburgh (9/10/15), Gronkowski tied the Patriots record for most games with three or more touchdowns (4). His four three-touchdown performances are also most in the NFL since 2010.

MOST GAMES WITH THREE OR MORE TDS IN PATRIOTS HISTORY

Player	3+ TD Games
Rob Gronkow	ski4
Randy Moss.	4
LeGarrette Bl	ount 2
Billy Lott	2
Curtis Martin	2
Larry Garron	2
Sam Cunningl	ham2

MOST THREE-TD GAMES SINCE 2010

MOST THEE TO CAMES SHACE ESTS			
Player	Team(s)	3+TD Games	
Rob Gronkowski	New England	3	
Doug Baldwin			
Odell Beckham Jr			
Antonio Brown	. Pittsburgh	2	
Michael Crabtree	.SF/OAK/BAL .	2	
Victor Cruz	. N.Y. Giants	2	
Vincent Jackson	.SD/TB	2	
Calvin Johnson	. Detroit	2	
Brandon Marshall	. DEN/MIA/CHI/NY	J/NYG/SEA2	
Jordy Nelson	. GB/OAK	. [.] 2	
Demaryius Thomas.			

RACKING UP THE YARDS

Gronkowski is one of three tight ends in NFL history to tally four career 100-yard receiving games in the postseason and is tied with Deion Branch and Julian Edelman for the most postseason 100-yard games.

MOST POSTSEASON 100-YARD GAMES BY A TIGHT END IN NFL HISTORY

Player	Team(s)	100-Yard Games
Rob Gronkowski	. New England	d 4
Vernon Davis	San Francisc	ю 4
Keith Jackson	PHI/GB	4
Dallas Clark	Indianapolis .	
Greg Olsen	CHI/CAR	

MOST POSTSEASON 100-YARD GAMES IN PATRIOTS HISTORY

Player	<u>100-Yara Games</u>
Rob Gronkowski	4
Deion Branch	4
Julian Edelman	4
Wes Welker	

TIGHT END TDS

Gronkowski raised his career playoff total to 12 touchdowns in 2017, adding to his Patriots' playoff record for most touchdowns and adding to his NFL playoff record for most touchdowns by a tight end. Gronkowski had three touchdowns in the 2017 postseason, including two in Super Bowl LII.

MOST POSTSEASON TOUCHDOWNS BY A TIGHT END

Player	Team(s)	TDs
Rob Gronkowsk	iNew England	12
Dave Casper	Oakland	7
Vernon Davis	San Francisco .	7
Keith Jackson	MIA/GB	6
Jay Novacek	Dallas	6

MOST POSTSEASON TOUCHDOWNS IN PATRIOTS HISTORY

Player	TDs
Rob Gronkowski	12
LeGarrette Blount	8
James White	8
David Givens	7
Tom Brady	6
Danny Amendola	

POSTSEASON RECORDS

Gronkowski has 12 postseason touchdown receptions to tie John Stallworth for the second-most receiving touchdowns in the postseason.

MOST POSTSEASON TOUCHDOWN RECEPTIONS IN NFL HISTORY

Player	Team(s)	TDs
Jerry Rice		
Rob Gronkowski		
John Stallworth	Pittsburgh	12
Fred Biletnikoff	Oakland	10
Larry Fitzgerald		
Antonio Freeman		
Randy Moss	,	
Hines Ward	,	

MOST RECEIVING YARDS BY A TIGHT END IN NFL POSTSEASON HISTORY

<u>Player</u>	Team(s)	Yards
Rob Gronkowski	New England.	972
Dallas Clark	Indianapolis.	847
Shannon Sharpe	eDEN/BAL	814
Brent Jones	San Francisco.	740
Jav Novacek	Dallas	645

MOST RECEPTIONS BY A TIGHT END IN NFL POSTSEASON HISTORY

Player	Team(s)	Yards
Rob Gronkowski	New England.	68
Dallas Clark	.Indianapolis .	64
Jay Novacek	.Dallas	62
Shannon Sharpe	.DEN/BAL	62
Brent Jones	. San Francisco	60





WR CHRIS HOGAN

UNCONVENTIONAL JOURNEY

Despite a successful three year lacrosse career at Penn State, Hogan, also a standout football player in high school, said that playing college football was always in the back of his mind. Having redshirted his sophomore year of lacrosse, Hogan had an extra year of athletic eligibility following his fourth academic year at Penn State. As the football itch still lurked in the back of his mind, Chris played his final year of eligibility with the Monmouth football team, and at the end of the season joined in on some workouts with teammates who were training for the NFL Combine.

"I honestly didn't know if I had what it took to play in the NFL," Hogan wrote in the Tribune. "Still, it was one of those things where I didn't want to look back in five years and be like, 'Man, I wish I would've tried.""

Chris did not get invited to compete in that year's Combine but turned heads during a Pro Day held at Fordham. Later that summer, he signed with the San Francisco 49ers as an undrafted free agent.

G TED KARRAS

SCHOOL'S NOT OUT

Although he already owns a bachelor's degree in communications and a master's degree in recreation, sport and tourism from his time at the University of Illinois, Ted Karras hasn't completely given up his notebook for an NFL playbook. Along with teammate Joe Thuney, Karras is pursuing his MBA from Indiana University thanks to an NFLPA program that provides tuition assistance for players while navigating a busy NFL schedule.

"It just seems to be that everyone keeps wanting to pay for my school, so I'm not going to turn it down," Karras told the Boston Globe.

Karras and Thuney began their MBA pursuit two weeks after the Patriots Super Bowl LI victory by taking online classes and Skyping with professors from Indiana University's Kelley School of Business up until training camp. They continued their classes in the 2018 offseason.

OL SHAO MASON

A FAMOUS NAMESAKE

A noted sports fan and basketball enthusiast, Shaq's mother, Alicia McGuire, named him Shaquille Olajuwon Mason in 1993 after her two favorite NBA stars at the time, Shaquille O'Neal and Hakeem Olajuwon. The Tennessee native had the opportunity to meet one of his namesakes at a Memphis Grizzlies game while O'Neal was a member of the Miami Heat, receiving a special meetand-greet and having his jersey signed.

WR CORDARRELLE PATTERSON

IN A RUSH

Patriots WR Cordarrelle Patterson has six rushing touchdowns in his career, tied for the seventh-most in NFL history by a wide receiver. The Patriots have had four receivers rush for a touchdown in a team history.

MOST RUSHING TOUCHDOWNS BY A WIDE RECEIVER IN NFL HISTORY

Player	Team(s)	Rush TDs
Bobby Mitchell	.CLE/WAS.	
Eric Metcalf	.CLE/ATL	12
Charley Taylor	.Washington	11
Jerry Rice	.San Francis	co 10
Tavon Austin	.L.A. Rams .	9
Frank Jackson	. Dallas Texar	s/KC7
Cordarrelle Patterson	.MIN/OAK.	6
Bo Roberson	.SD/OAK	6

RUSHING TOUCHDOWNS BY A PATRIOTS RECEIVER

David Patten – 29-yard touchdown run at Indianapolis on Oct. 21, 2001 Irving Fryar – 8-yard touchdown run at Seattle on Nov. 17, 1985 Darryl Stingley – 34-yard touchdown run vs. Kansas City on Sept. 18, 1977 Darryl Stingley – 23-yard touchdown run vs. Baltimore on Oct. 6, 1974

WR MATTHEW SLATER

WHAT TO LOOK FOR IN 2018

Matthew Slater has earned seven Pro Bowls (2011-17) as a special teams player to match Steve Tasker (1987, 1990-95) for the most special teams Pro Bowl honors in NFL history. He is the first with seven straight special teams Pro Bowl honors

LIKE FATHER LIKE SON

Slater is one of 10 sons of Hall of Fame members to be drafted in NFL history.

HALL OF FAME FATHERS WITH SONS DRAFTED IN THE NFL

Jackie Slater (class of 2001) - son, Matthew Slater (NE)

Bobby Bell (class of 1983) – son, Bobby Bell (NYJ)

Tony Dorsett (class of 1994) - son, Anthony Dorsett (HOU)

Bob Griese (class of 1990) – son, Brian Griese (DEN) Russ Grimm (class of 2010) – son, Cody Grimm (TB)

Howie Long (class of 2000) - sons Chris Long (STL) and Kyle Long (CHI)

Bruce Matthews (class of 2007) - son, Jake Matthews (ATL)

Don Shula (class of 1997) - son, Mike Shula (TB)

Kellen Winslow (class of 1995) - son, Kellen Winslow (CLE)

PRO BOWL RECORD

Slater has earned seven Pro Bowl invitations (2011-17) as a special teams player to match Steve Tasker (1987, 1990-95) for the most special teams Pro Bowl honors in NFL history. Slater is the only special teams player to earn seven consecutive Pro Bowls.







ALL-STAR COMBINATION

Slater has been voted to the Pro Bowl for seven straight seasons, matching the seven that his father was voted to with the LA Rams. The Slater family's 14 combined Pro Bowls are the second most among father-son contingents to have been voted to at least one Pro Bowl each.

MOST FATHER AND SON PRO BOWL SELECTIONS Players Pro Bowls Archie (2), Peyton (14) and Eli Manning (4)......20 Jackie (7) and Matthew Slater (7)......14

ELECTED TEAM LEADER

Patriots wide receiver Matthew Slater has been named to seven straight Pro Bowls [2011-17] for his special teams work, but perhaps more revealing of his value to New England is the fact that he was elected a captain by his teammates for the eighth straight season in 2018.

The special teams ace was willing to share his advice on being a great captain with high school football players in a story published by *The Boston Globe.* "I think first and foremost, you have to be able to put others before yourself. Being a captain and leadership is about serving, and to me, that means a great deal of sacrifice – putting aside personal agendas for the greater common goal. Leadership is equated with sacrifice. I think you have to be willing to do whatever it takes for the unit to succeed. I think you need to lead by example. A lot of times, it's about what you do, not what you say."

SLATER'S EMERGENCE WAS SPECIAL

Bill Belichick acknowledged Matthew Slater's role as a gunner on special teams: "Matt is one of the best in the league," Belichick said. "Any time the punt return team has to double somebody, that makes it one less guy they can use somewhere else in the return. He almost always draws two guys out there unless they're in an eight-man rush. Most of the time, there's two guys out there—fourth-and-short, where they're trying to protect the box—but he draws a lot of double teams, and deservedly so. He does an outstanding job of covering punts."

OL JOE THUNEY

THUNEY DOES HAVE THE SIZE

An Ohio native, Joe Thuney was told he may not have the size to play offensive line in the Big Ten conference for his hometown Ohio State Buckeyes. Settling on North Carolina State, Thuney went on to become a mainstay on the offensive line while also earning his bachelor's degree in accounting in just three years. He added an international studies degree and also minored in Spanish.

BACK TO SCHOOL

Along with teammate Ted Karras, Joe Thuney has taken advantage of an NFLPA program that assists its players in earning college degrees. After earning his degree in accounting while also studying international studies at N.C. State, Thuney is now pursuing his MBA through Indiana University's Kelley School of Business.

RB JAMES WHITE

WHAT TO LOOK FOR 2018

- ★ With 35 receptions, can reach 200 career catches, which would move him into the top-20 all-time in team history and fourth-most among Patriots running backs.
- ★ With 53 receptions in 2018, can own three of the top six receiving performances by a running back in team history. White caught 60 passes in 2016 and had 56 catches in 2017.

WHITE CATCHES TD PASSES

RB James White has the most touchdown receptions by a running back in the NFL since 2015 with 13.

MOST RECEIVING TDS BY RUNNING BACKS SINCE 2015

Player	Team(s)	TDs
James White	. New England .	13
Theo Riddick	. Detroit	10
Chris Thompson	. Washington	9
David Johnson	. Arizona	8
Danny Woodhead	.SD/BAL	7

WHITE HAS CAREER DAY

White set career regular-season highs with 10 receptions and 115 receiving yards vs. Philadelphia (12/6/15). White's 115 receiving yards were the second-highest such total for a Patriots running back since the 1970 AFL-NFL merger, trailing only Shane Vereen's team-record 153 receiving yards vs. Cleveland on Dec. 8, 2013. White tied his career high with 10 receptions vs Carolina on Oct. 1, 2017 and became the second Patriots running back with two regular-season games with at least 10 receptions.

MOST RECEIVING YARDS IN A GAME BY A RUNNING BACK IN PATRIOTS HISTORY

Play	er	Date	Opponent	Rec
Shar	ne Vereen	.12/08/13	Cleveland	153
Dick	Christy	11/04/60	Oakland	.124
Joe	Johnson	. 11/25/60	Houston	. 123
Jam	es White	12/06/15	. Philadelphia	115
Larr	y Garron	. 12/11/66	Houston	.113
Tony	Collins	. 10/27/85	Tampa Bay	. 109
Kevii	n Faulk	. 11/10/02	Chicago	. 109
Kevii	n Faulk	. 11/23/03	Houston	. 108
Billy	Lott	. 10/22/61	Buffalo	. 108

MOST RECEPTIONS IN A GAME BY A RUNNING BACK IN PATRIOTS HISTORY

Player	Date	Opponent	Rec
Shane Vereen	12/08/13	Cleveland	12
Tony Collins	11/29/87	Philadelphia	11
Kevin Faulk	09/03/20	Tampa Bay	11
Leroy Thompson	11/13/94	Minnesota	11
James White	.10/01/17	Carolina	10
James White	.12/06/15	Philadelphia	10
Tony Collins	11/16/86	L.A. Raiders	10
Tony Collins	09/28/86	Denver	9
Kevin Faulk	12/29/02	Miami	9

SUPER BOWL RECORD SETTER

White set a Super Bowl record with 14 receptions for 110 yards in Super Bowl LI. The previous high was 13 receptions by WR Demaryius Thomas of Denver in Super Bowl XLVII.

MOST RECEPTIONS IN A SUPER BOWL

Player	Team	Super Bowl	Opponent	Receptions
James White	New England.	Ll	. Atlanta	14
Demaryius Thomas	. Denver	XLVII	.Seattle	13
Dan Ross	. Cincinnati	XVI	.San Fransisc	o 11
Jerry Rice	. San Francisco	XXIX	.San Diego	11
Wes Welker				
Shane Vereen	. New England .	XLIX	.Seattle	11

White also set a Super Bowl record by scoring 20 points with two rushing touchdowns, one touchdown reception and one two-point conversion.

MOST POINTS SCORED IN A SUPER BOWL

Player	Team	Super Bowl	Opponent	<u>Points</u>
James White	.New England.	LI	. Atlanta	20
Roger Craig				
Jerry Rice	San Francisco.	XXIV	.Denver	18
Ricky Watters	San Francisco.	XXIX	.San Diego	18
Terrell Davis	Denver	XXXXII	.Green Bay	19

MOST TOUCHDOWNS IN A SUPER BOWL

Player	Team	Super Bowl	Opponent	Touchdowns
James White	New England.	LI	. Atlanta3	(2 rush, 1 rec.)
Roger Craig	. San Francisco	XIX	.Miami3	(2 rec., 1 rush)
Jerry Rice	. San Francisco	XXIV	.Denver	3 (3 rec.)
Ricky Watters	. San Francisco	XXIX	.San Diego .	. 3 (2 rec., 1 rush)
Terrell Davis	. Denver		.Green Bay .	3 (3 rush)

RB RECEPTIONS

James White holds two of the top-five running back reception seasons in team history.

MOST RECEPTIONS IN A SEASON BY A PATRIOTS RUNNING BACK

Player	Year	Receptions
Tony Collins		
Leroy Thompson	1994	65
James White	.2016 .	60
Kevin Faulk	2008 .	58
James White	.2017	56





DL ADAM BUTLER

CAREER DEFINING CONTEST

Adam Butler arrived at Vanderbilt as an accomplished high school offensive lineman and spent his freshman season redshirting as a backup at center and guard. During his first offseason, Butler entered a rib eating contest, which judges ruled his team had lost. Butler disagreed and began arguing with the judges. Then Commodore defensive coordinator Bob Shoop was in attendance and witnessed Butler's demeanor and was impressed with his competitive attitude. Shoop convinced then head coach James Franklin to ask Butler to transition to defense.

"Coach Franklin brought me into his office and he asked me what I wanted, and I wanted whatever was best for the team," Butler told *The Tennessean*. "Because we were so short on defensive linemen at that time, that's how it happened."

DL TREY FLOWERS

WHAT TO LOOK FOR 2018

★ If he leads the team in sacks again in 2018, he will become the seventh player in team history to lead the team in sacks for at least three consecutive seasons.

FLOWERS DOUBLES DOWN AGAIN

DL Trey Flowers moved into a starting role in the second half of the 2016 season and posted three two-sack games as a result. In his final eight games of 2016, he recorded seven total sacks, ranking sixth in the NFL during that span.

MOST SACKS IN SECOND HALF OF 2016

Player	Team	Sacks
Vic Beasley, Jr	Atlanta	9.0
Cameron Wake	Miami	8.5
Danielle Hunter	Minnesota	8.5
Khalil Mack	Oakland	0.8
Olivier Vernon	N.Y. Giants	3 7.5
Trey Flowers	New Engla	nd 7.0



MULTI-SACK GAMES

MOST GAMES WITH 2+ SACKS 2016-18

IVIUST GAIVIES WITH	ZT SAUNS ZI	0 10-10
Player	Team(s)	Games
Calais Campbell	.ARZ/JAX	6
Joey Bosa	.SD/LAC	5
Trey Flowers		
Everson Griffen	.Minnesota	5
Cameron Heyward		
Ryan Kerrigan	.Washington.	5
Terrell Suggs	.Baltimore	5
Chandler Jones	.Arizona	5
Von Miller	.Denver	5
Vic Beasley Jr	.Atlanta	4
Akiem Hicks	.Chicago	4
Khalil Mack	.Oakland	4
Yannick Ngakoue	.Jacksonville .	4
Jason Pierre-Paul	.N.Y. Giants	4

DB DURON HARMON

HARMON SECURES THE WIN

Duron Harmon picked off Pittsburgh QB Ben Roethlisberger in the end zone with five seconds to play to secure a 27-24 win on Dec. 17, 2017. It was the fourth time overall that he has picked off a pass in the end zone to secure a win and the second time in the 2017 season. He intercepted Houston QB DeShaun Watson in the end zone as time expired to secure the win on Sept. 24, 2017. He picked off Miami QB Ryan Tannehill in the end zone with nine seconds to play to secure the Patriots 31-24 win on Sept. 18, 2016, and Harmon intercepted a Joe Flacco pass in the end zone with 1:39 left to preserve the Patriots 35-31 lead in an AFC Divisional win vs. Baltimore on Jan. 10, 2015. Ten of his 14 career interceptions have been in the fourth quarter.

4TH QUARTER PICKS

Throughout his six NFL seasons, Duron Harmon has shown a knack for notching late-game interceptions. Of his 14 career picks, 10 have come in the fourth quarter, with six of those occurring during the final two minutes of the second half

4TH QUARTER INTERCEPTIONS

Date	Opponent	Result
10/27/13	vs. MIA	W, 27-17
11/3/13	vs. PIT	W, 55-31
1/10/15	vs. BAL	W, 35-31*
9/10/15	vs. PIT	W, 28-21
10/29/15	vs. MIA	W, 36-7
9/18/16	vs. MIA	W, 31-24
1/14/17	vs. HOU	W, 34-16*
9/24/17	vs. HOU	W, 36-33
11/26/17	vs. MIA	W, 35-17
12/17/17	at PIT	W, 27-24

INTERCEPTIONS IN THE FINAL 2 MINUTES

<u>Date</u>	Opponent	Time Remaining
10/27/13	vs. MIA	0:55
01/10/15	vs. BAL	1:46*
9/18/16	vs. MIA	0:09
9/24/17	vs. HOU	0:03
11/26/17	vs. MIA	1:54
12/17/17	at PIT	0:09
* Playoff Game		

HARMON INTERCEPTION NOTES:

Eight of 11 occurred in the 4th quarter.

[10 of 14 including postseason]

Five of 11 occurred in the final two minutes of the game.

[6 of 14 including postseason]

Three of 11 occurred in the end zone.

(Four of 14 including postseason)

Six of 11 occurred inside the Patriots red zone.

(Nine of 14 including postseason)

Nine of 11 occurred inside the Patriots 35-yard line.

[12 of 14 including postseason]

All 11 occurred in Patriots' wins.

[13 of 14 including postseason]

Five of 11 have occurred against Miami.

(Four of five against Ryan Tannehill)

Eight of 11 have occurred against either Miami or Pittsburgh.

Eight of 11 have occurred at Gillette Stadium.

[10 of 14 including postseason]





LB DONT'A HIGHTOWER

WHAT TO LOOK FOR 2018

★ Needs one sack to become the 28th player in team history with 20 career sacks.



WEARING BRUSCHI'S JERSEY #54

As a first round draft pick, Dont'a Hightower is used to high expectations. Hightower went to training camp with jersey #45 but was switched to jersey #54 prior to the start of his rookie year in 2012. Former LB Tedy Bruschi wore #54 for 13 seasons.

Hightower understands the importance of the number and hopes to live up to its legacy. "I definitely feel honored to be able to wear this number," Hightower said. "I've read that Tedy didn't want it to be retired and he hoped another linebacker would come in and be able to wear this number and be able to play as well. I feel honored. Tedy was a great player, and he means a lot to this organization. I'm definitely proud to be able to wear this number."

WINNER ON MULTIPLE LEVELS

Dont'a Hightower and Russell Maryland (2 national championships at University of Miami and three Super Bowl Championships with Dallas) are the only two players in NFL history with two national championships and two Super Bowl wins.

DB DEVIN McCOURTY

WHAT TO LOOK FOR IN 2018

- ★ Devin McCourty enters 2018 tied with Ty Law for second-most Pro Bowls as a Patriots defensive back with four. Only CB Mike Haynes had more Pro Bowl invites as a Patriots DB with six.
- Currently sits 12th all-time in Patriots history with 20 career interceptions and can climb into the top-10 with two interceptions this season.

DOUBLE TROUBLE

After being selected by the Patriots in the first round of the 2010 NFL Draft, CB Devin McCourty became part of a select group in league history. McCourty's identical twin brother, Jason, joined the Patriots this past offseason for his 10th NFL season. The two became the 12th set of twins to play in the NFL. In the season opener, Devin and Jason became the first set of twins to play together on the same NFL team since 1926 when Gene and Tom Golsen suited up together for the Louisville Colonels. Shaquill and Shaquem Griffin of the Seattle Seahawks also accomplished this unique occurrence on Kickoff Weekend. New England also had twins on the team last year, with TE Jacob Hollister on the roster and WR Cody Hollister on the practice squad. Jacob is on the roster again this year and Cody is on the non-football/injury list.

Devin and Jason were cornerbacks in the Rutgers secondary from 2005-08. Devin redshirted for the 2005 season and was a year behind his brother in eligibility. Devin became the second twin to suit up for the Patriots, after CB Kato Serwanga was a member of the team from 1998-2000. His twin brother, Jason, played for San Francisco and Minnesota from 1999-2001. According to McCourty's mother, the two can only be told apart by tiny scars on their faces left by chickenpox.

McCOURTY GOES LONG

McCourty had a 104-yard kickoff return for a touchdown vs. N.Y. Jets [10/21/12], the second longest kickoff return in team history. Ellis Hobbs has the longest in team history with a 108-yard return for a touchdown at N.Y. Jets on Sept. 9, 2007. He was named AFC Special Teams Player of the Week for his performance.

Longest Kickoff return in Patriots History

IN GOOD COMPANY

McCourty earned Associated Press All-Pro Second Team honors at safety in 2013 and 2016. He also earned Second Team All-Pro Honors as a rookie in 2010 when he played cornerback. McCourty joins Pro Football Hall of Famers Rod Woodson and Ronnie Lott as the only NFL players to earn All-Pro honors at both safety and cornerback.

BROTHERS

IN ARMS

Devin, along with twin brother Jason McCourty, has seen first-hand the effects of sickle cell disease. Both their aunt and uncle lived with the disease while their father carried the trait. Devin and Jason partnered with Embrace Kids Foundation to form their own "Tackle Sickle Cell" campaign aiming to educate the public, increase blood donations and raise money and awareness for the fight against sickle cell disease. Devin's work with the local Boston Children's Hospital has helped advance research of the disease with doctors now as close as they've ever been to a cure.






SPECIAL TEAMS

NOTES

K STEPHEN GOSTKOWSKI

WHAT TO LOOK FOR IN 2018

- ★ If Stephen Gostkowski leads the NFL in scoring in 2018, he will set the NFL mark for most seasons leading the NFL in scoring with six, moving past Don Hutson (5) and Gino Cappelletti (5). Gostkowski has led the NFL in scoring in 2008, 2012-14 and 2015.
- ★ In 2015, Gostkowski became the first NFL player with four seasons of 150 or more points. He added his fifth season of 150 or more points in 2017 and can add to that number in 2018.



- ★ Gostkowski (5) needs one more 30-field goal season in 2018 to move out of a tie with David Akers (5), John Carney (5) and Justin Tucker (5) for the most in NFL history with six seasons of 30 or more field goals.
- ★ Gostkowski has led the NFL in field goals three times (2008, 2013 and 2014), and if he leads the NFL in field goals in 2018, he will join Lou Groza (5), Jack Manders (4), Ward Cuff (4) and Mark Moseley (4) as the only NFL players to lead the NFL in field goals in at least four seasons.
- ★ Gostkowski made 92.5 (37-of-40) percent of his field goals in 2017. He tied Adam Vinatieri (2002, 2004, 2010, 2014 and 2015) for the most seasons at 90 percent on field goals with five and needs one more season of 90 percent to set the NFL mark.
- ★ Gostkowski (1,622) is 18th on the NFL's all-time list for points.
- ★ Gostkowski (180) is second all-time in postseason points, behind Adam Vinatieri (234) and will look to add to those numbers in 2018.
- ★ Gostkowski is third on the NFL's all-time postseason list with 34 field goals behind Adam Vinatieri (56) and David Akers (39).
- ★ Gostkowski (342) is eight field goals away from becoming the 19th kicker in NFL history to convert 350 field goals in his career.

FRANCHISE SCORING LEADER

Gostkowski became the Patriots all-time leader in points, passing Adam Vinatieri in 2014 vs. Miami (12/14).

PATRIOTS ALL-TIME LEADING SCORERS

Player	Points
Stephen Gostkowski	1,622
Adam Vinatieri	1,158
Gino Cappelletti	1.130

SCORING LEADER I

Gostkowski is the first NFL player with five 150 point seasons. His 156 points in 2017 are tied for the second most of his career and the second most in the NFL in 2017.

PATRIOTS RECORD FOR MOST POINTS IN A SEASON

<u>Player</u>	Year	<u>Points</u>
Stephen Gostkows	ki 2013	158
Stephen Gostkows	ki 2017	156
Stephen Gostkows	ki 2014	156
Gino Cappelletti	1964155	(includes 7 TDs)
Stephen Gostkows	ki 2012	153
Stephen Gostkows	ki 2015	151
Stephen Gostkows	ki 2008	148
Gino Cappelletti	1961	147

SCORING LEADER II

NFL RECORD FOR MOST POINTS BY A KICKER IN A SINGLE SEASON

Player			
David Akers	San Francisco	2011	166
Gary Anderson	Minnesota	1998	164
Jeff Wilkins	St. Louis	2003	163
Mark Moseley	Washington	1983	161
Stephen Gostkowski.	New England	. 2013	158
Matt Bryant	Atlanta	2016	158
Greg Zuerlein	L.A Rams	2017	158
Mike Vanderjagt	Indianapolis	2003	157
Stephen Gostkowski.	New England	. 2017	156
Stephen Gostkowski.	New England	. 2014	156
Stephen Gostkowski.	New England	. 2012	153
Stephen Gostkowski.	New England	. 2015	151

NFL ALL-TIME SCORING LEADERS

Gostkowski has the 18th-most points in NFL history.

LEADING SCORERS IN NFL HISTORY

Player	Team(s)	Years	Points
1. Morten Andersen	Team(s)NO/ATL/NYG/KC/ATL.	1982-2007	. 2,544
2. Adam Vinatieri	NE/IND	1996-2017	. 2,498
3. Gary Anderson	PIT/PHI/SF/MIN/TEN.	1982-2004	. 2,434
4. Jason Hanson	Detroit	1992-2012	. 2,150
	TB/SD/NO/NYG		
	CLE/BAL/IND		
	CHI/BLT/HOU/OAK		
	DEN/ATL		
	SEA/CAR/NO		
	CLE/SF/ARZ		
	OAK/SEA		
	SEA/ATL/PIT/PHI		
	WAS/PHI/SF/DET		
	NE/KC/NYJ		
	KC/GB/MIN		
	GB/MIN		
	NYG/TB/ATL		
	New England		
	DET/KC/TB/DAL/PH/WAS/MIN.		
ZU. AI DEI Greco	GB/STL/PHO/HOU/TEN	. 1984-2000	. 1,384

GOSTKOWSKI GOES LONG

Gostkowski kicked a franchise record 62-yard field goal against Oakland in Mexico City (11/19/17). Gostkowski had set a team record with a 58-yard field goal in the second quarter vs. Carolina on Oct. 1, 2017. It is the 18th field goal of 60 or more yards in NFL history.

LONGEST FIELD GOALS IN NFL HISTORY

Player	Team	Opponent	Date	Distance
Matt Prater	.DEN	.vs. TEN	.12/08/13.	64
Tom Dempsey	.NO	.vs. DET	.11/08/70.	63
Jason Elam	.DEN	.vs. JAX	.10/25/98.	63
Sebastian Janikowski	.OAK	.at DEN	.09/12/11.	63
David Akers	.SF	.vs. GB	.09/09/12.	63
Stephen Gostkowski	.NE	.at OAK	. 11/19/17.	62
Matt Bryant	.TB	.vs. PHI	.10/22/06.	62

LONGEST FIELD GOALS IN PATRIOTS HISTORY

<u>Player</u>	Opponent	Date	<u> Distance</u>
Stephen Gostkowski	.at OAK	.11/19/17.	62
Stephen Gostkowski	.vs CAR	.10/01/17.	58
Stephen Gostkowski	.at DAL	.10/11/15.	57
Adam Vinatieri	.at CHI	11/10/02.	57
Adam Vinatieri	.atSTL	12/13/98.	55
Matt Bahr	.at MIA	11/12/95.	55

TEAM FIELD GOAL RECORD

Gostkowski moved past Adam Vinatieri (263) in 2015 to become the Patriots all-time leader with 340 career field goals.

MOST FIELD GOALS IN PATRIOTS HISTORY

Player	Field Goals
Stephen Gostkowski	342
Adam Vinatieri	263
Gino Cappelletti	176
John Smith	128

CONSECUTIVE EXTRA POINTS

Gostkowski set an NFL record for most consecutive extra points made in the regular season.

MOST CONSECUTIVE (KICKING) PATS

Player	Team(s)	Years	Consec. XPs
Stephen Gostkowski	. New England	.2006-16 .	478
Matt Stover	.BAL/IND	1996-2009	422
Jason Elam	.Denver	1993-2002	371
Jeff Wilkins	.St. Louis	1999-2007	371
Jay Feely	. ATL/NYG/MIA/NYJ/ARZ/CHI	2002-14.	

EVEN STEPHEN

Gostkowski has connected on 87.7 percent of his regular season field goal attempts in his career, the best percentage in Patriots history. Additionally, Gostkowski's 87.7 field goal percentage is third-best among NFL kickers all-time.

PATRIOTS ALL-TIME LEADERS / FIELD GOAL PCT.

Player	Years	tempts) FGM	FGA	Pct.
Stephen Gostkowsk	i2006-18	342	390	877
Adam Vinatieri	1996-05	263	321	819
Matt Bahr	1993-95	55	72	764

NFL ALL-TIME LEADERS / FIELD GOAL PCT. [Minimum 50 Attempts]

	•				
Player	Team(s)	Years	FGM	FGA	Pct.
Justin Tucker	Baltimore	. 2012-present .	204	. 226 .	90.3
Dan Bailey	Dallas	2011-2017	186	. 210 .	88.6
Stephen Gostkowski .	.New England	.2006-present	. 342	.390 .	. 87.7
Steven Hauschka.	BAL/SEA/BUF	. 2008-present .	221	. 254 .	87.0
Robbie Gould	. CHI/NYG/SF	2005-17	328	. 377 .	87.0
Mike Vanderjagt	. IND/DAL	1998-06	230	. 266 .	86.5
Nate Kaeding	SD/MIA	2004-12	181	. 210 .	86.2
Kai Forbath	WÁS/NO/MIN	2012-17	116	. 135 .	85.9
Matt Bryant	NYG/TB/ATL	2002-18	370	. 431 .	85.8
Rob Bironas	TEN	2005-13	239	. 279 .	85.7
Shayne Graham	BUF/CAR/CIN/HOU/NO/A	π2001-15	277	. 324 .	85.5

GOSTKOWSKI HAS TEAM MARK

Gostkowski scored at least one point in 142 straight games, a franchise record. He set the new record in a win vs. Denver on Nov. 24, 2013. The record ended in the shutout loss vs. Buffalo on Oct. 2, 2016.

PATRIOTS RECORD FOR MOST CONSECUTIVE GAMES SCORED

Player	Dates	Consec. Games Scored
Stephen Gostkowski 1	2/17/06 to 10/02/16	142
Adam Vinatieri 1	1/24/96 to 12/29/02	101
John Smith	9/28/75 to 10/02/80	

1,000-POINT BENCHMARK

Gostkowski [1,622] reached the 1,000 point mark in only his 119th career game. He is the only kicker in NFL history to reach 1,000 career points in fewer than 120 career games played.

KICKERS TO REACH 1,000 POINTS IN FEWEST GAMES:

Player	Team . Games to 1,000	O Points
Stephen Gostkowski.	. New England	119
Mike Vanderjagt	.Indianapolis	126
Jason Elam	Denver	132
Ryan Longwell	Green Bay	136
Jan Stenerud	.Kansas City	136

GOSTKOWSKI PILING ON

Gostkowski is the Patriots all-time leading scorer in the postseason and is second for the most postseason points all-time.

MOST KICKING POINTS IN NFL POSTSEASON HISTORY

Player	Team(s)	Points
Adam Vinatieri	NE/IND	234
Stephen Gostkowski		
David Akers	PHI/SF	175
Gary Anderson	PIT/PHI/SF/MIN/TEN	153
Mason Crosby	Green Bay	137
George Blanda	CHI/HOU/OAK	115
Matt Stover	CLE/BAL/IND	106
Matt Bahr	PIT/CLE/NYG/NE	103

MOST FIELD GOALS IN NFL POSTSEASON HISTORY

Player	Team(s)	Field Goals
Adam Vinatieri	NE/IND	39
David Akers	PHI/SF	39
Stephen Gostkowski	New England	34
Gary Anderson	PIT/PHI/SF/MIN/TEN	J
Mason Crosby	Green Bay	26

MOST POINTS IN NFL POSTSEASON HISTORY

Player	Team(s)	Field Goals
Adam Vinatieri	NE/IND	234
Stephen Gostkowski	New England	180
David Akers	PHI/SF	175
Gary Anderson	PIT/PHI/SF/MIN/TEN	J153
Mason Crosby	Green Bay	137
Jerry Rice	SF/OAK	132
Emmitt Smith	DÁL	126
Thurman Thomas	Buffalo	126
George Blanda	CHI/HOU/OAK	115
Matt Stover	CLE/BAL/IND	106

FIVE-TIME LEAGUE LEADER

Gostkowski led the NFL in scoring for the fourth straight season in 2015 with 151 points in 2015. He also led the NFL with 156 points in 2014, 158 points in 2013, 153 points in 2012 and 148 points in 2008. He joins Don Hutson and Gino Cappelletti as the only players to lead the NFL in scoring five times.

NFL RECORD FOR MOST SEASONS LEADING THE LEAGUE IN SCORING

Player	Team	Years	<u>Seasons</u>
Stephen Gostkowski	. New England	5	. (2008, 2012-15)
Don Hutson	. Green Bay	5	
Gino Cappelletti	. New England	5	(1961, 1963-66)
Earl Clark	. POR/DET	3	(1932), (1935-36)
Pat Harder	. Chicago Cardinals	s 3	(1947-49)
Paul Hornung	. Green Bay	3	(1959-61)

GOSTKOWSKI GAME WINNERS

Gostkowski has seven career regular season game-winning kicks and one in the playoffs. Those kicks are listed below.

GOSTKOWSKI'S CAREER GAME-WINNING FIELD GOALS

Time Left	Distance	Final Score	OPP	<u>Date</u>
3:44 4th	32	23-21	@ ARI	09/11/2016
0:01 4th	54	27-16	@ NYG .	11/15/2015
3:12 4th	53	34-31	@ HOU .	12/01/2013
1:56, OT	31	34-31	DEN	11/24/2013
0:05, 4th	35	23-21	@ BUF	09/08/2013
1:56, OT	35	23-20	BAL	10/17/2010
11:02 OT	48	29-26	NYJ	10/21/2012
1:10, 4th	31	24-21	@ SD	01/14/2007*
*Poeteeaeon				



GOSTKOWSKI DRILLS 300TH FG

Gostkowski's 29-yard field goal in the first quarter vs. NY Jets (12/24/16) was his 300th career field goal. He is one of 31 NFL players to reach 300 career field goals.

MOST FIELD GOALS AMONG ACTIVE NFL KICKERS

Player	Team(s)	Points
Adam Vinatieri	NE/IND	562
Phil Dawson		
Sebastian Janikowski	OAK/SÉA	415
Matt Bryant	NYG/IND/MIA/	TB/ATL . 370
Stephen Gostkowski	. New England	342

GOSTKOWSKI BREAKS HIS OWN TEAM RECORD

Gostkowski set a Patriots franchise record with 38 field goals in 2013 and now owns the top six field goal seasons in team history. His 37 field goals in 2017 were one behind his record of 38 in 2013.

MOST FIELD GOALS MADE IN A PATRIOTS SEASON

Player	Year	Field Goals
Stephen Gostkowski	2013.	38
Stephen Gostkowski	2017 .	37
Stephen Gostkowski	2008 .	36
Stephen Gostkowski	2014.	35
Stephen Gostkowski	2015.	33
Tony Franklin		
Adam Vinatieri		
Adam Vinatieri	. 1998 .	

ON THE MARK

Gostkowski made 92.5 (37-of-40) of his field goals in 2017. He is now tied with Adam Vinatieri for the most seasons at 90 percent in field goals with five.

PATRIOTS BEST FIELD GOAL PCT./SEASON (Minimum 30 Attempts)

(IVIIIIII)	(Millimani Co Assempts)				
Player	Year	FGM	FGA	Pct.	
Stephen Gostkowski	. 2014 .	35	37	946	
Adam Vinatieri	. 2004	31	. 33	939	
Stephen Gostkowski	. 2013 .	38	41	927	
Stephen Gostkowski	. 2017 .	37	40	925	
Stephen Gostkowski	. 2015 .	33	36	917	
Stephen Gostkowski	. 2008 .	36	40	900	
Adam Vinatieri					

MOST 50-YARD FIELD GOALS IN TEAM HISTORY

Gostkowski has the most 50-yard field goals in New England history, including 5-of-6 on 50 yard field goals in 2013, the most by a Patriots player in a single season

PATRIOTS RECORD FOR MOST 50-YARD FIELD GOALS

<u>Player</u>	Years	FGM	FGA	Pct.
Stephen Gostkowski		23 .	30	76.7
Adam Vinatieri	1996-2005.	8	17 .	47.1
Tony Franklin	1984-87.	3	6 .	50.0

30-PLUS FIELD GOAL SEASONS

Gostkowski is one of four players to make 30 or more field goals in five seasons after reaching 37 field goals in 2017.

MOST 30 FIELD GOAL SEASONS

Player	Team(s)	30-FG Seasons	Years
Stephen Gostkowski.	. New England	d 5	2008, 13-15, 17
David Akers	. SF/PHI		2002, 08-11
John Carney	. NYG/NO/SI	D 19	93-94, 99, 2002, 08
Justin Tucker	. Baltimore		2012-13, 15-17
Adam Vinatieri	. IND/NE		1998, 2004, 13-14
Jay Feely	. ATL/NYG/NYJ	/ARZ4	2002, 05, 09, 13
Matt Stover	. Baltimore	4	2000-01, 03, 05
Robbie Gould	. CHI/SF	4	2006-07, 15, 17

FOURTH-MOST FGS IN A SEASON

MOST FIELD GOALS MADE IN A SEASON IN NFL HISTORY

Player	Team	Year	Field Goals
David Akers	. San Francisco	2011.	44
Neil Rackers	. Arizona	2005.	40
Olindo Mare	. Miami	1999.	39
Robbie Gould	. San Francisco	2017.	39
Jeff Wilkins	. St. Louis	2003.	39
Stephen Gostkowski	. New England	.2013	38
Harrison Butker	. Kansas City	2017.	38
Greg Zuerlein	. L.A. Rams	2017.	38
Justin Tucker	. Baltimore	2016.	38
Justin Tucker	. Baltimore	2013.	38

MOST 50-YARD FGS IN A SEASON

Gostkowski is first in NFL history in points per game with 8.8 points per game.

NFL RECORD FOR MOST POINTS PER GAME

Player	Team(s)	Points Per Game
Stephen Gostkowski	. New England.	
Mike Vanderjagt	IND/DAL	7.9
Nate Keading	SD/MIA	7.8
Dan Bailey	Dallas	

KICKING A CAREER HIGH

Gostkowski made five field goals vs. Cincinnati [10/5/14], setting a new single-game career high. Gostkowski's five field goals tied the second highest single-game total in Patriots history, trailing only Gino Cappelletti's six successful field goals on Oct. 4, 1964. The last time a Patriots player had five field goals in a game was on Nov.14, 2004, when Adam Vinatieri had five field goals vs. Buffalo.

TWO FROM 50-PLUS

Gostkowski drilled a 62-yard field goal and a 51-yarder in Mexico City against Oakland on Nov. 19, 2017. It is the third time that he has kicked two 50-yarders in a single game. He drilled a 51-yard field goal and a 53-yarder vs. Arizona (9/16/12) and connected on two 53-yard field goals at Houston (12/1/13). He is the first Patriots player to have two 50-yard field goals in the same game.







8 STRAIGHT 12-WIN SEASONS

In 2017, the Patriots won at least 12 games for an NFL-record eighth straight season. It is the 12th time in team history that the Patriots have won at least 12 games in a season.

CONSECUTIVE 12-WIN SEASONS SINCE 1970 MERGER

Team	Consec. 12-win seas	ons Years
New Englar	nd8	(2010-17)
Indianapolis		(2003-09)
Dallas	4	(1992-95)

12-WIN SEASONS SINCE 1970 MERGER

Team	12-win Seasons
San Francisco	
New England.	12
Dallas	
Denver	
Pittsburgh	10

DIVISIONAL DOMINANCE

The Patriots have the highest winning percentage vs. division opponents from November until the end of the season since 2002.

TOP LATE-SEASON WINNING PERCENTAGE VS. DIVISION OPPONENTS SINCE 2002

Team	W	L	Т	Pct.
New England	.42.	12	.0.	778
Indianapolis	41 .	15	.О.	732
Pittsburgh	. 46 .	18	.О.	719
Green Bay	.41 .	20	.1.	669
Seattle	.36 .	19	.0.	665

TOP-10 OFFENSE

Since the 1970 merger, the Patriots offense has finished in the top 10 a total of 22 times, including 12 times under Bill Belichick. The 2017 Patriots finished first in the NFL for the fourth time in team history (1978, 2007, 2012 and 2017).

TOP-10 OFFENSE UNDER BILL BELICHICK

<u>Year</u>	Rank	. Yards per Game
2017	1	394.2
2016	4	386.3
2015	6	374.4
2013	7	384.5
2012	1	427.9
2011	2	428.0
2010	8	363.8
2009	3	397.3
2008	5	365.4
2007	1	411.3
2005	7	352.0
2004	7	411.3

FORCING THE ISSUE

The Patriots lead the NFL with a +194 turnover margin since the 1994 season.

NFL TURNOVER MARGIN SINCE 1994

Team	Turnover Margin
New England	+193
Kansas City	+139
Green Bay	+98

STRONG IN THE SECOND HALF

Since 2001, the Patriots have done a remarkable job of finishing the season strong, compiling an NFL-best 105-29 (.784) record in games on or after Thanksgiving.

PATRIOTS BEFORE AND AFTER THANKSGIVING SINCE 2001

Season	Pre-Thanksgiving	Post-Thanksgiving	Overall
2001	5-5 (.500)	9-0 (1.000)	14-5*
2002	6-5 (.545)	3-2 (.600)^	9-7
2003	9-2 (818)	8-0 (1.000)	17-2*
2004	9-1 (.900)	8-1 (.889)	17-2*
2005	6-4 (.600)	5-3 (.625)	11-7*
2006	7-3 (.700)	7-2 (.777)	14-5*
2007	10-0 (1.000)	8-1 (.889)	18-1*
2008	7-4 (.636)	4-1 (.800)	11-5
2009	7-3 (.700)	3-4 (.429)	10-7*
2010	8-2 (.800)	6-1 (.857)^	14-3*
2011	7-3 (.700)	8-1 (.889)	15-4*
2012	7-3 (.700)	6-2 (.750)^	13-5*
2013	8-3 (.727)	5-2 (.833)	13-5*
2014	9-2 ((.818)	6-2 (.750)	15-4*
2015	10-0 (1.000)	3-5 (.375)	13-5*
2016	8-2 (.800)	9-0 (1.000)	17-2*
2017	8-2 (.800)	7-2 (.777)	15-4*
Totals	131-44 (.749)	105-29 (.784)	236-73

^{*-}Includes playoffs

BEST RECORDS ON OR AFTER THANKSGIVING SINCE 2001 (Including Playoffs)

Team	W	L	Т	Pct.
New England	105	29	0	784
Pittsburgh	85	37 .	0	697
Green Bay	76	46 .	0	623
Indianapolis	72	49 .	0	595
Seattle	71	50 .	0	587

SHARP AT GILLETTE

The Patriots concluded a 20-game home winning streak with a 24-20 loss to the New York Giants on Nov. 6, 2011. It was the longest home win streak in team history. The Patriots own an overall record of 108-21 (.837) at Gillette Stadium in regular season games. The NFL record for most consecutive home victories is 27, achieved by Miami from 1971-74.

HIGHEST HOME WINNING PERCENTAGE SINCE 1970 [Minimum 25 Games]

Team	Stadium	W-L-T	Win Pct.
New England	. Gillette Stadium	108-21-0	837
Miami	.Orange Bowl	101-22-1	
Minnesota	.Metropolitan Stadium.	64-23-1	733
Pittsburgh	.Heinz Field	99-36-1	732
LA Rams	.Memorial Coliseum	56-28-2	663

LONGEST HOME WINNING STREAK/PATRIOTS HISTORY (Regular Season Only)

<u>Streak</u>	First Win	<u>Last Win</u>
20	Dec. 21, 2008	. Oct. 16, 2011
18	Dec. 29, 2002	. Sept. 8, 2005
16	Dec. 30, 2012	. Dec. 28, 2014
12	Nov. 26, 2006	. Sept. 7, 2008
10	Sept. 18, 1976	. Oct. 30, 1977



[^]Includes games played on Thanksgiving





WHAT'S THE POINT?

During the past 18 seasons, the Patriots defense has consistently ranked higher in points allowed than in yards allowed. The only exceptions came in 2004 and 2015

PATRIOTS DEFENSIVE RANKINGS SINCE 2000

PATRI	PATRICTS DEFENSIVE RAINKINGS SINCE 2000			
<u>Year</u>	Avg. Points Allowed	Avg. Yds Allowed		
2017	18.5 (5)			
2016		326.4 (8)		
2015	19.7 (10)			
2014		344.1 (13)		
2013	21.1 (10)	373.1 (26)		
2012	20.7 (9t)			
2011	21.4 (15)	411.1 (31)		
2010				
	17.8 (5)			
2008		309.0 (10)		
2007		288.3 (4)		
2006		294.4 (6)		
2005	21.1 (17)	330.2 (26)		
2004	16.3 (2t)	310.6 (9)		
2003		291.6 (7)		
2002	21.6 (17)	336.1 (23)		
	21.1 (17)			

TOP OFFENSE

The Patriots had finished in the top-10 in offense for seven straight seasons (2007-13), second only to the 11 straight by New Orleans (2006-16). The NFL record for the most consecutive seasons finishing in the top 10 in offense since the merger in 1970 is the San Francisco 49ers with 15 (1982-96).

IN A RUSH FOR THE END ZONE

Since 2003, the Patriots are the only team to average at least one rushing touchdown per game. The Patriots have 260 rushing touchdowns in 240 games.

RUSHING TOUCHDOWNS SINCE 2003 (Regular Season Only)

Team	Rush TDs since 2003
New England	260
Kansas City .	
Minnesota	228
Carolina	228
New Orleans	227
Philadelphia .	
LA Chargers	220
Atlanta	216

HISTORIC SCORING CLIP

The Patriots had a historic scoring output over a three-game span in October and November 2014. New England tied a team record by scoring 40 or more points in three consecutive games from Oct. 26 to Nov. 16. The Patriots also scored 40 or more in three straight games in 2007. The Patriots have scored 40 or more points 62 times in team history, including 35 times since Bill Belichick became head coach in 2000, and 19 times since 2010.

MOST CONSECUTIVE GAMES WITH 40+ POINTS IN PATRIOTS HISTORY

Gm Year	Game 1			Game 2			Game 3		
3 2014	10/26/	14 (51-23 v	r. CHI)	11/02/1	4 (43-21	v. DEN)	11/16/	14 (42-20	@ IND)
32007	10/14/	07 (48-27 @	DAL)	10/21/0	7 (49-28	@ MIA]	.10/28/	07 (52-7 v	. WAS]
21962	09/21/	62 (41-16 v	. DEN)	10/06/6	2 (43-14	@ NYT)			
22002	. 09/15/	02 (44-7 @ 1	NYJ)	09/22/0	2 (41-38	v. KC)			
22008	. 12/14/	08 (49-26 @	0AK]	12/21/0	8 (47-7 v.	ARZ)			
22010	. 11/25/	10 (45-24 @	DET)	12/06/1	0 (45-3 v.	NYJ)			
22012	. 11/18/	12 (59-24 v	. IND)	11/22/1	2 (49-19	@ NYJ)			
22015	.09/20/	15 (40-32 @	BUF)	09/27/1	5 (51-17	vs. JACK)			

SCORING FLURRY

The Patriots scored three touchdowns in a 57-second span during the final two minutes of the first half against Chicago on Oct. 26, 2014 to turn a 17-7 lead into a 38-7 cushion. It was the fastest three-touchdown flurry in the NFL since the Patriots had three touchdowns in 52 seconds against the New York Jets on Nov. 22, 2012. The Patriots are one of three teams to score three touchdowns in under a minute since the 1970 merger, and are the only team to have achieved the feat twice.

NFL TEAMS TO SCORE THREE TDS IN LESS THAN 1 MINUTE

<u>Team</u>	Opponent	Date
New England	Chicago	. 10/26/14
New England	N.Y. Jets	.11/22/12
Seattle	Minnesota	.09/29/02
Atlanta	Carolina	.10/04/98

HOW THE PATRIOTS SCORED THREE TOUCHDOWNS IN 57 SECONDS:

- Rob Gronkowski got the scoring started by hauling in a 2-yard touchdown pass from Tom Brady with 1:57 left in the first half to make the score 24-7 and cap off a 10-play, 80-yard drive.
- ★ After the Patriots defense forced a quick three-and-out, a 42-yard Julian Edelman punt return gave New England possession at the Chicago 9-yard line, and Brady found Brandon LaFell for a 9-yard touchdown on the next play to give the Patriots a 31-7 lead with 1:07 left in the first half.
- ★ On the Bears' first play following the LaFell touchdown, Zach Moore forced a Jay Cutler fumble that was recovered by Rob Ninkovich and returned for a 15-yard touchdown and a 38-7 Patriots lead with 55 seconds left in the first half.

A COMEBACK FOR THE AGES

The Patriots came back from a 24-point deficit to defeat the Broncos, 34-31, in overtime in a Sunday Night Football matchup on Nov. 24, 2013, marking the largest regular season comeback win in team history, after trailing 24-0 at half-time.

New England's previous best comeback win was from a 23-0 deficit to win, 38-23, vs. Seattle (9/16/84). The Patriots also came back from 22 points down to win at the New York Giants, 23-22 (12/21/96). The Patriots have come from 21 points down to win four times, most recently vs. Buffalo (1/1/12).







ALL-TIME PLAYOFF RESULTS

The Patriots have compiled a 34-20 record in their 54 playoff games and their .630 playoff winning percentage is second-best in NFL history among teams that have played at least 15 playoff games.

PATRIOTS PLAYOFF RECORD BY ROUND

Round	Record
First Round*	0-1
Wild Card Round	4-3
Divisional Round	15-6
AFC Championship	10-4
AFL Championship	0-1
Super Bowl	5- <u>5</u>
Total	34-20

*1982 Strike Season

ALL-TIME BEST NFL PLAYOFF RECORDS (Minimum 15 Postseason Games)

[IVIIIIIIIIIII	ii i ji Pusiseasuii daillesj			
Team	Wins	Losses	Win Pct.	
Baltimore	15	8	652	
New England	34	20	630	
Green Bay	34	22	607	
San Francisco	30	20	600	
Pittsburgh	36	25	590	
OAK/L.A. Raiders	25	19	568	
Dallas	34	27		

MOST POSTSEASON WINS ALL-TIME

Team	Wins
Pittsburgh Steelers	36
New England Patriots	34
Dallas Cowboys	34
Green Bay Packers	34
San Francisco 49ers	30
Oakland Raiders	25

PATRIOTS IN THE PLAYOFFS

The Patriots have qualified for the playoffs 25 times in their 58-year history. Nineteen of those playoff berths have come in the 24 seasons since Robert Kraft purchased the team in 1994, a dramatic contrast to the six total playoff berths the team earned in its first 34 years of existence. The Patriots have won 20 division crowns, including 15 in the last 17 seasons and 17 of which have come since Robert Kraft's purchase in 1994.

PATRIOTS PLAYOFF SEASONS (25)

PATRIOTS PLAYOFF SEA	\SONS (25	5)
Year How Qualified Seed	Record	Result
2017Division Champions1.	2-1	. AFC Champions
2016Division Champions1.	3-0	.Super Bowl Champions
2015Division Champions2.	1-1	.AFC Championship Game
2014Division Champions1.	3-0	.Super Bowl Champions
2013Division Champions2.	1-1	. AFC Championship Game
2012Division Champions2.		
2011Division Champions1.	2-1	.AFC Champions
2010Division Champions1.		
2009Division Champions3.		
2007Division Champions1.		
2006Division Champions4.		
2005Division Champions4.		
2004Division Champions2.		
2003Division Champions1.		
2001Division Champions2.	3-0	.Super Bowl Champions
1998Wild Card6.	0-1	. Wild Card Round
1997Division Champions3.		
1996Division Champions2.		
1994 Wild Card		
*Kraft era begins		
1986 Division Champions3	0-1	AFC Divisional Round
1985 Wild Card 5	3-1	AFC Champions
1982* 16-Team Format 7	0-1	First Round
1978 Division Champions2	0-1	AFC Divisional Round
1976 Wild Card4	0-1	AFC Divisional Round
1963 Division Champions		
*-Strike Year	34-20 Reco	ord

PLAYOFF BERTHS UNDER KRAFT

New England has qualified for the playoffs 25 times in its 58-year history. The Patriots have earned 19 of those playoff berths in the 24 seasons since Robert Kraft purchased the team in 1994. New England has won 20 division crowns overall (19 AFC East crowns) and has qualified as a Wild Card team on four occasions (1998, 1994, 1985 and 1976). The Patriots also qualified for the playoffs in 1982 as part of a 16-team tournament following a players' strike.



ANNUAL ACHIEVEMENT

The Patriots won more than half of their games for the 17th straight year in 2017. They are the first team to win more than half of their games in 17 straight seasons since free agency began in 1993.

The Patriots are also the first team to win more than half of their games in 17 straight seasons since the 1970 AFL-NFL merger, moving past the 49ers [16 straight from 1983-98] and the Cowboys [16 straight from 1970-85].

The Patriots have now won nine or more games in 21 of the 24 seasons Robert Kraft has owned the team.

MOST CONSECUTIVE WINNING SEASONS (Since 1970 NFL Merger)

Team	Years	Winning	Seasons
New England	. 2001-17.		17
San Francisco			
Dallas	. 1970-85.		16
Oakland	. 1970-80.		11

MOST CONSECUTIVE WINNING SEASONS ALL-TIME

Team	Years	Winning Seasons
Dallas	.1966-85	20
New England	2001-17	17
San Francisco	.1983-98	16
Oakland	.1965-80	16
Chicago	.1930-44	15
Green Bay	.1934-47	14
Cleveland	.1957-69	13

CONTINUED ADVANCEMENT

TEAMS TO WIN AT LEAST ONE PLAYOFF GAME IN CONSECUTIVE SEASONS

Team	Years	Consec. Seasons	Wins
New England	.2011-17	7	13
Dallas	1991-96.		12
Seattle	2012-16.		8
New England	2003-07.		11
Baltimore	2008-12.		9
Philadelphia	2000-04.		7
Green Bay	1993-97.		9

2017 AFC EAST CHAMPIONS

The Patriots claimed the AFC East Division title for the ninth consecutive season and for the 17th time under Robert Kraft in 2017.

DIVISION CHAMPIONSHIPS SINCE 1994

<u>Team</u>	Div. Champions	<u>nips</u>
New England	i	.17
Pittsburgh		.13
Indianapolis .		.10

Bold indicates Kraft era





PLAYOFF TRENDS SINCE 1970

PATRIOTS PLAYOFF TRENDS (Since 1970 NFL Merger)

(Since 1370 NFL Merger)	
All-Time (33-19)	Record
vs. AFC	— —
vs. NFC	
Home	
Away	
Leading at Halftime	24-4
Trailing at Halftime	6-13
Tied at Halftime	3-2
Leading After 3 Quarters	24-4
Tied After 3 Quarters	3-0
Trailing After 3 Quarters	6-15
Decided by 7 Points or Fewer	14-9
Decided by 3 Points or Fewer	7-4
When Scoring First	
When Not Scoring First	
Positive Turnover Ratio	21-1
Even Turnover Ratio	5-5
Negative Turnover Ratio	7-13
Winning or Even Penalty Ratio	26-4
Losing Penalty Ratio	
With a 100-Yard Rusher	9-0
Without a 100-Yard Rusher	24-19
With a 100-Yard Receiver	17-8
Without a 100-Yard Receiver	16-11
When Allowing a 100-Yard Rusher	4-5
When Not Allowing a 100-Yard Rusher	29-14
When Allowing a 100-Yard Receiver	7-8
When Not Allowing a 100-Yard Receiver	26-11
With a 300-Yard Passer	10-4
Without a 300-Yard Passer	23-15
Allowing a 300-Yard Passer	7-3
Not Allowing a 300-Yard Passer	
3	

MOST PLAYOFF WINS IN A DECADE

The Patriots won 14 playoff games in the decade from 2000-09, tying the 1970s Pittsburgh Steelers and Dallas Cowboys for the most playoff victories by any NFL team in a decade.

MOST PLAYOFF VICTORIES IN A DECADE

Team	Decade	Playoff Wins	Championships
New England	. 2000s	14	2001, 2003, 2004
Dallas	.1970s		1971, 1977
Pittsburgh	.1970s	14 197	4, 1975, 1978, 1979
New England 20)10-preser	ıt13	2014, 2016
San Francisco	. 1980s	13198	1, 1984, 1988, 1989
Dallas	. 1990s		1992, 1993, 1995
Washington	. 1980s		1982, 1987
Buffalo	. 1990s	10	
Philadelphia	2000	10	
Pittsburgh	.2000s	10	2005, 2008

SUSTAINED PLAYOFF SUCCESS

The Patriots won 11 playoff games from 2003-07, tying the NFL's highest playoff victory total over a five-season span.

MOST PLAYOFF VICTORIES IN A FIVE-YEAR SPAN

Team	5-Year Span	Playoff Wins	SB Wins
New England.	2003-07	11	2
Dallas	1991-95		3
Dallas	1992-96		3
New England.	2013-17	10	2
New England.	2001-05	10	3
		10	
		10	
New England.	2012-16		2
Buffalo	1990-94		0
		9	
Baltimore	2008-12	9	1

PATS REACH 50 PLAYOFF GAMES

The Patriots are one of five NFL teams with 50 postseason games. Super Bowl LII was the Patriots 54th postseason game.

MOST POSTSEASON GAMES PLAYED

Team	Games Pla	yed
Dallas		.61
Pittsburgh		.61
New Engla	and	. 54
	isco	

PATRIOTS AT HOME IN THE PLAYOFFS

The Patriots are 22-4 (.846) at home in the playoffs in their history. Twenty-five of the franchise's 26 home playoff games have taken place since Robert Kraft purchased the team 24 years ago. After Kraft bought the team, the Patriots won 11 consecutive home playoff games before experiencing a home loss.

PATRIOTS AT HOME IN THE PLAYOFFS (22-4)

Date	Round	Opponent	W/L	Score
01/21/18.	AFC Championship			
01/13/18.	AFC Divisional	. Tennessee	W	. 35-14
01/22/17.	AFC Championship	. Pittsburgh	W	. 36-17
	AFC Divisional			
	AFC Divisional			
	AFC Championship			
	AFC Divisional			
	AFC Divisional			
	AFC Championship			
	AFC Divisional			
	AFC Championship			
	AFC Divisional			
	AFC Divisional			
	AFC Wild Card			
	AFC Championship			
	AFC Divisional			
	AFC Wild Card			
	AFC Wild Card			
	AFC Divisional			
	AFC Championship			
	AFC Divisional			
	AFC Divisional			
	AFC Wild Card			
	AFC Championship			
	AFC Divisional			
12/31/78.	AFC Divisional	. Houston	L	. 14-31

HUME DUMINANCE

The Patriots have a 22-4 (.846) all-time record in home playoff games. The Patriots' .846 winning percentage at home in the postseason is first among teams with at least 15 home playoff games and their 22 wins are the most. The Patriots are one of four teams with at least 20 wins at home. Pittsburgh has 21 home wins in the postseason, followed by Dallas (20) and San Francisco (20).

BEST HOME PLAYOFF RECORDS

Team	Record	Win Pct.
New England.	22-4 .	846
Oakland	19-5 .	
Green Bay	18-5	783
Denver	17-5	773
Washington	13-5	722
Dallas	20-9	690
San Francisco	2N-9	690





The Patriots Football Network (PFN) is the full portfolio of media offerings from the five-time Super Bowl Champion New England Patriots. PFN provides Patriots content produced both in-house and with media partners spanning print, television, radio and the Internet.

PATRIOTS ALL ACCESS

The Emmy Award-winning "Patriots All-Access" airs weekly throughout the season on WBZ-TV Channel 4 in Boston and regional affiliates in Hartford, Providence, Springfield, Burlington, Portland and Bangor. "Patriots All-Access" features exclusive behind-the-scenes access and in-depth weekly features on Patriots players and personnel. Hosted by WBZ's Steve Burton, the show features weekly sit-downs with Bill Belichick including the popular "Belestrator" segment where the coach breaks down upcoming opponents with Scott Zolak.

"Patriots All-Access" airs Fridays from 7-8 p.m. on WBZ-TV and Sunday from 9-10 a.m. on myTV38 in Boston. Check local listings for airtime.



PATRIOTS THIS WEEK

PATRIOTS THIS WEEK: Insider information. Passionate debate. Timely analysis. That's what "Patriots This Week" delivers. The show, hosted by Bob Socci with former Patriots Scott Zolak and Matt Chatham, is a fast-paced, half-hour of football talk. From breaking down the previous contest to game planning the next opponent, there's no better way to get ready for football than "Patriots This Week" - every Saturday night at 10:30 p.m. on NBC Sports Boston.



PATRIOTS.COM



Patriots.com features daily updates and exclusive content from the writers of *Patriots Football Weekly*, offering everything from breaking news to player features and the popular "Ask PFW" postings. VIDEO

The Patriots offer video ready for any device with a screen. Live video includes every Coach Belichick and Tom Brady press conferences, the Dunkin Donuts pregame and Xbox One postgame shows and other events such as special episodes of Patriots All Access and the Patriots Hall of Fame induction ceremony. On demand video ranges from daily news updates, special features, player interviews, game highlights and Patriots Cheerleaders. Video offerings also include exclusive content such as postgame locker room celebrations and "Belichick Breakdowns" where coach gives his unique insight into opponents and plays.

AUDIO Live, original radio shows and on demand podcasts produced from the studios at Gillette Stadium are available on Patriots.com, the Patriots app, Tuneln Radio, iTunes and other podcast platforms. The line-up includes "PFW in Progress," the team's flagship show featuring the writers from Patriots Football Weekly, "Patriots Playbook" with John Rooke, The Bob Socci Show, Fantasy Football Champs and the Cover 2 Podcast with Don Banks and Nick Stevens.

Additional audio content includes, every press conference and conference call, player interviews, Training Camp-cast, Patriots Roster Report, Patriots Prospect Reports and special live NFL Draft shows. Wherever there's a speaker, there's Patriots audio, anytime, anywhere. Check Patriots.com for in-season and out-of-season schedules.

PHOTOS

The Patriots in-house photographers produce the largest selection of Patriots game action and behind-the-scenes photos in the world. Hundreds of player and cheerleader galleries will keep you clicking!

LIFESTYLE

The action doesn't stop with the final whistle. That's why the Patriots started its Lifestyle section a few years ago. Find out what the players are doing off the field plus features on fans, fashion, food and fun!

PATRIOTS MONDAY ON WEEI

WEEl Sports Radio broadcasts Patriots Monday each week, offering fans unique insight and analysis from Coach Belichick and Tom Brady in addition to other Patriots players. WEEI will broadcast Patriots Monday live from Gillette Stadium each Monday, kicking off with Kirk & Callahan at 6 a.m.

PATRIOTS FRIDAY ON WAAF

WAAF broadcasts Patriots Friday each week, offering fans a look ahead at the weekend's game, match ups and rivalries. Various Patriots players will be featured on air. WAAF will broadcast Patriots Fridays each week throughout the season with Greg Hill from the Hill-Man Morning Radio Show.

98.5 THE SPORTS HUB PATRIOTS RADIO NETWORK

98.5 The Sports Hub is the Patriots' flagship station, broadcasting every Patriots BOSTON'S HOME FOR SPORTS game across its radio network and featuring broadcasting duo Bob Socci and Scott Zolak. Three hours prior to kickoff, during halftime and after the game, Marc Bertrand and Chris Gasper will be serving up all the pregame news and notes, while Jim Murray will join Bertrand for the post game news, including live sound from the postgame press conferences.



FLAGSHIP STATION

WBZ-FMBoston 98.5 FM
Massachusetts
WBZ-FMBoston 98.5 FM
WAQYSpringfield102.1 FM
WBEC Pittsfield 1420 AM
WPKZFitchburg1280 AM
WNAWNorth Adams 1230 AM
WBSM New Bedford 1420 AM
WPVQGreenfield95.3 FM
WSARFall River1480 AM
WWFX Worcester 100.1 FM
WXTK Hyannis 95.1 FM
WMRC Milford 1490 AM
WBOQGloucester104.9 FM

Maine

WBLM	.Portland	. 102.9 FM
WEBB	.Augusta	98.5 FM
WEZQ	.Bangor	92.9 FM
WOZI	.Presque Isle.	. 1390 AM

Connecticut

WTIC	.Hartford	1080 AM
WINY	.Putnam	1350 AM
WMOS	.New London .	102.3 FM
WGCH	.Greenwich	1490 AM
WINE	.Brookfield	. 940 AM

New Hampshire

Vermont

WCPVBurlington101.3 F	-IVI
WDVTRutland 94.5 F	M
WIKE1490 A	M
WKVTBrattleboro92.7 F	M
WRFK Barre/Montpelier. 107.1 F	
WSTJSt. Johnsbury 1340 A	MA

Dhade Island

	i iii oao i	olaria
WPRO	Providen	ce 630 AM
WEAN	Providen	ce 99.7 FM
	New \	ork/
\ A (IB II I	Albany	104 0 EM

,	
WHTKRochester	1280 AM

Florida

WMEN ... W. Palm Beach. 640 AM



WINNINGEST PRO SPORTS TEAMS SINCE 1994

PATRIOTS ARE WINNINGEST PRO SPORTS FRANCHISE SINCE 1994

Since the 1994 season, the Patriots have won 69.9 percent of their regular season games (269-116), which is the highest winning percentage in major American professional sports over that period. Since 1994, there have been 145 franchises that have fielded teams in the five major American sports leagues (NFL, MLB, NBA, NHL and MLS) and completed more than two full seasons of competition.

HIGHEST WINNING PERCENTAGE IN MAJOR AMERICAN PROFESSIONAL SPORTS, 1994-PRESENT

(Regular Season - Includes National Football League, Major League Baseball, National Basketball Association, National Hockey League and Major League Soccer)

Records updated through games of September 10, 2018

Rk.	Records since 1994	Lg.	w	L	T/OTL	PCT.
1	New England Patriots	NFL	269	116	0	0.699
2	San Antonio Spurs	NBA	1322	599	0	0.688
3	Pittsburgh Steelers	NFL	245	138	2	0.639
4	Detroit Red Wings	NHL	1026	533	259	0.636
5	Green Bay Packers	NFL	244	140	1	0.635
6	Denver Broncos	NFL	230	155	0	0.597
7	New Jersey Devils	NHL	944	627	247	0.587
8	New York Yankees	MLB	2322	1639	0	0.586
9	Indianapolis Colts	NFL	225	160	0	0.584
10	Dallas Stars	NHL	939	634	245	0.584
11	Philadelphia Flyers	NHL	909	617	279	0.581
12	Utah Jazz	NBA	1112	808	0	0.579
13	Seattle Sounders FC	MLS	149	99	76	0.577
14	Los Angeles Lakers	NBA	1105	815	0	0.576
15	St. Louis Blues	NHL	922	650	247	0.575
16	Oklahoma City/Seattle Thunder	NBA	1102	818	0	0.574
17	Pittsburgh Penguins	NHL	933	668	216	0.573
18	Houston Rockets	NBA	1099	821	0	0.572
19	Boston Bruins	NHL	902	645	271	0.571
20	San Jose Sharks	NHL	913	665	240	0.568
21	Washington Capitals	NHL	912	666	239	0.568
22	Miami Heat	NBA	1082	828	0	0.566
23	Colorado Avalanche/Quebec Nordiques	NHL	918	678	222	0.566
24	Philadelphia Eagles	NFL	214	169	1	0.559
25	Nashville Predators	NHL	739	568	207	0.556
26	Los Angeles Galaxy	MLS	325	244	155	0.556
27	Indiana Pacers	NBA	1063	856	0	0.554
28	Dallas Mavericks	NBA	1062	858	0	0.553
29	Atlanta Braves	MLB	2192	1771	0	0.553
30	Anaheim Ducks	NHL	876	688	254	0.552
31	Boston Red Sox	MLB	2187	1779	0	0.551
32	Minnesota Wild	NHL	652	520	188	0.549
33	Ottawa Senators	NHL	870	700	248	0.547
34	Minnesota Vikings	NFL	209	175	1	0.544
35	Chicago Blackhawks	NHL	854	697	258	0.543
36	Vancouver Canucks	NHL	860	704	254	0.543
37	Baltimore Ravens	NFL	191	161	1	0.542
38	New York City FC	MLS	55	44	32	0.542
39	St. Louis Cardinals	MLB	2147	1816	0	0.542
40	Portland Trail Blazers	NBA	1040	880	0	0.542
41	New York Rangers	NHL	872	724	222	0.541
42	Dallas Cowboys	NFL	208	177	0	0.540
43	Seattle Seahawks	NFL	207	177	1	0.539
44	Los Angeles Dodgers	MLB	2135	1830	0	0.538
45	Montreal Canadiens	NHL	853	718	247	0.537
46	Phoenix Suns	NBA	1021	899	0	0.532
40 47	Cleveland Indians	MLB	2105	1856	0	0.532
47 48	Kansas City Chiefs	NFL	2105	182	0	0.531
49	Toronto Maple Leafs	NHL	839	740	239	0.527
49 50	Los Angeles Kings	NHL	828	740	259 255	0.527
30	LOS ANGCIES KINGS	INITL	020	/33	233	0.520

NOTES: This analysis uses NFL rules when calculating winning percentage, counting ties as a half-win and a half-loss. For NHL teams, overtime losses (OTL) and ties from 2001-2004 (the NHL abolished ties in 2005-2006 and instituted a shootout system) are counted as ties when calculating winning percentage. *The Miami Fusion were contracted following the 2001 MLS season.

HIGHEST WINNING PERCENTAGE AMONG BOSTON-AREA MAJOR PROFESSIONAL SPORTS TEAMS, 1994-PRESENT

(Rankings listed below are each team's overall ranking among the 145 major American pro sports teams)

Records updated through games of September 10, 2018

Rank	Team	Lg.	W	L	T/OTL	Pct.
1	New England Patriots	NFL	269	116	0	0.699
19	Boston Bruins	NHL	902	645	271	0.571
31	Boston Red Sox	MLB	2187	1779	0	0.551
67	Boston Celtics	NBA	975	944	0	0.508
103	New England Revolution	MLS	271	306	147	0.476