



NEW ENGLAND PATRIOTS GAME RELEASE





NEW ENGLAND PATRIOTS AT NEW YORK JETS
REGULAR SEASON WEEK 2



GAMERAELEASE



NEW ENGLAND PATRIOTS AT NEW YORK JETS

TABLE OF CONTENTS

TEAM	INFOR	MAT	ON
IEHIVI	INCURI	VIAII	

	Game Summary	3
	Broadcast Information	3
	Media Schedule	3
	2021 Patriots Schedule	3
	2021 AFC East Standings	3
	2021 Regular Season Statistics	4
	2021 Player Participation	6
	2021 Game-By-Game Starters & Inactives	7
	Rosters & Depth Chart	8
	Matchup Notes	14
	What to Look for This Week	. 18
	Week 1 Recap	. 21
INI	DIVIDUAL AND TEAM NOTES	
	Robert Kraft	26
	2020 Team & Individual Rankings	30
	Patriots Pro Bowl Selections	31
	Patriots Team Notes	.32
	Home Dominance	.38
	Inside the Numbers	39
	Bill Belichick	40
	Patriots Offensive Notes	.44
	Patriots Offensive NotesPatriots Defensive Notes	
		.48
	Patriots Defensive Notes	.48 52
	Patriots Defensive Notes	.48 52 54



NEW ENGLAND PATRIOTS

GAMERELEASE

REGULAR SEASON WEEK 2





MEDIA SCHEDULE

ALL TIMES ARE APPROXIMATE

WEDNESDAY, SEPTEMBER 15

TBD Bill Belichick in-person interview
11:00-11:45 2-3 Patriots Player Interviews
TBD Media access at practice
4:30 Mac Jones plus 1 or 2 players

THURSDAY, SEPTEMBER 16

11:00-11:45
TBD Media access at practice
4:30 Patriots Player Interviews
Media access at practice
Patriots player availability

FRIDAY, SEPTEMBER 17

TBD Bill Belichick video conference
TBD Media access at practice
TBD Patriots player availability

SATURDAY, SEPTEMBER 18

No Scheduled Media Availability

SUNDAY, SEPTEMBER 19

Patriots at Jets - 1:00 p.m.

2021 PATRIOTS SCHEDULE

REGULAR SEASON (0-1)

Sun., Sept. 12	•	Miami	16-17	L
Sun, Sept. 19	at	New York Jets	1:00 p.m.	CBS
Sun., Sept. 26		New Orleans	1:00 p.m.	FOX
Sun., Oct. 3		Tampa Bay	8:20 p.m.	NBC
Sun., Oct. 10	at	Houston	1:00 p.m.	CBS*
Sun., Oct. 17		Dallas	4:25 p.m.	CBS*
Sun., Oct. 24		New York Jets	1:00 p.m.	CBS*
Sun., Oct. 31	at	L.A. Chargers	4:05 p.m.	CBS*
Sun., Nov. 7	at	Carolina	1:00 p.m.	CBS*
Sun., Nov. 14		Cleveland	1:00 p.m.	CBS*
Thurs., Nov. 18	at	Atlanta	8:20 p.m.	FOX#
Sun., Nov. 28		Tennessee	1:00 p.m.	CBS*
Mon., Dec. 6	at	Buffalo	8:15 p.m.	ESPN
Sun., Dec. 12		BYE WEEK		
Sat./Sun., Dec. 18/1	9at	Indianapolis	TBD	TBD
Sun., Dec. 26		Buffalo	1:00 p.m.	CBS*
Sun., Jan. 2		Jacksonville	1:00 p.m.	CBS*
Sun., Jan. 9	at	Miami	1:00 p.m.	CBS*
*Game time and n	etwo	rk subject to cha	nnae	

*Game time and network subject to change #NFLN/Amazon

2021 AFC EAST FINAL STANDINGS

TEAM	W	L	T	PCT.	PF	PA
Miami Dolphins	1	0	0	1.000	17	16
NEW ENGLAND	0	1	0	.000	16	17
Buffalo Bills	0	1	0	.000	16	23
New York lets	0	1	Λ	000	14	19

GAME SUMMARY

NEW ENGLAND PATRIOTS (0-1) AT NEW YORK JETS (0-1)

Sunday, September 19, 2021 • MetLife Stadium (82,500) • 1:00 p.m. ET

The New England Patriots will continue with a two-game AFC East divisional opponent set this week when they travel to MetLife stadium to face the New York Jets. Last week, the Patriots opened the year with a 17-16 loss against the Miami Dolphins.

Last season, the Patriots extended their winning streak to 10 straight victories over the Jets after earning their 21st series sweep and their fifth straight. The Patriots overcame a 27-17 deficit to win 30-27 at the Jets on Nov. 9, then closed out the year with a 28-14 win at Gillette Stadium on Jan. 3.

BROADCAST INFORMATION

TELEVISION: This week's game will be broadcast by **CBS** and can be seen locally on **WBZ-TV** Channel 4. **Kevin Harlan** will handle play-by-play duties with **Trent Green** as the color analyst. **Melanie Collins** will report from the sidelines. The game will be produced by **Ken Mack** and directed by **Suzanne Smith**.

LOCAL RADIO: 98.5 The Sports Hub is the flagship station for the Patriots Radio Network. A complete listing of the network's 35 stations can be found in this press release. Play-by-play broadcaster **Bob Socci** will call the action along with former Patriots quarterback **Scott Zolak,** who will provide color analysis. The games are produced by **Marc Cappello.**

STREAKING

New England has won 10 straight games against the New York Jets, the third-longest winning streak against an opponent in Patriots history.

PATRIOTS LONGEST SERIES WINNING STREAKS

Win Streak	Opponent	Date Begun	Date Ended
15	Buffalo Bills	12/27/03	12/26/10
11	Buffalo Bills	01/02/83	12/20/87
10	New York Jets	11/27/16	current
10	San Diego Chargers	12/02/73	10/14/01

LONGEST CURRENT NFL SERIES WINNING STREAKS

Team	Opponent	Win Streak
Philadelphia Eagles	New York Jets	11
Kansas City Chiefs	Denver Broncos	11
New England Patriots	New York lets	10

LONGEST NFL SERIES WINNING STREAKS

Team .	Opponent	Win Streak (Dates)
Miami Dolphins		20 (1970-79)
San Francisco 49ers	St. Louis Rams	17 (1990-98)
Washington Redskins	Detroit Lions	16 (1968-97)
New England Patriots	Buffalo Bills	15 (2003-10)
San Francisco 49ers	Arizona Cardinals	15 (1990-98)

MEDIA CONTACTS

Stacey James, Vice President of Communications, staceyj@patriots.com, 508-326-6868

Aaron Salkin, Director of Communications, aarons@patriots.com, 508-326-6870

Stephanie Burnham, Communications Coordinator, stephanieb@patriots.com, 508-431-7773

Michael Jurovaty, Corporate Communications Director, mjurovaty@patriots.com, 508-326-6187



2021 REGULAR SEASON OFFENSIVE STATISTICS

WON 0, LOST 1			* RUSHING	No	Yds	Avg	Long	TD
	Miami	65 070						0
09/12 L 16-17	Miami	00,8/8	Harris	23	100	4.3	35	
09/19	at N.Y. Jets		White	4	12	3.0	10	0
09/26	New Orleans		J. Smith	1	6	6.0	6	0
10/03	Tampa Bay		Bolden	1	5	5.0	5	0
10/10	at Houston		Stevenson	1	2	2.0	2	0
10/17	Dallas		TEAM	30	125	4.2	35	0
10/24	N.Y. Jets		OPPONENTS	23	74	3.2	15	1
10/31	at L.A. Chargers	3	* RECEIVING	No.	Yds		Long	TD
11/07	at Carolina		White	6	49	8.2	26	0
11/14	Cleveland		Meyers	6	44	7.3	22	0
11/18	at Atlanta		Agholor	5	72	14.4	25	1
11/28	Tennessee		J. Smith	5	42	8.4	11	0
12/06	at Buffalo		Henry	3	31	10.3	16	0
12/19	at Indianapolis		Harris	2	17	8.5	9	0
12/26	Buffalo		Bourne	1	17	17.0	17	0
01/02	Jacksonville		Stevenson	1	9	9.0	9	0
01/09	at Miami		TEAM	29	281	9.7	26	1
01/03	N.E.	Opp.	OPPONENTS	16	202	12.6	36	1
TOTAL FIRST DOWN		16	* INTERCEPTIONS	No.	Yds		Long	TD
	8	7						
Rushing			J. Jones	1	0	0.0	0	0
Passing	14	9	TEAM	1	0	0.0	0	0
Penalty	2	0	OPPONENTS	0	0			0
3rd Down: Made		4/11					In Lo	
3rd Down Pct.	68.8	36.4	Bailey	2 99 49			0 62	
4th Down: Made	/Att 0/0	0/0	TEAM		.5 30		0 62	
4th Down Pct.	0.0	0.0	OPPONENTS	4 180 45	.0 35	.0 1	0 52	0
POSSESSION AVG.	36:43	23:17	* PUNT RETURNS	Ret FO	Yds	Avg	Long	TD
TOTAL NET YARDS	393	259	Olszewski	3 0	20	6.7	14	0
Avg. Per Game	393.0	259.0	TEAM	3 0	20	6.7	14	0
Total Plays	70	52	OPPONENTS	1 0				0
Avg. Per Play	5.6	5.0	* KICKOFF RETURNS		Yds	Avg I		TD
NET YARDS RUSHIN		74	Bolden	1		23.0	23	0
Avg. Per Game	125.0	74.0	Olszewski	1		17.0	17	0
Total Rushes	30	23	TEAM	2		20.0	23	0
								_
NET YARDS PASSIN		185		1-19 20-29				
Avg. Per Game	268.0	185.0		0/0 1/1		1 1/		0
Sacked/Yards L		2/17		0/0 1/1			- ,	0
Gross Yards	281	202		0/0 0/0	0/	0 1/	1 0/	0
Att./Completio		27/16	Folk: (27G, 42G, 33G)					
Completion Pct		59.3	OPP: (48G)					
Had Intercepte		1						
PUNTS/AVERAGE	2/49.5	4/45.0						
NET PUNTING AVG.	2/30.5	4/35.0						
PENALTIES/YARDS	8/84	5/28						
FUMBLES/BALL LOS	T 4/2	0/0						
TOUCHDOWNS	1	2						
Rushing	0	1						
Passing	1	1						
Returns	0	0						
* SCORE BY PERIO	DS Q1 Q2 Q3	Q4 OT PTS						
TEAM	0 10 3	3 0 16						
OPPONENTS								
		0 0 17						
	7 3 7	0 0 17						
	7 3 7 D-Ru-Pa-Rt K-PAT	FG S PTS						
Folk	7 3 7 D-Ru-Pa-Rt K-PAT 0 0 0 0 1/1	FG S PTS 3/ 3 0 10						
Folk Agholor	7 3 7 D-Ru-Pa-Rt K-PAT 0 0 0 0 0 1/1 1 0 1 0	FG S PTS 3/ 3 0 10 0 6						
Folk Agholor TEAM	7 3 7 D-Ru-Pa-Rt K-PAT 0 0 0 0 0 1/ 1 1 0 1 0 1 0 1 / 1	FG S PTS 3/ 3 0 10 0 6 3/ 3 0 16						
Folk Agholor TEAM OPPONENTS	7 3 7 D-Ru-Pa-Rt K-PAT 0 0 0 0 0 1/ 1 1 0 1 0 1 0 1 0 1/ 1 2 1 1 0 2/ 2	FG S PTS 3/ 3 0 10 0 6						
Folk Agholor TEAM OPPONENTS 2-Pt Conv: TM 0-	7 3 7 D-Ru-Pa-Rt K-PAT 0 0 0 0 1/1 1 0 1 0 1 0 1 0 1/1 2 1 1 0 2/2 0, OPP 0-0	FG S PTS 3/ 3 0 10						
Folk Agholor TEAM OPPONENTS 2-Pt Conv: TM 0- SACKS: Uche 1, V	7 3 7 D-Ru-Pa-Rt K-PAT 0 0 0 0 1/1 1 0 1 0 1 0 1 0 1/1 2 1 1 0 2/2 0, OPP 0-0 an Noy 1, TM 2, 0	FG S PTS 3/3 0 10 0 6 3/3 0 16 1/1 0 17						
Folk Agholor TEAM OPPONENTS 2-Pt Conv: TM 0- SACKS: Uche 1, V FUM/LOST: Harris	7 3 7 D-Ru-Pa-Rt K-PAT 0 0 0 0 1/1 1 0 1 0 1 0 1 0 1/1 2 1 1 0 2/2 0, OPP 0-0 an Noy 1, TM 2, (1/1, M. Jones 1/2	FG S PTS 3/3 0 10 0 6 3/3 0 16 1/1 0 17						
Folk Agholor TEAM OPPONENTS 2-Pt Conv: TM 0- SACKS: Uche 1, V	7 3 7 D-Ru-Pa-Rt K-PAT 0 0 0 0 1/1 1 0 1 0 1 0 1 0 1/1 2 1 1 0 2/2 0, OPP 0-0 an Noy 1, TM 2, (1/1, M. Jones 1/2	FG S PTS 3/3 0 10 0 6 3/3 0 16 1/1 0 17						

* PASSING	Att (Cmp	Yds	Cmp% Y	ds/Att	TD	TD%	Int	Int%	Long	Sack	[/] Lost	Rating
M. Jones	39	29	281	74.4	7.21	1	2.6	0	0.0	26	1/	13	102.6
TEAM	39	29	281	74.4	7.21	1	2.6	0	0.0	26	1/	13	102.6
ODDONENTS	27	16	202	50 3	7 /8	1	3 7	1	3 7	36	2/	17	79 6



2021 REGULAR SEASON DEFENSIVE STATISTICS

PLAYER	T	ACKLE	S		SACKS		IN	TERCE	PTIO	NS		FUM	BLES			SP	. TEA	MS	
Name	TT	UT	Α	S	Yds	QH	Int	Yds	TD	PD	FF	FR	Yds	TD	П	UT	A	FF	FR
Devin McCourty	7	4	3	0.0	0.0	0	0	0	0	0	0	0	0	0	0	0	0	0	0
Kyle Dugger	6	5	1	0.0	0.0	0	0	0	0	0	0	0	0	0	1	1	0	0	0
JaWhaun Bentley	4	4	0	0.0	0.0	0	0	0	0	0	0	0	0	0	0	0	0	0	0
Matt Judon	4	3	1	0.0	0.0	1	0	0	0	0	0	0	0	0	0	0	0	0	0
Dont'a Hightower	4	3	1	0.0	0.0	0	0	0	0	0	0	0	0	0	0	0	0	0	0
Lawrence Guy	4	2	2	0.0	0.0	1	0	0	0	0	0	0	0	0	0	0	0	0	0
J.C. Jackson	3	3	0	0.0	0.0	0	0	0	0	1	0	0	0	0	0	0	0	0	0
Kyle Van Noy	3	2	1	1.0	10.0	1	0	0	0	1	0	0	0	0	0	0	0	0	0
Davon Godchaux	3	2	1	0.0	0.0	0	0	0	0	0	0	0	0	0	0	0	0	0	0
Adrian Phillips	3	2	1	0.0	0.0	0	0	0	0	0	0	0	0	0	0	0	0	0	0
Jalen Mills	2	2	0	0.0	0.0	0	0	0	0	1	0	0	0	0	0	0	0	0	0
Josh Uche	1	1	0	1.0	7.0	1	0	0	0	0	0	0	0	0	0	0	0	0	0
Joejuan Williams	1	1	0	0.0	0.0	0	0	0	0	0	0	0	0	0	0	0	0	0	0
Chase Winovich	1	1	0	0.0	0.0	0	0	0	0	0	0	0	0	0	0	0	0	0	0
Carl Davis	1	1	0	0.0	0.0	0	0	0	0	0	0	0	0	0	0	0	0	0	0
Christian Barmore	1	0	1	0.0	0.0	0	0	0	0	0	0	0	0	0	0	0	0	0	0
Jonathan Jones	0	0	0	0.0	0.0	0	1	0	0	1	0	0	0	0	0	0	0	0	0
	48	36	12	2.0	17.0	4	1	0	0	4	0	0	0	0	1	1	0	0	0

FUMBLES	- LOS	Г (4-2)		
			Own	
	No.	Lost	Rec	O.B.
Jonnu Smith	1	0	1	0
Damien Harris	1	1	0	0
Mac Jones	1	0	0	0
Rhomandre Stevenson	1	1	0	0
David Andrews	0	0	1	0
	4	2	2	0

	KEY
TT-Total Tackles	Int/Yds-Interceptions/Yards Returned
UT-Unassisted Tackles	PD-Passes Defensed
A-Assisted Tackles	FF-Forced Fumbles

	BLOCKE	D KICK	S	
		XP	FG	P
Totals				

THE WAY

NEW ENGLAND PATRIOTS 2021 STATS PACK PATRIOTS PARTICIPATION

1	_				, '	ΆΙΙ	KIO	15	PAR	IIC	IPA	IIIC	N								
9	Re	gulaı		son				1	1								1				
Player	GP	gs	DNP	INA	MIA	at NYJ	9	된	at HOU	DAL	CYN	at LAC	at CAR	CE	at ATL	TEN	at BUF	at IND	BUF	JAX	at MIA
Agholor, Nelson	1	1	0	0																	
Anderson, Henry	1	0	0	0																	
Andrews, David	1	1	0	0																	
Asiasi, Devin	0	0	0	1																	
Bailey, Jake	1	0	0	0																	
Barmore, Christian	1	0	0	0																	
Bentley, Ja'Whaun	1	1	0	0																	
Bethel, Justin	1	0	0	0																	
Bolden, Brandon	1	0	0	0																	
Bourne, Kendrick	1	0	0	0																	
Brown, Trent	1	1	0	0																	
Cajuste, Yodny	0	0	0	1																	
Cardona, Joe	1	0	0	0																	
Davis, Carl	1	0	0	0																	
Davis, Cody	1	0	0	0		 															
Dugger, Kyle	1	1	0	0	-	†															
Durant, Yasir	1	0	0	0																	
Folk, Nick	1	0	0	0																	
Godchaux, Davon	1	1	0	0																	
	1	1	0	0																	
Guy, Lawrence	1	1	0	0																	<u> </u>
Harris, Damien	1	1	0	0	-																
Henry, Hunter	1	0	0	0																	
Herron, Justin	1	1	0	0																	—
Hightower, Dont'a	0	0	1	0																	—
Hoyer, Brian	1	1	0	0																	—
Jackson, J.C.	1	0	0	0		1															
Johnson, Jakob	1	0	0	0		-															
Jones, Jonathan	1	1	0	0		ļ															-
Jones, Mac	1	1	0	0																	<u> </u>
Judon, Matt	1	0	0	0		-															_
Karras, Ted		0	0	0																	<u> </u>
King, Brandon	1	0	0	0		-															—
Langi, Harvey																					—
Mason, Shaq	1	1	0	0																	<u> </u>
McCourty, Devin	1	1	0	0																	_
Meyers, Jakobi	1	1	0	0																	_
Mills, Jalen	1	1	0	0																	-
Nordin, Quinn	0	0	0	1																	-
Olszewski, Gunner	1	0	0	0																	—
Onwenu, Mike	1	1	0	0																	
Perkins, Ronnie	0	0	0	1																	
Phillips, Adrian	1	1	0	0																	-
Slater, Matthew	1	0	0	0	-	<u> </u>	-	<u> </u>	-	-	<u> </u>				<u> </u>		<u> </u>				
Smith, Jonnu	1	1	0	0																	
Stevenson, Rhamondre	1	0	0	0																	
Taylor, J.J.	0	0	0	1	<u> </u>	<u> </u>	<u> </u>														
Uche, Josh	1	0	0	0	<u> </u>	<u> </u>	<u> </u>	<u> </u>													
Van Noy, Kyle	1	0	0	0	<u> </u>	<u> </u>	<u> </u>	<u> </u>	<u> </u>		_				_		<u> </u>				
Wade, Shaun	0	0	0	1		1															
White, James	1	0	0	0																	
Williams, Joejuan	1	0	0	0																	
Winovich, Chase	1	0	0	0			<u> </u>														
Wise Jr., Deatrich	1	1	0	0		<u> </u>	<u> </u>	<u> </u>	<u> </u>								<u> </u>				
Wynn, Isaiah	1	1	0	0																	
Totals	47	22	1	6																	

Totals 47 22 1 6 X - inactive / CAPS - starters / sub - played / dnp - did not play / PS - Practice Squad

KEY:

Not on active roster



NEW ENGLAND PATRIOTS 2021 STATS PACK GAME-BY-GAME STARTERS

Date	Onnonont						STARTERS BY G					
09/12	Opponent Miami	WR	LT Wynn	LG Onwenu	C	RG	RT	TE	WR	QB	RB	TE
09/12	at N.Y. Jets	Agholor	vvynn	Onwenu	Andrews	Mason	Brown	Henry	Meyers	Jones	Harris	Smith
09/19	New Orleans											
10/03	Tampa Bay											
10/10	at Houston											
10/17	Dallas											
10/17	N.Y. Jets											
10/31	at L.A. Chargers											
11/07	at Carolina											
11/14	Cleveland											
11/18	at Atlanta											
11/18	Tennessee											
12/06	at Buffalo											
12/18 19	at Indianapolis											
12/26	Buffalo											
01/02	Jacksonville											
01/02	at Miami											
01/03	dt Fildilli				20	21 DEFENSIVE	STARTERS BY G	AME				
Date	Opponent	DL	DL	DL	LB	LB	LB	DB	LCB	RCB	S	S
09/12	Miami	Wise	Godchaux	Guy	Judon	Bentley	Hightower	Dugger	Jackson	Mills	Phillips	McCourty
09/19	at N.Y. Jets						- J	33				·
09/26	New Orleans											
10/03	Tampa Bay											
10/10	at Houston											
10/17	Dallas											
10/24	N.Y. Jets											
10/31	at L.A. Chargers											
11/07	at Carolina											
11/14	Cleveland											
11/18	at Atlanta											
11/28	Tennessee											
12/06	at Buffalo											
12/18 19	at Indianapolis											
12/26	Buffalo											
01/02	Jacksonville											
01/09	at Miami											
				2021 GAME-BY-	GAME INACTVES	5						
Date	Opponent											
09/12	Miami	Asiasi	Cajuste	Nordin	Perkins	Taylor	Wade					
09/19	at N.Y. Jets											
09/26	New Orleans											
10/03	Tampa Bay											
10/10	at Houston											
10/17	Dallas											
10/24	N.Y. Jets											
10/31	at L.A. Chargers											
11/07	at Carolina											
11/14	Cleveland											
11/18	at Atlanta											
11/28	Tennessee											
12/06	at Buffalo											
12/18 19	at Indianapolis											
12/26	Buffalo											
01/02	Jacksonville											
01/09	at Miami											



2021 NEW ENGLAND PATRIOTS ROSTER AS OF SEPTEMBER 14, 2021

	ALPHABETICAL ROSTER NUMERICAL ROSTER												
#	NAME	POS	HT	WT	BORN	YR	COLLEGE	H.S. HOMETOWN	#	NAME	POS		
15	Agholor, Nelson	WR	6-0	198	5/24/1993	7	Southern California	Tampa, Fla.	2	Jalen Mills	DB		
94	Anderson, Henry	DL	6-6	301	8/3/1991	7	Stanford	Atlanta, Ga.	3	Quinn Nordin	K		
60	Andrews, David	С	6-3	300	7/10/1992	7	Georgia	Johns Creek, Ga.	7	Jake Bailey	Р		
86	Asiasi, Devin	TE	6-3	257	8/14/1997	2	UCLA	Shoreview, Calif.	8	Ja'Whaun Bentley	LB		
7	Bailey, Jake	Р	6-2	205	6/18/1997	3	Stanford	Solana Beach, Calif.	9	Matt Judon	LB		
90	Barmore, Christian	DL	6-5	310	7/28/1999	R	Alabama	Philadelphia, Pa.	10	Mac Jones	QB		
8	Bentley, Ja'Whaun	LB	6-2	255	8/24/1996	4	Purdue	Glenarden, Md.	15	Nelson Agholor	WR		
29	Bethel, Justin	DB	6-0	200	6/17/1990	10	Presbyterian	Blythewood, S.C.	16	Jakobi Meyers	WR		
25	Bolden, Brandon	RB	5-11	220	1/26/1990	9	Mississippi	Baton Rouge, La.	18	Matthew Slater	WR		
84	Bourne, Kendrick	WR	6-1	190	8/4/1995	5	Eastern Washington	Portland, Ore.	21	Adrian Phillips	DB		
77	Brown, Trent	OL	6-8	380	4/13/1993	7	Florida	Albany, Ga.	22	Cody Davis	DB		
72	Cajuste, Yodny	OL	6-5	310	2/21/1996	3	West Virginia	Miami, Fla.	23	Kyle Dugger	DB		
49	Cardona, Joe	LS	6-3	245	4/16/1992	7	Navy	El Cajon, Calif.	25	Brandon Bolden	RB		
98	Davis, Carl	DL	6-5	320	3/2/1992	7	lowa	Detroit, Mich.	26	Shaun Wade	СВ		
22	Davis, Cody	DB	6-2	203	6/6/1989	9	Texas Tech	Stephenville, Texas	27	J.C. Jackson	DB		
23	Dugger, Kyle	DB	6-2	220	3/22/1996	2	Lenoir-Rhyne	Decatur, Ga.	28	James White	RB		
70	Durant, Yasir	OL	6-7	330	5/21/1998	2	Missouri	Philadelphia, Pa.	29	Justin Bethel	DB		
92	Godchaux, Davon	DL	6-3	311	11/11/1994	5	Louisiana State	Plaquemine, La.	31	Jonathan Jones	DB		
93	Guy, Lawrence	DL	6-4	315	3/17/1990	11	Arizona State	Las Vegas, Nev.	32	Devin McCourty	DB		
37	Harris, Damien	RB	5-11	213	2/11/1997	3	Alabama	Richmond, Ky.	33	Joejuan Williams	СВ		
85	Henry, Hunter	TE	6-5	250	12/7/1994	6	Arkansas	Little Rock, Ark.	36	Brandon King	LB		
75	Herron, Justin	OL	6-5	305	11/27/1995	2	Wake Forest	Potomac, Md.	37	Damien Harris	RB		
54	Hightower, Dont'a	LB	6-3	260	3/12/1990	9	Alabama	Lewisburg, Tenn.	38	Rhamondre Stevenson	RB		
27	Jackson, J.C.	DB	6-1	198	11/17/1995	4	Maryland	Immokalee, Fla.	42	J.J. Taylor	RB		
47	Johnson, Jakob	FB	6-3	255	12/15/1994	3	Tennessee	Stuttgart, Germany	47	Jakob Johnson	FB		
31	Jones, Jonathan	DB	5-10	190	9/20/1993	6	Auburn	Carrollton, Ga.	49	Joe Cardona	LS		
10	Jones, Mac	QB	6-3	214	9/5/1998	R	Alabama	Jacksonville, Fla.	50	Chase Winovich	DL		
9	Judon, Matt	LB	6-3	261	8/15/1992	6	Grand Valley State	West Bloomfield, Mich.	51	Ronnie Perkins	LB		
67	Karras, Ted	OL	6-4	305	3/15/1993	6	Illinois	Indianapolis, Ind.	52	Harvey Langi	LB		
36	King, Brandon	LB	6-2	220	6/8/1993	7	Auburn	Alabaster, Ala.	53	Kyle Van Noy	LB		
52	Langi, Harvey	LB	6-2	250	9/24/1992	4	Brigham Young	South Jordan, Utah	54	Dont'a Hightower	LB		
69	Mason, Shaq	OL	6-1	310	8/28/1993	7	Georgia Tech	Columbia, Tenn.	55	Josh Uche	LB		
32	McCourty, Devin	DB	5-10	195	8/13/1987		Rutgers	Nyack, N.Y.	60	David Andrews	C		
16	Meyers, Jakobi	WR	6-2	200	11/9/1996	3	North Carolina State	Lithonia, Ga.	67	Ted Karras	OL		
2	Mills, Jalen	DB	6-0	191	4/6/1994	6	Louisiana State	Dallas, Texas	69	Shaq Mason	OL		
3	Nordin, Quinn	K	6-1	196	8/16/1998	R	Michigan	Rockford, Mich.	70	Yasir Durant	OL		
80	Olszewski, Gunner	WR	6-0	190	11/26/1996	3	Bemidji State	Alvin, Texas	71	Mike Onwenu	OL		
71	Onwenu, Mike	OL	6-3	350	12/10/1997	2	Michigan	Detroit, Mich.	72	Yodny Cajuste	OL		
51	Perkins, Ronnie	LB	6-3	253	9/29/1999	R	Oklahoma	St. Louis Mo.	75	Justin Herron	OL		
21	Phillips, Adrian	DB	5-11	210	3/28/1992	8	Texas	Garland, Texas	75 76	Isaiah Wynn	OL		
18	Slater, Matthew	WR	6-0	205	9/9/1985	14	UCLA	Anaheim, Calif.	77	Trent Brown	OL		
81	Smith, Jonnu	TE	6-3	248	8/22/1995	5	Florida Internnational		80	Gunner Olszewski	WR		
38		RB	6-0				Oklahoma	Ocla, Fla.	81				
	Stevenson, Rhamondre			246	2/23/1998	R		Las Vegas, Nev.	_	Jonnu Smith	TE		
42	Taylor, J.J.	RB	5-6	185	1/4/1998	2	Arizona	Corona, Calif.	84	Kendrick Bourne	WR		
55	Uche, Josh	LB	6-3	245	9/18/1998	2	Michigan	Miami, Fla.	85	Hunter Henry	TE		
53	Van Noy, Kyle	LB	6-3	250	3/26/1991	8	Brigham Young	Reno, Nev.	86	Devin Asiasi	TE		
26	Wade, Shaun	СВ	6-1	191	9/15/1998	R	Ohio State	Jacksonville, Fla.	90	Christian Barmore	DL		
28	White, James	RB	5-10	205	2/3/1992	8	Wisconsin	Ft. Lauderdale, Fla.	91	Deatrich Wise Jr.	DL		
33	Williams, Joejuan	СВ	6-3	212	12/6/1997	3	Vanderbilt	Nashville, Tenn.	92	Davon Godchaux	DL		
50	Winovich, Chase	DL	6-3	250	4/19/1995	3	Michigan	Jefferson Hills, Pa.	93	Lawrence Guy	DL		
91	Wise Jr., Deatrich	DL	6-5	275	7/26/1994	5	Arkansas	Carrollton, Texas	94	Henry Anderson	DL		
76	Wynn, Isaiah	OL	6-2	310	12/9/1995	4	Georgia	St. Petersburg, Fla.	98	Carl Davis	DL		

#	NAME	POS	HT	WT	BORN	YR	COLLEGE	H.S. HOMETOWN
96	Bower, Tashawn	DL	6-5	250	2/18/1995	4	Louisiana State	Kenilworth, N.J.
41	Bryant, Myles	DB	5-9	185	1/2/1998	2	Washington	Pasadena, Claif.
95	Ekuale, Daniel	DL	6-3	305	1/13/1994	3	Washington State	Pago Pago, Amer. Somoa
65	Ferentz, James	OL	6-2	300	6/5/1989	6	lowa	Iowa City, Iowa
6	Folk, Nick	K	6-1	222	11/5/1984	14	Arizona	Sherman Oaks, Calif.
14	Gilbert, Garrett	QB	6-4	230	7/1/1991	4	Southern Methodist	Austin, Texas
5	Hoyer, Brian	QB	6-2	216	10/13/1985	13	Michigan State	North Olmstead, Ohio
83	LaCosse, Matt	TE	6-6	255	9/21/1992	5	Illinois	Naperville, III.
35	Mason, Ben	FB	6-3	256	5/25/1999	R	Michigan	Newtown, Conn.
97	Murray, Bill	DL	6-4	265	7/3/1997	1	William & Mary	Morristown, N.J.
87	Nixon, Tre	WR	6-2	180	1/26/1998	R	Central Florida	Viera, Fla.
64	Redmond, Alex	OL	6-5	320	1/18/1995	5	UCLA	Cerritos, Calif.
39	Ross, D'Angelo	DB	5-9	190	10/29/1996	2	New Mexico	La Puente, Calif.
68	Sherman, Will	OL	6-4	310	5/27/1999	R	Colorado	Allen, Texas
48	Tavai, Jahlani	LB	6-2	246	9/28/1996	3	Hawaii	Inglewood, Calif.
17	Wilkerson, Kristian	WR	6-1	201	1/10/1997	1	Southeast Missouri S	t. Memphis, Tenn.

RESERVE/	INJURED

#	NAME	POS	HT	WT	BORN	YR	COLLEGE	H.S. HOMETOWN
88	Fumagalli, Troy	TE	6-6	248	2/17/1995	4	Wisconsin	Aurora, III.
1	Harry, N'Keal	WR	6-4	225	12/17/1997	3	Arizona State	Chandler, Ariz.
58	Jennings, Anfernee	LB	6-3	259	5/1/1997	2	Alabama	Dadeville, Ala.
44	Keene, Dalton	TE	6-4	251	4/14/1999	2	Virginia Tech	Littleton, Colo.
46	McMillan, Raekwon	LB	6-2	242	11/17/1995	5	Ohio State	Hinseville, Ga.
19	Perry Malcolm	WR	5-10	190	4/19/1997	2	Navv	Clarksville Tenn

RESERVE/PUP LIST

#	NAME	POS	HT	WT	BORN	YR	COLLEGE	H.S. HOMETOWN
99	Cowart, Byron	DL	6-3	300	5/20/1996	3	Maryland	Tampa, Fla.
24	Gilmore, Stephon	СВ	6-1	202	9/19/1990	10	South Carolina	Rock Hill, S.C.
59	Hall, Terez	LB	6-2	235	11/18/1996	2	Missouri	Lithonia, Ga.
4	Stidham, Jarrett	QB	6-3	215	8/8/1996	3	Auburn	Stephenville, Texas

RESERVE/NON-FOOTBALL INJURY

#	NAME	POS	HT	WT	BORN	YR COLLEGE	H.S. HOMETOWN
34	Bledsoe, Joshuah	S	5-11	201	12/30/1998	R Missouri	Houston, Texas
45	McGrone, Cameron	LB	6-1	236	6/22/2000	R Michigan	Indianapolis, Ind.

PRAG	CTICE SQUAD	
#	NAME	POS
5	Brian Hoyer	QB
6	Nick Folk	K
14	Garrett Gilbert	QB
17	Kristian Wilkerson	WR
35	Ben Mason	FB
39	D'Angelo Ross	DB
41	Myles Bryant	DB
48	Jahlani Tavai	LB
64	Alex Redmond	OL
65	James Ferentz	OL
68	Will Sherman	OL
83	Matt LaCosse	TE
87	Tre Nixon	WR
95	Daniel Ekuale	DL
96	Tashawn Bower	DL
97	Bill Murray	DL

RESERVE/INJURED

#	NAME	POS
1	N'Keal Harry	WR
19	Malcolm Perry	WR
44	Dalton Keene	TE
46	Raekwon McMillan	LB
58	Anfernee Jennings	LB
88	Troy Fumagalli	TE

RESERVE/PUP LIST

#	NAME	POS
4	Jarrett Stidham	QB
24	Stephon Gilmore	CB
59	Terez Hall	LB
99	Byron Cowart	DL

RESERVE/NON-FOOTBALL INJURY

#	NAME	POS
34	Joshuah Bledsoe	S
45	Cameron McGrone	LB

2021 NUMERICAL ROSTER

September 14, 2021									
#	NAME	POS	HT	WT	AGE	YR	COLLEGE	HOW ACQ.	
2	Jalen Mills	DB	6-0	191	27	6	Louisiana State	UFA (PHI)-21	
3	Quinn Nordin	K	6-1	196	23	R	Michigan	FA-21	
7	Jake Bailey	P	6-2	205	24	3	Stanford	D5b-19	
8	Ja'Whaun Bentley	LB	6-2	255	25	4	Purdue	D5-18	
9	Matt Judon	LB	6-3	261	29	6	Grand Valley State	UFA (BAL)-21	
10	Mac Jones	QB	6-3	214	23	R	Alabama	D1-21	
15	Nelson Agholor	WR	6-0	198	28	7	Southern California	UFA (LV)-21	
16	Jakobi Meyers	WR	6-2	200	24	3	North Carolina State	FA-19	
18	Matthew Slater	WR	6-0	205	36	14	UCLA	D5-08	
21	Adrian Phillips	DB	5-11	210	29	8	Texas	UFA (LAC)-20	
22	Cody Davis	DB	6-2	203	32	9	Texas Tech	UFA (JAX)-20	
23	Kyle Dugger	DB	6-2	220	25	2	Lenoir-Rhyne	D2a-20	
25	Brandon Bolden	RB	5-11	220	31	9	Mississippi	UFA (MIA)-19	
26	Shaun Wade	СВ	6-1	191	22	R	Ohio State	TR (BAL)-21	
27	J.C. Jackson	DB	6-1	198	25	4	Maryland	FA-18	
28	James White	RB	5-10	205	29	8	Wisconsin	D4b-14	
29	Justin Bethel	DB	6-0	200	31	10	Presbyterian	FA-19	
31	Jonathan Jones	DB	5-10	190	27	6	Auburn	FA-16	
32	Devin McCourty	DB	5-10	195	34	12	Rutgers	D1-10	
33	Joejuan Williams	СВ	6-3	212	23	3	Vanderbilt	D2-19	
36	Brandon King	LB	6-2	220	28	7	Auburn	FA-15	
37	Damien Harris	RB	5-11	213	24	3	Alabama	D3b-19	
38	Rhamondre Stevenson	RB	6-0	246	23	R	Oklahoma	D4-21	
42	J.J. Taylor	RB	5-6	185	23	2	Arizona	FA-20	
47	Jakob Johnson	FB	6-3	255	26	3	Tennessee	FA-19	
49	Joe Cardona	LS	6-3	245	29	7	Navy	D5-15	
50	Chase Winovich	DL	6-3	250	26	3	Michigan	D3a-19	
51	Ronnie Perkins	LB	6-3	253	21	R	Oklahoma	D3-21	
52	Harvey Langi	LB	6-2	250	28	4	Brigham Young	FA-21	
53	Kyle Van Noy	LB	6-3	250	30	8	Brigham Young	FA-21	
54	Dont'a Hightower	LB	6-3	260	31	9	Alabama	D1b-12	
55	Josh Uche	LB	6-3	245	22	2	Michigan	D2b-20	
60	David Andrews	C	6-3	300	29	7	Georgia	FA-15	
67	Ted Karras	OL	6-4	305	28	6	Illinois	UFA (MIA)-21	
69	Shaq Mason	OL	6-1	310	28	7	Georgia Tech	D4c-15	
70	Yasir Durant	OL	6-7	330	23	2	Missouri	TR (KC)-21	
71	Mike Onwenu	OL	6-3	350	23	2	Michigan	D6a-20	
72	Yodny Cajuste	OL	6-5	310	25	3	West Virginia	D3c-19	
75	Justin Herron	OL	6-5	305	25	2	Wake Forest	D6b-20	
76	Isaiah Wynn	OL	6-2	310	25	4	Georgia	D1a-18	
77	Trent Brown	OL	6-2	380	28	7	Georgia Florida	TR (LV)-21	
80	Gunner Olszewski	WR	6-8 6-0	380 190	28 24	3	Bemidji State	FA-19	
81	Jonnu Smith	TE	6-3	248	24 26	5 5	Florida International	UFA (TEN)-21	
84	Kendrick Bourne	WR	6-3 6-1	190	26	5	Eastern Washington	UFA (SF)-21	
85		TE	6-5	250	26	6	Arkansas		
	Hunter Henry Devin Asiasi					2	UCLA	UFA (LAC)-21	
86		TE	6-3	257	24			D3b-20	
90	Christian Barmore	DL	6-5	310	22	R	Alabama	D2-21	
91 92	Deatrich Wise Jr.	DL	6-5	275	27	5	Arkansas	D4-17	
	Davon Godchaux	DL	6-3	311	26	5	Louisiana State	UFA (MIA)-21	
93	Lawrence Guy	DL	6-4	315	31	11	Arizona State	UFA (BAL)-17	
94	Henry Anderson	DL	6-6	301	30	7	Stanford	FA-21	
98	Carl Davis	DL	6-5	320	29	7	Iowa	FA-20	

PRACTICE SQUAD

#	NAME	POS	HT	WT	AGE	YR	COLLEGE	HOW ACQ.
5	Brian Hoyer	QB	6-2	216	35	13	Michigan State	FA-21
6	Nick Folk	K	6-1	222	36	14	Arizona	FA-20
14	Garrett Gilbert	QB	6-4	228	30	4	Southern Methodist	FA-21
17	Kristian Wilkerson	WR	6-1	201	24	1	Southeast Missouri State	FA-20
35	Ben Mason	FB	6-3	256	22	R	Michigan	FA-21
39	D'Angelo Ross	DB	5-9	190	24	2	New Mexico	FA-19
41	Myles Bryant	DB	5-9	185	23	2	Washington	FA-20
48	Jahlani Tavai	LB	6-2	246	24	3	Hawaii	FA-21
64	Alex Redmond	OL	6-5	320	26	5	UCLA	FA-21
65	James Ferentz	OL	6-2	300	32	6	Iowa	FA-17
68	Will Sherman	OL	6-4	310	22	R	Colordado	D6b-21
83	Matt LaCosse	TE	6-6	255	28	5	Illinois	FA-19
87	Tre Nixon	WR	6-2	180	23	R	Central Florida	D7-21
95	Daniel Ekuale	DL	6-3	305	27	3	Washington State	FA-21
96	Tashwan Bower	DL	6-5	250	26	4	Louisiana State	FA-19
97	Bill Murray	DL	6-4	265	24	1	William & Mary	FA-20

RESERVE/INJURED

#	NAME	POS	HT	WT	AGE	YR	COLLEGE	DATE
1	N'Keal Harry	WR	6-4	225	23	3	Arizona State	(9/2/2021)
19	Malcolm Perry	WR	5-10	190	24	2	Navy	(9/11/2021)
44	Dalton Keene	TE	6-4	251	22	2	Virginia Tech	(8/7/2021)
46	Raekwon McMillan	LB	6-2	242	25	5	Ohio State	(8/7/2021)
58	Anfernee Jennings	LB	6-3	259	24	2	Alabama	(8/31/2021)
88	Troy Fumagalli	TE	6-6	248	26	4	Wisconsin	(8/18/2021)

RESERVE/PUP LIST

#	NAME	POS	HT	WT	AGE	YR	COLLEGE	HOW ACQ.
4	Jarrett Stidham	QB	6-3	215	25	3	Auburn	D4b-19
24	Stephon Gilmore	СВ	6-1	202	30	10	South Carolina	UFA (BUF)-17
59	Terez Hall	LB	6-2	235	24	2	Missouri	FA-19
99	Byron Cowart	DL	6-3	300	25	3	Maryland	D5a-19

RESERVE/NON FOOTBALL INJURY

#	NAME	POS	HT	WT	AGE	YR	COLLEGE	HOW ACQ.
34	Joshuah Bledsoe	S	5-11	201	22	R	Missouri	D6a-21
45	Cameron McGrone	LB	6-1	236	21	R	Michigan	D5-21



2021 Positional Roster

# NAME POS HT WT BORN YR COLLEGE DEFENSIVE LINE (7) 94 Anderson, Henry DL 6-6 301 8/3/1991 7 Stanford 90 Barmore, Christian DL 6-5 310 7/28/1999 R Alabama 98 Davis, Carl DL 6-5 320 3/2/1992 7 Iowa 92 Godchaux, Davon DL 6-3 311 11/11/1994 5 Louisiana State 93 Guy, Lawrence DL 6-4 315 3/17/1990 11 Arizona State 50 Winovich, Chase DL 6-3 250 4/19/1995 3 Michigan 91 Wise Jr., Deatrich DL 6-5 275 7/26/1994 5 Arkansas LINEBACKER (8)	
# NAME POS HT WT BORN YR COLLEGE DEFENSIVE LINE (7) 94 Anderson, Henry DL 6-6 301 8/3/1991 7 Stanford 90 Barmore, Christian DL 6-5 310 7/28/1999 R Alabama 98 Davis, Carl DL 6-5 320 3/2/1992 7 Iowa 92 Godchaux, Davon DL 6-3 311 11/11/1994 5 Louisiana State 93 Guy, Lawrence DL 6-4 315 3/17/1990 11 Arizona State 50 Winovich, Chase DL 6-3 250 4/19/1995 3 Michigan 91 Wise Jr., Deatrich DL 6-5 275 7/26/1994 5 Arkansas LINEBACKER (8)	
DEFENSIVE LINE (7) 94 Anderson, Henry DL 6-6 301 8/3/1991 7 Stanford 90 Barmore, Christian DL 6-5 310 7/28/1999 R Alabama 98 Davis, Carl DL 6-5 320 3/2/1992 7 Iowa 92 Godchaux, Davon DL 6-3 311 11/11/1994 5 Louisiana State 93 Guy, Lawrence DL 6-4 315 3/17/1990 11 Arizona State 50 Winovich, Chase DL 6-3 250 4/19/1995 3 Michigan 91 Wise Jr., Deatrich DL 6-5 275 7/26/1994 5 Arkansas LINEBACKER (8)	II C II CHIET CHIM
94 Anderson, Henry DL 6-6 301 8/3/1991 7 Stanford 90 Barmore, Christian DL 6-5 310 7/28/1999 R Alabama 98 Davis, Carl DL 6-5 320 3/2/1992 7 Iowa 92 Godchaux, Davon DL 6-3 311 11/11/1994 5 Louisiana State 93 Guy, Lawrence DL 6-4 315 3/17/1990 11 Arizona State 50 Winovich, Chase DL 6-3 250 4/19/1995 3 Michigan 91 Wise Jr., Deatrich DL 6-5 275 7/26/1994 5 Arkansas LINEBACKER (8)	H.S. HOMETOWN
90 Barmore, Christian DL 6-5 310 7/28/1999 R Alabama 98 Davis, Carl DL 6-5 320 3/2/1992 7 Iowa 92 Godchaux, Davon DL 6-3 311 11/11/1994 5 Louisiana State 93 Guy, Lawrence DL 6-4 315 3/17/1990 11 Arizona State 50 Winovich, Chase DL 6-3 250 4/19/1995 3 Michigan 91 Wise Jr., Deatrich DL 6-5 275 7/26/1994 5 Arkansas LINEBACKER (8)	Atlanta, Ga.
98 Davis, Carl DL 6-5 320 3/2/1992 7 Iowa 92 Godchaux, Davon DL 6-3 311 11/11/1994 5 Louisiana State 93 Guy, Lawrence DL 6-4 315 3/17/1990 11 Arizona State 50 Winovich, Chase DL 6-3 250 4/19/1995 3 Michigan 91 Wise Jr., Deatrich DL 6-5 275 7/26/1994 5 Arkansas LINEBACKER (8)	Philadelphia, Pa.
92 Godchaux, Davon DL 6-3 311 11/11/1994 5 Louisiana State 93 Guy, Lawrence DL 6-4 315 3/17/1990 11 Arizona State 50 Winovich, Chase DL 6-3 250 4/19/1995 3 Michigan 91 Wise Jr., Deatrich DL 6-5 275 7/26/1994 5 Arkansas LINEBACKER (8)	Detroit, Mich.
93 Guy, Lawrence DL 6-4 315 3/17/1990 11 Arizona State 50 Winovich, Chase DL 6-3 250 4/19/1995 3 Michigan 91 Wise Jr., Deatrich DL 6-5 275 7/26/1994 5 Arkansas LINEBACKER (8)	Plaquemine, La.
50 Winovich, Chase DL 6-3 250 4/19/1995 3 Michigan 91 Wise Jr., Deatrich DL 6-5 275 7/26/1994 5 Arkansas LINEBACKER (8)	Las Vegas, Nev.
91 Wise Jr., Deatrich DL 6-5 275 7/26/1994 5 Arkansas LINEBACKER (8)	Jefferson Hills, Pa.
LINEBACKER (8)	Carrollton, Texas
	carroncony rexas
8 Bentley, Ja'Whaun LB 6-2 255 8/24/1996 4 Purdue	Glenarden, Md.
54 Hightower, Dont'a LB 6-3 260 3/12/1990 9 Alabama	Lewisburg, Tenn.
9 Judon, Matt LB 6-3 261 8/15/1992 6 Grand Valley State	West Bloomfield, Mich.
36 King, Brandon LB 6-2 220 6/8/1993 7 Auburn	Alabaster, Ala.
52 Langi, Harvey LB 6-2 250 9/24/1992 4 Brigham Young	South Jprdan, Utah
51 Perkins, Ronnie LB 6-3 253 9/29/1999 R Oklahoma	St. Louis, Mo.
,	Miami, Fla.
53 Van Noy, Kyle LB 6-3 250 3/26/1991 8 Brigham Young DEFENSIVE BACK (10)	Reno, Nev.
	DI II I C C
29 Bethel, Justin DB 6-0 200 6/17/1990 10 Presbyterian	Blythewood, S.C.
22 Davis, Cody DB 6-2 203 6/6/1989 9 Texas Tech	Stephenville, Texas
23 Dugger, Kyle DB 6-2 220 3/22/1996 2 Lenoir-Rhyne	Decatur, Ga.
27 Jackson, J.C. DB 6-1 198 11/17/1995 4 Maryland	Immokalee, Fla.
31 Jones, Jonathan DB 5-10 190 9/20/1993 6 Auburn	Carrollton, Ga.
32 McCourty, Devin DB 5-10 195 8/13/1987 12 Rutgers	Nyack, N.Y.
2 Mills, Jalen DB 6-0 191 4/6/1994 6 Louisiana State	Dallas, Texas
21 Phillips, Adrian DB 5-11 210 3/28/1992 8 Texas	Garland, Texas
26 Wade, Shaun CB 6-1 191 9/15/1998 R Ohio State	Jacksonville, Fla.
33 Williams, Joejuan CB 6-3 212 12/6/1997 3 Vanderbilt	Nashville, Tenn.
OFFENSE (24)	
# NAME POS HT WT BORN YR COLLEGE	H.S. HOMETOWN
OFFENSIVE LINE (9)	
60 Andrews, David C 6-3 300 7/10/1992 7 Georgia	Johns Creek, Ga.
77 Brown, Trent OL 6-8 380 4/13/1993 7 Florida	Albany, Ga.
72 Cajuste, Yodny OL 6-5 310 2/21/1996 3 West Virginia	Miami, Fla.
70 Durant, Yasir OL 6-7 330 5/21/1998 2 Missouri	Philadelphia, Pa.
75 Herron, Justin OL 6-5 305 11/27/1995 2 Wake Forest	Potomac, Md.
67 Karras, Ted OL 6-4 305 3/15/1993 6 Illinois	Indianapolis, Ind.
69 Mason, Shaq OL 6-1 310 8/28/1993 7 Georgia Tech	Columbia, Tenn.
71 Onwenu, Mike OL 6-3 350 12/10/1997 2 Michigan	Detroit, Mich.
76 Wynn, Isaiah OL 6-2 310 12/9/1995 4 Georgia	St. Petersburg, Fla.
QUARTERBACK (1)	St. Fetersburg, Fla.
10 Jones, Mac QB 6-3 214 9/5/1998 R Alabama	Jackconville, Fla.
NIDE RECEIVER (5)	Jackconville, Fla.
	Tampa Ela
	Tampa, Fla.
84 Bourne, Kendrick WR 6-1 190 8/4/1995 5 Eastern Washington	Portland, Ore.
16 Meyers, Jakobi WR 6-2 200 11/9/1996 3 North Carolina State	Lithonia, Ga.
80 Olszewski, Gunner WR 6-0 190 11/26/1996 3 Bemidji State	Alvin, Texas
18 Slater, Matthew WR 6-0 205 9/9/1985 14 UCLA	Anaheim, Calif.
RUNNING BACK (6)	
25 Bolden, Brandon RB 5-11 220 1/26/1990 9 Mississippi	Baton Rouge, La.
37 Harris, Damien RB 5-11 213 2/11/1997 3 Alabama	Richmond, Ky.
47 Johnson, Jakob FB 6-3 255 12/15/1994 3 Tennessee	Stuttgart, Germany
38 Stevenson, Rhamondre RB 6-0 246 2/23/1998 R Oklahoma	Las Vegas, Nev.
42 Taylor, J.J. RB 5-6 185 1/4/1998 2 Airozna	Corono, Calif.
28 White, James RB 5-10 205 2/3/1992 8 Wisconsin	Ft. Lauderdale, Fla.
TIGHT END (3)	
86 Asiasi, Devin TE 6-3 257 8/14/1997 2 UCLA	Shoreview, Calif.
85 Henry, Hunter TE 6-5 250 12/7/1994 6 Arkansas	Little Rock, Ark.
81 Smith, Jonnu TE 6-3 248 8/22/1995 5 Florida International	Ocala, Fla.
SPECIALISTS (3)	
	H.S. HOMETOWN
# NAME POS HT WT BORN YR COLLEGE	
	Solana Beach, Calif.
	El Cajon, Calif.
PECIALISTS (3)	
PECIALISTS (3) 7 Bailey, Jake P 6-2 205 6/18/1997 3 Stanford	Rockford, Mich.
PECIALISTS (3) 7 Bailey, Jake P 6-2 205 6/18/1997 3 Stanford 49 Cardona, Joe LS 6-3 245 4/16/1992 7 Navy	Rockford, Mich.
PECIALISTS (3) 7 Bailey, Jake P 6-2 205 6/18/1997 3 Stanford 49 Cardona, Joe LS 6-3 245 4/16/1992 7 Navy 3 Nordin, Quinn K 6-1 196 8/16/1998 R Michigan	Rockford, Mich. H.S. HOMETOWN
PECIALISTS (3) 7 Bailey, Jake P 6-2 205 6/18/1997 3 Stanford 49 Cardona, Joe LS 6-3 245 4/16/1992 7 Navy 3 Nordin, Quinn K 6-1 196 8/16/1998 R Michigan RESERVE/INJURED (6) # NAME POS HT WT BORN YR COLLEGE	
PECIALISTS (3) 7 Bailey, Jake P 6-2 205 6/18/1997 3 Stanford 49 Cardona, Joe LS 6-3 245 4/16/1992 7 Navy 3 Nordin, Quinn K 6-1 19 8/16/1998 R Michigan RESERVE/INJURED (6) # NAME POS HT WT BORN YR COLLEGE RESERVE/INJURED (6)	H.S. HOMETOWN
# NAME POS HT W BORN YR COLLEGE **RESERVE/INJURED (6)** **RESERVE/INJ	H.S. HOMETOWN Aurora, III.
# NAME POS HT WI BORN YR COLLEGE # NAME POS HT WI BORN YR COLLEGE ESSERVE/INJURED (6) # Harry, N'Keal WR 6-4 225 12/17/1997 3 Arizona State	H.S. HOMETOWN Aurora, Ill. Chandler, Ariz.
PECIALISTS (3) 7 Bailey, Jake P 6-2 205 6/18/1997 3 Stanford 49 Cardona, Joe LS 6-3 245 4/16/1992 7 Navy 3 Nordin, Quinn K 6-1 196 8/16/1998 R Michigan ***TESERVE/INJURED (6) # NAME POS HT WT BORN YR COLLEGE ***EESERVE/INJURED (6) 88 Fumagalli, Troy TE 6-6 248 2/17/1995 4 Wisconsin 1 Harry, N'Keal WR 6-4 225 12/17/1997 3 Arizona State 58 Jennings, Anfernee LB 6-3 259 5/1/1997 2 Alabama	H.S. HOMETOWN Aurora, Ill. Chandler, Ariz. Dadeville, Ala.
NAME POS HT WI BORN YR COLLEGE *** NAME POS HT WT BORN YR COLLEGE *** SERVE/INJURED (6) *** NAME POS HT WT BORN YR COLLEGE *** SERVE/INJURED (5) *** NAME POS HT WT BORN YR COLLEGE *** SERVE/INJURED (6) *** SERVE/INJURED (6) *** SERVE/INJURED (6) *** SERVE/INJURED (6) *** AND HE GOLLEGE *** SERVE/INJURED (6) *** AND HE GOLLEGE *** SERVE/INJURED (6) ** SERVE/INJURED (6) *** SERVE/INJURED (H.S. HOMETOWN Aurora, Ill. Chandler, Ariz. Dadeville, Ala. Littleton, Colo.
PECIALISTS (3) 7 Bailey, Jake P 6-2 205 6/18/1997 3 Stanford 49 Cardona, Joe LS 6-3 245 4/16/1992 7 Navy 3 Nordin, Quinn K 6-1 196 8/16/1998 R Michigan *** RESERVE/INJURED (6) *** NAME POS HT WT BORN YR COLLEGE *** EESERVE/INJURED (6) *** 88 Fumagalli, Troy TE 6-6 248 2/17/1995 4 Wisconsin 1 Harry, N'Keal WR 6-4 225 12/17/1997 3 Arizona State 58 Jennings, Anfernee LB 6-3 259 5/1/1997 2 Alabama 44 Keene, Dalton TE 6-4 251 4/14/1999 2 Virginia Tech 46 McMillan, Raekwon LB 6-2 242 11/17/1995 5 Ohio State	H.S. HOMETOWN Aurora, Ill. Chandler, Ariz. Dadeville, Ala. Littleton, Colo. Hinsevilla, Ga.
# NAME POS HT WI BORN YR COLLEGE # NAME POS HT WI BORN YR COLLEGE # NAME NOS HT WI BORN YR COLLEGE # NAME NAME NOS HT WI BORN YR COLLEGE # NAME NAME NOS HT WI BORN YR COLLEGE # NAME NAME NOS HT WI BORN YR COLLEGE # NAME NAME NAME NAME NAME NAME NAME NAME	H.S. HOMETOWN Aurora, Ill. Chandler, Ariz. Dadeville, Ala. Littleton, Colo.
# NAME POS HT WT BORN YR COLLEGE # NAME	Aurora, Ill. Chandler, Ariz. Dadeville, Ala. Littleton, Colo. Hinsevilla, Ga. Clarsville, Tenn.
# NAME POS HT WT BORN YR COLLEGE P 6-2 205 6/18/1997 3 Stanford A Michigan RESERVE/INJURED (6) B Fumagalli, Troy TE 6-6 248 2/17/1995 4 Wisconsin 1 Harry, N'Keal WR 6-4 225 12/17/1997 3 Arizona State B Jennings, Anfernee LB 6-3 259 5/1/1997 2 Alabama 44 Keene, Dalton TE 6-4 251 4/14/1999 2 Virginia Tech 46 McMillan, Raekwon LB 6-2 242 11/17/1995 5 Ohio State 19 Perry, Malcolm WR 5-10 190 4/19/1997 2 Navy RESERVE/PUP LIST (4) # NAME POS HT WT BORN YR COLLEGE	H.S. HOMETOWN Aurora, Ill. Chandler, Ariz. Dadeville, Ala. Littleton, Colo. Hinsevilla, Ga.
## NAME P 6-2 205 6/18/1997 3 Stanford	H.S. HOMETOWN Aurora, III. Chandler, Ariz. Dadeville, Ala. Littleton, Colo. Hinsevilla, Ga. Clarsville, Tenn. H.S. HOMETOWN
PECIALISTS (3) 7 Bailey, Jake P 6-2 205 6/18/1997 3 Stanford 49 Cardona, Joe LS 6-3 245 4/16/1992 7 Navy 3 Nordin, Quinn K 6-1 196 8/16/1998 R Michigan ***RESERVE/INJURED (6)** *********************************	H.S. HOMETOWN Aurora, Ill. Chandler, Ariz. Dadeville, Ala. Littleton, Colo. Hinsevilla, Ga. Clarsville, Tenn. H.S. HOMETOWN Tampa, Fla.
PECIALISTS (3) 7 Bailey, Jake P 6-2 205 6/18/1997 3 Stanford 49 Cardona, Joe LS 6-3 245 4/16/1992 7 Navy 3 Nordin, Quinn K 6-1 196 8/16/1998 R Michigan **RESERVE/INJURED (6) # NAME POS HT WT BORN YR COLLEGE **EESERVE/INJURED (6) 88 Fumagalli, Troy TE 6-6 248 2/17/1995 4 Wisconsin 1 Harry, N'Keal WR 6-4 225 12/17/1997 3 Arizona State 58 Jennings, Anfernee LB 6-3 259 5/1/1997 2 Alabama 44 Keene, Dalton TE 6-4 251 4/14/1999 2 Virginia Tech 46 McMillan, Raekwon LB 6-2 242 11/17/1995 5 Ohio State 19 Perry, Malcolm WR 5-10 190 4/19/1997 2 Navy **RESERVE/PUP LIST (4) # NAME POS HT WT BORN YR COLLEGE **EESERVE/PUP LIST (4) 99 Cowart, Byron DL 6-3 300 5/20/1996 3 Maryland 24 Gilmore, Stephon CB 6-1 202 9/19/1990 10 South Carolina	Aurora, Ill. Chandler, Ariz. Dadeville, Ala. Littleton, Colo. Hinsevilla, Ga. Clarsville, Tenn. H.S. HOMETOWN Tampa, Fla. Rock Hill, S.C.
PECIALISTS (3) 7 Bailey, Jake P 6-2 205 6/18/1997 3 Stanford 49 Cardona, Joe LS 6-3 245 4/16/1992 7 Navy 3 Nordin, Quinn K 6-1 196 8/16/1998 R Michigan ***RESERVE/INJURED (6) #* NAME POS HT WT BORN YR COLLEGE ***EESERVE/INJURED (6) 88 Fumagalli, Troy TE 6-6 248 2/17/1995 4 Wisconsin 1 Harry, N'Keal WR 6-4 225 12/17/1997 3 Arizona State 58 Jennings, Anfernee LB 6-3 259 5/1/1997 2 Alabama 44 Keene, Dalton TE 6-4 251 4/14/1999 2 Virginia Tech 46 McMillan, Raekwon LB 6-2 242 11/17/1995 5 Ohio State 19 Perry, Malcolm WR 5-10 190 4/19/1997 2 Navy ***RESERVE/PUP LIST (4) #* NAME POS HT WT BORN YR COLLEGE ***EESERVE/PUP LIST (4) #* NAME POS HT WT BORN YR COLLEGE ***EESERVE/PUP LIST (4) #* NAME POS HT WT BORN YR COLLEGE ***EESERVE/PUP LIST (4) ***Gilmore, Stephon CB 6-1 202 9/19/1990 10 South Carolina 59 Hall, Terez LB 6-2 235 11/18/1996 2 Missouri	H.S. HOMETOWN Aurora, III. Chandler, Ariz. Dadeville, Ala. Littleton, Colo. Hinsevilla, Ga. Clarsville, Tenn. H.S. HOMETOWN Tampa, Fla. Rock Hill, S.C. Lithonia, Ga.
PECIALISTS (3) 7 Balley, Jake P 6-2 205 6/18/1997 3 Stanford 49 Cardona, Joe LS 6-3 245 4/16/1992 7 Navy 3 Nordin, Quinn K 6-1 196 8/16/1998 R Michigan ***RESERVE/INJURED (6) **** NAME POS HT WT BORN YR COLLEGE ***ESSERVE/INJURED (6) ****88 Fumagalli, Troy TE 6-6 248 2/17/1995 4 Wisconsin 1 Harry, N'Keal WR 6-4 225 12/17/1997 3 Arizona State 58 Jennings, Anfernee LB 6-3 259 5/1/1997 2 Alabama 44 Keene, Dalton TE 6-4 25 14/14/1999 2 Virginia Tech 46 McMillian, Raekwon LB 6-2 242 11/17/1995 5 Ohio State 19 Perry, Malcolm WR 5-10 190 4/19/1997 2 Navy ***RESERVE/PUP LIST (4) ***********************************	Aurora, Ill. Chandler, Ariz. Dadeville, Ala. Littleton, Colo. Hinsevilla, Ga. Clarsville, Tenn. H.S. HOMETOWN Tampa, Fla. Rock Hill, S.C.
# NAME POS HT WT BORN YR COLLEGE # NAME UR G-4 225 12/17/1995 4 Wisconsin 1 Harry, N'Keal WR G-4 225 12/17/1997 3 Arizona State 44 Keene, Dalton TE G-6 248 2/17/1997 3 Arizona State 45 Jennings, Anfernee LB G-3 259 5/1/1997 2 Alabama 46 McMillan, Raekwon LB G-2 242 11/17/1995 5 Ohio State 47 MAME WR 5-10 190 4/19/1997 2 Navy **RESERVE/PUP LIST (4)** **POS HT WT BORN YR COLLEGE** **RESERVE/PUP LIST (4)** **POS HT WT BORN YR COLLEGE** **POS HAIL, Terez LB G-2 235 11/18/1996 2 Missouri** 4 Stidham, Jarrett QB G-3 215 8/8/1996 3 Auburn **POS HAIL, Terez LB G-2 235 11/18/1996 2 Missouri** **POS HAIL, Terez LB G-3 215 8/8/1996 3 Auburn **POS HAIL, Terez LB G-2 235 11/18/1996 2 Missouri** **POS HAIL, Terez LB G-3 215 8/8/1996 3 Auburn **POS HAIL, Terez LB G-3 215 8/8/1996 3 Auburn **POS HAIL, Terez LB G-3 215 8/8/1996 3 Auburn **POS HAIL, Terez LB G-3 215 8/8/1996 3 Auburn **POS HAIL, Terez LB G-3 215 8/8/1996 3 Auburn **POS HAIL, Terez LB G-3 215 8/8/1996 3 Auburn **POS HAIL, Terez LB G-3 215 8/8/1996 3 Auburn **POS HAIL, Terez LB G-3 215 8/8/1996 3 Auburn **POS HAIL, Terez LB G-3 215 8/8/1996 3 Auburn **POS HAIL, Terez LB G-5 215 8/8/1996 3 Auburn **POS HAIL, Terez LB G-5 215 8/8/1996 3 Auburn **POS HAIL, Terez LB G-5 215 8/8/1996 3 Auburn **POS HAIL, Terez LB G-5 215 8/8/1996 3 Auburn **POS HAIL, Terez LB G-5 215 8/8/1996 3 Auburn **POS HAIL, Terez LB G-5 215 8/8/1996 3 Auburn **POS HAIL, Terez LB G-5 215 8/8/1996 3 Auburn **POS HAIL, Terez LB G-5 215 8/8/1996 3 Auburn **POS HAIL, Terez LB G-5 215 8/8/1996 3 Auburn **POS HAIL, Terez LB G-5 215 8/8/1996 3 Auburn **POS HAIL, Terez LB G-5 215 8/8/1996 3 Auburn **POS HAIL, Terez LB G-5 215 8/8/1996 3 Aub	H.S. HOMETOWN Aurora, III. Chandler, Ariz. Dadeville, Ala. Littleton, Colo. Hinsevilla, Ga. Clarsville, Tenn. H.S. HOMETOWN Tampa, Fla. Rock Hill, S.C. Lithonia, Ga. Stephenville, Texas
# NAME POS HT WT BORN YR COLLEGE # Stidham, Jarrett QB 6-3 215 8/8/1996 3 Auburn # Stidham, Jarrett QB 6-3 215 8/8/1996 3 Auburn # STESSERVE/NON-FOOTBALL LIJJURY (2) # NAME POS HT WT BORN YR COLLEGE	H.S. HOMETOWN Aurora, III. Chandler, Ariz. Dadeville, Ala. Littleton, Colo. Hinsevilla, Ga. Clarsville, Tenn. H.S. HOMETOWN Tampa, Fla. Rock Hill, S.C. Lithonia, Ga.
## NAME POS HT WT BORN YR COLLEGE	Aurora, III. Chandler, Ariz. Dadeville, Ala. Littleton, Colo. Hinsevilla, Ga. Clarsville, Tenn. H.S. HOMETOWN Tampa, Fla. Rock Hill, S.C. Lithonia, Ga. Stephenville, Texas H.S. HOMETOWN
PECIALISTS (3) 7 Bailey, Jake P 6-2 205 6/18/1997 3 Stanford 49 Cardona, Joe LS 6-3 245 4/16/1992 7 Navy 3 Nordin, Quinn K 6-1 196 8/16/1998 R Michigan **RESERVE/INJURED (6) **B Fumagalli, Troy TE 6-6 248 2/17/1995 4 Wisconsin 1 Harry, N'Keal WR 6-4 225 12/17/1997 3 Arizona State 58 Jennings, Anfernee LB 6-3 259 5/1/1997 2 Alabama 44 Keene, Dalton TE 6-4 251 4/14/1999 2 Virginia Tech 46 McMillan, Raekwon LB 6-2 242 11/17/1995 5 Ohio State 19 Perry, Malcolm WR 5-10 190 4/19/1997 2 Navy **RESERVE/PUP LIST (4) **P NAME POS HT WT BORN YR COLLEGE **RESERVE/PUP LIST (4) **P NAME POS HT WT BORN YR COLLEGE **RESERVE/PUP LIST (4) **P NAME POS HT WT BORN YR COLLEGE **RESERVE/PUP LIST (4) **P STOR AND	H.S. HOMETOWN Aurora, III. Chandler, Ariz. Dadeville, Ala. Littleton, Colo. Hinsevilla, Ga. Clarsville, Tenn. H.S. HOMETOWN Tampa, Fla. Rock Hill, S.C. Lithonia, Ga. Stephenville, Texas



How The Patriots Were Built

UPDATED:	September 14, 2021		WATVERS (O) /	DOOMIE AND FIRST YEAR
<u>YEAR</u> 2008	DRAFTEES (23) Matthew Slater (5)	VETERAN FREE AGENTS (17)	WAIVERS (0) / <u>TRADES (3)</u>	ROOKIE AND FIRST-YEAR FREE AGENTS (9)
2010	Devin McCourty (1)			
2012	Dont'a Hightower (1b)			
2014	James White (4b)			
2015	Shaq Mason (4c) Joe Cardona (5)			David Andrews (fa) Brandon King (fa)
2016				Jonathan Jones (fa)
2017	Deatrich Wise Jr. (4)	Lawrence Guy (7) (GB)		
2018	Isaiah Wynn (1a) Ja'Whaun Bentley (5)			J.C. Jackson (fa)
2019	Joejuan Williams (2) Chase Winovich (3a) Damien Harris (3b) Yodny Cajuste (3c) Jake Bailey (5b)	Justin Bethel (6) (ARI) Brandon Bolden (fa) (NE)		Jakob Johnson (fa) Jakobi Meyers (fa) Gunner Olszewski (fa)
2020	Kyle Dugger (2a) Josh Uche (2b) Devin Asiasi (3b) Mike Onwenu (6a) Justin Herron (6b)	Carl Davis (3) (BAL) Cody Davis (fa) (STL) Adrian Phillips (fa) (SD)		J.J. Taylor (fa)
2021	Mac Jones (1) Christian Barmore (2) Ronnie Perkins (3) Rhamondre Stevenson (4)	Nelson Agholor (1) (PHI) Henry Anderson (3) (IND) Kendrick Bourne (fa) (SF) Davon Godchaux (5) (MIA) Hunter Henry (2) (LAC) Matt Judon (5) (BAL) Ted Karras (6) (NE) Harvey Langi (fa) (NE) Jalen Mills (7) (PHI) Jonnu Smith (3) (TEN) Kyle Van Noy (2) (DET)	Trent Brown (7) (tr-LV) Yasir Durant (fa) (tr-KC) Shaun Wade (5) (tr-BAL)	Quinn Nordin (fa)
(#) – indica	m in parenthesis is the playe tes round drafted ites non-drafted free agents	-	RESERVE/PUP LIST Byron Cowart (5a) Stephon Gilmore (1) (BUF) Terez Hall (fa) Jarrett Stidham (4b) RESERVE/NFI LIST Cameron McGrone (5) Joshuah Bledsoe (6a)	RESERVE/INJURED Troy Fumagalli (5) (DEN) N'Keal Harry (1) Anfernee Jennings (3a) Dalton Keene (3c) Raekwon McMillan (2) (MIA) Malcolm Perry (7) CW (MIA)



Unofficial depth chart compiled by Patriots Media Relations

	Unomiciai	-	ed by Patriots Media Relations
			NSE
WR:	15 Nelson Agholor	80 Gunner Olszewski	18 Matthew Slater
LT:	76 Isaiah Wynn	72 Yodny Cajuste	
LG:	71 Mike Onwenu	67 Ted Karras	
C:	60 David Andrews	67 Ted Karras	
RG:	69 Shaq Mason	70 Yasir Durant	
RT:	77 Trent Brown	75 Justin Herron	
TE:	85 Hunter Henry 81 Jonnu Smith	86 Devin Asiasi	
WR:	16 Jakobi Meyers	84 Kendrick Bourne	
QB:	10 Mac Jones		
RB:	37 Damien Harris	42 J.J. Taylor	25 Brandon Bolden
RB:	28 James White	47 Jakob Johnson (FB)	38 Rhamondre Stevenson
	04 D (: 1 M)		NSE
LE:	91 Deatrich Wise Jr.	50 Chase Winovich	
DL:	93 Lawrence Guy	90 Christian Barmore	
DL:	92 Davon Godchaux	98 Carl Davis	
RE:	94 Henry Anderson	50 Chase Winovich	
LB:	9 Matt Judon	51 Ronnie Perkins	36 Brandon King
LB:	54 Dont'a Hightower	8 Ja'Whaun Bentley	
LB:	53 Kyle Van Noy	55 Josh Uche	52 Harvey Langi
LCB:	27 J.C. Jackson	31 Jonathan Jones	26 Shaun Wade
RCB:	2 Jalen Mills	33 Joejuan Williams	
S:	21 Adrian Phillips	23 Kyle Dugger	
S:	32 Devin McCourty	29 Justin Bethel	22 Cody Davis
		SPECIAL	_ TEAMS
K:	3 Quinn Nordin	7 Jake Bailey	
P:	7 Jake Bailey	3 Quinn Nordin	
H:	7 Jake Bailey	80 Gunner Olszewski	
PR:	80 Gunner Olszewski	42 J.J. Taylor	
KR:	80 Gunner Olszewski	25 Brandon Bolden	42 J.J. Taylor
LS:	49 Joe Cardona		

PRONUNICATION GUIDE

		3111-011-01		
Nelson Agholor	AGG-uh-lore	Harvey Langi	laun-GEE	
Devin Asiasi	AH-see AH-see	Jalen Mills	JAY-lin	
Ja'Whaun Bentley	ja-WHAN	Quinn Nordin	Nor-DEEN	
Yodny Cajuste	YAHD-nee kuh-JUST	Gunner Olszewski	O-sheh-ski	
Joe Cardona	car-DOAN-a	Mike Onwenu	oh-WHEN-new	
Yasir Durant	YAH-seer	Jonnu Smith	JAH-new	
Davon Godchaux	duh-VAHN-GOD-chaw	Rhamondre Stevenson	ruh-MON-dray	
Damien Harris	day-MEE-en	Josh Uche	OO-chay	
Justin Herron	her-RON	Joejuan Williams	joe-WAHN	
Dont'a Hightower	don-TAY	Chase Winovich	WIN-o-vich	
Jakob Johnson	YAH-kob	Deatrich Wise Jr.	DEE-tritch	
Matt Judon	JOO-don	Isaiah Wynn	eye-ZAY-ah WIN	
Ted Karras	CARE-us			



2021 TRANSACTIONS

UPDATED: SEPTEMBER 14, 2021

	RY	

1/4/2021	Aguayo, Roberto	Signed to a future contract
1/4/2021	Dolegala, Jake	Signed to a future contract
1/4/2021	Murray, Bill	Signed to a future contract
1/4/2021	Reynolds, Ross	Signed to a future contract
1/4/2021	Rohrwasser, Justin	Signed to a future contract
1/4/2021	Ross, D'Angelo	Signed to a future contract
1/4/2021	Smith, Devin	Signed to a future contract
1/4/2021	Thurman, Nick	Signed to a future contract
1/4/2021	Wilkerson, Kristian	Signed to a future contract
1/4/2021	Zuber, Isaiah	Signed to a future contract
1/6/2021	Pinckney, Michael	Signed to a future contract

MARCH 2021 3/18/2021 Brown, Trent

3/10/2021	Drown, ment	Acquired via Trade (Las Vega
3/18/2021	Cannon, Marcus	Traded to Houston
3/18/2021	Allen, Beau	Released
3/18/2021	Lee, Marqise	Released
3/18/2021	Izzo, Ryan	Traded to Houston
3/19/2021	Adams, Montravius	Signed
3/19/2021	Agholor, Nelson	Signed
3/19/2021	Anderson, Henry	Signed
3/19/2021	Bourne, Kendrick	Signed
3/19/2021	Henry, Hunter	Signed
3/19/2021	Judon, Matt	Signed
3/19/2021	Karras, Ted	Signed
3/19/2021	McMillan, Raekwon	Signed
3/19/2021	Mills, Jalen	Signed
3/19/2021	Smith, Jonnu	Signed
3/19/2021	Van Noy, Kyle	Signed
3/19/2021	Davis, Cody	Re-signed
3/10/2021	Wice Ir Destrich	Po-cianed

Re-signed Placed on Reserve/Retired List

3/19/2021 Wise Jr., Deatrich 3/22/2021 Chung, Patrick 3/22/2021 Andrews, David 3/23/2021 Folk, Nick Re-signed 3/23/2021 Godchaux, Davon 3/23/2021 Maluia, Cassh Released 3/23/2021 Pinckney, Michael 3/23/2021 Rohrwasser, Justin Released Released 3/24/2021 Reynolds, LaRoy 3/25/2021 Johnson, Jakob Signed Re-signed 3/25/2021 White, James Re-signed 3/30/2021 Guy, Lawrence Re-signed

APRIL 2021

4/7/2021	Woodard, Dustin	Reinstated from Reserve/Retired
4/9/2021	Reynolds, Ross	Released
4/12/2021	Edelman, Julian	Retired
4/12/2021	Barnett, Michael	Released
4/16/2021	Jackson, J.C.	Re-signed
4/16/2021	Woodard, Dustin	Released
4/29/2021	Jones, Mac	Drafted
4/30/2021	Dolegala, Jake	Released
4/30/2021	Barmore, Christian	Drafted
4/30/2021	Perkins, Ronnie	Drafted

MAY 2021

AY 2021		
5/1/2021	Stevenson, Rhamondre	Drafted
5/1/2021	McGrone, Cameron	Drafted
5/1/2021	Bledsoe, Joshuah	Drafted
5/1/2021	Sherman, Will	Drafted
5/1/2021	Nixon, Tre	Drafted
5/6/2021	Nordin, Quinn	Signed
5/10/2021	Langi, Harvey	Signed
5/11/2021	Sherman, Will	Signed/Draft Choice
5/11/2021	Nixon, Tre	Signed/Draft Choice
5/14/2021	McGrone, Cameron	Signed/Draft Choice
5/17/2021	Ferentz, James	Signed
5/17/2021	Redmond, Alex	Signed
5/18/2021	Hoyer, Brian	Signed
5/18/2021	Bledsoe, Joshuah	Signed/Draft Choice
5/18/2021	Toran, Najee	Released
5/19/2021	Stevenson, Rhamondre	Signed/Draft Choice
5/20/2021	Farnsworth, Wes	Signed
5/21/2021	Colbert, Adrian	Signed
5/21/2021	Gaffney, Tyler	Signed
5/27/2021	Fumagalli, Troy	Signed
5/27/2021	Reynolds, LaRoy	Released
5/27/2021	Vitale, Danny	Released

JUNE 2021

6/4/2021	Hall, Marvin	Signed
6/17/2021	Aguayo, Roberto	Released
6/17/2021	Farnsworth, Wes	Released
6/17/2021	Prince, R.J.	Signed
6/21/2021	Ross, Devin	Signed

JULY 2021

JE: 2021		
7/6/2021	Jones, Mac	Signed/Draft Choice
7/20/2021	Perkins, Ronnie	Signed/Draft Choice
7/21/2021	Barmore, Christian	Signed/Draft Choice
7/23/2021	Wells, David	Signed
7/27/2021	Smith, Devin	Released
7/29/2021	Dolegala, Jake	Claimed off Waivers (GB)
7/30/2021	Hawkins, Jerald	Signed

7/30/2021 Hawkins, Jerald Signed

AUGUST 2021 0/7/2021 Maluia. Cassh

8///2021	Malula, Cassii	Signed
8/7/2021	Keene, Dalton	Placed on Reserve/Injured
8/7/2021	McMillan, Raekwon	Placed on Reserve/Injured
8/9/2021	Dolegala, Jake	Released

AUGUST 2021

8/9/2021 8/10/2021	Khoury, Brian Gant, Malik	Signed Signed
8/10/2021	Gaffney, Tyler	Released
8/15/2021	Berry, Rashod	Released
8/15/2021	Hawkins, Jerald	Released
8/15/2021	Wells, David	Released
8/17/2021	Hall, Marvin	Placed on Reserve/Injured
8/18/2021	Fumagalli, Troy	Placed on Reserve/Injured
8/24/2021	Gant, Malik	Released
8/24/2021	Khoury, Brian	Released
8/24/2021	Maluia, Cassh	Released
8/24/2021	Prince, R.J.	Released
8/24/2021	Ross, Devin	Released
8/24/2021	Martin, Marcus	Released
8/24/2021	Warring, Kahale	Claimed off Waivers (Houston)
8/25/2021	Michel, Sony	Traded to LA Rams
8/25/2021	Hall, Marvin	Waived from Reserve/Injured
8/26/2021	Wade, Shaun	Acquired via Trade (Baltimore)
8/27/2021	Warring, Kahale	Released
8/31/2021	Adams, Montravius	Released
8/31/2021	Bower, Tashawn	Released
8/31/2021	Bryant, Myles	Released
8/31/2021	Colbert, Adrian	Released
8/31/2021	Cunningham, Korey	Released
8/31/2021	Ferentz, James	Released
8/31/2021	Folk, Nick	Released
8/31/2021	Hoyer, Brian	Released
8/31/2021	Jackson, Michael	Released
8/31/2021	LaCosse, Matt	Released
8/31/2021	Murray, Bill	Released
8/31/2021	Newton, Cam	Released
8/31/2021	Nixon, Tre	Released
8/31/2021	Redmond, Alex	Released
8/31/2021	Ross, D'Angelo	Released
8/31/2021	Sherman, Will	Released
8/31/2021	Spence, Akeem	Released
8/31/2021	Thurman, Nick	Released
8/31/2021	Virgin, Dee	Released
8/31/2021	Wilkerson, Kristian	Released
8/31/2021	Zuber, Isaiah	Released
8/31/2021	Cowart, Byron	Placed on Reserve/PUP List
8/31/2021	Gilmore, Stephon	Placed on Reserve/PUP List
8/31/2021	Hall, Terez	Placed on Reserve/PUP List
8/31/2021	Stidham, Jarrett	Placed on Reserve/PUP List
8/31/2021	Jennings, Anfernee	Placed on Reserve/Injured
8/31/2021	Bledsoe, Joshuah	Placed Reserve/NFI List
8/31/2021	McGrone, Cameron	Placed on Reserve/NFI List
8/31/2021	Durant, Yasir	Acquired via Trade (KC)

s

SEPTEMBER	2021	
9/1/2021	Thurman, Nick	Placed on Reserve/Injured
9/1/2021	Bower, Tashawn	Signed to the practice squad
9/1/2021	Bryant, Myles	Signed to the practice squad
9/1/2021	Ferentz, James	Signed to the practice squad
9/1/2021	Folk, Nick	Signed to the practice squad
9/1/2021	Hoyer, Brian	Signed to the practice squad
9/1/2021	LaCosse, Matt	Signed to the practice squad
9/1/2021	Murray, Bill	Signed to the practice squad
9/1/2021	Nixon, Tre	Signed to the practice squad
9/1/2021	Redmond, Alex	Signed to the practice squad
9/1/2021	Ross, D'Angelo	Signed to the practice squad
9/1/2021	Sherman, Will	Signed to the practice squad
9/1/2021	Wilkerson, Kristian	Signed to the practice squad
9/2/2021	Perry, Malcolm	Claimed off Waivers (Miami)
9/2/2021	Harry, N'Keal	Placed on Reserve/Injured
9/2/2021	Gilbert, Garrett	Signed to the practice squad
9/2/2021	Mason, Ben	Signed to the practice squad
9/2/2021	Tavai, Jahlani	Signed to the practice squad
9/3/2021	Thurman, Nick	Released from Reserve/Injured
9/5/2021	Ekuale, Daniel	Signed to the practice squad
9/11/2021	Folk, Nick	Elevated to the 53-man roster
9/11/2021	Hoyer, Brian	Elevated to the 53-man roster
9/11/2021	Perry, Malcolm	Placed on Reserve/Injured
9/13/2021	Folk, Nick	Reverted back to the practice squad
9/13/2021	Hoyer, Brian	Reverted back to the practice squad

PATRIOTS WWW.PATRIOTS.COM

SERIES HISTORY

The New England Patriots and New York Jets will meet for the first of two meetings in 2021. The Patriots earned their 21st series sweep and a season sweep for the fifth straight year. In 2020, the Patriots beat the Jets, 30-27, on a last second 51-yard field goal by K Nick Folk on Monday Night Football on Nov. 9 and then closed out the 2020 season with a 28-14 win at Gillette Stadium on Jan. 3. 2021.

Last season, the Patriots earned their 21st series sweep, their fifth straight, 12th under Bill Belichick, and their 14th since Robert Kraft purchased the team. The Patriots enter this week with 10 straight wins over the Jets.

New England leads the series 69-54-1 overall. The Patriots are 37-25-1 all-time in home games against the Jets, including 17-4 at Gillette Stadium.

The teams have played in the postseason three times – a 1985 Wild Card game, a 2006 Wild Card game and an AFC Divisional game in 2010. New England beat the Jets, 26-14, in 1985 at the Meadowlands en route to Super Bowl XX. In 2006, the Patriots defeated the Jets, 37-16, at Gillette Stadium, and the Jets beat the Patriots, 28-21, in the 2010 divisional playoff game in Foxborough.

New England is 40-16 against the Jets since Robert Kraft purchased the team in 1994

New England's 69 overall victories over the Jets (including two playoff wins) are the second most over any single opponent in the NFL, trailing only the 76 all-time wins over Buffalo.

NEW ENGLAND 69, NEW YORK 54, 1 TIE (INCLUDING NEW ENGLAND 2, NEW YORK 1 IN PLAYOFFS)

Home Record	37-25-1 (incl. 1-1 in playoffs)
Record in Foxborough	33-19
Gillette Stadium	17-4 (incl. 1-1 playoffs)
Foxboro Stadium	16-15
Record in Boston	4-5-1
Record in Birmingham, Ala	0-1
Road Record	32-29 (incl. 1-0 in playoffs)
MetLife Stadium	8-3
Giants Stadium	17-10 (incl. 1-0 playoffs)
Shea Stadium	5-14
Polo Grounds	2-2
Seasonal SweepsPatriots	21 (most recent '21), Jets 14 ('00)
Bill Belichick vs. N.Y. Jets	34-12 (33-11 with New England)

BELICHICK AGAINST THE AFC EAST

Bill Belichick has a 96-35 (.733) all-time regular season record against the AFC East as head coach of the Patriots in the regular season, including a 32-10 record against the Jets.

TALE OF THE TAPE

2021 Regular Season	New England	N.Y. Jets
Record	0-1	0-1
Divisional Standings	2ndT	2ndT
Total Yards Gained	393	252
Total Offense (Rank)	393.0 (16)	252.0 (29T)
Rush Offense	125.0 (13)	45.0 (31))
Pass Offense	268.0 (15)	207.0 (24)
Points Per Game	16 (23T)	14.0 (27T)
Total Yards Allowed	259	381
Total Defense (Rank)	259.0 (5T)	381.0 (14T)
Rush Defense	74.0 (8T)	111.0 (15)
Pass Defense	185.0 (6)	270.0 (19)
Points Allowed/Game	17.0 (11)	19.0 (12)
Possession Avg.	36:43	28:40
Sacks Allowed/Yards Lost	1/13	6/51
Sacks Made/Yards	2/17	1/9
Total Touchdowns Scored	1	2
Penalties Against/Yards	8/84	5/30
Punts/Avg.	2/49.5	7/49.6
Turnover Differential	-1 (21T)	0 (13T)

FIRST 2020 MEETING: PATRIOTS 30, JETS 27

NOVEMBER 9, 2020 • METLIFE STADIUM

	1	2	3	4	Score
New England	7	3	7	13	30
New York Jets	3	17	7	0	27

SCORING SUMMARY

First Quarter:

NYJ: S.Castillo 35 yd. Field Goal (12-58, 6:27) NE: C.Newton 5 yd. run (N.Folk kick) (8-75, 4:59)

Second Quarter:

NYJ: B.Perriman 50 yd. pass from J.Flacco (S.Castillo kick) (5-93, 2:44)

NYJ: S.Castillo 50 yd. Field Goal (5-25, 1:40) NE: N.Folk 45 yd. Field Goal (9-54, 3:30)

NYJ: J.Crowder 20 yd. pass from J.Flacco (S.Castillo kick) (2-77, 0:38)

Third Quarter:

NE: R.Burkhead 1 yd. run (N.Folk kick) (13-78, 7:33)

NYJ: B.Perriman 15 yd. pass from J.Flacco (S.Castillo kick) (11-75, 6:57)

Fourth Quarter:

NE: N.Folk 29 yd. Field Goal (17-58, 9:26)

NE: C.Newton 1 yd. run (N.Folk kick) (11-72, 3:53) NE: N.Folk 51 yd. Field Goal (8-45, 0:47)

TEAM STATISTICS NYJ First Downs 30 18 Rushes-Yds (Net) 41-159 18-65 Passing Yds (Net) 274 257 Passes Comp-Att-Int 35-27-0 25-18-1 Total Offense Plays-Yds 76 44 Fumble Returns-Yards 0-0 0-0 Punt Returns-Yards 0-0 1-0 Kickoff Returns-Yards 4-100 4-88 Interception Returns-Yards 1-0 0-0 Punts (Number-Avg) 1-59.0 2-41.5 0-0 Fumbles-Lost 1-0 Penalties-Yards 6-81 4-32

Attendance: 0

Possession Time

Third-Down Conversions

Fourth-Down Conversions

Red-Zone Scores-Chances

Sacks By: Number-Yards

RUSHING: NE - D, Harris 14-71, R. Burkhead 12-56-1 TD, C. Newton 10-16-2 TDS, G.Olszewski 3-16, J.White 2-0. NYJ - F.Gore 12-46, L. Perine 6-19.

36:58

8-14

1-2

3-4

1-5

23:02

6-10

 Ω - Ω

1-2

0-0

PASSING: NE - C. Newton 35-27-274 0 TDS/0 INTS. NYJ - J.Flacco 25-18-262 3 TDS/1 INT.

RECEIVING: NE - J.Meyers 12-169, D.Byrd 5-65, J.White 4-24, R.Burkhead 3-11, J.Johnson 2-6, G.Olszewski 1-(-1). NYJ -B.Perriman 5-101-2 TDS, D.Mims 4-62, R.Griffin 2-28, J.Crowder 2-26-1 TD, L.Perine 2-19, F.Gore 2-13, B.Berrios 1-13.

SECOND 2020 MEETING PATRIOTS 28, JETS 14

JANUARY 1, 2021 • GILLETTE STADIUM

	1	2	3	4	Score
New York Jets	0	7	7	0	14
New England	7	0	7	14	28

SCORING SUMMARY

First Quarter:

NE: J.White 7 yd. pass from C.Newton (N.Folk kick) (7-84, 3:37)

Second Quarter

NYJ: C.Herndon 21 yd. pass from S.Darnold (C.McLaughlin kick) (10-80, 4:07)

Third Quarter

NYJ: J.Adams 1 yd. run (C.McLaughlin kick) (6-75, 3:20)

NE: C.Newton 19 yd. pass from J.Meyers (N.Folk kick) (10-58, 4:45)

Fourth Quarter

NE: D.Asiasi 26 yd. pass from C.Newton (N.Folk kick) (4-45, 1:13) NE: S.Michel 31 yd. pass from C.Newton (N.Folk kick) (2-57, 0:29)

TEAM STATISTICS	NYJ	NE
First Downs	21	23
Rushes-Yds (Net)	25-111	29-166
Passing Yds (Net)	239	238
Passes Comp-Att-Int	34-23-2	31-22-0
Total Offense Plays-Yds	350	404
Fumble Returns-Yards	0-0	0-0
Punt Returns-Yards	0-0	3-36
Kickoff Returns-Yards	3-58	3-55
Interception Returns-Yards	0-0	2-17
Punts (Number-Avg)	5-37.4	6-45.3
Fumbles-Lost	0-0	2-0
Penalties-Yards	3-30	6-47
Possession Time	33:32	26:28
Third-Down Conversions	3-10	6-12
Fourth-Down Conversions	1-1	0-0
Red-Zone Scores-Chances	1-2	2-2
Sacks By: Number-Yards	3-23	3-27

Attendance: 0

RUSHING: NYJ- J.Adams 11-47-1 TD, T.Johnson 11-45, B.Berios 2-16, S.Darnold 1-3. **NE** - C.Newton 11-79, S.Michel 16-76, J.meyers 1-7, D.Byrd 1-4.

PASSING: NYJ - S.Darnold 34-23-266 1 TD/2 INTs. **NE** -C.Newton 30-21-242 3 TDs/0 INTs., J.Meyers 1-1-19 1 TD/0 INTs.

RECEIVING: NYJ - C.Herndon 7-63-1 TD, J.Crowder 4-31, B.Perriman 3-84, B.Berrios 3-20, T.Johnson 2-23, J.Adams 2-12, D.Brown 1-18, D.Mims 1-15. **NE** -J,Meyers 6-68, J.White 4-31-1 TD, S.Michel 3-60-1 TD, D.Asiasi 2-39-1 TD, N.Harry 2-17, G.Olszewslo 2-14, C.Newton 1-19-1 TD, D.Byrd 1-7, D.Keene 1-6.



CONNECTIONS

FORMER COLLEGE TEAMMATES

NE DT Christian Barmore (2018-20)* NE RB Damien Harris (2015-18)* NE LB Donta Hightower (2008-12)* NE LB Anfernee Jennings (2015-19)* NE LB Anfernee Jennings (2015-19)* NE RBC Vinnie Sunseri (2011-13)* NE QB Mac Jones (2018-20)* NYJ LB C.J. Mosley (2010-13)* NYJ DL Quinnen Williams (2016-18)* NE DB Jonathan Jones (2012-15) NE LB Brandon King (2013-14) NE QB Jarrett Stidham (2017-18) NY DE Carl Lawson (2013-16) NYJ LB Jamien Sherwood (2018-20) NE QL Will Sherman (2017-20) NYJ RBC Taylor Embree (2008-10) NYJ RBC Taylor Embree (2008-10) NYJ TEC Ron Middleton (2008-12) NE QC/QBS Bo Hardegree (2008-10) NYJ S Marcus Maye (2013-16) NYJ S Marcus Maye (2013-16) NYJ S Sharrod Neasman (2012-15) NE TEC/FBC Nick Caley (2014) NYJ CB Justin Hardee (2012-16) NE DB J.C. Jackson (2011-14) NYJ CB Justin Hardee (2012-16) NE DB J T. Jackson (2011-15) NE DB J T. Sharrod Neasman (2015-18) NYJ RB Ty Johnson (2015-18) NYJ DR Saquan Hampton (2015-18) NYJ DR Saquan				7 - 1 - 1 - 1 - 1 - 1	
NE	A	NE NE NE NE NE NE NYJ	RB Damien Harris LB Dont'a Hightower LB Anfernee Jennings RBC Vinnie Sunseri QB Mac Jones LB C.J. Mosley	(2015-18)* (2008-12)* (2015-19)* (2011-13)* (2018-20)* (2010-13)*	
NYJ RBC Taylor Embree	Ø	NE NE NYJ	LB Brandon King QB Jarrett Stidham DE Carl Lawson	(2013-14) (2017-18) (2013-16)	
NYJ TEC Ron Middleton (2008-12)	P				
NYJ LB Jarrad Davis NYJ S Marcus Maye (2013-16) NE TEC/FBC Nick Caley NYJ S Sharrod Neasman (2012-15) NE OL Ted Karras NE TE Matt LaCosse (2011-14) NYJ CB Justin Hardee (2012-16) NE DB J.C. Jackson (2014-17) NE DT Byron Cowart (2015-18) NYJ RB Ty Johnson (2015-18) NE LB Terez Hall (2015-18) NYJ OL Connor McGovern (2011-15) NE Fellow/Defense Ross Douglas NYJ DB Saquan Hampton (2015-18) NYJ Asst. DLC Nathan Ollie (2015-17) NE FB Jakob Johnson (2014-17) NYJ DL Kyle Phillips (2015-18) NE TE Devin Asiasi (2017-19) NE TE Devin Asiasi (2017-19) NE WR Matthew Slater (2004-07) NE OL Alex Redmond (2013-15) NYJ LBC Mike Rutenberg (2006-08) NE OL Yodny Cajuste NYJ TE Trevon Wesco (2015-18)	IJ				
NY S Sharrod Neasman (2012-15)	•	NYJ	LB Jarrad Davis	(2013-16)	
NE TE Matt LaCosse					
NE DT Byron Cowart (2015-18) (2015-18)	I	NE	TE Matt LaCosse	(2011-14)	
NYJ OL Connor McGovern (2011-15)		NE	DT Byron Cowart	(2015-18)	
NYJ DB Saquan Hampton NYJ Asst. DLC Nathan Ollie NE FB Jakob Johnson NYJ DL Kyle Phillips NE TE Devin Asiasi NE WR Matthew Slater NE OL Alex Redmond NYJ OL Conor McDermott NYJ LBC Mike Rutenberg NE OL Yodny Cajuste NYJ TE Trevon Wesco (2015-18) (2017-19) (2013-15) (2012-16) (2012-16) (2012-16) (2016-18)	®				
NYJ DL Kyle Phillips (2015-18) NE TE Devin Asiasi (2017-19) NE WR Matthew Slater (2004-07) NE OL Alex Redmond (2013-15) NYJ OL Conor McDermott (2012-16) NYJ LBC Mike Rutenberg (2006-08) NE OL Yodny Cajuste (2015-18) NYJ TE Trevon Wesco (2016-18)	R	NYJ	DB Saquan Hampton	(2015-18)	
NE	11				
NYJ TE Trevon Wesco (2016-18)	Ucla	NE NE NYJ	WR Matthew Slater OL Alex Redmond OL Conor McDermott	(2004-07) (2013-15) (2012-16)	
	*			(2016-18)	: Won a National Championchin

* Won a National Championship

FORMER JETS

DL Henry Anderson (2018-20)

HC Bill Belichick – Asst. HC/DC (1997-99) Named HC in 1999 (Resigned shortly after)

K Nick Folk (2010-16)

QC/QBs Bo Hardegree - Offensive Asst. (2019-20)

LB Harvey Langi (2019-20)

WRC Mick Lombardi - Asst. QBC (2017-18)

Chief of Staff Berj Najarian - Public Relations (1995-99)

FORMER PATRIOTS

WR Braxton Berrios (2018)

Taken 210 overall in the 6th round of the 2018 draft by the Patriots. He was placed on IR prior to the start of his rookie year and was released before the 2019 season when the lets claimed him.

ST Asst. Leon Washington - Player (2013)

DB Adrian Colbert went to training camp with the Patriots in 2021

FORMER NFL TEAMMATES





DB Justin Bethel (2018)



RB Tevin Coleman (2015-18) S Sharrod Neasman (2016-20)

OB Brian Hover (2016) QC/QBC Bo Hardegree (2015)



TE Daniel Brown (2016-18) GM Joe Douglas (2015)

Sr. Football Advisor Matt Patricia (2018-20) Research & Analysis/Coaching Evan Rothstein (2012-20) Asst. OLC Billy Yates (2018-20)



LB Jarrad Davis (2017-20) ST Asst. Michael Ghobrial (2017) RB Ty Johnson (2019-20) Sr. Def. Asst. Tony Oden (2014-17) ST Asst. Leon Washington (2019-10)

QC/QBs Bo Hardegree (2014) TE Matt LaCosse (2017-19)



OBC Rob Calabrese (2019-20) Def. Asst. Ricky Manning Jr. (2014)

DL Carl Davis (2015, 2017) DL Lawrence Guy (2014-16) LB Matt Judon (2016-20)



TE Daniel Brown (2015-16) GM Joe Douglas (2012-14) OL Alex Lewis (2016-18)

QB Brian Hoyer (2013-14) Asst. OLC Billy Yates (Player 2009-10)



WRC Miles Austin (Player 2014) STC Brant Boyer (2009) OC Mike LaFleur (2014)

DL Carl Davis (2019-20) DB Cody Davis (2018-19)



TEC Ron Middleton (2013-20) LBC Mike Rutenberg (2018-19)

QB Brian Hoyer (2015)



TE Rvan Griffin (2013-18)

DE Henry Anderson (2015-17) DL Lawrence Guy (2012-13)



STC Brant Boyer (2012-15)

TE Hunter Henry (2016-20) DB Adrian Phillips (2014-19)



Def. Asst. Hayes Pullard (Player 2017-18)

RB Brandon Bolden (2018) DT Davon Godchaux (2017-20) QC/QBs Bo Hardegree (2016-18) LB Raekwon McMillan (2018-19)



Sr. Def. Asst. Tony Oden (2018-19)

WR Nelson Agholor (2015-19)^ CB Jalen Mills (2016-20)^



WRC Miles Austin (Player 2015) GM Joe Douglas (2016-18)^ DBs/Safeties Coach Marquand Manuel (2020) Asst. DLC Nate Ollie (2019-20)

WR Kendrick Bourne (2017-20) OL Trent Brown (2015-17) QB Brian Hoyer (2017)



WRC Miles Austin (2019) OLC John Benton (2017-20) RBC Taylor Embree (2017-19) OC Mike LaFleur (2017-20) Def. Asst. Ricky Manning Jr. (2018) Sr. Def. Asst. Tony Oden (2020) LBC Mike Rutenberg (2020) HC Robert Salah (2017-20) DLC Aaron Whitecotton (2020)

^ Won Super Bowl LI with Philadelphia.

* Won Super Bowl XLVII with Baltimore.

PATRIOTS TIES TO NYC/NEW JERSEY

Safeties Coach Brian Belichick Hometown: Ridgewood, NJ

OLBC Steve Belichick College: Rutgers (Walk on 2011)

Hometown: Ridgewood, NJ

Receivers Coach Mick Lombardi

Hometown: Ocean City, NJ

WWW.PATRIOTS.COM **₩** @PATRIOTS



CONNECTIONS

PATRIOTS TIES TO NYC/NEW JERSEY (CONT.)

S&C Asst. Deron Mayo College: Hofstra (Player 2007-09)

S Devin McCourty College: Rutgers (2006-09)

Hometown: Nyack, NJ High School: Saint Joseph's

Sr. Football Advisor Matt Patricia Hometown: Sherrill, NY

High School: Vernon-Verona-Sherrill High School

CBC Mike Pellegrino High School: Connetquot High School

Hometown: Oakdale, NY

Research & Analysis/Coaching

Evan Rothstein

College: SUNY Cortland Hometown: Merrick, NY

Coaching: SUNY Cortland (2006-09) Coaching: Syracuse (2010-11)

Owner Robert Kraft College: Columbia (Class of 1963)

JETS TIES TO NEW ENGLAND

DL Folorunso Fatukasi College: UConn (2013-16)

TE Ryan Griffin College: UConn (2008-11)

Hometown: Londonderry, NH High School: Londonderry High

Sr. Defensive Asst./CBs Tony Oden College: Boston College (1997)

CB Jason Pinnock Hometown: Windsor, CT

WR Jeff Smith College: Boston College (2015-18)

IF THE PATRIOTS WIN...

· And a player eclipses 100 yards rushing, the team will improve to 54-4 since the 2000 regular season when a player rushes for at least 100 yards.

WHAT TO LOOK FOR...

- · New England has won 10 straight games against the New York Jets, the third-longest winning streak against an opponent in Patriots history.
- The Patriots have gone 87 straight games (regular and postseason) scoring in the first half, an NFL record. The Patriots also own the second-longest streak at 82 games with a first-half score (2006-11). The last time the Patriots failed to score in the first half was a 16-0 loss at home against Buffalo on Oct. 2, 2016.

PATRIOTS LONGEST SERIES WINNING STREAKS

Win Streak	Opponent	Date Begun	Date Ended
15	Buffalo Bills	12/27/03	12/26/10
11	Buffalo Bills	01/02/83	12/20/87
10	New York Jets	11/27/16	current
10	San Diego Chargers	12/02/73	10/14/01

LONGEST CURRENT NFL SERIES WINNING STREAKS

Team	Opponent	Win Streak
Philadelphia Eagles	New York Jets	11
Kansas City Chiefs	Denver Broncos	11
New England Patriots	New York Jets	10

LONGEST NFL SERIES WINNING STREAKS

Team	Opponent	Win Streak (Dates)
Miami Dolphins	Buffalo Bills	20 (1970-79)
San Francisco 49ers	St. Louis Rams	17 (1990-98)
Washington Redskins	Detroit Lions	16 (1968-97)
New England Patriots	Buffalo Bills	15 (2003-10)
San Francisco 49ers	Arizona Cardinals	15 (1990-98)

AFC EAST SUPREMACY

• The New England Patriots own a 94-29 (.764) record in regular season AFC East games since the beginning of the 2001 season, compiling the best intra-division record of any team in the NFL.

NFL'S TOP DIVISIONAL RECORDS SINCE 2001

Team	W	L	T	Pct.
New England	94	29	0	.764
Pittsburgh	86	37	1	.698
Green Bay	83	37	2	.688
Indianapolis	83	39	0	.680

AFC EAST DIVISIONAL RECORDS SINCE 2001

AI C LAST DIVISIONAL RECORDS SINCE 2001						
Team	W	L	T	Pct.	Div. Titles	Years
New England	94	29	0	.764	17	2001, 03-07, 09-19
Miami	53	70	0	.431	1	2008
N.Y. Jets	50	72	0	.410	1	2002
Buffalo	49	73	0	.402	1	2020

PATRIOTS ON THE ROAD

• Since the start of the 1994 season when Robert Kraft purchased the team, the Patriots have the best regular season road record in the NFL. New England has finished undefeated on the road twice (2007 and 2016).

BEST ROAD RECORDS SINCE 1994

DEST ROAD RECORDS SINCE 1354					
Team	W	L	T	Pct.	
New England	132	84	0	.611	
Pittsburgh	121	95	1	.560	
Green Bay	112	105	0	.516	
Indianapolis	110	106	0	509	



PATRIOTS WHAT TO LOOK FOR THIS WEEK

RB JAMES WHITE

WHAT TO LOOK FOR...

- White has caught 25 touchdown passes in the regular season, second all-time among Patriots running backs, behind the 26 by Larry Garrron.
- Since White became a regular contributor on offense in 2015, he has more receptions (370), receiving yards (3,210), and receiving touchdowns (25) than any other running back in the NFL.
- White has four career games with 10 receptions, the most double-digit reception games by a running back in team history. Tony Collins is the only other Patriots running back with multiple double-digit reception games.



MOST RECEIVING TOUCHDOWNS BY A PATRIOTS RB

Player	Rec. TDs
Larry Garron	26
James White	25
Kevin Faulk	15

RB DAMIEN HARRIS

WHAT TO LOOK FOR...

Damien Harris enters Week 2 looking for his first stretch of consecutive 100-yard rushing performances. The last
Patriots running back to put together consecutive 100-yard rushing games in the regular season was LeGarrette
Blount with 123 yards rushing vs. Miami (9/18/16) and 105 vs. Houston (9/22/16). Last week vs Miami, Harris had his
fourth career 100-yard rushing game after finishing with 100 yards on 23 carries.




CB J.C. JACKSON

WHAT TO LOOK FOR...

• J.C. Jackson enters this week's game with the second-most interceptions since entering the NFL in 2018.

MOST INTERCEPTIONS SINCE 2018

Player	Team	Interceptions
Xavien Howard	Miami	18
J.C. Jackson	New England	17
Tyrann Mathieu	HOU/KC	12
Marcus Peters	LAR/BAL	12
Justin Simmons	Denver	12





PATRIOTS WHAT TO LOOK FOR THIS WEEK

DB DEVIN MCCOURTY

WHAT TO LOOK FOR...

- Devin McCourty now has 28 interceptions and needs one more to move into a tie for third place on the Patriots all-time interception list with Ron Hall, Roland James and Fred Marion, behind only the 36 by Ty Law and Raymond Clayborn.
- McCourty also needs just seven interception yards to become the third Patriot player to reach 500 interception return yards.



PATRIOTS ALL-TIME INTERCEPTION LIST

Player	Interceptions
Ty Law	36
Raymond Clayl	born 36
Ron Hall	29
Fred Marion	29
Roland James	29
Devin McCour	ty 28
Mike Haynes	28

PATRIOTS ALL-TIME INTERCEPTION YARDAGE LEADERS

Player	Seasons	Interception Yards
Ty Law	1995-2004	583
Raymond Clayborn	1977-89	555
Devin McCourty	2010-present	493
Ron Hall	1961-67	476
Fred Marion	1982-91	457

K NICK FOLK

WHAT TO LOOK FOR...

• K Nick Folk can become the second New England kicker to reach 30 consecutive field goals. He's currently been successful on 29 straight field goals, two shy of the team record for most consecutive field goals held by Stephen Gostkowski (2014-2015). Last week in the season-opener, Folk extended his streak to 29 consecutive field goals made with a 27-yard field goal in the second quarter, a 42-yard field goal in the third quarter and a 33-yarder in the fourth quarter. After missing his first two field goals of the 2020 season, Folk has not missed since. It is the second-longest field goal streak in team history and the longest streak in Folk's career. His previous best was 23 straight field goals in 2013 when he played for the New York Jets.



MOST CONSECUTIVE FIELD GOALS/PATRIOTS HISTORY

ield Goals	Player
31	Stephen Gostkowski
29	Nick Folk
25	Adam Vinatieri
23	Adam Vinatieri
21	Stephen Gostkowski

P JAKE BAILEY

WHAT TO LOOK FOR...

 Pro Bowl punter, Jake Bailey, who also handles kickoffs for the team, will look to kick touchbacks on all of his kickoffs for the third time in his career. He was perfect with all five of his kickoffs going for touchbacks in the season-opener against Miami (9/12). It was the second time in is career that he has had touchbacks on all of his kickoffs in a game. He also accomplished the feat at Washington (10/6/19) when he was 7-for-7.





DOLPHINS 17, PATRIOTS 16

SEPTEMBER 12, 2021 • GILLETTE STADIUM

	7	2	3	4	rınaı
Miami Dolphins	7	3	7	0	17
New England Patriots	0	10	3	3	16

HIGHLIGHTS

- · Two Alabama QBs start against each other for first time since 1983.
- · Four Patriots players begin their second stint with the team.
- · Nick Folk extends streak to 29 straight field goals.
- Damien Harris has fourth 100-yard game.

TEAM NOTES

PATRIOTS HAVE NOW GONE 87 STRAIGHT GAMES SCORING IN THE FIRST HALF

The Patriots have gone 87 straight games (regular season and postseason) scoring in the first half, an NFL record. The Patriots also own the second-longest streak at 82 games with a first half score (2006-11). The last time the Patriots failed to score in the first half was a 16-0 loss at home against Buffalo on Oct. 2, 2016.

PATRIOTS DEFENSE HOLDS MIAMI TO UNDER 100 YARDS RUSHING

The Patriots defense held Miami to 74 yards rushing on 23 attempts. The Patriots defense held four teams under 100 yards rushing in 2020.

INDIVIDUAL NOTES

BILL BELICHICK BEGINS 47TH NFL SEASON

Bill Belichick entered his 47th season as an NFL coach in 2021. His 47 consecutive years as an NFL coach are the most in NFL history, passing the 45 by Dick LeBeau. The only other NFL coach with at least 40 consecutive NFL coaching seasons is Tom Moore with 41.

TWO QUARTERBACKS DRAFTED OUT OF ALABAMA START AGAINST EACH OTHER

Rookie QB Mac Jones and Miami QB Tua Tagovailoa were both drafted out of Alabama. The game marked the first time that two quarterbacks drafted from Alabama started against each other since Week 12 of the 1983 season when Richard Todd's New York Jets beat Ken Stabler's New Orleans Saints at the Louisiana Superdome, 31-28, on Nov. 21.

MAC JONES COMPLETES FIRST NFL PASS TO JAMES WHITE; FIRST TD PASS TO NELSON AGHOLOR

QB Mac Jones made the start and completed his first pass to RB James White for a 4-yard gain in the first quarter. He threw his first touchdown on a 7-yard pass to WR Nelson Agholor in the second quarter. Jones finished 29-of-39 for 281 yards with one touchdown and no interceptions.

NICK FOLK EXTENDS STREAK TO 29 STRAIGHT FIELD GOALS MADE WITH THREE FIELD GOALS

K Nick Folk extended his streak to 29 consecutive field goals made with a 27-yard field goal in the second quarter, a 42-yard field goal in the third quarter and a 33-yarder in the fourth quarter. After missing his

first two field goals of the 2020 season, Folk has not missed since. It is the second-longest field goal streak in team history and the longest streak in Folk's career. His previous best was 23 straight field goals in 2013 when he played for the New York Jets.

MOST CONSECUTIVE FIELD GOALS/PATRIOTS HISTORY

ield Goals	Player
31	Stephen Gostkowski
29	Nick Folk
25	Adam Vinatieri
23	Adam Vinatieri
21	Stephen Gostkowski

JOSH UCHE COMES UP WITH BIG THIRD DOWN SACK

LB Josh Uche recorded his second career sack on a third-down play late in the second half when he bull rushed his way to a 7-yard sack of QB Tua Tagovailoa to help hold Miami to a 48-yard field goal. He had his first career sack in the win vs. Baltimore on Nov. 15, 2020 when he dropped Lamar Jackson for a 7-yard loss.

JAMES WHITE GAINS 20

RB James White had a 26-yard reception from QB Mac Jones during the third quarter field goal drive. In 2020, he had four receptions of 20 or more yards.

PATS HAVE ROOKIE FREE AGENT ON ROSTER FOR 18TH STRAIGHT SEASON

With rookie free agent K Quinn Nordin making the 53-man roster, the Patriots have now had a rookie free agent make the opening day roster for 18 straight seasons, the third-longest streak in the NFL. The L.A. Chargers have had a rookie free agent make their opening day roster for 25 straight seasons and Indianapolis has had a rookie free agent make their opening day roster for 23 straight seasons. Nordin was inactive for the game.

JAKE BAILEY HAD FIVE TOUCHBACKS ON FIVE KICKOFFS

Jake Bailey had five touchbacks on five kickoffs. It is the third time in his career he has had at least five touchbacks in a single game. He had seven touchbacks on seven kicks at Washington on Oct. 6, 2019 and six touchbacks on eight kicks vs. Las Vegas on Sept. 27, 2020.

RB DAMIEN HARRIS STARTS THE GAME WITH A 35-YARD

RB Damien Harris had a 35-yard run on the first play of the game. It is the second longest run of his career behind the 41-yard run he had at Kansas City on Oct. 5, 2020.

HARRIS HAS FOURTH 100-YARD GAME

Harris gained 100 yards on 23 carries for his fourth career 100-yard rushing game. He had three 100-yard rushing games in 2020.

DONT'A HIGHTOWER AND BRANDON BOLDEN MAKE THEIR RETURN

LB Dont'a Hightower and RB Brandon Bolden returned to the field after exercising their Opt-Out decision for the 2020 season.

LB BRANDON KING PLAYS IN FIRST REGULAR SEASON GAME IN TWO YEARS

LB Brandon King played in his first regular season game in two years after missing the last two seasons due to injury. His last regular game was in Super Bowl LIII vs. the Los Angeles Rams on Feb. 3, 2019.

FOUR PATRIOTS PLAYERS BEGAN SECOND STINT WITH THE PATRIOTS

The Patriots have had 26 players have two stints with New England since 2000 (on the active roster with the Patriots for at least one game in each stint; on the active roster with another team for at least one game in between). Four such players returned for a second stint in the season-opener: Trent Brown, Ted Karras, Harvey Langi and Kyle Van Noy.

VAN NOY REGISTERS KEY SACK IN HIS FIRST GAME BACK

LB Kyle Van Noy had a key third-down sack in the first quarter to end a Miami drive after Miami had reached the New England 49-yard line. Van Noy had a career-high 6 $\frac{1}{2}$ sacks in 2019 with the Patriots.

TE HUNTER HENRY MAKES HIS DEBUT IN A PATRIOTS UNI-FORM

TE Hunter Henry, who was signed as an unrestricted free agent from the Los Angeles Chargers in the offseason, made his debut in a Patriots uniform after missing the three preseason games and was in the starting lineup in a two-tight end set. He finished with 3 receptions for 31 yards.



LINEUP NOTES

NEW FACES

The Patriots have 23 new players on the 53-man roster that did not play a game with the Patriots during the 2020 season.

2021 draft picks – QB Mac Jones, DL Christian Barmore, LB Ronnie Perkins and RB Rhamondre Stevenson.

2021 rookie free agents – K Quinn Nordin

2021 rookies (claimed or traded) - CB Shaun Wade

Veteran free agents making their return to the Patriots – T Trent Brown, OL Ted Karras, LB Harvey Langi and LB Kyle Van Noy.

Veteran free agents – WR Nelson Agholor, DL Henry Anderson, WR Kendrick Bourne, OL Yasir Durant, DL Davon Godchaux, TE Hunter Henry, LB Matt Judon, DB Jalen Mills and TE Jonnu Smith.

Veterans returning from Reserve-Opt Out – RB Brandon Bolden and LB Dont'a Hightower

Veterans returning from Reserve Lists – OL Yodny Cajuste and LB Brandon King

Of that group, 19 players saw action; Cajuste, Nordin, Perkins and Wade were inactive.

MIKE ONWENU STARTS AT LEFT GUARD

OL Mike Onwenu started at left guard. As a rookie in 2020, he started all 16 games – 10 at right tackle, three at right guard, two at tackle-eligible and one at left guard. He started at left guard vs, Las Vegas Raiders on Sept. 27, 2020.

JUSTIN HERRON PLAYED AT RIGHT TACKLE

OL Justin Herron entered the game at right tackle after Trent Brown left with an injury in the first quarter. As a rookie in 2021, he started at right tackle in one game at Kansas City on Oct. 5. He made four starts at left tackle and one as a tackle-eligible.

TRENT BROWN STARTED AT RIGHT TACKLE

Trent Brown made his return to the Patriots after two seasons with the Raiders and made his first start at left tackle for the team. In 2018, he started at left tackle in all 16 games and all three postseason games.





PATRIOTS PROJECTED CONTRIBUTORS: OFFENSE

QB 10



MAC JONES | 6-3 | 214 | ALABAMA

- Was the Patriots first-round draft pick in the 2021 NFL Draft out of Alabama. Recorded four 400-plus yards passing performances in Alabama's program history, tied for the most in single-season SEC history. Also earned Alabama's all-time single-season passing yardage with 4,500 in 2020.
- Selected as one of four Heisman Trophy finalists.

RB 37



DAMIEN HARRIS | 5-11 | 213 | ALABAMA

- Third-round draft pick out of Alabama in 2019.
- Averaged 6.4 yards per carry on 477 carries in college to set the Alabama alltime career mark (minimum 400 rushes).
- After only seeing action in two games in 2019, Harris played 10 games in 2020 and led the team in rushing with 691 yards with a 5.04-yard average.

28 RB



JAMES WHITE | 5-10 | 205 |

- Has the most receiving TDs by a running back since 2015 with 18.
- His 25 touchdown receptions in the regular season are second all-time among Patriots running backs behind Larry Garron (26).
- Holds three Super Bowl single-game records for receptions (14), points (20) and

76



ISAIAH WYNN | 6-2 | 310 | GEORGIA

- Drafted 23rd overall in 2018, but missed his rookie season after he was placed
- Started in all 11 games he played in last season before being placed on IR prior to Week 12.



MIKE ONWENU | 6-3 | 350 | MICHIGAN

- Selected in the sixth round of the 2020 NFL Draft and started all 16 games.
- Earned a spot on the PFWA All-Rookie Team and Pro Football Focus ranked him as the eighth-best tackle in the NFL.
- Appeared as a right tackle (10 games), right guard (3 games), left guard (1 game) and tackle-eligible (3 games) in 2020.



DAVID ANDREWS | 6-3 | 300 | GEORGIA

- Signed as a rookie free agent in 2015 and has played in 73 games over seven seasons at center.
- Two-time Super Bowl winner with the Patriots.
- Has been named team captain the last five seasons (2017,-21).
- Was named to the Patriots All-Decade 2010's team at center.

69



SHAQ MASON | 6-1 | 310 | GEORGIA TECH

- Drafted in fourth round of the 2015 draft, 131st overall out of Georgia Tech.
- Started at right guard in three consecutive Super Bowls (LI, LII, LIII).
- Was named to the Patriots All-Decade 2010's team at guard.



TRENT BROWN | 6-8 | 380 | FLORIDA

- Played left and right tackle for two years at Georgia Military College before transferring to University of Florida for his final two collegiate years.
- Won Super Bowl LIIII with the Patriots as the team's starting left tackle.
- Traded to New England this offseason for the second time in his career and is the starting right tackle



HUNTER HENRY | 6-5 | 250 | ARKANSAS

- After spending the first five years of his career in Los Angeles with the Chargers Henry signed with the Patriots this offseason as an unrestricted free agent.
- Coach Belichick has been following Henry's career since the tight end was in high school at Pulaski Academy in Little Rock, Ark., from 2009 to 2013. Belichick has a relationship with Henry's former high school coach, Kevin Kelley.
- Henry will wear No. 85 this season, which is a tribute to his former teammate and legendary tight end, Antonio Gates.



JONNU SMITH | 6-3 | 248 | FLORIDA INT.

- 100th pick in the 2017 NFL Draft by the Tennessee Titans out of Florida Inter-
- Coming off his best NFL season with 41 receptions for 448 yards and eight touchdowns.

JAKOBI MEYERS | 6-2 | 200





- Led the team in receptions (59) and receiving yards (729) last season.
- Played quarterback in high school and threw two touchdown passes in 2020.

NELSON AGHOLOR | 6-0 | 198



Born in Lagos, Nigeria; one of only nine active Nigerian-born players in the NFL.

- Spent four seasons in Philadelphia after being selected by the Eagles in the first round of the 2015 NFL Draft and one season with Las Vegas in 2020.
- Recorded nine receptions for 84 yards for the Eagles in Philadelphia's Super Bowl LII victory over New England.
- Emerged in 2020 with a career-high 876 receiving yards and 8 touchdowns on 67.5% of the offensive snaps for the Las Vegas Raiders.

GUNNER OLSZEWSKI | 6-0 | 190

Played four years at



Bemidji State University as a defensive back before switching to wide receiver in hopes of an NFL tryout.

- Signed by the Patriots in 2019 as a rookie free agent.
- Selected to AP First-Team All-Pro for Special Teams in 2020 after averaging 17.3 yards per punt return with a touchdown.



PATRIOTS PROJECTED CONTRIBUTORS: DEFENSE



DEATRICH WISE JR. | 6-5 | 275 | ARKANSAS

- Selected in the fourth round of the 2017 NFL Draft by the Patriots and re-signed in New England this offseason.
- Became the first Patriot since Chandler, Jones to record a sack in his first two NFI games as a rookie in 2017.
- Has two brothers who play football, Daniel (DT, Washington Football Team practice squad) and Solomon (DB, Alcorn State).



LAWRENCE GUY | 6-4 | 315 | ARIZONA STATE

- Three-time honorable mention All-Pac-10 selection at Arizona State.
- Was named to the Patriots All-Decade team for the 2010's.



DAVON GODCHAUX | 6-3 | 311 LSU

- Fifth-round pick by the Dolphins out of LSU
- Calls former Patriots nose tackle Vince Wilfork a "mentor" after training with him this offseason in South Florida.
- His hometown of Plaguemine, Louisiana honored him in 2017 by making May 9th "Davon Godchaux Day'"



HENRY ANDERSON | 6-6 | 301 | STANFORD

- Five-year collegiate career at Stanford University totaling 17 sacks in 48 games.
- Spent his first three NFL seasons in Indianapolis before being traded to the N.Y. Jets on April 28, 2018.
- Played in all 16 games last season in New York with eight starts and posted a career-high 42 tackles and one blocked punt.



MATT JUDON | 6-23 | 261 | GRAND VALLEY STATE

- Drafted by the Ravens in the fifth round of the 2016 NFL Draft out of Grand Valley State.
- Selected to the Pro Bowl each of the last two seasons.
- Signed with the Patriots this offseason as an unrestricted free agent.
- Chose number 9 in New England to represent his nine siblings.



KYLE VAN NOY | 6-3 | 250 | BRIGHAM YOUNG

- Returned to New England this offseason after spending 2020 playing for the Miami Dolphins.
- Served as captain and tallied six sacks last season.
- Won two Super Bowls with New England in 2016 and 2018.



DONT'A HIGHTOWER | 6-3 | 260 | ALABAMA

- Returns to the Patriots this year after opting out of the 2020 season.
- Nicknamed "Mr. February" for making significant plays in the Patriots' last three Super Bowl victories.
- Played four different positions in high school; tight end, running back, defensive end and linebacker



DEVIN McCOURTY | 5-10 | 195 | RUTGERS

- Named captain every year since 2011, his second season in the NFL.
- Was named to the Patriots 2010's All-Decade team as a safety.
- Has started every game he has played in since entering the NFL.
- Led the team in snaps last season (1051).



ADRIAN PHILLIPS | 5-11 | 210 |

- Led the team in tackles last year (107), his first season with the Patriots.
- An extremely versatile defensive player, Phillips made the Pro Bowl as a special teamer in 2018 with the Chargers.
- Phillips' wife, Camille, is a pediatrician, joining Shahrzad Slater, wife of Matthew Slater, and Michelle Powell, wife of Devin McCourty, as other Patriots wives in the medical field



- Signed as a rookie free agent in March of 2018 of out of Maryland.
- Led the team in interceptions last season with nine, trailing on Miami's Xavier Howard (10) for most in the NFL
- Jackson is second in the NFL with 17 interceptions since entering the NFL in 2018.

KYLE DUGGER | 6-2 | 220

DB 23

Drafted by New England in the second round of the 2020 NFL Draft out of Lenoir-Rhyne.



- Awarded the 2020 Cliff Harris Award, which is given to the best defensive player in NCAA Division II football
- Was the highest drafted defensive back from a Division II school since S Danieal Manning was drafted by Chicago in 2006 in the second round out of Abilene Christian.

JONATHAN JONES | 5-10 | 190

DB 31

Has emerged as a top slot cornerback after



originally signing in New England as a rookie free agent in 2016 out of Auburn.

Played 71% of defensive snaps and 42% of special teams snaps in 2020.



INDIVIDUAL AND TEAMNOTES



ROBERT KRAFT CHAIRMAN 8 CEO

6 1

SUPER BOWL WINS

CONFERENCE TITLES

THE MOST BY ANY SINGLE OWNER IN PRO FOOTBALL HISTORY

FASTEST OWNER IN NFL HISTORY TO REACH

300 WINS

23-YEAR

SEASON TICKET HOLDER
BEFORE BUYING THE TEAM IN 1994

Under Kraft's leadership since he purchased the team in 1994, the Patriots have experienced one of the most dramatic turnarounds in the history of sports.

Kraft has led the two most dominant decades in NFL history in terms of overall wins – 141 (2010-19) and 126 (2000-09).

Kraft is the most successful owner since he purchased the team in 1994 in terms of wins (331), division titles (19), winning percentage (.688), playoff wins (33) and playoff seasons (21).



Since Robert Kraft purchased the team in 1994, the Patriots have experienced one of the most dramatic turnarounds in the history of sports. In his 27 seasons of ownership, he has transformed one of the league's least successful clubs into what many observers view as a model NFL franchise. In the five seasons immediately preceding his purchase (1989-93), the Patriots were a moribund team, winning just 19 of 80 games (.238 pct.), the worst record in the NFL over that span. When he bought the franchise on Jan. 21, 1994, Kraft announced his intention



to bring a championship to New England, a tall order considering the team's previous success rate. But under Kraft's leadership, the Patriots have won more division titles (19), conference crowns (10) and Super Bowl championships (6) than any other NFL team. Additionally, the Patriots have achieved the most winning seasons (23) and are tied with Pittsburgh for the fewest losing seasons (3) since Kraft assumed ownership beginning in 1994. Super Bowl LIII was the 10th Super Bowl appearance since Kraft purchased the team, a period during which no other team has appeared in more than four Super Bowls. In Kraft's 27 seasons, the Patriots have qualified for the playoffs 21 times, more than doubling the franchise's accomplishments during its first 34 seasons, and finished with a winning record 23 times.

SINCE ROBERT KRAFT PURCHASED THE TEAM IN 1994

THE '				
TOTAL VICTORIES SINC	E 1994 (R	EGULAR	SEASO	N)
New England Patriots				
Green Bay Packers				
Pittsburgh Steelers				
TOTAL VICTORIES SINC				
New England Patriots				
Green Bay Packers Pittsburgh Steelers				
Indianapolis Colts				
·				
MOST HOME VICTORIES				
New England Patriots Green Bay Packers				
Pittsburgh Steelers				
Denver Broncos				
WINNING PERCENTAGE	SINCE 19	994 (INC	L. POST	SEASON
TEAM	W	L	T	Pct.
New England Patriots	331	150	0	.688
Pittsburgh Steelers	295	171	2	.632
Green Bay Packers	297	174	2	.630
Indianapolis Colts	268	197	0	.576
PLAYOFF WINNING PER	CENTAGE	E SINCE	1994	
TEAM	W	L	T	Pct.
New England Patriots	33	15	0	.688
Denver Broncos	14 9	9 6	0	.609 .600
Tampa Bay Buccaneers Baltimore Ravens	9 16	11	0	.593
New York Giants	10	7	0	.588
SUPER BOWL CHAMPIC	NOU UDO			
Baltimore Ravens Green Bay Packers Pittsburgh Steelers N.Y. Giants Tampa Bay Buccaneers				2 2
Pittsburgh Steelers N.Y. Giants Tampa Bay Buccaneers CONFERENCE CHAMPIC New England Patriots Pittsburgh Steelers Denver Broncos Los Angeles Rams Green Bay Packers N.Y. Giants San Francisco 49ers Seattle Seahawks DIVISION CHAMPIONSINEE New England Patriots	ONSHIPS HIPS SINC	SINCE 1	994	
Green Bay Packers	ONSHIPS HIPS SINC	SINCE 1	994	
Pittsburgh Steelers N.Y. Giants Tampa Bay Buccaneers CONFERENCE CHAMPIC New England Patriots Pittsburgh Steelers Denver Broncos Los Angeles Rams Green Bay Packers N.Y. Giants San Francisco 49ers Seattle Seahawks DIVISION CHAMPIONSINEE Regiand Patriots	ONSHIPS HIPS SINC	SINCE 1	994	
Pittsburgh Steelers N.Y. Giants Tampa Bay Buccaneers CONFERENCE CHAMPIC New England Patriots Pittsburgh Steelers Denver Broncos Los Angeles Rams Green Bay Packers N.Y. Giants San Francisco 49ers Seattle Seahawks DIVISION CHAMPIONSE New England Patriots Green Bay Packers Pittsburgh Steelers Pittsburgh Steelers Indianapolis Colts	ONSHIPS HIPS SINC	SINCE 1	994	
Pittsburgh Steelers N.Y. Giants Tampa Bay Buccaneers CONFERENCE CHAMPIC New England Patriots Pittsburgh Steelers Denver Broncos Los Angeles Rams Green Bay Packers N.Y. Giants San Francisco 49ers Seattle Seahawks DIVISION CHAMPIONSE New England Patriots Green Bay Packers Pittsburgh Steelers Pittsburgh Steelers Indianapolis Colts	ONSHIPS HIPS SINC	SINCE 1	994	
Green Bay Packers	ONSHIPS HIPS SINC	SINCE 1	994	
Green Bay Packers	ONSHIPS HIPS SINC	SINCE 1	994	
Green Bay Packers	ONSHIPS HIPS SINC	SINCE 1	994	
Pittsburgh Steelers	ONSHIPS HIPS SINC	SINCE 1	994	
PLAYOFF VICTORIES AL ROYN, Giants Pittsburgh Steelers Pittsburgh Pitts	ONSHIPS HIPS SINCE NCE 1994 L TIME (1933-pres	SINCE 1.	994	
PLAYOFF VICTORIES SIL Rooney Family, Pittsburgh Steelers	DINSHIPS HIPS SINCE NCE 1994 L. TIME (1933-presoresent)	SINCE 1:	994	
PLAYOFF VICTORIES AL ROYN, Giants Pittsburgh Steelers Pittsburgh Pitts	DINSHIPS HIPS SINCE NCE 1994 L. TIME (1933-presoresent)	SINCE 1:	994	
Green Bay Packers	DNSHIPS HIPS SINC NCE 1994 L TIME (1933-presoresent) d Patriots (SINCE 1.	994	
Green Bay Packers	DNSHIPS HIPS SINCE NCE 1994 L TIME (1933-presoresent) d Patriots (SINCE 1.	994 	
PLAYOFF VICTORIES SIL New England Patriots Green Bay Packers Pittsburgh Steelers Pittsburgh Steelers Denver Broncos Los Angeles Rams Green Bay Packers N.Y. Giants San Francisco 49ers Seattle Seahawks DIVISION CHAMPIONSE New England Patriots Green Bay Packers PLAYOFF VICTORIES SIL Rooney Family, Pittsburgh Green Bay Packers PLAYOFF VICTORIES AL Rooney Family, Pittsburgh Green Bay Packers (1919-p. Robert Kraft, New England PLAYOFF GAMES PLAYE New England Patriots Green Bay Packers (1919-p. Robert Kraft, New England PLAYOFF GAMES PLAYE New England Patriots Green Bay Packers PLAYOFF GAMES PLAYE New England Patriots Green Bay Packers	DNSHIPS HIPS SINCE L TIME (1933-presoresent) d Patriots (1935-1936)	SINCE 1.	994 	
Green Bay Packers	DNSHIPS HIPS SINCE L TIME (1933-presoresent)d Patriots (SINCE 1	994 sent)	
PLAYOFF VICTORIES SIL New England Patriots Green Bay Packers Pittsburgh Steelers Pittsburgh Steelers Pittsburgh Steelers Denver Broncos Los Angeles Rams Green Bay Packers N.Y. Giants San Francisco 49ers Seattle Seahawks DIVISION CHAMPIONSE New England Patriots Green Bay Packers PLAYOFF VICTORIES SIL Rooney Family, Pittsburgh Green Bay Packers PLAYOFF VICTORIES AL Rooney Family, Pittsburgh Green Bay Packers (1919-p. Robert Kraft, New Englan PLAYOFF GAMES PLAYE New England Patriots Green Bay Packers (1919-p. Robert Kraft, New Englan PLAYOFF GAMES PLAYE New England Patriots Green Bay Packers	DNSHIPS HIPS SINCE L TIME (1933-presoresent)d Patriots (SINCE 1	994 sent)	
Green Bay Packers	DNSHIPS HIPS SINCE NCE 1994 L TIME (1933-presoresent) d Patriots (SINCE 1	994 sent)	
Green Bay Packers	DNSHIPS HIPS SINCE NCE 1994 L TIME (1933-presoresent) d Patriots (1994)	SINCE 1.	994 sent)	
Green Bay Packers	DNSHIPS HIPS SINCE NCE 1994 L TIME (1933-presoresent)d Patriots (DED SINCE	SINCE 1.	994 sent)	

DYNASTY VS. DYNASTY

Of all the great teams throughout the Super Bowl era, the New England Patriots and the San Francisco 49ers have set a standard of extended excellence above all of the others.

49ERS (1981-98)		PATRIOTS (2001-2019)
5	Super Bowl Appearances	9
5	Super Bowl Titles	6
10 in 18 years	Conference Title Games	13 in 19 years
22-11 (.667)	Playoff Record	30-11 (.732)
13	Division Titles	17
16	Playoff Seasons	17
207-72-1 (.741)	Regular Season Record	232-72 (.763)
108	Pro Bowl Selections	94
21 in 18 years	Home Playoff Games	24 in 19 years
13 in 18 years	First-Round Byes	13 in 19 years
4 in 18 years	Playoff One-and-Dones	3 in 19 years
122 (1990-99)	Most Wins in a Decade	141 (2010-19)

Pre-Kraft	Pre-Kraft	Kraft Era
1960-93	1989-93	1994-20
225-276-9	19-61	331-150
.450	.238	.688
0	0	6
1	0	10
3	0	19
6	0	21
4-6		33-15
1	0	27
0-1		23-4
	1960-93 225-276-9 .450 0 1 3 6 4-6	1960-93 1989-93 225-276-9 19-61 .450 .238 0 0 1 0 3 0 6 0 4-6 1 0

WHAT TO LOOK FOR IN 2021

Robert Kraft has 33 career postseason wins as an owner, third most in NFL history behind the Rooney Family in Pittsburgh (36) and the Green Bay Packers (36). Kraft needs three postseason wins in 2021 to match the Rooney family and the Green Bay Packers for the most postseason wins in NFL history.





TEN CONFERENCE TITLES

The 2018 AFC Championship marked the 10th conference championship for Robert Kraft as Patriots owner. His 10 conference crowns are more than any other owner in the Super Bowl Era (since 1966).

MOST CONFERENCE CHAMPIONSHIPS BY AN OWNER IN SUPER BOWL ERA

<i>Owner</i> Robert Kraft	<i>TEAM</i> New England	# 10	SEASONS 1996, 2001, 2003, 2004, 2007	SUPER BOWL APPEARANCES XXXI, XXXVI, XXXVIII, XXXIX,
	•		2011, 2014, 2016, 2017, 2018	XLII, XLVI, XLIX, LI, LII, LIII
Pat Bowlen	Denver	7	1986, 1987, 1989, 1997, 1998,	XXI, XXII, XXIV, XXXII,
			2013, 2015	XXXIII, XLVIII, 50
Jack Kent Cooke	Washington	5	1972, 1982, 1983, 1987, 1991	VII, XVII, XVIII, XXII, XXVI
Al Davis	Oakland/L.A. Raiders	5	1967, 1976, 1980, 1983, 2002	II, XI, XV, XVIII, XXXVII
Eddie DeBartolo	San Francisco	5	1981, 1984, 1988, 1989, 1994	XVI, XIX, XXIII, XXIV, XXIX
Clint Murchison	Dallas	5	1970, 1971, 1975, 1977, 1978	V, VI, X, XII, XIII
Packers Stockholders	Green Bay	5	1966, 1967, 1996, 1997, 2010	I, II, XXXI, XXXII, XLV
Joe Robbie	Miami	5	1971, 1972, 1973, 1982, 1984	VI, VII, VIII, XVII, XIX

A WINNING TRADITION I

Robert Kraft won his 300th game overall as owner of the New England Patriots against Miami on Sept. 30, 2018. Kraft reached the milestone in his 25th NFL season and in his 432nd game, the fastest an owner has reached the milestone. Al Davis of Oakland/Los Angeles accomplished the feat in 495 games (31 seasons) while Pat Bowlen of Denver reached 300 career wins in 501 games (30 seasons).

A WINNING TRADITION II

Kraft's winning percentage with the Patriots (.688) since taking over the team in 1994 is the highest among all owners/ownership groups with at least 200 wins (regular and postseason) with one team. He is one of just four owners with at least 200 wins and a winning percentage over .600.

Owner	Team	Years	Winning Pct.
Robert Kraft	Patriots	1994-present	.688
Eddie DeBartolo, Jr.	49ers	1977-1999	.636
Clint Murchison, Jr.	Cowboys	1960-1983	.634
Joe Robbie	Dolphins	1966-1989	.609
Pat Bowlen	Broncos	1984-2018	.596

ALL-TIME POSTSEASON WINS

Robert Kraft has 33 career postseason wins, which are the third-most in NFL history.

OWNERSHIP	YEARS	WINS
The Rooney Family, Pittsburgh (1933-present)	88	36
Green Bay Packers (1919-present)	102	36
Robert Kraft, New England (1994-present)	27	33
The Mara Family, N.Y. Giants (1925-present)	96	24
Eddie DeBartolo, Jr., San Francisco (1977-1999).	23	22
Al Davis, Oakland/Los Angeles (1972-2011)	40	21
Pat Bowlen, Denver (1984-2018)	35	21

KRAFT PASSES OTHER OWNERS

The Patriots have 331 wins overall under Robert Kraft. He has produced more victories than every other Patriots owner combined. Under Kraft, the Patriots are 331-150 overall since he purchased the team in 1994. Kraft's predecessors in the owner's office went 225-276-9 in the 34 years prior to his purchase of the team.

CONTINUITY BREEDS SUCCESS

New England is the first team in NFL history to win six Super Bowls with the same owner (Robert Kraft), head coach (Bill Belichick) and quarterback (Tom Brady).

PATRIOTS IN THE PLAYOFFS

The Patriots have qualified for the playoffs 27 times in their 61-year history. Twenty-one of those playoff berths have come in the 27 seasons since Robert Kraft purchased the team in 1994, a dramatic contrast to the six total playoff berths the team earned in its first 34 years of existence. The Patriots have won 22 division crowns, including 17 in the last 20 seasons and 19 of which have come since Robert Kraft's purchase in 1994.

PATRIOTS PLAYOFF SEASONS (27)

Year	How Qualified	Seed	Rec.	Result
2019	Division Champions	3	0-1	Wild Card Round
2018	Division Champions	2	3-0	Super Bowl Champions
2017	Division Champions	1	2-1	AFC Champions
2016	Division Champions	1	3-0	Super Bowl Champions
2015	Division Champions	2	1-1	AFC Championship Game
2014	Division Champions	1	3-0	Super Bowl Champions
2013	Division Champions	2	1-1	AFC Championship Game
2012	Division Champions	2	1-1	AFC Championship Game
2011	Division Champions	1	2-1	AFC Champions
2010	Division Champions	1	0-1	AFC Divisional Round
2009	Division Champions	3	0-1	Wild Card Round
2007	Division Champions	1	2-1	AFC Champions
2006	Division Champions	4	2-1	AFC Championship Game
2005	Division Champions	4	1-1	AFC Divisional Round
2004	Division Champions	2	3-0	Super Bowl Champions
2003	Division Champions	1	3-0	Super Bowl Champions
2001	Division Champions	2	3-0	Super Bowl Champions
1998	Wild Card	6	0-1	Wild Card Round
1997	Division Champions	3	1-1	AFC Divisional Round
1996	Division Champions	2	2-1	AFC Champions
1994	Wild Card	5	0-1	Wild Card Round
1986	Division Champions	3	0-1	AFC Divisional Round
1985	Wild Card	5	3-1	AFC Champions
1982*	16-Team Format	7	0-1	First Round
1978	Division Champions	2	0-1	AFC Divisional Round
1976	Wild Card	4	0-1	AFC Divisional Round
1963	Division Champions		1-1	AFL Championship Game

*-Strike Year | Bold indicates Kraft era

37-21 Record

Now England

A MODEL OF CONSISTENCY

Since Kraft took ownership of the team in 1994, the Patriots have had just three head coaches - Bill Parcells (1994-96), Pete Carroll (1997-99) and current head coach Bill Belichick (2000-present). The only team with fewer head coaches since 1994 is the Pittsburgh Steelers, who have had two: Bill Cowher (1992-2006) and Mike Tomlin (2007-present).

FEWEST HEAD COACHES SINCE 1994

Pittsburgh	2
New England	3
Baltimore Ravens*	3
NFL average	7.4

AFC EAST HEAD COACHES SINCE 1994

New England	J
N.Y. Jets	10
Buffalo	10
Miami	12

*Since 1996



PATRIOTS

- The New England Patriots enter 2021 tied with the Pittsburgh Steelers for the most Super Bowl wins in the NFL with six.
- The Patriots have played in 11 Super Bowls, the most by any team in NFL history.
- The Patriots are third in NFL history with 15 Conference Championship Game appearances, one behind the 16 by Pittsburgh and San Francisco.
- The New England Patriots enter the 2021 season with 37 postseason victories, the most in NFL history. Pittsburgh is second with 36 playoff wins all-time.
- The New England Patriots earned seven No. 1 seeds, behind Denver (8) and San Francisco (9) since playoff seeding began in 1975.
- The Patriots earned a first-round playoff bye an NFL-best 14 times since the current playoff format was instituted in 1990. Pittsburgh and San Francisco are second with nine byes since 1990. New England is the only team in NFL history with nine straight first-round byes (2010-18).
- The Patriots have played in 58 postseason games, fourth-most in NFL history behind Dallas (63), Pittsburgh (62) and Green Bay (60).
- The Patriots need to play in two more postseason games in 2021 to become the fourth NFL team to play in 60 postseason games.
- The Patriots are second with 13 seasons of 12 wins since 1970, behind San Francisco's 14 seasons with 12 victories.





- New England has won 13 games in a single season seven times in franchise history. Only San Francisco has more 13-win seasons with 10.
- The New England Patriots have won 14 or more games in a season five times, most in NFL history. San Francisco is second with four 14-win seasons.
- New England has 27 undefeated months since 2000, most in the NFL over that span. Indianapolis is second with 17 undefeated months during that time.
- The Patriots enter the 2021 season with 34 winning seasons since 1970, second all-time behind Pittsburgh's 37.
- The Patriots enter the 2021 season with 556 total victories, the third-most wins since 1960, behind the 569 wins by Pittsburgh and the 561 wins by Dallas.
- New England has played in 991 games in franchise history (regular season and playoffs combined) and will play game No. 1,000 in Week 10.
- With rookie free agent K Quinn Nordin making the 53-man roster in 2021, the Patriots have now had a rookie free agent make the opening day roster for the 18 straight seasons, the third-longest streak in the NFL. The L.A. Chargers have had a rookie free agent make their opening day roster for 25 straight seasons and Indianapolis has had a rookie free agent make their opening day roster for 23 straight seasons.
- The Patriots have finished in the top 10 for fewest points allowed in each of the last nine seasons (2012-2020) and need to accomplish the feat in 2021 to tie Tampa Bay, who became the last team to reach 10 straight seasons (1996-2005) for the fewest points allowed.



PATRIOTS 2020 TEAM 8 INDIVIDUAL RANKINGS

CATEGORY	#	LEAGUE/YEAR	RANK
Penalties (Ranked least to most)	62	NFL in 2020	1st
Penalties (Ranked least to most)	62	Team History	2nd
Penalties (Ranked least to most)	62	NFL History	T-6th

TEAM OFFENSE

CATEGORY	#	LEAGUE/YEAR	RANK
Rushing First Downs	143	NFL in 2020	2nd
Rushing First Downs	136	Team History	5th
Rushing Yards	2,346	NFL in 2020	4th
Rushing Yards	2,346	Team History	4th
Rushing Yards Per Game	146.6	NFL in 2020	4th
Rushing Yards Per Game	146.6	Team History	7th
Rushing Touchdowns	20	NFL in 2020	T-6th
Rushing Touchdowns	20	Team History	T-7th
Rushing Average	4.67	NFL in 2020	8th
Rushing Average	4.67	Team History	4th
10+ Yard Rushes	62	NFL in 2020	7th
Completion Percentage	64.3	Team History	9th

TEAM DEFENSE

CATEGORY	#	LEAGUE/YEAR	RANK
Interceptions	18	NFL in 2020	T-1st

CATEGORY	#	LEAGUE/YEAR	RANK
Punt Return Yards Allowed	71	NFL in 2020	2nd
Punt Return Yards Allowed	71	Team History	1st
Opponent Punt Returns	12	NFL in 2020	1st
Opponent Punt Returns	12	Team History	2nd

CATEGORY	#	LEAGUE/YEAR	RANK
Net Punt Average	45.6	NFL in 2020	1st
Net Punt Average	45.6	Team History	1st
Net Punt Average	45.6	NFL History	2nd
Gross Punting Average	48.7	Team History	1st
Gross Punting Average	48.7	NFL in 2020	4th
Punts Inside Opponent 20	31	NFL in 2020	2nd
Punts Inside Opponent 20	31	Team History	T-2nd

CATEGORY	#	LEAGUE/YEAR	RANK
Special Teams Tackles	14	NFL in 2020	T-3rd

CATEGORY	#	LEAGUE/YEAR	RANK
Consecutive FG Made	26	Team History	2nd

CATEGORY	#	LEAGUE/YEAR	RANK
Rushing Average (100 att)	5.04	NFL in 2020	9th
Rushing Average (100 att)	5.04	Team History	4th

CATEGORY	#	LEAGUE/YEAR	RANK
Interceptions	9	NFL in 2020	2nd
Interceptions	9	Team History	T-3th
Total Takeaways	11	NFL in 2020	1st

QB CAM NEWTON

CATEGORY	#	LEAGUE/YEAR	RANK
Rushing Touchdowns	12	QBs in 2020	1st
Rushing Touchdowns	12	QBs in Team History	T-1st
Rushing Yards	592	QBs in 2020	3rd
Rushing Yards	592	QBs in Team History	1st

WR/PR GUNNER OLSZEWSKI

CATEGORY	#	LEAGUE/YEAR	RANK
Punt Return Average	17.3	NFL in 2020	1st
Punt Return Average	17.3	Team History	1st
Punt Return Average	17.3	NFL History	2nd
Punt Return Yards	346	NFL in 2020	1st

CATEGORY	#	LEAGUE/YEAR	RANK
Receptions	49	Running Backs in 2020	T-9th
Receiving Yards	375	Running Backs in 2020	8th



PATRIOTS PRO BOWL 8 ALL-PRO SELECTIONS

THREE PATRIOTS SELECTED TO NFL PRO BOWL ; THREE NAMED TO THE AP ALL-PRO TEAM

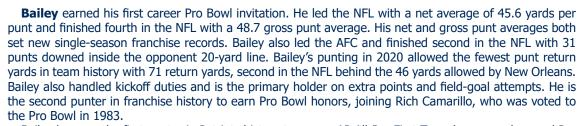


1ST PRO BOWL SELECTION 1ST ALL-PRO SELECTION



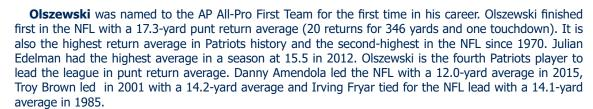
Punter Jake Bailey, cornerback Stephon Gilmore and special teams captain Matthew Slater were selected to represent the New England Patriots in the 2021 NFL Pro Bowl. Due to COVID-19, the 2021 NFL Pro Bowl was held as a week-long virtual event instead of a football game between conference all-stars.

Bailey and WR Gunner Olszewski were named to the Associated Press (AP) All-Pro First Team. They also earned All-NFL Team honors from Pro Football Weekly and were named to the All-AFC Team by the Pro Football Writers Association (PFWA). Slater earned AP All-Pro Second Team honors. Olszewski was selected as a punt returner. Additionally, offensive lineman Mike Onwenu earned a spot at guard on PFWA's All-Rookie Team.



Bailey became the first punter in Patriots history to garner AP All-Pro First Team honors and second Patriots punter to earn All-Pro accolades. Rich Camarillo was named to the AP All-Pro Second Team in 1983.

Gilmore earned his fourth career Pro Bowl and his third consecutive with the Patriots. The nine-year veteran started all 11 games he played at cornerback in 2020 and totaled 37 tackles, one interception, three passes defensed and one forced fumble. In 2019, Gilmore earned the Associated Press NFL Defensive Player of the Year honors. He led the NFL with 20 passes defensed and tied for the league with six interceptions.




Onwenu started all 16 games at four different positions - 10 at right tackle, three at right guard, two as tackle-eligible tight end and one at left guard. The sixth-round draft pick out of Michigan played over 90 percent of the offensive snaps on the season and showed his versatility once injuries to other players forced him to change positions throughout the season.

Slater was named to his ninth career Pro Bowl as a special teams player, extending his record for most special teams Pro Bowl honors in NFL history. Steve Tasker is second with seven. Slater is tied with John Hannah for the second-most Pro Bowl selections in franchise history, behind the 14 by Tom Brady. The former fifth-round draft pick out of UCLA earned a roster position with the Patriots as a rookie in 2008 with his contributions on special teams. Entering the 2011 season, teammates elected him as their special teams captain. That year, he was also selected to his first Pro Bowl. Since then, he has earned special teams captain honors to start each season and been voted to the Pro Bowl at season's end every year except 2018. Slater has led the Patriots in special teams tackles for seven of his 12 seasons and had seven special teams tackles in 2020.

Slater also earned AP All-Pro Second-Team honors as a special teamer for the second time in his career (2017). He also garnered First-Team accolades in 2016 and 2019, making 2020 his fourth career appearance as an All-Pro.



STFPHON **GILMORE 4TH PRO BOWL SELECTION**



1ST ALL-PRO SELECTION




MIKF **ONWENU** PFWA ALL-ROOKIE TEAM



9TH PRO BOWL SELECTION 4TH ALL-PRO SELECTION

2021 TEAM NOTES

2021 TEAM CAPTAINS



THE NEW ENGLAND PATRIOTS 2021 TEAM CAPTAINS WERE ELECTED BY THEIR TEAMMATES

OFFENSE

C David Andrews and RB James White

DEFENSE

· LB Dont'a Hightower and DB Devin McCourty

SPECIAL TEAMS

· WR Matthew Slater

Devin McCourty and Matthew Slater were chosen captains for the 11th consecutive season. Andrews is a captain for the fifth straight year, and Hightower and White were elected for the fourth time.

DIFFERENT POSITIONS

SIX PATRIOTS BEGAN THEIR COLLEGE CAREERS PLAY-ING A DIFFERENT POSITION:

JAKOB JOHNSON – Moved from a college linebacker and tight end at Tennessee to an NFL fullback.

BRANDON KING – Moved from safety and defensive end at Auburn to a linebacker while.

JAKOBI MEYERS – Moved from a quarterback during his first year at North Carolina State to a wide receiver.

GUNNER OLSZEWSKI – Moved from a defensive back at Bemidji State to an NFL wide receiver and kick/punt returner.

MIKE ONWENU – Onwenu began his collegiate career at Michigan as a defensive lineman before switching to offensive line following his freshman season.

RONNIE PERKINS – Perkins moved from a defensive lineman at Oklahoma to an NFL linebacker.

GONE AND BACK

26 players have had two stints with New England since 2000 (on the active roster with the Patriots for at least one game in each stint; on the active roster with another team for at least one game in between). That is tied with the Seattle for the most in that category. In 2021, the Patriots have four such players returning for a second stint: Trent Brown, Ted Karras, Harvey Langi and Kyle Van Noy.

PLAYERS WITH MULTIPLE STINTS IN NEW ENGLAND

Player	Years
Tully Banta-Cain	2003-06, 2009-10
Caleb Benenoch	2019, 2020
Martelllus Bennett	2016, 2017
LeGarrett Blount	2013, 2014-16
Brandon Bolden	2012-17, 2019-21
Deion Branch	
Chad Brown	2005, 2007
Trent Brown	2018, 2021
Andre Carter	
Patrick Chung	2009-12, 2014-19
Thomas Clayton	
Michael Cloud	2003, 2005
Jamie Collins	2013-16, 2019
Jonathan Freeny	2015-16, 2017
Brian Hoyer	
Ted Karras	
Harvey Langi	2017, 2021
Steve Maneri	
Jordan Richards	2015-17, 2019
Mike Rivera	2012, 2012
Guss Scott	2005, 2006
Donté Stallworth	2007, 2012
Maugaula Tuitele	2000-01, 2002
Kyle Van Noy	2016-19, 2021
Ken Walter	
Ben Watson	2004-09 2019

COLLEGE TEAMMATES REUNITING

The Patriots drafted two players from Alabama (QB Mac Jones and DL Christian Barmore) with their first two picks and drafted two players from Oklahoma with their next two picks (LB Ronnie Perkins and RB Rhamondre Stevenson) in the 2021 NFL Draft. It is the first time in team history that the Patriots drafted two players from the same school followed by two players from the same school in a single draft. Since 1970, the only other team to have two picks from one school followed by their next two picks from one school was the 1992 Los Angeles Rams who drafted DE Sean Gilbert (Pittsburgh) in the first round followed by DB Steve Israel (Pittsburgh) in the second round and then used two third-round picks for DL Marc Boutte (LSU) and WR Todd Kinchen (LSU).



Christian Barmore (left) and Mac Jones (right) at the 2021 NFL Draft



2020 TEAM NOTES

OFFENSE

PUT A RUSH ON THAT

The Patriots finished fourth in the NFL with 2,346 rushing yards in 2020, the fourth-highest single-season rushing total in team history.

MOST RUSHING YARDS IN A SEASON IN PATRIOTS HISTORY

Season	Attempts	Yards	Average/Gm
1978	671	3,165	197.8
1976	591	2,948	184.3
1983	538	2,605	162.8
2020	502	2,346	146.6
1985	565	2,331	145.7
1977	603	2,303	164.5

The Patriots finished the season with 4.67 yards per rushing attempt in 2020, the fourth-highest average in team history.

HIGHEST RUSHING AVERAGE IN A SEASON IN PATRIOTS HISTORY

Season	Attempts	Yards	Average/Rush
1976	591	2,948	4.99
1983	538	2,605	4.84
1978	671	3,165	4.72
2020	502	2,346	4.67
1962	432	1,970	4.56

The Patriots scored 20 rushing touchdowns in 2020, tied for seventh-most in a single season in team history and tied for sixth in the NFL in 2020.

MOST RUSHING TDS IN A SEASON IN PATRIOTS HISTORY

Season	
1978	30
2012	25
1976	24
1981	23
2008	21
1974	21
2020	20
2006	20

THE PATRIOTS OFFENSE HAS ECLIPSED

200 YARDS RUSHING IN A SINGLE GAME 16 TIMES

UNDER BILL BELICHICK



- The Patriots rushed for 217 yards in Week 1 vs. Miami in 2020 and for 250 yards in Week 3 vs. Las Vegas. The Patriots have also rushed for 200 yards twice in a single season under Belichick in 2004, '08, '10, '12, '14 and '18.
- The Patriots 6.59 yards per carry average vs. Las Vegas in Week 3 was their highest since 7.06 vs. Green Bay on Dec. 19, 2010. It marked the 11th time under Bill Belichick that the Patriots have averaged at least six yards per carry in a single game.

PENALTY-FREE FOOTBALL

The Patriots committed an NFL-low 62 penalties in 2020, tied for sixth-fewest in a 16-game season.

FEWEST PENALTIES IN A 16-GAME SEASON

Season	Team	Penalties
2012	Atlanta Falcons	55
2008	New England Patriots	57
2010	Atlanta Falcons	58
2007	Seattle Seahawks	59
1992	New Orleans Saints	60
2020	New England Patriots	62
2001	New York Jets	62
1991	Miami Dolphins	62

DEFENSE

- The Patriots defense scored two touchdowns in 2020. S Devin Mc-Courty returned an interception 43 yards for a score in Week 2 at Seattle and DL Deatrich Wise Jr. recovered a strip-sack fumble in the end zone for his first career TD in the Week 3 win vs. Las Vegas.
- The Patriots have scored 11 non-offensive touchdowns since the start
 of the 2019 season, most in the NFL during that span. In 2019, the Patriots had seven non-offensive touchdowns two fumbles, two blocked
 punts, and three interceptions for touchdowns. The Patriots record for
 most non-offensive touchdowns in a single season is nine in 1961 and
 2010.

PICKING OFF THE COMPETITION

The 2020 Patriots defense tied for the NFL lead with Miami, New Orleans, and Pittsburgh with 18 interceptions. The 2019 Patriots defense led the NFL with 25 interceptions; the team record of 31 interceptions was set in 1964.

LIMITING OFFENSES

The 2020 New England Patriots finished 7th in the NFL for fewest points allowed with 22.1 points allowed per game. The Patriots have finished in top 10 in fewest points allowed in each of the last nine seasons, which is the longest current streak. The last team to do that in nine or more consecutive seasons is Tampa Bay (10 straight from 1996 to 2005).

A SHUTDOWN SHUTOUT

The Patriots earned their 29th shutout in franchise history and 12th under Bill Belichick in the 45-0 victory over the L.A. Chargers (12/6/20). New England has scored three 30-plus point road shutout wins over the last two seasons: a 43-0 win at Miami (9/15/19), a 33-0 win at N.Y. Jets (10/21/19) and the 45-0 victory over the Chargers in Week 13.

SPECIAL TEAMS

BAILEY REALLY BOOTED IT IN 2020

Jake Bailey's punting in 2020 allowed a total of 71 punt return yards on 12 returns. It marked the fewest punt return yards allowed by the Patriots in team history and the sixth-fewest punt return yards allowed in a season in NFL history. The 12 punt returns allowed were second in NFL and team history, behind the 11 by New England in 2008.

FEWEST PR YARDS ALLOWED IN A 16-GAME SEASON

Season	Team	PR Yards Allowed
2020	New Orleans	46
2008	Atlanta	49
1991	Buffalo	53
1997	Atlanta	55
2018	New Orleans	60
2020	New England	71

FEWEST PR YARDS ALLOWED IN TEAM HISTORY

Season	PR Yards Allowed
2020	71
2007	75
2017	105
2001	124
2016	134
1973	152

FEWEST PUNT RETURNS ALLOWED IN A 16-GAME SEASON

Season	Team	Punt Returns Allowed
2008	New England	11
2020	New England	12
2018	New Orleans	12
2018	L.A. Rams	12
2007	New England	14

A SPECIAL NIGHT FOR SCORING

The Patriots scored two touchdowns on special teams at the L.A. Chargers on Dec. 6, 2020. WR Gunner Olszewski scored on a 70-yard punt return and DB Cody Davis blocked a field goal that was returned 44 yards for a touchdown by DB Devin McCourty. It marked the third game under Bill Belichick and fifth time since the 1970 AFL-NFL merger that the Patriots have scored twice in a single game on special teams. Both special teams scores occurred in the second quarter, the second time in team history that has occurred. New England also scored multiple special teams touchdowns in a single quarter at Baltimore on Nov. 23, 1980 (4th Quarter).

MULTIPLE ST SCORES IN A GAME UNDER BELICHICK

The Patriots also scored two special teams touchdowns at Chicago (10/21/18) with a 95-yard kickoff return by WR Cordarrelle Patterson and a 29-yard return of a blocked punt by LB Kyle Van Noy.

On Oct. 4, 2010, at Miami, WR Brandon Tate returned a kickoff 103 yards for a score and CB Kyle Arrington returned a blocked field goal 35 yards for a touchdown.

A RARE OCCURRENCE

In the Week 13 win over the L.A. Chargers (12/6/20), the Patriots became the sixth team in NFL history with both a punt returned for a touchdown and a blocked field goal returned for a touchdown in the same game. It was the first such occasion since Baltimore achieved the feat in Week 12 of the 2015 season

ARCHIVED TEAM NOTES

TWO DECADES OF DOMINANCE

The Patriots finished the 2010s with 125 regular season and 16 postseason wins (141 total), the most ever in a single decade.

TEAMS OF THE DECADES

Team	Years	Reg. Season	Postseaso	n Total
New England	2010-19	125-35 (.781)	16-7 (.696)	141-42 (.770)
New England	2000-09	112-48 (.700)	14-4 (.778)	126-52 (.708)
Indianapolis	2000-09	115-45 (.719)	9-8 (.529)	124-53 (.701)
San Francisco	1990-99	113-47 (.706)	9-7 (.563)	122-54 (.693)

TRIUMPH IN THE 2000S

The Patriots record of 274-104 (.725) since Bill Belichick became head coach in 2000 is the best in the NFL over that span.

BEST RECORDS SINCE 2000 (INCLUDING POSTSEASON)

Team	W	L	T	Pct.
New England	274	104	0	.725
Pittsburgh	233	128	2	.645
Green Bay	224	139	2	.616
Indianapolis	221	143	0	.607
Baltimore	217	147	0	.596

AFC EAST SUPREMACY

The New England Patriots own a 94-29 (.764) record in regular season AFC East games since the beginning of the 2001 season, compiling the best intra-division record of any team in the NFL.

NFL'S TOP DIVISIONAL RECORDS SINCE 2001

Team	W	L	T	Pct.
New England	94	29	0	.764
Pittsburgh	86	37	1	.698
Green Bay	83	37	2	.688
Indianapolis	83	39	0	.680

AFC EAST DIVISIONAL RECORDS SINCE 2001

Team	W	L	T	Pct.	Div. Titles	Years
New England	94	29	0	.764	17	2001, 03-07, 09-19
Miami	53	70	0	.431	1	2008
N.Y. Jets	50	72	0	.410	1	2002
Buffalo	49	73	0	.402	1	2020

The New England Patriots have won 16 division titles and have 16 playoff berths since realignment in 2002, most in the NFL.

MOST DIVISION TITLES SINCE 2002 REALIGNMENT

Division Titles	Playoff Berths
16	16
11	14
9	14
	14
9	12
	11
	16



MOST DIVISION TITLES IN A DECADE

The New England Patriots won 10 division titles in the 2010s, the most ever by a team in a single decade. The Patriots also won 11 straight division crowns overall from 2009-19, an NFL record.

MOST DIVISION TITLES IN A DECADE

Team	Decade	Division Titles
New England	2010-19	10
Minnesota	1970-79	8
New England	2000-09	7
San Francisco	1980-89	7
Dallas	1970-79	7
L.A. Rams	1970-79	7
Pittsburgh	1970-79	7
Cleveland	1950-58	7

ALL-TIME WINNING SEASONS

The Patriots have 34 seasons since the 1970 merger in which the team has finished above .500, second only to the Pittsburgh Steelers (37). New England also had 19 consecutive winning seasons from 2001-19, the second longest streak in NFL history.

MOST WINNING SEASONS SINCE THE 1970 MERGER

Team	Seasons
Pittsburgh	37
New England	34
Dallas	33
Minnesota	31
Miami	31
Denver	29

MOST WINNING SEASONS SINCE 2001

Team	Seasons
New England	19
Pittsburgh	15
Green Bay	15
Seattle	15
Baltimore	14
Indianapolis	14
Philadelphia	13

MOST CONSECUTIVE SEASONS AT .500

MOST CONSECUTIVE SEASONS WITH A .500 RECORD OR BETTER

Team	Seasons	Consecutive Seasons
Dallas	1965-85	21
New England	2001-19	19
Cleveland	1957-73	17

17 STRAIGHT 10-WIN SEASONS

New England reached at least 10 regular season wins for 17 consecutive seasons (2003-19), most in the NFL since the 1970 merger.

MOST CONSECUTIVE 10-WIN SEASONS

Team	Years	Consec. Seasons w/10+ Wins
New England	2003-19	17
San Francisco	1983-18	16
Indianapolis	2002-10	9
Dallas	1975-81	7

TEN STRAIGHT 11-WIN SEASONS

The Patriots won 11 games 21 times in team history, including an NFL record 10 consecutive seasons from 2010-19. The Patriots have had 11 or more wins 16 times in Robert Kraft's 27 seasons of ownership after having only four 11-win seasons prior to Kraft purchasing the team (1976, '78. '85 & '86).

MOST 11-WIN SEASONS SINCE 1970 MERGER

Team	11+ Win Seasons
New Englan	d21
Pittsburgh	18
Dallas	17
San Franciso	co16
Denver	15

MOST CONSECUTIVE 11-WIN SEASONS

Team	Years	Consec. Seasons w/11+ Wins
New England	2010-19.	10
Indianapolis	.2003-09	7
Dallas	1976-81	6
San Francisco	. 1994-98	5

SEASONS WITH A DOZEN W'S

The Patriots have 13 seasons of 12 or more wins since 1970, second-most in the NFL over that span.

MOST 12-WIN SEASONS SINCE 1970 MERGER

Team	12+ Win Seasons
San Francisco	14
New England	13
Dallas	12
Denver	11
Pittsburgh	11

FLOATING ABOVE .500

Since 2001, the New England Patriots have held a record below .500 for only 24 weeks, fewest in the NFL over that span.

FEWEST WEEKS UNDER .500 SINCE 2001

Team	Weeks Under .500
New England	24
Pittsburgh	63
Baltimore	68
Green Bay	71
-	89

MOST WINS AMONG ORIGINAL AFL TEAMS

The Patriots have the most overall wins among the original eight AFL teams.

OVERALL VICTORY TOTAL OF ORIGINAL AFL TEAMS (INCLUDING PLAYOFFS)

Team	W	L	T
New England	556	426	9
Denver	512	453	10
Kansas City	511	445	12
Las Vegas	507	459	11
L.A. Chargers	472	480	11
Tennessee	468	498	6
Buffalo	454	505	8
N.Y. Jets	422	528	8

TOP 3 IN WINS SINCE 1960

Since the Patriots franchise began play in 1960, they have the third-most wins in professional football.

MOST WINS IN PRO FOOTBALL SINCE 1960 (INCLUDING PLAYOFFS)

Team	W	L	T
Pittsburgh Steelers	569	413	10
Dallas Cowboys	561	427	6
New England Patriots	556	426	9
Green Bay Packers	554	417	15

NFL'S BEST AT HOME

Since Gillette Stadium opened in 2002, the Patriots own the NFL's best home record. The Patriots hold a 126-27 (.824) record at home in regular season games and a 145-31 (.824) record including playoffs. The Patriots are an NFL-best 189-55 at home since 1994, the year Robert Kraft purchased the team.

BEST HOME RECORDS SINCE 2002 (INCLUDING PLAYOFFS)

Team	W	L	T	Pct
New England	145	30	0	.829
Pittsburgh	116	47	1	.710
Seattle	116	48	0	.707

ROAD WARRIORS

Since the start of the 1994 season when Robert Kraft purchased the team, the Patriots have the best regular season road record in the NFL. New England has finished undefeated on the road twice (2007 and 2016).

BEST ROAD RECORDS SINCE 1994

Team	W	L	T	Pct
New England	132	84	0	.611
Pittsburgh	121	95	1	.560
Green Bay	112	105	0	.516
Indianapolis	110	106	0	.509

WINNING THE CLOSE ONES

Since 2001, New England owns the NFL's best record (including postseason) in games decided by three points or fewer. New England is 7-2 in those close games in the playoffs.

BEST RECORD IN GAMES DECIDED BY 3 POINTS OR FEWER SINCE 2001 (INCLUDING PLAYOFFS)

Team	W	L	T	Win Pct
New England	44	21	0	.677
Indianapolis	50	28	0	.641
Seattle	47	34	1	.579
Denver	43	35	0	.551
Tennessee	46	38	0	.548
N.Y. Jets	36	30	0	.545
New Orleans	44	37	0	.543

INTER-CONFERENCE RECORD

The New England Patriots own a 59-17 (.776) record vs. NFC teams since realignment in 2002, the best inter-conference record in the NFL during that time.

NFL'S BEST INTER-CONFERENCE RECORD SINCE 2002

Team	W	L	T	Pct.
New England	59	17	0	.776
Pittsburgh	51	24	1	.678
Indianapolis	49	28	0	.636
Baltimore	47	29	0	.618

MODEL OF CONSISTENCY

The New England Patriots have had only one head coach since 2000, showing a level of stability unparalleled in the AFC East.

HEAD COACHES IN AFC EAST SINCE 2000

Team	Head Coaches
New England	1
N.Y. Jets	7
Buffalo	10
Miami	10

OFFENSE

400-POINT SEASONS

The Patriots set an NFL record with 13 straight seasons of at least 400 total points (2007-19). The Chargers previously held the record by scoring at least 400 points in eight consecutive seasons from 2004-11. New Orleans has a current streak of 10 straight seasons with 400 points (2011-20).

PROTECTING THE BALL

Since 2008, the Patriots lead the NFL with 84 regular season games without turning the ball over. The Patriots are 73-11 in those games.

ZERO TURNOVER GAMES (SINCE 2008)

New England	84
Green Bay	81
Kansas City	70
Seattle	63
Indianapolis	60
San Francisco	59
Baltimore	58

BALL SECURITY PAYS OFF

Since 2001, the Patriots are an NFL-best 146-28 when not throwing an interception.

ZERO INT GAMES

Team	Games with No Ints	W-L-T	Win Pct.
New England	174	146-28-0	839
Kansas City	160	110-50-0	688
Green Bay	158	. 128-28-2 .	815
Seattle	151	111-39-1	738
Jacksonville	145	82-63-0	566

RUSH TO VICTORY

Since 2000, New England is 53-4 in the regular season when a Patriot reaches 100 yards rushing. The only losses during the Bill Belichick era came in a 29-28 loss at Miami (12/20/04) when Corey Dillon rushed for 121 yards, at Kansas City (10/05/20) when Damien Harris had 100 yards rushing in a 26-10 loss, a 24-21 defeat at Buffalo (11/01/20) when Harris had 102 yards rushing and vs. Miami (9/12/21) when Harris had 100 yards.

DEFENSE

FORCING THE ISSUE

The Patriots lead the NFL with a plus-227 turnover margin since 1994.

NFL TURNOVER MARGIN SINCE 1994

New England	+227
Kansas City	+163
Green Bay	+114



SPECIAL TEAMS

MOST BLOCKED KICKS SINCE 2014

The Patriots lead the NFL lead with 20 blocked kicks since 2014.

New England	20 (9 FGs, 3 XPs & 8 Punts)
Philadelphia	19
Denver	16
Miami	16
Raltimore	15







REGULAR SEASON HOME RECORD SINCE 2002

Team	W	L	T	Pct.
New England	126	27	0	.824
Baltimore	111	41	0	.730
Pittsburgh	109	42	1	.720
Green Bay	108	42	2	.717
Seattle	106	46	0	.697
Indianapolis	106	47	0	.693

HOME PLAYOFF RECORD SINCE 2002

Team	W	L	Pct.
Seattle	10	2	.833
San Francisco	5	1	.833
New England	19	4	.826
New England New Orleans	19 7	4 2	.826 .778

HOME RECORD SINCE 2002 (INCLUDING PLAYOFFS)

Team	W	L	T	Pct.
New England	145	31	0	.824
Baltimore	113	45	0	.715
Pittsburgh	116	47	1	.710
Seattle	116	48	0	.707
Green Bay	115	48	2	.703

HOME RECORD AFTER HALLOWEEN SINCE 2002 (INCLUDING PLAYOFFS)

Team	W	L	T	Pct.
New England	83	20	0	.806
Baltimore	70	26	0	.729
Indianapolis	71	28	0	.717
Pittsburgh	68	28	1	.706
Seattle	71	30	0	.703

HOME RECORD VS. NFC SINCE 2002

Team	W	L	T	Pct.
New England	30	8	0	.789
Baltimore	30	8	0	.789
Pittsburgh	29	8	1	776

HOME RECORD VS. DIVISIONAL OPPONENTS SINCE 2002

W	L	T	Pct.
48	10	0	.828
44	13	0	.772
43	14	0	.754
40	15	2	.719
40	17	0	.702
	48 44 43 40	48 10 44 13 43 14 40 15	48 10 0 44 13 0 43 14 0 40 15 2

POINT DIFFERENTIAL AT HOME SINCE 2002 (INCLUDING PLAYOFFS)

Team	Point Differential
New England	1,847
Green Bay	1,212
Baltimore	1,212
Pittsburgh	1,128
Seattle	1,107

POINTS ALLOWED PER GAME AT HOME SINCE 2002 (INCLUDING PLAYOFFS)

Team	Point Average
Baltimore	17.0
New England	17.6
Seattle	19.0
Pittsburgh	19.2
Philadelphia	19.5
Green Bay	19.5

POINTS SCORED PER GAME AT HOME SINCE 2002 (INCLUDING PLAYOFFS)

,	
Team	Point Average
New England	28.1
New Orleans	28.1
Green Bay	27.0
Pittsburgh	25.8
Seattle	25.7
L Δ Chargers	25.5



TEAM

6

The Patriots opened and then will close the season with Miami, marking the sixth time in team history that the team will open and close the season against the same opponent. It also happened in 2003 and 2013 against Buffalo, 1974 and 1987 against Miami and 1981 against the Baltimore Colts.

9

The Patriots have finished in top 10 in fewest points allowed in each of the last nine seasons, which is the longest current streak. The last team to do that in 9 or more consecutive seasons is Tampa Bay (10 straight from 1996 to 2005).

11

J.C. Jackson led the NFL with 11 total takeaways (nine interceptions and two fumble recoveries) in 2020.

12

Jake Bailey's punting in 2020 allowed 12 returns, the second fewest punt returns allowed in a 16-game season in team history, behind the 11 by the 2008 Patriots.

14

Justin Bethel finished with a team-high 14 special teams tackles and has now reached double-digit special teams tackles in each of his nine NFL seasons.

17

J.C. Jackson (17) is second behind Miami's Xavien Howard (18) for most interceptions since 2018.

18

With K Quinn Nordin making the 53-man roster, the Patriots have now had a rookie free agent make the team for 18 straight seasons.

17.3

Gunner Olszewski led the NFL and set a team record with a 17.3-yard punt return average in 2020 (20 returns for 346 yards).

19

The Patriots went 19 straight seasons (2001-19) without being swept in a series by a division opponent, the longest such streak since the 1970 NFL merger.

29

K Nick Folk has made 29 straight field goals dating back to the 2020 season after he drilled three field goals in the 2021 season-opener.

31

Jake Bailey finished second in the NFL in 2020 with 31 punts inside the 20-yard line. That mark is also tied for second-most in team history with Lee Johnson (2000) and Ryan Allen (2015). Bailey set the franchise record with 36 punts inside the 20-yard line in 2019.

45.6

Jake Bailey led the NFL and set a team record in 2020 with a 45.6 net-yard punting average, earning First-Team All-Pro Honors. He is the first Patriots punter to ear First-Team All-Pro Honors.

51

Nick Folk's 51-yard field goal at N.Y. Jets (11/09) and his 50-yarder vs. Arizona (11/29) are the longest game-winning field goals as time expired in Patriots history. The previous long was 48 yards by Adam Vinatieri in Super Bowl XXXVI vs. the Rams.

87

The Patriots have gone 87 straight games (regular and postseason) scoring in the first half, an NFL record. The Patriots also own the second-longest streak at 82 games with a first-half score (2006-11).

102-1

The Patriots are 102-1 all-time at Gillette Stadium in the regular season when leading at halftime.

ROBERT KRAFT

6

The number of Super Bowl championships the Patriots have won since Robert Kraft purchased the team in 1994. That mark is tied for most in Super Bowl history.

10

The number of conference championships the Patriots have won since Robert Kraft purchased the team in 1994, the NFL record for most conference championships as an owner.

19

The number of division championships won by the Patriots since Kraft purchased the team in 1994.

21

The number of playoff berths earned by the Patriots in the 27 seasons since Robert Kraft purchased the team.

48

The number of playoff games the Patriots have appeared in since 1994, the most in the NFL. Green Bay is second with 36.

331

The number of games the Patriots have won, including playoffs, since Robert Kraft purchased the franchise in 1994. Prior to Kraft's ownership, the team had won 225 total games in its entire 34-year history from 1960-93.

BILL BELICHICK

3

Bill Belichick's 311 wins (regular season and playoffs combined) ranks third among all-time NFL head coaches.

4

Bill Belichick is the first head coach to lead his team to four 500-point seasons (2007, 10-12).

6

Bill Belichick has won six Super Bowls as a head coach, the most Super Bowl wins by a head coach in NFL history.

7

The number of 13-win seasons by Bill Belichick, the most among all NFL coaches.

9

Bill Belichick has the most conference championships by a head coach with nine.

12

Super Bowl LIII was Belichick's 12th Super Bowl overall, including nine as a head coach and three as an assistant coach.

19

Bill Belichick led the Patriots to 19-straight seasons with a winning record (2001-19), second all-time behind Tom Landry, whose Dallas Cowboys accomplished the feat 20 straight seasons from 1966-85.

31


Bill Belichick has the most postseason victories by an NFL coach with 31. Tom Landry is second with 20 postseason wins.

50

Bill Belichick has won at least one game in 50 different stadiums, including the postseason.



BILL BELICHICK NEWS 8 NOTES



BELICHICK BY THE NUMBERS

47TH COACHING SEASON 47TH NFL SEASON
22ST SEASON AS PATRIOTS HEAD COACH
27TH HEAD COACHING SEASON

SUPER BOWL WINS (8):

'86 | '90 | '01 | '03 | '04 | '14 | '16 | '18

CONFERENCE TITLES (12):

'86 | '90 | '96 | '01 | '03 | '04 | '07 | '11 | '14 | '16 | '17 | '18

DIVISION TITLES (24):

'75 | '78 | '86 | '89 | '90 | '96 | '98 | '01 | '03 | '04 | '05 | '06 | '07 | '09 | '10 | '11 | '12 | '13 | '14 | '15 | '16 | '17 | '18 | '19

CAREER RECORD: **311-149 (.676)**REGULAR SEASON: **280-137 (.671)**POSTSEASON: **31-12 (.721)**PATRIOTS RECORD: **274-104 (.725)**

Bill Belichick is the only head coach in NFL history to win six Super Bowl titles. He won more games overall (141) during a 10-year stretch (2010-19) than any other coach in NFL history. In 2007, Belichick led the Patriots to the fourth undefeated and untied regular season in NFL history and the first since the NFL established a 16-game schedule in 1978. His 47 consecutive years as an NFL coach are most in NFL history, passing the 45 by Dick LeBeau. The only other NFL coach with at least 40 consecutive NFL coaching seasons is Tom Moore with 41.



BELICHICK POINTS OF INTEREST

- Belichick has an NFL-best six Super Bowl championships as a head coach, joining George Halas and Curly Lambeau as the only NFL coaches with six championships since the league began postseason play in 1933.
- Belichick's third all-time with 280 career regular season wins, behind Don Shula (328) and George Halas (318).
- Belichick has 311 total victories (regular season and playoffs combined), third all-time behind Don Shula (347) and George Halas (324).
- Belichick's 17 division titles are most by a head coach in NFL history.
 Don Shula and Tom Landry are tied for second with 13.
- Belichick owns the NFL record with 17 seasons of 11 wins in the regular season. Don Shula is second with 13.
- Belichick has the NFL record with 13 seasons with 12 regular season victories. Don Shula is second with eight.

BELICHICK POINTS OF INTEREST

- Belichick is the only head coach in NFL history with seven seasons of 13-plus wins. George Seifert is second with four 13-win seasons.
- Belichick has five 14-win seasons. George Seifert is second with three 14-win seasons.
- Belichick has led his teams to 18 postseason berths as a head coach, tied with Tom Landry for second all-time, behind the 19 by Don Shula.
- The 2021 is Belichick's 47th consecutive NFL season as a coach, the most consecutive coaching seasons in NFL history.
- Belichick has 244 regular season wins with the Patriots and needs six regular season wins in 2021 to reach 250 and join Tom Landy (250).
 Don Shula (257) and George Halas (318) to become the fourth coach with at least 250 career regular season wins with one team.

2020 ACCOMPLISHMENTS

- Belichick (460 games) coached in his 455th game at L.A. Chargers (12/06), moving past Tom Landry for the third-most games coached, behind the 526 by Don Shula and the 506 by George Halas.
- Belichick won his 244th regular season game as New England Patriots head coach in 2020, fourth-most for a head coach with a single team behind George Halas's 318 with Chicago, Don Shula's 257 with Miami and Tom Landry's 250 with Dallas
- Belichick completed his 21st year as head coach of the New England Patriots in 2020 and is one of seven to serve as head coach for one team for at least 20 years.

THE SECOND HIGHEST WINNING PCT.

Bill Belichick's 311 career wins as a head coach are third-most in NFL history and his career winning percentage of .676 is second in NFL history.

TOP WINNING PERCENTAGE AMONG HEAD COACHES WITH AT LEAST 160 WINS (INCL. POSTSEASON)

Head Coach	Team(s)	Years	W	L	T	Pct.
George Halas	Chicago	1920-29, 33-41,	324	151	31	.682
		46-55, 58-67				
Bill Belichick	CLE/NE	1991-95, 2000-20	311	149	0	.676
Bill Belichick Don Shula	CLE/NE BLT/MIA	1991-95, 2000-20 1963-95	311 347	149 173	0	.676

NOTE: Winning percentage calculated using current NFL rules, counting a tie as a half-win, half-loss.

MOVING ON UP

Bill Belichick ranks third all-time in NFL history with 311 career wins.

MOST WINS BY NFL COACHES (INCL. POSTSEASON)

Head Coach	Team(s)	Years	W	L	T
Don Shula	BLT/MIA	1963-95	347	173	6
George Halas	Chicago	1920-29, 33-41,	324	151	31
		46-55, 58-67			
Bill Belichick	CLE/NE	1991-95, 2000-20	311	149	0
Tom Landry	Dallas	1960-88	270	178	6
Andy Reid	PHI/KC	1999-2020	239	145	1
Curly Lambeau	GB/CHI/WAS	1921-53	229	134	22

SUPER SUCCESS

Bill Belichick has won six Super Bowls, the most by a head coach.

MOST SUPER BOWL VICTORIES

Head Coach	Team	Titles	Seasons
Bill Belichick	New England	6	2001, 03-04, 14, 16, 18
Chuck Noll	Pittsburgh	4	1974-75, 78-79
Joe Gibbs	Washington	3	1982, 87, 91
Bill Walsh	San Francisco	3	1981, 84, 88

NOTE: Sorted by most recent championship. Super Bowls have determined the NFL champion since 1966.

ELITE COMPANY

Bill Belichick joined George Halas and Curly Lambeau as the only coaches with six NFL championships.

HEAD COACHES WITH FOUR OR MORE NFL TITLES

Coach	NFL Titles	Championship Teams
Bill Belichick	6	New England (SB XXXVI, XXXVIII,
		XXXIX, XLIX, LI and LIII)
George Halas	6	Chicago (1921, 33, 40, 41, 46 & 63)
Curly Lambeau	6	Green Bay (1929, 30, 31, 36, 39 & 44)
Vince Lombardi	5	Green Bay (1961, 62, 65, SB I & II)
Chuck Noll	4	Pittsburgh (SB IX, X, XII, XIV)

12 SUPER BOWL APPEARANCES

Super Bowl LIII was Bill Belichick's 12th career Super Bowl appearance, the most appearances by a coach who eventually became a head coach.

MOST SUPER BOWL APPEARANCES AS A HEAD COACH (INCLUDING YEARS AS AN ASSISTANT)

Bill Belichick	12 (nine as a head coach)
Dan Reeves	7 (four as a head coach)
Don Shula	6 (six as head coach)
Tom Landry	5 (five as a head coach)
Chuck Noll	5 (four as a head coach)
Marv Levy	5 (four as a head coach)
Andy Reid	5 (three as a head coach)

NINE CONFERENCE TITLES ARE THE MOST IN SUPER BOWL ERA

The 2018 AFC Championship was Bill Belichick's ninth conference championship, the most in NFL history during the Super Bowl era (since 1966).

MOST CONFERENCE CHAMPIONSHIPS BY A HEAD COACH IN SUPER BOWL ERA

HEAD COACH	TEAM	#	SEASONS	SUPER BOWL APPEARANCES
Bill Belichick	New England	9	2001, 2003, 2004, 2007, 2011, 2014, 2016, 2017, 2018	XXXVI, XXXVIII, XXXIX, XLII, XLVI, XLIX, LI, LII, LIII
Don Shula	Baltimore/Miami	6	1968, 1971, 1972, 1973, 1982, 1984	III, VI, VII, VIII, XVII, XIX
Tom Landry	Dallas	5	1970, 1971, 1975, 1977, 1978	V, VI, X, XII, XIII
Joe Gibbs	Washington	4	1982, 1983, 1987, 1991	XVII, XVIII, XXII, XXVI
Bud Grant	Minnesota	4	1969, 1973, 1974, 1976	IV, VII, IX, XI
Marv Levy	Buffalo	4	1990, 1991, 1992, 1993	XXV, XXVI, XXVII, XXVIII
Chuck Noll	Pittsburgh	4	1974, 1975, 1978, 1979	IX, X, XIII, XIV
Dan Reeves	Denver/Atlanta	4	1986, 1987, 1989, 1998	XXI, XXII, XXIV, XXIII

POSTSEASON COACHING MARK

Bill Belichick coached in his NFL-record 37th postseason game in the 2017 AFC Divisional Playoff against Tennessee, moving past Tom Landry and Don Shula. He has now coached in 43 postseason games, the most in NFL history.

MOST POSTSEASON GAMES AS A HEAD COACH

Head Coach	Team(s)	Games
Bill Belichick	Cleveland/New England	43
Tom Landry	Dallas	36
Don Shula	Baltimore/Miami	36
Andy Reid	Philadelphia/Kansas City	32
Chuck Noll	Pittsburgh	24
Mike Holmgren	Green Bay/Seattle	24
Joe Gibbs	Washington	24

13 CONFERENCE CHAMPIONSHIP GAME APPEARANCES

Coach Belichick reached his 13th conference championship game as a head coach in 2018, extending his record for the most since the 1970 merger.

MOST CONFERENCE CHAMPIONSHIP GAMES AS A HEAD COACH

Head Coach	Conference Championship Games
Bill Belichick	13
Tom Landry	10
Andy Reid	8
Don Shula	7
Chuck Noll	7
John Madden	6
Bill Cowher	6

MOST POSTSEASON WINS

Coach Belichick earned his NFL-record 21st postseason victory after the Patriots defeated the Indianapolis Colts in the 2014 AFC Championship Game. He now has 31 career postseason victories.

MOST PLAYOFF WINS BY AN NFL HEAD COACH

COACH	TEAM(s)	WINS
Bill Belichick	CLE/NE	31
Tom Landry	Dallas	20
Don Shula	BLT/MIA	19
Andy Reid	KC/PHIL	17
Joe Gibbs	Washington	17
Chuck Noll	Pittsburgh	16

BEST NFL POSTSEASON WIN PERCENTAGE (MINIMUM 10 GAMES)

HEAD COACH	TEAM	W	L	PCT.
Vince Lombardi	GB/WAS	9	1	.900
Tom Flores	Oakland	8	3	.727
Bill Belichick	CLE/NE	31	12	.721
Bill Walsh	San Francisco	10	4	.714
Joe Gibbs	Washington	17	7	.708
Jimmy Johnson	DAL/MIA	9	4	.692

POSTSEASON BERTHS

Bill Belichick has led his teams to 18 postseason berths, tied for second all-time among NFL head coaches.

NFL HEAD COACHES WITH THE MOST POSTSEASON BERTHS

Head Coach	Postseason Appearances
Don Shula	19
Bill Belichick	18
Tom Landry	18

DIVISION TITLES RECORD

Coach Belichick guided the Patriots to the AFC East title in 2019. His 17 division titles are the most by a head coach in NFL history. Don Shula and Tom Landry are second with 13 titles.

MOST CONSECUTIVE DIVISION TITLES

Coach Belichick is the first NFL coach to lead his team to 11 consecutive division titles, after claiming the AFC East crown in 2019. Paul Brown (1950-55), Tom Landry (1966-71), Bud Grant (1973-78) and Chuck Noll (1974-79) led their teams to six straight titles.

NFL COACHES WITH THE MOST CONSECUTIVE DIVISION TITLES

Head Coach	Team	Consec. Div. Titles
Bill Belichick	New England	11 (2009-19)
Paul Brown	Cleveland	6 (1950-55)
Tom Landry	Dallas	6 (1966-71)
Bud Grant	Minnesota	6 (1973-78)
Chuck Noll	Pittsburgh	6 (1974-79)

CAREER MILESTONE

Coach Belichick is the fourth NFL head coach to reach 250 career regular season victories. His 280 regular season wins are now third-most all-time

MOST REGULAR SEASON WINS, NFL HEAD COACHES

Head Coach	Team(s)	W	L	T
Don Shula	BLT/MIA	328	156	6
George Halas	Chicago	318	148	6
Bill Belichick	CLE/NE	280	137	0
Tom Landry	Dallas	250	162	6
Curly Lambeau	GB/CHI/WAS	226	132	22
Andy Reid	PH/KC	222	130	1

CLIMBING THE WINS LADDER

Belichick has 244 career regular season wins with the Patriots, the fourth-most regular season wins with one team among head coaches.

NFL HEAD COACHES WITH THE MOST REGULAR SEASON WINS WITH ONE TEAM

REGULAR SEASON WINS WITH ONE TEAM						
Coach	Team	W	L	T		
George Halas	Chicago	318	148	31		
Don Shula	Miami	257	133	2		
Tom Landry	Dallas	250	162	6		
Bill Belichick	New England	244	92	0		
Curly Lambeau	Green Bay	209	104	21		

PATRIOTS RENAISSANCE

Once head coach Bill Belichick implemented his coaching design on the Patriots, his approach has given him the best record of any NFL head coach since 2001 (including the postseason).

NFL COACHES RECORDS SINCE 2001 (MINIMUM 40 GAMES)

Coach	Team(s)	W	L	T	Pct.
Bill Belichick	New England	269	93	0	.743
Tony Dungy	TB/IND	101	41	0	.711
Jim Harbaugh	San Francisco	49	22	1	.688
Bill Cowher	Pittsburgh	70	35	1	.665
Sean McVay	L.A. Rams	47	24	0	.662

3X COACH OF THE YEAR

The Associated Press has named Bill Belichick the NFL's Coach of the Year in 2003, 2007 and 2010. He joined Don Shula (four-time winner) and Chuck Knox as the only three-time winners.

ABOVE THE CENTURY MARK

Bill Belichick has an overall record of 311-148, 163 games above the .500 mark. Belichick, Don Shula and George Halas are the only coaches with 100 more wins than losses.

COACHES WITH 100 OR MORE WINS THAN LOSSES

Head Coach	Team(s)	W	L	T	Wins above .500
Don Shula	BLT/MIA	347	173	6	174
George Halas	Chicago	324	151	31	173
Bill Belichick	CLE/NE	311	149	0	162

500+ FOR 3 STRAIGHT YEARS

Coach Belichick became the first head coach in NFL history to lead his team to three straight 500-point seasons (2010-12) and four overall (2007-589, 2010-518, 2011-513 and 2012-557). St. Louis was the only other team to have done it three times (1999-526, 2000-540, 2001-503).

BILL BELICHICK'S 500-POINT SEASONS

Season	Points Scored
2007	589
2010	518
2011	513
2012	557

TWO DECADES WITH THE PATRIOTS

The 2021 season is Bill Belichick's 22nd year as head coach of the New England Patriots. He is one of seven to coach one team for at least 20 years.

20 YEAR HEAD COACHES WITH ONE TEAM

Head Coach	Years with Team
George Halas	40 with Chicago
Curly Lambeau	29 with Green Bay
Tom Landry	29 with Dallas
Don Shula	26 with Miami
Chuck Noll	23 with Pittsburgh
Steve Owen	23 with N.Y. Giants
Bill Belichick	22 with New England

BETTER THAN AVERAGE

Coach Belichick led the Patriots to 19 straight seasons with a winning record (2001-19), second all-time behind Tom Landry, whose Dallas Cowboys accomplished the feat 20 straight seasons.

MOST CONSECUTIVE SEASONS WITH A WINNING RECORD

Head Coach	Team	Years
Tom Landry	. Dallas	20 – 1966-85
Bill Belichick	New England	19 – 2001-19
Curly Lambeau	Green Bay	14 – 1934-47
Curly Lambeau	Green Bay	12 – 1921-32
George Halas	. Chicago	10 – 1933-42
John Madden	Oakland	10 – 1969-78

DOUBLE-DIGIT WINS

Coach Belichick led New England to 17 consecutive seasons with at least 10 wins, an NFL record.

MOST CONSECUTIVE 10-WIN SEASONS

Team	Years	Consec. Seasons w/10+ Wins
New England	2003-19	
San Francisco	1993-98	16
Indianapolis	2002-10	9
Dallas	1975-81	7

DIVISIONAL SUCCESS

HIGHEST WIN PCT. VS. DIVISION OPPONENTS (SINCE 1970 - MINIMUM 60 GAMES)

Head Coach	Team(s)	W	L	T	Win Pct.
George Allen	LAR/WAS	42	18	2	.700
Mike Tomlin	Pittsburgh	58	25	1	.696
Bud Grant	Minnesota	69	31	1	.688
Tom Landry	Dallas	101	46	0	.687
Bill Belichick	CLE/NE	111	52	0	.681

MOST WINS VS. DIVISION OPPONENTS SINCE 1970

Head Coach	Team(s)	Wins vs. Div. Opponents
Don Shula	Miami	132
Bill Belichick	CLE/NE	111
Tom Landry	Dallas	101
Dan Reeves	DEN/NYG/	ATL95
Marty Schottenheimer	CLE/KC/SI)/WAS 95



WR NELSON **AGHOLOR**



A DEEP THREAT

• WR Nelson Agholor finished second in the NFL in 2020 by averaging a career-high 18.7 yards per reception.

2020 NFL YARDS PER RECEPTION LEADERS (MINIMUM 30 RECEPTIONS)

Player	Team	Rec.	Yds.	Avg.
1. M. Valdes-Scantling	Green Bay	33	690	20.9
2. Nelson Agholor	Las Vegas	48	896	18.7
3. DJ Moore	Carolina	66	1,193	18.1
4. Gabriel Davis	Buffalo	35	599	17.1
5. Breshad Perriman	N.Y. Jets	30	505	16.8

RB BRANDON **BOLDEN**

JERSEY SWAP

 \bullet Heading into his 9th season in the league, RB Brandon Bo $\,$ 1en announced that he would change jersey numbers for the first tir $\,$ e in his

career. Instead of wearing the familiar No. 38 that he wore previously with New England as well as his one season in Miami in 2018, he will be moving forward in jersey number 25.

 The reason behind the move is in honor of his grandfather Frank Pitts, who wore that number during his time as a pro football player during his 10 seasons with the Kansas City Chiefs, Cleveland Browns and Oakland Raid-



- "So I was asked 'Why did I change my number?' Well, lo g story short my grandfather wore it for 11 years and I thought it would be best that he at least saw his oldest grandson play in the same number he played in, even though it's the NFL now and not the AFL he remembers." Bolden said.
- Pitts was part of the Kansas City Chiefs team that won Super Bowl V and played in the first Super Bowl.

OL TRENT **Brown**

BACK IN NEW ENGLAND

 When the Patriots acquired Trent Brown in 2021 via trade for the second time, he became the fourth NFL player since 1980 to be traded to the same team multiple times.

PLAYERS TRADED MULTIPLE TIMES TO SAME TEAM (SINCE 1980)

	,		
PLAYER	TEAM	TRADE #1	TRADE #2
Walter White	Arizona	1980	1980
Mark Hermann	Indianapolis	1983	1988
Jerome Harrison	Philadelphia	2010	2011
Trent Brown	New England	2018	2021



RB DAMIEN **HARRIS**

WHAT TO LOOK FOR IN 2021

• Damien Harris averaged 5.04-yards per carry (137 rushing attempts for 691 yards) in 2020, becoming the fourth Patriots player to finish with at least a 5.0-yard average (minimum 100 attempts) in a season. The best back-to-back average in team history was Craig James with a 4.9 average in 1984 followed by a 4.7-yard average in 1985.

BETTER THAN AVERAGE

• Harris averaged 5.04-yards per carry (137 rushing attempts for 691 yards) in 2020. Four other Patriots have finished with at least a 5.0-yard average (minimum 100 attempts) in a single season. Harris finished 2020 with the fourth-highest single-season rushing average in team history.

HIGHEST RUSH AVERAGE IN A SEASON/PATRIOTS HISTORY (MINIMUM 100 ATTEMPTS)

(IIIII 100 AI IEIII 10)					
Player	Season	Attempts	Yards	Average	
Don Calhoun	1976	129	721	5.59	
Mosi Tatupu	1983	106	578	5.45	
LeGarrette Blount	2013	153	772	5.05	
Damien Harris	2020	137	691	5.04	
Carl Garrett	1969	137	691	5.04	



G SHAQ **MASON**

A FAMOUS NAMESAKE

• A noted sports fan and basketball enthusiast, Shaq's mother, Alicia McGuire, named her son Shaquille Olajuwon Mason in 1993 after her two favorite NBA stars at the time, Shaquille O'Neal and Hakeem Olajuwon. The Tennessee native had the opportunity to meet one of his namesakes at a Memphis Grizzlies game while O'Neal was a member of the Miami Heat, receiving a special meet-and-greet and having his jersey signed.



WR JAKOBI **MEYERS**

WHAT TO LOOK FOR IN 2021

• WR Jakobi Meyers (91 receptions for 1,132 yards) has the most career receptions and receiving yards by any undrafted Patriots receiver that began his career with the team. His 59 receptions for 729 yards in 2020 were also the most in a single season by a rookie free agent that was originally signed by the team. He will look to add to that total during the 2021 season.

MEYERS USING HIS ARM

• WR Jakobi Meyers threw two touchdown passes in 2020. He completed a 24-yard touchdown pass to RB Rex Burkhead vs. Baltimore (11/15) and a 19-yard touchdown pass to QB Cam Newton vs. N.Y. Jets (1/3). Overall, Patriots wide receivers completed four passes in 2020. WR Julian Edelman also completed two passes. The four pass completions by wide receivers are the most in team history. They had two in 1979, '80, '18 and '19.



MEYERS MAKES HIS MARK

Meyers has the most receptions and receiving yards for any undrafted player who signed with the Patriots as an undrafted free agent.

MOST RECEPTIONS & YARDS BY AN UNDRAFTED PATRIOT

Player	Seasons	Rec.	Yds	Avg.	TDs	
Jakobi Meyers	2019-21	91	1,132	12.4	0	
Brandon Bolden	2012-17, 19	56	484	8.6	3	
Will Moore	1995-96	46	539	11.7	1	
Ray Crittenden	1993-94	44	672	15.3	4	
Kenbrell Thompkins	2013-14	38	519	13.7	4	

MOST RECEPTIONS & YARDS BY AN UNDRAFTED PATRIOT (SINGLE SEASON)

	(0		• /		
Player	Season	Rec.	Yds	Avg.	TD s
Jakobi Meyers	2020	59	729	12.4	0
Will Moore	1995	43	502	11.7	1
Kenbrell Thompkins	2013	32	466	14.6	4
Ray Crittenden	1994	28	379	13.5	3
Jakobi Meyers	2019	26	359	13.8	0

MULTIPLE TDS FROM JAKOBI

• Meyers (two touchdown passes) became the third Patriots wide receiver to throw a touchdown pass under head coach Bill Belichick. David Patten threw a 60-yard touchdown pass on Oct. 21, 2001, at Indianapolis and WR Julian Edelman threw a 15-yard touchdown pass to WR Phillip Dorsett at Philadelphia on Nov. 17, 2019.

A SPECIAL BIRTHDAY PERFOR-MANCE

• Meyers set career highs on his 24th birthday (11/09/20) with 12 receptions for 169 yards in a win over the New York Jets. His previous career highs were six receptions in Week 8 at Buffalo and 74 yards receiving vs. Dallas on Nov. 24, 2019. The 12 receptions were the most by a Patriot since Julian Edelman caught 13 passes at Miami on Dec. 15, 2013.



POSITIONAL SWITCH AND A CHANCE MEETING

• Jakobi Meyers and Cam Newton were teammates in 2020, but the wide receiver and former quarterback looked up to Newton and had a chance meeting with him while at an impressionable age. "When I was younger in high school, I made [Newton's] 7-on-7 team — his all-star team — and we traveled to Florida to play in a league," Meyers said. "We ended up losing, but it was still a great experience. It was a good experience to meet Cam when I was very young. A lot of guys where I come from look up to him, so that was definitely a once-in-a lifetime opportunity for me."

JAKOBI JOINS ELITE CLUB

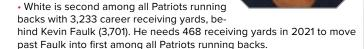
 Meyers, who threw touchdown passes in Weeks 10 and 17, became the fourth wide receiver with two touchdown passes in a single season in the Super Bowl era, joining Rod Gardner (2003), Antwaan Randle El (2010) and Odell Beckham Jr. (2018).



RB JAMES WHITE

WHAT TO LOOK FOR IN 2021

- James White has 25 career touchdown receptions in the regular season, second all-time among Patriots running backs behind the 26 by Larry Garron.
 - White has 375 career regular season receptions, second in New England history among running backs behind the 431 by Kevin Faulk.





 White is seventh in NFL history among running backs since 1970 with 25 touchdown receptions.

SECOND-FASTEST TO 25

• White scored his first receiving touchdown of the season and 25th of his career in the season finale win over Jets in 2020. He became the second-fastest running back to reach 25 career regular-season touchdowns, doing so in 92 games.

FEWEST GAMES TO REACH 25 REC. TDS BY A RB

Player	Team(s)	Games
Brian Westbrook	Philadelphia	87
James White	New England	92
Darren Sproles	San Diego/New Orleans	107
Marshall Faulk	Indianapolis/St. Louis	114
Eric Metcalf	Cleveland/Atlanta	116
James Brooks	San Diego/Cincinnati	126

TD RECEPTIONS RECORD

• White owns the NFL record for most receiving touchdowns by a running back in his first six seasons and is tied for second-most in his first seven seasons.

MOST RECEIVING TDS BY A RB IN FIRST SIX SEASONS

MOOT RECEIVING TOO BY A RE INTI MOTOR CEACO			
Player	Team	Receiving TDs	
James White	New England	24	
Chuck Foreman			
Brain Westbrook	Philadelphia	23	

MOST RECEIVING TDS BY A RB IN FIRST SEVEN SEASONS

Player	Team(s)	Receiving TDs
Brian Westbrook	Philadelphia	28
James White	New England	25
Darren Sproles	SD/NO	25

WHITE'S RECEIVING RANKS

 White ranks second in franchise history among running backs in receptions, receiving yards and receiving touchdowns.

RB RECEPTIONS IN PATRIOTS HISTORY

Player	Seasons	Receptions
Kevin Faulk	1999-2011	431
James White	2014-present	375
Tony Collins	1981-87	261
Sam Cunningham		210

RB RECEIVING YARDS IN PATRIOTS HISTORY

Player	Seasons	Receiving Yards
Kevin Faulk	1999-2011	3,701
	2014-present	
Larry Garron	1960-68	2,502
Tony Collins	1981-87	2,356

RB TD RECEPTIONS IN PATRIOTS HISTORY

Seasons	Receiving TDs
1960-68	26
2014-present	25
1999-2011	
	1960-68 2014-present

300 CLUB

• White tallied his 350th career regular season reception in his 74th game, tied for sixth-fewest games to reach 300 career receptions by a running back.

FEWEST GAMES TO REACH 350 RECEPTIONS/RB

Team(s)	Games
Pittsburgh	70
San Francisco	75
NO/MIA	81
San Diego	81
Tampa Bay	82
Phoenix/Arizona Cardinals	74
New England	86
	Pittsburgh

PROLIFIC SCORING PACE

• In 2018, White tied former Patriots RB Larry Garron for the most touchdown receptions by a Patriots running back in a single season.

SINGLE-SEASON RB TD RECEPTIONS IN PATRIOTS HISTORY

Player	Year	Receiving TDs
James White	2018	7
Larry Garron	1964	7
Billy Lott		

COPIOUS CATCHES

• Since 2015, White leads all NFL running backs in receptions, receiving yards and receiving touchdowns by a running back.

RB RECEPTIONS SINCE 2015

Player	Team	Receptions
James White	New England	370
Alvin Kamara	New Orleans	329
Christian McCaffrey	Carolina	329
Duke Johnson Jr	Cleveland/Houston	307
Le'Veon Bell	PIT/NYJ/KC	266

RB RECEIVING YARDS SINCE 2015

Player	Team	Receiving Yds
James White	New England	3,210
Alvin Kamara	New Orleans	2,832
Duke Johnson Jr	CLEV/HOU/JAX	2,829
Christian McCaffrey	Carolina	2,761

RBS WITH THE MOST RECEIVING TDS SINCE 2015

Player	Team	TDs
James White	New England	25
	Arizona/Houston	
Christian McCaffrey	Carolina	16
Kareem Hunt	Kansas City/Cleveland	16
Austin Ekeler	L.A. Chargers	16
Δlvin Kamara	New Orleans	16

WWW.PATRIOTS.COM

✓ @PATRIOTS



RECORD-SETTING SEASON

 White had 87 receptions in 2018, team record for a running back in a single season.

MOST RECEPTIONS IN A SEASON BY A PATRIOTS RB

Player	Year	Receptions
James White	2018	87
Tony Collins	1986	77
James White	2019	72
Leroy Thompson	1994	65
James White	2016	60
Kevin Faulk	2008	58
James White	2017	56

RECEIVING YARDS RECORD

• White occupies three of the top four spots for single season receiving yards by a Patriots running back.

MOST RECEIVING YARDS IN A SEASON BY A PATRIOTS RB

Player	Year	Receiving Yards
James White	2018	751
Tony Collins	1986	684
James White	2019	645
James White	2016	551

WHITE JOINS EXCLUSIVE GROUP

 In 2018, White became the fourth running back in the Super Bowl era with at least 750 receiving yards and seven receiving touchdowns in a season, joining Gary Anderson (1986), Larry Centers (1996) and Marshall Faulk (2000 and 2001).

WHITE HAS CAREER DAY

• White set career regular season highs with 10 receptions and 115 receiving yards vs. Philadelphia (12/06/15). He is the only Patriots running back with four games with 10 or more receptions.

MOST RECEPTIONS IN A GAME BY A RUNNING BACK IN PATRIOTS HISTORY

Player	Date	Opponent	Rec
Shane Vereen	12/08/13	Cleveland	12
Tony Collins	11/29/87	Philadelphia	11
Kevin Faulk	09/03/20	Tampa Bay	11
Leroy Thompson	11/13/94	Minnesota	11
James White	10/29/18	Buffalo	10
James White	10/04/18	Indianapolis	10
James White	10/01/17	Carolina	10
James White	12/06/15	Philadelphia	10
Tony Collins	11/16/86	L.A. Raiders	10

WHITE PLAYOFF NOTES


SUPER BOWL RECORD SETTER

 White set a Super Bowl record with 14 receptions (110 yards) in Super Bowl LI.

MOST RECEPTIONS IN A SUPER BOWL

Player	Team	SB	Opponent	Rec.
James White	New England	LI	Atlanta	14
Demaryius Thomas	Denver	XLVII	Seattle	13
Dan Ross	Cincinnati	XVI	San Fransisco	11
Jerry Rice	San Francisco	XXIX	San Diego	11
Wes Welker	New England	XLII	N.Y. Giants	11
Shane Vereen	New England	XLIX	Seattle	11

White also set a Super Bowl record by scoring 20 points with two rushing touchdowns, one touchdown reception and one two-point conversion.



MOST POINTS SCORED IN A SUPER BOWL

Player	Team	SB	Opponent	Points
James White	New England	LI	Atlanta	20
Roger Craig	San Francisco	XIX	Miami	18
Jerry Rice	San Francisco	XXIV	Denver	18
Ricky Watters	San Francisco	XXIX	San Diego	18
Terrell Davis	Denver	XXXII	Green Bay	18

MOST TOUCHDOWNS IN A SUPER BOWL

	Player	Team	SB	Opponent	TDs
	James White	New England	LI	Atlanta	3 (2 rush, 1 rec.)
	Roger Craig	San Francisco	XIX	Miami	3 (2 rec., 1 rush)
	Jerry Rice	San Francisco	XXIV	Denver	3 (3 rec.)
	Ricky Watters	San Francisco	XXIX	San Diego	3 (2 rec., 1 rush)
	Terrell Davis	Denver	XXXII	Green Bay	3 (3 rush)

WHITE TIES RECEPTIONS RECORD

White's 15 receptions in the 2018 Divisional Playoff win vs. L.A. Chargers tied Darren Sproles for most catches in a single playoff contest.

MOST RECEPTIONS IN A PLAYOFF GAME

Player	Team	Rd/Yr	Opponent	Receptions
James White	New England	Div/18	L.A. Chargers	15
Darren Sproles	New Orleans	Div/11	San Francisco	15
James White	New England	SB/16	Atlanta	14
J. Smith-Schuster	Pittsburgh	WC/20	Cleveland	13
T.Y. Hilton	Indianapolis	WC/13	Kansas City	13
Travis Kelcie	Kansas City	CON/20	Buffalo	13
Chad Morton	New Orleans	Div/00	Minnesota	13

LB JA'WHAUN BENTLEY

2020 ACCOMPLISHMENTS

• LB Ja'Whaun Bentley set single-season career-highs with 91 tackles and $1\frac{1}{2}$ sacks in 2020.



Ja'Whaun and his family were homeless starting his freshman year of high school, living with one set of grandparents, then the other, then an aunt. Ja'Whaun and his brother slept on couches and floors at times over the course of several years. Once Ja'Whaun entered the NFL, he was able to secure permanent housing for his family.

CB STEPHON **GILMORE**

LOCK-DOWN DEFENDER

- CB Stephon Gilmore tied for the NFL lead with six interceptions and led the NFL with 20 passes defensed in 2019. The six interceptions marked a career-high and 20 passes defensed matched the career-high 20 he had in 2018.
- Selected to the Pro Bowl in 2020 for the fourth time in his NFL career.



2019 NFL INTERCEPTION LEADERS

Player Team		Interceptions
Stephon Gilmore	New England	6
Tre'Davious White	Buffalo	6
Anthony Harris	Minnesota	6

2019 NFL PASSES DEFENSED LEADERS

Player	Team	Passes Defensed
Stephon Gilmore	New England	20
Carlton Davis	Tampa Bay	18
Logan Ryan	Tennessee	18
Tre'Davious White	Buffalo	17
Jamel Dean	Tampa Bay	17
		17
Jaire Alexander	Green Bay	17

MOST PASSES DEFENSED IN A SINGLE SEASON IN PATRIOTS HISTORY

Player	Passes Defensed
Ty Law (1998)	27
Asante Samuel (2006)	24
Maurice Hurst (1994)	23
Ty Law (2003)	23
Tyrone Poole (2003)	21
Stephon Gilmore (2019)	20
Stephen Gilmore (2018)	20



THF FIRST DATRINT TO WIN THF ACCOI ANF







HAS EARNED FOUR PRO BOWL SELECTIONS AND WAS A UNANIMOUS ALL-PRO FIRST TEAM SELECTION IN 2019.

TIED FOR NFL LEAD WITH SIX INTERCEPTIONS AND LED THE NFL WITH 20 PASSES DEFENSED IN 2019.



LEAGUE LEADER

• Since entering the NFL in 2012, Stephon Gilmore is second in the NFL with 114 passes defensed.

NFL PASSES DEFENSED LEADERS SINCE 2012

Player	Team	Passes Defensed
Janoris Jenkins	STL/NYG/NO/TEN.	119
Stephon Gilmore	BUF/NE	114
Joe Haden	CLE/PIT	112
Darius Slay	DET/PHI	111
Iohnathan Iosenh	HOU/TEN	109

SERIOUS BALL SKILLS

 Gilmore became the 11th player since 2000 to record back-to-back seasons with 20 or more passes defensed.

CONSECUTIVE SEASONS - 20+ PASSES DEFENSED

Player	Team	Seasons
Stephon Gilmore	New England	2018 (20) & 2019 (20)
Kyle Fuller	Chicago	2017 (22) & 2018 (21)
Casey Howard	L.A. Chargers	2016 (20) & 2017 (22
Marcus Peters	Kansas City	2015 (26) & 2016 (20)
Joe Haden	Cleveland	2013 (20) & 2014 (20)
Tramon Williams	Green Bay	2010 (20) & 2011 (22)
Leon Hall	Cincinnati	2008 (24) & 2009 (24)
Champ Bailey	Denver	2005 (23) & 2006 (21)
Marcus Trufant	Seattle	2003 (20) & 2004 (20)
Marcus Coleman	Houston	2002 (22) & 2003 (22)
Troy Vincent	Philadelphia	2000 (22) & 2001 (27)

GILMORE LEARNS FROM PATRIOTS PREDECESSORS

• Gilmore may be one of the best cover corners in football, and recognizes the importance of the history of his position. "I'm a big history person. I like to know my history. I've watched the players who have played the game. I wouldn't be in the position I'm in now without those guys," Gilmore told the Boston Herald. As a player who appreciates the history of the game, Gilmore has placed emphasis on building relationships with former Patriots defensive backs and Pro Football Hall of Famers Ty Law and Mike Haynes.



LB DONT'A HIGHTOWER

WINNER ON MULTIPLE LEVELS

 Dont'a Hightower (three Super Bowl championships and two national titles at Alabama) and Russell Maryland (two national championships at Miami and three Super Bowl Championships with Dallas) are the only two players in NFL history with at least two national championships and two Super Bowl wins

MR. FEBRUARY

- Hightower has made two Super-Bowl altering plays during his career and was part of a record-setting performance in another. Head coach Bill Belichick referred to Hightower as "Mr. February" at the team's Super Bowl LIII ring ceremony.
- In Super Bowl XLIX vs. Seattle, Hightower made a crucial tackle on Seahawks RB Marshawn Lynch at the 1-yard line the play before CB Malcolm Butler intercepted Seattle QB Russell Wilson to seal the victory in the waning moments.
- New England trailed the Atlanta Falcons, 28-12, midway through the fourth quarter when Hightower strip-sacked Falcons QB Matt Ryan at the Atlanta 25-yard line. The fumble was recovered by the Patriots and the turnover led to a touchdown that helped spark the record comeback in Super Bowl LI.



Led a defensive unit in the Super Bowl LIII win over the L.A. Rams (2/3/19).
 Hightower recorded two sacks and a pass defensed as part of a stifling defense that became the second team in Super Bowl history to hold its opponent to just three points.



DB J.C. JACKSON

WHAT TO LOOK FOR IN 2021

- J.C. Jackson led the Patriots with nine interceptions in 2020. Asante Samuel set the team record for most interceptions in consecutive seasons with 16. Samuel picked off 10 passes in 2006 and six in 2007.
- Jackson has 17 interceptions since 2018, second-most in the NFL over that span behind the 18 by Xavien Howard.
- Jackson led the NFL with 11 takeaways in 2020. From 2019-20, Jackson had a total of 16 takeaways, tied with Ron Hall (1963-64) and Asante Samuel (2006-07) for the best two-year total in New England. The Patriots record for most takeaways in a three-year span is 22 by Ron Hall (1964-66 (20 interceptions in two fumble recoveries).



• J.C. Jackson recorded three interceptions as an undrafted rookie in 2018, five interceptions in 2019, and finished second in the NFL in 2020 with nine interceptions. His 17 interceptions are second-most in the NFL since the start of the 2018 season. Jackson led the NFL in 2020 with 11 total takeaways (nine interceptions and two fumble recoveries).

MOST INTERCEPTIONS SINCE 2018

Player	Team	Interceptions
Xavien Howard	Miami	18
J.C. Jackson	New England	17
Tyrann Mathieu	HOU/KC	12
Marcus Peters	LAR/BAL	12
Justin Simmons	Denver	12

EXCLUSIVE INT CLUB

 Jackson became the fifth Patriot and first since Asante Samuel (2006-07) to net at least five interceptions in consecutive seasons. Jackson totaled five interceptions last year and had nine in 2020. He is the only NFL player to have at least five picks in the last two seasons.

MOST CONSECUTIVE SEASONS WITH 5+ INTERCEPTIONS

Player	INTs (Year)	INTs (Year)	INTs (Year)
Ron Bolton	6 (1973)	7 (1974)	5 (1975)
Mike Haynes	8 (1976)	5 (1977)	6 (1978)
J.C. Jackson	5 (2019)	9 (2020)	
Raymond Clayborn	5 (1979)	5 (1980)	
Asante Samuel	10 (2006)	7 (2007)	

JACKSON SETS TEAM PICK RECORD

• J.C. Jackson set a team record in the win over Baltimore (11/15) with an interception in his fifth consecutive game. Devin McCourty and Mike Haynes held the previous record with picks in four straight games.

MOST CONSECUTIVE GAMES WITH AN INT IN PATRIOTS HISTORY

5- J.C. Jackson (10/18/20 - 11/15/20)

4- Devin McCourty (09/08/19 – 09/29/19) 4 - Mike Haynes (11/07/76-11/28/76)

JACKSON TAKETH AWAY

With fumble recoveries in back-to-back contests in Weeks 3 & 4, followed by an interception in five consecutive games, Jackson had a takeaway in seven straight contests. That mark is a franchise record and is one short of the NFL record for most consecutive games with a takeaway.





MOST CONSECUTIVE GAMES WITH A TAKEAWAY (SINCE 1970 MERGER)

Player	Team	Season	Games
Mark Murphy	Washington	1980	8
Al Richardson	Atlanta	1981	8
J.C. Jackson	New England	2020	7
Chris Dishman	Houston Oilers	1991	7

J.C. HAS TAKEAWAY RECORD UNDER BELICHICK

• DB Ron Hall set a Patriots franchise record in 1964 with 13 takeaways (11 interceptions & two fumble recoveries) in a single season. J.C. Jackson recorded nine interceptions and recovered two fumbles for an NFL-leading 11 takeaways in 2020. He passed CB Asante Samuel (10 interceptions) for the record for most takeaways in a single season under Bill Belichick as Patriots head coach. His nine interceptions were tied for third-most in a single season in team history.

MOST TAKEAWAYS BY A PATRIOT UNDER BILL BELICHICK

Player	Year	Takeaways	Interceptions	Fumble Recoveries
J.C. Jackson	2020	11	9	2
Asante Samuel	2006	10	10	0
Kyle Arrington	2011	8	7	1

MOST INTS IN A SINGLE SEASON IN PATRIOTS HISTORY

Player		Interceptions
Ron Hall	1964	11
		10
J.C. Jackson	2020	9
Ty Law	1998	9
Ronnie Lippett	1986	8
		8

LB MATT **JUDON**

REPRESENTING FAMILY

- Matt Judon wore iersev #99 during his five seasons with the Baltimore Ravens but chose jersey #9 upon joining New England in 2021.
- · Said Judon, "I'm one of 10 children, so I got nine siblings. Every time I go out there, I represent them. I like nine. That's one of the reasons I rock it. Ninety-nine was taken, so I chose to use the new rule and getting on it."



DB DEVIN **McCourty**

WHAT TO LOOK FOR IN 2021

- Devin McCourty enters the 2021 season sixth all-time in New England history with 34 total takeaways. He needs six total takeaways in 2021 to join Raymond Clayborn (44), Fred Marion (42) and Ty Law (40) as the only players in team history with 40 total takeaways.
- McCourty enters 2021 tied with Ty Law for second-most Pro Bowl invitations as a Patriots defensive back with four. Only CB Mike Haynes (6) had more Pro Bowl nods as a Patriots defensive back.



- McCourty tied for fourth in the NFL with five interceptions in 2019, his third career season with five-plus interceptions. That mark tied Marcus Peters and Earl Thomas for most seasons with five-plus interception seasons since 2010. Additionally, McCourty's 28 regular season interceptions since he entered the league in 2010 are tied for the sixth-most in the NFL over that span.
- McCourty has played in 172 career regular season games. If he plays in all 16 games in 2021 he will have played in the 10th-most games in New England history.
- McCourty has 493 interception return yards in his regular season career and needs seven yards to become the third Patriot with 500 return yards











FOUR-TIME PRO BOWL SELECTION

PLAYERS IN NFL HISTORY TO START IN AT LEAST FIVE SUPER BOWLS

HAS BEEN VOTED A TEAM CAPTAIN

NFL INTERCEPTION LEADERS SINCE 2010

Player	Team(s)	Interceptions
Richard Sherman	SEA/SF	36
Reggie Nelson	CIN/OAK	31
Marcus Peters	KC/LAR/BAL	31
Earl Thomas III	SEA/BAL	30
Joe Haden	CLE/PIT	29
Devin McCourty	New England	28
Patrick Peterson	. Arizona/Minnesota	28
Harrison Smith	Minnesota	28
Brent Grimes	ATL/MIA/TB	26
Aqib Talib	TB/NE/DEN/LAR/MIA	A26
Janoris Jenkins N	NY Giants/Stl/NO/TE	N26

MOST TAKEAWAYS IN PATRIOTS HISTORY

Player	Total Takeaways
Raymond Clayborn	44 (36 INT, 8 opp rec)
Fred Marion	42 (29 INT, 13 opp rec)
Ty Law	40 (36 INT, 4 opp rec)
Roland James	36 (29 INT, 7 opp rec)
Mike Haynes	35 (28 INT, 7 opp rec)
Devin McCourty	34 (28 INT, 6 opp rec)

2020 ACCOMPLISHMENTS

• McCourty entered the 2020 season in eighth place in franchise history with 26 interceptions and tied Maurice Hurst for seventh place with 27 after an interception return for a touchdown at Seattle on Sept. 20. He then tied Mike Haynes for sixth place with a pick vs. San Francisco (10/25).

THE MOST IMPORTANT ABILITY IS AVAILABILITY

• McCourty has played the most defensive snaps since he entered the NFL in 2010 with 10,517 defensive snaps. Malcolm Jenkins (New Orleans and Philadelphia) is second with 10,456 defensive snaps.

McCOUR-TD

• DB Devin McCourty has four career touchdowns following return of a blocked field goal for a touchdown at L.A. Chargers (12/6/20) and his 43-yard interception return for a touchdown at Seattle (9/20/20). McCourty also had an 84-yard interception return for a touchdown at Buffalo in 2018 and a 104-yard kickoff return vs. N.Y. Jets in 2012.

DOUBLE TROUBLE

- After being selected by the Patriots in the first round of the 2010 NFL Draft, Devin McCourty became part of a select group in league history. McCourty's identical twin brother, Jason, joined the Patriots in 2018 (now with Miami). The two became the 12th set of twins to play in the NFL. In the 2018 season opener, Devin and Jason became the first set of twins to play together on the same NFL team since 1926 when Gene and Tom Golsen suited up together for the Louisville Colonels.
- Devin became the second twin to suit up for the Patriots, after CB Kato Serwanga was a member of the team from 1998-2000. His twin brother, Jason, played for San Francisco and Minnesota from 1999-2001. According to McCourty's mother, the two can only be told apart by tiny scars on their faces left by chickenpox.

IN GOOD COMPANY

• Devin McCourty earned Associated Press All-Pro Second Team honors at safety in 2013 and 2016. He also earned Second Team All-Pro Honors as a rookie in 2010 when he played cornerback. McCourty joined Pro Football Hall of Famers Rod Woodson and Ronnie Lott as the only NFL players to earn All-Pro honors at both safety and cornerback.

BROTHERS IN ARMS

• Devin and Jason McCourty have seen first-hand the effects of sickle cell disease. Both their aunt and uncle lived with the disease while their father carried the trait. Devin and Jason partnered with Embrace Kids Foundation to form their own "Tackle Sickle Cell" campaign aiming to educate the public, increase blood donations and raise money and awareness for the fight against sickle cell disease. Devin's work with the local Boston Children's Hospital has helped advance research of the disease with doctors now as close as they've ever



DB ADRIAN **PHILLIPS**

VERSATILITY

- "I'm one of the guys that when you ask me what position I play, I say 'defense.' I want to be able to line up everywhere, and most importantly, I want to be able to produce everywhere."
- Began his career in 2014 in San Diego focusing on special teams and was selected to his first Pro Bowl in 2018 as a special teamer



- Started all 16 games at safety last year for the Patriots and led the team in tackles with a career-high 107.
- Of his 746 snaps last season, Phillips saw 473 snaps in the box and 163 snaps off the edges.

2020 TEAM TACKLE LEADERS

ZOZO I LAM I ACKEL ELADEKS		
Player	Total Tackles	
Adrian Phillips	107	
Ja'Whaun Bentley	91	
Jonathan Jones	74	
Devin McCourty	68	
Kyle Dugger		



P JAKE **BAILEY**

BAILEY SETS TEAM RECORD

• Jake Bailey finished first in the NFL with 45.6 net yards per punt in 2020, a new single-season team record. The previous record was 41.5 by Zoltan Mesko in 2011. His gross punt average of 48.7 is also a team record, besting the 46.5 gross average by Mesko in 2011. His 45.6 net yards per punt is second all-time in NFL history in a single season to the 46.0 net average by Johnny Hekker in 2016 with the Rams

DIMINISHING [PUNT] RETURNS

 Bailey's punting in 2020 allowed a total of just 71 punt return yards on 12 returns. It is the fewest punt return yards allowed by the Patriots in team history and the sixth-fewest punt return yards allowed in a season in NFL history. The 12 punt returns allowed are second in NFL history and team history to the 11 by New England in 2008.

DB JUSTIN **BETHEL**

WHAT TO LOOK FOR IN 2021

Justin Bethel has reached double-digit special teams tackles in each of his nine NFL seasons, and will try to reach 10 straight in 2021. Bethel led the team with 14 special teams tackles in 2020.



WR GUNNER **OLSZEWSKI**

WHAT TO LOOK FOR IN 2021

- Gunner Olszewski will attempt to become the first New England player to lead the NFL in two straight years in punt return average and the first NFL player to do so since Devin Hester led the NFL in 2010 and 2011.
- Olszewski will look to become the first NFL player to average 17.0-yards per punt return or more in back-to-back seasons. Devin Hester owns the best mark with a 17.1-yard average in 2010 followed by 16.2-yard average in 2011.

PUNT RETURN RECORD

• WR Gunner Olszewski finished first in the NFL with a 17.3-yard punt return average (20 returns for 346 yards and one touchdown) in 2020. It is the highest return average in Patriots history and the second-highest in the NFL since 1970. Julian Edelman had the highest average in a season at 15.5 in 2012. Olszewski is the fourth Patriots player to lead the league in punt return average. Danny Amendola led the NFL with a 12.0-yard average in 2015, Troy Brown led in 2001 with a 14.2-yard average and Irving Fryar tied for the NFL lead with a 14.1-yard average in 1985.

HIGHEST PUNT RETURN AVERAGE IN A SINGLE SEASON (SINCE 1970 MERGER) (MIN. 20 RETURNS)

Player	Team	Season	PR Avg.
Leodis McKelvin	Buffalo	2012	18.7
Gunner Olszewski	New England	2020	17.3
Devin Hester	Chicago	2010	17.1

OLSZEWSKI SCORES FIRST NFL TD ON A PUNT RETURN

• WR Gunner Olszewski scored his first NFL touchdown on a 70-yard punt return at the L.A. Chargers on Dec. 6, 2020. It was the first punt return for a touchdown for New England since WR Julian Edelman returned a punt 84 yards vs. Denver on Nov. 2, 2014. Olszewski's return came on the heels of an 82-yard punt return for a touchdown that was called back due to a penalty in the previous game.



NO. 2 ON SINGLE GAME LIST

 \bullet Olszewski finished with 145 punt return yards in the win at the L.A.

Chargers (12/6/20), the second-most ever by a Patriot in a single game.

MOST PR YARDS IN A SINGLE GAME IN PATRIOTS HISTORY

Player	Game	PR Yards
Mike Haynes	s. Buffalo - Nov. 7, 1976	156
Gunner Olszewski at L.	A. Chargers - Dec. 6, 202	0145

GUNNER GOES LONG TWICE

• Olszewski scored on a 70-yard punt return touchdown and had a 61-yard return in the Patriots win at the L.A. Chargers on Dec. 6, 2020. He is the first player in Patriots history with two punt returns of at least 60 yards in a single game and the first NFL player to do so since Indianapolis RB Nyheim Hines had 84 and 71-yard punt return touchdowns vs. Carolina on Dec. 22, 2019. Before Olszewski, the two longest punt returns in a single game for the Patriots was Julian Edelman on Nov. 18, 2012, vs. Indianapolis with a 68-yard punt returned for a touchdown and a 49-yard return.

MULTIPLE LONG PUNT RETURNS IN A SINGLE GAME IN PATRIOTS HISTORY

Player	Opponent	Date	PR Yards	Returns
Gunner Olszewski	at L.A. Chargers	12/6/20	131	70t, 61
Julian Edelman	vs. Indianapolis	11/18/12	117	68. 49

GAME BALL TO GUNNER

Olszewski scored his first touchdown reception on a career-long 38-yard pass in the win at the L.A. Chargers on Dec. 6, 2020. Olszewski joined Julian Edelman (vs. Denver in 2014 and vs. Indianapolis in 2012), Stanley Morgan (vs. Baltimore in 1979) and Irving Fryar (vs. Indianapolis in 1985) as the only Patriots with a punt returned touchdown and a touchdown reception in the same game.



PATRIOTS SPECIAL TEAMS NOTES

WR MATTHEW **SLATER**



WHAT TO LOOK FOR IN 2021

- Matthew Slater has earned an NFL record nine special teams Pro Bowl invitations and will look to add to that in 2021.
- Slater entered his 14th season with the Patriots in 2021, tied with Stephen Gostkowski,
 Bruce Armstrong and Steve Nelson for the fourth-most in team history, behind the 15 by
 Troy Brown and Julius Adams, the 16 by Steve Grogan and the 20 by Tom Brady.
- Slater has played in 190 regular season games. If he plays in all 16 games in 2021 he will reach 205, the fourth-most in team history and will be one of five players to play in 200 regular season games for the Patriots.

2020 ACCOMPLISHMENTS

Slater earned his ninth Pro Bowl invitation in 2020, extending his NFL record for most Pro Bowl selections as a special teamer. Slater is now tied with John Hannah (1976, 78-85) for second-most Pro Bowl selections as a Patriot with nine. Tom Brady holds the franchise record with 14.

LIKE FATHER LIKE SON

• Slater is one of 10 sons of Hall of Fame members to be drafted in NFL history.

HALL OF FAME FATHERS WITH SONS DRAFTED IN THE NFL

Jackie Slater (class of 2001) - son, Matthew Slater (NE)

Bobby Bell (class of 1983) — son, Bobby Bell (NYJ)
Tony Dorsett (class of 1994) — son, Anthony Dorsett (HOU)
Bob Griese (class of 1990) — son, Brian Griese (DEN)
Russ Grimm (class of 2010) — son, Cody Grimm (TB)
Howie Long (class of 2000) — sons Chris Long (STL) and Kyle Long (CHI)
Bruce Matthews (class of 2007) — son, Jake Matthews (ATL)
Don Shula (class of 1997) — son, Mike Shula (TB)
Kellen Winslow (class of 1995) — son, Kellen Winslow (CLE)

PRO BOWL RECORD



Slater has earned nine Pro Bowl invitations (2011-17, 19-20) as a special teams player. He passed Steve Tasker (1987, 90-95) for the most special teams Pro Bowl honors in NFL history last year. Slater is also the only special teams player to earn seven consecutive Pro Bowls, which he did from 2011-17.

ALL-STAR COMBINATION

• Slater was voted to the Pro Bowl for seven straight seasons from 2011-17 and two more from 2019-20. Those nine selections are two more than the seven that his father earned with the L.A. Rams. The Slater family's 16 combined Pro Bowls are the second-most among father-son contingents to have been voted to at least one Pro Bowl each.

MOST FATHER AND SON PRO BOWL SELECTIONS Players Pro Bowls

Archie (2), Peyton (14) and Eli Manning (4)	20
Jackie (7) and Matthew Slater (9)	16

ELECTED TEAM LEADER

• Slater has been named to nine Pro Bowls (2011-17, 19-20) for his special teams work, but perhaps more revealing of his value to New England is the fact that he was elected a captain by his teammates for the 11th straight season in 2021.

The special teams ace shared what it means to be a captain with high school football players in a story published by *The Boston Globe*. "You have to be able to put others before yourself. Being a captain and leadership is about serving, and to me, that means a great deal of sacrifice – putting aside personal agendas for the greater common goal. Leadership is equated with sacrifice. I think you have to be willing to do whatever it takes for the unit to succeed. I think you need to lead by example. A lot of times, it's about what you do, not what you say."

SLATER'S EMERGENCE WAS SPECIAL

• Bill Belichick acknowledged Matthew Slater's role as a gunner on special teams: "Matt is one of the best in the league," Belichick said. "Any time the punt return team has to double somebody, that makes it one less guy they can use somewhere else in the return. He almost always draws two guys out there unless they're in an eight-man rush. Most of the time, there's two guys out there — fourth-and-short, where they're trying to protect the box — but he draws a lot of double teams, and deservedly so. He does an outstanding job of covering punts."

SLATER'S SCORE

 During a 2007 game against Arizona State, UCLA's Matthew Slater returned a kickoff 89 yards for the final touchdown of his collegiate career. In the Patriots 16-10 win over Buffalo on Sept. 29, 2019, DB J.C.
 Jackson blocked a punt, which Slater returned 11 yards for his first NFL touchdown, 12 seasons after his last touchdown.



ALL-TIME PLAYOFF RESULTS

The Patriots have compiled a 37-21 record in their 58 playoff games and their .638 playoff winning percentage is the best in NFL history among teams that have played at least 15 postseason games.

PATRIOTS PLAYOFF RECORD BY ROUND

Round	Record
First Round*	0-1
Wild Card Round	4-4
Divisional Round	16-6
AFC Championship	11-4
AFL Championship	0-1
Super Bowl	6-5
Total	37-21

^{*1982} Strike Season

ALL-TIME BEST NFL PLAYOFF RECORDS (MINIMUM 15 POSTSEASON GAMES)

Team	Wins	Losses	Win Pct.
New England	37	21	.638
San Francisco	32	21	.604
Green Bay	36	24	.600
Baltimore	16	11	.593
Pittsburgh	36	26	.581
OAK/L.A. Raiders	25	19	.568
Dallas	35	28	.556

MOST POSTSEASON WINS ALL-TIME

Team	Wins
New England Patriots	37
Green Bay Packers	36
Pittsburgh Steelers	36
Dallas Cowboys	35
San Francisco 49ers	32
Oakland Raiders	25

PATRIOTS IN THE PLAYOFFS

The Patriots have qualified for the playoffs 27 times in their 60-year history. Twenty-one of those playoff berths have come in the 27 seasons since Robert Kraft purchased the team in 1994, a dramatic contrast to the six total playoff berths the team earned in its first 34 years of existence. The Patriots have won 22 division crowns - 19 since Robert Kraft's purchase in 1994 and 17 in the last 19 seasons.

PATRIOTS PLAYOFF SEASONS (27)

Year	How Qualified	Seed	Rec.	Result
2019	Division Champions	3	0-1	Wild Card Round
2018	Division Champions	2	3-0	Super Bowl Champions
2017	Division Champions	1	2-1	AFC Champions
2016	Division Champions	1	3-0	Super Bowl Champions
2015	Division Champions	2	1-1	AFC Championship Game
2014	Division Champions	1	3-0	Super Bowl Champions
2013	Division Champions	2	1-1	AFC Championship Game
2012	Division Champions	2	1-1	AFC Championship Game
2011	Division Champions	1	2-1	AFC Champions
2010	Division Champions	1	0-1	AFC Divisional Round
2009	Division Champions	3	0-1	Wild Card Round
2007	Division Champions	1	2-1	AFC Champions
2006	Division Champions	4	2-1	AFC Championship Game
2005	Division Champions	4	1-1	AFC Divisional Round
2004	Division Champions	2	3-0	Super Bowl Champions
2003	Division Champions	1	3-0	Super Bowl Champions
2001	Division Champions	2	3-0	Super Bowl Champions
1998	Wild Card	6	0-1	Wild Card Round
1997	Division Champions	3	1-1	AFC Divisional Round
1996	Division Champions	2	2-1	AFC Champions
1994	Wild Card	5	0-1	Wild Card Round
1986	Division Champions	3	0-1	AFC Divisional Round
1985	Wild Card	5	3-1	AFC Champions
1982*	16-Team Format	7	0-1	First Round
1978	Division Champions	2	0-1	AFC Divisional Round
1976	Wild Card	4	0-1	AFC Divisional Round
1963	Division Champions		1-1	AFL Championship Game

^{*-}Strike Year | Bold indicates Kraft era

37-21 Record

PLAYOFF BERTHS UNDER KRAFT

New England has qualified for the playoffs 27 times in the team's 61-year history. The Patriots have earned 21 of those playoff berths

in the 27 seasons since Robert Kraft purchased the team in 1994. New England has won 22 division crowns overall (21 AFC East crowns) and has qualified as a Wild Card team on four occasions (1976, '85, '94 and '98). The Patriots also qualified for the playoffs in 1982 as part of a 16-team tournament following a players' strike.



ANNUAL ACHIEVEMENT

The Patriots are also the only team to win more than half of their games in 19 straight seasons since the 1970 AFL-NFL merger, more than the 49ers (16 straight from 1983-98) and the Cowboys (16 straight from 1970-85).

The Patriots have now won nine or more games in 23 of the 27 seasons Robert Kraft has owned the team.

MOST CONSECUTIVE WINNING SEASONS (SINCE 1970 NFL MERGER)

Team	Years	Winning Seasons
New England	2001-19	19
San Francisco	1983-98	16
Dallas	1970-85	16
Oakland	1970-80	11

MOST CONSECUTIVE WINNING SEASONS ALL-TIME

Team	Years	Winning Seasons
Dallas	1966-85	20
New England	2001-19	19
	1983-98	
Oakland	1965-80	16
Chicago	1930-44	15
Green Bay	1934-47	14
Cleveland	1957-69	13

CONTINUED ADVANCEMENT

TEAMS TO WIN AT LEAST ONE PLAYOFF GAME IN CONSECUTIVE SEASONS

Team	Years	Consec. Seasons	Wins
New England	2011-18	8	16
Dallas	1991-96	6	12
Seattle	2012-16	5	8
New England	2003-07	5	11
Baltimore	2008-12	5	9
Philadelphia	2000-04	5	7
Green Bay	1993-97	5	9
Oakland	1973-77	5	7

2019 AFC EAST CHAMPIONS

The New England Patriots claimed the AFC East Division title for the 11th consecutive season and for the 19th time under Robert Kraft in 2019. New England joined the Atlanta Braves as the only franchises from the NFL, NBA, MLB or NHL to win at least 10 straight division titles. Atlanta won 14 consecutive division championships from 1991-2005.

DIVISION CHAMPIONSHIPS SINCE 1994

New England	19
Green Bay	
Pittsburgh	
Indianapolis	10

PLAYOFF TRENDS SINCE 1970

PATRIOTS PLAYOFF TRENDS (SINCE 1970 NFL MERGER)

All-Time (36-20)	Record
vs. AFC	30-15
vs. NFC	6-5
Home	23-5
Away	7-10
Neutral	
Leading at Halftime	
Trailing at Halftime	
Tied at Halftime	
Leading After 3 Quarters	
Tied After 3 Quarters	
Trailing After 3 Quarters	
Decided by 7 Points or Fewer	
Decided by 3 Points or Fewer	7-4
When Scoring First	27-8
When Not Scoring First	
Positive Turnover Ratio	
Even Turnover Ratio	
Negative Turnover Ratio	
Winning or Even Penalty Ratio	
Losing Penalty Ratio	
With a 100-Yard Rusher	
Without a 100-Yard Rusher	
With a 100-Yard Receiver	
Without a 100-Yard Receiver	
When Allowing a 100-Yard Rusher	
When Not Allowing a 100-Yard Rusher	
When Allowing a 100-Yard Receiver	
When Not Allowing a 100-Yard Receiver	
With a 300-Yard Passer	
Without a 300-Yard Passer	
Allowing a 300-Yard Passer	
Not Allowing a 300-Yard Passer	28-17

RECORD PLAYOFF PARTICIPATION

The Patriots played at least one postseason game for 11 straight seasons from 2009-19, the most consecutive seasons participating in a postseason game in NFL history.

MOST CONSECUTIVE SEASONS PARTICIPATING IN A PLAYOFF GAME

Team	Consec. Seasons (Yrs)
New England	11 (2009-19)
Dallas	9 (1975-83)
Indianapolis	9 (2002-10)
Dallas	8 (1966-73)
Green Bay	8 (2009-16)
L.A. Rams	8 (1973-80)
Pittsburgh	8 (1972-79)
San Francisco	8 (1983-90)

MOST PLAYOFF WINS IN A DECADE

The Patriots won 16 playoff games in the 2010's, a new record for the most playoff victories by any NFL team in a decade.

MOST PLAYOFF VICTORIES IN A DECADE

<i>Team</i> New England	Decade 2010s	Playoff Wins 16	Championships 2014, 16, 18
New England	2000s	14	2001, 03, 04
Dallas	1970s	14	1971, 77
Pittsburgh	1970s	14	1974-75, 1978-79
San Francisco	1980s	13	1981, 84, 1988-89
Dallas	1990s	12	1992-93, 95
Washington	1980s	11	1982, 87
Buffalo	1990s	10	
Philadelphia	2000s	10	-
Pittsburgh	2000s	10	2005, 08

SUSTAINED PLAYOFF SUCCESS

The Patriots won 12 playoff games from 2014-18, the NFL's highest playoff victory total over a five-season span.

MOST PLAYOFF VICTORIES IN A FIVE-YEAR SPAN

Team	5-Year Span	Playoff Wins	SB Wins
New England	2014-18	12	3
New England	2003-07	11	2
Dallas	1991-95	11	3
Dallas	1992-96	11	3
New England	2013-17	10	2
New England	2001-05	10	3
Pittsburgh	1974-78	10	3
Pittsburgh	1975-79	10	3

PATS REACH 50 PLAYOFF GAMES

The Patriots are one of six NFL teams with 50 or more postseason games played in their franchise's history.

MOST POSTSEASON GAMES PLAYED

Team	Games Played
Dallas	63
Pittsburgh	62
Green Bay	60
New England	58
San Francisco	53
Minnesota	51

PATRIOTS AT HOME IN THE PLAYOFFS

The Patriots are 23-5 (.821) at home in the playoffs in their history. Twenty-seven of the franchise's 28 home playoff games have taken place since Robert Kraft purchased the team in 1994. After Kraft bought the team, the Patriots won 11 consecutive home playoff games before experiencing a home loss.

PATRIOTS AT HOME IN THE PLAYOFFS (23-5)

Date	Round	Opponent	W/L	Score
01/04/20	AFC Wild Card	Tennessee	L	13-20
01/13/19	AFC Divisional	L.A. Chargers	W	41-28
01/21/18	AFC Championship	Jacksonville	W	24-20
01/13/18	AFC Divisional	Tennessee	W	35-14
01/22/17	AFC Championship	Pittsburgh	W	36-17
01/14/17	AFC Divisional	Houston	W	34-16
01/16/16	AFC Divisional	Kansas City	W	27-20
01/18/15	AFC Championship	Indianapolis	W	45-7
01/10/15	AFC Divisional	Baltimore	W	35-31
01/11/14	AFC Divisional	Indianapolis	W	43-22
01/20/13	AFC Championship	Baltimore	L	13-28
01/13/13	AFC Divisional	Houston	W	41-28
01/22/12	AFC Championship	Baltimore	W	23-20
01/14/12	AFC Divisional	Denver	W	45-10
01/16/11	AFC Divisional	N.Y. Jets	L	21-28
01/10/10	AFC Wild Card	Baltimore	L	14-33
01/20/08	AFC Championship	San Diego	W	21-12
01/12/08	AFC Divisional	Jacksonville	W	31-20
01/07/07	AFC Wild Card	N.Y. Jets	W	37-16
01/07/06	AFC Wild Card	Jacksonville	W	28-3
01/16/05	AFC Divisional	Indianapolis	W	20-3
01/18/04	AFC Championship	Indianapolis	W	24-14
01/10/04	AFC Divisional	Tennessee	W	17-14
01/19/02	AFC Divisional	Oakland	W	16-13 (OT)
12/28/97	AFC Wild Card	Miami	W	17-3
01/12/97	AFC Championship	Jacksonville	W	20-6
01/05/97	AFC Divisional	Pittsburgh	W	28-3
12/31/78	AFC Divisional	Houston	L	14-31

HOME DOMINANCE

The Patriots have a 23-5 (.821) all-time record in home playoff games. The Patriots .821 winning percentage at home in the post-season is first among teams with at least 15 home playoff games and their 23 wins are the most. The Patriots are one of four teams with at least 20 playoff wins at home. Pittsburgh, Dallas and San Francisco have 21 home wins in the postseason.

BEST HOME PLAYOFF RECORDS

Team	Record	Win Pct.
New England	23-5	821
Seattle	12-3	800
Buffalo	12-3	800
Las Vegas	19-5	792
Denver	17-5	773
Green Bay	20-6	

AT HOME IN THE PLAYOFFS

LONGEST CONSECUTIVE HOME PLAYOFF WINNING STREAKS

Team	Wins	Seasons
Green Bay	13	1939-2001
New England	11	1996-2008
Seattle	10	2005-16
New England	9	2013-18
Buffalo	9	1988-95
Washington	8	1942-83

PATRIOTS IN THE WILD CARD ROUND

WILD CARD PLAYOFF RESULTS (4-5)

Date	Round	Opponent	W/L	Score
01/04/20	AFC Wild Card	Tennessee	L	13-20
01/10/10	AFC Wild Card	Baltimore	L	14-33
01/07/07	AFC Wild Card	N.Y. Jets	W	37-16
01/07/06	AFC Wild Card	Jacksonville	W	28-3
01/03/99	AFC Wild Card	at Jacksonville	L	10-25
12/28/97	AFC Wild Card	Miami	W	17-3
01/01/95	AFC Wild Card	at Cleveland	L	13-20
12/28/85	AFC Wild Card	at N.Y. Jets	W	26-14
01/08/83*	First Round	at Miami	L	13-28

^{*16-}Team Format

PATRIOTS IN THE DIVISIONAL ROUND

DIVISIONAL PLAYOFF RESULTS (16-6)

Date	Round		Opponent	W/L	Score
01/13/19	AFC Divisional		L.A. Chargers	W	41-28
01/13/18	AFC Divisional		Tennessee	W	35-14
01/14/17	AFC Divisional		Houston	W	34-16
01/16/16	AFC Divisional		Kansas City	W	27-20
01/10/15	AFC Divisional		Baltimore	W	35-31
01/11/14	AFC Divisional		Indianapolis	W	43-22
01/13/13	AFC Divisional		Houston	W	41-28
01/14/12	AFC Divisional		Denver	W	45-10
01/16/11	AFC Divisional		N.Y. Jets	L	21-28
01/12/08	AFC Divisional		Jacksonville	W	31-20
01/14/07	AFC Divisional	at	San Diego	W	24-21
01/14/06	AFC Divisional	at	Denver	L	13-27
01/16/05	AFC Divisional		Indianapolis	W	20-3
01/10/04	AFC Divisional		Tennessee	W	17-14
01/19/02	AFC Divisional		Oakland	W	16-13 (OT)
01/03/98	AFC Divisional	at	Pittsburgh	L	6-7
01/05/97	AFC Divisional		Pittsburgh	W	28-3
01/04/87	AFC Divisional	at	Denver	L	17-22
01/05/86	AFC Divisional	at	L.A. Raiders	W	27-20
12/31/78	AFC Divisional		Houston	L	14-31
12/18/76	AFC Divisional	at	Oakland	L	21-24
12/28/63	AFC Divisional	at	Buffalo	W	26-8

PATRIOTS IN THE AFC TITLE GAME

AFC CHAMPIONSHIP GAME RESULTS (11-4)

Date	Round	Opponent	W/L	Score
01/20/19	AFC Championship at	Kansas City	W	37-31 (OT)
01/21/18	AFC Championship	Jacksonville	W	24-20
01/22/17	AFC Championship	Pittsburgh	W	36-17
01/24/16	AFC Championship at	Denver	L	18-20
01/18/15	AFC Championship	Indianapolis	W	45-7
01/19/14	AFC Championship at	Denver	L	16-26
01/20/13	AFC Championship	Baltimore	L	13-28
01/22/12	AFC Championship	Baltimore	W	23-20
01/20/08	AFC Championship	San Diego	W	21-12
01/21/07	AFC Championship at	Indianapolis	L	34-38
01/23/05	AFC Championship at	Pittsburgh	W	41-27
01/18/04	AFC Championship	Indianapolis	W	24-14
01/27/02	AFC Championship at	Pittsburgh	W	24-17
01/12/97	AFC Championship	Jacksonville	W	20-6
01/12/86	AFC Championship at	Miami	W	31-14

PATRIOTS IN THE SUPER BOWL

SUPER BOWL RESULTS (6-5)

D-4-	Daniel	O	147/1	C
Date	Round	Opponent	W/L	. Score
02/03/19	Super Bowl LIII	L.A. Rams	W	13-3
02/04/18	Super Bowl LII	Philadelphia	L	33-41
02/05/17	Super Bowl LI	Atlanta	W	34-28 (OT)
02/01/15	Super Bowl XLIX	Seattle	W	28-24
02/05/12	Super Bowl XLVI	N.Y. Giants	L	17-21
02/03/08	Super Bowl XLII	N.Y. Giants	L	14-17
02/06/05	Super Bowl XXXIX	Philadelphia	W	24-21
02/01/04	Super Bowl XXXVIII	Carolina	W	32-29
02/03/02	Super Bowl XXXVI	St. Louis	W	20-17
01/26/96	Super Bowl XXXI	Green Bay	L	21-35
01/26/86	Super Bowl XX	Chicago	L	10-46

WRAPPING IT UP

The Patriots clinched the division title for the 22nd time in their history in 2019. It was the 11th consecutive year that the Patriots won the division.

DIVISION-CLINCHING GAMES

Year	Date Clinched	Opponent	Score	Record	2nd Place
2019	12/21/19	BUF	24-17	12-4	BUF (10-6)
2018	12/23/18	BUF	24-12	11-5	MIA (7-9)
2017	12/17/17	at PIT	27-24	13-3	BUF (9-7)
2016	12/18/16	at DEN	16-3	14-2	MIA (10-6)
2015	12/13/15	at HOU	27-6	12-4	NYJ (10-6)
2014	12/14/14	MIA	41-13	12-4	BUF (9-7)
2013	12/15/13	at BAL	41-7	12-4	NYJ (8-8)
2012	12/02/12	at MIA	23-16	12-4	MIA (7-9)
2011	12/18/11	at DEN	41-23	13-3	NYJ (8-8)
2010	12/26/10	at BUF	34-3	14-2	NYJ (11-5)
2009	12/27/09	JAX	35-7	10-6	NYJ (9-7)
2007	11/25/07	PHI	31-28	16-0	BUF (7-9)
2006	12/24/06	at JAX	24-21	12-4	NYJ (10-6)
2005	12/17/05	TB	28-0	10-6	MIA (9-7)
2004	12/12/04	CIN	35-28	14-2	NYJ (10-6)
2003	12/07/03	MIA	12-0	14-2	MIA (10-6)
2001	01/06/02@	at CAR	38-6	11-5	MIA (11-5)
1997	12/22/97@	at MIA	14-12	10-6	MIA (9-7)
1996	12/15/96	at DAL	6-12	11-5	BUF (10-6)
1986	12/22/86@	at MIA	34-27	11-5	NYJ (10-6)
1978	12/10/78	BUF	26-24	11-5	MIA (11-5)
1963	12/28/63*	at BUF	26-8	7-6-1	BUF (7-6-1)
@Season	Finale				

[@]Season Finale

^{*}Division-deciding AFL playoff in Buffalo, N.Y.

EIGHT STRAIGHT AFC CHAMP. GAMES

The Patriots advanced to the AFC Championship for the eighth straight season in 2018, the most consecutive conference title game appearances by any team in NFL history.

MOST CONSECUTIVE CONFERENCE CHAMPIONSHIP GAME APPEARANCES SINCE 1970 MERGER

Team	Years	Results
New England (8) 2011-18 (5-3)	W, L, L, W, L, W, W, W
Oakland (5) 1973-77	(1-4) L, L, L, W, L
Philadelphia(4)	2001-04	(1-3) L, L, L, W
Buffalo(4)	1990-93	(4-0) W, W, W, W
Dallas(4)	1970-73	(2-2) W, W, L, L
		(3-1) W, W, L, W
Kansas City(3)	2018-20	(2-1) L, W, W
San Francisco (3) 2011-13	(1-2) L, W, L
		(0-3) L, L, L
Green Bay(3)	1995-97	(2-1) L, W, W
Miami(3) 1971-73	(3-0) W, W, W
Pittsburgh(3)) 1974-76	(2-1) W, W, L
San Francisco (3)	1992-94	(1-2) L, L, W
San Francisco(3)	1988-90	(2-1) W, W, L
St. Louis (3)) 1974-76	(0-3) L, L, L

PATRIOTS MOST BYES SINCE 2001

The Patriots secured a first round playoff bye in 2018 for the 13th time since 2001- a feat unmatched by any team in the NFL in the last 18 years.

MOST PLAYOFF BYES SINCE 2001

Team	Playoff Byes
New England	13
Denver	5
Pittsburgh	5
Atlanta	4
Chicago	4
Philadelphia	4

MOST BYES SINCE 1990

The Patriots lead the NFL with 14 first-round byes since the current NFL playoff format was instituted in 1990. The Patriots earned a first-round bye for nine straight seasons from 2010-18, becoming the first team in NFL history to do so. Dallas and San Francisco earned four straight byes from 1992-95 and Denver had four straight from 2012-15.

MOST BYES SINCE 1990

Team	Playoff Byes
New England	14
Pittsburgh	9
San Francisco	9
Denver	8

TITLE TOWN

The Patriots extended their mark to 11 straight division titles in 2019. They joined the Atlanta Braves (14) as the only franchises from the NFL, NBA, MLB or NHL to win at least 10 straight division titles. The New York Yankees (1998-2006), Colorado Avalanche (1995-2003), LA Lakers (1982-90) and Boston Celtics (1957-65) are the teams from the other major four sports that have streaks of nine straight titles.

MOST CONSECUTIVE NFL DIVISION TITLES

Team	Division	Titles	Years
New England	AFC East	11	2009-19
L.A. Rams	NFC West	7	1973-79
Pittsburgh	AFC Central	6	1974-79
Minnesota	NFC Central	6	1973-78
Dallas	NFL Capitol/NFC East	6	1966-71
Cleveland	American/Eastern Conf.	6	1950-55
New England	AFC East	5	2003-07
Kansas City	AFC West	5	2016-20
Denver	AFC West	5	2011-15
Indianapolis	AFC South	5	2003-07
Dallas	NFC East	5	1992-96
San Francisco	NFC West	5	1986-90
Chicago	NFC Central	5	1984-88
Oakland	AFC West	5	1972-76

The Patriots won the AFC East for 11 straight seasons from 2009-19, besting the five straight the team won from 2003-07 for the longest streak in AFC East division history. The Patriots have also won 17 of the last 19 division crowns overall and 19 division titles in the 26 seasons since Robert Kraft bought the team in 1994.

MOST CONSECUTIVE AFC EAST TITLES

Team	Streak	Years
New England	11	2009-19
New England	5	2003-07
Buffalo	4	1988-91
Miami	4	1981, 83-85*
Miami	4	1971-74
Baltimore Colts	3	1975-77
Buffalo Bills	3	1964-66@

*Due to 1982 strike, the NFL played just a nine-game season and the standings were not divided into divisions that season.

@AFL

ALL-TIME SUPER BOWL BERTHS

The Patriots advanced to their 11th Super Bowl in the 2018 season, a total that is the most in NFL history.

MOST SUPER BOWL APPEARANCES

Team	Super Bowls
New England	11
Dallas	8
Denver	8
Pittsburgh	8
San Francisco	7
GB, NYG, OAK, WAS, M	IA5

CONSECUTIVE WINNING SEASONS

The Patriots have 34 seasons in which the team has finished above .500 since the 1970 merger, second only to the Pittsburgh Steelers with 37. New England also led the NFL with 19 consecutive winning seasons (2001-19).

MOST CONSECUTIVE SEASONS AT .500 OR BETTER

Team	Seasons	Consecutive Seasons
Dallas	1965-85	21
New England	2001-19	19
Cleveland	1957-73	17

STRONG IN THE SECOND HALF

Since 2001, the Patriots have done a remarkable job of finishing the season strong, compiling an NFL-best 117-38 (.755) record in games on or after Thanksgiving.

PATRIOTS BEFORE AND AFTER THANKSGIVING SINCE 2001

Season	Pre-Thanksgiving	Post-Thanksgiving	Overall
2001	5-5 (.500)	9-0 (1.000)	14-5*
2002	6-5 (.545)	3-2 (.600)^	9-7
2003	9-2 (.818)	8-0 (1.000)	17-2*
2004	9-1 (.900)	8-1 (.889)	17-2*
2005	6-4 (.600)	5-3 (.625)	11-7*
2006	7-3 (.700)	7-2 (.777)	14-5*
2007	10-0 (1.000)	8-1 (.889)	18-1*
2008	7-4 (.636)	4-1 (.800)	11-5
2009	7-3 (.700)	3-4 (.429)	10-7*
2010	8-2 (.800)	6-1 (.857)^	14-3*
2011	7-3 (.700)	8-1 (.889)	15-4*
2012	7-3 (.700)	6-2 (.750)^	13-5*
2013	8-3 (.727)	5-2 (.833)	13-5*
2014	9-2 (.818)	6-2 (.750)	15-4*
2015	10-0 (1.000)	3-5 (.375)	13-5*
2016	8-2 (.800)	9-0 (1.000)	17-2*
2017	8-2 (.800)	7-2 (.777)	15-4*
2018	7-3 (.700)	7-2 (.778)	14-5*
2019	10-1 (.909)	2-4 (.333)	12-5*
2020	4-6 (.400)	3-3 (.500)	7-9
Totals	152-54 (.738)	117-38 (.755)	269-92

*-Includes playoffs ^Includes games played on Thanksgiving

BEST RECORDS ON OR AFTER THANKSGIVING SINCE 2001 (INCLUDING PLAYOFFS)

W	L	T	Pct.
117	38	0	.755
91	50	0	.645
91	52	0	.636
83	54	0	.606
83	57	0	.593
	117 91 91 83	117 38 91 50 91 52 83 54	117 38 0 91 50 0 91 52 0 83 54 0

FORCING THE ISSUE

The Patriots lead the NFL with a plus-227 turnover margin since 1994.

NFL TURNOVER MARGIN SINCE 1994

New England	+227
Kansas City	+163
Green Bay	+114

SHARP AT GILLETTE

The Patriots not only have the best home record at their home stadium in the NFL since 1970, but the club also owns three 20-game home win streaks in Gillette Stadium history: a 20-game regular season win streak from 2008-11 and two 21-game win streaks that includes the playoffs.

Gillette STADIUM

HIGHEST HOME WINNING PERCENTAGE SINCE 1970 (MINIMUM 25 GAMES)

Team	Stadium	W-L-T	Win Pct.
New England	Gillette Stadium	126-27-0	.824
Miami	Orange Bowl	101-22-1	.819
Minnesota	Metropolitan Stadium	64-23-1	.733
Pittsburgh	Heinz Field	116-43-1	.728
Pittsburgh	Three Rivers Stadium	169-67-0	.716
Denver	Mile High Stadium	167-66-4	.715
Baltimore	MT&T Bank Stadium	131-53-0	.712
Seattle	Century Link	106-46-0	.697

LONGEST HOME WINNING STREAK/PATRIOTS HISTORY (REGULAR SEASON ONLY)

Streak	First Win	Last Win
20	Dec. 21, 2008	Oct. 16, 2011
18	Oct. 22, 2017	Nov. 24, 2019
18	Dec. 29, 2002	Sept. 8, 2005
16	Dec. 30, 2012	Dec. 28, 2014
12	Nov. 26, 2006	Sept. 7, 2008
10	Sept. 18, 1976	Oct. 30, 1977

LONGEST HOME WINNING STREAK/NFL HISTORY (REGULAR SEASON)

Streak	Team
27	Miami (1971-74)
25	Green Bay (1995-98)
24	Denver (1996-98)
20	New England (2008-11)
20	Green Bay (1928-32)

LONGEST HOME WINNING STREAK/PATRIOTS HISTORY (REGULAR SEASON AND POSTSEASON)

Streak	First Win	Last Win
21	Oct. 22, 2017	Nov. 24, 2019
21	Dec. 29. 2002	Sept. 8. 2005

LONGEST HOME WINNING STREAK/NFL HISTORY (REGULAR SEASON AND POSTSEASON)

Streak	Team
31	Miami (1971-74)
29	Green Bay (1995-98)
21	New England (2017-19)
21	New England (2002-05)
20	Green Bay (1929-32)

TOP OFFENSE

The Patriots finished in the top-10 in offense for seven straight seasons (2007-13), third behind the San Francisco 49ers with 15 (1982-96) and the 11 straight by New Orleans (2006-16)

TOP-10 OFFENSE

Since the 1970 merger, the Patriots offense has finished with a top-10 ranking 23 times, including 13 times under Bill Belichick.

TOP-10 OFFENSE UNDER BILL BELICHICK

Year	Rank	Yards per Game
2018	5	393.4
	1	
2016	4	386.3
2015	6	374.4
2013	7	384.5
2012	1	427.9
2011	2	428.0
2010	8	363.8
2009	3	397.3
2008	5	365.4
2007	1	411.3
2005	7	352.0
2004	7	411.3

BEND DON'T BREAK

The Patriots finished first in the NFL in total defense for the first time in team history in 2019 and first in points allowed for the third time in team history.

PATRIOTS DEFENSIVE RANKINGS SINCE 2000

Year	Avg. Points Allowed	
	22.1 (7)	
	14.0 (1)	
2018	20.3 (7)	359.1 (21)
2017	18.5 (5)	366.0 (29)
2016	15.6 (1)	326.4 (8)
	19.7 (10)	
2014	19.5 (8)	344.1 (13)
	21.1 (10)	
2012	20.7 (9t)	373.3 (25)
2011	21.4 (15)	411.1 (31)
	19.6 (8)	
2009	17.8 (5)	320.2 (11)
	19.3 (8)	
	17.1 (A)	
	14.8 (2)	
2005	21.1 (17)	330.2 (26)
	16.3 (2t)	
2003	14.9 (1)	291.6 (7)
2002	21.6 (17)	336.1 (23)
	17.0 (6)	
	21.1 (17)	

IN A RUSH FOR THE END ZONE

Since 2003, the Patriots and Saints are the only teams to average at least one rushing touchdown per game. The Patriots have 315 rushing touchdowns in 288 games.

MOST RUSHING TOUCHDOWNS SINCE 2003 (REGULAR SEASON ONLY)

Team	Rush	TDs since	2003
New England			315
New Orleans			

HISTORIC SCORING CLIP

The Patriots had a historic scoring output over a three-game span in October and November 2014. New England tied a team record by scoring 40 or more points in three consecutive games from Oct. 26 to Nov. 16. The Patriots also scored 40 or more in three straight games in 2007. The Patriots have scored 40 or more points 62 times in team history, including 35 times since Bill Belichick became head coach in 2000, and 19 times since 2010.

MOST CONSECUTIVE GAMES WITH 40+ POINTS IN PATRIOTS HISTORY

Gm	Year	Game 1	Game 2	Game 3
3	2014	10/26/14 (51-23 v. CHI)	11/02/14 (43-21 v. DEN)	11/16/14 (42-20 @ IND)
3	2007	10/14/07 (48-27 @ DAL)	10/21/07 (49-28 @ MIA)	10/28/07 (52-7 v. WAS)
2	1962	09/21/62 (41-16 v. DEN)	10/06/62 (43-14 @ NYT)	
2	2002	09/15/02 (44-7 @ NYJ)	09/22/02 (41-38 v. KC)	
2	2008	12/14/08 (49-26 @ OAK)	12/21/08 (47-7 v. ARZ)	
2	2010	11/25/10 (45-24 @ DET)	12/06/10 (45-3 v. NYJ)	
2	2012	11/18/12 (59-24 v. IND)	11/22/12 (49-19 @ NYJ)	
2	2015	09/20/15 (40-32 @ BUF)	09/27/15 (51-17 vs. JACK)	

SCORING FLURRY

The Patriots scored three touchdowns in a 57-second span during the final two minutes of the first half against Chicago on Oct. 26, 2014, turning a 17-7 lead into a 38-7 cushion. It was the fastest three-touchdown flurry in the NFL since the Patriots had three touchdowns in 52 seconds against the New York Jets on Nov. 22, 2012. The Patriots are one of three teams to score three touchdowns in under a minute since the 1970 merger, and are the only team to have achieved the feat twice.

NFL TEAMS TO SCORE THREE TDS IN LESS THAN ONE MINUTE

Team	Opponent	Date
New England	Chicago	10/26/14
New England	N.Y. Jets	11/22/12
Seattle	Minnesota	09/29/02
Atlanta	Carolina	10/04/98

HOW THE PATRIOTS SCORED THREE TOUCHDOWNS IN 57 SECONDS:

- Rob Gronkowski caught a 2-yard touchdown pass from Tom Brady with 1:57 left in the first half to make the score 24-7 and cap off a 10-play, 80-yard drive.
- After the Patriots defense forced a three-and-out, a 42-yard Julian Edelman punt return gave New England possession at the Chicago 9-yard line, and Brady found Brandon LaFell for a 9-yard touchdown on the next play to give the Patriots a 31-7 lead with 1:07 left in the first half.
- On the Bears first play following the LaFell touchdown, Zach Moore forced a Jay Cutler fumble that was recovered by Rob Ninkovich and returned for a 15-yard touchdown that gave the Patriots a 38-7 Patriots lead with 55 seconds left in the first half

COMEBACKS FOR THE AGES

The Patriots have staged two historic come-from-behind victories over the past several seasons:

Belichick coached the Patriots back from a 25-point deficit to win Super Bowl LI. A comeback of that magnitude is extremely rare. There had been 2,656 games in which a team led by 25 points or more in NFL history, including the postseason. Teams leading by 25 had recorded 2,647 wins, seven losses and two ties, a winning percentage of .997.

New England came back from a 24-point deficit to defeat the Broncos, 34-31, in overtime in a Sunday Night Football matchup on Nov. 24, 2013, marking the largest regular season comeback win in team history, after trailing 24-0 at halftime.

New England's previous best comeback win was from a 23-0 deficit to win, 38-23, vs. Seattle (09/16/84). The Patriots also came back from 22 points down to win at the New York Giants, 23-22 (12/21/96). The Patriots have come from 21 points down to win four times, most recently vs. Buffalo (01/01/12).

The Patriots Football Network (PFN) is the full portfolio of media offerings from the six-time Super Bowl Champion New England Patriots. PFN provides Patriots content produced both in-house and with media partners spanning print, television, radio and the Internet.

PATRIOTS ALL ACCESS

The Emmy Award-winning "Patriots All-Access" airs weekly throughout the season on WBZ-TV Channel 4 in Boston and regional affiliates in Hartford, Providence, Springfield, Burlington, Portland and Bangor. "Patriots All-Access" features exclusive behind-the-scenes access and in-depth weekly features on Patriots players and personnel. Hosted by WBZ's Steve Burton, the show features weekly sit-downs with Bill Belichick including the popular "Belestrator" segment where the coach breaks down upcoming opponents with Scott Zolak.

"Patriots All-Access" airs Fridays from 7-8 p.m. on **WBZ-TV** and Sunday from 9-10 a.m. on **myTV38** in Boston. **Check local listings for airtime.**

PATRIOTS THIS WEEK

Insider information. Passionate debate. Timely analysis. That's what "Patriots This Week" delivers. The show, hosted by Bob Socci with former Patriots Scott Zolak and Levin Reid, is a fast-paced, half-hour of football talk. From breaking down the previous contest to game planning the next opponent, there's no better way to get ready for football than "Patriots This Week" — every Friday night at 10:30 p.m. on NBC Sports Boston.

PATRIOTS.COM

NEWS

Patriots.com features daily updates and exclusive content from the writers of Patriots Football Weekly, offering everything from breaking news to player features and the popular "Unfiltered Q&A" postings.

VIDEO

The Patriots offer video ready for any device with a screen. Live video includes every Bill Belichick and player press conference, the Dunkin' pregame and postgame shows and other events such as special episodes of Patriots All-Access and the Patriots Hall of Fame induction ceremony. On demand video ranges from daily news updates, special features, player interviews, game highlights and Patriots Cheerleaders. Video offerings also include exclusive content such as postgame locker room celebrations and "Belichick Breakdowns" where coach gives his unique insight into opponents and plays.

AUDIO

Live, original radio shows and on demand podcasts produced from the studios at Gillette Stadium are available on Patriots.com, the Patriots app, Tuneln Radio, iTunes and other podcast platforms. The line-up includes "Patriots Unfiltered," the team's flagship show featuring the writers from Patriots.com and "Patriots Playbook" with John Rooke. Also, "Pats from the Past" has Patriots Hall of Fame Executive Director Bryan Morry and Matt Smith, Patriots Executive Producer, sitting down for extended conversations with former Patriots. Morry and Smith's combined 40 years of experience with the team makes for great interviews with fan favorites over the decades.

Additional audio content includes every press conference and conference call, player interviews, Training Camp-cast, Patriots Roster Report, Patriots Prospect Reports and special live NFL Draft shows. Wherever there's a speaker, there's Patriots audio, anytime, anywhere. Check Patriots.com for in-season and out-of-season schedules.

PHOTOS

The Patriots in-house photographers produce the largest selection of Patriots game action and behind-the-scenes photos in the world. Hundreds of player and cheerleader galleries will keep you clicking!

PATRIOTS SOCIAL MEDIA

The Patriots social media channels bring the fans closer to the team with unmatched behind-the-scenes access. From press releases and roster transactions to action photos and exclusive videos, the Patriots social media accounts are a must follow for all Patriots fans. The Patriots are active on multiple platforms, providing on-field statistics and milestones, off-the-field lifestyle content as well as information, news and updates. Follow the team's official accounts: Facebook (NewEnglandPatriots), Twitter (@patriots), Instagram (@patriots), Snapchat ('patriots'), YouTube (patriots), Google+ (+patriots) Pinterest (patriots) and TikTok (patriots).

PATRIOTS MONDAY ON WEEL

WEEI Sports Radio broadcasts Patriots Monday each week, offering fans unique insight and analysis from Bill Belichick and Patriots players. WEEI will broadcast Patriots Monday each week, kicking off with "The Greg Hill Show" at 6 a.m., followed by Andy Gresh and Rich Keefe at 10 a.m. and Lou Merloni and Christian Fauria from 2 to 6 p.m.

PATRIOTS FRIDAY ON WEEL

WEEI also broadcasts Patriots Friday each week, offering fans a look ahead at the weekend's game, match ups and rivalries. Various Patriots players will be featured on air. WEEI will broadcast Patriots Fridays each week throughout the season with.

98.5 THE SPORTS HUB PATRIOTS RADIO NETWORK





FLAGSHIP STATION OF THE NEW ENGLAND PATRIOTS

98.5 The Sports Hub is the Patriots flagship station, broadcasting every Patriots game across its radio network and featuring broadcasting duo Bob Socci and Scott Zolak. Three hours prior to kickoff, during halftime and after the game, Marc Bertrand and Chris Gasper will be serving up all the timely news and notes, while Jim Murray will join Bertrand for the postgame news, including live sound from the postgame press conferences.

will be se will join B	rving up all ertrand for	the timely n	ews and e news, i	notes, while Ji	m Murray
FLAGSH	IP STATIC)N			
WBZ-FM	Boston	98.5 FM	NEW	HAMPSHIRE	
			WFNQ	Nashua	106.3 FM
MASSAC	HUSETTS		WPKQ	North Conway	103.7 FM
			WSAK	Hampton	1021 FM

WBZ-FM	Boston	98.5 FM
WAQY	Springfield	102.1 FM
WBEC	Pittsfield	1420 AM
WPKZ	Fitchburg 1280	AM/105.3 FM
WNAW	North Adams	1230 AM
WBSM	New Bedford	1420 AM
WPVQ	Greenfield	95.3 FM
WSAR	Fall River	1480 AM
WWFX	Worcester	100.1 FM
WXTK	Hyannis	95.1 FM
WMRC	Milford 103.1 F	M/1490 AM
WBOQ	Gloucester	104.9 FM

MAINE

WBLM	Portland	102.9 FM
WEBB	Augusta	98.5 FM
WWMJ	Bangor	92.9 FM
WOZI	Presque Isle	101.9 FM

CONNECTICUT

WTIC	Hartford	1080 AM
WINY	Putnam	1350 AM
WGCH	Greenwich149	90AM/105 5FM

WFNQ	Nachua		106.3	⊏ N <i>A</i>
WHIVQ	Nashua		106.3	LIVI
WPKQ	North Conv	vay	103.7	FΜ
WSAK	Hampton		102.1	FΜ
WSHK	Portsmouth/I	Dover	105.3	FΜ
WNNH	Concord		99.1	FΜ
WLNH	Laconia		98.3	FΜ
WINQ	Keene		98.7	FΜ
WTSV	Claremont	94.3	, 94.5	FM/
			1230	ΑM

VERMONT

WCPV	Burlington	101.3 FM
WDEV	Waterbury550	AM/96.1 FM
WLVB	Morrisville	93.9 FM
WDVT	Rutland	94.5 FM
WINQ	Brattleboro	1490 AM

RHODE ISLAND

WPRO	Providence	630 AM
WEAN	Providence	99.7 FM

NEW YORK

WHTK	Rochester	1280 AM
***	Nochester	IZOU AIVI



WINNINGEST PRO SPORTS TEAMS SINCE 1994

PATRIOTS ARE WINNINGEST PRO SPORTS FRANCHISE SINCE 1994

Since the 1994 season, the Patriots have won 68.8 percent of their regular season games (298-135), which is the highest winning percentage in major American professional sports over that period. Since 1994, there have been 145 franchises that have fielded teams in the five major American sports leagues (NFL, MLB, NBA, NHL and MLS) and completed more than two full seasons of competition.

HIGHEST WINNING PERCENTAGE IN MAJOR AMERICAN PROFESSIONAL SPORTS, 1994-PRESENT

(Regular Season - Includes National Football League, Major League Baseball, National Basketball Association, National Hockey League and Major League Soccer)

Records updated through games completed on September 13, 2021

Rk.	Records since 1994	Lg.	w	L	T/OTL	PCT.
1	New England Patriots	NFL	298	135	0	0.688
2	San Antonio Spurs	NBA	1435	711	0	0.669
3	Green Bay Packers	NFL	275	155	2	0.639
4	Pittsburgh Steelers	NFL	275	156	2	0.637
5	Vegas Golden Knights	NHL	173	94	24	0.636
6	Detroit Red Wings	NHL	1094	649	284	0.610
7	Los Angeles FC	MLS	54	30	29	0.606
8	Seattle Sounders FC	MLS	194	120	96	0.590
9	New York Yankees	MLB	2547	1797	0	0.586
10	Utah Jazz	NBA	1258	888	0	0.586
11	Indianapolis Colts	NFL	253	180	0	0.584
12	Dallas Stars	NHL	1042	709	274	0.582
13	Boston Bruins	NHL	1028	699	299	0.581
14	Pittsburgh Penguins	NHL	1054	733	237	0.579
15	St. Louis Blues	NHL	1036	717	275	0.579
16	Philadelphia Flyers	NHL	1012	698	302	0.578
17	Washington Capitals	NHL	1037	727	256	0.577
18	Los Angeles Lakers	NBA	1236	909	0	0.576
19	Colorado Avalanche/Quebec Nordiques	NHL	1037	741	248	0.573
20	New Jersey Devils	NHL	1022	727	276	0.573
21	Denver Broncos	NFL	248	185	0	0.573
22	New York City FC	MLS	97	68	50	0.567
23	Oklahoma City/Seattle Thunder	NBA	1217	929	0	0.567
24	Houston Rockets	NBA	1213	933	Ö	0.565
25	Atlanta United FC	MLS	67	48	33	0.564
26	Miami Heat	NBA	1205	932	0	0.564
27	Baltimore Ravens	NFL	225	174	1	0.564
28	San Jose Sharks	NHL	1009	756	265	0.562
29	Nashville Predators	NHL	852	646	223	0.560
30	Seattle Seahawks	NFL	240	191	1	0.557
31	Kansas City Chiefs	NFL	241	192	0	0.557
32	Atlanta Braves	MLB	2410	1935	0	0.555
33	Indiana Pacers	NBA	1190	956	0	0.555
34	Minnesota Wild	NHL	759	599	209	0.551
35	Los Angeles Galaxy	MLS	361	281	167	0.549
36	Dallas Mavericks	NBA	1180	969	0	0.549
39	Philadelphia Eagles	NBA	236	194	2	0.549
38	Boston Red Sox	MLB	2386	1965	0	0.548
37	Los Angeles Dodgers	MLB	2349	1961	0	0.545
40	Portland Trail Blazers	NBA	1170	978	0	0.545
41	Anaheim Ducks	NHL	957	787	282	0.542
42	St. Louis Cardinals	MLB	2276	1925	0	0.542
44	Chicago Blackhawks	NHL	946	786	280	0.540
43	Minnesota Vikings	NFL	233	198	14	0.539
45	Vancouver Canucks	NHL	954	796	268	0.539
46		NHL	968		247	
46 47	New York Rangers Montreal Canadiens		968 952	811	247 275	0.539
47 48		NHL NHL		800 807	263	0.537
	Toronto Maple Leafs		956			0.537
49 50	Dallas Cowboys Ottawa Senators	NFL	232	201 809	0 271	0.536
50	Ollawa Selidiois	NHL	947	009	2/1	0.534

NOTES: This analysis uses NFL rules when calculating winning percentage, counting ties as a half-win and a half-loss. For NHL teams, overtime losses (OTL) and ties from 2001-2004 (the NHL abolished ties in 2005-2006 and instituted a shootout system) are counted as ties when calculating winning percentage. *The Miami Fusion were contracted following the 2001 MLS season.

HIGHEST WINNING PERCENTAGE AMONG BOSTON-AREA MAJOR PROFESSIONAL SPORTS TEAMS, 1994-PRESENT

(Rankings listed below are each team's overall ranking among the 145 major American pro sports teams that have completed more than two full seasons of competition)

Records updated through games completed on September 13, 2021

Rank	Team	Lg.	W	L	T/OTL	Pct.
1	New England Patriots	NFL	298	135	0	0.688
13	Boston Bruins	NHL	1028	699	299	0.581
38	Boston Red Sox	MLB	2386	1965	0	0.548
64	Boston Celtics	NBA	1108	1037	0	0.517
102	New England Revolution	MLS	309	331	173	0.486