



NEW ENGLAND PATRIOTS GAME RELEASE





NEW ENGLAND PATRIOTS VS. DALLAS COWBOYS REGULAR SEASON WEEK 6







TABLE OF CONTENTS

TEAM INFORMATION

	Game Summary	3
	Broadcast Information	3
	Media Schedule	3
	2021 Patriots Schedule	3
	2021 AFC East Standings	3
	2021 Regular Season Statistics	4
	2021 Player Participation	
	2021 Game-By-Game Starters & Inactives	7
	Rosters & Depth Chart	8
	Matchup Notes	. 15
	What to Look for This Week	. 18
	Week 5 Recap	20
IND	DIVIDUAL AND TEAM NOTES	
	Robert Kraft	25
	Patriots Team Notes	29
	Home Dominance	.34
	Inside the Numbers	35
	Bill Belichick	36
	Patriots Offensive Notes	40
	Patriots Defensive Notes	.43
	Special Teams Notes	46
	Patriots Playoff Notes	.47
	Patriots Reference Notes	53
	Patriots Football Network	55



NEW ENGLAND PATRIOTS GANERALEAS REGULAR SEASON WEEK 6 NEW ENGLAND PATRIOTS AT DALLAS COWBOYS



MEDIA SCHEDULE

ALL TIMES ARE APPROXIMATE

WEDNESDAY, OCTOBER 13

11:00-11:45	2-3 Patriots Player Interviews
11:45	Bill Belichick in-person interview
12:30	Media access at practice
4:30	Mac Jones plus 2 or 3 players

THURSDAY, OCTOBER 14

11:00-11:45	2-3 Patriots Player Interviews
12:30	Media access at practice
4:30	Patriots player availability

FRIDAY, OCTOBER 15

11:15	Bill Belichick video conference
12:00	Media access at practice
2:00	Patriots player availability

SATURDAY, OCTOBER 16

No Scheduled Media Availability

SUNDAY, OCTOBER 17 Patriots vs. Cowboys - 4:25 p.m. ET

2021 PATRIOTS SCHEDULE

REGULAR SEASON (2-3)

REGOLAR SEASO	• (Z -,	~,		
Sun., Sept. 12		Miami	16-17	L
Sun, Sept. 19	at	New York Jets	25-6	w
Sun., Sept. 26		New Orleans	13-28	L
Sun., Oct. 3		Tampa Bay	17-19	L
Sun., Oct. 10	at	Houston	25-22	w
Sun., Oct. 17		Dallas	4:25 p.m.	CBS
Sun., Oct. 24		New York Jets	1:00 p.m.	CBS*
Sun., Oct. 31	at	L.A. Chargers	4:05 p.m.	CBS*
Sun., Nov. 7	at	Carolina	1:00 p.m.	CBS*
Sun., Nov. 14		Cleveland	1:00 p.m.	CBS*
Thurs., Nov. 18	at	Atlanta	8:20 p.m.	FOX#
Sun., Nov. 28		Tennessee	1:00 p.m.	CBS*
Mon., Dec. 6	at	Buffalo	8:15 p.m.	ESPN
Sun., Dec. 12		BYE WEEK		
Sat./Sun., Dec. 18/19	9at	Indianapolis	TBD	TBD
Sun., Dec. 26		Buffalo	1:00 p.m.	CBS*
Sun., Jan. 2		Jacksonville	1:00 p.m.	CBS*
Sun., Jan. 9	at	Miami	1:00 p.m.	CBS*
*Game time and ne	etwor	k subject to cha	nge	

#NFLN/Amazon

2021 AFC EAST FINAL STANDINGS

TEAM	W	L	T	PCT.	PF	PA
Buffalo Bills	4	1	0	.800	172	64
NEW ENGLAND	2	3	0	.400	96	92
Miami Dolphins	1	4	0	.200	79	154
New York Jets	1	4	0	.200	67	121

GAME SUMMARY

NEW ENGLAND PATRIOTS (2-3) VS. DALLAS COWBOYS (4-1) Sunday, October 17, 2021 • Gillette Stadium (65,878) • 4:25 p.m. ET

The New England Patriots will play against a Texas team for the second straight week when they return to Gillette Stadium to face the Dallas Cowboys. Last week, the Patriots beat the Houston Texans, 25-22, on the road.

During the 2021 offseason, the NFL made a major change to its schedule. The league expanded to 17 total games. The schedule expansion was the NFL's first since 1978, when the league expanded from a 14-game schedule to a 16-game schedule.

The AFC was determined to be the home conference for the 17th game in 2021, and the Patriots additional opponent was the Dallas Cowboys based on the schedule format of the AFC East team hosting a team from the NFC East with the same third-place finish as the Patriots in 2020. By hosting the 17th game in 2021, the AFC teams will host nine regular season games and one preseason game, while the NFC will have eight regular season games and two preseason home games.

BROADCAST INFORMATION

TELEVISION: This week's game will be broadcast by **CBS** and can be seen locally on **WBZ-TV Channel 4**. **Jim Nantz** will handle play-by-play duties with **Tony Romo** as the color analyst. **Tracy Wolfson** will work from the sidelines. The game will be produced by **Jim Rikhoff** and directed by **Mike Arnold**.

LOCAL RADIO: 98.5 The Sports Hub is the flagship station for the Patriots Radio Network. A complete listing of the network's 35 stations can be found on page 55. Play-by-play broadcaster **Bob Socci** will call the action along with former Patriots quarterback **Scott Zolak**, who will provide color analysis. The games are produced by **Marc Cappello**.

BELICHICK UNDEFEATED AGAINST TWO

Bill Belichick is undefeated as head coach of the Patriots against the Dallas Cowboys with a 5-0 record. He is also undefeated against the Atlanta Falcons with a 6-0 record. Belichick is one of eight head coaches that are 5-0 or better against multiple teams with one franchise (including playoffs).

Bill Belichick	New England Patriots	5-0 vs. Cowboys; 6-0 vs. Falcons
Tommy Hughitt	Buffalo Bisons	5-0 vs. Columbus; 6-0 vs. Rochester
Gary Kubiak	Houston Texans	5-0 vs. Bengals; 6-0 vs. Dolphins
Curly Lambeau	Green Bay Packers	10-0 vs. Brooklyn; 5-0 vs. Dayton; 8-0 vs. Minneapolis
Tom Landry	Dallas Cowboys	6-0 vs. Patriots; 6-0 vs. Buccaneers
Vince Lombardi	Green Bay Packers	5-0 vs. Browns; 5-0 vs. Cowboys
George Seifert	San Francisco 49ers	5-0 vs. Buccaneers; 5-0 vs. Washington
Don Shula	Baltimore Colts	7-0 vs. Falcons; 6-0 vs. Washington
Don Shula	Miami Dolphins	8-0 vs. Packers; 6-0 vs. Cardinals

WEEK 5 HIGHLIGHTS

PAGE 15: New England Patriots vs. Dallas Cowboys matchup notes

PAGE 18: What to look for in this week's game

- **PAGE 22:** Projected Contributors
- PAGE 29: Patriots 2021 team notes

MEDIA CONTACTS

Stacey James, Vice President of Communications, staceyj@patriots.com, 508-326-6868 Aaron Salkin, Director of Communications, aarons@patriots.com, 508-326-6870 Stephanie Burnham, Communications Coordinator, stephanieb@patriots.com, 508-431-7773 Michael Jurovaty, Corporate Communications Director, mjurovaty@patriots.com, 508-326-6187

2021 REGULAR SEASON OFFENSIVE STATISTICS

Avg Long TD

Avg Long TD

67t

7 68 7 68

Net TB In Lg B

8.9

12.0

4/4 2/

50+

2/

Long TD

TD

3.7 3.8

3.8

4.1

3.7

3.8 З

9.7

7.7

6.2

7.8

6.6

1.0

9.5

 847
 47.1
 39.7
 3
 7
 68
 1

 743
 43.7
 35.5
 3
 1
 56
 0

 Ret
 FC
 Yds
 Avg
 Long
 TD



v									
WON 2, LOST 3				* RUSHING		N	o. Yds	s Avg	Long 1
09/12 L 16-17	Miami		65,87	8 Harris		63	3 230	3.7	35
09/19 W 25- 6	at N.Y	. Jets		6 White		10) 38	3.8	10
09/26 L 13-28	New Or	leans	65,87	8 M. Jones		ε	3 30	3.8	12
10/03 L 17-19	Tampa	Bay	65,87	8 Bolden		7			24
10/10 W 25-22	at Hou	ston	68,45	0 Bourne		2			16
10/17	Dallas			Stevenson		12			9
10/24	N.Y. J			J. Smith		2			6
10/31		. Charger	S	Taylor		4			2
11/07	at Car			Agholor		1			4
11/14	Clevel			TEAM		109			35
11/18	at Atl			OPPONENTS		146			21
11/28	Tennes			* RECEIVING		No		2	Long T
12/06	at Buf			Meyers		31			27
12/19		ianapolis -		Henry		20			32
12/26 01/02	Buffal Jackso			Bourne Agholor		17			31 30
01/02	at Mia			J. Smith		15			23
01/05		.E.	Opp.	Bolden		13			15
TOTAL FIRST DOWNS			89 89	White		12			28
Rushing	5	26	36	Harris		12			21
Passing		61	46	Taylor					4
Penalty		11	7	Harry		2			10
3rd Down: Made,	/ A + +	29/67	30/70	Stevenson		1			- 0
3rd Down Pct.	1100	43.3	42.9	TEAM			1288		32
4th Down: Made,	/At.t.	2/3	4/6	OPPONENTS		91			67t
4th Down Pct.		66.7	66.7	* INTERCEPTIONS		No		Avg	Long T
POSSESSION AVG.		29:43	30:17	J. Jackson		2	1	0.5	1
TOTAL NET YARDS		1599	1588	D. McCourty		1	22	22.0	22
Avg. Per Game		319.8	317.6	Phillips		1	1	1.0	1
Total Plays		312	312	J. Jones		1	0	0.0	0
Avg. Per Play		5.1	5.1	TEAM		5	24	4.8	22
NET YARDS RUSHING	G	400	555	OPPONENTS		5	100	20.0	46
Avg. Per Game		80.0	111.0	* PUNTING	No.	Yds	Avg	Net TB	In Lg
Total Rushes		109	146	Bailey	17	847 4	19.8 3	9.7 3	7 68
NET YARDS PASSING	G	1199	1033	TEAM	18	847 4	17.1 3	9.7 3	7 68
Avg. Per Game		239.8	206.6	OPPONENTS	17	743 4	13.7 3	5.5 3	1 56
Sacked/Yards Lo	ost	11/89	13/88	* PUNT RETURNS		Ret I	FC Yo	ls Avg	Long T
Gross Yards		1288	1121	Olszewski		9	3 8	0 8.9) 18
Att./Completion	ns 1	92/137	153/91	TEAM		9	3 8	0 8.9	18
Completion Pct		71.4	59.5	OPPONENTS		6	4 7	2 12.0	25
Had Intercepted	d	5	5	* KICKOFF RETURNS		No	. Yds	Avg I	long I
PUNTS/AVERAGE		18/47.1	17/43.7	Olszewski		4	82	20.5	26
NET PUNTING AVG.		18/39.7	17/35.5	Bolden		2	48	24.0	25
PENALTIES/YARDS		31/272	30/264	D. McCourty		1	18	18.0	18
FUMBLES/BALL LOST	Г	7/4	1/1	TEAM		7	148	21.1	26
TOUCHDOWNS		8	10	OPPONENTS		10	204	20.4	38
Rushing		3	3	* FIELD GOALS	1-1				
Passing		5	6	Folk		0 5/	5 3/		4 2/
Returns		0	1	TEAM	0/			3 4/	
* SCORE BY PERIO					0/			4 3/	
TEAM	1			6 Folk: (27G,42G,33			32G,2	6G) (450	G,26G)
OPPONENTS	2								
	D-Ru-Pa				N,350	G) (52N,	,36N)	(29G , 361	1,44G,
	0 0 0	0 6/8	,	8 27G,48G) (33G,56N)					
	2 2 0	0	0 1						
	2 0 2	0	0 1						
2	1 0 1	0		6					
	1 0 1	0		6					
	$\begin{array}{ccc} 1 & 0 & 1 \\ 1 & 1 & 0 \end{array}$	0		6 6					
	1 I U B 3 5		14/15 0 9						
OPPONENTS 10									
2-Pt Conv: TM 0-0			0/10 9	<u>~</u>					
SACKS: Judon 6 5			- TC 1						

SACKS: Judon 6.5, Uche 3, Collins LG 1,

Collins TM 1, Ca. Davis 1, Van Noy 1,Wise 0.5, TM 13, OPP 11 FUM/LOST: Harris 2/2, M. Jones 2/0,J. Smith 1/0, Stevenson 1/1, Taylor 1/1

* PASSING	Att	Cmp	Yds	Cmp%	Yds/Att	TD	TD%	Int	Int%	Long	Sack,	/Lost	Rating
M. Jones	190	135	1243	71.1	6.54	5	2.6	5	2.6	32	11/	89	86.4
Meyers	2	2	45	100.0	22.50	0	0.0	0	0.0	30	0/	0	118.8
TEAM	192	137	1288	71.4	6.71	5	2.6	5	2.6	32	11/	89	87.3
OPPONENTS	153	91	1121	59.5	7.33	6	3.9	5	3.3	67t	13/	88	81.6



2021 Regular Season Defensive Statistics

PLAYER	T	ACKLE	S		SACKS		IN	TERCE	PTIO	NS		FUM	BLES			SP	. TEA	MS	
Name	TT	UT	Α	S	Yds	QH	Int	Yds	TD	PD	FF	FR	Yds	TD	Π	UT	Α	FF	FR
Kyle Dugger	29	20	9	0.0	0.0	1	0	0	0	0	0	0	0	0	2	1	1	0	0
JaWhaun Bentley	22	17	5	0.0	0.0	1	0	0	0	2	0	0	0	0	1	1	0	0	0
J.C. Jackson	22	19	3	0.0	0.0	0	2	1	0	5	0	0	0	0	0	0	0	0	0
Adrian Phillips	22	14	8	0.0	0.0	0	1	1	0	1	0	0	0	0	1	1	0	0	0
Lawrence Guy	20	12	8	0.0	0.0	1	0	0	0	0	0	0	0	0	0	0	0	0	0
Matt Judon	20	12	8	6.5	36.5	11	0	0	0	0	0	1	0	0	0	0	0	0	0
Devin McCourty	19	15	4	0.0	0.0	0	1	22	0	2	0	0	0	0	0	0	0	0	0
Dont'a Hightower	19	11	8	0.0	0.0	1	0	0	0	0	0	0	0	0	0	0	0	0	0
Davon Godchaux	17	8	9	0.0	0.0	1	0	0	0	0	0	0	0	0	0	0	0	0	0
Jonathan Jones	15	11	4	0.0	0.0	0	1	0	0	2	0	0	0	0	2	2	0	0	0
Deatrich Wise Jr.	15	9	6	0.5	1.5	1	0	0	0	1	0	0	0	0	0	0	0	0	0
Jalen Mills	12	9	3	0.0	0.0	0	0	0	0	1	0	0	0	0	0	0	0	0	0
Christian Barmore	11	8	3	0.0	0.0	1	0	0	0	0	0	0	0	0	0	0	0	0	0
Kyle Van Noy	11	7	4	1.0	10.0	1	0	0	0	1	0	0	0	0	0	0	0	0	0
Carl Davis	7	5	2	1.0	9.0	1	0	0	0	0	0	0	0	0	0	0	0	0	0
Joejuan Williams	7	6	1	0.0	0.0	1	0	0	0	1	0	0	0	0	0	0	0	0	0
Josh Uche	5	5	0	3.0	23.0	3	0	0	0	0	0	0	0	0	0	0	0	0	0
Chase Winovich	3	2	1	0.0	0.0	1	0	0	0	0	0	0	0	0	4	2	2	0	0
Henry Anderson	3	3	0	0.0	0.0	0	0	0	0	0	0	0	0	0	0	0	0	0	0
Justin Bethel	2	2	0	0.0	0.0	0	0	0	0	0	0	0	0	0	1	0	1	0	0
Myles Bryant	2	2	0	0.0	0.0	0	0	0	0	0	0	0	0	0	0	0	0	0	0
Tashawn Bower	1	0	1	0.0	0.0	0	0	0	0	0	0	0	0	0	0	0	0	0	0
Jamie Collins	1	1	0	1.0	8.0	1	0	0	0	0	0	0	0	0	0	0	0	0	0
Brandon King	0	0	0	0.0	0.0	0	0	0	0	0	0	0	0	0	2	1	1	0	0
Brandon Bolden	0	0	0	0.0	0.0	0	0	0	0	0	0	0	0	0	3	2	1	0	0
Cody Davis	0	0	0	0.0	0.0	0	0	0	0	0	0	0	0	0	1	1	0	0	0
Harvey Langi	0	0	0	0.0	0.0	0	0	0	0	0	0	0	0	0	1	1	0	0	0
Joe Cardona	0	0	0	0.0	0.0	0	0	0	0	0	0	0	0	0	1	1	0	0	0
Matthew Slater	0	0	0	0.0	0.0	0	0	0	0	0	0	0	0	0	3	2	1	0	0
	285	198	87	13.0	88.0	26	5	24	0	16	0	1	0	0	22	15	7	0	0

FUMBLES	- LOS	Г (7-4)										
		Own										
	No.	Lost	Rec	O.B.								
Jonnu Smith	1	0	1	0								
Damien Harris	2	2	0	0								
Mac Jones	2	0	0	0								
Rhomandre Stevenson	1	1	0	0								
David Andrews	0	0	1	0								
J.J. Taylor	1	1	0	0								
Yasir Durant	0	0	1	0								
	7	4	3	0								

TT-Total Tackles
UT-Unassisted Tackles
A-Assisted Tackles

KEY Int/Yds-Interceptions/Yards Returned PD-Passes Defensed FF-Forced Fumbles

	BLOCKE	O KICK	S	
		ХР	FG	Ρ
Totals				



NEW ENGLAND PATRIOTS 2021 STATS PACK _____ PATRIOTS PARTICIPATION

S					, P	PATI	RIO	TS I	PAR	TIC	IPA	TIC	N								
8	Re	gulaı	r Sea	son																	
Player	GP	GS	DNP	INA	MIA	at NYJ	NO	TB	at HOU	DAL	ΓλΝ	at LAC	at CAR	CLE	at ATL	TEN	at BUF	at IND	BUF	XAC	at MIA
Agholor, Nelson	5	5	0	0	WR	WR	WR	WR	WR												
Anderson, Henry	4	0	0	0	sub	sub	sub	sub	IR	IR	IR										
Andrews, David	5	5	0	0	С	С	С	С	С												
Asiasi, Devin	0	0	0	5	Х	Х	Х	Х	Х												
Bailey, Jake	5	0	0	0	sub	sub	sub	sub	sub												
Barmore, Christian	5	0	0	0	sub	sub	sub	sub	sub												
Bentley, Ja'Whaun	4	4	0	1	LB	LB	LB	Х	LB												
Bethel, Justin	5	0	0	0	sub	sub	sub	sub	sub												
Bolden, Brandon	5	0	0	0	sub	sub	sub	sub	sub												
Bourne, Kendrick	5	2	0	0	sub	sub	WR	WR	WR												
Bower, Tashawn	1	0	0	0	ps	sub	ps	ps	ps												
Brown, Trent	1	1	0	3	RT	Х	Х	Х	IR	IR	IR										
Bryant, Myles	2	0	0	0	ps	ps	ps	sub	sub												
Cajuste, Yodny	3	1	1	1	Х	sub	sub	dnp	RT												
Cardona, Joe	5	0	0	0	sub	sub	sub	sub	sub												<u> </u>
Collins, Jamie	1	0	0	0		-	d 10/	<u> </u>	sub												
Davis, Carl	5	0	0	0	sub	sub	sub	sub	sub												
Davis, Cody	5	0	0	0	sub	sub	sub	sub	sub												
Dugger, Kyle	5	5	0	0	DB	DB	DB	DB	DB												
Durant, Yasir	5	1	0	0	sub	RT	sub	sub	sub												
Ferentz, James	1	1	0	0	ps	ps	ps	ps	LG												
Folk, Nick	5 5	0	0	0	sub	sub	sub	sub	sub												
Godchaux, Davon	5	5	0	0	DT	DT	DT	DT	DT												
Guy, Lawrence	5	5	0	0	DT	DT	DT	DT	DT												
Harris, Damien	2	0	0	0	RB	RB	RB IR	RB	RB		-										
Harry, N'Keal	5	4	0	0	IR TE	IR TE		sub TE	sub TE												
Henry, Hunter	5	3	0	0	sub	sub	sub RT	RT													
Herron, Justin Hightower, Dont'a	5	5	0	0	LB	LB	LB	LB	LB												
-	0	0	5	0					dnp												
Hoyer, Brian Jackson, J.C.	5	5	0	0	dnp CB	dnp CB	dnp CB	dnp CB	CB												
Johnson, Jakob	5	1	0	0	sub	FB	sub	sub	sub												
Jones, Jonathan	5	0	0	0	sub	sub	sub	sub	sub	1											
Jones, Mac	5	5	0	0	QB	QB	QB	QB	QB												-
Judon, Matt	5	5	0	0	LB	LB	LB	LB	LB	1											
Karras, Ted	5	1	0	0	sub	sub	sub	sub	RG												
King, Brandon	5	0	0	0	sub	sub	sub	sub	sub												
Langi, Harvey	5	0	0	0	sub	sub	sub	sub	sub												
Mason, Shaq	4	4	0	1	RG	RG	RG	RG	X	1											
McCourty, Devin	5	5	0	0	S	S	S	S	S												
Meyers, Jakobi	5	5	0	0	WR	WR	WR	WR	WR	ĺ											
Mills, Jalen	4	4	0	1	CB	CB	CB	CB	X												
Nordin, Quinn	0	0	0	1	X	IR	IR	IR	IR												
Olszewski, Gunner	5	0	0	0	sub	sub	sub	sub	sub	1											
Onwenu, Mike	4	4	0	0	G	G	G	G	*	1											
Perkins, Ronnie	0	0	0	5	Х	Х	Х	Х	Х	1											
Phillips, Adrian	5	5	0	0	S	S	S	S	S	i i											
Redmond, Alex	0	0	1	0	ps	ps	ps	ps	dnp	i											
Sherman, William	1	0	0	0	ps	ps		ps		1											
Slater, Matthew	5	0	0	0	sub	sub				1											
Smith, Jonnu	5	3	0	0	TE	sub	TE	sub	TE	1											
Stevenson, Rhamondre	2	0	0	3	sub	Х	Х	Х	sub	1											
Taylor, J.J.	3	0	0	2	Х	sub	sub	sub	Х	1											
Tavai, Jahlani	2	0	0	0	ps	ps	sub	sub													
Uche, Josh	4	0	0	1	sub	sub	Х	sub	sub	l											
Van Noy, Kyle	4	1	0	1	sub	Х	sub	LB	sub												
Wade, Shaun	0	0	0	5	Х	Х	Х	Х	Х												
White, James	3	0	0	0	sub	sub	sub	IR	IR	IR											
Williams, Joejuan	5	1	0	0	sub	sub	sub	sub	CB												
Winovich, Chase	5	0	0	0	sub	sub	sub	sub	sub]											
Wise Jr., Deatrich	5	5	0	0	DE	DE	DE	DE	DE												
Wynn, Isaiah	4	4	0	0	OT	OT	OT	OT	*												
Totals	234	110	7	30																	

X - inactive / CAPS - starters / sub - played / dnp - did not play / PS - Practice Squad / * - COVID deactivation

KEY: Not on active roster



NEW ENGLAND PATRIOTS 2021 STATS PACK

GAME-BY-GAME STARTERS

					2021	OFFENS	IVE START	ERS BY	GAME			
Date	Opponent	WR	LT	LG	С	RG	RT	TE	TE	WR	QB	RB
09/12	Miami	Agholor	Wynn	Onwenu	Andrews	Mason	Brown	Henry	Smith	Meyers	Jones	Harris
09/19	at N.Y. Jets	Agholor	Wynn	Onwenu	Andrews	Mason	Durant	Henry	Johnson (FB)	Meyers	Jones	Harris
09/26	New Orleans	Agholor	Wynn	Onwenu	Andrews	Mason	Herron	Smith	Bourne (WR)	Meyers	Jones	Harris
10/03	Tampa Bay	Agholor	Wynn	Onwenu	Andrews	Mason	Herron	Henry	Bourne (WR)	Meyers	Jones	Harris
10/10	at Houston	Agholor	Herron	Ferentz	Andrews	Karras	Cajuste	Henry	Smith	Meyers	Jones	Harris
10/17	Dallas											
10/24	N.Y. Jets											
10/31	at L.A. Chargers											
11/07	at Carolina											
11/14	Cleveland											
11/18	at Atlanta											
11/28	Tennessee											
12/06	at Buffalo											
12/18 19	at Indianapolis											
12/26	Buffalo											
01/02	Jacksonville											
01/09	at Miami											
					2021	DEFENS	IVE START	ERS BY	GAME			
Date	Opponent	DL	DL	DL	LB	LB	LB	DB	LCB	RCB	S	S
09/12	Miami	Wise	Godchaux	Guy	Judon	Bentley	Hightower	Duager	Jackson	Mills	Phillips	McCourty
09/19	at N.Y. Jets	Wise	Godchaux	Guy	Judon	Bentley	Hightower		Jackson	Mills		McCourty
09/26	New Orleans	Wise	Godchaux	Guy	Judon	Bentley	Hightower		Jackson	Mills		McCourty
10/03	Tampa Bay	Wise	Godchaux	Guy	Judon	Van Noy	Hightower		Jackson	Mills		McCourty
10/10	at Houston	Wise	Godchaux	Guy	Judon	Bentley	Hightower		Jackson			McCourty
10/17	Dallas	mbe	Codendax	Cuy	544611	Dentecy	Ingricotter	Duggei	Juckborn		Timps	Tiecourcy
10/24	N.Y. Jets											
10/31	at L.A. Chargers											
11/07	at Carolina											
11/14	Cleveland											
11/18	at Atlanta											
11/28	Tennessee											
12/06	at Buffalo											
12/18 19	at Indianapolis											
12/10 15	Buffalo											
01/02	Jacksonville											
01/02	at Miami											
01/05	at Mann		20	21 GAM	E-BY-GAM		IVES					
Date	Opponent		20		L-DT-GAM	LINAC	VLS					
09/12	Miami	Asiasi	Cajuste	Perkins	Taylor	Wade	Nordin					
09/12	at N.Y. Jets	Asiasi	Brown		Stevenson	Wade	Van Noy					
09/26	New Orleans	Asiasi	Brown		Stevenson	Wade	Uche					
10/03	Tampa Bay	Asiasi	Brown		Stevenson	Wade	Bentley	Williams				
10/10	at Houston											
10/17	Dallas											
10/24	N.Y. Jets											
10/31	at L.A. Chargers											
11/07	at Carolina											
11/14	Cleveland											
11/18	at Atlanta											
11/28	Tennessee											
12/06	at Buffalo											
12/18 19	at Indianapolis											
12/26	Buffalo											
01/02	Jacksonville											
01/09	at Miami											
01/00		1							1			

2021 NEW ENGLAND PATRIOTS ROSTER AS OF OCTOBER 12, 2021

NAME POS HT WT BORN YR COLLEGE HS-HOMETOWN # AMME 60 Andrews, David C 6-3 300 7/101992 7 Goorgia Johns Creek, Ga. 2 Jalan Mills 60 Andrews, David C 6-3 300 7/101992 2 UCLA Shoreview, Galf. 5 Brain Mills 6 Nick Folk 5 Brain Mills 5 Brain Mills 6 300 Mills 7 Navit Mills 5 Brain Mills 5 Brain Mills 8 Brain Mills 5 Brain Mills 5 Brain Mills Brain Mills<						PHABETICAL RO				-	NUMERICAL ROSTER	
60 Adardews, David C 6.3 300 7/10/1992 7 Georgia Johns Creek, Gailt. 2 Jalan Milis 7 Balley, Jake P 6.2 205 6/f3/1997 3 Stanford Solana Back, Calift. 5 Brinne, Calift. 5 Brinne, Calift. 7 Jake Bailey 8 Benthey, Javithan LE 6.2 255 8/24/1996 4 Purdue Glenarden, Mul. 8 Javithaun Bentley 9 Matthwe Wutch E 6.6 200 6/f17/1990 9 Masthwe Wutch 10 Masthwe Wutch 25 Bolden, Brandon, Kin K.4 6.1 20 10/21/1992 3 West Wignia Milesizepi 1.4 Match Master 10 Masthwe Wutch 26 Calif, S., Jamie LB 6.3 5/21/1992 7 Kave Wignia Match Master 21 Kyle Duger 21 Kyle Duger 21 Kyle Duger 21 Kyle Duger 23 Kyle Duger 21	#	NAME	POS	HT	WT	BORN			H.S. HOMETOWN	#	NAME	
86 Asiasi, Devin TE 5.3 227 81/4/1997 2 UCL ^T Shoreview, Caliti, Shoreview, Caliti, Barnors, Christian DL 6.5 227 81/4/1997 3 Stanford Stanta Shoreview, Caliti, Barnors, Christian 5 Brian Hoyer 0 Barnors, Christian DL 6.5 310 77.28/1999 R Alabama Philaselphi, Pa. 8 Jave Bailey 10 Matchew Undon 10 Matchew Undon 8 Jave Bailey 10 Matchew Undon 10 Matche												
7 Bairy, Jake P 6.2 20.5 6*18/1997 3 Stanford Solans Beach, Calif. F 0 Barmor, Christian L6 5.3 7.28/1996 4 Purdue Glenarden, Md. 7 Jake Bailey 8 Bentley, JaWhaun LB 6.2 255 8/24/1996 4 Purdue Glenarden, Md. 7 Jake Bailey 9 Bethel, Justin DB 6.0 20 6/7/1990 9 Mississippi Baton Rouge, La. 10 Mac Jones 10 Gardona, Joe LS 6.3 245 4/16/1992 7 Navy El Cajon, Calif. 13 Macbon Agholor 11 Batin, Cord LB 6.3 255 10/20/1989 9 Southerm Mississippi McCall Creak, Miss. 22 Adrian Philips 20 Davis, Cord DL 6.4 210 3/21/1971 3 Abatine 21 Adrian Philips 21 Davis, Cord DL 6.4 <td< td=""><td></td><td></td><td></td><td></td><td></td><td></td><td></td><td></td><td></td><td></td><td></td><td></td></td<>												
0 Barniore, Christian DL 6.5 310 77.28/1999 R Alabama Philadelphia, Pa. 7 Jake Bailey 9 Behtel, Justin DB 6.4 200 6/17/1990 10 Presbyterian Blythewood, S.C. 9 Mathew Judon 10 Baconcount Karlon Data Staton Rouge, La. 10 Mat. Jones 2 Cajuste, Yodny L.E 5.3 245 4/16/1992 7 Navy El Cajon, Calif. 16 Mat. Jones 2 Caluste, Yodny D.E 5.2 10/20198 9 Outrant, Yasin D.E 5.2 10/20198 9 Davis, Cody DB 6.2 203 3/211996 2 Lenoir-Rhyne Dectatr, Ga. 25 Brandon Bolden 0 Durant, Yasin D.E 6.4 315 3/17/1990 14/zizona State Lav Yogas, Nev. 3 Jonathan Jones 3 Goul, Lawronce D.E 6.4 315 3/17/1990 14/zizonan												
Bentley, JavMhaun LB 6.2 255 8/24/1996 4 Purdue Glenarden, Md 8 JavMhaun Sentley Bethel, Justin DB 6.0 200 fi/24/1990 9 Mississippi Baton Rouge, La. 9 Matchew Judon Bourne, Kendrick WB 6.1 9 8/4/1996 9 Mississippi Baton Rouge, La. 10 Mac. Jones Cationa, Joe LS 6.3 246 4/16/199 7 Navy El Cajon, Calif. 1 Jakobi Myers Oavis, Carl D.6 5.2 32/1998 9 Southern Mississippi McCall Creak, Miss. 22 Adrian Philids Pilits Duger, Kyle DB 6.2 203 Gelfy199 9 Texas Tech Stephornijka, Pa. 22 Kyle Duger Duger, Kyle DB 6.2 32/11/19194 4 Arzona Sherman Oaks, Calif. 22 Shaun Wade Colchaux, Davon DL 6.3 311 11/11/19194 4 Lousiana State		Bailey, Jake				6/18/1997			Solana Beach, Calif.		Nick Folk	
Bethel, Justin DB 6-0 200 e/17/1990 10 Presbyterian Bitcheword, S.C. 9 Matthew Judon Bolden, Brandon BS 511 20 1/26/1990 9 Missispip Baton Rouge, La. 9 Mac Jones Cajuste, Yodny OL 6-5 30 2/2/11992 7 Navy EI Cajon, Calif. 16 Mac Jones Collins, Sr, Jamie LB 6-5 320 3/2/1992 7 Navy EI Cajon, Calif. 18 Mathew Slater Jouger, Kyle DB 6-2 220 3/2/1992 7 Iowa Detroit, Kas 2 Cody Davis Skyle Dugger 25 Brandon Bolden Durant, Yaair OL 6-7 320 3/2/1992 2 Lenoir-Rhyne Detait, Kas 27 J.G. Jackson 25 Brandon Bolden 27 J.G. Jackson 27 <							R		Philadelphia, Pa.		Jake Bailey	
b bolden, Brandon RB 51 220 fi/26/1990 9 Mississippi Baiorn, Skynak 10 Mac. Jones 11 Mac. Jones 12 All Jones 12 Jones All Jones 12 Jones All Jones 12 Jones Jones 12 Jones J		Bentley, Ja'Whaun	LB	6-2	255	8/24/1996	4	Purdue	Glenarden, Md.	8	Ja'Whaun Bentley	
4 Bourne, Kendrick WR 6-1 100 B4/1995 5 Eastern Washington Portland, Tex. 15 Netson Agholor 2 Cajuste, Yodny L.S. 6.3 244 4/16/1992 7 Navy El Cajon, Calif. 16 Mathew Slater 2 Collins, Sr., Jamie LS 6.3 224 4/16/1992 7 Navy El Cajon, Calif. 18 Mathew Slater 3 Davis, Cori D.L 6.5 320 32/1992 7 Iowa Detroit, Mich. 22 Cody Davis 23 Cody Davis 23 Stephenville, Texas 24 Kylo Duger, Kylo 26 5 Stephenville, Texas 25 Brandon Bolden 3 Duy, Lawrence D.L 6.4 315 3/17/1990 14 Arizona State Law Yalo 3 Jonathan Jones 4 Harris, Damien RE 5 107/1997 3 Arizona State Charlin, Kriz. 33 Jolacita Milamas 5 Henry, N	Э	Bethel, Justin	DB	6-0	200	6/17/1990	10	Presbyterian	Blythewood, S.C.	9	Matthew Judon	
2 Caluste, Yodny. OL. 6-5 310 2/21/1996 3 West Virginia Miant, Fin. 16 134xobi Meyers 8 Collins, Sr., Jamie LB. 6-3 255 10/20/1989 9 Southern Mississippi EC Gion, Calif. 16 Mathew Stater 2 Davis, Cody DB 6-2 203 30/21996 2 Lenoir-Rhyne Decatur, Ga. 23 Kyle Duger 3 Durgyer, Kyle DB 6-2 203 32/21/996 2 Lenoir-Rhyne Decatur, Ga. 23 Siguer, Mathew Stater 2 Godchaux, Davon D. 6-3 311 11/11/1945 Jualiana State Plaquemine, La. 3 Jualiana State 24 Jualiana State Sinu Wate 3 Joershama 3 Joershama 30/211 Jualiana State Charin, Ark. 35 Brandon King 30 Joershama Jualiana Sinu Wate 3 Joershama Jualiana Sinu Wate 3 Joershama Jualiana Sinu Wate<	5	Bolden, Brandon	RB	5-11	220	1/26/1990	9	Mississippi	Baton Rouge, La.	10	Mac Jones	
9 Cardona, Joa LS 6.3 245 4/16/1992 7 Navy El Collin, Sr, Jamie 18 Matthew Slater 8 Collin, Sr, Jamie LE 6.3 225 10/20/1993 9 Divest, Carl (Carl, Mich. 22 Collin, Sr, Sr, Jamie Adrian Phillips 10 Davis, Cody DB 6.2 220 6(F)899 9 Texas Tech Detroit, Mich. 22 Cody Davis 23 Kyle Dugger Xyle Dugger Xyle Dugger 20 Sci Cody Davis 23 Sci Cody Davis 24 Marin Davis Da	4	Bourne, Kendrick	WR	6-1	190	8/4/1995	5	Eastern Washington	Portland, Ore.	15	Nelson Agholor	
9 Cardona, Joa LS 6.3 245 4/16/1992 7 Navy El Collin, Sr. Jamie 18 Matthew Stater 8 Collin, Sr. J, Jamie LE 6.3 255 10/20/1990 9 Collin, Sr. Vistor, Mich. 22 Cody De 52 20 Sc/1992 7 Iowa Devist, Collin, Sr. Vistor, Mich. 22 Cody Davis Cody Davis 22 Cody Davis 22 Cody Davis 22 Cody Davis 23 Kyle Dugger Kyle Dugger Kyle Dugger Kyle Dugger 56 Kyle Dugger 7 Nava Site Dugger 57 Kyle Dugger 57 Kyle Dugger 57 Kyle Dugger 57 Kyle Nava 57	2	Cajuste, Yodny	OL	6-5	310	2/21/1996	3	West Virginia	Miami, Fla.	16	Jakobi Meyers	
8 Collins, Sr., Jamie LB 6.3 255 10/20/1989 9 Southern Mississippi McCall Creek, Miss. 21 Adrian Phillips 2 Davis, Cody DB 6-2 203 3/2/1989 1 lowa Detroit, Mich. 22 Cody Davis 22 20 3/2/1989 1 lowa Detroit, Mich. 22 Cody Davis 22 20 3/2/1989 1 lowa Detroit, Mich. 22 Cody Davis 22 Cody Davis 22 20 3/2/1989 2 lowa Detroit, Mich. 23 Kyle Dugger 3 Aizona Statumento, La. 23 Kyle Dugger 3 Aizona Statu Plantaniano 26 Shaun Wade 29 Justin Bethel 3 Justin Bethel 3 Justin Davis 29 Justin McCourty 33 Jogluan Williams 35 Herny, Nteal Katzis, Davis 20 Justin Bethel 3 Justin Bethel 30 Justin Bethel 30 Justin Bethel 30 Justin Bethel 30 Justin Bethel 3	9		LS	6-3	245	4/16/1992	7			18		-
B Davis, Carl DL 6-5 320 3/2/1992 7 Iowa Devis, Devis, Mich. 22 Cody Davis 2 Davis, Cody DB 6-2 220 3/2/1998 2 Lenoir-Rhyne Dectur, Ga. 23 Kyle Dugger 25 Brandon Bolden 3 Dugger, Kyle DB 6-2 220 3/2/1998 2 Lenoir-Rhyne Dectur, Ga. 25 Brandon Bolden 3 Dugger, Kyle DE 6-4 311 11/1/11994 14 Arizona State Las Vegas, Nev. 31 Justin Bethel 31 Justin Bethe	8		LB	6-3	255	10/20/1989	9			21	Adrian Phillips	
2 Davis, Cody DB 6-2 203 3021996 2 Lenoir-Rhyne Departur, Ga. 25 Kyfn ⁵ Dugger 3 Dugger, Kyle DB 6-2 203 32219986 2 Lenoir-Rhyne Decatur, Ga. 25 Brandon Bolden 3 Dugrar, Yasir OL 6-7 330 52111984 14 Arizona Sherman Oaks, Calif. 27 J.C. Jackson 2 Godchaux, Davon DL 6-3 311 11/11/1994 14 Arizona Sherman Oaks, Calif. 29 Justin Bothel 3 Guy, Lawrence DL 6-4 315 317/11997 3 Arizona State Chaneller, Ariz. 33 Joinathan Jones 4 Harris, Dario, Donatina OL 6-5 305 11/27/1995 2 Wake Forest Potomac, Md. 37 Damine Harris 38 Damondre Stevenson 4 Hightower, Dont'a LB 6-3 255 12/15/1994 3 Tennessee Stuttgart, Germany												
3 Dugger, Kyle DB 6-2 22 302/1998 2 Lenort-Rhyne Dectur, Ga 25 Brandon Bolden 0 Durant, Yasir 0L 6-7 300 Sizir 11998 2 Missouri Philadelphile, Pa. 25 Brandon Bolden 2 Godchaux, Davon DL 6-3 311 11/11/1994 5 Louisians State Las Vegas, Nev. 25 Justin Bethel 31 Justin Bethel											•	
0 Durint, Yasir OL 6-7 330 572/11988 2 Missouri Philadelphia, Pa. 26 Shaun Wade 2 Godchaux, Davon DL 6-3 311 11/11/1994 5 Louisiana State Plaquemine, La. 29 Justin Bethele 3 Guy, Lawrence DL 6-4 315 31/17/1980 11 Arizona State Las Vegas, Nev. 31 Jonathan Jones 1 Harris, Damien R8 5-11 213 21/17/1997 3 Arizona State Chandler, Ariz. 33 Joegian Williams 5 Henry, NtKeal R6 6-2 250 12/17/1997 3 Arizona State Chandler, Ariz. 33 Joegian Williams 5 Henry, Nteoil LB 6-3 250 11/17/1995 Wake Forest Potomac, Md. 37 Damien Harris 5 Hoper, Brian DB 6-3 251 12/15/1994 Tonnessee Stuttgart, Germany 49 Joe Cardona 1												
i Folk, Nick K 6-1 222 11/5/1984 14 Arizona Sherman Oaks, Calif. 27 J.C. Jackson 3 GuyLawrence DL 6-3 311 11/11/1990 1 Arizona State Plaquemine, La. 23 J.C. Jackson 23 Justin Bethel 3 GuyLawrence DL 6-4 315 3/1/11997 3 Alabama Eav Segas, Nev. 31 Jonathan Jones 1 Harry, NY Real WR 6-4 225 12/1/1997 3 Alabama Chandler, Ariz. 33 Joneshan Jones 31 Joneshan Jones 32 Devin McCourty 35 Berandon King 36 Berandon King 36 Berandon King 37 Damien Harris 38 Rhamodre Stevenson 33 Rhamodre Stevenson 36 Alabama 37 Damien Harris 38 Rhamodre Stevenson 30 Jones, Jonathan 36 Chase Winovich 49 Joc Stevenson 30 Jones, Jonathan 36 Chase Winovich 51												
2 Godchaux, Davon DL 6-3 311 11/11/1994 5 Louisiana State Plaquemine, La 23 Justin Bethel 31 Jonathan Jones 3 Guy, Lawrence DL 6-4 315 31/1/1997 3 Alabama Richmond, Ky. 33 Jogathan Jones 1 Harris, Damien RB 5-11 213 21/1/1997 3 Alabama Richmond, Ky. 33 Jogathan Jones 5 Henry, Hunter TE 6-5 250 12/17/1997 3 Arizona State Chandler, Ariz. 33 Jogeuan Williams 5 Henry, Hunter TE 6-5 250 12/17/1995 2 Wake Forest Potomac, Md. 37 Damien Harris 6 Hoyer, Brian QB 6-2 216 10/13/1985 13 Michigan State North Olmstead, Ohio 42 J.J. Taylor 43 Jakob Johnson 42 J.J. Taylor 43 Jakob Johnson 45 Harry, Jakob 50 Chase Winovich												
3 Guy, Lawrence DL 6.4 315 3/17/1980 11 Arizona State Las Vegas, Nev. 32 33 Jonathan Jones 32 1 Harry, N'Keal WR 6.4 225 12/17/1997 3 Alabama Richmod, Ky. 33 Joejtan Williams 32 Devin McCourty 33 Joejtan Williams 32 Joejtan Williams 33 Joejtan Williams 33 Joejtan Williams 34 Joejtan Williams 34 Joejtan Williams 34 Joejtan Williams 35 Joejtan Williams 35 Joejtan Williams 35 Joejtan Williams 35 Joejtan Williams 36 Brandon King 37 Joesan King 36 Rhamondre Stevenson 36 Rhamondre Stevenson 36 Rhamondre Stevenson 49 Joe Cardona 36 Natob 36 S11/5/1994 4 Alabama Jackson King 49 Joe Cardona 36 S10 Likaob Johnson 49 Joe Cardona 36 S14 S16/5/1993 S11/5/1993 6 Kung												
T Harris, Damien RB 5-11 213 2/11/1997 3 Alabama Richmond, Ky. 32 Devin McCourty. 1 Harry, N'Keal WR 6-4 225 12/17/1997 3 Arizona State Chandler, Ariz. 33 Joejuan Williams 5 Henry, Nuter TE 6-5 250 12/17/1995 4 Arizona State Chandler, Ariz. 33 Joejuan Williams 5 Henry, Nuter TE 6-5 250 11/12/1995 4 Arizona State North Olmstead, Ohio 73 Brandon King 7 Jackson, J.C. DB 6-1 198 11/17/1995 4 Maryland Immokalee, Fla. 47 Jakob Johnson 7 Jackson, J.C. DB 6-10 198 11/17/1995 4 Maryland Immokalee, Fla. 47 Jakob Johnson 1 Jones, Mac CB 6-3 261 8/15/1992 6 Grand Valley State Vest Bioomfied, Mich. 57 5 Ky												
Harry, N'Keal WR 6.4 225 12/17/1997 3 Arizona State Chandler, Ariz. 5 Herro, Justin OL 6.5 250 12/1/1994 6 Arkansas Little Rock, Ark. 33 Joejuan Williams 4 Hightower, Dont'a LB 6.3 260 31/2/1990 9 Alabama Lewisburg, Tenn. 33 Joejuan Williams 7 Johnson, Jakob FB 6.3 255 12/15/1994 3 Tennessee Stuttgari, Germany 44 Jolos, Jonathan DB 6-1 198 11/17/1995 4 Maryland Immokalee, Fla. 34 Jolos, Jokob FB 6-3 255 12/15/1994 3 Tennessee Stuttgari, Germany 49 Joe Cardona 1 Jokos, Mathew LB 6-2 200 6 Grand Valley State West Bioomfield, Mich. 51 Ronie Parkins 7 Karras, Ted OL 6-4 305 31/31/93 7 Georgia Tech Columbia, Tenn. 53 </td <td></td>												
5 Henry, Hunter TE 6-5 20 127/1994 6 Arkansas Little Rock, Ark. 36 B Frandon King 5 Herron, Justin OL 6-5 305 11/27/1995 2 Wake Forest Potomac, Md. 37 Damien Harris 5 Hoyer, Brian QB 6-2 216 10/13/1985 13 Michigan State North Olmstead, Ohio 42 J.J. Taylor 7 Jackson, J.C. DB 6-1 198 Mirayland Immokalee, Fla. 47 Jakob Johnson 41 Jones, Jonathan DB 5-10 190 9/20/1993 6 Alburn Carrollton, Ga. 50 Chase Winovich 3 Judon, Matthew LB 6-3 221 8/15/1993 6 Grand Valley State West Bloomfield, Mich. 51 Ronrie Perkins 3 Judon, Matthew LB 6-2 220 6/8/1993 7 Georgia Tech Columbia, Tenn. 53 Kyle Van Noy 53 54												_
5 Herron, Justin OL 6-5 305 11/27/1995 2 Wake Forest Potomac, Md. 4 Hightower, Dont'a LB 6-3 250 3/12/1990 9 Alabama Lewisburg, Tenn. 38 Rhamondre Stevenson 7 Jackson, J.C. DB 6-1 198 11/17/1995 4 Maryland Immokalee, Fla. 47 Jakob Johnson 1 Jones, Jonathan DB 5-10 190 9/20/1993 6 Auburn Carrollton, Ga. 50 Chase Winovich 3 Judon, Matthew LB 6-3 221 6 Grand Valley State West Bloomfield, Mich. 51 Romic Parkins 4 Judon, Matthew LB 6-2 200 9/24/1992 4 Brigham Young South Jordan, Utah 53 John West 54 Dont'A Hightower 5 Jarkin, Michy, Devin DB 6-10 916 4/6/1994 6 Louisian State Librois, Ga. 67 Ted Karras							-					
4 Hightower, Dont'a LB 6-3 260 3/12/1990 9 Alabama Lewisburg, Tenn. 38 Rhamondre Stevenson 5 Hoyer, Brian QB 6-2 216 10/13/1985 13 Michigan State North Olmstead, Ohio 42 J.J. Taylor 7 Johnson, Jakob FB 6-3 255 12/15/1994 3 Tennessee Stuttgart, Germany 49 Joe Cardona 1 Jones, Joachan DB 5-10 190 9/20/1993 6 Auburn Carrollton, Ga. 50 Chase Winovich 0 Jones, Mac QB 6-3 214 9/5/1998 R Alabama Jacksonville, Fla. 51 Ronnie Perkins 3 Judon, Matthew LB 6-3 216 8/15/1992 6 Grand Valley State West Bloomfield, Mich. 51 Horvey Langi 7 Karras, Ted OL 6-1 310 8/21/1991 7 Gorgia Tech Columbia, Tenn. 53 Jamic Collins Sr.												
5 Hoyer, Brian QB 6-2 216 10/13/1985 13 Michigan State North Olimstead, Ohio 42 J.J. Taylor 7 Jackson, J.C. DB 6-1 198 11/17/1995 4 Maryland Immokalee, Fla. 47 Jakob Johnson 1 Jones, Jonathan DB 5-10 190 9/20/1993 6 Auburn Carrollton, Ga. 50 Chase Winovich 3 Judon, Matthew LB 6-3 214 9/5/1998 R Alabama Jacksonville, Fla. 51 Ronnie Perkins 7 Karras, Ted OL 6-4 305 3/15/1993 6 Illinois Indianapolis, Ind. 53 Kyle Van Noy 5 Langi, Harvey LB 6-2 220 6/8/1993 7 Georgia Tech Columbia, Tenn. 58 Jamie Collins Sr. 2 McCourty, Devin DB 5-10 195 8/13/1987 12 Rutgers Aubarn State Dallas, Texas 69												
7 Jackson, J.C. DB 6-1 198 11/17/1995 4 Maryland Immokalee, Fla. 47 Jakob Johnson 7 Johnson, Jakob FB 6-3 255 12/15/1993 6 Auburn Carrollon, Ga. 50 Chase Winovich 0 Jones, Mac QB 6-3 214 9/5/1993 6 Auburn Carrollon, Ga. 51 Ronnie Perkins 2 Judon, Matthew LB 6-3 261 8/15/1993 6 Illinois Indianapolis, Ind. 51 Konnie Perkins 7 Karras, Ted OL 6-4 305 3/15/1993 7 Auburn Alabaster, Ala. 54 Dont'a Hightower 6 King, Brandon LB 6-2 220 6/8/1993 7 Georgia Tech Columbia, Tenn. 54 Dont'a Hightower 2 Langi, Harvey LB 5-10 195 8/13/1987 12 Rutgers Nyack, N.Y. 60 David Andrews 6 Meyery, Jakobi WR Courty, Devin DB 6-0 191 4/6/1994 <td< td=""><td></td><td></td><td></td><td></td><td></td><td></td><td>-</td><td></td><td></td><td></td><td></td><td></td></td<>							-					
77 Johnson, Jakob FB 6-3 255 12/15/1994 3 Tennessee Stuttgart, Germany 49 Joe Cardona 1 Jones, Jonathan DB 5-10 190 9/20/1993 6 Auburn Carroliton, Ga. 50 Chase Winovich 3 Judon, Matthew LB 6-3 214 9/5/1992 6 Grand Valley State West Bloomfield, Mich. 50 Chase Winovich 7 Karras, Ted OL 6-4 305 3/15/1992 6 Grand Valley State West Bloomfield, Mich. 51 Ronnie Perkins 2 Langi, Harvey LB 6-2 220 6/8/1993 7 Auburn Alabaster, Ala. 54 Dont'a Hightower 2 Langi, Harvey LB 6-2 220 9/24/1992 4 Brigham Young South Jordan, Utah 55 Josh Uche 54 Dont'a Hightower 2 Mason, Shaq OL 6-1 310 12/8/1993 7 Georgia Tech Columbia, Tenn. 56 Shag Mason 2 Milis, Jalen DB 6-0												
Instruction Jones, Jonathan DB 5-10 190 9/20/1993 6 Auburn Carrollton, Ga. 50 Chase Winovich 0 Jones, Mac QB 6-3 214 9/5/1993 6 Auburn Jacksonville, Fia. 51 Ronnie Perkins 77 Karras, Ted OL 6-4 305 3/15/1993 6 Illinois Indianapolis, Ind. 53 Kyle Van Noy 52 Langi, Harvey LB 6-2 220 6/8/1993 7 Auburn Alabaster, Ala. 54 Dont'a Hightower 52 Langi, Harvey LB 6-2 220 6/8/1992 4 Brigham Young South Jordan, Itah 54 Dont'a Hightower 54 MacCourty, Devin DB 5-10 195 8/13/1987 12 Rutgers Nyack, N.Y. 60 David Andrews 50 Olszewski, Gunner WR 6-0 190 11/26/1996 3 Bemidiji State Alvin, Texas 70 Yasir Durant												
10 Jones, Mac QB 6-3 214 9/5/1998 R Alabama Jacksonville, Fla. 51 Ronnie Perkins 9 Judon, Matthew LB 6-3 261 8/15/1992 6 Grand Valley State West Bloomfield, Mich. 52 Harvey Langi 53 Kyley Van Noy 16 King, Brandon LB 6-2 220 6/8/1993 7 Auburn Alabaster, Ala. 54 Dont'a Hightower 55 Josh Uche 99 Mason, Shaq OL 6-1 310 8/2/8/1993 7 Georgia Tech Columbia, Tenn. 58 Jamic Collins Sr. 60 David Andrews 67 Ted Karras 69 Shaqn 60 David Andrews 70 Yasir Durant 71 Miko Owenu 72 Yodny Cajuste 73 J												
9 Judon, Matthew LB 6-3 261 8/15/1992 6 Grand Valley State West Bloomfield, Mich. 52 Harvey Langi 77 Karras, Ted OL 6-4 305 3/15/1993 6 Illinois Indianapolis, Ind. 53 Kyle Van Noy 62 Langi, Harvey LB 6-2 250 6/8/1993 7 Auburn Atabaster, Ala. 54 Don't all Hightower 52 Langi, Harvey LB 6-2 250 9/24/1992 4 Brigham Young South Jordan, Utah 55 Josh Uche 55 Josh Uche 50 Jamic Collins Sr. 12 McCourty, Devin DB 6-10 191 4/6/1994 6 Louisiana State Dallas, Texas 69 Shaq Mason 10 Onvenu, Mike OL 6-3 253 9/29/1997 Michigan Detroit, Mich. 71 Mike Onvenu 11 Phillips, Adrian DB 5-11 2/10 2/25/19/99 R Oklahoma <t< td=""><td>51</td><td>Jones, Jonathan</td><td>DB</td><td>5-10</td><td>190</td><td>9/20/1993</td><td>6</td><td>Auburn</td><td>Carrollton, Ga.</td><td>50</td><td>Chase Winovich</td><td></td></t<>	51	Jones, Jonathan	DB	5-10	190	9/20/1993	6	Auburn	Carrollton, Ga.	50	Chase Winovich	
i7 Karras, Ted OL 6-4 305 3/15/1993 6 Illinois Indianapolis, Ind. 16 King, Brandon LB 6-2 220 6/8/1993 7 Auburn Alabaster, Ala. 53 Kyle Van Noy 16 Mason, Shaq OL 6-1 310 8/28/1993 7 Georgia Tech Columbia, Tenn. 53 Kyle Van Noy 19 Mason, Shaq OL 6-1 310 8/28/1993 7 Georgia Tech Columbia, Tenn. 53 Jamie Collins Sr. 60 12 McCourty, Devin DB 5-10 195 8/13/1987 12 Rugers Nyack, N.Y. 60 David Andrews 14 Ohtenu, Mike OL 6-3 350 12/10/1997 2 Michigan Detroit, Mich. 7 Mick Onvenu 11 Perkins, Ronnie LB 6-3 253 9/29/1995 8 Texas Garland, Texas 75 Justin Herron 13 Stater, Matthew WR 6-0 25 9/19/1955 14 UCLA Anaheim, Calif. <td>0</td> <td>Jones, Mac</td> <td>QB</td> <td>6-3</td> <td>214</td> <td>9/5/1998</td> <td>R</td> <td>Alabama</td> <td>Jacksonville, Fla.</td> <td>51</td> <td>Ronnie Perkins</td> <td></td>	0	Jones, Mac	QB	6-3	214	9/5/1998	R	Alabama	Jacksonville, Fla.	51	Ronnie Perkins	
66 King, Brandon LB 6-2 220 6/8/1993 7 Auburn Alabaster, Ala. 54 Dont'a Hightower 2 Langi, Harvey LB 6-2 250 9/24/1992 4 Brigham Young South Jordan, Utah 55 Josh Uche 9 2 Langi, Harvey LB 6-2 250 9/24/1992 4 Brigham Young South Jordan, Utah 55 Josh Uche 9 2 McCourty, Devin DB 5-10 195 8/13/1987 12 Rutgers Nyack, N.Y. 60 David Andrews 67 Ted Karras 69 Shaq, Mason 67 Ted Karras 69 Shaq, Mason 70 Yasir Durant 71 Mike Ool 6.3 350 12/10/197 2 Michigan Dort'a Hightower 70 Yasir Durant 69 Shaq, Mason 70 Yasir Durant 70 Yasir Durant 71 Mike Ool 6.3 350 12/10/197 2 Michigan Dort'a Hightower 70 Yasir Durant 70 Yasir Durant 70 Yasir Durant 71 Mike Ool	9	Judon, Matthew	LB	6-3	261	8/15/1992	6	Grand Valley State	West Bloomfield, Mich.	52	Harvey Langi	
22 Langi, Harvey LB 6-2 250 9/24/1992 4 Brigham Young South Jordan, Utah 55 Josh Uche 9 Mason, Shaq OL 6-1 310 8/28/1993 7 Georgia Tech Columbia, Tenn. 58 Jamie Collins Sr. 6 Meyers, Jakobi WR 6-2 200 11/9/1996 3 North Carolina State Dallas, Texas 60 David Andrews 2 Mills, Jalen DB 6-0 191 4/k/1994 6 Louisiana State Dallas, Texas 69 Shaq Mason 10 Onservexki, Gunner WR 6-0 205 9/29/1992 R North Carolina State Dallas, Texas 76 Justin Herron 11 Onwenu, Mike OL 6-3 350 12/10/1997 2 Michigan Detroit, Mich. 71 Mike Onwenu 11 Phillips, Adrian DB 5-11 21/2 3/26/1992 8 Texas Garland, Texas 76 Justin Herron 76 Justin Herron 76 Justin Herron 76 Justin Uch 76<	7	Karras, Ted	OL	6-4	305	3/15/1993	6	Illinois	Indianapolis, Ind.	53	Kyle Van Noy	_
2 Langi, Harvey LB 6-2 250 9/24/1992 4 Brigham Young South Jordan, Utah 55 Josh Uche 9 Mason, Shaq OL 6-1 310 8/28/1993 7 Georgia Tech Columbia, Tenn. 58 Jamle Collins Sr. 6 Meyers, Jakobi WR 6-2 200 11/9/1996 3 North Carolina State Lithonia, Ga. 67 Ted Karras 2 Milis, Jalen DB 6-0 191 4/6/1994 6 Louisiana State Dallas, Texas 69 Shaq Mason 0 Olszewski, Gunner WR 6-3 350 12/10/1997 2 Michigan Detroit, Mich. 71 Mike Onvenu 1 Perkins, Ronnie LB 6-3 255 9/29/1999 R Oklahoma St. Louis Mo. 72 Yodny Cajuste 1 Phillips, Adrian DB 5-11 210 3/28/1992 8 Koklahoma La Vois Mo. 76 Justin Herron	6	King, Brandon	LB	6-2	220	6/8/1993	7	Auburn	Alabaster, Ala.	54	Dont'a Hightower	
9 Mason, Shaq OL 6-1 310 8/28/1993 7 Georgia Tech Columbia, Tenn. 58 Jamie Collins Sr. 2 McCourty, Devin DB 5-10 195 8/13/1987 12 Rutgers Nyack, N.Y. 60 David Andrews 2 McCourty, Devin DB 6-0 191 4/6/1994 6 Louisiana State Dallas, Texas 69 Shaq Mason 2 Milis, Jalen DB 6-0 191 4/6/1994 6 Louisiana State Dallas, Texas 69 Shaq Mason 0 Olszewski, Gunner WR 6-0 190 11/26/1996 3 Bemidji State Alvin, Texas 70 Yasir Durant 1 Onlenn, Mike OL 6-3 350 12/10/1997 2 Michigan Detroit, Mich. 71 Mike Onvenu 1 Perkins, Ronnie LB 6-3 248 8/22/1995 5 Florida International Ocala, Fla. 80 Gunner Olszewski	2		LB	6-2	250	9/24/1992	4			55		
12 McCourty, Devin DB 5-10 195 8/13/1987 12 Rutgers Nyack, N.Y. 60 David Andrews 6 Meyers, Jakobi WR 6-2 200 11/9/1996 3 North Carolina State Lithonia, Ga. 67 Ted Karras 70 Yasir Durant 10 Onwenu, Mike 0 LB 6-3 253 9/29/1992 8 Texas Garland, Texas 75 Justin Herron 11 Prinits, Ronnie LB 6-3 248 8/2/1995 5 Florida Internnational Ocala, Fla.												
6Meyers, JakobiWR6-220011/9/19963North Carolina StateLithonia, Ga.67Ted Karras2Milis, JalenDB6-01914/6/19946Louisiana StateDallas, Texas69Shaq Mason0Olszewski, GunnerWR6-011/26/1963Bemidij StateAvin, Texas77Yasir Durant1Onwenu, MikeOL6-335012/10/19972MichiganDetroit, Mich.71Mike Onwenu1Perkins, RonnieLB6-32539/29/1992ROklahomaSt. Louis Mo.72Yodny Cajuste1Phillips, AdrianDB5-1121/03/28/19928TexasGarland, Texas76Justie8Slater, MatthewWR6-02059/9/198514UCLAAnaheim, Calif.76Isaiah Wynn1Smith, JonnuTE6-32488/22/19955Florida InternnationalOcala, Fla.80Gunner Olszewski2Taylor, J.J.RB5-61851/4/19982ArizonaCorona, Calif.84Kendrick Bourne5Uche, JoshLB6-32459/18/19982MichiganMiani, Fla.85Hunter Henry3Van Noy, KyleLB6-32503/26/19918Brigham YoungRon, Nev.86Devin Asiasi6Wade, ShaunCB6-32121/26/19973<												
2Mills, JalenDB6-01914/6/19946Louisiana StateDallas, Texas69Shaq Mason0Olszewski, GunnerWR6-019011/26/19963Bemidji StateAlvin, Texas70Yasir Durant1Onvenu, MikeOL6-335012/10/19972MichiganDetroit, Mich.71Mike Onwenu1Perkins, RonnieLB6-32539/29/1999ROklahomaSt. Louis Mo.72Yodny Cajuste11Phillips, AdrianDB5-112103/28/19928TexasGarland, Texas75Justin Herron13Siater, MatthewWR6-02059/9/199514UCLAAnaheim, Calif.76Isaiah Wynn14Siater, MatthewWR6-02462/23/19955Florida InternationalOcala, Fla.80Gunner Olszewski15Stevenson, RhamondreRB6-02462/23/1998ROklahomaLas Vegas, Nev.81Jonnu Smith15Uche, JoshLB6-32459/18/19982MichiganMiami, Fla.85Hunter Henry16Wade, ShaunCB6-11919/16/1998ROhio StateJacksonville, Fla.90Christian Barmore16Wade, ShaunCB6-321212/6/19973VanderbiltNashville, Tenn.91Deatrich Wise Jr.17Wike Sr., DeatrichDL <td></td>												
0Olszewski, GunnerWR6-019011/26/19963Bemidji StateAlvin, Texas70Yasir Durant1Onwenu, MikeOL6-335012/10/19972MichiganDetroit, Mich.71Mike Onwenu1Perkins, RonnieLB6-32539/29/1998ROklahomaSt. Louis Mo.72Yodny Cajuste11Phillips, AdrianDB5-112103/28/19928TexasGarland, Texas75Justin Herron12Stater, MatthewWR6-02059/9/198514UCLAAnaheim, Calif.76Isaiah Wynn13Smith, JonnuTE6-32462/23/1995SFlorida InternnationalOcala, Fia.80Gunner Olszewski18Stevenson, RhamondreRB6-02462/23/1998ROklahomaLas Vegas, Nev.81Jonnu Smith2Taylor, J.J.RB5-61851/4/19982ArizonaCorona, Calif.84Kendrick Bourne55Uche, JoshLB6-32503/26/19918Brigham YoungReno, Nev.86Devin Asiasi3Walko, ShaunCB6-321212/6/19973VanderbiltNashville, Tenn.90Christian Barmore3Williams, JoejuanCB6-32264/19/19954ArkansasCarroliton, Texas93Lawrence Guy4Wise Jr., DeatrichDL <t< td=""><td></td><td></td><td></td><td></td><td></td><td></td><td></td><td></td><td></td><td></td><td></td><td></td></t<>												
Mike OL 6-3 350 12/10/1997 2 Michigan Detroit, Mich. 71 Mike Onwenu M Perkins, Ronnie LB 6-3 253 9/29/1999 R Oklahoma St. Louis Mo. 71 Mike Onwenu M Perkins, Ronnie LB 6-3 253 9/29/1999 R Oklahoma St. Louis Mo. 72 Yodny Cajuste M Phillips, Adrian DB 5-11 210 3/28/1992 8 Texas Garland, Texas 75 Justin Herron M Stater, Matthew WR 6-0 205 9/9/1985 14 UCLA Anaheim, Calif. 76 Isaiah Wynn M Staterson, Rhamondre RB 6-0 245 2/37/1998 R Oklahoma Las Vegas, Nev. 81 Jonnu Smith M Staterson, Rhamondre RB 6-3 245 9/18/1998 2 Arizona Corona, Calif. 84 Kendrick Bourne M Goka, Shaun												
Perkins, RonnieLB6-32539/29/1999ROklahomaSt. Louis Mo.72Yodny Cajuste11Phillips, AdrianDB5-112103/28/19928TexasGarland, Texas75Justin Herron12Slater, MatthewWR6-02059/9/199514UCLAAnaheim, Calif.76Isaiah Wynn13Shater, MatthewWR6-02462/23/19955Florida InternationalOcala, Fla.80Gunner Olszewski14Stevenson, RhamondreRB6-02462/23/1998ROklahomaLas Vegas, Nev.81Jonnu Smith12Taylor, J.J.RB5-61551/4/19982ArizonaCorona, Calif.84Kendrick Bourne15Uche, JoshLB6-32459/18/19982MichiganMiami, Fla.85Hunter Henry13Van Noy, KyleLB6-32459/16/1998ROhio StateJacksonville, Fla.90Christian Barmore13Williams, JoejuanCB6-11919/16/1995NacheiganJefferson Hills, Pa.91Deatrich Wise Jr.14Wise Jr., DeatrichDL6-52757/26/19945ArkansasCarroliton, Texas93Lawrence Guy14Wise Jr., DeatrichDL6-231012/9/19954GeorgiaSt. Petersburg, Fla.98Carl Davis												
Phillips, AdrianDB5-112103/28/19928TexasGarland, Texas75Justin Herron8Slater, MatthewWR6-02059/9/198514UCLAAnaheim, Calif.76Isaiah Wynn11Smith, JonnuTE6-32488/22/19955Florida InternnationalOcala, Fla.80Gunner Olszewski18Stevenson, RhamondreRB6-02462/23/1998ROklahomaLas Vegas, Nev.81Jonnu Smith2Taylor, J.J.RB5-61851/4/19982ArizonaCorona, Calif.84Kendrick Bourne55Uche, JoshLB6-32503/26/19918Brigham YoungReno, Nev.86Devin Asiasi3Van Noy, KyleLB6-32503/26/19918Brigham YoungReno, Nev.86Devin Asiasi3Walke, ShaunCB6-11919/16/1998ROhio StateJacksonville, Fla.90Christian Barmore3Williams, JoejuanCB6-32504/19/19953WinchiganJefferson Hills, Pa.91Deatrich Wise Jr.0Winovich, ChaseDL6-32507/26/19945ArkansasCarroliton, Texas93Lawrence Guy14Wise Jr., DeatrichDL6-52757/26/19954GeorgiaSt. Petersburg, Fla.93Lawrence Guy98Carl Davis												
8 Slater, Matthew WR 6-0 205 9/9/1985 14 UCLA Anaheim, Calif. 76 Isaiah Wynn 1 Smith, Jonnu TE 6-3 248 8/22/1995 5 Florida International Ocala, Fla. 80 Gunner Olszewski 8 Stevenson, Rhamondre RB 6-0 246 2/23/1998 R Oklahoma Las Vegas, Nev. 81 Jonnu Smith 2 Taylor, J.J. RB 6-6 185 1/4/1998 2 Arizona Corona, Calif. 84 Kendrick Bourne 5 Uche, Josh LB 6-3 245 9/18/1998 2 Michigan Miani, Fla. 85 Hunter Henry 3 Van Noy, Kyle LB 6-3 250 3/26/1991 8 Brigham Young Ron, Nev. 86 De vin Asiasi 6 Wade, Shaun CB 6-1 191 9/16/1998 R Ohio State Jacksonville, Fla. 90 Christian Barmore 3 Williams, Joejuan CB 6-3 212 12/6/1997 3 Vand												_
1Smith, JonnuTE6.32488/22/19955Florida Internnational Ocala, Fla.Ocala, Fla.80Gunner Ólszewski8Stevenson, RhamondreRB6.02462/23/1998ROklahomaLas Vegas, Nev.81Jonnu Smith2Taylor, J.J.RB5.61/3/19982ArizonaCorona, Calif.84Kendrick Bourner5Uche, JoshLB6.32459/18/19982MichiganMiami, Fla.85Hunter Henry3Van Noy, KyleLB6.32503/26/19918Brigham YoungReno, Nev.86Devin Asiasi6Wade, ShaunCB6.11919/16/1998ROhio StateJacksonville, Fla.90Christian Barmore3Wilnovich, ChaseDL6.321212/6/19973VanderbiltNashville, Tenn.91Deatrich Wise Jr.0Winovich, ChaseDL6.52757/26/19945ArkansasCarrollton, Texas93Lawrence Guy1Wise Jr., DeatrichDL6.231012/9/19954GeorgiaSt. Petersburg, Fla.98Carl Davis												
8 Stevenson, Rhamondre RB 6-0 246 2/23/1998 R Oklahoma Las Vegas, Nev. 81 Jonnu Smith 2 Taylor, J.J. RB 5-6 185 1/4/1998 2 Arizona Corona, Calif. 84 Kendrick Bourne 53 Uche, Josh LB 6-3 250 3/26/1991 8 Brigham Young Reno, Nev. 86 Devin Asiasi 33 Van Noy, Kyle LB 6-3 250 3/26/1991 8 Brigham Young Reno, Nev. 86 Devin Asiasi 66 Wade, Shaun CB 6-1 191 9/16/1998 R Ohio State Jacksonville, Fla. 90 Christian Barmore 33 Williams, Joejuan CB 6-3 250 4/19/1995 3 Michigan Jefferson Hills, Pa. 92 Davon Godchaux 14 Wise Jr., Deatrich DL 6-5 275 7/26/1994 5 Arkansas Carroliton, Texas 93 Lawrence Guy 94 Winn, Isaiah OL 6-2 310 12/9/1995 4												
2 Taylor, J.J. RB 5-6 185 1/4/1998 2 Arizona Corona, Calif. 84 Kendrick Bourne 5 Uche, Josh LB 6-3 245 9/18/1998 2 Michigan Miami, Fla. 85 Hunter Henry 3 Van Noy, Kyle LB 6-3 250 3/26/1991 8 Brigham Young Reno, Nev. 86 Devin Asiasi 16 Wade, Shaun CB 6-1 191 9/16/1998 R Ohio State Jacksonville, Fla. 90 Christian Barmore 3 Williams, Joejuan CB 6-3 212 12/6/1997 3 Vanderbilt Nashville, Tenn. 91 Deatrich Wise Jr. 0 Winovich, Chase DL 6-3 25 4/19/1995 Michigan Jaffred Score Hills, Pa. 92 Davon Godchaux 14 Wise Jr., Deatrich DL 6-5 275 7/26/1994 5 Arkansas Carrollton, Texas 93 Lawrence Guy 6												
55 Uche, Josh LB 6-3 245 9/18/1998 2 Michigan Miami, Fla. 85 Hunter Henry 33 Van Noy, Kyle LB 6-3 250 3/26/1991 8 Brigham Young Reno, Nev. 86 Devin Asiasi 46 Wade, Shaun CB 6-1 191 9/16/1998 R Ohio State Jacksonville, Fla. 90 Christian Barmore 30 Williams, Joejuan CB 6-3 212 12/6/1997 3 Vanderbilt Nashville, Tenn. 91 Deatrich Wise Jr. 40 Winovich, Chase DL 6-3 250 4/19/1995 3 Michigan Jefferson Hills, Pa. 92 Davon Godchaux 11 Wise Jr., Deatrich DL 6-5 275 7/26/1994 5 Arkansas Carrollton, Texas 93 Lawrence Guy 6 Wynn, Isaiah OL 6-2 310 12/9/1995 4 Georgia St. Petersburg, Fla. 98 Carl Davis <td></td>												
3 Van Noy, Kyle LB 6-3 250 3/26/1991 8 Brigham Young Reno, Nev. 86 Devin Asiasi 6 Wade, Shaun CB 6-1 191 9/16/1998 R Ohio State Jacksonville, Fla. 90 Christian Barmore 3 Williams, Joejuan CB 6-3 212 12/6/1993 3 Vanderbilt Nashville, Tenn. 91 Deatrich Wise Jr. 0 Winovich, Chase DL 6-3 250 4/19/1995 3 Michigan Jefferson Hills, Pa. 92 Davon Godchaux 1 Wise Jr., Deatrich DL 6-5 275 7/26/1994 5 Arkansas Carrollton, Texas 93 Lawrence Guy 6 Wynn, Isaiah OL 6-2 310 12/9/1995 4 Georgia St. Petersburg, Fla. 98 Carl Davis												
6 Wade, Šhaun CB 6-1 191 9/16/1998 R Ohio State Jacksonville, Fla. 90 Christian Barmore 3 Williams, Joejuan CB 6-3 212 12/6/1997 3 Vanderbilt Nashville, Tenn. 91 Deatrich Wise Jr. 0 Winovich, Chase DL 6-3 250 4/19/1995 3 Michigant Jefferson Hills, Pa. 92 Davon Godchaux 1 Wise Jr., Deatrich DL 6-5 275 7/26/1994 5 Arkansas Carrollton, Texas 93 Lawrence Guy 6 Wynn, Isaiah OL 6-2 310 12/9/1995 4 Georgia St. Petersburg, Fla. 98 Carl Davis												
3Williams, JoejuanCB6-321212/6/19973VanderbiltNashville, Tenn.91Deatrich Wise Jr.0Winovich, ChaseDL6-32504/19/19953MichiganJefferson Hills, Pa.92Davon Godchaux1Wise Jr., DeatrichDL6-52757/26/19945ArkansasCarrollton, Texas93Lawrence Guy6Wynn, IsaiahOL6-231012/9/19954GeorgiaSt. Petersburg, Fla.98Carl Davis												
0 Winovich, Chase DL 6-3 250 4/19/1995 3 Michigan Jefferson Hills, Pa. 92 Davon Godchaux 1 Wise Jr., Deatrich DL 6-5 275 7/26/1994 5 Arkansas Carrollton, Texas 93 Lawrence Guy 6 Wynn, Isaiah OL 6-2 310 12/9/1995 4 Georgia St. Petersburg, Fla. 98 Carl Davis	6	Wade, Shaun	СВ	6-1	191	9/16/1998	R	Ohio State	Jacksonville, Fla.	90	Christian Barmore	
1 Wise Jr., Deatrich DL 6-5 275 7/26/1994 5 Arkansas Carrollton, Texas 93 Lawrence Guy 6 Wynn, Isaiah OL 6-2 310 12/9/1995 4 Georgia St. Petersburg, Fla. 98 Carl Davis	3	Williams, Joejuan	СВ	6-3	212	12/6/1997	3	Vanderbilt	Nashville, Tenn.	91	Deatrich Wise Jr.	
1 Wise Jr., Deatrich DL 6-5 275 7/26/1994 5 Arkansas Carrollton, Texas 93 Lawrence Guy 6 Wynn, Isaiah OL 6-2 310 12/9/1995 4 Georgia St. Petersburg, Fla. 98 Carl Davis	0		DL	6-3	250	4/19/1995	3	Michigan		92	Davon Godchaux	
6 Wynn, Isaiah OL 6-2 310 12/9/1995 4 Georgia St. Petersburg, Fla. 98 Carl Davis			DL	6-5			5			93		-
RACTICE SQUAD PRACTICE SQUAD								· ·	U .	• •		
# NAME POS HT WT BORN YR COLLEGE H.S. HOMETOWN # NAME												

	TICE SQUAD									LICE SQUAD	
#	NAME	POS	HT	WT	BORN	YR	COLLEGE	H.S. HOMETOWN	#	NAME	POS
13	Benton, Elijah	DB	6-1	205	9/5/1996	1	Liberty	Forest, Va.	13	Elijah Benton	DB
96	Bower, Tashawn	DL	6-5	250	2/18/1995	4	Louisiana State	Kenilworth, N.J.	14	Garrett Gilbert	QB
41	Bryant, Myles	DB	5-9	185	1/2/1998	2	Washington	Pasadena, Claif.	17	Kristian Wilkerson	WR
95	Ekuale, Daniel	DL	6-3	305	1/13/1994	3	Washington State	Pago Pago, Amer. Somoa	35	Ben Mason	FB
65	Ferentz, James	OL	6-2	300	6/5/1989	6	lowa	lowa City, lowa	39	D'Angelo Ross	DB
14	Gilbert, Garrett	QB	6-4	230	7/1/1991	4	Southern Methodist	Austin, Texas	41	Myles Bryant	DB
61	Jackson, Drake	С	6-2	298	12/8/1997	R	Kentucky	Versailles, Ky.	48	Jahlani Tavai	LB
83	LaCosse, Matt	TE	6-6	255	9/21/1992	5	Illinois	Naperville, III.	61	Drake Jackson	С
35	Mason, Ben	FB	6-3	256	5/25/1999	R	Michigan	Newtown, Conn.	64	Alex Redmond	OL
97	Murray, Bill	DL	6-4	265	7/3/1997	1	William & Mary	Morristown, N.J.	65	James Ferentz	OL
87	Nixon, Tre	WR	6-2	180	1/26/1998	R	Central Florida	Viera, Fla.	68	Will Sherman	OL
64	Redmond, Alex	OL	6-5	320	1/18/1995	5	UCLA	Cerritos, Calif.	83	Matt LaCosse	TE
39	Ross, D'Angelo	DB	5-9	190	10/29/1996	2	New Mexico	La Puente, Calif.	87	Tre Nixon	WR
68	Sherman, Will	OL	6-4	310	5/27/1999	R	Colorado	Allen, Texas	95	Daniel Ekuale	DL
48	Tavai, Jahlani	LB	6-2	246	9/28/1996	3	Hawaii	Inglewood, Calif.	96	Tashawn Bower	DL
17	Wilkerson, Kristian	WR	6-1	201	1/10/1997	1	Southeast Missouri S	t. Memphis, Tenn.	97	Bill Murray	DL

									ILL OF		
#	NAME	POS	HT	WΤ	BORN	YR	COLLEGE	H.S. HOMETOWN	#	NAME	POS
94	Anderson, Henry	DL	6-6	301	8/3/1991	7	Stanford	Atlanta, Ga.	3	Quinn Nordin	K
77	Brown, Trent	OL	6-8	380	4/13/1993	7	Florida	Albany, Ga.	19	Malcolm Perry	WR
88	Fumagalli, Troy	TE	6-6	248	2/17/1995	4	Wisconsin	Aurora, III.	28	James White	RB
59	Jennings, Anfernee	LB	6-3	259	5/1/1997	2	Alabama	Dadeville, Ala.	44	Dalton Keene	TE
44	Keene, Dalton	TE	6-4	251	4/14/1999	2	Virginia Tech	Littleton, Colo.	46	Raekwon McMillan	LB
46	McMillan, Raekwon	LB	6-2	242	11/17/1995	5	Ohio State	Hinseville, Ga.	59	Anfernee Jennings	LB
3	Nordin, Quinn	ĸ	6-1	196	8/16/1998	R	Michigan	Rockford, Mich.	77	Trent Brown	OL
19	Perry, Malcolm	WR	5-10	190	4/19/1997	2	Navy	Clarksville, Tenn.	88	Troy Fumagalli	TE
28	White, James	RB	5-10	205	2/3/1992	8	Wisconsin	Ft. Lauderdale, Fla.	94	Henry Anderson	DL

RESE	RVE/PUP LIST								RES	ERVE/PUP LIST	
#	NAME	POS	HT	WT	BORN	YR	COLLEGE	H.S. HOMETOWN	#	NAME	POS
99	Cowart, Byron	DL	6-3	300	5/20/1996	3	Maryland	Tampa, Fla.	4	Jarrett Stidham	QB
59	Hall, Terez	LB	6-2	235	11/18/1996	2	Missouri	Lithonia, Ga.	59	Terez Hall	LB
4	Stidham, Jarrett	QB	6-3	215	8/8/1996	3	Auburn	Stephenville, Texas	99	Byron Cowart	DL
RESE	RVE/NON-FOOTBALL I	NJURY							RES	ERVE/NON-FOOTBALL	INJURY
#	NAME	POS	HT	WΤ	BORN	YR	COLLEGE	H.S. HOMETOWN	#	NAME	POS
34	Bledsoe, Joshuah	S	5-11	201	12/30/1998	R	Missouri	Houston, Texas	34	Joshuah Bledsoe	S
45	McGrone. Cameron	LB	6-1	236	6/22/2000	R	Michigan	Indianapolis, Ind.	45	Cameron McGrone	LB

HEAD COACH: BILL BELICHICK

NEAD COACH: BILL BELLCHACK ASSISTANTS: Cam Achord, Special Teams Coordinator; Brian Belichick, Safeties; Steve Belichick, Outside Linebackers; Carmen Bricillo, Offensive Line; Troy Brown, Wide Receivers/Kick Returners; Moses Cabrera, Head Strength and Conditioning; Nick Caley, Tight Ends/Fullbacks; DeMarcus Covington, Defensive Line; Ross Douglas, NFL Coaching Fellowship/Defense; Ivan Fears, Running Backs; Bo Hardegree, Quality Control/Quarterbacks; Joe Houston, Special Teams Assistant; Tyler Hughes, Offensive Coordinator/Quarterbacks; Mike Pellegrino, Comerbacks; Cole Popovich, Offensive Line; Evan Rothstein, Research and Analysis/Coaching; Vinnie Sunseri, Running Backs; Billy Yates, Assistant Offensive Line; Matt Patricia, Senior Football Advisor.

2021 NUMERICAL ROSTER

				0	ctober 12	, 2021		
#	NAME	POS	HT	WT	AGE	YR	COLLEGE	HOW ACQ.
1	N'Keal Harry	WR	6-4	225	23	3	Arizona State	D1-19
2	Jalen Mills	DB	6-0	191	27	6	Louisiana State	UFA (PHI)-21
5	Brian Hoyer	QB	6-2	216	35	13	Michigan State	FA-21
6	Nick Folk	ĸ	6-1	222	36	14	Arizona	FA-20
7	Jake Bailey	Р	6-2	205	24	3	Stanford	D5b-19
8	Ja'Whaun Bentley	LB	6-2	255	25	4	Purdue	D5-18
9	Matthew Judon	LB	6-3	261	29	6	Grand Valley State	UFA (BAL)-21
10	Mac Jones	QB	6-3	214	23	R	Alabama	D1-21
15	Nelson Agholor	ŴR	6-0	198	28	7	Southern California	UFA (LV)-21
16	Jakobi Meyers	WR	6-2	200	24	3	North Carolina State	FA-19
18	Matthew Slater	WR	6-0	205	36	14	UCLA	D5-08
21	Adrian Phillips	DB	5-11	210	29	8	Texas	UFA (LAC)-20
22	Cody Davis	DB	6-2	203	32	9	Texas Tech	UFA (JAX)-20
23	Kyle Dugger	DB	6-2	220	25	2	Lenoir-Rhyne	D2a-20
25	Brandon Bolden	RB	5-11	220	31	9	Mississippi	UFA (MIA)-19
26	Shaun Wade	CB	6-1	191	23	R	Ohio State	TR (BAL)-21
27	J.C. Jackson	DB	6-1	191	25	4	Maryland	FA-18
29	Justin Bethel	DB	6-0	200	31	10	Presbyterian	FA-19
31	Jonathan Jones	DB	5-10	190	28	6	Auburn	FA-19 FA-16
32	Devin McCourty	DB	5-10	190	28 34	12	Rutgers	D1-10
33	Joejuan Williams	СВ	6-3	212	23	3	Vanderbilt	D1-10 D2-19
36	Brandon King	LB	6-2	212	23	7	Auburn	FA-15
	-			220		3		
37	Damien Harris	RB	5-11		24		Alabama	D3b-19
38	Rhamondre Stevenson	RB	6-0	246	23	R	Oklahoma	D4-21
42	J.J. Taylor	RB	5-6	185	23	2	Arizona	FA-20
47	Jakob Johnson	FB	6-3	255	26	3	Tennessee	FA-19
49	Joe Cardona	LS	6-3	245	29	7	Navy	D5-15
50	Chase Winovich	DL	6-3	250	26	3	Michigan	D3a-19
51	Ronnie Perkins	LB	6-3	253	22	R	Oklahoma	D3-21
52	Harvey Langi	LB	6-2	250	29	4	Brigham Young	FA-21
53	Kyle Van Noy	LB	6-3	250	30	8	Brigham Young	FA-21
54	Dont'a Hightower	LB	6-3	260	31	9	Alabama	D1b-12
55	Josh Uche	LB	6-3	245	23	2	Michigan	D2b-20
58	Jamie Collins Sr.	LB	6-3	255	31	9	Southern Mississippi	FA-21
60	David Andrews	с	6-3	300	29	7	Georgia	FA-15
67	Ted Karras	OL	6-4	305	28	6	Illinois	UFA (MIA)-21
69	Shaq Mason	OL	6-1	310	28	7	Georgia Tech	D4c-15
70	Yasir Durant	OL	6-7	330	23	2	Missouri	TR (KC)-21
71	Mike Onwenu	OL	6-3	350	23	2	Michigan	D6a-20
72	Yodny Cajuste	OL	6-5	310	25	3	West Virginia	D3c-19
75	Justin Herron	OL	6-5	305	25	2	Wake Forest	D6b-20
76	Isaiah Wynn	OL	6-2	310	25	4	Georgia	D1a-18
80	Gunner Olszewski	WR	6-0	190	24	3	Bemidji State	FA-19
81	Jonnu Smith	TE	6-3	248	26	5	Florida International	UFA (TEN)-21
84	Kendrick Bourne	WR	6-1	190	26	5	Eastern Washington	UFA (SF)-21
85	Hunter Henry	TE	6-5	250	26	6	Arkansas	UFA (LAC)-21
86	Devin Asiasi	TE	6-3	257	24	2	UCLA	D3b-20
90	Christian Barmore	DL	6-5	310	22	R	Alabama	D2-21
91	Deatrich Wise Jr.	DL	6-5	275	27	5	Arkansas	D4-17
92	Davon Godchaux	DL	6-3	311	26	5	Louisiana State	UFA (MIA)-21
93	Lawrence Guy	DL	6-4	315	31	11	Arizona State	UFA (BAL)-17
98	Carl Davis	DL	6-5	320	29	7	Iowa	FA-20
<u> </u>			~ ~			•		

#	NAME	POS	HT	WT	AGE	YR	COLLEGE	HOW ACQ.
13	Elijah Benton	DB	6-1	205	25	1	Liberty	FA-21
14	Garrett Gilbert	QB	6-4	228	30	4	Southern Methodist	FA-21
17	Kristian Wilkerson	WR	6-1	201	24	1	Southeast Missouri State	FA-20
35	Ben Mason	FB	6-3	256	22	R	Michigan	FA-21
39	D'Angelo Ross	DB	5-9	190	24	2	New Mexico	FA-19
41	Myles Bryant	DB	5-9	185	23	2	Washington	FA-20
48	Jahlani Tavai	LB	6-2	246	25	3	Hawaii	FA-21
61	Drake Jackson	с	6-2	298	23	R	Kentucky	FA-21
64	Alex Redmond	OL	6-5	320	26	5	UCLA	FA-21
65	James Ferentz	OL	6-2	300	32	6	Iowa	FA-17
68	Will Sherman	OL	6-4	310	22	R	Colorado	D6b-21
83	Matt LaCosse	TE	6-6	255	29	5	Illinois	FA-19
87	Tre Nixon	WR	6-2	180	23	R	Central Florida	D7-21
95	Daniel Ekuale	DL	6-3	305	27	3	Washington State	FA-21
96	Tashawn Bower	DL	6-5	250	26	4	Louisiana State	FA-19
97	Bill Murray	DL	6-4	265	24	1	William & Mary	FA-20

KESE	RVE/INJURED							
#	NAME	POS	HT	WT	AGE	YR	COLLEGE	DATE
3	Quinn Nordin	K	6-1	196	23	R	Michigan	(9/18/2021)
19	Malcolm Perry	WR	5-10	190	24	2	Navy	(9/11/2021)
28	James White	RB	5-10	205	29	8	Wisconsin	(10/1/2021)
44	Dalton Keene	TE	6-4	251	22	2	Virginia Tech	(8/7/2021)
46	Raekwon McMillan	LB	6-2	242	25	5	Ohio State	(8/7/2021)
59	Anfernee Jennings	LB	6-3	259	24	2	Alabama	(8/31/2021)
77	Trent Brown	OL	6-8	380	28	7	Florida	(10/9/2021)
88	Troy Fumagalli	TE	6-6	248	26	4	Wisconsin	(8/18/2021)
94	Henry Anderson	DL	6-6	301	30	7	Stanford	(10/6/2021)

#	NAME	POS	HT	WT	AGE	YR	COLLEGE	HOW ACQ.
4	Jarrett Stidham	QB	6-3	215	25	3	Auburn	D4b-19
59	Terez Hall	LB	6-2	235	24	2	Missouri	FA-19
99	Byron Cowart	DL	6-3	300	25	3	Maryland	D5a-19

RESE	RVE/NON FOOTBALL IN:	JURY						
#	NAME	POS	HT	WT	AGE	YR	COLLEGE	HOW ACQ.
34	Joshuah Bledsoe	s	5-11	201	22	R	Missouri	D6a-21
45	Cameron McGrone	LB	6-1	236	21	R	Michigan	D5-21



2021 POSITIONAL ROSTER

	V				October 12, 2	021		
					DEFENSE (2			
#	NAME	POS	HT	WT	BORN	YR	COLLEGE	H.S. HOMETOWN
DEFEN	ISIVE LINE (6)							
90	Barmore, Christian	DL	6-5	310	7/28/1999	R	Alabama	Philadelphia, Pa.
98	Davis, Carl	DL	6-5	320	3/2/1992	7	Iowa	Detroit, Mich.
92	Godchaux, Davon	DL	6-3	311	11/11/1994	5	Louisiana State	Plaquemine, La.
93 50	Guy, Lawrence	DL DL	6-4 6-3	315 250	3/17/1990 4/19/1995	11 3	Arizona State Michigan	Las Vegas, Nev.
91	Winovich, Chase Wise Jr., Deatrich	DL	6-5 6-5	250	7/26/1995	5	Arkansas	Jefferson Hills, Pa. Carrollton, Texas
	ACKER (9)	DL	0-5	2/5	7720/1554	5	Aikaiisas	Cartolicon, rexas
8	Bentley, Ja'Whaun	LB	6-2	255	8/24/1996	4	Purdue	Glenarden, Md.
58	Collins Sr., Jamie	LB	6-1	205	9/5/1996	9	Southern Mississippi	McCall Creek, Miss.
54	Hightower, Dont'a	LB	6-3	260	3/12/1990	9	Alabama	Lewisburg, Tenn.
9	Judon, Matthew	LB	6-3	261	8/15/1992	6	Grand Valley State	West Bloomfield, Mich.
36	King, Brandon	LB	6-2	220	6/8/1993	7	Auburn	Alabaster, Ala.
52	Langi, Harvey	LB	6-2	250	9/24/1992	4	Brigham Young	South Jprdan, Utah
51	Perkins, Ronnie	LB	6-3	253	9/29/1999	R	Oklahoma	St. Louis, Mo.
55	Uche, Josh	LB	6-3	245	9/18/1998	2	Michigan Britebare Versee	Miami, Fla.
53 DEEEN	Van Noy, Kyle ISIVE BACK (10)	LB	6-3	250	3/26/1991	8	Brigham Young	Reno, Nev.
29	Bethel, Justin	DB	6-0	200	6/17/1990	10	Presbyterian	Blythewood, S.C.
22	Davis, Cody	DB	6-2	200	6/6/1989	9	Texas Tech	Stephenville, Texas
23	Dugger, Kyle	DB	6-2	200	3/22/1996	2	Lenoir-Rhyne	Decatur, Ga.
27	Jackson, J.C.	DB	6-1	198	11/17/1995	4	Maryland	Immokalee, Fla.
31	Jones, Jonathan	DB	5-10	190	9/20/1993	6	Auburn	Carrollton, Ga.
32	McCourty, Devin	DB	5-10	195	8/13/1987	12	Rutgers	Nyack, N.Y.
2	Mills, Jalen	DB	6-0	191	4/6/1994	6	Louisiana State	Dallas, Texas
21	Phillips, Adrian	DB	5-11	210	3/28/1992	8	Texas	Garland, Texas
26	Wade, Shaun	CB	6-1	191	9/16/1998	R	Ohio State	Jacksonville, Fla.
33	Williams, Joejuan	CB	6-3	212	12/6/1997	3	Vanderbilt	Nashville, Tenn.
		200			OFFENSE (2			
#		POS	HT	WT	BORN	YR	COLLEGE	H.S. HOMETOWN
60	ISIVE LINE (8) Andrews, David	С	6-3	300	7/10/1992	7	Georgia	Johns Creek, Ga.
72	Cajuste, Yodny	OL	6-5	310	2/21/1996	3	West Virginia	Miami, Fla.
70	Durant, Yasir	OL	6-7	330	5/21/1998	2	Missouri	Philadelphia, Pa.
75	Herron, Justin	OL	6-5	305	11/27/1995	2	Wake Forest	Potomac, Md.
67	Karras, Ted	OL	6-4	305	3/15/1993	6	Illinois	Indianapolis, Ind.
69	Mason, Shaq	OL	6-1	310	8/28/1993	7	Georgia Tech	Columbia, Tenn.
71	Onwenu, Mike	OL	6-3	350	12/10/1997	2	Michigan	Detroit, Mich.
76	Wynn, Isaiah	OL	6-2	310	12/9/1995	4	Georgia	St. Petersburg, Fla.
	TERBACK (2)							
5	Hoyer, Brian	QB	6-2	216	10/13/1985	13	Michigan State	North Olmsted, Ohio
10	Jones, Mac	QB	6-3	214	9/5/1998	R	Alabama	Jackconville, Fla.
	RECEIVER (6)	WR	6-0	198	E/24/1002	7	Southern California	Tompo Elo
15 84	Agholor, Nelson Bourne, Kendrick	WR	6-0 6-1	198	5/24/1993 8/4/1995	5	Eastern Washington	Tampa, Fla. Portland, Ore.
1	Harry, N'Keal	WR	6-4	225	12/17/1997	3	Arizona State	Chandler, Ariz.
16	Meyers, Jakobi	WR	6-2	200	11/9/1996	3	North Carolina State	Lithonia, Ga.
80	Olszewski, Gunner	WR	6-0	190	11/26/1996	3	Bemidji State	Alvin, Texas
18	Slater, Matthew	WR	6-0	205	9/9/1985	14	UCLA	Anaheim, Calif.
RUNN	ING BACK (5)							
25	Bolden, Brandon	RB	5-11	220	1/26/1990	9	Mississippi	Baton Rouge, La.
37	Harris, Damien	RB	5-11	213	2/11/1997	3	Alabama	Richmond, Ky.
47	Johnson, Jakob	FB	6-3	255	12/15/1994	3	Tennessee	Stuttgart, Germany
38	Stevenson, Rhamondre	RB	6-0	246	2/23/1998	R	Oklahoma	Las Vegas, Nev.
42	Taylor, J.J.	RB	5-6	185	1/4/1998	2	Airozna	Corono, Calif.
	END (3)	TE	6.2	257	0/14/1007	2		Charaviaw Calif
86 85	Asiasi, Devin Henry, Hunter	TE TE	6-3 6-5	257 250	8/14/1997 12/7/1994	2 6	UCLA Arkansas	Shoreview, Calif. Little Rock, Ark.
81	Smith, Jonnu	TE	6-3	248	8/22/1995	5	Florida International	Ocala, Fla.
01	Sinicily Solitic		0.0	210	SPECIALISTS		Tionad Incernational	
#	NAME	POS	HT	WT	BORN	YR	COLLEGE	H.S. HOMETOWN
SPECI	ALISTS (3)							
7	Bailey, Jake	Р	6-2	205	6/18/1997	3	Stanford	Solana Beach, Calif.
49	Cardona, Joe	LS	6-3	245	4/16/1992	7	Navy	El Cajon, Calif.
6	Folk, Nick	K	6-1	222	11/5/1984	14	Arizona	Sherman Oaks, Calif.
					ESERVE/INJU			
#		POS	HT	WT	BORN	YR	COLLEGE	H.S. HOMETOWN
94	Anderson Henry	DI	6 6	301	8/3/1001	7	Stanford	Atlanta Ga
94 77	Anderson, Henry Brown, Trent	DL OL	6-6 6-8	301 380	8/3/1991 4/13/1993	7	Florida	Atlanta, Ga. Albany, Ga.
88	Fumagalli, Troy	TE	6-8 6-6	380 248	4/13/1993 2/17/1995	4	Wisconsin	Aldany, Ga. Aurora, Ill.
59	Jennings, Anfernee	LB	6-3	246	2/1//1995 5/1/1997	2	Alabama	Dadeville, Ala.
44	Keene, Dalton	TE	6-4	251	4/14/1999	2	Virginia Tech	Littleton, Colo.
46	McMillan, Raekwon	LB	6-2	242	11/17/1995	5	Ohio State	Hinsevilla, Ga.
3	Nordin, Quinn	K	6-1	196	8/16/1998	R	Michigan	Rockford, Mich.
19	Perry, Malcolm	WR	5-10	190	4/19/1997	2	Navy	Clarsville, Tenn.
28	White, James	RB	5-10	205	2/3/1992	8	Wisconsin	Ft. Lauderdale, Fla.
				R	ESERVE/PUP L			
#	NAME	POS	HT	WT	BORN	YR	COLLEGE	H.S. HOMETOWN
	VE/PUP LIST (3)					-		
99	Cowart, Byron	DL	6-3	300	5/20/1996	3	Maryland	Tampa, Fla.
59	Hall, Terez	LB	6-2	235	11/18/1996	2	Missouri	Lithonia, Ga.
4	Stidham, Jarrett	QB	6-3	215	8/8/1996 /NON-FOOTBA	3	Auburn	Stephenville, Texas
#	NAME	POS	нт	WT	BORN	YR	COLLEGE	H.S. HOMETOWN
	RVE/NFI (2)	105	- 11	44.1	BORN	TR		
34	Bledsoe, Joshuah	S	5-11	201	12/30/1998	R	Missouri	Houston, Texas
45	McGrone, Cameron	LB	6-1	236	6/22/2000	R	Michigan	Indianapolis, Ind.
-							-	



How THE PATRIOTS WERE BUILT

UPDATED: October 12, 2021

<u>YEAR</u> 2008	DRAFTEES (23) Matthew Slater (5)	<u>VETERAN FREE AGENTS (19</u>	WAIVERS (0) /) <u>TRADES (2)</u>	ROOKIE AND FIRST-YEAR <u>FREE AGENTS (8)</u>
2010	Devin McCourty (1)			
2012	Dont'a Hightower (1b)			
2015	Shaq Mason (4c) Joe Cardona (5)			David Andrews (fa) Brandon King (fa)
2016				Jonathan Jones (fa)
2017	Deatrich Wise Jr. (4)	Lawrence Guy (7) (GB)		
2018	Isaiah Wynn (1a) Ja'Whaun Bentley (5)			J.C. Jackson (fa)
2019	N'Keal Harry (1) Joejuan Williams (2) Chase Winovich (3a) Damien Harris (3b) Yodny Cajuste (3c) Jake Bailey (5b)	Justin Bethel (6) (ARI) Brandon Bolden (fa) (NE)		Jakob Johnson (fa) Jakobi Meyers (fa) Gunner Olszewski (fa)
2020	Kyle Dugger (2a) Josh Uche (2b) Devin Asiasi (3b) Mike Onwenu (6a) Justin Herron (6b)	Carl Davis (3) (BAL) Cody Davis (fa) (STL) Nick Folk (6) (DAL) Brian Hoyer (fa) (NE) Adrian Phillips (fa) (SD)		J.J. Taylor (fa)
2021	Mac Jones (1) Christian Barmore (2) Ronnie Perkins (3) Rhamondre Stevenson (4)	Nelson Agholor (1) (PHI) Kendrick Bourne (fa) (SF) Jamie Collins Sr. (2) (NE) Davon Godchaux (5) (MIA) Hunter Henry (2) (LAC) Matthew Judon (5) (BAL) Ted Karras (6) (NE) Harvey Langi (fa) (NE) Jalen Mills (7) (PHI) Jonnu Smith (3) (TEN) Kyle Van Noy (2) (DET)	Yasir Durant (fa) (tr-KC) Shaun Wade (5) (tr-BAL)	
#) – indica	m in parenthesis is the playe tes round drafted tes non-drafted free agents		RESERVE/PUP LIST Byron Cowart (5a) Terez Hall (fa) Jarrett Stidham (4b) RESERVE/NFI LIST Cameron McGrone (5) Joshuah Bledsoe (6a)	RESERVE/INJURED Henry Anderson (3) (IND) Trent Brown (7) (tr-LV) Troy Fumagalli (5) (DEN) Anfernee Jennings (3a) Dalton Keene (3c) Raekwon McMillan (2) (MIA) Quinn Nordin (fa) Malcolm Perry (7) CW (MIA) James White (4b)



WINDFFICIAL DEPTH CHART

Unofficial depth chart compiled by Patriots Media Relations

	Unornellar		HERSE	
WR:	15 Nelson Agholor	80 Gunner Olszewski	18 Matthew Slater	
LT:	76 Isaiah Wynn	72 Yodny Cajuste		
LG:	71 Mike Onwenu	67 Ted Karras		
C:	60 David Andrews	67 Ted Karras		
RG:	69 Shaq Mason	70 Yasir Durant		
RT:	75 Justin Herron	70 Yasir Durant		
TE:	85 Hunter Henry 81 Jonnu Smith	86 Devin Asiasi		
WR:	16 Jakobi Meyers	84 Kendrick Bourne	1 N'Keal Harry	
QB:	<u>10</u> <u>Mac Jones</u>	5 Brian Hoyer		
RB:	37 Damien Harris	42 J.J. Taylor	25 Brandon Bolden	
RB:	47 Jakob Johnson (FB)	38 Rhamondre Stevensor		
LE:	91 Deatrich Wise Jr.	DE 50 Chase Winovich	FENSE	
DL:	92 Davon Godchaux	98 Carl Davis		
RE:	93 Lawrence Guy	<u>90</u> <u>Christian Barmore</u>		
LB:	9 Matthew Judon	51 Ronnie Perkins	36 Brandon King	
LB:	54 Dont'a Hightower	8 Ja'Whaun Bentley	58 Jamie Collins Sr.	
LB:	53 Kyle Van Noy	55 Josh Uche	52 Harvey Langi	
DB:	31 Jonathan Jones	23 Kyle Dugger	oz harvoy zungi	
	27 J.C. Jackson	31 Jonathan Jones	26 Shaun Wade	
RCB:		33 Joejuan Williams		
S:	21 Adrian Phillips	23 Kyle Dugger		
S:	32 Devin McCourty	29 Justin Bethel	22 Cody Davis	
			AL TEAMS	
K:	6 Nick Folk	7 Jake Bailey		
P:	7 Jake Bailey	6 Nick Folk		
H:	7 Jake Bailey	80 Gunner Olszewski		
PR:	80 Gunner Olszewski	42 J.J. Taylor		
KR:	80 Gunner Olszewski	25 Brandon Bolden	42 J.J. Taylor	
LS:	49 Joe Cardona	PRONUNIC	ATION GUIDE	
	n Agholor	AGG-uh-lore	Ted Karras	CARE-us
	n Asiasi	AH-see AH-see	Harvey Langi	laun-GEE
	haun Bentley	ja-WHAN	Jalen Mills Gunner Olszewski	JAY-lin O-sheh-ski
	y Cajuste Cardona	YAHD-nee kuh-JUST car-DOAN-a	Mike Onwenu	oh-WHEN-new

Yasir Durant

Damien Harris

N'Keal Harry

Justin Herron

Davon Godchaux

Dont'a Hightower

Jakob Johnson

Matt Judon

12

YAH-seer

nuh-KEEL

her-RON

don-TAY

YAH-kob

JOO-don

day-MEE-en

duh-VAHN-GOD-chaw

Jonnu Smith

Josh Uche

Isaiah Wynn

Joejuan Williams

Chase Winovich

Deatrich Wise Jr.

Rhamondre Stevenson

JAH-new

OO-chay

joe-WAHN

WIN-o-vich

DEE-tritch

eye-ZAY-ah WIN

ruh-MON-dray



2021 TRANSACTIONS

UPDATED: OCTOBER 12, 2021

JA

UPDATED: C	CTOBER 12, 2021	
JANUARY 202		
1/4/2021	Aguayo, Roberto Dolegala, Jake	Signed to a future contract Signed to a future contract
1/4/2021	Murray, Bill	Signed to a future contract
1/4/2021	Murray, Bill Reynolds, Ross Rohrwasser, Justin Ross, D'Angelo	Signed to a future contract
1/4/2021	Rohrwasser, Justin	Signed to a future contract Signed to a future contract
1/4/2021	Smith, Devin	Signed to a future contract
1/4/2021	Thurman, Nick Wilkerson, Kristian	Signed to a future contract
1/4/2021	Wilkerson, Kristian	Signed to a future contract
1/4/2021	Zuber, Isaiah Pinckney, Michael	Signed to a future contract Signed to a future contract
		Signed to a ratare conduce
MARCH 2021		Acquired via Trade (Las Ve
	Brown, Trent Cannon, Marcus	Traded to Houston
3/18/2021	Allen, Beau	Released
3/18/2021	Lee, Marqise	Released Traded to Houston
3/19/2021	Izzo, Ryan Adams, Montravius	Signed
3/19/2021	Agholor, Nelson	Signed
3/19/2021	Agholor, Nelson Anderson, Henry Bourne, Kendrick	Signed Signed
3/19/2021	Henry, Hunter	Signed
3/19/2021	Judon, Matthew Karras, Ted	Signed
3/19/2021	Karras, Ted	Signed Signed
3/19/2021	McMillan, Raekwon Mills, Jalen	Signed
3/19/2021	Smith, Jonnu	Signed
3/19/2021	Mills, Jalen Smith, Jonnu Van Noy, Kyle Davis, Cody Wise Jr., Deatrich Chung, Patrick	Signed Re-signed
3/19/2021	Wise Jr., Deatrich	Re-signed
5/22/2021	chung, rathick	Placed on Reserve/Retired
3/22/2021 3/23/2021	Andrews, David	Re-signed Re-signed
3/23/2021	Godchaux Davon	Signed
3/23/2021	Maluia, Cassh	Released
3/23/2021	Maluia, Cassh Pinckney, Michael Rohrwasser, Justin Reynolds, LaRoy Johnson, Jakob White, James	Released Released
3/23/2021	Reynolds, LaRoy	Signed
3/25/2021	Johnson, Jakob	Re-signed
3/25/2021	White, James	Re-signed
5/50/2021	Guy, Lawrence	Re-signed
APRIL 2021		D:
4/7/2021 4/9/2021	Revnolds Ross	Reinstated from Reserve/Re Released
4/12/2021	Woodard, Dustin Reynolds, Ross Edelman, Julian Barnett, Michael Jackson, J.C. Woodard, Dustin	Retired
4/12/2021	Barnett, Michael	Released
4/16/2021 4/16/2021	Jackson, J.C. Woodard, Dustin	Re-signed Released
4/29/2021	Jones, Mac Dolegala, Jake	Drafted
4/30/2021	Dolegala, Jake	Released
4/30/2021 4/30/2021	Barmore, Christian Perkins, Ronnie	Drafted Drafted
MAY 2021 5/1/2021	Stevenson, Rhamondre	Drafted
	McGrone, Cameron	Drafted
5/1/2021	Bledsoe, Joshuah	Drafted
	Sherman, Will Nixon, Tre	Drafted Drafted
5/6/2021	Nordin, Quinn	Signed
5/10/2021	Nordin, Quinn Langi, Harvey Sherman, Will Nixon, Tre	Signed
5/11/2021	Sherman, Will Nixon Tre	Signed/Draft Choice Signed/Draft Choice
5/14/2021	McGrone, Cameron	Signed/Draft Choice
	Ferentz, James	Signed
	Redmond, Alex Hoyer, Brian	Signed Signed
5/18/2021	Bledsoe, Joshuah	Signed/Draft Choice
5/18/2021	Toran, Najee Stevenson, Rhamondre Farnsworth, Wes Colbert, Adrian	Released
5/19/2021 5/20/2021	Farnsworth, Wes	Signed/Draft Choice Signed
5/21/2021	Colbert, Adrian	Signed
5/21/2021	Ganney, Tyler	Signed
5/27/2021	Fumagalli, Troy Reynolds, LaRoy	Signed Released
	Vitale, Danny	Released
JUNE 2021		
	Hall, Marvin	Signed
6/17/2021	Aguayo, Roberto	Released
6/17/2021	Farnsworth, Wes	Released
	Prince, R.J. Ross, Devin	Signed Signed
		-
JULY 2021 7/6/2021	Jones, Mac	Signed/Draft Choice
7/20/2021	Perkins, Ronnie	Signed/Draft Choice
7/21/2021	Barmore, Christian	Signed/Draft Choice
7/23/2021 7/27/2021	Wells, David Smith, Devin	Signed Released
7/29/2021	Dolegala, Jake	Claimed off Waivers (GB)
	Hawkins, Jerald	Signed
AUGUST 202	1	
8/7/2021	Maluia, Cassh	Signed
8/7/2021 8/7/2021	Keene, Dalton McMillan, Raekwon	Placed on Reserve/Injured Placed on Reserve/Injured

Signed to a future contract Signed to a future contract Signed to a future contract Signed to a future contract Signed to a future contract
Signed to a future contract Signed to a future contract
Acquired via Trade (Las Vegas) Traded to Houston Released Released Signed Signed Signed Signed Signed Signed Signed Signed Signed Signed Signed Signed Re-signed Re-signed Re-signed Re-signed Re-signed Re-signed Re-signed Re-signed Re-signed Re-signed Released Released Released Signed Re-signed
Reinstated from Reserve/Retired Released Retired Re-signed Released Drafted Released Drafted Drafted
Drafted Drafted Drafted Drafted Drafted Signed Signed/Draft Choice Signed/Draft Choice Signed/Draft Choice Signed Signed/Draft Choice Signed Signed/Draft Choice Signed Signed Signed Signed Signed Signed Signed Released Released Released
Signed Released Released Signed Signed
Signed/Draft Choice Signed/Draft Choice Signed/Draft Choice Signed Released Claimed off Waivers (GB) Signed

AUGUST 202		
8/9/2021 8/10/2021	Khoury, Brian Gant, Malik	Signed Signed
8/10/2021	Gaffney, Tyler	Released
8/15/2021	Berry, Rashod	Released
8/15/2021	Hawkins, Jerald Wells, David	Released
8/15/2021 8/17/2021	Hall, Marvin	Released Placed on Reserve/Injured
8/18/2021	Fumagalli, Troy	Placed on Reserve/Injured
8/24/2021	Gant, Malik	Released
8/24/2021	Khoury, Brian	Released
8/24/2021 8/24/2021	Maluia, Cassh Prince, R.J.	Released Released
8/24/2021	Ross, Devin	Released
8/24/2021	Martin, Marcus	Released
8/24/2021	Warring, Kahale	Claimed off Waivers (Houst
8/25/2021 8/25/2021	Michel, Sony Hall, Marvin	Traded to LA Rams Waived from Reserve/Injur
8/26/2021	Wade, Shaun	Acquired via Trade (Baltimo
8/27/2021	Warring, Kahale	Released
8/31/2021	Adams, Montravius	Released Released
8/31/2021 8/31/2021	Bower, Tashawn Bryant, Myles	Released
8/31/2021	Colbert, Adrian	Released
8/31/2021	Cunningham, Korey	Released
8/31/2021 8/31/2021	Ferentz, James Folk, Nick	Released Released
8/31/2021	Hoyer, Brian	Released
8/31/2021	Jackson, Michael	Released
8/31/2021	LaCosse, Matt	Released
8/31/2021 8/31/2021	Murray, Bill Newton, Cam	Released Released
8/31/2021	Nixon, Tre	Released
8/31/2021	Redmond, Alex	Released
8/31/2021	Ross, D'Angelo	Released
8/31/2021 8/31/2021	Sherman, Will Spence, Akeem	Released Released
8/31/2021	Thurman, Nick	Released
8/31/2021	Virgin, Dee	Released
8/31/2021	Wilkerson, Kristian	Released
8/31/2021 8/31/2021	Zuber, Isaiah Cowart, Byron	Released Placed on Reserve/PUP List
8/31/2021	Gilmore, Stephon	Placed on Reserve/PUP List
8/31/2021	Hall, Terez	Placed on Reserve/PUP List
8/31/2021	Stidham, Jarrett	Placed on Reserve/PUP List
8/31/2021 8/31/2021	Jennings, Anfernee Bledsoe, Joshuah	Placed on Reserve/Injured Placed Reserve/NFI List
8/31/2021	McGrone, Cameron	Placed on Reserve/NFI List
8/31/2021	Durant, Yasir	Acquired via Trade (KC)
CEDTEMBED	2021	
SEPTEMBER 9/1/2021	Thurman, Nick	Placed on Reserve/Injured
9/1/2021	Bower, Tashawn	Signed to the practice squa
9/1/2021	Bryant, Myles	Signed to the practice squa
9/1/2021 9/1/2021	Ferentz, James	Signed to the practice squa
9/1/2021	Folk, Nick Hoyer, Brian	Signed to the practice squa Signed to the practice squa
9/1/2021	LaCosse, Matt	Signed to the practice squa
9/1/2021	Murray, Bill	Signed to the practice squa
9/1/2021 9/1/2021	Nixon, Tre Redmond, Alex	Signed to the practice squa Signed to the practice squa
9/1/2021	Ross, D'Angelo	Signed to the practice squa
9/1/2021	Sherman, Will	Signed to the practice squa
9/1/2021	Wilkerson, Kristian	Signed to the practice squa
9/2/2021 9/2/2021	Perry, Malcolm Harry, N'Keal	Claimed off Waivers (Miami Placed on Reserve/Injured
9/2/2021	Gilbert, Garrett	Signed to the practice squa
9/2/2021	Mason, Ben	Signed to the practice squa
9/2/2021	Tavai, Jahlani	Signed to the practice squa
9/3/2021 9/5/2021	Thurman, Nick	Released from Reserve/Inju
9/11/2021	Ekuale, Daniel Folk, Nick	Signed to the practice squa Elevated to the active roste
9/11/2021	Hoyer, Brian	Elevated to the active roste
9/11/2021	Perry, Malcolm	Placed on Reserve/Injured
9/13/2021 9/13/2021	Folk, Nick Hoyer, Brian	Reverted back to the practi Reverted back to the practi
9/18/2021	Hoyer, Brian	Signed from the practice so
9/18/2021	Nordin, Quinn	Placed on Reserve/Injured
9/18/2021	Folk, Nick	Elevated to the active roste
9/18/2021 9/19/2021	Bower, Tashawn Bower, Tashawn	Elevated to the active roste Reverted back to the practi
9/19/2021	Folk, Nick	Reverted back to the practi
9/21/2021	Folk, Nick	Signed from the practice so
9/21/2021	Jackson, Drake	Signed to the practice squa
9/22/2021 9/25/2021	Eldrenkamp, Jake Tavai, Jahlani	Signed to the practice squa Eleavted to the active roste
9/25/2021	Eldrenkamp, Jake	Released from the practice
9/27/2021	Tavai, Jahlani	Reverted back to the practi
OCTOBER 20	21	
10/1/2021	White, James	Placed on Reserve/Injured
10/2/2021	Harry, N'Keal	Activated to the 53-man ro
10/2/2021	Bryant, Myles	Elevated to the active roste
10/2/2021	Tavai, Jahlani Revent Mules	Elevated to the active roste Reverted back to the practi
10/4/2021 10/4/2021	Bryant, Myles Tavai, Jahlani	Reverted back to the practi Reverted back to the practi
10/6/2021	Gilmore, Stephon	Traded to Carolina
10/6/2021	Collins Sr., Jamie	Signed
10/6/2021 10/6/2021	Benton, Elijah Anderson, Henry	Signed to the practice squa
10/6/2021 10/9/2021	Brown, Trent	Placed on Reserve/Injured Placed on Reserve/Injured
10/9/2021	Bryant, Myles	Elevated to the active roste
10/9/2021	Ferentz, James	Elevated to the active roste

Waivers (Houston) A Rams m Reserve/Injured a Trade (Baltimore) eserve/PUP List leserve/PUP List eserve/PUP List leserve/PUP List leserve/Injured erve/NFI List a Trade (KC) eserve/Injured ne practice squad he practice squad he practice squad ne practice squad Waivers (Miami) eserve/Injured ne practice squad ne practice squad ne practice squad om Reserve/Injured he practice squad the active roster the active roster Reserve/Injured ack to the practice squad ack to the practice squad

the practice squad Reserve/Injured the active roster the active roster ack to the practice squad ack to the practice squad n the practice squad ne practice squad ne practice squad the active roster om the practice squad ack to the practice squad

Reserve/Injured o the 53-man roster the active roster the active roster ack to the practice squad ack to the practice squad Carolina ne practice squad deserve/Injured deserve/Injured the active roster Elevated to the active roster

8/7/2021 McMillan, Raekwon 8/9/2021 Dolegala, Jake

Placed on Reserve/Injured

Released



2021 TRANSACTIONS

OCTOBER 2021 (continued)

10/9/2021	Redmond, Alex
10/9/2021	Sherman, Alex
10/10/2021	Bryant, Myles
10/10/2021	Ferentz, James
10/10/2021	Redmond, Alex
10/10/2021	Sherman, Alex

Elavted to the active roster Elavted to the active roster Reverted back to the practice squad Reverted back to the practice squad Reverted back to the practice squad



SERIES HISTORY

The New England Patriots and Dallas Cowboys will meet for the 14th time and for the first since the Patriots defeated Dallas, 13-9, on Nov. 24, 2019 at Gillette Stadium. The Cowboys will visit Gillette Stadium for the fourth time overall.

While Dallas leads the all-time series by a 7-6 margin, the Patriots have won the last six games and Dallas is 0-4 in their last three visits to Foxborough, including 0-3 at Gillette Stadium.

The Cowboys won the first seven games of the series from 1971-96, before the Patriots claimed victories in six straight contests. The Patriots first win against Dallas was a 13-6 decision at Foxboro Stadium on Dec. 5, 1999.

The series dates back to 1971, when the Cowboys beat the Patriots in the first game ever played at Texas Stadium in Irving, Texas.

REGULAR SEASON • DALLAS 7, NEW ENGLAND 6

DATE	RESULT	SCORE	H/A	STADIUM
10/24/71	L	21-44	А	Texas Stadium
11/16/75	L	31-34	Н	Schaefer Stadium
12/03/78	L	10-17	А	Texas Stadium
09/21/81	L	21-35	Н	Schaefer Stadium
11/22/84	L	17-20	А	Texas Stadium
11/15/87	L (OT)	17-23	Н	Sullivan Stadium
12/15/96	L	6-12	А	Texas Stadium
12/05/99	W	13-6	Н	Foxboro Stadium
11/16/03	W	12-0	Н	Gillette Stadium
10/14/07	W	48-27	А	Texas Stadium
10/16/11	W	20-16	Н	Gillette Stadium
10/11/15	W	30-6	А	AT&T Stadium
11/24/19	W	13-9	Н	Gillette stadium

SERIES TRENDS

Overall Record	
Record in New England	4-3
Record in Foxboro Stadium	1-3
Record in Gillette Stadium	
Record in Dallas	2-4
Bill Belichick vs. Dallas6-1 (5-0 with Ne	w England)
Mike McCarthy vs. New England	1-3

TALE OF THE TAPE

2021 Regular Season Record	New England 2-3	Dallas 4-1
Divisional Standings	2nd	1st
Total Yards Gained	1,599	2,198
Total Offense (Rank)	319.8 (26)	439.6 (2)
Rush Offense	80.0 (27)	172.8 (2)
Pass Offense	239.8 (20)	266.8 (11)
Points Per Game	19.2 (26)	34.0 (2)
Total Yards Allowed	1,588	1,952
Total Defense (Rank)	317.6 (5)	390.4 (25)
Rush Defense	111.0 (15)	79.4 (5)
Pass Defense	206.6 (5)	311.0 (31)
Points Allowed/Game	18.4 (5)	23.4 (14T)
Possession Avg.	29:43	31:25
Sacks Allowed/Yards Lost	11/89	9/56
Sacks Made/Yards	13/88	9/83
Total Touchdowns Scored	8	21
Penalties Against/Yards	31/272	35/276
Punts/Avg.	18/47.1	13/49.5
Turnover Differential	-3 (25t)	+7 (2)

LAST MEETING: PATRIOTS 13, COWBOYS 9

NOVEMBER 24, 2019 · GILLETTE STADIUM

	1	2	3	4	SCORE
Dallas	0	6	0	3	9
New England	7	3	0	3	13

SCORING SUMMARY

First Quarter:

NE: N.Harry 10 yd. pass from T.Brady (2-12, 0:43)

Second Quarter

NE: N.Folk 44 yd. Field Goal (4-3, 1:31) DAL: B.Maher 46 yd. Field Goal (9-42, 4:10) DAL: B.Maher 27 yd. Field Goal (9-55, 4:18)

Fourth Quarter

NE: N.Folk 42 yd. Field Goal (12-38, 6:02) DAL: B.Maher 29 yd. Field Goal (8-78, 3:28)

TEAM STATISTICS First Downs	DAL 16	NE 17
Rushes-Yds (Net)	26-109	27-101
Passing Yds (Net)	212	181
Passes Comp-Att-Int	33-19-1	31-17-0
Total Offense Plays-Yds	59-321	66-282
Fumble Returns-Yards	0-0	0-0
Punt Returns-Yards	0-0	0-0
Kickoff Returns-Yards	3-6	1-20
Interception Returns-Yards	0-0	1-0
Punts (Number-Avg)	5-32.0	6-43.8
Fumbles-Lost	2-0	1-0
Penalties-Yards	7-50	6-56
Possession Time	30:22	29:38
Third-Down Conversions	2-13	3-14
Fourth-Down Conversions	0-1	0-1
Red-Zone Scores-Chances	0-2	1-3
Sacks By: Number-Yards Attendance: 65,878	2-9	0-0

RUSHING: DAL - E.Elliott 21-86, T.Pollard 4-19, D.Prescott 1-4. NE -S.Michel 20-85, B.Bolden 1-11, J.White 2-5, R.Burkhead 2-3, T.Brady 2-(-3).

PASSING: DAL - D.Prescott 33-19-212) TD/0 INT. NE - T.Brady 37-17-190 1 TD/0 INT.

RECEIVING: DAL - R.Cobb 4-86, M.Gallup 4-55, E.Elliott 4-40, B.Jarwin 3-17, T.Pollard 3-9, J.Witten 1-5. NE - J.Edelman 8-93, J.Meyers 4-74, R.Burkhead 2-14, N.Harry 1-10, M.LaCosse 1-5, J.White 1-(-6).

PATRIOTS VS. DALLAS COWBOYS

CONNECTIONS

FORMER COLLEGE TEAM	MATES	FORMER	NFL TE	AMMATES
NE DL Christian Barmore NE RB Damien Harris NE LB Dont'a Hightower	(2019-20)* (2015-18)* (2008-12)*			
NE ST Asst. Joe Houston NE ST Asst. Joe Houston NE LB Anfernee Jennings NE QB Mac Jones NE RBC Vinnie Sunseri	(2008-12)* (2019) (2015-19)* (2018-20)* (GA. 2019)	DB Justin Bethel (2018)		DLC Aden Durde (2018-20) DB Damontae Kazee (2017-20) LB Keanu Neal (2016-20) DC Dan Quinn (2015-20)
DAL WR Amari Cooper DAL DB Trevon Diggs	(2012-14)* (2016-19)*	DB Justin Bethel (2019) DL Carl Davis (2015, 2017) DL Lawrence Guy (2014-16) LB Matt Judon (2016-20)		DB Maurice Canady (2016-19) DE Brent Urban (2015-18)
NE TEC/FBC Nick Caley NE TE Hunter Henry NE DE Deatrich Wise Jr.	(2013) (2013-15) (2012-16)	RBC Ivan Fears (1993-98)		Asst. HC Rob Davis (Player, 1996)
DAL TE Jeremy Sprinkle	(2012-16) (2014-16)	LB Jamie Collins (2016-18) DL Carl Davis (2018) QB Brian Hoyer (2013-14)	S.	WRC Adam Henry (2018-19) Quality Control/Def. Cannon Matthews (2013)
DAL LB Francis Bernard NE OL Trent Brown DAL QB Will Grier DAL LB Keanu Neal	(2015-17) (2013-14) (2014-15) (2013-15)	Sr. Football Advisor Matt Patricia (2018-20) Research & Analysis/Coaching Evan Rothstein (2012-20) LB Kyle Van Noy (2014-16) Asst. OLC Billy Yates (2018-20)		S&C Coach Harold Nash Jr. (2016-19) OC Kellen Moore (2012-14)
NE S&C Coach Moses Cabrera QBC Doug Nussmeier	(2004-09) (2008)	DL Lawrence Guy (2011-12)	9	HC Mike McCarthy (1999, 2006-18) Asst. HC Rob Davis (1997-2017) LBC Scott McCurley (2006-18) OLC Joe Philbin (2003-11, 2018) Def./Secondary Coach Joe Whitt Jr. (2008-18)
NE OL Ted Karras NE TE Matt LaCosse DAL WR Malik Turner	(2011-15) (2011-14) (2014-17)	DL Henry Anderson (2015-17) DL Carl Davis (2019) QB Brian Hoyer (2019)		DE Tarell Basham (2017-18) DB Malik Hooker (2017-20) OT Ty Nsekhe (2012-13) OL C Iae Philbin (2016-17)
NE DL Tashawn Bower NE DL Davon Godchaux NE QB/QC Bo Hardegree NE CB Jalen Mills DAL T La'el Collins DAL WRC Adam Henry DAL TEC Lunda Wells	(2013-16) (2014-16) (2011-13) (2012-15) (2011-14) (2012-15) (2008-11)	DB Cody Davis (2013-17) OC Josh McDaniels (2011)		OLC Jóe Philbin (2016-17) Coaching Asst. Scott Tolzien (2016-17) Asst. STC Matt Daniels (Player, 2012-14) STC John Fassel (2012-19) DBC Al Harris (Player, 2011) RBC Skip Peete (2016-19) LS Jake McQuaide (2011-20) K Greg Zuerlein (2012-19)
NE LB Cameron McGrone NE K Quinn Nordin NE OL Mike Onwenu NE LB Josh Uche	(2018-20) (2017-20) (2016-19) (2016-19)	TE Matt LaCosse (2015, 2017)		Sr. Def. Asst. George Edwards (2014-19) WRC Adam Henry (2016-17) TEC Lunda Wells (2012-19)
NE DL Chase Winovich DAL Jourdan Lewis DAL Sean McKeon	(2013-13) (2015-18) (2013-16) (2016-19)	DL Henry Anderson (2018-20) Quality Control/QBC Bo Hardegree (2019-20) LB Harvey Langi (2018-20) Receivers Coach Mick Lombardi (2017-18)		DE Tarell Basham (2018-20) DB Maurice Canady (2019)
NE QB Brian Hoyer DAL QBC Doug Nussmeier	(2005-08) (2003-05)	WR Nelson Agholor (2015-19) DB Jalen Mills (2016-20)		RB Corey Clement (2017-20)
NE Off. Asst. Tyler Hughes NE LB Raekwon McMillan* DAL WR Noah Brown*	(2013) (2014-16) (2014-16)	OL Trent Brown (2015-17) Receivers Coach Mick Lombardi (2013-16)		WRC Adam Henry (2015)
DAL RB Ezekiel Elliott DAL S Malik Hooker	(2013-15) (2015-16)	K Nick Folk (2017)		P Bryan Anger (2016-18)
NE LB Ronnie Perkins NE RB Rhamondre Stevenson DAL WR CeeDee Lamb DAL DL Neville Gallimore	(2018-20) (2019-20) (2017-19) (2015-19)			
NE LB Ja'Whaun Bentley DAL CB Anthony Brown	(2014-17) (2012-15)			

* Won National Championship

DL Henry Anderson

P Jake Bailey TE Dalton Schultz

WR Simi Fehoko

(2011-14)

(2015-18)

(2014-17)

(2018-20)

NE

NE

DAL

DAL



CONNECTIONS

FORMER COLLEGE TEAMMATES CONT.

T	NE	Asst. OLC Billy Yates	(2013-15)
	DAL	OL Terence Steele	(2015-19)
Upp	NE	WR Tre Nixon	(2018-20)
	DAL	DL Trysten Hill	(2016-18)
Ucla	NE	TE Devin Asiasi	(2018-19)
	DAL	DL Osa Odighizuwa	(2016-20)
\checkmark	NE	OL Yodny Cajuste	(2015-18)
	DAL	QB Will Grier	(2017-18)
97	NE	RB James White	(2010-13)
	DAL	RB Corey Clement	(2013-16)

FORMER PATRIOTS

S&C Coach Harold Nash Jr. (2005-15)

FORMER COWBOYS

K Nick Folk (2007-09)

NEW ENGLAND TIES TO TEXAS

DLC DeMarcus Covington	Coaching: UT Martin (DLC 2015)			
DB Cody Davis	Hometown: Stephenville, Texas College: Texas Tech			
DB Jalen Mills	Hometown: Dallas, Texas			
WR Gunner Olszewski	Hometown: Alvin, Texas			
DB Adrian Phillips	Hometown: Garland, Texas College: Texas (2010-13)			
OL Will Sherman	Hometown: Allen, Texas			
QB Jarrett Stidham	Hometown: Stephenville, Texas			
DL Deatrich Wise Jr.	Hometown: Carrollton, Texas			
Asst. OLC Billy Yates	Hometown: Fort Worth, Texas High School: Corsicana High School			

COWBOYS TIES TO NEW ENGLAND

OLC Joe Philbin

College: Boston College (2010-13) Hometown: Norwalk, CT High School: Longmeadow

TE Sean McKeon

Hometown: Dudley, MA





IF THE PATRIOTS WIN...

• And a player eclipses 100 yards rushing, the team will improve to 54-4 since the 2000 regular season when a player rushes for at least 100 yards.

WHAT TO LOOK FOR ...

• The Patriots are 102-2 all-time at Gillette Stadium in the regular season when leading at half time. New England's only losses were when the Patriots lost a 17-14 lead in a 42-17 loss vs Kanasas City (9/7/17) and when they lost a 7-6 lead in a 19-17 loss vs. Tampa Bay (10/3/21).

K NICK FOLK

WHAT TO LOOK FOR...

- Nick Folk enters this week's game with 299 career field goals and needs one more to become the 35th NFL player to reach 300 career field goals. He would become the fifth active kicker to reach 300 career field goals, joining Robbie Gould (403), Mason Crosby (355), Matt Prater (329) and Justin Tucker (301).
- Folk made two 52-yard field goals last week at Houston. Stephen Gostkowski (5 in 2013), (4 in 2017) and (4 in 2015) is the only New England player with more than two 50-yard field goals in a single season.

LB MATTHEW JUDON

WHAT TO LOOK FOR...

Matthew Judon has recorded a sack in four straight games. He can become the seventh New England player with a streak of at least five straight
games with a sack and the first Patriots player to do so since Chandler Jones accomplished the feat in 2015.

CONSECUTIVE GAMES WITH AT LEAST HALF A SACK / SINGLE SEASON

		Consecutive Games
Player	Year	with a Sack
Andre Tippett	1984	7
Gary Jeter	1989	6
Garin Veris	1986	5
Willie McGinest	1996	5
Rosevelt Colvin	2005	5
Chandler Jones	2015	5




- After a two-sack performance last week at Houston, Judon now has two multiple games in 2021 (2 ½ sacks vs. New Orleans on Sept. 26). He can be the first Patriots player with back-to-back games with two sacks since Trey Flowers accomplished the feat in 2016 when he had two sacks at Buffalo (10-30-16) followed by two sacks vs. Seattle (11-13-16). Andre Carter (2011) and Willie McGinest (2001) are the only other Patriots player with back-to-back two-sack games in the Bill Belichick era.
- Judon set a New England record with 6 ½ sack in the first five games of the season. His single-season career-high for sacks is 9 ½ in 2019 with Baltimore.

WR JAKOBI MEYERS

WHAT TO LOOK FOR ...

- WR Jakobi Meyers completed two passes for 45 yards in Week 4 against Tampa Bay. He is now 4-of-4 for 88 yards with two touchdowns and a perfect 158.3 passer rating in his career. The Patriots have never had a wide receiver complete more than two passes in a single season. Julian Edelman completed two passes in 2018, 2019 and 2020, and Harold Jackson completed two passes in 1980. In addition to the Tampa Bay game, Meyers completed two passes, both for touchdowns, in 2020.
- The most passes thrown by a non-quarterback in a single season for the Patriots were by RB Andy Johnson, who was 7-of-9 for 194 yards with four touchdowns in 1981 and RB Dick Christy, who was 6-of-11 for 94 yards with two touchdowns in 1960.





PATRIOTS WHAT TO LOOK FOR **THIS WEEK**

QB MÁC JONES

WHAT TO LOOK FOR...

- Mac Jones has completed over 70 percent of his passes in four of his first five NFL games to join Dallas' Dak
 Prescott as the only rookie quarterback to accomplish that feat. If he completes 70 percent of his passes against
 Dallas this week he will become the first rookie quarterback to ever complete 70 percent of his passes in five of his
 first six games.
- Mac Jones has passed for 1,243 yards during the first five games and is on pace for 4,226 passing yards. He leads all rookie quarterbacks in passing yards (1,243) and completions (135).
- After five games, Jones 'completion percentage is .711. The best completion percentage by a rookie quarterback was Dak Prescott at 67.76 percent in 2016.

MOST GAMES PASSING YARDS BY ROOKIE QUARTERBACKS IN 2021

Player
Mac Jones
Trevor Lawrence
Zach Wilson

Passing Yards
1,243
1,146
1.117

MOST GAMES COMPLETIONS BY ROOKIE QUARTERBACKS IN 2021

Player
Mac Jones
Trevor Lawrence
Zach Wilson

Completions
135
104
94

DB DEVIN MCCOURTY

WHAT TO LOOK FOR...

- Devin McCourty now has 29 career regular season interceptions, tied for third all-time in team history, behind Ty Law
 and Raymond Clayborn, with 36 interceptions. He needs one more interception to become the third Patriots player
 with 30 career interceptions.
- McCourty has 35 career takeaways in the regular season and is tied with Mike Haynes for fifth all-time. He needs one
 more takeaway to tie Roland James at 36 for fourth in team history.





PATRIOTS ALL-TIME INTERCEPTION LIST


Player	Interceptions
Ty Law	36
Raymond Clayb	orn 36
Devin McCourt	y 29
Ron Hall	29
Fred Marion	29
Roland James	29

PATRIOTS ALL-TIME INTERCEPTION YARDAGE LEADERS

Player	Seasons	Interception Yards
Ty Law	1995-2004	583
Raymond Clayborn	1977-89	555
Devin McCourty	2010-present	515
Ron Hall	1961-67	476
Fred Marion	1982-91	457

MOST TAKEAWAYS IN PATRIOTS HISTORY

INCOL TAKEAWATCH TATKICTOTISTOKT		
Player	Total Takeaways	
Raymond Clayborn		
Fred Marion		
Ty Law	40 (36 INT, 4 opp rec)	
Roland James		
Devin McCourty	35 (29 INT, 6 opp rec)	
Mike Havnes		





PATRIOTS 25, TEXANS 22

OCTOBER 10, 2021 · NRG STADIUM

	1	2	3	4	Final
New England Patriots	0	9	6	10	25
Houston Texans	6	9	7	0	22

HIGHLIGHTS

- Matt Judon has 4th straight game with a sack; 8th career 2-sack game.
- Judon's 6 1/2 sacks through first five games are most in team history.
- Ted Karras, Yodny Cajuste and James Ferentz make first starts of the season.
- Justin Herron moves from right tackle to left tackle.
- Jamie Collins begins third stint with the Patriots.
- Nick Folk kicks two 52-yard field goals, longest field goals as a member of the Patriots.
- Folk is second Patriots player with two 50-yarders in single game.

TEAM NOTES

PATRIOTS EXTEND NFL RECORD TO 91 STRAIGHT GAMES SCORING IN FIRST HALF

The Patriots have gone 91 straight games (regular season and postseason) scoring in the first half, to extend an NFL record, following Damien Harris' 1-yard touchdown run in the second quarter. The Patriots also own the second-longest streak at 82 games with a first half score (2006-11). The last time the Patriots failed to score in the first half was a 16-0 loss at home against Buffalo on Oct. 2, 2016.

WIN ON THE ROAD FOR SECOND TIME

The Patriots are now 2-0 on the road in 2021 after the victory over Houston. The Patriots beat the New York Jets, 25-6, in Week 2 on the road. Since 1994, the Patriots have the best road record with a 134-84 record.

INDIVIDUAL NOTES

LB MATT JUDON HAS EIGHTH TWO-SACK GAME; SECOND OF THE 2021 SEASON

LB Matt Judon had two sacks in a three-play sequence in the second quarter to run his total to 6 $\frac{1}{2}$ sacks for the season. It is the 8th time in his career that he has had a multi-sack game and second time in 2021. He had 2 $\frac{1}{2}$ sacks vs. New Orleans on Sept. 26. His career-best is 3 sacks vs. Oakland on Nov. 25, 2018, when he played for Baltimore. His best season total is 9 $\frac{1}{2}$ sacks in 2019. In 2020, DL Chase Winovich led the team with 5 $\frac{1}{2}$ sacks.

JUDON SETS TEAM RECORD FOR MOST SACKS IN FIRST FIVE GAMES

Judon set a team record with 6 $\frac{1}{2}$ sacks through the first five games. The previous record was 5 $\frac{1}{2}$ sacks by Chandler Jones in 2015 and Andre Tippett in 1984.

JUDON HAS RECORDED AT LEAST ONE SACK IN FOUR STRAIGHT GAMES.

Matt Judon has recorded a sack in four straight games to become the first Patriots player with a sack in four straight games since Jamie Collins and Chase Winovich, who both had sacks in four straight games in 2019.

NICK FOLK DRILLS TWO 52-YARD FIELD GOALS LONGEST FIELD GOALS AS A MEMBER OF THE PATRIOTS

K Nick Folk drilled a 52-yard field goal in the second quarter and 52yard field goal in the third quarter, his longest field goals as a member of the Patriots. He had a 51-yard field goal on Dec. 21, 2019 vs. Buffalo and a 51-yard field goal at the New York Jets on Nov. 9, 2020. His career-long is a 56-yard field goal on Oct. 17, 2010 at Denver when he played for the New York Jets.

FOLK HAS SECOND NFL GAME WITH TWO 50-YARD FIELD GOALS

Folk had his second NFL game with two 50-yard field goals. He had two 51-yard field goals on Nov. 18, 2012 as a member of the New York Jets.

FOLK BECOMES SECOND PATS PLAYER TO CONNECT ON TWO 50-YARD FIELD GOALS IN ONE GAME

Folk is the second Patriots player to have two 50-yard field goals in one game. K Stephen Gostkowski accomplished the feat three times with the most recent happening against Oakland on Nov. 19, 2017 in Mexico City.

FOLK FINISHES 4-FOR-4 ON FIELD GOALS

Folk connected on all four field goals (52, 52, 32 and 21). It is the 11th time in his career that he has had at least four field goals in a game, his third as a member of the Patriots and his second time in 2021. He connected on four field goal at the NY Jets (9/19). He has connected on five field goals in a game twice.

FOLK IS NEARING 300 FIELD GOALS

With his four field goals, Folk now has 299 career field goals and needs one more to become the 35th player with 300 career field goals.

MAC JONES COMPLETES 76.6 PERCENT OF HIS PASSES

Mac Jones completed 23-of-30 passes for a 76.6 percent completion percentage. He has completed over 70 percent of his passes in four of his five games.

MAC JONES TIES RECORD FOR MOST COMPLETIONS BY A ROOKIE IN FIRST FIVE STARTS

Mac Jones tied Joe Burrow (135 completions in 2020) for the most completions by a rookie quarterback in his first five starts in NFL history.

ROOKIE QUARTERBACKS WITH THE MOST COMPLE-TIONS IN THEIR FIRST FIVE STARTS

Player	Team	Season	Completions
Mac Jones	Patriots	2021	135
Joe Burrow	Cincinnati	2020	135
Kyler Murray	Arizona	2019	126
Justin Herbert	L.A. Chargers	2020	124

LB JAMIE COLLINS BEGINS THIRD STINT WITH THE PATRI-OTS; RECORDS SACK IN 4TH QUARTER

LB Jamie Collins began his third stint with the Patriots after being signed earlier in the week. Collins joins QB Brian Hoyer as the only Patriots with three different stints with the team. He recorded an 8-yard sack in the fourth quarter that forced a third-and-long situation.

EXACT GAME PATRIOTS AT TEXANS **LINEUP NOTES** games at right tackle.

LB JA'WHAUN BENTLEY RETURNED TO ACTION

LB Ja'Whaun Bentley returned to the field after missing the game against the Buccaneers due to injury. He was in the starting lineup.

OL TED KARRAS MAKES FIRST START OF THE SEASON

OL Ted Karras made his first start of the season when he lined up at right guard for the injured Shaq Mason. It marks his fourth career start at right guard.

JAMES FERENTZ STARTED AT LEFT GUARD

OL James Ferentz was elevated to the active roster and started at left guard. It marks his first career start at left guard and fifth start overall. He has made one start at right guard and three starts at center.

JUSTIN HERRON MAKES FIRST START OF THE SEASON AT **LEFT TACKLE**

OL Justin Herron made his first start of the 2021 season at left tackle when he started in place of Isaiah Wynn. He started in four games as a rookie in 2020 at left tackle. Herron started the previous two

YODNY CAJUSTE MAKE FIRST NFL START

OL Yodny Cajuste made his first NFL start when he lined up at right tackle. It marked Cajuste's first snaps on offense. He played in two games with limited snaps on special teams.

RB RHAMONDRE STEVENSON BACK TO ACTION

RB Rhamondre Stevenson was active and played as a reserve after being inactive for the last three games. He had 11 carries for 23 yards.

JOEJUAN WILLIAMS MAKES FIRST NFL START

DB Joejuan Williams made his first NFL start with the injury to DB Jalen Mills.

WILL SHERMAN MAKES NFL DEBUT

OL Will Sherman made his NFL debut after being activated to the roster from the practice squad. Sherman was drafted by New England in the sixth round of the 2021 NFL Draft out of Colorado. He saw his first NFL snap on the second quarter extra point attempt.





PATRIOTS PROJECTED CONTRIBUTORS: OFFENSE



25

76

60

69

75

RB 37

RB

C

G

TE

TE



MAC JONES | 6-3 | 214 | ALABAMA

- Was the Patriots first-round draft pick in the 2021 NFL Draft out of Alabama. Tied with Burrow for the most completions in his first five NFL games with 135.
- Has completed over 70 percent of his passes in four of his five NFL games. Selected as ane of four Heisman Trophy finalists.

DAMIEN HARRIS | 5-11 | 213 | ALABAMA

- . Third-round draft pick out of Alabama in 2019.
- Averaged 6.4 yards per carry on 477 carries in college to set the Alabama alltime career mark (minimum 400 rushes).
 - After only seeing action in two games in 2019, Harris played 10 games in 2020 and led the team in rushing with 691 yards with a 5.04-yard average.

BRANDON BOLDEN | 5-11 | 220 | OLE MISS

- Originally made the Patriots as a rookie free agent in 2012
- Played with the Patriots through 2017, then joined Miami in 2018 before returning to the Patriots.
- Changed his jersey from #38 to #25 to honor his grandfather Frank Pitts, who played in the NFL for 10 seasons with the Chiefs, Browns and Raiders

ISAIAH WYNN | 6-2 | 310 | GEORGIA

- Drafted 23rd overall in 2018, but missed his rookie season after he was placed on IR.
- Started in all 11 games he played in last season before being placed on IR prior to Week 12

MIKE ONWENU | 6-3 | 350 | MICHIGAN

- Selected in the sixth round of the 2020 NFL Draft and started all 16 games.
- Earned a spot on the PFWA All-Rookie Team and Pro Football Focus ranked him as the eighth-best tackle in the NFL.
- Appeared as a right tackle (10 games), right guard (3 games), left guard (1 . game) and tackle-eligible (3 games) in 2020.

DAVID ANDREWS | 6-3 | 300 | GEORGIA

- Signed as a rookie free agent in 2015 and has played in 77 games over seven seasons at center.
- Two-time Super Bowl winner with the Patriots.
- Has been named team captain the last five seasons (2017.-21).
- Was named to the Patriots All-Decade 2010's team at center.

SHAQ MASON | 6-1 | 310 | GEORGIA TECH

- Drafted in fourth round of the 2015 draft, 131st overall out of Georgia Tech.
- Started at right guard in three consecutive Super Bowls (LI, LII, LIII).
- Was named to the Patriots All-Decade 2010's team at guard.

JUSTIN HERRON | 6-5 | 305 | WAKE FOREST

Played in 12 games with six starts as a rookie - four at left tackle, one at right tackle and one as a tackle-eligible tight end as a rookie in 2020. Has two starts at right tackle and one at left tackle in 2021.

HUNTER HENRY | 6-5 | 250 | ARKANSAS

Joined New England as a sixth-round pick in 2020.



- After spending the first five years of his career in Los Angeles with the Chargers, Henry signed with the Patriots in the offseason as an unrestricted free agent.
- Coach Belichick has been following Henry's career since the tight end was in high school at Pulaski Academy in Little Rock, Ark., from 2009 to 2013. Belichick has a relationship with Henry's former high school coach, Kevin Kelley.
- Henry wears No. 85 this season, which is a tribute to his former teammate and legendary tight end, Antonio Gates.

JONNU SMITH | 6-3 | 248 | FLORIDA INT.

- 100th pick in the 2017 NFL Draft by the Tennessee Titans out of Florida International
- Coming off his best NFL season with 41 receptions for 448 yards and eight touchdowns.

JAKOBI MEYERS | 6-2 | 200

WR 16 Signed by New En-



free agent out North Carolina State University in 2019. Led the team in receptions (59) and

gland as an undrafted

- receiving yards (729) last season. Played guarterback in high school and
- threw two touchdown passes in 2020.

NELSON AGHOLOR | 6-0 | 198 WR 15



- one of only nine active Nigerian-born players in the NFL Spent four seasons in Philadelphia after
- being selected by the Eagles in the first round of the 2015 NFL Draft and one season with Las Vegas in 2020.
- Recorded nine receptions for 84 yards for the Eagles in Philadelphia's Super Bowl LII victory over New England.
- Emerged in 2020 with a career-high 876 receiving yards and 8 touchdowns on 67.5% of the offensive snaps for the Las Vegas Raiders.

GUNNER OLSZEWSKI | 6-0 | 190



Played four years at Bemidji State University as a defensive back before switching to wide receiver in hopes of an NFL tryout.

80

- Signed by the Patriots in 2019 as a rookie free agent.
- Selected to AP First-Team All-Pro for Special Teams in 2020 after averaging 17.3 yards per punt return with a touchdown.

81





PATRIOTS projected contributors: defense



95

92

53

54

32

21

DL

DL

 \mathbf{IR}

 \mathbf{B}

B

5

DB

DB 27

DB 23



DEATRICH WISE JR. | 6-5 | 275 | ARKANSAS

- Selected in the fourth round of the 2017 NFL Draft by the Patriots and re-signed in New England this offseason.
- Became the first Patriot since Chandler Jones to record a sack in his first two NFL games as a rookie in 2017.
- Has two brothers who play football, Daniel (DT, Washington Football Team practice squad) and Solomon (DB, Alcorn State).

LAWRENCE GUY | 6-4 | 315 | ARIZONA STATE

- Ten-year NFL veteran with stints with the Packers, Colts, Chargers and Ravens.
- Three-time honorable mention All-Pac-10 selection at Arizona State.
- Was named to the Patriots All-Decade team for the 2010's.

DAVON GODCHAUX | 6-3 | 311| LSU

- Fifth-round pick by the Dolphins out of LSU.
- Calls former Patriots nose tackle Vince Wilfork a "mentor" after training with him this
 offseason in South Florida.
- His hometown of Plaquemine, Louisiana honored him in 2017 by making May 9th "Davon Godchaux Day"

MATTHEW JUDON | 6-23 | 261 | GRAND VALLEY STATE

- Drafted by the Ravens in the fifth round of the 2016 NFL Draft out of Grand Valley State.
- Selected to the Pro Bowl each of the last two seasons.
- Signed with the Patriots this offseason as an unrestricted free agent.
- Chose number 9 in New England to represent his nine siblings.

KYLE VAN NOY | 6-3 | 250 | BRIGHAM YOUNG

- Returned to New England this offseason after spending 2020 playing for the Miami Dolphins.
- Served as captain and tallied six sacks last season.
- Won two Super Bowls with New England in 2016 and 2018.

DONT'A HIGHTOWER | 6-3 | 260 | ALABAMA

- Returns to the Patriots this year after opting out of the 2020 season.
 Nicknamed "Mr. February" for making significant plays in the Patriots' last three Super Bowl victories.
- Played four different positions in high school: tight end, running back, defensive end and linebacker.

DEVIN MCCOURTY | 5-10 | 195 | RUTGERS

- Named captain every year since 2011, his second season in the NFL.
- Was named to the Patriots 2010's All-Decade team as a safety.
- Has started every game he has played in since entering the NFL.
- Led the team in snaps last season (1051).

ADRIAN PHILLIPS | 5-11 | 210 | TEXAS

- Led the team in tackles last year (107), his first season with the Patriots.
 An extremely versatile defensive player, Phillips made the Pro Bowl as a spe-
- An extremely versatile defensive player, Phillips made the Pro Bowi as a special teamer in 2018 with the Chargers.
- Phillips' wife, Camille, is a pediatrician, joining Shahrzad Slater, wife of Matthew Slater, and Michelle Powell, wife of Devin McCourty, as other Patriots wives in the medical field.

J.C. JACKSON | 6-1 | 198 | MARYLAND

- Signed as a rookie free agent in March of 2018 of out of Maryland.
- Led the team in interceptions last season with nine, trailing on Miami's Xavier Howard (10) for most in the NFL.
- Jackson is tied for first the NFL with 19 interceptions since entering the NFL in 2018.

KYLE DUGGER | 6-2 | 220 | LENOIR-RHYNE

- Drafted by New England in the second round of the 2020 NFL Draft out of Lenoir-Rhyne.
- Awarded the 2020 Cliff Harris Award, which is given to the best defensive player in NCAA Division II football.
- Was the highest drafted defensive back from a Division II school since S Danieal Manning was drafted by Chicago in 2006 in the second round out of Abilene Christian.

JONATHAN JONES | 5-10 | 190

31



Has emerged as a top slot cornerback after originally signing in New England as a




rookie free agent in 2016 out of Auburn. Played 71% of defensive snaps and 42% of special teams snaps in 2020.











ROBERT KRAFT CHAIRMAN & CEO



CONFERENCE

THE MOST BY ANY SINGLE OWNER IN PRO FOOTBALL HISTORY

FASTEST OWNER IN NFL HISTORY TO REACH 300 WINS

23-YEAR Season ticket holder Before buying the team in 1994

Under Kraft's leadership since he purchased the team in 1994, the Patriots have experienced one of the most dramatic turnarounds in the history of sports. Kraft has led the two most dominant decades in NFL history in terms of overall wins – 141 (2010-19) and 126 (2000-09). Kraft is the most successful owner since he purchased the team in 1994 in terms of wins (332), division titles (19), winning percentage (.687), playoff wins (33) and playoff seasons (21).



Since Robert Kraft purchased the team in 1994, the Patriots have experienced one of the most dramatic turnarounds in the history of sports. In his 27 seasons of ownership, he has transformed one of the league's least successful clubs into what many observers view as a model NFL franchise. In the five seasons immediately preceding his purchase (1989-93), the Patriots were a moribund team, winning just 19 of 80 games (.238 pct.), the worst record in the NFL over that span. When he bought the franchise on Jan. 21, 1994, Kraft announced his intention



to bring a championship to New England, a tall order considering the team's previous success rate. But under Kraft's leadership, the Patriots have won more division titles (19), conference crowns (10) and Super Bowl championships (6) than any other NFL team. Additionally, the Patriots have achieved the most winning seasons (23) and are tied with Pittsburgh for the fewest losing seasons (3) since Kraft assumed ownership beginning in 1994. Super Bowl LIII was the 10th Super Bowl appearance since Kraft purchased the team, a period during which no other team has appeared in more than four Super Bowls. In Kraft's 27 seasons, the Patriots have qualified for the playoffs 21 times, more than doubling the franchise's accomplishments during its first 34 seasons, and finished with a winning record 23 times.

WWW.PATRIOTS.COM

SINCE ROBERT KRAFT PURCHASED **THE TEAM IN 1994**

TOTAL VICTORIES SINCE 1994 (REGULAR SEASON) Pittsburgh Steelers......276 TOTAL VICTORIES SINCE 1994 (INCL. POSTSEASON) MOST HOME VICTORIES SINCE 1994 (INCL. POSTSEASON) New England Patriots...... 189 Pittsburgh Steelers......168 Denver Broncos154 WINNING PERCENTAGE SINCE 1994 (INCL. POSTSEASON) ΤΕΔΜ w L Τ Pct. New England Patriots 333 152 0 .687 Green Bay Packers 301 174 2 633 Pittsburgh Steelers 296 174 2 .629 Indianapolis Colts 269 200 0 .574 **PLAYOFF WINNING PERCENTAGE SINCE 1994** ΤΕΔΜ w L Pct. Т New England Patriots 33 15 .688 0 Denver Broncos 14 9 0 609 Tampa Bay Buccaneers 9 6 0 .600 16 Baltimore Ravens 11 0 593 New York Giants 10 0 .588 7 **SUPER BOWL CHAMPIONSHIPS SINCE 1994** New England Patriots......6 N.Y. Giants... **CONFERENCE CHAMPIONSHIPS SINCE 1994** New England Patriots......10 Pittsburgh Steelers......4 Denver Broncos......4 **DIVISION CHAMPIONSHIPS SINCE 1994** New England Patriots.....19 Green Bay Packers14 Pittsburgh Steelers.....14 Indianapolis Colts......10 **PLAYOFF VICTORIES SINCE 1994** Baltimore Ravens16 **PLAYOFF VICTORIES ALL TIME PLAYOFF GAMES PLAYED SINCE 1994 PLAYOFF SEASONS SINCE 1994**

New England Patriots	
Green Bay Packers	
Indianapolis Colts	
Pittsburgh Steelers	17

DYNASTY VS. DYNASTY

Of all the great teams throughout the Super Bowl era, the New England Patriots and the San Francisco 49ers have set a standard of extended excellence above all of the others.

49ERS (1981-98)

ŀ	9ERS (1981-98)		PATRIOTS (2001-2019)
	5	Super Bowl Appearances.	9
	5	Super Bowl Titles	6
	10 in 18 years	Conference Title Games	13 in 19 years
	22-11 (.667)	Playoff Record	
	13	Division Titles	17
	16	Playoff Seasons	17
	207-72-1 (.741)	Regular Season Record .	
	108	Pro Bowl Selections	
	21 in 18 years	Home Playoff Games	24 in 19 years
	13 in 18 years	First-Round Byes	13 in 19 years
	4 in 18 years	Playoff One-and-Dones .	3 in 19 years
	122 (1990-99)	Most Wins in a Decade	141 (2010-19)

	Pre-Kraft	Pre-Kraft	Kraft Era
	1960-93	1989-9 3	1994-21
Overall Record	225-276-9	19-61	333-152
Winning Pct.	.450	.238	.687
Super Bowl Titles	0	0	6
Conference Titles	1	0	10
Division Titles	3	0	19
Playoff Seasons	6	0	21
Playoff Record	4-6		33-15
Home Playoff Games	1	0	27
Home Playoff Record	0-1		23-4

WHAT TO LOOK FOR IN 2021

Robert Kraft has 33 career postseason wins as an owner, third most in NFL history behind the Rooney Family in Pittsburgh (36) and the Green Bay Packers (36). Kraft needs three postseason wins in 2021 to match the Rooney family and the Green Bay Packers for the most postseason wins in NFL history.



ROBERT KRAFT CHAIRMAN 8 CEO

The 2018 AFC Championship marked the 10th conference championship for Robert Kraft as Patriots owner. His 10 conference crowns are more than any other owner in the Super Bowl Era (since 1966).

MOST CONFERENCE CHAMPIONSHIPS BY AN OWNER IN SUPER BOWL ERA

Owner Robert Kraft	TEAM New England	# 10	SEASONS 1996, 2001, 2003, 2004, 2007	SUPER BOWL APPEARANCES XXXI, XXXVI, XXXVIII, XXXIX,
	5		2011, 2014, 2016, 2017, 2018	XLII, XLVI, XLIX, LI, LII, LIII
Pat Bowlen	Denver	7	1986, 1987, 1989, 1997, 1998,	XXI, XXII, XXIV, XXXII,
			2013, 2015	XXXIII, XLVIII, 50
Jack Kent Cooke	Washington	5	1972, 1982, 1983, 1987, 1991	VII, XVII, XVIII, XXII, XXVI
Al Davis	Oakland/L.A. Raiders	5	1967, 1976, 1980, 1983, 2002	II, XI, XV, XVIII, XXXVII
Eddie DeBartolo	San Francisco	5	1981, 1984, 1988, 1989, 1994	XVI, XIX, XXIII, XXIV, XXIX
Clint Murchison	Dallas	5	1970, 1971, 1975, 1977, 1978	V, VI, X, XII, XIII
Packers Stockholders	Green Bay	5	1966, 1967, 1996, 1997, 2010	I, II, XXXI, XXXII, XLV
Joe Robbie	Miami	5	1971, 1972, 1973, 1982, 1984	VI, VII, VIII, XVII, XIX

A WINNING TRADITION I

Robert Kraft won his 300th game overall as owner of the New England Patriots against Miami on Sept. 30, 2018. Kraft reached the milestone in his 25th NFL season and in his 432nd game, the fastest an owner has reached the milestone. Al Davis of Oakland/Los Angeles accomplished the feat in 495 games (31 seasons) while Pat Bowlen of Denver reached 300 career wins in 501 games (30 seasons).

A WINNING TRADITION II

Kraft's winning percentage with the Patriots (.687) since taking over the team in 1994 is the highest among all owners/ownership groups with at least 200 wins (regular and postseason) with one team. He is one of just four owners with at least 200 wins and a winning percentage over .600.

Owner	Team	Years	Winning Pct.
Robert Kraft	Patriots	1994-present	.687
Eddie DeBartolo, Jr.	49ers	1977-1999	.636
Clint Murchison, Jr.	Cowboys	1960-1983	.634
Joe Robbie	Dolphins	1966-1989	.609
Pat Bowlen	Broncos	1984-2018	.596

ALL-TIME POSTSEASON WINS

Robert Kraft has 33 career postseason wins, which are the thirdmost in NFL history.

OWNERSHIP	YEARS	WINS
The Rooney Family, Pittsburgh (1933-present)	88	
Green Bay Packers (1919-present)	102	
Robert Kraft, New England (1994-present)		
The Mara Family, N.Y. Giants (1925-present)		
Eddie DeBartolo, Jr., San Francisco (1977-1999)	23	
Al Davis, Oakland/Los Angeles (1972-2011)	40	
Pat Bowlen, Denver (1984-2018)	35	

KRAFT PASSES OTHER OWNERS

The Patriots have 333 wins overall under Robert Kraft. He has produced more victories than every other Patriots owner combined. Under Kraft, the Patriots are 333-152 overall since he purchased the team in 1994. Kraft's predecessors in the owner's office went 225-276-9 in the 34 years prior to his purchase of the team.

CONTINUITY BREEDS SUCCESS

New England is the first team in NFL history to win six Super Bowls with the same owner (Robert Kraft), head coach (Bill Belichick) and quarterback (Tom Brady).

PATRIOTS IN THE PLAYOFFS

The Patriots have qualified for the playoffs 27 times in their 61-year history. Twenty-one of those playoff berths have come in the 27 seasons since Robert Kraft purchased the team in 1994, a dramatic contrast to the six total playoff berths the team earned in its first 34 years of existence. The Patriots have won 22 division crowns, including 17 in the last 20 seasons and 19 of which have come since Robert Kraft's purchase in 1994.

PATRIOTS PLAYOFF SEASONS (27)

PATRIOTS PLATOFF SEASONS (27)						
Year	How Qualified	Seed	Rec.	Result		
2019	Division Champions	3	0-1	Wild Card Round		
2018	Division Champions	2	3-0	Super Bowl Champions		
2017	Division Champions	1	2-1	AFC Champions		
2016	Division Champions	1	3-0	Super Bowl Champions		
2015	Division Champions	2	1-1	AFC Championship Game		
2014	Division Champions	1	3-0	Super Bowl Champions		
2013	Division Champions	2	1-1	AFC Championship Game		
2012	Division Champions	2	1-1	AFC Championship Game		
2011	Division Champions	1	2-1	AFC Champions		
2010	Division Champions	1	0-1	AFC Divisional Round		
2009	Division Champions	3	0-1	Wild Card Round		
2007	Division Champions	1	2-1	AFC Champions		
2006	Division Champions	4	2-1	AFC Championship Game		
2005	Division Champions	4	1-1	AFC Divisional Round		
2004	Division Champions	2	3-0	Super Bowl Champions		
2003	Division Champions	1	3-0	Super Bowl Champions		
2001	Division Champions	2	3-0	Super Bowl Champions		
1998	Wild Card	6	0-1	Wild Card Round		
1997	Division Champions	3	1-1	AFC Divisional Round		
1996	Division Champions	2	2-1	AFC Champions		
1994	Wild Card	5	0-1	Wild Card Round		
1986	Division Champions	3	0-1	AFC Divisional Round		
1985	Wild Card	5	3-1	AFC Champions		
1982*	16-Team Format	7	0-1	First Round		
1978	Division Champions	2	0-1	AFC Divisional Round		
1976	Wild Card	4	0-1	AFC Divisional Round		
1963	Division Champions		1-1	AFL Championship Game		
*-Strike `	Year Bold indicates Kraft	era	37-21	Record		

A MODEL OF CONSISTENCY

Since Kraft took ownership of the team in 1994, the Patriots have had just three head coaches - Bill Parcells (1994-96), Pete Carroll (1997-99) and current head coach Bill Belichick (2000-present). The only team with fewer head coaches since 1994 is the Pittsburgh Steelers, who have had two: Bill Cowher (1992-2006) and Mike Tomlin (2007-present).

FEWEST HEAD COACHES SINCE 1994	AFC EAST HEAD COACHES SINCE 1994	
Pittsburgh2	New England3	
New England3	N.Y. Jets10	
Baltimore Ravens*3	Buffalo10	
NFL average7.4	Miami12	
*Since 1996		

PATRIOTS POINTS OF INTEREST IN 2021

- The New England Patriots are tied with the Pittsburgh Steelers for the most Super Bowl wins in the NFL with six.
- The Patriots have played in 11 Super Bowls, the most by any team in NFL history. Dallas, Denver and Pittsburgh have played in eight.
- The Patriots are third in NFL history with 15 Conference Championship Game appearances, one behind the 16 by Pittsburgh and San Francisco.
- The New England Patriots have 37 postseason victories, the most in NFL history. Pittsburgh is second with 36 playoff wins all-time.
- The New England Patriots earned seven No. 1 seeds, behind Denver (8) and San Francisco (9) since playoff seeding began in 1975.
- The Patriots earned a first-round playoff bye an NFL-best 14 times since the current playoff format was instituted in 1990. Pittsburgh and San Francisco are second with nine byes since 1990. New England is the only team in NFL history with nine straight first-round byes (2010-18).
- The Patriots have played in 58 postseason games, fourth-most in NFL history behind Dallas (63), Pittsburgh (62) and Green Bay (60).
 The Patriots need to play in two more postseason games in 2021 to become the fourth NFL team to play in 60 postseason games.
- The Patriots are second with 13 seasons of 12 wins since 1970, behind San Francisco's 14 seasons with 12 victories





- New England has won 13 games in a single season seven times in franchise history. Only San Francisco has more 13-win seasons with 10.
- The New England Patriots have won 14 or more games in a season five times, most in NFL history. San Francisco is second with four 14-win seasons.
- New England has 27 undefeated months since 2000, most in the NFL over that span. Indianapolis is second with 17 undefeated months during that time.
- The Patriots have 34 winning seasons since 1970, second all-time behind Pittsburgh's 37.
- The Patriots have 558 total victories, tied with Green Bay for the third-most wins since 1960, behind the 570 wins by Pittsburgh and the 565 wins by Dallas.
- New England has played in 995 games in franchise history (regular season and playoffs combined) and will play game No. 1,000 in Week 10. They will become the first original AFL team to play in 1,000 games.
- With rookie free agent K Quinn Nordin making the 53-man roster in 2021, the Patriots have now had a rookie free agent make the opening day roster for the 18th straight season, the third-longest streak in the NFL. The L.A. Chargers have had a rookie free agent make their opening day roster for 25 straight seasons and Indianapolis has had a rookie free agent make their opening day roster for 23 straight seasons.
- The Patriots have finished in the top 10 for fewest points allowed in each of the last nine seasons (2012-2020) and need to accomplish the feat in 2021 to tie Tampa Bay, who became the last team to reach 10 straight seasons (1996-2005) for the fewest points allowed.

PATRIOTS TEAM NOTES

2021 TEAM NOTES

2021 TEAM CAPTAINS



2021 TEAM CAPTAINS WERE ELECTED BY TEAMMATES

OFFENSE

C David Andrews and RB James White

DEFENSE

LB Dont'a Hightower and DB Devin McCourty

SPECIAL TEAMS

WR Matthew Slater

McCourty and Slater were chosen captains for the 11th consecutive season. Andrews is a captain for the fifth straight year, and Hightower and White were elected for the fourth time.

DIFFERENT POSITIONS

7 BEGAN CAREERS PLAYING A DIFFERENT SPOTS

JAKOB JOHNSON – Moved from a college linebacker and tight end at Tennessee to an NFL fullback.

 $\ensuremath{\textbf{BRANDON KING}}$ – Moved from safety and defensive end at Auburn to a linebacker in the NFL.

JAKOBI MEYERS – Moved from a quarterback during his first year at North Carolina State to a wide receiver.

GUNNER OLSZEWSKI – Moved from a defensive back at Bemidji State to an NFL wide receiver and kick/punt returner.

MIKE ONWENU – Onwenu began his collegiate career at Michigan as a defensive lineman before switching to offensive line following his freshman season.

HARVEY LANGI – Began college career at Utah as a running back before moving to a linebacker and defensive end at BYU.

RONNIE PERKINS – Perkins moved from a defensive lineman at Oklahoma to an NFL linebacker.

GONE AND BACK

26 players have had at least two stints with New England since 2000 (on the active roster with the Patriots for at least one game in each stint; on the active roster with another team for at least one game in between). That is tied with Seattle for the most in that category. In 2021, the Patriots have five such players returning for a second stint: Trent Brown, Jamie Collins (3 stints), Ted Karras, Harvey Langi and Kyle Van Noy. In addition, Brandon Bolden and Brian Hoyer (3 stints) are two other players on the active roster that have had at least two stints with the team.

PLAYERS WITH MULTIPLE STINTS IN NEW ENGLAND

Player	Years
Tully Banta-Cain	
Caleb Benenoch	
Martelllus Bennett	
LeGarrett Blount	
Brandon Bolden	
Deion Branch	
Chad Brown	
Trent Brown	
Andre Carter	
Patrick Chung	
Thomas Clayton	
Michael Cloud	
Jamie Collins	2013-16, 2019, 2021
Jonathan Freeny	
Brian Hoyer 2	009-11, 2017-18, 2020-21
Ted Karras	
Harvey Langi	2017, 2021
Steve Maneri	
Jordan Richards	
Mike Rivera	
Guss Scott	
Donté Stallworth	
Maugaula Tuitele	
Kyle Van Noy	
Ken Walter	
Ben Watson	

COLLEGE TEAMMATES REUNITING

The Patriots drafted two players from Alabama (QB Mac Jones and DL Christian Barmore) with their first two picks and drafted two players from Oklahoma with their next two picks (LB Ronnie Perkins and RB Rhamondre Stevenson) in the 2021 NFL Draft. Since 1970, the only other team to have two picks from one school followed by their next two picks from one school was the 1992 Los Angeles Rams who drafted DE Sean Gilbert (Pittsburgh) in the first round followed by DB Steve Israel (Pittsburgh) in the second round and then used two third-round picks for DL Marc Boutte (LSU) and WR Todd Kinchen (LSU).





PATRIOTS CLAIM 11 STRAIGHT WIN OVER THE JETS

The Patriots secured a 25-6 victory over the Jets in Week 2 of the 2021 regular season to mark their 11th straight win over the New York franchise.

PATRIOTS LONGEST WINNING STREAKS

Date Begun 🛛 🛛 🛛	ate Ended
2/27/03	12/26/10
1/27/16	current
01/02/83	12/20/87
2/02/73	10/14/01
	2/27/03 11/27/16 01/02/83

LONGEST CURRENT NFL WINNING STREAKS

Team	Opponent	Win Streak
New England Patriots	New York Jets	11
Philadelphia Eagles	New York Jets	11
Kansas City Chiefs	Denver Broncos	11

LONGEST NFL WINNING STREAKS

Team	Opponent	Win Streak (Dates)
Miami Dolphins	Buffalo Bills	20 (1970-79)
San Francisco 49ers	St. Louis Rams	17 (1990-98)
Washington	Detroit Lions	16 (1968-97)
New England Patriots	Buffalo Bills	15 (2003-10)
San Francisco 49ers	Arizona Cardinals	15 (1990-98)

PATRIOTS DEFENSE PRODUCES FOUR INTERCEPTIONS; END FIRST TWO JETS DRIVES WITH INTERCEPTIONS

The Patriots had four interceptions against the Jets (9/19/21), the most picks in a single game since they had four at Cincinnati on Dec. 15, 2019. The Patriots had four games with four picks total in 2019, including their game on Oct. 21, at the New York Jets, the only other time the Patriots picked off four passes against the Jets. The most picks in a single game in 2020 was in the opener vs. Miami when the Patriots had three interceptions. The Patriots ended the first two Jets drives with interceptions from CB J.C. Jackson and DB Adrian Phillips, leading to 10 points. Jackson added a second interception in the second quarter, and Devin McCourty had a pick in the third quarter. The Patriots finished tied for the NFL lead with Pittsburgh and New Orleans with 18 interceptions in 2020. The Patriots have five picks so far in 2021.

ARCHIVED TEAM NOTES

TWO DECADES OF DOMINANCE

The Patriots finished the 2010s with 125 regular season and 16 postseason wins (141 total), the most ever in a single decade.

TEAMS OF THE DECADES

Team	Years	Reg. Season	Postseason	Total
New England	2010-19	125-35 (.781)	16-7 (.696)	141-42 (.770)
New England	2000-09	112-48 (.700)	14-4 (.778)	126-52 (.708)
Indianapolis	2000-09	115-45 (.719)	9-8 (.529)	124-53 (.701)
San Francisco	1990-99	113-47 (.706)	9-7 (.563)	122-54 (.693)

TRIUMPH IN THE 2000S

The Patriots record of 276-106 (.723) since Bill Belichick became head coach in 2000 is the best in the NFL over that span.

BEST RECORDS SINCE 2000 (INCLUDING POSTSEASON)

Team	W	L	T	Pct.
New England	276	106	0	.723
Pittsburgh	234	131	2	.640
Green Bay	228	139	2	.621
Indianapolis	222	146	0	.603
Baltimore	221	147	0	.601

AFC EAST SUPREMACY

The New England Patriots own a 95-29 (.766) record in regular season AFC East games since the beginning of the 2001 season, compiling the best intra-division record of any team in the NFL.

NFL'S TOP DIVISIONAL RECORDS SINCE 2001

Team	W	L	Τ	Pct.
New England	95	29	0	.766
Pittsburgh	86	38	1	.692
Green Bay	84	37	2	.691
Indianapolis	83	40	0	.675

AFC EAST DIVISIONAL RECORDS SINCE 2001

Team	W	L	T	Pct.	Div. Titles	Years
New England	95	29	0	.766	17	2001, 03-07, 09-19
Miami	53	71	0	.427	1	2008
N.Y. Jets	50	73	0	.407	1	2002
Buffalo	50	73	0	.407	1	2020

The New England Patriots have won 16 division titles and have 16 playoff berths since realignment in 2002, most in the NFL.

MOST DIVISION TITLES SINCE 2002 REALIGNMENT

	Division Titles 16	
Indianapolis		14
Seattle		14
Pittsburgh		12
Philadelphia	8	11

MOST DIVISION TITLES IN A DECADE

The New England Patriots won 10 division titles in the 2010s, the most ever by a team in a single decade. The Patriots also won 11 straight division crowns overall from 2009-19, an NFL record.

MOST DIVISION TITLES IN A DECADE

Team	Decade	Division Titles
New England		10
Minnesota		8
New England	2000-09	7
San Francisco	1980-89	7
Dallas		7
L.A. Rams		7
Pittsburgh		7
5		



ALL-TIME WINNING SEASONS

The Patriots have 34 seasons since the 1970 merger in which the team has finished above .500, second only to the Pittsburgh Steelers (37). New England also had 19 consecutive winning seasons from 2001-19, the second longest streak in NFL history.

MOST WINNING SEASONS SINCE THE 1970 MERGER

Team	Seasons
Pittsburgh	37
New England	34
Dallas	33
Minnesota	31
Miami	31
Denver	

MOST WINNING SEASONS SINCE 2001

Team	Seasons
New England	19
Pittsburgh	15
Green Bay	15
Seattle	15
Baltimore	14
Indianapolis	14
Philadelphia	

MOST CONSECUTIVE SEASONS AT .500

MOST CONSECUTIVE SEASONS WITH A .500 RECORD OR

BETTER			
Team	Seasons	Consecutive Seasons	
Dallas	1965-85	21	
New England	2001-19		
Cleveland			

17 STRAIGHT 10-WIN SEASONS

New England reached at least 10 regular season wins for 17 consecutive seasons (2003-19), most in the NFL since the 1970 merger.

MOST CONSECUTIVE 10-WIN SEASONS

Team	Years	Consec. Seasons w/10+ Wins
New England	. 2003-19	
San Francisco	1983-18	
Indianapolis	. 2002-10	9
Dallas	1975-81	7

TEN STRAIGHT 11-WIN SEASONS

The Patriots won 11 games 21 times in team history, including an NFL record 10 consecutive seasons from 2010-19. The Patriots have had 11 or more wins 16 times in Robert Kraft's 27 seasons of ownership after having only four 11-win seasons prior to Kraft purchasing the team (1976, '78, '85 & '86).

MOST 11-WIN SEASONS SINCE 1970 MERGER

Team	11+ Win Seasons
New England	d
Pittsburgh	
Dallas	17
San Francisc	o 16
Denver	

TEN STRAIGHT 11-WIN SEASONS

MOST CONSECUTIVE 11-WIN SEASONS

Team	Years	Consec. Seasons w/11+ Wins
New England	. 2010-19.	10
Indianapolis	2003-09	7
Dallas	1976-81 .	6
San Francisco	. 1994-98.	5

SEASONS WITH A DOZEN W'S

The Patriots have 13 seasons of 12 or more wins since 1970, second-most in the NFL over that span.

MOST 12-WIN SEASONS SINCE 1970 MERGER

Team	12+ Win Seasons
San Francisco	14
New England	13
Dallas	12
Denver	
Pittsburgh	11

FLOATING ABOVE .500

Since 2001, the New England Patriots have held a record below .500 for only 27 weeks, fewest in the NFL over that span.

FEWEST WEEKS UNDER .500 SINCE 2001

Team	Weeks Under .500		
New England			
Pittsburgh			
Baltimore			
Green Bay			
Denver			

MOST WINS AMONG ORIGINAL AFL TEAMS

The Patriots have the most overall wins among the original eight AFL teams.

OVERALL VICTORY TOTAL OF ORIGINAL AFL TEAMS

Team	W	L	1
New England	558	428	9
Denver	514	455	10
Kansas City	512	448	12
Las Vegas	509	461	1
L.A. Chargers	475	481	1
Tennessee	471	499	6
Buffalo	458	505	5
N.Y. Jets	423	531	8

TOP 3 IN WINS SINCE 1960

Since the Patriots franchise began play in 1960, they are tied for the thirdmost wins in professional football.

MOST WINS IN PRO FOOTBALL SINCE 1960 (INCLUDING PLAYOFFS)

Team	W	L	Τ
Pittsburgh Steelers	570	416	10
Dallas Cowboys	565	427	6
New England Patriots	558	428	9
Green Bay Packers	558	417	15



NFL'S BEST AT HOME

Since Gillette Stadium opened in 2002, the Patriots own the NFL's best home record. The Patriots hold a 126-29 (.813) record at home in regular season games and a 145-33 (.815) record including playoffs. The Patriots are an NFL-best 189-57 at home since 1994, the year Robert Kraft purchased the team.

BEST HOME RECORDS SINCE 2002

(INCLUDING PLAYOFFS)						
Team	W	L	Τ	Pct		
New England	145	33	0	.815		
Green Bay	117	48	2	.707		
Pittsburgh	117	49	1	.704		
Seattle	116	50	0	.699		

ROAD WARRIORS

Since the start of the 1994 season when Robert Kraft purchased the team, the Patriots have the best regular season road record in the NFL. New England has finished undefeated on the road twice (2007 and 2016).

BEST	ROAD	REC	ORDS	SINCE	1994	

Team	W	L	Τ	Pct
New England	134	84	0	.615
Pittsburgh	121	96	1	.557
Green Bay	114	105	0	.521
Indianapolis	111	108	0	.507

WINNING THE CLOSE ONES

Since 2001, New England owns the NFL's best record (including postseason) in games decided by three points or fewer. New England is 7-2 in those close games in the playoffs.

BEST RECORD IN GAMES DECIDED BY 3 POINTS OR FEWER SINCE 2001 (INCLUDING PLAYOFFS)

Team	W	L	Τ	Win Pct
New England	44	22	0	.667
Indianapolis	50	29	0	.633
Seattle	47	35	1	.572
N.Y. Jets	37	30	0	.552
Denver	43	35	0	.551
Tennessee	47	39	0	.547
Las Vegas	41	34	0	.547
New Orleans	44	37	0	.543

INTER-CONFERENCE RECORD

The New England Patriots own a 59-19 (.756) record vs. NFC teams since realignment in 2002, the best inter-conference record in the NFL during that time.

NFL'S BEST INTER-CONFERENCE RECORD SINCE 2002

Team	W	L	Τ	Pct.	
New England	59	19	0	.756	
Pittsburgh	51	25	1	.669	
Indianapolis	49	29	0	.628	
Baltimore	48	29	0	.623	

MODEL OF CONSISTENCY

The New England Patriots have had only one head coach since 2000, showing a level of stability unparalleled in the AFC East.

HEAD COACHES IN AFC EAST SINCE 2000

Team He	ead Coaches
New England	1
N.Y. Jets	
Buffalo	10
Miami	10



PUT A RUSH ON THAT

The Patriots finished fourth in the NFL with 2,346 rushing yards in 2020, the fourth-highest single-season rushing total in team history.

MOST RUSHING YARDS IN A SEASON IN PATRIOTS HISTORY

Season	Attempts	Yards	Average/Gm	
1978	671	3,165	197.8	
1976	591	2,948	184.3	
1983	538	2,605	162.8	
2020	502	2,346	146.6	
1985	565	2,331	145.7	
1977	603	2,303	164.5	

The Patriots finished the season with 4.67 yards per rushing attempt in 2020, the fourth-highest average in team history.

HIGHEST RUSHING AVERAGE IN A SEASON IN PATRIOTS HISTORY

Season	Attempts	Yards	Average/Rush
1976	591	2,948	4.99
1983	538	2,605	4.84
1978	671	3,165	4.72
2020	502	2,346	4.67
1962	432	1,970	4.56

The Patriots scored 20 rushing touchdowns in 2020, tied for seventh-most in a single season in team history and tied for sixth in the NFL in 2020.

MOST RUSHING TDS IN A SEASON IN TEAM HISTORY

Season	Rush TDs
1978	
2012	25
1976	24
1981	
2008	
1974	
2020	
2006	20
PENALTY-FREE F	OOTBALL

The Patriots committed an NFL-low 62 penalties in 2020, tied for sixth-fewest in a 16-game season.

FEWEST PENALTIES IN A 16-GAME SEASON

Season	Team	Penalties
2012	Atlanta Falcons	55
2008	New England Patriots	57
2010	Atlanta Falcons	58
2007	Seattle Seahawks	59
1992	New Orleans Saints	60
2020	New England Patriots	62
2001	New York Jets	62
1991	Miami Dolphins	62



400-POINT SEASONS

The Patriots set an NFL record with 13 straight seasons of at least 400 total points (2007-19). The Chargers previously held the record by scoring at least 400 points in eight consecutive seasons from 2004-11. New Orleans has a current streak of 10 straight seasons with 400 points (2011-20).

PROTECTING THE BALL

Since 2008, the Patriots lead the NFL with 85 regular season games without turning the ball over. The Patriots are 74-11 in those games.

ZERO TURNOVER GAMES
(SINCE 2008)
New England 85

Green Bay	83
Kansas City	70
Seattle	66
Indianapolis	61
San Francisco	60

BALL SECURITY PAYS OFF

Since 2001, the Patriots are an NFL-best 147-28 when not throwing an interception.

ZERO INT GAMES

Team	Games with No Ints	W-L-T	Win Pct.
New England		. 147-28-0	
Green Bay		131-28-2	
Kansas City		110-50-0	
Seattle		112-41-1	
Jacksonville	146	82-64-0	

RUSH TO VICTORY

Since 2000, New England is 53-4 in the regular season when a Patriot reaches 100 yards rushing. The only losses during the Bill Belichick era came in a 29-28 loss at Miami (12/20/04) when Corey Dillon rushed for 121 yards, at Kansas City (10/05/20) when Damien Harris had 100 yards rushing in a 26-10 loss, a 24-21 defeat at Buffalo (11/01/20) when Harris had 102 yards rushing and vs. Miami (9/12/21) when Harris had 100 yards.



FORCING THE ISSUE

The Patriots lead the NFL with a plus-225 turnover margin since 1994.

NFL TURNOVER MARGIN SINCE 1994

New England	+225
Kansas City	+154
Green Bay	+120

LIMITING OFFENSES

The 2020 New England Patriots finished 7th in the NFL for fewest points allowed with 22.1 points allowed per game. The Patriots have finished in top 10 in fewest points allowed in each of the last nine seasons, which is the longest current streak. The last team to do that in nine or more consecutive seasons is Tampa Bay (10 straight from 1996 to 2005).

SPECIAL TEAMS

MOST BLOCKED KICKS SINCE 2014

The Patriots are tied with Philadelphia for the NFL lead with 20 blocked kicks since 2014.

New England	. 20 (9 FGs, 3 XPs & 8 Punts)
Philadelphia	
Denver	16
Miami	
Baltimore	15







REGULAR SEASON HOME RECORD SINCE 2002

Team	W	L	T	Pct.
New England	126	29	0	.813
Baltimore	113	41	0	.734
Green Bay	110	42	2	.721
Pittsburgh	110	44	1	.713
Seattle	106	48	0	.688
Indianapolis	106	48	0	.688

HOME PLAYOFF RECORD SINCE 2002

Team	W	L	Pct.
Seattle	10	2	.833
San Francisco	5	1	.833
New England	19	4	.826
New Orleans	7	2	.778
Indianapolis	8	3	.727

HOME RECORD SINCE 2002 (INCLUDING PLAYOFFS)

Team	W	L	T	Pct.
New England	145	33	0	.815
Baltimore	115	45	0	.719
Green Bay	117	48	2	.707
Pittsburgh	117	49	1	.704
Seattle	116	50	0	.699

HOME RECORD AFTER HALLOWEEN SINCE 2002 (INCLUDING PLAYOFFS)

Team	W	L	Τ	Pct.
New England	83	20	0	.806
Baltimore	70	26	0	.729
Indianapolis	71	28	0	.717
Pittsburgh	68	28	1	.706
Seattle	71	30	0	.703

HOME RECORD VS. NFC SINCE 2002

Team	W	L	T	Pct.
Baltimore	30	8	0	.789
Pittsburgh	29	8	1	.776
New England	30	10	0	.750

HOME RECORD VS. DIVISIONAL OPPONENTS SINCE 2002

Team	W	L	T	Pct.
New England	48	10	0	.828
Indianapolis	44	13	0	.772
Pittsburgh	43	15	0	.741
Green Bay	41	15	2	.724
Seattle	40	18	0	.690

POINT DIFFERENTIAL AT HOME SINCE 2002 (INCLUDING PLAYOFFS)

Team	Point Differential
New England	1,829
Green Bay	1,240
Baltimore	1,219
Pittsburgh	1,113
Seattle	1,095

POINTS ALLOWED PER GAME AT HOME SINCE 2002 (INCLUDING PLAYOFFS)

Team	Point Average
Baltimore	17.2
New England	17.7
Seattle	19.1
Pittsburgh	19.3
Green Bay	19.5
Philadelphia	19.6

POINTS SCORED PER GAME AT HOME SINCE 2002 (INCLUDING PLAYOFFS)

Team	Point Average	
New England	27.6	
New Orleans	26.6	
Green Bay	25.8	
Indianapolis	24.6	
Los Angeles Chargers	24.5	



TEAM

6

The Patriots opened and then will close the season with Miami, marking the sixth time in team history that the team will open and close the season against the same opponent. It also happened in 2003 and 2013 against Buffalo, 1974 and 1987 against Miami and 1981 against the Baltimore Colts.

9

The Patriots have finished in top 10 in fewest points allowed in each of the last nine seasons, which is the longest current streak. The last team to do that in 9 or more consecutive seasons is Tampa Bay (10 straight from 1996 to 2005).

14

Justin Bethel finished with a team-high 14 special teams tackles and has now reached double-digit special teams tackles in each of his nine NFL seasons.

18

Jake Bailey had two 60-yard punts vs. New Orleans on Sept. 26, 2021 for his 18th 60-yard punt of his career.

18

With K Quinn Nordin making the 53-man roster, the Patriots have now had a rookie free agent make the team for 18 straight seasons.

19

Mac Jones completed 19 straight passes vs. Tampa Bay on Oct. 3, tied with Tom Brady for the longest streak in Patriots history.

19

J.C. Jackson (19) is tied with Miami's Xavien Howard (19) for most interceptions since 2018.

19

The Patriots went 19 straight seasons (2001-19) without being swept in a series by a division opponent, the longest such streak since the 1970 NFL merger.

36

K Nick Folk made a franchise-record 36 straight field goals, tied for the sixth longest in NFL history.

51

Nick Folk's 51-yard field goal at N.Y. Jets (11/09) and his 50-yarder vs. Arizona (11/29) are the longest game-winning field goals as time expired in Patriots history. The previous long was 48 yards by Adam Vinatieri in Super Bowl XXXVI vs. the Rams.

70

Mac Jones (74.4) and (73.3) completed over 70 percent of his passes in his first two games and became the first NFL quarterback to start his career with two 70-plus completion games.

91

The Patriots have gone 91 straight games (regular and postseason) scoring in the first half, an NFL record. The Patriots also own the second-longest streak at 82 games with a first-half score (2006-11).

102-2

The Patriots are 102-2 all-time at Gillette Stadium in the regular season when leading at halftime.

135

Mac Jones tied Joe Burrow (2020) for the most competitions in a players first five NFL games with 135 completions.

1,243

Mac Jones leads all rookie quarterbacks with 1,012 passing yards through the first four weeks.

ROBERT KRAFT

6

The number of Super Bowl championships the Patriots have won since Robert Kraft purchased the team in 1994. That mark is tied for most in Super Bowl history.

10

The number of conference championships the Patriots have won since Robert Kraft purchased the team in 1994, the NFL record for most conference championships as an owner.

19

The number of division championships won by the Patriots since Kraft purchased the team in 1994.

21

The number of playoff berths earned by the Patriots in the 27 seasons since Robert Kraft purchased the team.

48

The number of playoff games the Patriots have appeared in since 1994, the most in the NFL. Green Bay is second with 36.

333

The number of games the Patriots have won, including playoffs, since Robert Kraft purchased the franchise in 1994. Prior to Kraft's ownership, the team had won 225 total games in its entire 34-year history from 1960-93.

BILL BELICHICK

3

Bill Belichick's 313 wins (regular season and playoffs combined) ranks third among all-time NFL head coaches.

4

Bill Belichick is the first head coach to lead his team to four 500-point seasons (2007, 10-12).

6

Bill Belichick has won six Super Bowls as a head coach, the most Super Bowl wins by a head coach in NFL history.

7___

The number of 13-win seasons by Bill Belichick, the most among all NFL coaches.

9

Bill Belichick has the most conference championships by a head coach with nine.

12

Super Bowl LIII was Belichick's 12th Super Bowl overall, including nine as a head coach and three as an assistant coach.

19

Bill Belichick led the Patriots to 19-straight seasons with a winning record (2001-19), second all-time behind Tom Landry, whose Dallas Cowboys accomplished the feat 20 straight seasons from 1966-85.


31

Bill Belichick has the most postseason victories by an NFL coach with 31. Tom Landry is second with 20 postseason wins.

50

Bill Belichick has won at least one game in 50 different stadiums, including the postseason.

BILL **BELICHICK** NEWS 8 NOTES



BELICHICK BY THE NUMBERS

47[™] COACHING SEASON | 47[™] NFL SEASON 22ST SEASON AS PATRIOTS HEAD COACH 27[™] HEAD COACHING SEASON

> **SUPER BOWL WINS (8):** '86 | '90 | '01 | '03 | '04 | '14 | '16 | '18

CONFERENCE TITLES (12):

'86 | '90 | '96 | '01 | '03 | '04 | '07 | '11 | '14 | '16 | '17 | '18

DIVISION TITLES (24):

75 | 78 | 86 | 89 | 90 | 96 | 98 | 01 | 33 | 04 | 55 06 | 07 | 09 | 10 | 11 | 12 | 13 | 14 | 15 | 16 | 17 | 18 | 19

> CAREER RECORD: **313-151 (.675)** REGULAR SEASON: **282-139 (.670)** POSTSEASON: **31-12 (.721)** PATRIOTS RECORD: **276-106 (.723)**

Bill Belichick is the only head coach in NFL history to win six Super Bowl titles. He won more games overall (141) during a 10-year stretch (2010-19) than any other coach in NFL history. In 2007, Belichick led the Patriots to the fourth undefeated and untied regular season in NFL history and the first since the NFL established a 16-game schedule in 1978. His 47 consecutive years as an NFL coach are most in NFL history, passing the 45 by Dick LeBeau. The only other NFL coach with at least 40 consecutive NFL coaching seasons is Tom Moore with 41.



BELICHICK POINTS OF INTEREST

- Belichick has an NFL-best six Super Bowl championships as a head coach, joining George Halas and Curly Lambeau as the only NFL coaches with six championships since the league began postseason play in 1933.
- Belichick is third all-time with 282 career regular season wins, behind Don Shula (328) and George Halas (318).
- Belichick has 313 total victories (regular season and playoffs combined), third all-time behind Don Shula (347) and George Halas (324).
- Belichick's 17 division titles are most by a head coach in NFL history. Don Shula and Tom Landry are tied for second with 13.
- Belichick owns the NFL record with 17 seasons of 11 wins in the regular season. Don Shula is second with 13.
- Belichick has the NFL record with 13 seasons with 12 regular season victories. Don Shula is second with eight.

BELICHICK POINTS OF INTEREST

- Belichick is the only head coach in NFL history with seven seasons of 13-plus wins. George Seifert is second with four 13-win seasons.
- Belichick has five 14-win seasons. George Seifert is second with three 14-win seasons.
- Belichick has led his teams to 18 postseason berths as a head coach, tied with Tom Landry for second all-time, behind the 19 by Don Shula.
- The 2021 is Belichick's 47th consecutive NFL season as a coach, the most consecutive coaching seasons in NFL history.
- Belichick has 246 regular season wins with the Patriots and needs four regular season wins in 2021 to reach 250 and join Tom Landy (250). Don Shula (257) and George Halas (318) to become the fourth coach with at least 250 career regular season wins with one team.

BILL BELICHICK NEWS 8 NOTES

ACCOMPLISHMENTS

- Belichick (464 games) coached in his 455th game at L.A. Chargers (12/06), moving past Tom Landry for the third-most games coached, behind the 526 by Don Shula and the 506 by George Halas.
- Belichick has 246 regular season wins as New England Patriots • head coach, fourth-most for a head coach with a single team behind George Halas's 318 with Chicago, Don Shula's 257 with Miami and Tom Landry's 250 with Dallas
- Belichick is in his 22nd year as head coach of the New England Patriots in 2020 and is one of seven to serve as head coach for one team for at least 20 years.

THE SECOND HIGHEST WINNING PCT.

Bill Belichick's 313 career wins as a head coach are third-most in NFL history and his career winning percentage of .675 is second in NFL history.

TOP WINNING PERCENTAGE AMONG HEAD COACHES WITH AT LEAST 160 WINS (INCL. POSTSEASON)

Head Coach	Team(s)	Years	W	L	T	Pct.
George Halas	Chicago	1920-29, 33-41,	324	151	31	.682
		46-55, 58-67				
Bill Belichick	CLE/NE	1991-95, 2000-21	313	151	0	.675
Don Shula	BLT/MIA	1963-95	347	173	6	.666
Curly Lambeau	GB/CHI/WAS	1921-53	229	134	22	.630
NOTE: Winning p	ercentage calcu	lated using current N	IFL rul	es, co	untin	g a tie
as a half-win, half	f-loss.					

MOVING ON UP

Bill Belichick ranks third all-time in NFL history with 313 career wins.

MOST WINS BY NFL COACHES (INCL. POSTSEASON)

Head Coach	Team(s)	Years	W	L	T
Don Shula	BLT/MIA	1963-95	347	173	6
George Halas	Chicago	1920-29, 33-41,	324	151	31
		46-55, 58-67			
Bill Belichick	CLE/NE	1991-95, 2000-21	313	151	0
Tom Landry	Dallas	1960-88	270	178	6
Andy Reid	PHI/KC	1999-2021	240	148	1
Curly Lambeau	GB/CHI/WAS	1921-53	229	134	22

SUPER SUCCESS

Bill Belichick has won six Super Bowls, the most by a head coach.

MOST SUPER BOWL VICTORIES

Head Coach	Team	Titles	Seasons
Bill Belichick	New England	6	2001, 03-04, 14, 16, 18
Chuck Noll	Pittsburgh	4	1974-75, 78-79
Joe Gibbs	Washington	3	1982, 87, 91
Bill Walsh	San Francisco	3	1981, 84, 88
NOTE: Sorted b	y most recent ch	ampionsl	hip. Super Bowls have determine

ed the NFL champion since 1966.

ELITE COMPANY

Bill Belichick joined George Halas and Curly Lambeau as the only coaches with six NFL championships.

HEAD COACHES WITH FOUR OR MORE NFL TITLES

Coach	NFL Titles	Championship Teams
Bill Belichick	6	New England (SB XXXVI, XXXVIII,
		XXXIX, XLIX, LI and LIII)
George Halas	6	Chicago (1921, 33, 40, 41, 46 & 63)
Curly Lambeau	6	Green Bay (1929, 30, 31, 36, 39 & 44)
Vince Lombardi	5	Green Bay (1961, 62, 65, SB I & II)
Chuck Noll	4	Pittsburgh (SB IX, X, XII, XIV)

12 SUPER BOWL APPEARANCES

Super Bowl LIII was Bill Belichick's 12th career Super Bowl appearance, the most appearances by a coach who eventually became a head coach.

MOST SUPER BOWL APPEARANCES AS A HEAD **COACH (INCLUDING YEARS AS AN ASSISTANT)**

Bill Belichick	12 (nine as a head coach)
Dan Reeves	
Don Shula	6 (six as head coach)
Tom Landry	5 (five as a head coach)
Chuck Noll	5 (four as a head coach)
Marv Levy	5 (four as a head coach)
Andy Reid	5 (three as a head coach)

NINE CONFERENCE TITLES ARE THE MOST IN SUPER BOWL ERA

The 2018 AFC Championship was Bill Belichick's ninth conference championship, the most in NFL history during the Super Bowl era (since 1966).

MOST CONFERENCE CHAMPIONSHIPS BY A HEAD COACH IN SUPER BOWL ERA

HEAD COACH	TEAM	#	SEASONS	SUPER BOWL APPEARANCES
Bill Belichick	New England	9	2001, 2003, 2004, 2007, 2011, 2014, 2016, 2017, 2018	XXXVI, XXXVIII, XXXIX, XLII, XLVI, XLIX, LI, LII, LIII
Don Shula	Baltimore/Miami	6	1968, 1971, 1972, 1973, 1982, 1984	III, VI, VII, VIII, XVII, XIX
Tom Landry	Dallas	5	1970, 1971, 1975, 1977, 1978	V, VI, X, XII, XIII
Joe Gibbs	Washington	4	1982, 1983, 1987, 1991	XVII, XVIII, XXII, XXVI
Bud Grant	Minnesota	4	1969, 1973, 1974, 1976	IV, VII, IX, XI
Marv Levy	Buffalo	4	1990, 1991, 1992, 1993	XXV, XXVI, XXVII, XXVIII
Chuck Noll	Pittsburgh	4	1974, 1975, 1978, 1979	IX, X, XIII, XIV
Dan Reeves	Denver/Atlanta	4	1986, 1987, 1989, 1998	XXI, XXII, XXIV, XXIII

BILL BELICHICK NEWS 8 NOTES

POSTSEASON COACHING MARK

Bill Belichick coached in his NFL-record 37th postseason game in the 2017 AFC Divisional Playoff against Tennessee, moving past Tom Landry and Don Shula. He has now coached in 43 postseason games, the most in NFL history.

MOST POSTSEASON GAMES AS A HEAD COACH

Head Coach	Team(s)	Games
Bill Belichick	Cleveland/New England	
Tom Landry	Dallas	
Don Shula	Baltimore/Miami	
Andy Reid	Philadelphia/Kansas City	
Chuck Noll	Pittsburgh	
Mike Holmgren	Green Bay/Seattle	
Joe Gibbs	Washington	

13 CONFERENCE CHAMPIONSHIP GAME APPEARANCES

Coach Belichick reached his 13th conference championship game as a head coach in 2018, extending his record for the most since the 1970 merger.

MOST CONFERENCE CHAMPIONSHIP GAMES AS A HEAD COACH

Head Coach	Conference Championship Games
Bill Belichick	
Tom Landry	
Andy Reid	
Don Shula	7
Chuck Noll	7
John Madden	6
Bill Cowher	

MOST POSTSEASON WINS

Coach Belichick earned his NFL-record 21st postseason victory after the Patriots defeated the Indianapolis Colts in the 2014 AFC Championship Game. He now has 31 career postseason victories.

MOST PLAYOFF WINS BY AN NFL HEAD COACH

COACH	TEAM(s)	WINS
Bill Belichick	CLE/NE	31
Tom Landry	Dallas	20
Don Shula	BLT/MIA	19
Andy Reid	KC/PHIL	17
Joe Gibbs	Washington	17
Chuck Noll	Pittsburgh	16

BEST NFL POSTSEASON WIN PERCENTAGE (MINIMUM 10 GAMES)

		/		
HEAD COACH	TEAM	W	L	PCT.
Vince Lombardi	GB/WAS	9	1	.900
Tom Flores	Oakland	8	3	.727
Bill Belichick	CLE/NE	31	12	.721
Bill Walsh	San Francisco	10	4	.714
Joe Gibbs	Washington	17	7	.708
Jimmy Johnson	DAL/MIA	9	4	.692

POSTSEASON BERTHS

Bill Belichick has led his teams to 18 postseason berths, tied for second all-time among NFL head coaches.

NFL HEAD COACHES WITH THE MOST POSTSEASON BERTHS

Head Coach	Postseason Appearances
Don Shula	
Bill Belichick	
Tom Landry	

DIVISION TITLES RECORD

Coach Belichick guided the Patriots to the AFC East title in 2019. His 17 division titles are the most by a head coach in NFL history. Don Shula and Tom Landry are second with 13 titles.

MOST CONSECUTIVE DIVISION TITLES

Coach Belichick is the first NFL coach to lead his team to 11 consecutive division titles, after claiming the AFC East crown in 2019. Paul Brown (1950-55), Tom Landry (1966-71), Bud Grant (1973-78) and Chuck Noll (1974-79) led their teams to six straight titles.

NFL COACHES WITH THE MOST CONSECUTIVE DIVISION TITLES

Head Coach	Team	Consec. Div. Titles
Bill Belichick	New England	11 (2009-19)
Paul Brown	Cleveland	
Tom Landry	Dallas	6 (1966-71)
Bud Grant	Minnesota	
Chuck Noll	Pittsburgh	

CAREER MILESTONE

Coach Belichick is the fourth NFL head coach to reach 250 career regular season victories. His 282 regular season wins are third-most all-time.

MOST REGULAR SEASON WINS, NFL HEAD COACHES

Head Coach	Team(s)	W	L	Τ
Don Shula	BLT/MIA	328	156	6
George Halas	Chicago	318	148	31
Bill Belichick	CLE/NE	282	139	0
Tom Landry	Dallas	250	162	6
Curly Lambeau	GB/CHI/WAS	226	132	22
Andy Reid	PH/KC	223	133	1

CLIMBING THE WINS LADDER

Belichick has 246 career regular season wins with the Patriots, the fourth-most regular season wins with one team among head coaches.

NFL HEAD COACHES WITH THE MOST

REGULAR SEASON WINS WITH ONE TEAM							
Coach	Team	W	L	T			
George Halas	Chicago	318	148	31			
Don Shula	Miami	257	133	2			
Tom Landry	Dallas	250	162	6			
Bill Belichick	New England	246	95	0			
Curly Lambeau	Green Bay	209	104	21			

BILL **BELICHICK** NEWS & NOTES

PATRIOTS RENAISSANCE

Once head coach Bill Belichick implemented his coaching design on the Patriots, his approach has given him the best record of any NFL head coach since 2001 (including the postseason).

NFL COACHES RECORDS SINCE 2001 (MINIMUM 50 GAMES)

(INTRAINION SO GAMES)					
Coach	Team(s)	W	L	Τ	Pct.
Bill Belichick	New England	271	95	0	.740
Tony Dungy	TB/IND	101	41	0	.711
Jim Harbaugh	San Francisco	49	22	1	.688
Sean McVay	L.A. Rams	50	25	0	.667
Bill Cowher	Pittsburgh	70	35	1	.665

3X COACH OF THE YEAR

The Associated Press has named Bill Belichick the NFL's Coach of the Year in 2003, 2007 and 2010. He joined Don Shula (four-time winner) and Chuck Knox as the only three-time winners.

ABOVE THE CENTURY MARK

Bill Belichick has an overall record of 313-151, 162 games above the .500 mark. Belichick, Don Shula and George Halas are the only coaches with 100 more wins than losses.

COACHES WITH 100 OR MORE WINS THAN LOSSES

Head Coach	Team(s)	W	L	T	Wins above .500
Don Shula	BLT/MIA	347	173	6	174
George Halas	Chicago	324	151	31	173
Bill Belichick	CLE/NE	313	151	0	162

500+ FOR 3 STRAIGHT YEARS

Coach Belichick became the first head coach in NFL history to lead his team to three straight 500-point seasons (2010-12) and four overall (2007-589, 2010-518, 2011-513 and 2012-557). St. Louis was the only other team to have done it three times (1999-526, 2000-540, 2001-503).

BILL BELICHICK'S 500-POINT SEA	ASONS
--------------------------------	-------

Season	Points Scored
2007	
2010	
2011	
2012	

TWO DECADES WITH THE PATRIOTS

The 2021 season is Bill Belichick's 22nd year as head coach of the New England Patriots. He is one of seven to coach one team for at least 20 years.

20 YEAR HEAD COACHES WITH ONE TEAM

Head Coach	Years with Team
George Halas	
Curly Lambeau	
Tom Landry	
Don Shula	
Chuck Noll	
Steve Owen	
Bill Belichick	22 with New England

BETTER THAN AVERAGE

Coach Belichick led the Patriots to 19 straight seasons with a winning record (2001-19), second all-time behind Tom Landry, whose Dallas Cowboys accomplished the feat 20 straight seasons.

MOST CONSECUTIVE SEASONS WITH A WINNING RECORD

Head Coach	Team	Years
Tom Landry	Dallas	20 – 1966-85
Bill Belichick	New England	19 – 2001-19
Curly Lambeau	Green Bay	14 – 1934-47
Curly Lambeau	Green Bay	12 – 1921-32
George Halas	Chicago	10 – 1933-42
John Madden	Oakland	10 – 1969-78

DOUBLE-DIGIT WINS

Coach Belichick led New England to 17 consecutive seasons with at least 10 wins, an NFL record.

MOST CONSECUTIVE 10-WIN SEASONS

Team	Years	Consec. Seasons w/10+ Wins
New England	2003-19	
San Francisco	1993-98	
Indianapolis	2002-10	9
Dallas	1975-81	7

DIVISIONAL SUCCESS

HIGHEST WIN PCT. VS. DIVISION OPPONENTS (SINCE 1970 - MINIMUM 60 GAMES)

Head Coach	Team(s)	W	L	T	Win Pct.
George Allen	LAR/WAS	42	18	2	.700
Mike Tomlin	Pittsburgh	58	26	1	.688
Bud Grant	Minnesota	69	31	1	.688
Tom Landry	Dallas	101	46	0	.687
Bill Belichick	CLE/NE	112	52	0	.683

MOST WINS VS. DIVISION OPPONENTS SINCE 1970

Head Coach	Team(s)	Wins vs. Div. Opponents
Don Shula	Miami	
Bill Belichick	CLE/NE	
Tom Landry	Dallas	
Dan Reeves	DEN/NYG/	ATL95
Marty Schottenheimer	CLE/KC/SE	0/WAS95



K INELOUN ADHOLO



A DEEP THREAT

• WR Nelson Agholor finished second in the NFL in 2020 by averaging a career-high 18.7 yards per reception.

2020 NFL YARDS PER RECEPTION LEADERS (MINIMUM 30 RECEPTIONS)

	Player	Team	Rec.	Yds.	Avg.
1. M. Valdes-Scantling	Green Bay	33	690	20.9	
2. Nelson Agholor	Las Vegas	48	896	18.7	
3. DJ Moore	Carolina	66	1,193	18.1	
4. Gabriel Davis	Buffalo	35	599	17.1	
5. Breshad Perriman	N.Y. Jets	30	505	16.8	

RB BRANDON **BOLDEN**

JERSEY SWAP

• Heading into his 9th season in the league. *If* 3 i ndon 2000 innovement. Instead of wearing the familiar No. 38 that he wore previously with New England is well as his one season in Miami in 2018, he will be moving forviard in jersey number 25.

• The reason behind the move is in honor of his grandfather Frank Pitts, who wore that number during his time as a pro football player during his 10 seasons with the Kansas City Chiefs, Cleveland Browns and Oakland Raiders.

• "So I was asked 'Why did I change my number?' Well, long story short my grandfather wore it for 11 years and I thought it would be



best that he at least saw his oldest grandson play in the sam number he played in, even though it's the NFL now and not the . FL he remembers," Bolden said.

• Pitts was part of the Kansas City Chiefs team that won Super Bowl V and played in the first Super Bowl.

OL TRENT **BROWN**

BACK IN NEW ENGLAND

• When the Patriots acquired Trent Brown in 2021 via trade for the second time, he became the fourth NFL player since 1980 to be traded to the same team multiple times.

PLAYERS TRADED MULTIPLE TIMES TO SAME TEAM

(SINCE 1980)				
PLAYER	TEAM	TRADE #1	TRADE #2	
Walter White	Arizona	1980	1980	
Mark Hermann	Indianapolis	1983	1988	
Jerome Harrison	Philadelphia	2010	2011	
Trent Brown	New England	2018	2021	



RB DAMIEN **HARRIS**

WHAT TO LOOK FOR IN 2021

• Damien Harris averaged 5.04-yards per carry (137 rushing attempts for 691 yards) in 2020, becoming the fourth Patriots player to finish with at least a 5.0-yard average (minimum 100 attempts) in a season. The best back-to-back average in team history was Craig James with a 4.9 average in 1984 followed by a 4.7-yard average in 1985.

BETTER THAN AVERAGE

• Harris averaged 5.04-yards per carry (137 rushing attempts for 691 yards) in 2020. Four other Patriots have finished with at least a 5.0-yard average (minimum 100 attempts) in a single season. Harris finished 2020 with the fourth-highest single-season rushing average in team history.

HIGHEST RUSH AVERAGE IN A SEASON/PATRIOTS HISTORY (MINIMUM 100 ATTEMPTS)

Player	Season	Attempts	Yards	Average
Don Calhoun	1976	129	721	5.59
Mosi Tatupu	1983	106	578	5.45
LeGarrette Blount	2013	153	772	5.05
Damien Harris	2020	137	691	5.04
Carl Garrett	1969	137	691	5.0

PATRIOTS OFFENSIVE NOTES

QB MAC **Jones**

HIGH COMPLETION PCT.

• New England Patriots 2021 first-round draft pick Mac Jones made his first NFL start in the season-opener vs. Miami on Sept. 12 and completed 29-of-39 passes for 281 yards with one touchdown for a completion percentage of 74.4. That is the fourth-highest completion percentage by a rookie in Week 1 since 1970 (min. 10 attempts).



Date	Player			
Att.	Comp.			
PCT.				
09/08/2019	Gardner Minshew (Jacksonville)	25	22	.880
09/13/2015	Marcus Mariota (Tennessee)	15	13	.867
J9/10/2018	Sam Darnold (New York Jets)	21	16	.762
09/12/2021	Mac Jones (Patriots)	39	29	.744
09/05/1993	Rick Mirer (Seattle)	27	20	.741

MAC JONES - FIRST NFL QB WITH 70-PLUS COMPLETION PERCENTAGE IN FIRST TWO GAMES

Jones followed a 74.4 completion percentage in the opener against Miami by completing 73.3 percent of his passes (22-of30 passes) for 186 yards at the NY Jet. He is the first quarterback with a 70-plus completion percentage in each of his first two games (min. 10 attempts in each game). He has now completed over 70 percent of his passes in four of his first five NFL games.

JONES COMPLETES 19 CONSECUTIVE PASSES TO TIE TEAM MARK

Jones completed 19 straight passes during a stretch from the second quarter to the fourth quarter vs. Tampa Bay on Oct. 3, tied for the longest streak in team history. Tom Brady had a streak of 19 consecutive passes in Week 1 of the 2015 season vs. Pittsburgh on Sept. 10, 2015. The streak of 19 consecutive completions is the most by a rookie in 30 years.

WR JAKOBI MEYERS

WHAT TO LOOK FOR IN 2021

• WR Jakobi Meyers (116 receptions for 1,390 yards) has the most career receptions and receiving yards by any undrafted Patriots receiver that began his career with the team. His 59 receptions for 729 yards in 2020 were also the most in a single season by a rookie free agent that was originally signed by the team. He will look to add to that total during the 2021 season.

A SPECIAL BIRTHDAY PERFOR-MANCE

• Meyers set career highs on his 24th birthday (11/09/20) with 12 receptions for 169 yards in a win over the New York Jets. The 12 receptions were the most by a Patriot since Julian Edelman caught 13 passes at Miami on Dec. 15, 2013.

MEYERS MAKES HIS MARK

• Meyers has the most receptions and receiving yards for any undrafted player who signed with the Patriots as an undrafted free agent.

MOST RECEPTIONS & YARDS BY AN UNDRAFTED PATRIOT

Player	Seasons	Rec.	Yds	Avg.	TDs
Jakobi Meyers	2019-21	116	1,390	12.0	0
Brandon Bolden	2012-17, 19	56	484	8.6	3
Will Moore	1995-96	46	539	11.7	1
Ray Crittenden	1993-94	44	672	15.3	4
Kenbrell Thompkins	2013-14	38	519	13.7	4

MOST RECEPTIONS & YARDS BY AN UNDRAFTED PATRIOT

(SINGLE SEASON)					
Player	Season	Rec.	Yds	Avg.	TDs
Jakobi Meyers	2020	59	729	12.4	0
Will Moore	1995	43	502	11.7	1
Kenbrell Thompkins	2013	32	466	14.6	4
Ray Crittenden	1994	28	379	13.5	3
Jakobi Meyers	2019	26	359	13.8	0

MEYERS USING HIS ARM

• Meyers threw two touchdown passes in 2020. He completed a 24yard touchdown pass to RB Rex Burkhead vs. Baltimore (11/15) and a 19-yard touchdown pass to QB Cam Newton vs. N.Y. Jets (1/3). Overall, Patriots wide receivers completed four passes in 2020. WR Julian Edelman also completed two passes. The four pass completions by wide receivers are the most in team history. They had two in 1979, '80, '18 and '19.

MULTIPLE TDS FROM JAKOBI

• Meyers (two touchdown passes) became the third Patriots wide receiver to throw a touchdown pass under head coach Bill Belichick. David Patten threw a 60-yard touchdown pass on Oct. 21, 2001, at Indianapolis and WR Julian Edelman threw a 15-yard touchdown pass to WR Phillip Dorsett at Philadelphia on Nov. 17, 2019.

JAKOBI JOINS ELITE CLUB

• Meyers, who threw touchdown passes in Weeks 10 and 17 in 2020, became the fourth wide receiver with two touchdown passes in a single season in the Super Bowl era, joining Rod Gardner (2003), Antwaan Randle El (2010) and Odell Beckham Jr. (2018).

JAKOBI MEYERS COMPLETES TWO PASSES IN ONE GAME

• Meyers completed two passes vs. Tampa Bay on Oct. 3, 2021. He caught a backwards pass from QB Mac Jones and then threw across the field to RB Brandon Bolden, who managed a 15-yard gain in the second quarter. He completed a 30-yard pass to WR Nelson Agholor in the fourth quarter on a flea flicker. The only other wide receiver to complete two passes in single game for New England was Julian Edelman vs. Denver on Oct. 18, 2020. The only other non-quarter-backs to complete two passes in a game for New England were running backs – Dick Christy on Nov. 18, 1960 vs. Dallas Texans and Andy Johnson on Sept. 6, 1981 vs. Baltimore Colts.

PERFECT PASSER RATING

• Meyers has completed 4-of-4 passes for 88 yards with two touchdown passes for a perfect 158.3 passer rating in his career.

MEYERS PASSES = REGULAR SEASON

- Nov. 15, 2020 vs. Baltimore 1-for-1 for a 24-yard touchdown to RB Rex Burkhead (second quarter)
- Jan. 3, 2021 vs. N.Y. Jets 1-for-1 for a 19-yard touchdown to QB Cam Newton (third quarter)
- Oct. 3, 2021 vs. Tampa Bay 2-for-2 for 45 yards (15 yards to RB Brandon Bolden (second quarter) and 30-yards to WR Nelson Agholor (fourth quarter).

PATRIOTS OFFENSIVE NOTES

POSITIONAL SWITCH AND A CHANCE MEETING

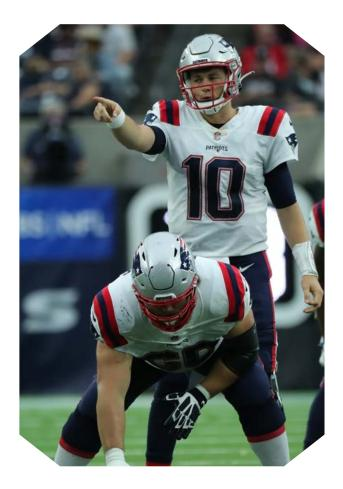
- Jakobi Meyers and Cam Newton were teammates in 2020, but the wide receiver and former quarterback looked up to Newton and had a chance meeting with him while at an impressionable age. "When I was younger in high school, I made [Newton's] 7-on-7 team – his all-star team – and we traveled to Florida to play in a league," Meyers said. "We ended up losing, but it was still a great experience. It was a good experience to meet Cam when I was very young. A lot of guys where I come from look up to him, so that was definitely a once-in-a lifetime opportunity for me."

G SHAQ **Mason**

A FAMOUS NAMESAKE

• A noted sports fan and basketball enthusiast, Shaq's mother, Alicia McGuire, named her son Shaquille Olajuwon Mason in 1993 after her two favorite NBA stars at the time, Shaquille O'Neal and Hakeem Olajuwon. The Tennessee native had the opportunity to meet one of his namesakes at a Memphis Grizzlies game while O'Neal was a member of the Miami Heat, receiving a special meet-and-greet and having his jersey signed.







PATRIOTS DEFENSIVE NOTES

LB JA'WHAUN BENTLEY

2020 ACCOMPLISHMENTS

- LB Ja'Whaun Bentley set single-season career-highs with 91 tackles and $1\!\!\!/_2$ sacks in 2020.



Ja'Whaun and his family were homeless starting his freshman year of high school, living with one set of grandparents, then the other, then an aunt. Ja'Whaun and his brother slept on couches and floors at times over the course of several years. Once Ja'Whaun entered the NFL, he was able to secure permanent housing for his family.

LB DONT'A HIGHTOWER

WINNER ON MULTIPLE LEVELS

 Dont'a Hightower (three Super Bowl championships and two national titles at Alabama) and Russell Maryland (two national championships at Miami and three Super Bowl Championships with Dallas) are the only two players in NFL history with at least two national championships and two Super Bowl wins.

MR. FEBRUARY

- Hightower has made two Super-Bowl altering plays during his career and was part of a record-setting performance in another. Head coach Bill Belichick referred to Hightower as "Mr. February" at the team's Super Bowl LIII ring ceremony.
- In Super Bowl XLIX vs. Seattle, Hightower made a crucial tackle on Seahawks RB Marshawn Lynch at the 1-yard line the play before CB Malcolm Butler intercepted Seattle QB Russell Wilson to seal the victory in the waning moments.
- New England trailed the Atlanta Falcons, 28-12, midway through the fourth quarter when Hightower stripsacked Falcons QB Matt Ryan at the Atlanta 25-yard line. The fumble was recovered by the Patriots and the turnover led to a touchdown that helped spark the record comeback in Super Bowl LI.



 Led a defensive unit in the Super Bowl LIII win over the L.A. Rams (2/3/19). Hightower recorded two sacks and a pass defensed as part of a stifling defense that became the second team in Super Bowl history to hold its opponent to just three points.

DB J.C. JACKSON

WHAT TO LOOK FOR IN 2021

- J.C. Jackson led the Patriots with nine interceptions in 2020. Asante Samuel set the team record for most interceptions in consecutive seasons with 16. Samuel picked off 10 passes in 2006 and six in 2007.
- Jackson has 19 interceptions since 2018, tied for the most in the NFL over that span with the Miami's Xavien Howard.



 Jackson led the NFL with 11 takeaways in 2020. From 2019-20, Jackson had a total

of 16 takeaways, tied with Ron Hall (1963-64) and Asante Samuel (2006-07) for the best two-year total in New England. The Patriots record for most takeaways in a three-year span is 22 by Ron Hall (1964-66 - (20 interceptions in two fumble recoveries).

ACTION JACKSON

• J.C. Jackson is tied with Miami's Xavien Howard for the most interceptions since he entering the NFL as a rookie free agent in 2018 with a total of 19 interceptions. He has three games with two interceptions, most recently at the New York Jets on Sept. 19, 2021. Jackson led the NFL in 2020 with 11 total takeaways (nine interceptions and two fumble recoveries).

MOST INTERCEPTIONS SINCE 2018

Player	Team	Interceptions
J.C. Jackson	New England	19
Xavien Howard	Miami	
Tyrann Mathieu	HOU/KC	14
Justin Simmons	Denver	13
Quandre Diggs	DET/SEA	
Marcus Peters	LAR/BAL	

EXCLUSIVE INT CLUB

• Jackson became the fifth Patriot and first since Asante Samuel (2006-07) to net at least five interceptions in consecutive seasons. Jackson totaled five interceptions last year and had nine in 2020. He is the only NFL player to have at least five picks in the last two seasons.

MOST CONSECUTIVE SEASONS WITH 5+ INTERCEPTIONS

Player	INTs (Year)	INTs (Year)	INTs (Year)
Ron Bolton	6 (1973)	7 (1974)	5 (1975)
Mike Haynes	8 (1976)	5 (1977)	6 (1978)
J.C. Jackson	5 (2019)	9 (2020)	
Raymond Clayborn	5 (1979)	5 (1980)	
Asante Samuel	10 (2006)	7 (2007)	

JACKSON SETS TEAM PICK RECORD

• Jackson set a team record in the win over Baltimore (11/15) with an interception in his fifth consecutive game. Devin McCourty and Mike Haynes held the previous record with picks in four straight games.

MOST CONSECUTIVE GAMES WITH AN INT IN PATRIOTS HISTORY

5- J.C. Jackson (10/18/20 – 11/15/20)

4- Devin McCourty (09/08/19 – 09/29/19) 4 - Mike Haynes (11/07/76-11/28/76)

JACKSON TAKETH AWAY

• With fumble recoveries in back-to-back contests in Weeks 3 & 4, followed by an interception in five consecutive games, Jackson had a takeaway in seven straight contests in 2020. That mark is a franchise record and is one short of the NFL record for most consecutive games with a takeaway.



MOST CONSECUTIVE GAMES WITH A TAKEAWAY

(SINCE 1970 MERGER)

Player	Team	Season	Games
Mark Murphy	Washington	1980	8
Al Richardson	Atlanta	1981	8
J.C. Jackson	New England	2020	7
Chris Dishman	Houston Oilers	1991	7

J.C. HAS TAKEAWAY RECORD UNDER BELICHICK

• DB Ron Hall set a Patriots franchise record in 1964 with 13 takeaways (11 interceptions & two fumble recoveries) in a single season. J.C. Jackson recorded nine interceptions and recovered two fumbles for an NFL-leading 11 takeaways in 2020. He passed CB Asante Samuel (10 interceptions) for the record for most takeaways in a single season under Bill Belichick as Patriots head coach. His nine interceptions were tied for third-most in a single season in team history.

MOST TAKEAWAYS BY A PATRIOT UNDER BILL BELICHICK

Player	Year	Takeaways	Interceptions	Fumble Recoveries
J.C. Jackson	2020	11	9	2
Asante Samuel	2006	10	10	0
Kyle Arrington	2011	8	7	1

MOST INTS IN A SINGLE SEASON IN PATRIOTS HISTORY

Player	Season	Interceptions
Ron Hall		11
Asante Samuel		10
J.C. Jackson		9
Ty Law		9
Ronnie Lippett		8
Mike Haynes	1976	8

J.C. JACKSON HAS A PICK AGAINST JETS FOR THIRD STRAIGHT GAME

J.C. Jackson registered his first interception of the 2021 season when he intercepted a Zach Wilson pass in the first quarter to give the Patriots a first down at the Jets 35-yard line. It was his third straight pick against the Jets after intercepting a pass in both Jets games in 2020. The last player to have to have interceptions in three straight games against the Jets was Patriots safety Lawyer Milloy in 1998-99.

JACKSON HAD TWO PICKS IN A GAME FOR THIRD TIME IN HIS CAREER

Jackson had a second pick later in the second quarter. It is the third time in his career that he has had two interceptions in a game. He had two picks at Buffalo on Sept. 29, 2019 and two picks at Cincinnati on Dec. 15, 2019.

LB MATTHEW JUDON

REPRESENTING FAMILY

• Matthew Judon wore jersey #99 during his five seasons with the Baltimore Ravens but chose jersey #9 upon joining New England in 2021.

• Said Judon, "I'm one of 10 children, so I got nine siblings. Every time I go out there, I represent them. I like nine. That's one of the reasons I rock it. Ninety-nine was taken, so I chose to use the new rule and getting on it."



DB DEVIN McCOURTY

WHAT TO LOOK FOR IN 2021


Devin McCourty is sixth all-time in New England history with 35 total takeaways. He needs five total takeaways to join Raymond Clayborn (44), Fred Marion (42) and Ty Law (40) as the only players in team history with 40 total takeaways.



- McCourty enters 2021 tied with Ty Law for second-most Pro Bowl invitations as a Patriots defensive back with four. Only CB Mike Haynes (6) had more Pro Bowl nods as a Patriots defensive back.
- McCourty tied for fourth in the NFL with five interceptions in 2019, his third career season with five-plus interceptions. That mark tied Marcus Peters and Earl Thomas for most seasons with five-plus interception seasons since 2010. Additionally, McCourty's 28 regular season interceptions since he entered the league in 2010 are tied for the sixth-most in the NFL over that span.
- McCourty has played in 176 career regular season games. If he plays in all 16 games in 2021 he will have played in the 10th-most games in New England history.

2021 ACCOMPLISHMENTS

- McCourty had his first pick of the season at the NY Jets (9/19) and moved into a tie for third place on the Patriots all-time interception list with Ron Hall, Roland James and Fred Marion with 29, behind Ty Law (36) and Raymond Clayborn (36).
- McCourty now has 515 interception return yards in his regular season career and became the third Patriot with 500 return yards at the NY Jets (9/19).



PATRIOTS DEFENSIVE NOTES

NFL INTERCEPTION LEADERS SINCE 2010

Player	Team(s)	Interceptions
Richard Sherman	SEA/SF/TB	
Reggie Nelson	CIN/OAK	
Marcus Peters	KC/LAR/BAL	
Earl Thomas III	SEA/BAL	
Devin McCourty	New England	29
Joe Haden	CLE/PIT	
Patrick Peterson	Arizona/Minnesota .	
Harrison Smith	Minnesota	
Brent Grimes	ATL/MIA/TB	
Aqib Talib	.TB/NE/DEN/LAR/MIA	
Janoris Jenkins	NY Giants/Stl/NO/TEN	1

MOST TAKEAWAYS IN PATRIOTS HISTORY

Player	Total Takeaways
Raymond Clayborn	
Fred Marion	
Ty Law	
Roland James	
Devin McCourty	35 (29 INT, 6 opp rec)
Mike Haynes	

THE MOST IMPORTANT ABILITY IS AVAILABILITY

• McCourty has played the most defensive snaps since he entered the NFL in 2010 with 10,776 defensive snaps. Malcolm Jenkins (New Orleans and Philadelphia) is second with 10,733 defensive snaps.

McCOUR-TD

• McCourty has four career touchdowns following return of a blocked field goal for a touchdown at L.A. Chargers (12/6/20) and his 43-yard interception return for a touchdown at Seattle (9/20/20). McCourty also had an 84-yard interception return for a touchdown at Buffalo in 2018 and a 104-yard kickoff return vs. N.Y. Jets in 2012.

DOUBLE TROUBLE

• After being selected by the Patriots in the first round of the 2010 NFL Draft, Devin McCourty became part of a select group in league history. McCourty's identical twin brother, Jason, joined the Patriots in 2018 (now with Miami). The two became the 12th set of twins to play in the NFL. In the 2018 season opener, Devin and Jason became the first set of twins to play together on the same NFL team since 1926 when Gene and Tom Golsen suited up together for the Louisville Colonels.

• Devin became the second twin to suit up for the Patriots, after CB Kato Serwanga was a member of the team from 1998-2000. His twin brother, Jason, played for San Francisco and Minnesota from 1999-2001. According to McCourty's mother, the two can only be told apart by tiny scars on their faces left by chickenpox.

IN GOOD COMPANY

• Devin McCourty earned Associated Press All-Pro Second Team honors at safety in 2013 and 2016. He also earned Second Team All-Pro Honors as a rookie in 2010 when he played cornerback. McCourty joined Pro Football Hall of Famers Rod Woodson and Ronnie Lott as the only NFL players to earn All-Pro honors at both safety and cornerback.

BROTHERS IN ARMS

• Devin and Jason McCourty have seen first-hand the effects of sickle cell disease. Both their aunt and uncle lived with the disease while their father carried the trait. Devin and Jason partnered with Embrace Kids Foundation to form their own "Tackle Sickle Cell" campaign aiming to educate the public, increase blood donations and raise money and awareness for the fight against sickle cell disease. Devin's work with the local Boston Children's Hospital has helped advance research of the disease with doctors now as close as they've ever been to a cure.



DB ADRIAN **Phillips**

VERSATILITY

 "I'm one of the guys that when you ask me what position I play, I say 'defense.' I want to be able to line up everywhere, and most importantly, I want to be able to produce everywhere."

• Began his career in 2014 in San Diego focusing on special teams and was selected to his first Pro Bowl in 2018 as a special teamer.



• Started all 16 games at safety last year for the Patriots and led the team in tackles with a career-high 107.

 \bullet Of his 746 snaps last season, Phillips saw 473 snaps in the box and 163 snaps off the edges.

2020 TEAM TACKLE LEADERS

Player	Total Tackles
Adrian Phillips	
Ja'Whaun Bentley	
Jonathan Jones	
Devin McCourty	
Kyle Dugger	64

PATRIOTS SPECIAL TEAMS NOTES

P JAKE **Bailey**

BAILEY SETS TEAM RECORD

• Jake Bailey finished first in the NFL with 45.6 net yards per punt in 2020, a new single-season team record. The previous record was 41.5 by Zoltan Mesko in 2011. His gross punt average of 48.7 is also a team record, besting the 46.5 gross average by Mesko in 2011. His 45.6 net yards per punt is second all-time in NFL history in a single season to the 46.0 net average by Johnny Hekker in 2016 with the Rams.

DIMINISHING [PUNT] RETURNS

• Bailey's punting in 2020 allowed a total of just 71 punt return yards on 12 returns. It is the fewest punt return yards allowed by the Patriots in team history and the sixth-fewest punt return yards allowed in a season in NFL history. The 12 punt returns allowed are second in NFL history and team history to the 11 by New England in 2008.

FEWEST PR YARDS ALLOWED IN A 16-GAME SEASON

Season	Team	PR Yards Allowed
2020	New Orleans	46
2008	Atlanta	49
1991	Buffalo	53
1997	Atlanta	55
2018	New Orleans	60
2020	New England	71

FEWEST PR YARDS ALLOWED IN TEAM HISTORY

Season	PR Yards Allowed	
2020		
2007		
2017		
2001		
2016		
1973		

FEWEST PUNT RETURNS ALLOWED IN A 16-GAME SEASON

Season	Team	Punt Returns Allowed	
2008	New England	11	
2020	New England	12	
2018	New Orleans	12	
2018	L.A. Rams	12	
2007	New England	14	

DB JUSTIN **Bethel**

WHAT TO LOOK FOR IN 2021

• Justin Bethel has reached double-digit special teams tackles in each of his nine NFL seasons, and will try to reach 10 straight in 2021. Bethel led the team with 14 special teams tackles in 2020.



WR GUNNER OLSZEWSKI

WHAT TO LOOK FOR IN 2021

• Gunner Olszewski will attempt to become the first New England player to lead the NFL in two straight years in punt return average and the first NFL player to do so since Devin Hester led the NFL in 2010 and 2011.

• Olszewski will look to become the first NFL player to average 17.0-yards per punt return or more in back-to-back seasons. Devin Hester owns the best mark with a 17.1-yard average in 2010 followed by 16.2yard average in 2011.



PUNT RETURN RECORD

• WR Gunner Olszewski finished first in the NFL with a 17.3-yard punt return average (20 returns for 346 yards and one touchdown) in 2020. It is the highest return average in Patriots history and the second-highest in the NFL since 1970. Julian Edelman had the highest average in a season at 15.5 in 2012. Olszewski is the fourth Patriots player to lead the league in punt return average. Danny Amendola led the NFL with a 12.0-yard average in 2015, Troy Brown led in 2001 with a 14.2-yard average and Irving Fryar tied for the NFL lead with a 14.1-yard average in 1985.

HIGHEST PUNT RETURN AVERAGE IN A SINGLE SEASON (SINCE 1970 MERGER) (MIN. 20 RETURNS)

Player	Team	Season	PR Avg.
Leodis McKelvin	Buffalo	2012	18.7
Gunner Olszewski	New England	2020	17.3
Devin Hester	Chicago	2010	17.1

OLSZEWSKI SCORES FIRST NFL TD ON A PUNT RETURN

• WR Gunner Olszewski scored his first NFL touchdown on a 70-yard punt return at the L.A. Chargers on Dec. 6, 2020. It was the first punt return for a touchdown for New England since WR Julian Edelman returned a punt 84 yards vs. Denver on Nov. 2, 2014. Olszewski's return came on the heels of an 82-yard punt return for a touchdown that was called back due to a penalty in the previous game.

NO. 2 ON SINGLE GAME LIST

• Olszewski finished with 145 punt return yards in the win at the L.A. Chargers (12/6/20), the second-most ever by a Patriot in a single game.

MOST PR YARDS IN A SINGLE GAME IN PATRIOTS HISTORY

Player	Game	PR Yards
Mike Haynesvs	Buffalo - Nov. 7, 1976	156
Gunner Olszewski at L.A	. Chargers - Dec. 6, 202	20145

GUNNER GOES LONG TWICE

• Olszewski scored on a 70-yard punt return touchdown and had a 61yard return in the Patriots win at the L.A. Chargers on Dec. 6, 2020. He is the first player in Patriots history with two punt returns of at least 60 yards in a single game and the first NFL player to do so since Indianapolis RB Nyheim Hines had 84 and 71-yard punt return touchdowns vs. Carolina on Dec. 22, 2019. Before Olszewski, the two longest punt returns in a single game for the Patriots was Julian Edelman on Nov. 18, 2012, vs. Indianapolis with a 68-yard punt returned for a touchdown and a 49-yard return. **PATRIOTS** SPECIAL TEAMS NOTES

MULTIPLE LONG PUNT RETURNS IN A SINGLE GAME IN PATRIOTS HISTORY

Player	Opponent	Date	PR Yards	Returns
Gunner Olszewski	at L.A. Chargers	12/6/20	131	70t, 61
Julian Edelman	vs. Indianapolis	11/18/12	117	68, 49

GAME BALL TO GUNNER

• Olszewski scored his first touchdown reception on a career-long 38yard pass in the win at the L.A. Chargers on Dec. 6, 2020. Olszewski joined Julian Edelman (vs. Denver in 2014 and vs. Indianapolis in 2012), Stanley Morgan (vs. Baltimore in 1979) and Irving Fryar (vs. Indianapolis in 1985) as the only Patriots with a punt returned touchdown and a touchdown reception in the same game.

WR MATTHEW SLATER

WHAT TO LOOK FOR IN 2021

• Matthew Slater has earned an NFL record nine special teams Pro Bowl invitations and will look to add to that in 2021.



Slater entered his 14th season with the Patriots in 2021, tied with Stephen Gostkowski, Bruce Armstrong and Steve Nelson for the fourthmost in team history, behind the 15 by Troy Brown and Julius Adams, the 16 by Steve Grogan and the 20 by Tom Brady.

Slater has played in 193 regular season games. If he plays in all 16 games in 2021 he will reach 205, the fourth-most in team history and will be one of five players to play in 200 regular season games for the Patriots.

2020 ACCOMPLISHMENTS

Slater earned his ninth Pro Bowl invitation in 2020, extending his NFL record for most Pro Bowl selections as a special teamer. Slater is now tied with John Hannah (1976, 78-85) for second-most Pro Bowl selections as a Patriot with nine. Tom Brady holds the franchise record with 14.

LIKE FATHER LIKE SON

Slater is one of 10 sons of Hall of Fame members to be drafted in NFL history.

HALL OF FAME FATHERS WITH SONS DRAFTED IN THE NFL

Jackie Slater (class of 2001) – son, Matthew Slater (NE)

Bobby Bell (class of 1983) – son, Bobby Bell (NYJ) Tony Dorsett (class of 1994) – son, Anthony Dorsett (HOU) Bob Griese (class of 1990) – son, Brian Griese (DEN) Russ Grimm (class of 2010) – son, Cody Grimm (TB) Howie Long (class of 2000) – sons Chris Long (STL) and Kyle Long (CHI) Bruce Matthews (class of 2007) – son, Jake Matthews (ATL) Don Shula (class of 1997) – son, Mike Shula (TB) Kellen Winslow (class of 1995) – son, Kellen Winslow (CLE)

PRO BOWL RECORD



Slater has earned nine Pro Bowl invitations (2011-17, 19-20) as a special teams player. He passed Steve Tasker (1987, 90-95) for the most special teams Pro Bowl honors in NFL history last year. Slater is also the only special teams player to earn seven consecutive Pro Bowls, which he did from 2011-17.

ALL-STAR COMBINATION

• Slater was voted to the Pro Bowl for seven straight seasons from 2011-17 and two more from 2019-20. Those nine selections are two more than the seven that his father earned with the L.A. Rams. The Slater family's 16 combined Pro Bowls are the second-most among father-son contingents to have been voted to at least one Pro Bowl each.

MOST FATHER AND SON PRO BOWL SELECTIONS Players Pro Bowls

Jackie (7) and Matthew Slater (9)	
Archie (2), Peyton (14) and Eli Manning (4)	20

ELECTED TEAM LEADER

• Slater has been named to nine Pro Bowls (2011-17, 19-20) for his special teams work, but perhaps more revealing of his value to New England is the fact that he was elected a captain by his teammates for the 11th straight season in 2021.

The special teams ace shared what it means to be a captain with high school football players in a story published by *The Boston Globe*. "You have to be able to put others before yourself. Being a captain and leadership is about serving, and to me, that means a great deal of sacrifice – putting aside personal agendas for the greater common goal. Leadership is equated with sacrifice. I think you have to be willing to do whatever it takes for the unit to succeed. I think you need to lead by example. A lot of times, it's about what you do, not what you say."

SLATER'S EMERGENCE WAS SPECIAL

• Bill Belichick acknowledged Matthew Slater's role as a gunner on special teams: "Matt is one of the best in the league," Belichick said. "Any time the punt return team has to double somebody, that makes it one less guy they can use somewhere else in the return. He almost always draws two guys out there unless they're in an eight-man rush. Most of the time, there's two guys out there — fourth-and-short, where they're trying to protect the box — but he draws a lot of double teams, and deservedly so. He does an outstanding job of covering punts."


SLATER'S SCORE

• During a 2007 game against Arizona State, UCLA's Matthew Slater returned a kickoff 89 yards for the final touchdown of his collegiate career. In the Patriots 16-10 win over Buffalo on Sept. 29, 2019, DB J.C. Jackson blocked a punt, which Slater returned 11 yards for his first NFL touchdown, 12 seasons after his last touchdown.



PATRIOTS SPECIAL TEAMS NOTES

K NICK FOLK



LOCAL LINEAGE

Nick Folk's mother is a direct descendant of William Bradford, a founder, settler and long-time governor of the Plymouth Colony settlement. Bradford was also a passenger on the *Mayflower*'s original voyage to America.

FOLK HERO

Folk kicked his second game-winning field goal as time expired in 2020, connecting on a 50-yard field goal against Arizona (11/29/20)

to give the Patriots a 20-17 win. He had a 51-yard game-winning field goal as time expired at the New York Jets on Nov. 9, 2020 to give the Patriots a 30-27 victory. He is the first NFL kicker with two game-winning field goals as time expired in a single season. Overall, he has three-game-winning field goals as time expired. He also kicked a 53-yard field game-winning field goal as time expired at Buffalo on Oct. 8, 2007, when he was a rookie with the Dallas Cowboys.

FOLK DIGS THE LONG BALL

Folk's 50-yard game-winning field goal vs. Arizona (11/29/20) was the second-longest game-winning field goal with no time left in Patriots history, behind the 51-yarder he hit at N.Y. Jets (11/9). The previous long was 48 yards by Adam Vinatieri in Super Bowl XXXVI vs. the St. Louis Rams.

NICK FOLK SETS TEAM RECORD FOR CONSECUTIVE FIELD GOALS

K Nick Folk set the team record with 33 consecutive field goals after connecting on field goals of 46, 49, 32 and 26 yards at the New York (9/19/21) and extended that mark to 36 straight field with a 27-yarder vs. Tampa Bay before missing a 56-yarder in the fourth quarter. He passed Stephen Gostkowski, who connected on 31 straight field goals. After missing his first two field goals of the 2020 season, he kicked 36 straight field goals. Folk's previous longest streak was 23 straight field goals in 2013 when he played for the New York Jets. The NFL record is 44 straight field goals by Adam Vinatieri.

MOST CONSECUTIVE FIELD GOALS/PATRIOTS HISTORY

- 36 Nick Folk
- 31 Stephen Gostkowski
- 25 Adam Vinatieri
- 23 Adam Vinatieri
- 21 Stephen Gostkowski

MOST CONSECUTIVE FIELD GOALS/NFL HISTORY

Field Goals	Player	Team	Year
44	Adam Vinatieri	Indianapolis	2015-16
42	Mike Vaderjagt	Indianapolis	2002-04
40	Gary Anderson	SF/MIN	1997-98
37	Graham Gano	New York Giants	2020-2021
37	Jason Myers	Seattle	2019-2021
36	Nick Folk	Patriots	2020-2021
36	Matt Stover	Baltimore	2005-2006
35	Justin Tucker	Baltimore	2015-16
35	Adam Vinatieri	Indianapolis	2013-14
33	Robbie Gould	San Francisco	2017-18
33	Justin Tucker	Baltimore	2013



PATRIOTS PLAYOFF NOTES

ALL-TIME PLAYOFF RESULTS

The Patriots have compiled a 37-21 record in their 58 playoff games and their .638 playoff winning percentage is the best in NFL history among teams that have played at least 15 postseason games.

PATRIOTS PLAYOFF RECORD BY ROUND

Round	Record
First Round*	0-1
Wild Card Round	
Divisional Round	16-6
AFC Championship	11-4
AFL Championship	0-1
Super Bowl	6-5
Total	37-21

*1982 Strike Season

ALL-TIME BEST NFL PLAYOFF RECORDS

(MINIMUM 15 POSISEASON GAMES)				
Team	Wins	Losses	Win Pct.	
New England	37	21	.638	
San Francisco	32	21	.604	
Green Bay	36	24	.600	
Baltimore	16	11	.593	
Pittsburgh	36	26	.581	
OAK/L.A. Raiders	25	19	.568	
Dallas	35	28	.556	

MOST POSTSEASON WINS ALL-TIME

Team	Wins
New England Patriots	37
Green Bay Packers	36
Pittsburgh Steelers	
Dallas Cowboys	35
San Francisco 49ers	32
Oakland Raiders	25

PATRIOTS IN THE PLAYOFFS

The Patriots have qualified for the playoffs 27 times in their 60-year history. Twenty-one of those playoff berths have come in the 27 seasons since Robert Kraft purchased the team in 1994, a dramatic contrast to the six total playoff berths the team earned in its first 34 years of existence. The Patriots have won 22 division crowns - 19 since Robert Kraft's purchase in 1994 and 17 in the last 19 seasons.

PATRIOTS PLAYOFF SEASONS (27)

Year	How Qualified	Seed	Rec.	Result
2019	Division Champions	3	0-1	Wild Card Round
2018	Division Champions	2	3-0	Super Bowl Champions
2017	Division Champions	1	2-1	AFC Champions
2016	Division Champions	1	3-0	Super Bowl Champions
2015	Division Champions	2	1-1	AFC Championship Game
2014	Division Champions	1	3-0	Super Bowl Champions
2013	Division Champions	2	1-1	AFC Championship Game
2012	Division Champions	2	1-1	AFC Championship Game
2011	Division Champions	1	2-1	AFC Champions
2010	Division Champions	1	0-1	AFC Divisional Round
2009	Division Champions	3	0-1	Wild Card Round
2007	Division Champions	1	2-1	AFC Champions
2006	Division Champions	4	2-1	AFC Championship Game
2005	Division Champions	4	1-1	AFC Divisional Round
2004	Division Champions	2	3-0	Super Bowl Champions
2003	Division Champions	1	3-0	Super Bowl Champions
2001	Division Champions	2	3-0	Super Bowl Champions
1998	Wild Card	6	0-1	Wild Card Round
1997	Division Champions	3	1-1	AFC Divisional Round
1996	Division Champions	2	2-1	AFC Champions
1994	Wild Card	5	0-1	Wild Card Round
1986	Division Champions	3	0-1	AFC Divisional Round
1985	Wild Card	5	3-1	AFC Champions
1982*	16-Team Format	7	0-1	First Round
1978	Division Champions	2	0-1	AFC Divisional Round
1976	Wild Card	4	0-1	AFC Divisional Round
1963	Division Champions		1-1	AFL Championship Game

PLAYOFF BERTHS UNDER KRAFT

New England has qualified for the playoffs 27 times in the team's 61-year history. The Patriots have earned 21 of those playoff berths in the 27 seasons since Rob-

ert Kraft purchased the team in 1994. New England has won 22 division crowns overall (21 AFC East crowns) and has qualified as a Wild Card team on four occasions (1976, '85, '94 and '98). The Patriots also qualified for the playoffs in 1982 as part of a 16-team tournament following a players' strike.



ANNUAL ACHIEVEMENT

The Patriots are also the only team to win more than half of their games in 19 straight seasons since the 1970 AFL-NFL merger, more than the 49ers (16 straight from 1983-98) and the Cowboys (16 straight from 1970-85).

The Patriots have now won nine or more games in 23 of the 27 seasons Robert Kraft has owned the team.

MOST CONSECUTIVE WINNING SEASONS (SINCE 1970 NFL MERGER)

Team	Years	Winning Seasons
New England	2001-19	
San Francisco	1983-98	16
Dallas	1970-85	16
Oakland	1970-80	

MOST CONSECUTIVE WINNING SEASONS ALL-TIME

Team	Years	Winning Seasons
Dallas		
New England	2001-19	
San Francisco		
Oakland	1965-80	
Chicago	1930-44	
Green Bay	1934-47	14
Cleveland	1957-69	

CONTINUED ADVANCEMENT

TEAMS TO WIN AT LEAST ONE PLAYOFF GAME IN CONSECUTIVE SEASONS

Team	Years	Consec. Seasons	Wins
New England	2011-18	8	16
Dallas	1991-96	6	12
Seattle	2012-16	5	8
New England	2003-07	5	11
Baltimore	2008-12	5	9
Philadelphia	2000-04	5	7
Green Bay	1993-97	5	9
Oakland	1973-77	5	7

2019 AFC EAST CHAMPIONS

The New England Patriots claimed the AFC East Division title for the 11th consecutive season and for the 19th time under Robert Kraft in 2019. New England joined the Atlanta Braves as the only franchises from the NFL, NBA, MLB or NHL to win at least 10 straight division titles. Atlanta won 14 consecutive division championships from 1991-2005.

DIVISION CHAMPIONSHIPS SINCE 1994

New England	19
Green Bay	
Pittsburgh	14
Indianapolis	10

*-Strike Year | Bold indicates Kraft era

PATRIOTS PLAYOFF NOTES

PLAYOFF TRENDS SINCE 1970

PATRIOTS PLAYOFF TRENDS (SINCE 1970 NFL MERGER)

All-Time (36-20)	Record
vs. AFC	30-15
vs. NFC	6-5
Home	
Away	7-10
Neutral	6-5
Leading at Halftime	
Trailing at Halftime	6-14
Tied at Halftime	3-2
Leading After 3 Quarters	26-4
Tied After 3 Quarters	4-0
Trailing After 3 Quarters	6-16
Decided by 7 Points or Fewer	15-10
Decided by 3 Points or Fewer	7-4
When Scoring First	
When Not Scoring First	
Positive Turnover Ratio	22-1
Even Turnover Ratio	
Negative Turnover Ratio	
Winning or Even Penalty Ratio	
Losing Penalty Ratio	
With a 100-Yard Rusher	
Without a 100-Yard Rusher	
With a 100-Yard Receiver	
Without a 100-Yard Receiver	
When Allowing a 100-Yard Rusher	
When Not Allowing a 100-Yard Rusher	
When Allowing a 100-Yard Receiver	
When Not Allowing a 100-Yard Receiver	27-12
With a 300-Yard Passer	
Without a 300-Yard Passer	
Allowing a 300-Yard Passer	
Not Allowing a 300-Yard Passer	

RECORD PLAYOFF PARTICIPATION

The Patriots played at least one postseason game for 11 straight seasons from 2009-19, the most consecutive seasons participating in a postseason game in NFL history.

MOST CONSECUTIVE SEASONS PARTICIPATING IN A PLAYOFF GAME

Team	Consec. Seasons (Yrs)		
New England	11 (2009-19)		
Dallas			
Indianapolis	9 (2002-10)		
Dallas	8 (1966-73)		
Green Bay	8 (2009-16)		
L.A. Rams			
Pittsburgh	8 (1972-79)		
San Francisco	8 (1983-90)		

MOST PLAYOFF WINS IN A DECADE

The Patriots won 16 playoff games in the 2010's, a new record for the most playoff victories by any NFL team in a decade.

MOST PLAYOFF VICTORIES IN A DECADE

Team	Decade	Playoff Wins	Championships
New England	2010s	16	2014, 16, 18
New England	2000s	14	2001, 03, 04
Dallas	1970s	14	1971, 77
Pittsburgh	1970s	14	1974-75, 1978-79
San Francisco	1980s	13	1981, 84, 1988-89
Dallas	1990s	12	1992-93, 95
Washington	1980s	11	1982, 87
Buffalo	1990s	10	
Philadelphia	2000s	10	-
Pittsburgh	2000s	10	2005, 08

SUSTAINED PLAYOFF SUCCESS

The Patriots won 12 playoff games from 2014-18, the NFL's highest playoff victory total over a five-season span.

MOST PLAYOFF VICTORIES IN A FIVE-YEAR SPAN

Team	5-Year Span	Playoff Wins	SB Wins
New England	2014-18	12	3
New England	2003-07	11	2
Dallas	1991-95	11	3
Dallas	1992-96	11	3
New England	2013-17	10	2
New England	2001-05	10	3
Pittsburgh	1974-78	10	3
Pittsburgh	1975-79	10	3

PATS REACH 50 PLAYOFF GAMES

The Patriots are one of six NFL teams with 50 or more postseason games played in their franchise's history.

MOST POSTSEASON GAMES PLAYED

Team	Games Played
Dallas	63
Pittsburgh	62
Green Bay	60
New England	
San Francisco	53
Minnesota	51

PATRIOTS AT HOME IN THE PLAYOFFS

The Patriots are 23-5 (.821) at home in the playoffs in their history. Twenty-seven of the franchise's 28 home playoff games have taken place since Robert Kraft purchased the team in 1994. After Kraft bought the team, the Patriots won 11 consecutive home playoff games before experiencing a home loss.

PATRIOTS AT HOME IN THE PLAYOFFS (23-5)

FAIRIOTS AT HOME IN THE FLATOFFS (23-5)				
Date	Round	Opponent	W/L	Score
01/04/20	AFC Wild Card	Tennessee	L	13-20
01/13/19	AFC Divisional	L.A. Chargers	W	41-28
01/21/18	AFC Championship	Jacksonville	W	24-20
01/13/18	AFC Divisional	Tennessee	W	35-14
01/22/17	AFC Championship	Pittsburgh	W	36-17
01/14/17	AFC Divisional	Houston	W	34-16
01/16/16	AFC Divisional	Kansas City	W	27-20
01/18/15	AFC Championship	Indianapolis	W	45-7
01/10/15	AFC Divisional	Baltimore	W	35-31
01/11/14	AFC Divisional	Indianapolis	W	43-22
01/20/13	AFC Championship	Baltimore	L	13-28
01/13/13	AFC Divisional	Houston	W	41-28
01/22/12	AFC Championship	Baltimore	W	23-20
01/14/12	AFC Divisional	Denver	W	45-10
01/16/11	AFC Divisional	N.Y. Jets	L	21-28
01/10/10	AFC Wild Card	Baltimore	L	14-33
01/20/08	AFC Championship	San Diego	W	21-12
01/12/08	AFC Divisional	Jacksonville	W	31-20
01/07/07	AFC Wild Card	N.Y. Jets	W	37-16
01/07/06	AFC Wild Card	Jacksonville	W	28-3
01/16/05	AFC Divisional	Indianapolis	W	20-3
01/18/04	AFC Championship	Indianapolis	W	24-14
01/10/04	AFC Divisional	Tennessee	W	17-14
01/19/02	AFC Divisional	Oakland	W	16-13 (OT)
12/28/97	AFC Wild Card	Miami	W	17-3
01/12/97	AFC Championship	Jacksonville	W	20-6
01/05/97	AFC Divisional	Pittsburgh	W	28-3
12/31/78	AFC Divisional	Houston	L	14-31



HOME DOMINANCE

The Patriots have a 23-5 (.821) all-time record in home playoff games. The Patriots .821 winning percentage at home in the post-season is first among teams with at least 15 home playoff games and their 23 wins are the most. The Patriots are one of four teams with at least 20 playoff wins at home. Pittsburgh, Dallas and San Francisco have 21 home wins in the postseason.

BEST HOME PLAYOFF RECORDS

Team	Record	Win Pct.
New England	23-5	821
Seattle		
Buffalo		
Las Vegas		
Denver		773
Green Bay		

AT HOME IN THE PLAYOFFS

LONGEST CONSECUTIVE HOME PLAYOFF WINNING STREAKS

Team	Wins	Seasons
Green Bay	13	
New England	11	1996-2008
Seattle	10	
New England	9	
Buffalo	9	
Washington	8	

PATRIOTS IN THE WILD CARD ROUND

WILD CARD PLAYOFF RESULTS (4-5)

Date	Round	Opponent	W/L	Score
01/04/20	AFC Wild Card	Tennessee	L	13-20
01/10/10	AFC Wild Card	Baltimore	L	14-33
01/07/07	AFC Wild Card	N.Y. Jets	W	37-16
01/07/06	AFC Wild Card	Jacksonville	W	28-3
01/03/99	AFC Wild Card	at Jacksonville	L	10-25
12/28/97	AFC Wild Card	Miami	W	17-3
01/01/95	AFC Wild Card	at Cleveland	L	13-20
12/28/85	AFC Wild Card	at N.Y. Jets	W	26-14
01/08/83*	First Round	at Miami	L	13-28

*16-Team Format

PATRIOTS IN THE DIVISIONAL ROUND

DIVISIONAL PLAYOFF RESULTS (16-6)

DIVISIONAL PLATOFF RESULTS (10-0)					
Date	Round		Opponent	W/L	Score
01/13/19	AFC Divisional		L.A. Chargers	W	41-28
01/13/18	AFC Divisional		Tennessee	W	35-14
01/14/17	AFC Divisional		Houston	W	34-16
01/16/16	AFC Divisional		Kansas City	W	27-20
01/10/15	AFC Divisional		Baltimore	W	35-31
01/11/14	AFC Divisional		Indianapolis	W	43-22
01/13/13	AFC Divisional		Houston	W	41-28
01/14/12	AFC Divisional		Denver	W	45-10
01/16/11	AFC Divisional		N.Y. Jets	L	21-28
01/12/08	AFC Divisional		Jacksonville	W	31-20
01/14/07	AFC Divisional	at	San Diego	W	24-21
01/14/06	AFC Divisional	at	Denver	L	13-27
01/16/05	AFC Divisional		Indianapolis	W	20-3
01/10/04	AFC Divisional		Tennessee	W	17-14
01/19/02	AFC Divisional		Oakland	W	16-13 (OT)
01/03/98	AFC Divisional	at	Pittsburgh	L	6-7
01/05/97	AFC Divisional		Pittsburgh	W	28-3
01/04/87	AFC Divisional	at	Denver	L	17-22
01/05/86	AFC Divisional	at	L.A. Raiders	W	27-20
12/31/78	AFC Divisional		Houston	L	14-31
12/18/76	AFC Divisional	at	Oakland	L	21-24
12/28/63	AFC Divisional	at	Buffalo	W	26-8

PATRIOTS IN THE AFC TITLE GAME

AFC CHAMPIONSHIP GAME RESULTS (11-4)

Date	Round	Opponent	W/L	Score
01/20/19	AFC Championship at	Kansas City	W	37-31 (OT)
01/21/18	AFC Championship	Jacksonville	W	24-20
01/22/17	AFC Championship	Pittsburgh	W	36-17
01/24/16	AFC Championship at	Denver	L	18-20
01/18/15	AFC Championship	Indianapolis	W	45-7
01/19/14	AFC Championship at	Denver	L	16-26
01/20/13	AFC Championship	Baltimore	L	13-28
01/22/12	AFC Championship	Baltimore	W	23-20
01/20/08	AFC Championship	San Diego	W	21-12
01/21/07	AFC Championship at	Indianapolis	L	34-38
01/23/05	AFC Championship at	Pittsburgh	W	41-27
01/18/04	AFC Championship	Indianapolis	W	24-14
01/27/02	AFC Championship at	Pittsburgh	W	24-17
01/12/97	AFC Championship	Jacksonville	W	20-6
01/12/86	AFC Championship at	Miami	W	31-14

PATRIOTS IN THE SUPER BOWL

SUPER BOWL RESULTS (6-5)

Date	Round	Opponent	W /	L Score
02/03/19	Super Bowl LIII	L.A. Rams	W	13-3
02/04/18	Super Bowl LII	Philadelphia	L	33-41
02/05/17	Super Bowl LI	Atlanta	W	34-28 (OT)
02/01/15	Super Bowl XLIX	Seattle	W	28-24
02/05/12	Super Bowl XLVI	N.Y. Giants	L	17-21
02/03/08	Super Bowl XLII	N.Y. Giants	L	14-17
02/06/05	Super Bowl XXXIX	Philadelphia	W	24-21
02/01/04	Super Bowl XXXVIII	Carolina	W	32-29
02/03/02	Super Bowl XXXVI	St. Louis	W	20-17
01/26/96	Super Bowl XXXI	Green Bay	L	21-35
01/26/86	Super Bowl XX	Chicago	L	10-46

WRAPPING IT UP

The Patriots clinched the division title for the 22nd time in their history in 2019. It was the 11th consecutive year that the Patriots won the division.

DIVISION-CLINCHING GAMES

	DIVISION CENTER INTO CAMES				
Year	Date Clinched	Opponent	Score	Record	2nd Place
2019	12/21/19	BUF	24-17	12-4	BUF (10-6)
2018	12/23/18	BUF	24-12	11-5	MIA (7-9)
2017	12/17/17	at PIT	27-24	13-3	BUF (9-7)
2016	12/18/16	at DEN	16-3	14-2	MIA (10-6)
2015	12/13/15	at HOU	27-6	12-4	NYJ (10-6)
2014	12/14/14	MIA	41-13	12-4	BUF (9-7)
2013	12/15/13	at BAL	41-7	12-4	NYJ (8-8)
2012	12/02/12	at MIA	23-16	12-4	MIA (7-9)
2011	12/18/11	at DEN	41-23	13-3	NYJ (8-8)
2010	12/26/10	at BUF	34-3	14-2	NYJ (11-5)
2009	12/27/09	JAX	35-7	10-6	NYJ (9-7)
2007	11/25/07	PHI	31-28	16-0	BUF (7-9)
2006	12/24/06	at JAX	24-21	12-4	NYJ (10-6)
2005	12/17/05	ТВ	28-0	10-6	MIA (9-7)
2004	12/12/04	CIN	35-28	14-2	NYJ (10-6)
2003	12/07/03	MIA	12-0	14-2	MIA (10-6)
2001	01/06/02@	at CAR	38-6	11-5	MIA (11-5)
1997	12/22/97@	at MIA	14-12	10-6	MIA (9-7)
1996	12/15/96	at DAL	6-12	11-5	BUF (10-6)
1986	12/22/86@	at MIA	34-27	11-5	NYJ (10-6)
1978	12/10/78	BUF	26-24	11-5	MIA (11-5)
1963	12/28/63*	at BUF	26-8	7-6-1	BUF (7-6-1)
@Seasor	n Finale				

*Division-deciding AFL playoff in Buffalo, N.Y.



EIGHT STRAIGHT AFC CHAMP. GAMES

The Patriots advanced to the AFC Championship for the eighth straight season in 2018, the most consecutive conference title game appearances by any team in NFL history.

MOST CONSECUTIVE CONFERENCE CHAMPIONSHIP GAME APPEARANCES SINCE 1970 MERGER

GAME AFFEARANCES SINCE 1970 MERGER				
Team	Years	Results		
New England	(8) 2011-18 (5-	3) W, L, L, W, L, W, W, W		
Oakland	(5) 1973-77	(1-4) L, L, L, W, L		
Philadelphia	(4) 2001-04	(1-3) L, L, L, W		
Buffalo	(4) 1990-93	(4-0) W, W, W, W		
Dallas	(4) 1970-73	(2-2) W, W, L, L		
Dallas	(4) 1992-95	(3-1) W, W, L, W		
Kansas City	(3) 2018-20	(2-1) L, W, W		
San Francisco	(3) 2011-13	(1-2) L, W, L		
Dallas	(3) 1980-82	(0-3) L, L, L		
Green Bay	(3) 1995-97	(2-1) L, W, W		
Miami	(3) 1971-73	(3-0) W, W, W		
Pittsburgh	(3) 1974-76	(2-1) W, W, L		
San Francisco	(3) 1992-94	(1-2) L, L, W		
San Francisco	(3) 1988-90	(2-1) W, W, L		
		(0-3) L, L, L		

PATRIOTS MOST BYES SINCE 2001

The Patriots secured a first round playoff bye in 2018 for the 13th time since 2001 - a feat unmatched by any team in the NFL in the last 18 years.

MOST PLAYOFF BYES SINCE 2001

Team	Playoff Byes
New England	13
Denver	5
Pittsburgh	5
Atlanta	4
Chicago	4
Philadelphia	4

MOST BYES SINCE 1990

The Patriots lead the NFL with 14 first-round byes since the current NFL playoff format was instituted in 1990. The Patriots earned a firstround bye for nine straight seasons from 2010-18, becoming the first team in NFL history to do so. Dallas and San Francisco earned four straight byes from 1992-95 and Denver had four straight from 2012-15.

MOST BYES SINCE 1990

Team	Playoff Byes
New England	14
Pittsburgh	9
San Francisco	9
Denver	8

TITLE TOWN

The Patriots extended their mark to 11 straight division titles in 2019. They joined the Atlanta Braves (14) as the only franchises from the NFL, NBA, MLB or NHL to win at least 10 straight division titles. The New York Yankees (1998-2006), Colorado Avalanche (1995-2003), LA Lakers (1982-90) and Boston Celtics (1957-65) are the teams from the other major four sports that have streaks of nine straight titles.

MOST CONSECUTIVE NFL DIVISION TITLES

Team	Division	Titles	Years		
New England	AFC East	11	2009-19		
L.A. Rams	NFC West	7	1973-79		
Pittsburgh	AFC Central	6	1974-79		
Minnesota	NFC Central	6	1973-78		
Dallas	NFL Capitol/NFC East	6	1966-71		
Cleveland	American/Eastern Conf.	6	1950-55		
New England	AFC East	5	2003-07		
Kansas City	AFC West	5	2016-20		
Denver	AFC West	5	2011-15		
Indianapolis	AFC South	5	2003-07		
Dallas	NFC East	5	1992-96		
San Francisco	NFC West	5	1986-90		
Chicago	NFC Central	5	1984-88		
Oakland	AFC West	5	1972-76		

The Patriots won the AFC East for 11 straight seasons from 2009-19, besting the five straight the team won from 2003-07 for the longest streak in AFC East division history. The Patriots have also won 17 of the last 19 division crowns overall and 19 division titles in the 26 seasons since Robert Kraft bought the team in 1994.

MOST CONSECUTIVE AFC EAST TITLES			
Team	Streak	Years	
New England		2009-19	
New England			
Buffalo			
Miami		1981, 83-85*	
Miami		1971-74	
Baltimore Colts			
Buffalo Bills			

*Due to 1982 strike, the NFL played just a nine-game season and the standings were not divided into divisions that season. @AFL

ALL-TIME SUPER BOWL BERTHS

The Patriots advanced to their 11th Super Bowl in the 2018 season, a total that is the most in NFL history.

MOST SUPER BOWL APPEARANCES

Team	Super Bowls
New England	11
Dallas	8
Denver	8
Pittsburgh	8
San Francisco	7
GB, NYG, OAK, WAS, MI	A5



CONSECUTIVE WINNING SEASONS

The Patriots have 34 seasons in which the team has finished above .500 since the 1970 merger, second only to the Pittsburgh Steelers with 37. New England also led the NFL with 19 consecutive winning seasons (2001-19).

MOST CONSECUTIVE SEASONS AT .500 OR BETTER

Team	Seasons	Consecutive Seasons
Dallas	1965-85	21
New England	2001-19	
Cleveland		

STRONG IN THE SECOND HALF

Since 2001, the Patriots have done a remarkable job of finishing the season strong, compiling an NFL-best 117-38 (.755) record in games on or after Thanksgiving.

PATRIOTS BEFORE AND AFTER THANKSGIVING SINCE 2001

	011101		
Season	Pre-Thanksgiving	Post-Thanksgiving	Overall
2001	5-5 (.500)	9-0 (1.000)	14-5*
2002	6-5 (.545)	3-2 (.600)^	9-7
2003	9-2 (.818)	8-0 (1.000)	17-2*
2004	9-1 (.900)	8-1 (.889)	17-2*
2005	6-4 (.600)	5-3 (.625)	11-7*
2006	7-3 (.700)	7-2 (.777)	14-5*
2007	10-0 (1.000)	8-1 (.889)	18-1*
2008	7-4 (.636)	4-1 (.800)	11-5
2009	7-3 (.700)	3-4 (.429)	10-7*
2010	8-2 (.800)	6-1 (.857)^	14-3*
2011	7-3 (.700)	8-1 (.889)	15-4*
2012	7-3 (.700)	6-2 (.750)^	13-5*
2013	8-3 (.727)	5-2 (.833)	13-5*
2014	9-2 (.818)	6-2 (.750)	15-4*
2015	10-0 (1.000)	3-5 (.375)	13-5*
2016	8-2 (.800)	9-0 (1.000)	17-2*
2017	8-2 (.800)	7-2 (.777)	15-4*
2018	7-3 (.700)	7-2 (.778)	14-5*
2019	10-1 (.909)	2-4 (.333)	12-5*
2020	4-6 (.400)	3-3 (.500)	7-9
Totals	152-54 (.738)	117-38 (.755)	269-92
*-Includes playoffs ^Includes games played on Thanksgiving			

*-Includes playoffs ^Includes games played on Thanksgiving

BEST RECORDS ON OR AFTER THANKSGIVING SINCE 2001 (INCLUDING PLAYOFFS)

		FLAI	0113/
Team	W L	Τ	Pct.

		-	-		
New England	117	38	0	.755	
Pittsburgh	91	50	0	.645	
Green Bay	91	52	0	.636	
Baltimore	83	54	0	.606	
Philadelphia	83	57	0	.593	

FORCING THE ISSUE

The Patriots lead the NFL with a plus-225 turnover margin since 1994.

NFL TURNOVER MARGIN SINCE 1994

New England	+225
Kansas City	+154
Green Bay	+120

SHARP AT GILLETTE

The Patriots not only have the second-best home record at their home stadium in the NFL since 1970, but the club also owns three 20-game home win streaks in Gillette Stadium history: a 20-game regular season win streak from 2008-11 and two 21-game win streaks that includes the playoffs.



HIGHEST HOME WINNING PERCENTAGE SINCE 1970 (MINIMUM 25 GAMES)

Team	Stadium	W-L-T	Win Pct.
Miami	Orange Bowl	101-22-1	.819
New England	Gillette Stadium	126-29-0	.813
Minnesota	Metropolitan Stadium	64-23-1	.733
Pittsburgh	Heinz Field	117-45-1	.721
Pittsburgh	Three Rivers Stadium	169-67-0	.716
Denver	Mile High Stadium	167-66-4	.715
Baltimore	MT&T Bank Stadium	133-53-0	.715
Seattle	Lumen Field	106-48-0	.688

LONGEST HOME WINNING STREAK/PATRIOTS HISTORY (REGULAR SEASON ONLY)

Streak	First Win	Last Win
20	Dec. 21, 2008	Oct. 16, 2011
18	Oct. 22, 2017	Nov. 24, 2019
18	Dec. 29, 2002	Sept. 8, 2005
16	Dec. 30, 2012	Dec. 28, 2014
12	Nov. 26, 2006	Sept. 7, 2008
10	Sept. 18, 1976	Oct. 30, 1977

LONGEST HOME WINNING STREAK/NFL HISTORY (REGULAR SEASON)

Streak	Team
27	Miami (1971-74)
25	Green Bay (1995-98)
24	Denver (1996-98)
20	New England (2008-11)
20	Green Bay (1928-32)

LONGEST HOME WINNING STREAK/PATRIOTS HISTORY (REGULAR SEASON AND POSTSEASON)

	First Win	Last Win
21	Oct. 22, 2017	Nov. 24, 2019
21	Dec. 29, 2002	Sept. 8, 2005

LONGEST HOME WINNING STREAK/NFL HISTORY (REGULAR SEASON AND POSTSEASON)

LAR SEASON AND POSTSEAS		
n		
)		
)		
)		
)		
)		

TOP OFFENSE

The Patriots finished in the top-10 in offense for seven straight seasons (2007-13), third behind the San Francisco 49ers with 15 (1982-96) and the 11 straight by New Orleans (2006-16)



TOP-10 OFFENSE

Since the 1970 merger, the Patriots offense has finished with a top-10 ranking 23 times, including 13 times under Bill Belichick.

TOP-10 OFFENSE UNDER BILL BELICHICK Year Rank Yards per Game

rear	Rank	taras per Gam
2018	5	
2017	1	
2016	4	
2015	6	
2013	7	
2012		
2011	2	
2010	8	
2009		
2008	5	
2007		411.3
2005	7	
2004	7	411.3

BEND DON'T BREAK

The Patriots finished first in the NFL in total defense for the first time in team history in 2019 and first in points allowed for the third time in team history.

PATRIOTS	DEFENSIVE RANKIN	GS SINCE 2000
Year	..	
2020		353.8 (15)
2018	20.3 (7)	
2017		
2016		
2015		
2014		
2013		
2012		
2011		
2009		
2008		
2007		
2006	14.8 (2)	
2005		
2004	16.3 (2t)	310.6 (9)
2003		
2002		
	21.1 (17)	

IN A RUSH FOR THE END ZONE

Since 2003, the Patriots and Saints are the only teams to average at least one rushing touchdown per game. The Patriots have 318 rushing touchdowns in 293 games.

MOST RUSHING TOU (REGULAR	JCHDOWNS SINCE 2003 SEASON ONLY)
Team	Rush TDs since 2003
New England	
New Orleans	

HISTORIC SCORING CLIP

The Patriots had a historic scoring output over a three-game span in October and November 2014. New England tied a team record by scoring 40 or more points in three consecutive games from Oct. 26 to Nov. 16. The Patriots also scored 40 or more in three straight games in 2007. The Patriots have scored 40 or more points 68 times in team history, including 41 times since Bill Belichick became head coach in 2000, and 25 times since 2010.

MOST CONSECUTIVE GAMES WITH 40+ POINTS IN PATRIOTS HISTORY

Year	Game 1	Game 2	Game 3
2014	10/26/14 (51-23 v. CHI)	11/02/14 (43-21 v. DEN)	11/16/14 (42-20 @ IND)
2007	10/14/07 (48-27 @ DAL)	10/21/07 (49-28 @ MIA)	10/28/07 (52-7 v. WAS)
1962	09/21/62 (41-16 v. DEN)	10/06/62 (43-14 @ NYT)	
2002	09/15/02 (44-7 @ NYJ)	09/22/02 (41-38 v. KC)	
2008	12/14/08 (49-26 @ OAK)	12/21/08 (47-7 v. ARZ)	
2010	11/25/10 (45-24 @ DET)	12/06/10 (45-3 v. NYJ)	
2012	11/18/12 (59-24 v. IND)	11/22/12 (49-19 @ NYJ)	
2015	09/20/15 (40-32 @ BUF)	09/27/15 (51-17 vs. JACK)	
	2014 2007 1962 2002 2008 2010 2012	2014 10/26/14 (51-23 v. CHI) 2007 10/14/07 (48-27 @ DAL) 1962 09/21/62 (41-16 v. DEN) 2002 09/15/02 (44-7 @ NYJ) 2008 12/14/08 (49-26 @ OAK) 2010 11/25/10 (45-24 @ DET) 2012 11/18/12 (59-24 v. IND)	2014 10/26/14 (51-23 v. CHI) 11/02/14 (43-21 v. DEN) 2007 10/14/07 (48-27 @ DAL) 10/21/07 (49-28 @ MIA) 1962 09/21/62 (41-16 v. DEN) 10/06/62 (43-14 @ NYT) 2002 09/15/02 (44-7 @ NYJ) 09/22/02 (41-38 v. KC) 2008 12/14/08 (49-26 @ OAK) 12/21/08 (47-7 v. ARZ) 2010 11/25/10 (45-24 @ DET) 12/06/10 (45-3 v. NYJ) 2012 11/18/12 (59-24 v. IND) 11/22/12 (49-19 @ NYJ)

SCORING FLURRY

The Patriots scored three touchdowns in a 57-second span during the final two minutes of the first half against Chicago on Oct. 26, 2014, turning a 17-7 lead into a 38-7 cushion. It was the fastest three-touchdown flurry in the NFL since the Patriots had three touchdowns in 52 seconds against the New York Jets on Nov. 22, 2012. The Patriots are one of three teams to score three touchdowns in under a minute since the 1970 merger, and are the only team to have achieved the feat twice.

NFL TEAMS TO SCORE THREE TDS IN LESS THAN ONE MINUTE

Team	Opponent	Date
New England	Chicago	10/26/14
New England	N.Y. Jets	11/22/12
Seattle	Minnesota	
Atlanta	Carolina	10/04/98

HOW THE PATRIOTS SCORED THREE TOUCHDOWNS IN 57 SECONDS:

- Rob Gronkowski caught a 2-yard touchdown pass from Tom Brady with 1:57 left in the first half to make the score 24-7 and cap off a 10-play, 80-yard drive.
- After the Patriots defense forced a three-and-out, a 42-yard Julian Edelman punt return gave New England possession at the Chicago 9-yard line, and Brady found Brandon LaFell for a 9-yard touchdown on the next play to give the Patriots a 31-7 lead with 1:07 left in the first half.
- On the Bears first play following the LaFell touchdown, Zach Moore forced a Jay Cutler fumble that was recovered by Rob Ninkovich and returned for a 15-yard touchdown that gave the Patriots a 38-7 Patriots lead with 55 seconds left in the first half.

COMEBACKS FOR THE AGES

The Patriots have staged two historic come-from-behind victories over the past several seasons:

Belichick coached the Patriots back from a 25-point deficit to win Super Bowl LI. A comeback of that magnitude is extremely rare. There had been 2,656 games in which a team led by 25 points or more in NFL history, including the postseason. Teams leading by 25 had recorded 2,647 wins, seven losses and two ties, a winning percentage of .997.

New England came back from a 24-point deficit to defeat the Broncos, 34-31, in overtime in a Sunday Night Football matchup on Nov. 24, 2013, marking the largest regular season comeback win in team history, after trailing 24-0 at halftime.

New England's previous best comeback win was from a 23-0 deficit to win, 38-23, vs. Seattle (09/16/84). The Patriots also came back from 22 points down to win at the New York Giants, 23-22 (12/21/96). The Patriots have come from 21 points down to win four times, most recently vs. Buffalo (01/01/12).

PATRIOTS FOOTBALL NETWORK

The Patriots Football Network (PFN) is the full portfolio of media offerings from the six-time Super Bowl Champion New England Patriots. PFN provides Patriots content produced both in-house and with media partners spanning print, television, radio and the Internet.

PATRIOTS ALL ACCESS

The Emmy Award-winning "Patriots All-Access" airs weekly throughout the season on WBZ-TV Channel 4 in Boston and regional affiliates in Hartford, Providence, Springfield, Burlington, Portland and Bangor. "Patriots All-Access" features exclusive behind-the-scenes access and in-depth weekly features on Patriots players and personnel. Hosted by WBZ's Steve Burton, the show features weekly sitdowns with Bill Belichick including the popular "Belestrator" segment where the coach breaks down upcoming opponents with Scott Zolak.

"Patriots All-Access" airs Fridays from 7-8 p.m. on **WBZ-TV** and Sunday from 9-10 a.m. on **myTV38** in Boston. **Check local listings for airtime**.

PATRIOTS THIS WEEK

Insider information. Passionate debate. Timely analysis. That's what "Patriots This Week" delivers. The show, hosted by Bob Socci with former Patriots Scott Zolak and Levin Reid, is a fast-paced, half-hour of football talk. From breaking down the previous contest to game planning the next opponent, there's no better way to get ready for football than "Patriots This Week" — every Friday night at 10:30 p.m. on NBC Sports Boston.

PATRIOTS.COM

NEWS

Patriots.com features daily updates and exclusive content from the writers of Patriots Football Weekly, offering everything from breaking news to player features and the popular "Unfiltered Q&A" postings.

VIDEO

The Patriots offer video ready for any device with a screen. Live video includes every Bill Belichick and player press conference, the Dunkin' pregame and postgame shows and other events such as special episodes of Patriots All-Access and the Patriots Hall of Fame induction ceremony. On demand video ranges from daily news updates, special features, player interviews, game highlights and Patriots Cheerleaders. Video offerings also include exclusive content such as postgame locker room celebrations and "Belichick Breakdowns" where coach gives his unique insight into opponents and plays.

AUDIO

Live, original radio shows and on demand podcasts produced from the studios at Gillette Stadium are available on Patriots.com, the Patriots app, Tuneln Radio, iTunes and other podcast platforms. The line-up includes "Patriots Unfiltered," the team's flagship show featuring the writers from Patriots.com and "Patriots Playbook" with John Rooke. Also, "Pats from the Past" has Patriots Hall of Fame Executive Director Bryan Morry and Matt Smith, Patriots Executive Producer, sitting down for extended conversations with former Patriots. Morry and Smith's combined 40 years of experience with the team makes for great interviews with fan favorites over the decades.

Additional audio content includes every press conference and conference call, player interviews, Training Camp-cast, Patriots Roster Report, Patriots Prospect Reports and special live NFL Draft shows. Wherever there's a speaker, there's Patriots audio, anytime, anywhere. Check Patriots.com for in-season and out-of-season schedules.

PHOTOS

The Patriots in-house photographers produce the largest selection of Patriots game action and behind-the-scenes photos in the world. Hundreds of player and cheerleader galleries will keep you clicking!

PATRIOTS SOCIAL MEDIA

The Patriots social media channels bring the fans closer to the team with unmatched behind-the-scenes access. From press releases and roster transactions to action photos and exclusive videos, the Patriots social media accounts are a must follow for all Patriots fans. The Patriots are active on multiple platforms, providing on-field statistics and milestones, off-the-field lifestyle content as well as information, news and updates. Follow the team's official accounts: Facebook (NewEnglandPatriots), Twitter (@patriots), Instagram (@ patriots), Snapchat ('patriots'), YouTube (patriots), Google+ (+patriots) ots) Pinterest (patriots) and TikTok (patriots).

PATRIOTS MONDAY ON WEEI

WEEI Sports Radio broadcasts Patriots Monday each week, offering fans unique insight and analysis from Bill Belichick and Patriots players. WEEI will broadcast Patriots Monday each week, kicking off with "The Greg Hill Show" at 6 a.m., followed by Andy Gresh and Rich Keefe at 10 a.m. and Lou Merloni and Christian Fauria from 2 to 6 p.m.

PATRIOTS FRIDAY ON WEEI

WEEI also broadcasts Patriots Friday each week, offering fans a look ahead at the weekend's game, match ups and rivalries. Various Patriots players will be featured on air. WEEI will broadcast Patriots Fridays each week throughout the season with.

98.5 THE SPORTS HUB PATRIOTS RADIO NETWORK



FLAGSHIP STATION OF THE NEW ENGLAND PATRIOTS

98.5 The Sports Hub is the Patriots flagship station, broadcasting every Patriots game across its radio network and featuring broadcasting duo Bob Socci and Scott Zolak. Three hours prior to kickoff, during halftime and after the game, Marc Bertrand and Chris Gasper will be serving up all the timely news and notes, while Jim Murray will join Bertrand for the postgame news, including live sound from the postgame press conferences.

FLAGSHIP STATION

/BZ-FM	Boston	98.5 FM

MASSACHUSETTS

w

WBZ-FM	Boston	98.5 FM
WAQY	Springfield	102.1 FM
WBEC	Pittsfield	1420 AM
WPKZ	Fitchburg 1280	AM/105.3 FM
WNAW	North Adams	1230 AM
WBSM	New Bedford	1420 AM
WPVQ	Greenfield	95.3 FM
WSAR	Fall River	1480 AM
WWFX	Worcester	100.1 FM
WXTK	Hyannis	95.1 FM
WMRC	Milford 103.1 F	M/1490 AM
WBOQ	Gloucester	104.9 FM

MAINE

WBLM	Portland	102.9 FM
WEBB	Augusta	98.5 FM
WWMJ	Bangor	92.9 FM
WOZI	Presque Isle	101.9 FM

CONNECTICUT

WTIC	Hartford	1080 AM
WINY	Putnam	1350 AM
WGCH	Greenwich14	90AM/105.5FM

NEWI	HAMPSHI	RE
WFNQ	Nashua	106.3 FM
WPKQ	North Conv	vay 103.7 FM
WSAK	Hampton	102.1 FM
WSHK	Portsmouth/[Dover 105.3 FM
WNNH	Concord	99.1 FM
WLNH	Laconia	98.3 FM
WINQ	Keene	98.7 FM
WTSV	Claremont	94.3, 94.5 FM/
		1230 AM

VERMONT

WCPV	Burlington	101.3 FM
WDEV	Waterbury550) AM/96.1 FM
WLVB	Morrisville	93.9 FM
WDVT	Rutland	94.5 FM
WINQ	Brattleboro	1490 AM

RHODE ISLAND

WPRO	Providence	630 AM
WEAN	Providence	99.7 FM

NEW YORK

WHTK	Rochester	1280 AM

WINNINGEST PRO SPORTS TEAMS SINCE 1994

PATRIOTS ARE WINNINGEST PRO SPORTS FRANCHISE SINCE 1994

Since the 1994 season, the Patriots have won 68.6 percent of their regular season games (300-137), which is the highest winning percentage in major American professional sports over that period. Since 1994, there have been 145 franchises that have fielded teams in the five major American sports leagues (NFL, MLB, NBA, NHL and MLS) and completed more than two full seasons of competition.

HIGHEST WINNING PERCENTAGE IN MAJOR AMERICAN PROFESSIONAL SPORTS, 1994-PRESENT

(Regular Season – Includes National Football League, Major League Baseball, National Basketball Association, National Hockey League and Major League Soccer)

Records updated through games completed on October 12, 2021

Rk.	Records since 1994	Lg.	w	L	T/OTL	PCT.
1	New England Patriots	NFL	300	137	0	0.686
2	San Antonio Spurs	NBA	1435	711	0	0.669
3	Green Bay Packers	NFL	279	156	2	0.641
4	Vegas Golden Knights	NHL	173	94	24	0.636
5	Pittsburgh Steelers	NFL	276	159	2	0.634
6	Detroit Red Wings	NHL	1094	649	284	0.610
7	Seattle Sounders FC	MLS	199	121	96	0.594
8	Los Angeles FC	MLS	55	33	30	0.593
9	New York Yankees	MLB	2560	1803	0	0.587
10	Utah Jazz	NBA	1258	888	0	0.586
11	Dallas Stars	NHL	1042	709	274	0.582
12	Indianapolis Colts	NFL	254	183	0	0.581
13	Boston Bruins	NHL	1028	699	299	0.581
14	Pittsburgh Penguins	NHL	1054	733	237	0.579
15	St. Louis Blues	NHL	1036	717	275	0.579
16	Philadelphia Flyers	NHL	1012	698	302	0.578
17	Washington Capitals	NHL	1012	727	256	0.577
18	Los Angeles Lakers	NBA	1236	909	0	0.576
19	Colorado Avalanche/Quebec Nordigues	NHL	1037	741	248	0.573
20	New Jersey Devils	NHL	1022	727	276	0.573
21	Denver Broncos	NFL	250	187	0	0.572
22	Oklahoma City/Seattle Thunder	NBA	1217	929	0	0.567
23	Baltimore Ravens	NFL	229	175	1	0.567
24	Atlanta United FC	MLS	70	50	33	0.565
25	Houston Rockets	NBA	1213	933	0	0.565
26	Miami Heat	NBA	1215	932	0	0.564
20	New York City FC	MLS	98	70	53	0.563
27	San Jose Sharks	NHL	1009	756	265	0.563
20	Nashville Predators	NHL	852	646	203	
29 30		MLB		040 1942	223	0.560
30 31	Atlanta Braves		2422 242		1	0.555
	Seattle Seahawks	NFL		194		0.555
32	Indiana Pacers	NBA	1190	956	0	0.555
33	Kansas City Chiefs	NFL	242	195	0	0.554
34	Minnesota Wild	NHL	759	599	209	0.551
35	Los Angeles Dodgers	MLB	2404	1964	0	0.550
36	Dallas Mavericks	NBA	1180	969	0	0.549
37	Boston Red Sox	MLB	2397	1971	0	0.549
38	Los Angeles Galaxy	MLS	361	284	169	0.547
39	Philadelphia Eagles	NBA	237	197	2	0.546
40	Portland Trail Blazers	NBA	1170	978	0	0.545
41	St. Louis Cardinals	MLB	2366	1997	0	0.542
42	Anaheim Ducks	NHL	957	787	282	0.542
43	Dallas Cowboys	NFL	236	201	0	0.540
44	Chicago Blackhawks	NHL	946	786	280	0.540
45	Vancouver Canucks	NHL	954	796	268	0.539
46	Minnesota Vikings	NFL	235	200	14	0.539
47	New York Rangers	NHL	968	811	247	0.539
48	Montreal Canadiens	NHL	952	800	275	0.537
49	Toronto Maple Leafs	NHL	956	807	263	0.537
50	Ottawa Senators	NHL	947	809	271	0.534

NOTES: This analysis uses NFL rules when calculating winning percentage, counting ties as a half-win and a half-loss. For NHL teams, overtime losses (OTL) and ties from 2001-2004 (the NHL abolished ties in 2005-2006 and instituted a shootout system) are counted as ties when calculating winning percentage. **The Miami Fusion were contracted following the 2001 MLS season.*

HIGHEST WINNING PERCENTAGE AMONG BOSTON-AREA MAJOR PROFESSIONAL SPORTS TEAMS, 1994-PRESENT

(Rankings listed below are each team's overall ranking among the 145 major American pro sports teams that have completed more than two full seasons of competition)

Records updated through games completed on October 12, 2021

Rank	Team	Lg.	w	L	T/OTL	Pct.
1	New England Patriots	NFL	300	137	0	0.686
13	Boston Bruins	NHL	1028	699	299	0.581
37	Boston Red Sox	MLB	2397	1971	0	0.549
64	Boston Celtics	NBA	1108	1037	0	0.517
96	New England Revolution	MLS	312	331	174	0.488