

NEW ENGLAND PATRIOTS GAME RELEASE





NEW ENGLAND PATRIOTS AT LOS ANGELES RAMS

REGULAR SEASON WEEK 14







TABLE OF CONTENTS

TEAM INFORMATION	
Game Summary	3
Broadcast Information	3
Media Schedule	3
2020 Patriots Schedule	3
2020 AFC East Standings	3
2020 Regular Season Statistics	4
2020 Player Participation	
2020 Game-By-Game Starters & Inactives	
Rosters & Depth Chart	
Matchup Notes	15
What to Look for This Week	
Week 13 Recap	20
Projected Contributors	
INDIVIDUAL AND TEAM NOTES	
Robert Kraft	25
2020 Points of Interest	28
Patriots Team Notes	29
Home Dominance	35
Inside the Numbers	
Bill Belichick	37
Patriots Offensive Notes	41
Patriots Defensive Notes	
Patriots Playoff Notes	
Patriots Reference Notes	
Patriots Football Network	



NEW ENGLAND PATRIOTS

GAMERELEASE

REGULAR SEASON WEEK 14 NEW ENGLAND PATRIOTS AT LOS ANGELES RAMS



MEDIA SCHEDULE

ALL TIMES ARE APPROXIMATE (ET)

TUESDAY, DECEMBER 8

10:30 a.m. Patriots head coach Bill Belichick

video conference

TBD Patriots practice

6:30-7:30 p.m. Patriots player availability via

video conference

WEDNESDAY, DECEMBER 9

No Media Availability

THURSDAY, DECEMBER 10

8:20 p.m. - Patriots at L.A. Rams

2020 PATRIOTS SCHEDULE

REGULAR SEASON (6-6)

Sun., Sept. 13		Miami	21-11	W
Sun, Sept. 20	at	Seattle	30-35	L
Sun., Sept. 27		Las Vegas	36-20	W
Mon., Oct. 5	at	Kansas City	10-26	L
Sun., Oct. 11		Bye Week		
Sun., Oct. 18		Denver	12-18	L
Sun., Oct. 25		San Francisco	6-33	L
Sun., Nov. 1	at	Buffalo	21-24	L
Mon., Nov. 9	at	N.Y. Jets	30-27	W
Sun., Nov. 15		Baltimore	23-17	W
Sun., Nov. 22	at	Houston	20-27	L
Sun., Nov. 29		Arizona	20-17	W
Sun., Dec. 6	at	L.A. Chargers	45-0	W
Thurs., Dec. 10	at	L.A. Rams	8:20 p.m.	FOX/
				NFLN
Sun., Dec. 20	at	Miami	1:00 p.m.	CBS*
Mon., Dec. 28		Buffalo	8:15 p.m.	ESPN
Sun., Jan. 3		N.Y. Jets	1:00 p.m.	CBS*
*Como timo and n	_4	ممام مقاهمة الماديم بال		

*Game time and network subject to change

2020 AFC EAST FINAL STANDINGS

TEAM	W	L	T	PCT.	PF	PA
Buffalo Bills	8	3	0	.727	299	282
Miami Dolphins	8	4	0	.667	303	212
NEW ENGLAND	6	6	0	.500	274	255
New York Jets	0	12	0	.000	180	353

GAME SUMMARY

NEW ENGLAND PATRIOTS (6-6) AT LOS ANGELES RAMS (8-4)

Thursday, December 10, 2020 • SoFi Stadium • 8:20 p.m. ET

The New England Patriots improved to a 6-6 record with a 45-0 victory at the Los Angeles Chargers on Sunday. New England began the season 2-5 and have since compiled a 4-1 record since the beginning of November.

The Patriots will remain on the West Coast to prepare for a Thursday Night Football matchup against the L.A. Rams at SoFi Stadium.

The Patriots currently have the second-longest streak in NFL history with 19 winning seasons, to the 20 straight by Dallas (1966-1985)

BROADCAST INFORMATION

TELEVISION:: This week's game will be broadcast by **FOX** and can be seen locally on **WFXT Channel 25**. **Joe Buck** will handle play-by-play duties with **Troy Aikman** as the color analyst. **Erin Andrews** and **Kristina Pink** will work from the sidelines. The game will be produced by **Richie Zyontz** and directed by **Rich Russo**. The game will also stream on Amazon with **Andrea Kremer** and **Hannah Storm** calling the game.

NATIONAL RADIO: Thursday's game will be broadcast to a national audience on **Westwood One**. **Spero Dedes** will call the with game with **Terrell Davis** providing analysis.

LOCAL RADIO: 98.5 The Sports Hub is the flagship station for the Patriots Radio Network. A complete listing of the network's 35 stations can be found on page 57 this press release. Play-by-play broadcaster **Bob Socci** will call the action along with former Patriots quarterback **Scott Zolak**, who will provide color analysis. The games are produced by **Marc Cappello**.

BETTER THAN AVERAGE

New England Patriots running back Damien Harris is averaging 5.09 yards per carry (126 rushing attempts for 641 yards) in 2020. Four Patriots have finished with at least a 5.0-yard average (minimum 100 attempts) in a single season. If Harris holds his current pace, he will finish with the third-highest single-season rushing average in team history.

HIGHEST RUSHING AVERAGE IN A SINGLE SEASON/PATRIOTS HISTORY (MINIMUM 100 ATTEMPTS)

Player	Season	Attempts	Yards	Average
Don Calhoun	1976	129	721	5.59
Mosi Tatupu	1983	106	578	5.45
Damien Harris*	2020	126	641	5.09
LeGarrette Blount	2013	153	772	5.05
Carl Garrett	1969	137	691	5.04
*Thru Week 13				

WEEK 14 HIGHLIGHTS

PAGE 15: New England Patriots at Los Angeles Rams matchup notes

PAGE 18: What to look for in this week's game

PAGE 22: Projected Contributors **PAGE 29:** Patriots 2020 team notes

MEDIA CONTACTS

Stacey James, Vice President of Media Relations, staceyj@patriots.com, 508-326-6868

Aaron Salkin, Director of Media Relations, aarons@patriots.com, 508-326-6870

Michael Jurovaty, Asst. Director of Media Relations, mjurovaty@patriots.com, 508-326-6187

Anne Noland, Communications Strategist, annen@patriots.com, 508-431-7773



2020 REGULAR SEASON OFFENSIVE STATISTICS

WON 6, LOST 6				* RUSHING	No	. Yds	Avg I	ong	TD
09/13 W 21-11	Miami			Harris	126			41	2
09/20 L 30-35	at Seattle			Newton	106				11
09/27 W 36-20	Las Vegas			Burkhead	67			18	3
10/05 L 10-26	at Kansas	City	12,72	9 Michel	36			48	1
10/18 L 12-18	Denver			White	26			10	2
10/25 L 6-33	San Franci	sco		Taylor	16			11	0
11/01 L 21-24	at Buffalo			Olszewski	5			12	0
11/09 W 30-27	at N.Y. Je	ts		Edelman	2			23	0
11/15 W 23-17	Baltimore		10 50	Zuber	2			13	0
11/22 L 20-27	at Houston		12,50	3 Byrd	1			11	0
11/29 W 20-17	Arizona			Hoyer	1		3.0	8	0
12/06 W 45- 0	at L.A. Ch	_		Moncrief LG	1		1.0	4	0
12/10	at L.A. Ra	ms		Moncrief TM	1		4.0	4	0
12/20	at Miami			Stidham	6 1).7	6 2	0
12/28 01/03	Buffalo N.Y. Jets			Meyers	2		2.0	2	0
01/03	N.I. Jets	On	an.	Harry TEAM					19
TOTAL FIRST DOWN		70	244	OPPONENTS					11
Rushing		17	88	* RECEIVING	No.				TD
Passing		27	138		38			33	0
Penalty		26	18	Meyers Byrd	37			33 42t	1
3rd Down: Made			58/138	White	37			34	0
3rd Down Pct.		43.6	42.0	Harry	26			27	2
4th Down: Made			2/9	Burkhead	25			24t	3
4th Down Pct.		69.2	22.2	Edelman	21			49	0
POSSESSION AVG.	30:		29:31	Ford LG	18			17	0
TOTAL NET YARDS	41		4135	Izzo	13			50	0
Avg. Per Game		42.3	344.6	Johnson	8			12	1
Total Plays		58	717	Harris	4			15	0
Avg. Per Play		5.4	5.8	Olszewski	3			38t	1
NET YARDS RUSHIN	G 18		1426	Michel	3			23	0
Avg. Per Game		50.9	118.8	Zuber	2	29 1	1.5	16	0
Total Rushes	3	98	330	Newton	1	16 1	5.0	16	0
NET YARDS PASSIN	iG 22	97	2709	Moncrief LG	1	15 1	5.0	15	0
Avg. Per Game	1	91.4	225.8	Moncrief TM	1	15 1	5.0	15	0
Sacked/Yards L	ost 22/1	33 1	18/121	Keene	1	8 8	3.0	8	0
Gross Yards	24	30	2830	Taylor	1	4	1.0	4	0
Att./Completio	ns 338/2	21 36	59/244	Thomas LG	1	3	3.0	3t	1
Completion Pct		65.4	66.1	TEAM	221	2430 13	1.0	50	8
Had Intercepte	d	13	14	OPPONENTS	244	2830 13	1.6	54t	16
PUNTS/AVERAGE	34/	48.3	36/47.3	* INTERCEPTIONS	No.	Yds A	vg L	ong	TD
NET PUNTING AVG.	34/	45.4	36/38.6	J. Jackson	7	58 8	. 3	30	0
PENALTIES/YARDS	45/4	15 6	54/507	D. McCourty	2	62 31	. 0	43t	1
FUMBLES/BALL LOS	т 13	/4	10/4	Phillips	2	5 2	. 5	5	0
TOUCHDOWNS		31	28	Gilmore	1	15 15	. 0	15	0
Rushing		19	11	Jones	1	0 0	. 0	0	0
Passing		8	16	Winovich	1		. 0	0	0
Returns		4	1	TEAM	14	140 10		43t	1
* SCORE BY PERIC	DS Q1 Q	2 Q3 Ç	Q4 OT PI	S OPPONENTS	13	177 13	.6	51	1
TEAM	28 8	9 72 8	35 0 27	* PUNTING		Avg Net	TB I	n Lg	ј В
OPPONENTS	56 8	0 58 6		<u>5</u> Bailey	34 1641 48		3 1	9 65	0
* SCORING I	D-Ru-Pa-Rt	K-PAT	FG S PI	<mark>S</mark> TEAM	34 1641 48	3.3 45.4	3 1	9 65	5 0
Folk	0 0 0 0	26/28 20)/22 0 8	6 OPPONENTS	36 1702 47	.3 38.6	3 1	4 65	0
Newton 1	1 11 0 0		0 6	6 * PUNT RETURNS	Ret FO	Yds .	Avg L	ong	TD
Burkhead	6 3 3 0		0 3	6 Olszewski	9 10		26.9	70t	1
Harris	2 2 0 0		0 1	2 Byrd	2 5	0	0.0	0	0
Harry	2 0 2 0		0 1	2 Taylor	1 0	11	11.0	11	0
D. McCourty	2 0 0 2		0 1	2 TEAM	12 15	253	21.1	70t	: 1
Olszewski	2 0 1 1		0 1	2 OPPONENTS	7 14	38	5.4	20	0
White	2 2 0 0		0 1	* KICKOFF RETUR	NS No.	Yds A	vg Lo	ng	TD
Byrd	1 0 1 0		0	6 Olszewski	17	397 23	. 4	33	0
Johnson	1 0 1 0		0	6 Taylor	3	69 23	. 0	28	0
Michel	1 1 0 0		0	6 Dugger	2	47 23	. 5	30	0
Thomas LG	1 0 1 0		0	6 Moncrief LG	2	75 37	. 5	53	0
Wise	1 0 0 1		0	6 Moncrief TM	2	75 37		53	0
4	0 0 0 0		0	2 TEAM	24	588 24		53	0
				4 OPPONENTS	24	515 21		44	0
)/24 0 25	* FIELD GOALS	1-19 20-29		40-49	50)+
2-Pt Conv: Meyer				Folk	0/0 5/5	6/67/		/ 3	
* PASSING				ds/Att TD TD% Int		k/Lost R			
Newton	285		53 66.7	7.20 5 1.8 9			80.3		
Stidham	26		85 50.0	7.12 2 7.7 3			59.5		
Hoyer	24		30 62.5	5.42 0 0.0 1			59.4		
Edelman Meyers	2		38 100.0 24 100.0		0.0 22 0 0.0 24t 0		18.8 58.3		
TEAM	338		30 65.4				78.4		
	369		30 66.1	7.67 16 4.3 14			87.8		
OPPONENTS									



2020 REGULAR SEASON DEFENSIVE STATISTICS

PLAYER	T	ACKLI	ES		SACKS		IN	INTERCEPTIONS				FUM	BLES		SP. TEAMS				
Name	П	UT	Α	S	Yds	QH	Int	Yds	TD	PD	FF	FR	Yds	TD	П	UT	Α	FF	FR
Adrian Phillips	82	53	29	0.0	0.0	0	2	5	0	4	0	0	0	0	2	2	0	0	0
Ja'Whaun Bentley	67	40	27	1.5	11.0	3	0	0	0	2	0	0	0	0	0	0	0	0	0
Jonathan Jones	54	46	8	0.0	0.0	1	1	0	0	5	0	0	0	0	2	0	2	0	0
Devin McCourty	47	31	16	0.0	0.0	0	2	62	1	6	0	0	0	0	0	0	0	0	0
Kyle Dugger	43	28	15	0.0	0.0	0	0	0	0	0	0	0	0	0	2	1	1	0	0
John Simon	41	25	16	2.0	13.0	4	0	0	0	3	0	0	0	0	0	0	0	0	0
Lawrence Guy	37	25	12	2.0	16.0	7	0	0	0	0	0	1	0	0	0	0	0	0	0
Jason McCourty	36	27	9	0.0	0.0	0	0	0	0	3	0	0	0	0	1	0	1	0	0
Deatrich Wise Jr.	35	17	18	2.5	11.0	8	0	0	0	0	0	1	0	1	0	0	0	0	0
Chase Winovich	34	23	11	3.5	15.0	8	1	0	0	1	1	0	0	0	4	3	1	0	0
Terez Hall	32	17	5	0.0	0.0	0	0	0	0	2	0	0	0	0	0	0	0	0	0
Stephon Gilmore	31	24	7	0.0	0.0	0	1	15	0	3	1	0	0	0	0	0	0	0	0
J.C. Jackson	26	21	5	0.0	0.0	0	7	58	0	12	0	2	0	0	0	0	0	0	0
Byron Cowart	21	11	10	0.0	0.0	2	0	0	0	1	0	0	0	0	0	0	0	0	0
Adam Butler	21	13	8	2.0	18.0	5	0	0	0	2	0	0	0	0	0	0	0	0	0
Terrance Brooks	18	13	5	0.0	0.0	1	0	0	0	0	0	0	0	0	2	0	2	0	0
Anfernee Jennings	15	8	7	0.0	0.0	1	0	0	0	0	0	0	0	0	0	0	0	0	0
Shilique Calhoun	14	9	5	2.0	20.0	2	0	0	0	0	2	0	0	0	0	0	0	0	0
Brandon Copeland	10	5	5	0.0	0.0	0	0	0	0	0	0	0	0	0	2	1	1	0	0
Joejuan Williams	8	6	2	0.0	0.0	0	0	0	0	1	0	0	0	0	3	3	0	0	0
Nick Thurman	7	5	2	0.0	0.0	0	0	0	0	0	0	0	0	0	0	0	0	0	0
Tashawn Bower	5	4	1	0.0	0.0	0	0	0	0	0	0	0	0	0	0	0	0	0	0
Myles Bryant	5	4	1	0.0	0.0	0	0	0	0	0	0	0	0	0	0	0	0	0	0
Akeem Spence	5	3	2	0.0	0.0	0	0	0	0	0	0	0	0	0	0	0	0	0	0
Derek Rivers	4	1	3	1.5	10.0	4	0	0	0	0	0	0	0	0	0	0	0	0	0
Carl Davis	3	3	0	0.0	0.0	0	0	0	0	0	0	0	0	0	0	0	0	0	0
Josh Uche	3	3	0	1.0	7.0	6	0	0	0	0	0	0	0	0	0	0	0	0	0
Xavier Williams	2	1	1	0.0	0.0	0	0	0	0	0	0	0	0	0	0	0	0	0	0
Isaiah Mack	1	0	1	0.0	0.0	0	0	0	0	0	0	0	0	0	0	0	0	0	0
Gunner Olszewski	0	0	0	0.0	0.0	0	0	0	0	0	0	0	0	0	2	1	1	0	0
Jake Bailey	0	0	0	0.0	0.0	0	0	0	0	0	0	0	0	0	2	1	1	0	0
Matthew Slater	0	0	0	0.0	0.0	0	0	0	0	0	0	0	0	0	5	1	4	0	0
Justin Bethel	0	0	0	0.0	0.0	0	0	0	0	0	0	0	0	0	9	8	1	0	0
Cody Davis	0	0	0	0.0	0.0	0	0	0	0	0	0	0	0	0	6	2	4	0	0
	707	466	231	18.0	121.0	52	14	140	1	45	4	4	0	1	42	23	19	0	0

FUMBLES -	LOST	(13-4)	
			Own	
	No.	Lost	Rec	O.B.
Damiere Byrd	2	0	0	1
N'Keal Harry	1	1	0	1
Damien Harris	1	0	1	0
Brian Hoyer	1	1	0	0
Ryan Izzo	1	1	0	0
J.C. Jackson	0	0	1	0
Jakob Johnson	1	0	0	0
Shaq Mason	0	0	1	0
Cam Newton	4	1	2	0
Gunner Olszewski	1	0	1	0
Mike Onwenu	0	0	1	0
James White	1	0	0	0
Isaiah Wynn	0	0	1	0
	13	4	7	2

	KEY
TT-Total Tackles	Int/Yds-Interceptions/Yards Returned
UT-Unassisted Tackles	PD-Passes Defensed
A-Assisted Tackles	FF-Forced Fumbles

BLOCKED KICKS													
	XP	FG	P										
Justin Bethel	1	0	0										
Cody Davis	0	1	0										
Totals	1	1	0										



NEW ENGLAND PATRIOTS 2020 STATS PACK PATRIOTS PARTICIPATION

13	Regular Season													1014						
_	•	۲۵.	DNP	INA	MIA	K	>	()	DEN		BUF	2	7	НОП	Z	Q	LAR	MIA	BUF	ΓX
Player	GP	GS	۵	N	Σ	at SEA	Ι¥	at KC	D	SF	at BL	at NYJ	BAL	at HC	ARZ	at LAC	at LA	at Mi	BL	ź
Andrews, David	9	9	0	0	С	С		0		С	С	С	С	С	С	С	0	æ		
Asiasi, Devin	5	0	0	2	sub	sub	sub	sub	sub	X	Х									
Bailey, Jake	12	0	0	0	sub	sub	sub	sub	sub	sub	sub	sub	sub	sub	sub	sub				
Benenoch, Caleb	0	0	1	0					dnp											
Bentley, Ja'Whaun	10	10	0	2	LB	LB	LB	LB	LB	LB	LB	Х	Х	LB	LB	LB				
Berry, Rashod Bethel, Justin	2 12	0	0	0	ala	ab	ماريم	ala	sub	مارين	ala	ماريم	a la	a la	ماريم	sub				
Bower, Tashawn	4	1	1	2	sub	sub	sub	sub	sub	sub	sub	sub	sub dnp	sub	sub	sub				
Brooks, Terrence	11	2	0	1	sub	sub	sub	sub	sub	sub	DB	DB	sub	sub	sub	X				
Bryant, Myles	5	0	0	6	Jub	Х	Х	Х	X	Х	sub	sub	sub	Х	sub	sub				
Burkhead, Rex	10	0	0	0	sub	sub	sub	sub	sub	sub	sub	sub	sub	sub						
Butler, Adam	11	2	0	1	sub	sub	sub	sub	DT	sub	sub	sub	sub	Χ	DT	sub				
Byrd, Damiere	12	10	0	0	WR	sub	WR	WR	WR	sub	WR	WR	WR	WR	WR	WR				
Calhoun, Shilique	8	0	0	0	sub	sub	sub	sub	sub	sub	sub	sub								
Cardona, Joe Copeland, Brandon	12 6	0 4	0	0	sub LB	sub	sub	sub	sub	sub	sub	sub	sub	sub	sub	sub				
Cowart, Byron	10	10	0	1	DL	LB	LB	sub	sub	DL	DL	DL	DL	DL	Х	DL				
Cunningham, Korey	7	0	2	3	X	X	X	dnp	sub	dnp	sub	sub	sub	sub	sub					
Davis, Carl	3	1	0	3					Х	Х	Х	sub	DT	sub						
Davis, Cody	9	0	0	0	sub	sub	sub				sub	sub	sub	sub	sub	sub				
Dugger, Kyle	10	4	0	2	sub	sub	sub	sub	sub	Χ	Χ	sub	DB	DB	DB	DB				
Edelman, Julian	6	1	0	0	sub	sub	sub	sub	sub	WR										
Eluemunor, Jermaine	8	6	4	0	RT	RT	RT	dnp	RT		do o	- d-	sub	sub	LT	LT				
Ferentz, James Folk, Nick	12	0	0	0	sub	sub	dnp	C	sub	sub	dnp	sub	sub	dnp	dnp	sub				
Ford, Isaiah	0	0	1	2	Sub	Sub	Sub	Sub	Sub	Sub	Sub	Sub	dnp	Х	X	Sub				
Froholdt, Hjalte	8	0	0	1	sub	sub	sub	sub	sub	sub	sub	sub	Х	Α						
Gilmore, Stephon	9	9	0	3	RCB	RCB	RCB			-	Х	Х	Х	RCB	RCB	RCB				
Guy, Lawrence	11	11	0	1	DL	DL	DL	DL	DL	DL	DL	Х	DL	DL	DL	DL				
Hall, Terez	5	2	0	0								LB	LB	sub	sub	sub				
Harris, Damien	9	9	0	0				RB	RB	RB	RB	RB	RB	RB	RB	RB				
Harry, N'Keal Herron, Justin	10	8	0	0	WR	WR	WR	WR	WR	WR	Χ	Х	sub	sub	WR	WR				
Hoyer, Brian	1	1	3	8	sub dnp	sub dnp	sub dnp	RT QB	LT X	sub	X	Х	Х	Х	sub	sub				
Izzo, Ryan	12	12	0	0	TE	TE	TE	TE	TE	TE	TE	TE	TE	TE	TE	TE				
Jackson, J.C.	12	7	0	0	sub	sub	sub	DB	sub	sub	RCB	RCB	RCB	LCB	LCB	LCB				
Jennings, Anfernee	11	3	0	1	sub	sub	Х	sub	LB	LB	sub	sub	sub	sub	sub	LB				
Johnson, Jakob	12	8	0	0	sub	FB	FB	FB	FB	FB	sub	sub	FB	FB	FB	sub				
Jones, Jonathan	12	6	0	0	DB	DB	DB	DB	DB	sub	DB	sub	sub	sub	sub	sub				
Keene, Dalton	2	0	0	7	Х	Х	Х	Х	Χ	sub	Х	Х				sub				
Mack, Isaiah Maluia, Cassh	7	0	0	2	Х	cub	cub	cub	cub	cub	cub	dnn	X	sub	sub	Х				
Mason, Shaq	10	10	0	1	RG	sub	sub	sub	sub	sub	sub	dnp RG	sub RG	RG	RG	RG				
McCourty, Devin	12	12	0	0	S	S	S	S	S	S	S	S	S	S	S	S				
McCourty, Jason	12	9	0	0	LCB	LCB	LCB	LCB	LCB	LCB	LCB	LCB	LCB	sub	sub	sub				
Meyers, Jakobi	10	5	1	1	sub	sub	sub	Х	dnp	sub	WR	WR	WR	WR	sub	WR				
Michel, Sony	5	3	0	1	RB	RB	RB							Х	sub					
Moncrief, Donte	3	0	0	0										sub		sub				
Newton, Cam Olszewski, Gunner	11 9	11	0	0	QB	QB	QB	ab	QB	QB	QB	QB	QB	QB	QB					
Onwenu, Mike	12	12	0	0	TE	TE	LG	sub RG	sub RG	sub RT	WR RT	WR RT	sub RT	sub RT	sub RT	sub RT				
Phillips, Adrian	12	12	0	0	S	S	S	S	S	S	S	S	S	S	S	S				
Rivers, Derek	8	0	0	0	sub	sub	sub	sub		sub	sub	sub	sub							
Simon, John	12	12	0	0	DL	DL	DL	DL	DL	DL	DL	DL	DL	DL	DL	DL				
Slater, Matthew	12	0	0	0	sub	sub	sub	sub	sub	sub	sub	sub	sub	sub	sub	sub				
Spence, Akeem	2	0	0	0												sub				
Stidham, Jarrett	3	0	6	3	X	X	X	sub	dnp	sub	dnp	_	dnp	-		sub				
Taylor, J.J. Thomas, Jordan	3	0	0	7	sub	sub	sub	dnp	Х	Х	dnp	Х	X	X	X	X				
Thuney, Joe	12	12	0	0	LG	LG	С	LG	С	LG	LG	LG	X LG	sub	sub	X LG				
Thurman, Nick	6	1	0	0	10	sub	sub	LG	sub	sub	sub	DT	LU	LG	LU	LG				
Uche, Josh	6	0	0	2	Х	Х	Jab		545	545	sub	sub	sub	sub	sub	sub				
White, James	10	0	0	2	sub	Χ	Χ	sub	sub	sub	sub	sub	sub							
Wilkerson, Kristian	1	0	0	0								sub								
Williams, Joejuan	12	0	0	0	sub	sub	sub	sub	sub	sub	sub	sub	sub	sub	sub	sub				
M/:IC V:	1	0	0	0	sub			-												
Williams, Xavier		~				DI	DL	וח	DL	Loub	sub	sub	LB	LB	LB	sub	l	Ì	1	
Winovich, Chase	12	8	0	0	DL	DL		DL		sub										
Winovich, Chase Wise Jr., Deatrich	12 12	6	0	0	sub	sub	sub	sub	sub	DL	DL	DL	sub	DL	DL	DL				
Winovich, Chase	12																			

X - inactive / CAPS - starters / sub - played / dnp - did not play / PS - Practice Squad

KEY:

Not on active roster



NEW ENGLAND PATRIOTS 2020 STATS PACK GAME-BY-GAME STARTERS

						2020 OFFENS	IVE STARTERS	BY GAME				
Date 0	Opponent	WR	LT	LG	С	RG	RT	TE	WR	QB	RB	TE
09/13	Miami	N. Harry	I. Wynn	J. Thuney	D. Andrews	S. Mason	J. Eluemunor	R. Izzo	D. Byrd	C. Newton	S. Michel	M. Onwenu
09/20 a		N. Harry	I. Wynn	J. Thuney	D. Andrews	S. Mason	J. Eluemunor	R. Izzo	J. Johnson (FB)	C. Newton	S. Michel	M. Onwenu
09/27	Las Vegas	N. Harry	I. Wynn	M. Onwenu	J. Thunev	S. Mason	J. Eluemunor	R. Izzo	D. Byrd	C. Newton	S. Michel	J. Johnson (FB)
10/05 a		N. Harry	I. Wynn	J. Thuney	J. Ferentz	M. Onwenu	J. Herron	R. Izzo	D. Byrd	B. Hoyer	D. Harris	J. Johnson (FB)
10/18	Denver	N. Harry	J. Herron	I. Wynn	J. Thuney	M. Onwenu	J. Eluemunor	R. Izzo	D. Byrd	C. Newton	D. Harris	J. Johnson (FB)
10/25	San Francisco	N. Harry	I. Wynn	J. Thuney	D. Andrews	S. Mason	M. Onwenu	R. Izzo	J. Edelman	C. Newton	D. Harris	J. Johnson (FB)
11/01 a		J. Mevers	I. Wynn	J. Thuney	D. Andrews	S. Mason	M. Onwenu	R. Izzo	D. Byrd	C. Newton	D. Harris	G. Olszewski (WR)
11/01 c		J. Meyers	I. Wynn	J. Thuney	D. Andrews	S. Mason	M. Onwenu	R. Izzo	D. Byrd	C. Newton	D. Harris	G. Olszewski (WR)
11/15	Baltimore	J. Meyers	I. Wynn	J. Thuney	D. Andrews	S. Mason	M. Onwenu	R. Izzo	D. Byrd	C. Newton	D. Harris	J. Johnson (FB)
11/22 a		J. Meyers	I. Wynn	J. Thuney	D. Andrews	S. Mason	M. Onwenu	R. Izzo	D. Byrd	C. Newton	D. Harris	J. Johnson (FB)
11/29	Arizona	N. Harry	J. Eluemunor	J. Thuney	D. Andrews	S. Mason	M. Onwenu	R. Izzo	D. Byrd	C. Newton	D. Harris	J. Johnson (FB)
12/06 a		N. Harry	J. Eluemunor	J. Thuney	D. Andrews	S. Mason	M. Onwenu	R. 1220 R. Izzo	D. Byrd D. Byrd	C. Newton	D. Harris	J. Meyers (WR)
12/10 a		IV. Hally	J. Liuemunoi	J. Inuney	D. Andrews	3. Masuli	M. Onwenu	K. 1220	D. Bylu	C. Newton	D. Hallis	J. Meyers (WK)
12/10 a												
12/28	Buffalo											
01/03	N.Y. Jets											
01/03	N.T. Jets					2020 DEFENC	TVE CTARTERS	DV CAME				
Date 0	Opponent						IVE STARTERS		1.00	202		
	• • • • • • • • • • • • • • • • • • • •	DL	DL	DL	DL	LB	LB	LB	LCB	RCB	S	S
09/13	Miami	J. Simon	L. Guy	B. Cowart	C. Winovich	J. Bentley	B. Copeland	J. Jones (DB)	J. McCourty	S. Gilmore	D. McCourty	A. Phillips
09/20 a		J. Simon	L. Guy	B. Cowart	C. Winovich	J. Bentley	B. Copeland	J. Jones (DB)	J. McCourty	S. Gilmore	D. McCourty	A. Phillips
09/27	Las Vegas	J. Simon	L. Guy	B. Cowart	C. Winovich	J. Bentley	B. Copeland	J. Jones (DB)	J. McCourty	S. Gilmore	D. McCourty	A. Phillips
10/05 a		J. Simon	L. Guy	B. Cowart	C. Winovich	J. Bentley	J. Jackson (DB)	J. Jones (DB)	J. McCourty	S. Gilmore	D. McCourty	A. Phillips
10/18	Denver	J. Simon	L. Guy	A. Butler	C. Winovich	J. Bentley	A. Jennings	J. Jones (DB)	J. McCourty	S. Gilmore	D. McCourty	A. Phillips
10/25	San Francisco	J. Simon	L. Guy	B. Cowart	D. Wise	J. Bentley	A. Jennings	B. Copeland	J. McCourty	S. Gilmore	D. McCourty	A. Phillips
11/01 a		J. Simon	L. Guy	B. Cowart	D. Wise	J. Bentley	T. Brooks (DB)	J. Jones (DB)	J. McCourty	J. Jackson	D. McCourty	A. Phillips
11/09 a		J. Simon	N. Thurman	B. Cowart	D. Wise	T. Bower	T. Hall	T. Brooks	J. McCourty	J. Jackson	D. McCourty	A. Phillips
11/15	Baltimore	J. Simon	L. Guy	Ca. Davis	B. Cowart	C. Winovich	T. Hall	K. Dugger (DB)	J. McCourty	J. Jackson	D. McCourty	A. Phillips
11/22 a		J. Simon	L. Guy	B. Cowart	D. Wise	C. Winovich	J. Bentley	K. Dugger (DB)	J. Jackson	S. Gilmore	D. McCourty	A. Phillips
11/29	Arizona	J. Simon	L. Guy	A. Butler	D. Wise	C. Winovich	J. Bentley	K. Dugger (DB)	J. Jackson	S. Gilmore	D. McCourty	A. Phillips
12/06 a		J. Simon	L. Guy	B. Cowart	D. Wise	J. Bentley	A. Jennings	K. Dugger (DB)	J. Jackson	S. Gilmore	D. McCourty	A. Phillips
12/10 a												
12/20 a	it Miami											
12/28	Buffalo											
01/03	N.Y. Jets											
						2020 GAMI	-BY-GAME INA	CTVES				
	Opponent											
09/13	Miami				53 J. Uche, OL 74 K							
09/20 a					44 D. Keene, LB 53							
09/27	Las Vegas				44 D. Keene, LB 58	A. Jennings, OL 74	K. Cunningham					
10/05 a			DB 41 M. Bryant, T									
10/18	Denver		B 41 M. Bryant, RB									
10/25	San Francisco		55 ,		J. Taylor, 86 TE D.							
11/01 a					35 K. Dugger, TE 44							
11/09 a					42 J. Taylor, TE 44 I							
11/15	Baltimore				1 J. Bentley, OL 64			I. Mack				
11/22 a		, ,			B J. Taylor, 70 DL A		Ford					
11/29	Arizona	QB 2 B. Hoyer, RI	B 42 J. Taylor, WR 8	34 I. Ford, DL 96	Γ. Bower, DL 99 B. (Cowart						
12/06 a												
12/10 a												
12/20 a												
12/28	Buffalo											
01/03	N.Y. Jets											



2020 NEW ENGLAND PATRIOTS ROSTER AS OF DECEMBER 7, 2020

			NUMERICAL ROSTER									
#	NAME	POS	HT	WT	BORN	YR	COLLEGE	H.S. HOMETOWN		#	NAME	POS
60	Andrews, David	С	6-3	300	7/10/1992	6	Georgia	Johns Creek, Ga.	IГ	1	Cam Newton	QB
7	Bailey, Jake	P	6-2	205	6/18/1997	2	Stanford	Solana Beach, Calif.		2	Brian Hoyer	QB
51	Bentley, Ja'Whaun	LB	6-2	255	8/24/1996	3	Purdue	Glenarden, Md.		4	Jarrett Stidham	QB
29	Bethel, Justin	DB	6-0	200	6/17/1990	9	Presbyterian	Blythewood, S.C.		6	Nick Folk	K
96	Bower, Tashawn	DL	6-5	250	2/18/1995	3	Louisiana State	Kenilworth, N.J.		7	Jake Bailey	P
25	Brooks, Terrence	DB	5-11	205	3/2/1992	7	Florida State	Dunnellon, Fla.	1	0	Damiere Byrd	WR
41	Bryant, Myles	DB	5-9	185	1/2/1998	R	Washington	Pasadena, Calif.	1	4	Donte Moncrief	WR
70	Butler, Adam	DL	6-5	300	4/12/1994	4	Vanderbilt	Duncanville, Texas	1	5	N'Keal Harry	WR
10	Byrd, Damiere	WR	5-9	180	1/27/1993	5	South Carolina	Sicklerville, N.J.	1 1	6	Jakobi Meyers	WR
49	Cardona, Joe	LS	6-3	245	4/16/1992	6	Navy	El Cajon, Calif.	1	8	Matthew Slater	WR
	Cichy, Jack	LB	6-2	238	5/5/1996	3	Wisconsin	Somerset, Wis.		21	Adrian Phillips	DB
99	Cowart, Byron	DL	6-3	300	5/20/1996	2	Maryland	Tampa, Fla.	2	22	Cody Davis	DB
74	Cunningham, Korey	OL	6-6	311	5/17/1995	3	Cincinnati	Montevallo, Ala.	2	24	Stephon Gilmore	CB
22	Davis, Cody	DB	6-2	203	6/6/1989	8	Texas Tech	Stephenville, Texas	2	25	Terrence Brooks	DB
35	Dugger, Kyle	DB	6-2	220	3/22/1996	R	Lenoir-Rhyne	Decatur, Ga.	2	26	Sony Michel	RB
72	Eluemunor, Jermaine	OL	6-4	335	12/13/1994	4	Texas A&M	Rockaway, N.J.	2	27	J.C. Jackson	DB
66	Ferentz, James	OL	6-2	300	6/5/1989	5	lowa	Iowa City, Iowa		82	James White	RB
6	Folk, Nick	K	6-1	222	11/5/1984	13	Arizona	Sherman Oaks, Calif.	2	29	Justin Bethel	DB
24	Gilmore, Stephon	CB	6-1	202	9/19/1990	9	South Carolina	Rock Hill, S.C.	3	80	Jason McCourty	CB
93	Guy, Lawrence	DL	6-4	315	3/17/1990	10	Arizona State	Las Vegas, Nev.] [3	31	Jonathan Jones	DB
59	Hall, Terez	LB	6-2	235	11/18/1996	1	Missouri	Lithonia, Ga.		32	Devin McCourty	DB
37	Harris, Damien	RB	5-11	213	2/11/1997	2	Alabama	Richmond, Ky.		33	Joejuan Williams	CB
15	Harry, N'Keal	WR	6-4	225	12/17/1997	2	Arizona State	Chandler, Ariz.	3	35	Kyle Dugger	DB
75	Herron, Justin	OL	6-5	305	11/27/1995	R	Wake Forest	Silver Spring, Md.		37	Damien Harris	RB
2	Hoyer, Brian	QB	6-2	216	10/13/1995	12	Michigan State	North Olmsted, Ohio		11	Myles Bryant	DB
85	Izzo, Ryan	TE	6-5	255	12/21/1995	3	Florida State	Sparta, N.J.		12	J.J. Taylor	RB
27	Jackson, J.C.	DB	6-1	198	11/17/1995	3	Maryland	Immokalee, Fla.		14	Dalton Keene	TE
58	Jennings, Anfernee	LB	6-3	259	9/1/1997	R	Alabama	Dadeville, Ala.		17	Jakob Johnson	FB
47	Johnson, Jakob	FB	6-3	255	12/15/1994	2	Tennessee	Stuttgart, Germany		19	Joe Cardona	LS
31	Jones, Jonathan	DB	5-10	190	9/20/1993	5	Auburn	Carrollton, Ga.		50	Chase Winovich	DL
44	Keene, Dalton	TE	6-4	251	4/14/1999	R	Virginia Tech	Littleton, Colo.		51	Ja'Whaun Bentley	LB
94	Mack, Isaiah	DL	6-1	299	3/19/1996	2	Chattanooga	Tunnel Hill, Ga.		52	Akeem Spence	DL
69	Mason, Shaq	OL	6-1	310	8/28/1993	6	Georgia Tech	Columbia, Tenn.		3	Josh Uche	LB
32	McCourty, Devin	DB	5-10	195	8/13/1987	11	Rutgers	Nyack, N.Y.		55	John Simon	DE
30	McCourty, Jason	CB	5-11	195	8/13/1987	12	Rutgers	Nyack, N.Y.		8	Anfernee Jennings	LB
16	Meyers, Jakobi	WR	6-2	200	11/9/1996	2	North Carolina State	Lithonia, Ga.		9	Terez Hall	LB
26	Michel, Sony	RB	5-11	215	2/17/1995	3	Georgia	Plantation, Fla.		0	David Andrews	С
14	Moncrief, Donte	WR	6-2	216	8/6/1993	7	Mississippi State	Raleigh, Miss.		32	Joe Thuney	OL
1	Newton, Cam	QB	6-5	245	5/11/1989	10	Auburn	College Park, Ga.		66	James Ferentz	OL
80	Olszewski, Gunner	WR	6-0	190	11/26/1996	2	Bemidji State	Alvin, Texas		39	Shaq Mason	OL
71	Onwenu, Mike	OL	6-3	350	12/10/1997	R	Michigan	Detroit, Mich.		0	Adam Butler	DL
21	Phillips, Adrian	DB	5-11	210	3/28/1992	7	Texas	Garland, Texas		1	Mike Onwenu	OL
55	Simon, John	DE	6-2	260	10/14/1990	8	Ohio State	Youngstown, Ohio		2	Jermaine Eluemunor	OL
18	Slater, Matthew	WR	6-0	205	9/9/1985	13	UCLA	Anaheim, Calif.		4	Korey Cunningham	OL
52	Spence, Akeem	DL	6-1	303	11/29/1981	8	Illinois	Fort Walton Beach, Fla.		75	Justin Herron	OL
4	Stidham, Jarrett	QB	6-3	215	8/8/1996	2	Auburn	Stephenville, Texas		30	Gunner Olszewski	WR
42	Taylor, J.J.	RB	5-6	185	1/4/1998	R	Arizona	Corona, Calif.		33	Jordan Thomas	TE
83	Thomas, Jordan	TE	6-5	277	8/2/1996	3	Mississippi State	Sumrall, Miss.		35	Ryan Izzo	TE
62	Thuney, Joe	OL	6-5	308	11/18/1992	5	North Carolina State	Centerville, Ohio		91	Deatrich Wise Jr.	DL
53	Uche, Josh	LB	6-3	245	9/18/1998	R	Michigan	Miami, Fla.		93	Lawrence Guy	DL
28	White, James	RB	5-10	205	2/3/1992	7	Wisconsin	Ft. Lauderdale, Fla.		94	Isaiah Mack	DL
33	Williams, Joejuan	CB	6-3	212	12/6/1997	2	Vanderbilt	Nashville, Tenn.		96	Tashawn Bower	DL
50	Winovich, Chase	DL	6-3	250	4/19/1995	2	Michigan	Jefferson Hills, Pa.	l l°	99	Byron Cowart	DL
91	Wise Jr., Deatrich	DL	6-5	275	7/26/1994	4	Arkansas	Carrollton, Texas	ı ∟		Jack Cichy	LB

PRACT	PRACTICE SQUAD												
#	NAME	POS	HT	WT	BORN	YR	COLLEGE	H.S. HOMETOWN					
43	Berry, Rashod	TE/DE	6-4	255	10/14/1996	R	Ohio State	Lorain, Ohio					
8	Dolegala, Jake	QB	6-7	242	10/7/1996	2	Cent. Connectucut St.	Hamburg, N.Y.					
48	Hassell, J.T.	DB	5-11	200	8/14/1995	2	Florida Tech	Titusville, Fla.					
45	Jackson Sr., Michael	CB	6-1	210	1/10//1997	2	Miami (Fla.)	Birmingham, Ala.					
46	Maluia, Cassh	LB	6-0	248	10/3/1998	R	Wyoming	Compton, Calif.					
97	Murray, Bill	DL	6-4	265	7/3/1997	R	William & Mary	Morristown, N.J.					
48	Pinckney, Michael	LB	6-1	220	5/28.1998	R	Miami (Fla.)	Jacksonville, Fla.					
46	Quessenberry, Paul	TE	6-2	251	1/8/1992	R	Navy	Carlsbad, Calif.					
64	Reynolds, Ross	OL	6-4	300	9/14/1995	1	lowa	Waukee, Iowa					
5	Rohrwasser, Justin	K	6-3	230	12/7/1996	R	Marshall	Clifton Park, N.Y.					
39	Ross, De'Angelo	DB	5-9	190	10/29/1996	2	New Mexico	La Puente, Calif.					
67	Steckler, Jordan	OL	6-5	305	7/16/1996	R	Northern Illinois	Two Rivers, Wis.					
92	Thurman, Nick	DL	6-4	305	6/12/1995	1	Houston	Dallas, Texas					
17	Wilkerson, Kristian	WR	6-1	201	1/10/1997	R	SE Missouri State	Memphis, Tenn.					
19	Zuber, Isaiah	WR	6-0	190	4/15/1997	R	Mississippi State	Decatur, Ga.					

	PRACTICE SQUAD	
#	NAME	POS
5	Justin Rohrwasser	K
8	Jake Dolegala	QB
17	Kristian Wilkerson	WR
19	Isaiah Zuber	WR
39	De'Angelo Ross	DB
43	Rashod Berry	TE/DE
45	Michael Jackson Sr.	CB
46	Cassh Maluia	LB
46	Paul Quessenberry	TE
48	Michael Pinckney	LB
48	J.T. Hassell	DB
64	Ross Reynolds	OL
67	Jordan Steckler	OL
92	Nick Thurman	DL
97	Bill Murray	DL

#	NAME	POS	HT	WT	BORN	YR	COLLEGE	H.S. HOMETOWN
94	Allen, Beau	DL	6-3	327	11/14/1991	6	Wisconsin	Minnetonka, Minn.
86	Asiasi, Devin	TE	6-3	257	8/14/1997	R	UCLA	Shoreview, Calif.
34	Burkhead, Rex	RB	5-10	215	7/2/1990	8	Nebraska	Plano, Texas
77	Cajuste, Yodny	OL	6-5	310	2/21/1996	2	West Virginia	Miami, Fla.
90	Calhoun, Shilique	LB	6-4	260	3/20/1992	5	Michigan State	Middletown, N.J.
52	Copeland, Brandon	LB	6-3	255	7/2/1991	5	Pennsylvania	Sykesville, Md.
98	Davis, Carl	DL	6-5	320	3/2/1992	6	lowa	Sterling Heights, Mich.
11	Edelman, Julian	WR	5-10	198	5/22/1986	12	Kent State	Redwood City, Calif.
76	Wynn, Isaiah	OL	6-2	310	12/9/1995	3	Georgia	St. Petersburg, Fla.

	RESERVE/INJURED	
#	NAME	POS
11	Julian Edelman	WR
34	Rex Burkhead	RB
52	Brandon Copeland	LB
76	Isaiah Wynn	OL
77	Yodny Cajuste	OL
86	Devin Asiasi	TE
90	Shilique Calhoun	LB
94	Beau Allen	DL
98	Carl Davis	DL

RESERVE/PUP LIST													
#	NAME	POS	HT	WT	BORN	YR	COLLEGE	H.S. HOMETOWN					
36	King, Brandon	LB	6-2	220	6/8/1993	6	Auburn	Alabaster, Ala.					

	RESERVE/PUP LIST	
#	NAME	POS
36	Brandon King	LB

PRAC	PRACTICE SQUAD RESERVE/INJURED												
#	NAME	POS	HT	WT	BORN	YR	COLLEGE	H.S. HOMETOWN					
65	Benenoch, Caleb	OL	6-5	310	8/8/1994	5	UCLA	Katy, Texas					
82	Burt, Jake	TE	6-3	260	8/25/1996	R	Boston College	Lynnfield, Mass.					
							-	· · · · · · · · · · · · · · · · · · ·					

PRAC	CTICE SQUAD RESER\	/E/INJURED
#	NAME	POS
65	Caleb Benenoch	OL
82	Jake Burt	TE

HEAD COACH: BILL BELICHICK

ASSISTANTS: Cam Achord, Special Teams Coordinator; Brian Belichick, Safeties; Steve Belichick, Outside Linebackers; Carmen Bricillo, Offensive Line; Troy Brown, Running Backs, Kick Returners; Moses Cabrera, Head Strength and Conditioning, Nick Caley, Tight Ends, Fullbacks; DeMarcus Covington, Defensive Line;
Ivan Fears, Running Backs; Jedd Fisch, Quarterbacks; Joe Houston, Special Teams Assistant; Mick Lombardi, Wide Receivers; Deron Mayo, Strength and Conditioning Assistant;
Jerod Mayo, Inside Linebackers; Josh McDaniels, Offensive Coordinator; Mike Pellegrino, Cornerbacks; Cole Popovich, Offensive Line.



December 7, 2020											
#	NAME	POS	HT	WT	AGE	YR	COLLEGE	HOW ACQ.			
1	Cam Newton	QB	6-5	245	31	10	Auburn	FA-20			
2	Brian Hoyer	QB	6-2	216	35	12	Michigan State	FA-20			
4	Jarrett Stidham	QB	6-3	215	24	2	Auburn	D4b-19			
6	Nick Folk	K	6-1	222	36	13	Arizona	FA-20			
7	Jake Bailey	Р	6-2	205	23	2	Stanford	D5b-19			
10	Damiere Byrd	WR	5-9	180	27	5	South Carolina	UFA (ARI)-20			
14	Donte Moncrief	WR	6-2	216	27	7	Mississippi	FA-20			
15	N'Keal Harry	WR	6-4	225	22	2	Arizona State	D1-19			
16	Jakobi Meyers	WR	6-2	200	24	2	North Carolina State	FA-19			
18	Matthew Slater	WR	6-0	205	35	13	UCLA	D5-08			
21	Adrian Phillips	DB	5-11	210	28	7	Texas	UFA (LAC)-20			
22	Cody Davis	DB	6-2	203	31	8	Texas Tech	UFA (JAX)-20			
24	Stephon Gilmore	CB	6-1	203	30	9	South Carolina	UFA (BUF)-17			
25		DB	5-11	202	28	7	Florida State				
	Terrence Brooks							UFA (NYJ)-19			
26	Sony Michel	RB	5-11	215	25	3	Georgia	D1b-18			
27	J.C. Jackson	DB	6-1	198	25	3	Maryland	FA-18			
28	James White	RB	5-10	205	28	7	Wisconsin	D4b-14			
29	Justin Bethel	DB	6-0	200	30	9	Presbyterian	FA-19			
30	Jason McCourty	CB	5-11	195	33	12	Rutgers	TR (CLE)-18			
31	Jonathan Jones	DB	5-10	190	27	5	Auburn	FA-16			
32	Devin McCourty	DB	5-10	195	33	11	Rutgers	D1-10			
33	Joejuan Williams	CB	6-3	212	23	2	Vanderbilt	D2-19			
35	Kyle Dugger	DB	6-2	220	24	R	Lenoir-Rhyne	D2a-20			
37	Damien Harris	RB	5-11	213	23	2	Alabama	D3b-19			
41	Myles Bryant	DB	5-9	185	22	R	Washington	FA-20			
42	J.J. Taylor	RB	5-6	185	22	R	Arizona	FA-20			
44	Dalton Keene	TE	6-4	251	21	R	Virginia Tech	D3c-20			
47	Jakob Johnson	FB	6-3	255	25	2	Tennessee	FA-19			
49	Joe Cardona	LS	6-3	245	28	6	Navv	D5-15			
50	Chase Winovich	DL.	6-3	250	25	2	Michigan	D3a-19			
51	Ja'Whaun Bentley	LB	6-2	255	24	3	Purdue	D5-18			
52	,	DL	6-2	303	29	8	Illinois	FA-20			
	Akeem Spence					8 R					
53	Josh Uche	LB	6-3	245	22		Michigan	D2b-20			
55	John Simon	DE	6-2	260	30	8	Ohio State	FA-18			
58	Anfernee Jennings	LB	6-3	259	23	R	Alabama	D3a-20			
59	Terez Hall	LB	6-2	235	24	1	Missouri	FA-19			
60	David Andrews	С	6-3	300	28	6	Georgia	FA-15			
62	Joe Thuney	OL	6-5	308	28	5	North Carolina State	D3a-16			
66	James Ferentz	OL	6-2	300	31	5	Iowa	FA-20			
69	Shaq Mason	OL	6-1	310	27	6	Georgia Tech	D4c-15			
70	Adam Butler	DL	6-5	300	26	4	Vanderbilt	FA-17			
71	Mike Onwenu	OL	6-3	350	22	R	Michigan	D6a-20			
72	Jermaine Eluemunor	OL	6-4	335	25	4	Texas A&M	TR (BAL)-19			
74	Korey Cunningham	OL	6-6	311	25	3	Cincinnati	TR (ARI)-19			
75	Justin Herron	OL	6-5	305	25	R	Wake Forest	D6b-20			
80	Gunner Olszewski	WR	6-0	190	24	2	Bemidji State	FA-19			
83	Jordan Thomas	TE	6-5	277	24	3	Mississippi State	FA-20			
85	Ryan Izzo	TE	6-5	255	24	3	Florida State	D7c-18			
						3 4					
91	Deatrich Wise Jr.	DL	6-5	275	26		Arkansas	D4-17			
93	Lawrence Guy	DL	6-4	315	30	10	Arizona State	UFA (BAL)-17			
94	Isaiah Mack	DL	6-1	299	24	2	Chattanooga	CW(TEN)-20			
96	Tashawn Bower	DL	6-5	250	25	3	Louisiana State	FA-19			
99	Byron Cowart	DL	6-3	300	24	2	Maryland	D5a-19			
	Jack Cichy	LB	6-2	238	24	3	Wisconsin	CW (TB)-20			

PRAC	PRACTICE SQUAD													
#	NAME	POS	HT	WT	AGE	YR	COLLEGE	HOW ACQ.						
5	Justin Rohrwasser	K	6-3	230	24	R	Marshall	D5-20						
8	Jake Dolegala	QB	6-7	242	24	2	Cent. Connecticut St.	FA-20						
17	Kristian Wilkerson	WR	6-1	201	23	R	SE Missouri State	FA-20						
19	Isaiah Zuber	WR	6-0	190	23	R	Mississippi	FA-20						
39	D'Angelo Ross	DB	5-9	190	24	2	New Mexico	FA-19						
43	Rashod Berry	TE/DE	6-4	255	24	R	Ohio State	FA-20						
45	Michael Jackson Sr.	CB	6-1	210	23	2	Miami (Fla.)	FA-20						
46	Cassh Maluia	LB	6-0	248	22	R	Wyoming	D6c-20						
46	Paul Quessenberry	TE	6-2	251	28	R	Navy	FA-20						
48	Michael Pinckney	LB	6-1	220	22	R	Miami (Fla.)	FA-20						
48	J.T. Hassell	DB	5-11	200	25	2	Florida Tech	FA-20						
64	Ross Reynolds	OL	6-4	300	25	1	Iowa	FA-20						
67	Jordan Steckler	OL	6-5	305	24	R	Northern Illinois	FA-20						
92	Nick Thurman	DL	6-4	305	25	1	Houston	FA-19						
97	Bill Murray	DL	6-4	265	23	R	William & Mary	FA-20						

RESER	RESERVE/INJURED											
#	NAME	POS	HT	WT	AGE	YR	COLLEGE	DATE				
11	Julian Edelman	WR	5-10	198	34	12	Kent State	(10/31/2020)				
34	Rex Burkhead	RB	5-10	215	30	8	Nebraska	(11/28/2020)				
52	Brandon Copeland	LB	6-3	255	29	5	Pennsylvania	(10/28/20)				
76	Isaiah Wynn	OL	6-2	310	24	3	Georgia	(11/28/2020)				
77	Yodny Cajuste	OL	6-5	310	24	2	West Virginia	(9/9/2020)				
86	Devin Asiasi	TE	6-3	257	23	R	UCLA	(11/3/2020)				
90	Shilique Calhoun	LB	6-4	260	28	5	Michigan State	(11/14/2020)				
98	Carl Davis	DL	6-5	320	28	6	Iowa	(11/28/2020)				
94	Beau Allen	DL	6-3	327	29	7	Wisconsin	(9/7/2020)				

RESER	RVE/PUP LIST							
#	NAME	POS	HT	WT	AGE	YR	COLLEGE	HOW ACQ.
36	Brandon King	LB	6-2	220	27	6	Auburn	FA-15

PRACTICE SQUAD RESERVE/INJURED								
#	NAME	POS	HT	WT	AGE	YR	COLLEGE	DATE
65	Caleb Benenoch	OL	6-5	310	26	5	UCLA	(11/13/2020)
82	Jake Burt	TE	6-3	260	24	R	Boston College	(11/28/2020)



2020 Positional Roster

	13							
					December 7, 2			
#	NAME	POS	нт	WT	DEFENSE (2 BORN	26) YR	COLLEGE	H.S. HOMETOWN
	ISIVE LINE (9)	F03		VV I	BOKN	IK	COLLEGE	H.S. HOMETOWN
96	Bower, Tashawn	DL	6-5	250	2/18/1995	3	Louisiana State	Kenilworth, N.J.
70	Butler, Adam	DL	6-5	300	4/12/1994	4	Vanderbilt	Duncanville, Texas
99	Cowart, Byron	DL	6-3	300		2	Maryland	Tampa, Fla.
93					5/20/1996			
	Guy, Lawrence	DL	6-4	315	3/17/1990	10	Arizona State	Las Vegas, Nev.
94	Mack, Isaiah	DL	6-1	299	3/19/1996	2	Chattanooga	Tunnell Hill, Ga.
55	Simon, John	DE	6-2	260	10/14/1990	8	Ohio State	Youngstown, Ohio
52	Spence, Akeem	DL	6-1	303	11/29/1981	8	Illinois	Fort Walton Beach, Fla.
50	Winovich, Chase	DL	6-3	250	4/19/1995	2	Michigan	Jefferson Hills, Pa.
91	Wise Jr., Deatrich	DL	6-5	275	7/26/1994	4	Arkansas	Carrollton, Texas
INEB	ACKER (5)							
51	Bentley, Ja'Whaun	LB	6-2	255	8/24/1996	3	Purdue	Glenarden, Md.
	Cichy, Jack	LB	6-2	238	5/5/1996	3	Wisconsin	Somerset, Wis.
	**							
59	Hall, Terez	LB	6-2	235	11/18/1996	1	Missouri	Lithonia, Ga.
58	Jennings, Anfernee	LB	6-3	259	9/1/1997	R	Alabama	Dadeville, Ala.
53	Uche, Josh	LB	6-3	245	9/18/1998	R	Michigan	Miami, Fla.
EFEN	ISIVE BACK (12)							
29	Bethel, Justin	DB	6-0	200	6/17/1990	9	Presbyterian	Blythewood, S.C.
25	Brooks, Terrence	DB	5-11	205	3/2/1992	7	Florida State	Dunnellon, Fla.
41	Bryant, Myles	DB	5-9	185	1/2/1998	R	Washington	Pasadena, Calif.
22		DB	6-2	203		8	Texas Tech	Stephenville, Texas
	Davis, Cody				6/6/1989			
35	Dugger, Kyle	DB	6-2	220	3/22/1996	R	Lenoir-Rhyne	Decatur, Ga.
24	Gilmore, Stephon	CB	6-1	202	9/19/1990	9	South Carolina	Rock Hill, S.C.
27	Jackson, J.C.	DB	6-1	198	11/17/1995	3	Maryland	Immokalee, Fla.
31	Jones, Jonathan	DB	5-10	190	9/20/1993	5	Auburn	Carrollton, Ga.
32	McCourty, Devin	DB	5-10	195	8/13/1987	11	Rutgers	Nyack, N.Y.
30	McCourty, Jason	СВ	5-11	195	8/13/1987	12	Rutgers	Nyack, N.Y.
21	Phillips, Adrian	DB	5-11	210	3/28/1992	7	Texas	Garland, Texas
33	Williams, Joejuan	СВ	6-3	212	12/6/1997	2	Vanderbilt	Nashville, Tenn.
					OFFENSE (2			
#	NAME	POS	HT	WT	BORN	YR	COLLEGE	H.S. HOMETOWN
FFEN	ISIVE LINE (8)							
60	Andrews, David	C	6-3	300	7/10/1992	6	Georgia	Johns Creek, Ga.
74	Cunningham, Korey	OL	6-6	311	5/17/1995	3	Cincinnati	Montavallo, Ala.
72	Eluemunor, Jermaine	OL	6-4	335	12/13/1994	4	Texas A&M	Rockaway, N.J.
66	Ferentz, James	OL	6-2	300		5	lowa	•
					6/5/1989			lowa City, Iowa
75	Herron, Justin	OL	6-5	305	11/27/1995	R	Wake Forest	Silver Spring, Md.
69	Mason, Shaq	OL	6-1	310	8/28/1993	6	Georgia Tech	Columbia, Tenn.
71	Onwenu, Mike	OL	6-3	350	12/10/1997	R	Michigan	Detroit, Mich.
61	Woodard, Dustin	OL	6-2	291	3/8/1998	R	Memphis	Chandler, Ariz.
UAR	TERBACK (3)							
2	Hoyer, Brian	QB	6-2	216	10/13/1985	12	Michigan State	North Olmsted, Ohio
1	Newton, Cam	QB	6-5	245	5/11/1989	10	Auburn	College Park, Ga.
		-						- '
4	Stidham, Jarrett	QB	6-3	215	8/8/1996	2	Auburn	Stephenville, Texas
	RECEIVER (6)							
10	Byrd, Damiere	WR	5-9	180	1/27/1993	5	South Carolina	Sicklerville, N.J.
15	Harry, N'Keal	WR	6-4	225	12/17/1997	2	Arizona State	Chandler, Ariz.
16	Meyers, Jakobi	WR	6-2	200	11/9/1996	2	North Carolina State	Lithonia, Ga.
14	Moncrief, Donte	WR	6-2	216	8/6/1993	7	Mississippi State	Raleigh, Miss.
80	Olszewski, Gunner	WR	6-0	190	11/26/1996	2	Bemidji State	Alvin, Texas
18	Slater, Matthew	WR	6-0	205	9/9/1985	13	UCLA	Anaheim, Calif.
	ING BACK (5)							
37	Harris, Damien	RB	5-11	213	2/11/1997	2	Alabama	Richmond, Ky.
47	Johnson, Jakob	FB	6-3	255	12/15/1994	2	Tennessee	Stuttgart, Germany
26	Michel, Sony	RB	5-11	215	2/17/1995	3	Georgia	Plantation, Fla,
42	Taylor, J.J.	RB	5-6	185	1/4/1998	R	Airozna	Corono, Calif.
	•							Ft. Lauderdale, Fla.
28	White, James	RB	5-10	205	2/3/1992	7	Wisconsin	rt. Lauueruale, Fla.
	END (3)							
85	Izzo, Ryan	TE	6-5	255	12/21/1995	3	Florida State	Sparta, N.J.
44	Keene, Dalton	TE	6-4	251	4/14/1999	R	Virginia Tech	Littleton, Colo.
83	Thomas. Jordan	TE	6-5	277	8/2/1996	3	Mississippi State	Sumrall, Miss.
Ė					SPECIALISTS			
#	NAME	POS	нт	WT	BORN	YR	COLLEGE	H.S. HOMETOWN
		P03		W	BOKN	IK	COLLEGE	H.S. HOMETOWN
	ALISTS (3)	_			au	_		
7	Bailey, Jake	Р	6-2	205	6/18/1997	2	Stanford	Solana Beach, Calif.
49	Cardona, Joe	LS	6-3	245	4/16/1992	6	Navy	El Cajon, Calif.
6	Folk, Nick	K	6-1	222	11/5/1984	13	Arizona	Sherman Oaks, Calif.
				R	ESERVE/INJUI	RED (9)		
#	NAME	POS	HT	WT	BORN	YR	COLLEGE	H.S. HOMETOWN
	EVE/INJURED (9)							
		D1	c -	227	11/14/1001	7	Wiscons:-	Minnotorie Mier
94	Allen, Beau	DL	6-3	327	11/14/1991	7	Wisconsin	Minnetonka, Minn.
86	Asiasi, Devin	TE	6-3	257	8/14/1997	R	UCLA	Shoreview, Calif.
34	Burkhead, Rex	RB	5-10	215	7/2/1990	8	Nebraska	Plano, Texas
77	Cajuste, Yodny	OL	6-5	310	2/21/1996	2	West Virginia	Miami, Fla.
90	Calhoun, Shilique	LB	6-4	260	3/20/1992	5	Michigan State	Middletown, N.J.
52	Copeland, Brandon					5	Pennsylvania	
		LB	6-3	255	7/2/1991		•	Sykesville, Md.
98	Davis, Carl	DL	6-5	320	3/2/1992	6	Iowa	Sterling Heights, Mich.
11	Edelman, Julian	WR	5-10	198	5/22/1986	12	Kent State	Redwood City, Calif.
76	Wynn, Isaiah	OL	6-2	310	12/9/1995	3	Georgia	St. Petersburg, Fla.
				R	ESERVE/PUP L	IST (1)		
#	NAME	POS	HT	wT	BORN	YR	COLLEGE	H.S. HOMETOWN
	NAME							
	NAME VF/PUPLIST (1)							
	RVE/PUP LIST (1) King, Brandon	LB	6-2	220	6/8/1993	6	Auburn	Alabaster, Ala.



How The Patriots Were Built

UPDATED	: December 7, 2020			
			WAIVERS (3) /	ROOKIE AND FIRST-YEAR
YEAR	DRAFTEES (23)	VETERAN FREE AGENTS (15)	TRADES (3)	FREE AGENTS (10)
2008	Matthew Slater (5)			
2010	Devin McCourty (1)			
2014	James White (4b)			
2015	Shaq Mason (4c)			David Andrews (fa)
	Joe Cardona (5)			
2016	Joe Thuney (3a)			Jonathan Jones (fa)
2017	Deatrich Wise Jr. (4)	Stephon Gilmore (1) (BUF)		Adam Butler (fa)
		Lawrence Guy (7) (GB)		
2018	Sony Michel (1b)	John Simon (4) (BAL)	Jason McCourty (6) (tr-CLE)	J.C. Jackson (fa)
	Ja'Whaun Bentley (5)			
	Ryan Izzo (7c)			
2019	N'Keal Harry (1)	Justin Bethel (6) (ARI)	Korey Cunningham (7) (tr-ARI)	Jakob Johnson (fa)
	Joejuan Williams (2)	Terrence Brooks (3) (BAL)	Jermaine Eluemunor (5) (tr-BAL)	Jakobi Meyers (fa)
	Chase Winovich (3a)			Gunner Olszewski (fa)
	Damien Harris (3b)			
	Jarrett Stidham (4b)			
	Byron Cowart (5a)			
	Jake Bailey (5b)			
	V D (2.)	T 0 (6) (4Th)	7 L C: L (C) CIV (TD)	M D (6)
2020	Kyle Dugger (2a)	Tashawn Bower (fa) (MIN)	Jack Cichy (6) CW (TB)	Myles Bryant (fa)
	Josh Uche (2b)	Damiere Byrd (fa) (CAR)	Isaiah Mack (fa) CW (TEN)	Terez Hall (fa)
	Anfernee Jennings (3a)	Cody Davis (fa) (STL)	Jordan Thomas (6) CW (ARI)	J.J. Taylor (fa)
	Dalton Keene (3c)	James Ferentz (fa) (HOU)		
	Mike Onwenu (6a)	Nick Folk (6) (DAL)		
	Justin Herron (6b)	Brain Hoyer (fa) (NE)		
		Donte Moncrief (3) (IND)		
		Cam Newton (1) (CAR)		
		Adrian Phillips (fa) (SD)		
		Akeem Spence (4) (TB)		
NOTE: T	om in navonthasis is the cul-	varia ariginal toons	DECEDIAL (DID 1707	DECEDITE (TAILUIS ES
	am in parenthesis is the play	yer's original team	RESERVE/PUP LIST	RESERVE/INJURED
` '	ates round drafted		Brandon King (fa)	Beau Allen (7) (PHI)
(ta) – indic	ates non-drafted free agent	ts		Devin Asiasi (3b)
				Rex Burkhead (6) (CIN)
				Yodny Cajuste (3c)
				Shilique Calhoun (3) (OAK)

PATRIOTS

Brandon Copeland (fa) (BAL) Carl Davis (3) (BAL) Julian Edelman (7a) Isaiah Wynn (1a)

UNOFFICIAL DEPTH CHART

Unofficial depth chart compiled by Patriots Media Relations

	Unon	iciai deptii chart co	omplied by Patriots Media Relations	
WR:	15 N'Keal Harry	16 Jakobi Meyers	OFFENSE 18 Matthew Slater	
LT:	72 Jermaine Eluemunor	75 Justin Herron		
LG:	62 Joe Thuney	66 James Ferentz		
C:	60 David Andrews	66 James Ferentz		
RG:	69 Shaq Mason	66 James Ferentz		
RT:	71 Mike Onwenu	74 Korey Cunningham		
TE:	85 Ryan Izzo	83 Jordan Thomas	44 Dalton Keene	
WR:	10 Damiere Byrd	80 Gunner Olszewski	14 Donte Moncrief	
QB:	1 Cam Newton	4 Jarrett Stidham	2 Brian Hoyer	
RB:	37 Damien Harris	26 Sony Michel		
RB:	28 James White	47 Jakob Johnson (FB)	42 J.J. Taylor	
	50.01	00 T I B	DEFENSE	
LE:	50 Chase Winovich	96 Tashawn Bower	50.41	
DL:	93 Lawrence Guy	70 Adam Butler	52 Akeem Spence	
DL:	99 Byron Cowart	94 Isaiah Mack		
DL:	91 Deatrich Wise Jr.	70 Adam Butler		
RE:	55 John Simon	96 Tashawn Bower	6:1	
LB:	51 Ja'Whaun Bentley	59 Terez Hall	Jack Cichy	
LB:	53 Josh Uche	58 Anfernee Jennings	00 1 1 111111	
	24 Stephon Gilmore	31 Jonathan Jones	33 Joejuan Williams	
	27 J.C. Jackson	30 Jason McCourty	41 Myles Bryant	
S:	21 Adrian Phillips	35 Kyle Dugger	29 Justin Bethel	
S:	32 Devin McCourty	25 Terrence Brooks	22 Cody Davis PECIAL TEAMS	
K:	6 Nick Folk			
P:	7 Jake Bailey			
H:	7 Jake Bailey			
PR:	80 Gunner Olszewski	10 Damiere Byrd		
KR:	14 Donte Moncrief	80 Gunner Olszewski	42 J.J. Taylor	
LS:	49 Joe Cardona			
1-1/4/1-	ann Dantley		UNICATION GUIDE	
	aun Bentley wn Bower	ja-WHAN tuh-SHAWN	Jakob Johnson YAY-kob Sony Michel SO-nee mih-SHEL	11
	ere Byrd	duh-MEER	Donte Moncrief MON-creef	
	ardona	car-DOAN-ah	Gunner Olszewski O-sheh-ski	
Jack (•	sitch-E	Mike Onwenu oh-WHEN-new	
	Cowart	COW-ert	Jarrett Stidham STID-um	
	iine Eluemunor s Ferentz	eh-LOO-muh-nor FAIR-ins	Joe Thuney TOO-nee Josh Uche OO-chay	
	on Gilmore	steph-AHN	Joejuan Williams joe-WAHN	
	en Harris	day-MEE-en	Chase Winovich WIN-o-vich	
	l Harry	nuh-KEEL	Deatrich Wise Jr. DEE-tritch	
	Herron	her-RON		



2020 TRANSACTIONS

UPDATED: E	DECEMBER 7, 2020	
JANUARY 20		
	Adeboyejo, Quincy	Signed to a future contract
	Hall, Terez	Signed to a future contract
1/6/2020	Melifonwu, Obi	Signed to a future contract Signed to a future contract
	Pickett, Adarius Ross, Devin	Signed to a future contract
1/6/2020		Signed to a future contract
1/6/2020	Toran, Najee	Signed to a future contract
1/7/2020	Bower, Tashawn	Signed to a future contract
2/11/2020	020 Pipkins, Lenzy	Signed
MARCH 2020 3/16/2020		Designated Franchise Player
	Thuney, Joe Harmon, Duron	Traded to Detroit
	Allen, Beau	Signed
	Phillips, Adrian	Signed
3/21/2020	Vitale, Danny	Signed
3/23/2020	Gostkowski, Stephen	Released
3/23/2020	Byrd, Damiere	Signed
3/23/2020	Davis, Cody	Signed
3/24/2020	Calhoun, Shilique	Re-signed
3/25/2020		Signed
3/25/2020	Hoyer, Brian	Signed
APRIL 2020 4/1/2020	Kessler, Cody	Released
4/16/2020	Eluemunor, Jermaine	Re-signed
4/17/2020	Butler, Adam	Re-signed
4/21/2020	Gronkowski, Rob	Traded to Tampa Bay
4/24/2020		Drafted
4/24/2020	,	Drafted
4/24/2020	Jennings, Anfernee	Drafted
4/24/2020	Asiasi, Devin	Drafted
4/24/2020 4/25/2020		Drafted Drafted
4/25/2020		Drafted
4/25/2020	,	Drafted
4/25/2020		Drafted
4/25/2020	Woodard, Dustin	Drafted
4/27/2020	Develin, James	Announced his Retirement
4/27/2020	Davis, Keionta	Released
4/27/2020	Melifonwu, Obi	Released
4/28/2020	Lee, Marqise	Signed
MAY 2020 5/5/2020	Berry, Rashod	Signed
5/5/2020	Bryant, Myles	Signed
5/5/2020		Signed
5/5/2020		Signed
5/5/2020	Harris, Scoota	Signed
5/5/2020		Signed
5/5/2020		Signed
5/5/2020		Signed
5/5/2020 5/5/2020	Riley, Sean Smith, J'Mar	Signed Signed
5/5/2020		Signed
5/5/2020	Tezino, Kyahva	Signed
5/5/2020	Thomas, Jeff	Signed
5/5/2020		Signed
5/5/2020	Zuber, Isaiah	Signed
5/7/2020	Uche, Josh	Signed/Draft Choice
5/7/2020	,	Signed/Draft Choice
5/7/2020		Signed/Draft Choice
	Maluia, Cassh	Signed/Draft Choice
5/8/2020		Signed/Draft Choice
5/8/2020	Asiasi, Devin Onwenu, Mike	Signed/Draft Choice Signed/Draft Choice
5/8/2020 5/8/2020		Signed/Draft Choice
5/15/2020	Keene, Dalton	Signed/Draft Choice
5/20/2020	Dugger, Kyle	Signed/Draft Choice
JULY 2020		
7/8/2020	Newton, Cam	Signed
7/25/2020	Pipkins, Lenzy	Released
7/26/2020		Released
7/26/2020	Hastings, Will	Released
7/26/2020 7/26/2020	Lewerke, Brian Pickett, Sean	Released Released
7/26/2020	Riley, Sean	Released
7/26/2020	Smith, J'Mar	Released
7/26/2020	Tezino, Kyahva	Released
7/26/2020	Wallace, Courtney	Released
7/26/2020	Zuber, Isaiah	Released
7/28/2020	Hastings, Will	Signed
7/28/2020	Bolden, Brandon	Reserve/Opt-Out
7/28/2020	Cannon, Marcus	Reserve/Opt-Out
7/28/2020	Vitale, Danny	Reserve/Opt-Out
7/29/2020	Chung, Patrick	Reserve/Opt-Out
7/29/2020 7/30/2020	Toran, Najee Lewerke, Brian	Reserve/Opt-Out Signed
.,55,2020	and an arrange	3

AUGUST 202		
8/9/2020 8/11/2020	Jackson, Michael Kilgo, Darius	Acquired Via Trade (Detroit) Signed
	King, Brandon	Placed on Reserve/PUP List
8/12/2020	Gauthier, Tyler	Signed
8/13/2020	Miller, Lamar	Signed
8/13/2020 8/13/2020	Woodard, Dustin Coe, Nick	Placed on Reserve/Retired List Released
8/15/2020	Adeboyejo, Quincy	Released
	Braden, Ben	Signed
	Butler, Paul	Signed
8/17/2020 8/22/2020	Ellis, Alex Quessenberry, Paul	Signed Signed
8/22/2020	Williams, Xavier	Signed
8/22/2020	Ellis, Alex	Released
8/22/2020	Kilgo, Darius	Released
8/24/2020 8/24/2020	Barnett, Michael Folk, Nick	Signed Signed
8/28/2020	Hastings, Will	Released
8/29/2020	Baccellia, Andre	Signed
CERTEMBER	2020	
9/3/2020	Sanu Sr., Mohamed	Released
	Barnett, Michael	Released
	Jackson, Michael Baccellia, Andre	Released
		Released
	Berry, Rashod Bower, Tashawn	Released Released
	Braden, Ben	Released
	Bryant, Myles	Released
	Burt, Jake	Released
9/5/2020 9/5/2020	Gauthier, Tyler	Released Released
9/5/2020	Hall, Terez	Released
	Harris, Scoota	Released
	Lewerke, Brian Maluia, Cassh	Released Released
9/5/2020	Miller, Lamar	Released
9/5/2020	Murray, Bill	Released
9/5/2020	Quessenberry, Paul	Released
9/5/2020	Rohrwasser, Justin	Released
9/5/2020 9/5/2020	Ross, D'Angelo Ross, Devin	Released Released
9/5/2020	Taylor, J.J.	Released
9/5/2020	Thomas, Jeff	Released
9/5/2020	Thurman, Nick	Released
9/5/2020 9/5/2020	Williams, Xavier Zuber, Isaiah	Released Released
	Berry, Rashod	Signed to the practice squad
	Bower, Rashod	Signed to the practice squad
9/6/2020	Bryant, Myles	Signed to the practice squad
9/6/2020 9/6/2020	Burt, Jake Folk, Nick	Signed to the practice squad Signed to the practice squad
9/6/2020	Hall, Terez	Signed to the practice squad
9/6/2020	Maluia, Cassh	Signed to the practice squad
9/6/2020	Murray, Bill	Signed to the practice squad
9/6/2020 9/6/2020	Quessenberry, Paul Rohrwasser, Justin	Signed to the practice squad Signed to the practice squad
9/6/2020	Ross, D'Angelo	Signed to the practice squad
9/6/2020	Ross, Devin	Signed to the practice squad
9/6/2020	Taylor, J.J.	Signed to the practice squad
9/6/2020 9/6/2020	Thurman, Nick Williams, Xavier	Signed to the practice squad Signed to the practice squad
9/6/2020	Zuber, Isaiah	Signed to the practice squad
9/7/2020	Allen, Beau	Placed on Reserve/Injured
9/7/2020 9/7/2020	Harris, Damien Maluia, Cassh	Placed on Reserve/Injured Signed from the practice squad
9/7/2020	Taylor, J.J.	Signed from the practice squad
9/8/2020	Kinsey, Mason	Signed to the practice squad
9/8/2020	Wilkerson, Kristian	Signed to the practice squad
9/9/2020 9/9/2020	Quessenberry, Paul Levin, Corey	Released from the practice squad Signed to the practice squad
9/10/2020	Cajuste, Yodny	Placed on Reserve/Injured
9/11/2020	Levin, Corey	Released from the practice squad
9/12/2020	Folk, Nick	Elevated from the practice squad
9/12/2020 9/12/2020	Williams, Xavier Olszewski, Gunner	Elevated from the practice squad Placed on Reserve/Injured
9/12/2020	Benenoch, Caleb	Signed to the practice squad
9/14/2020	Folk, Nick	Reverted back to the practice squa
9/14/2020	Williams, Xavier	Reverted back to the practice squa
9/16/2020 9/16/2020	Bryant, Myles Folk, Nick	Signed from the practice squad Signed from the practice squad
9/16/2020	Dolegala, Jake	Signed to the practice squad
9/16/2020	Ferentz, James	Signed to the practice squad
9/19/2020	Thurman, Nick	Elevated from the practice squad
9/21/2020 9/26/2020	Thurman, Nick Ferentz, James	Reverted back to the practice squa Signed from the practice squad
9/26/2020	Thurman, Nick	Elevated from the practice squad
9/26/2020	Zuber, Isaiah	Elevated from the practice squad
9/26/2020	Andrews, David	Placed on Reserve/Injured
9/26/2020	Uche, Josh Thurman, Nick	Placed on Reserve/Injured Reverted back to the practice squa
9/28/2020 9/28/2020	Thurman, Nick Zuber, Isaiah	Reverted back to the practice squa Reverted back to the practice squa
9/28/2020	Jackson Sr., Michael	Signed to the practice squad
0.070		
10/1/2020	020 Roos, Jordan	Signed to the practice squad
10/1/2020	Kinsey, Mason	Released from the practice squad
10/2/2020	Pinckney, Michael	Signed to the practice squad
10/2/2020	Williams, Xavier	Released from the practice squad

PATRIOTS

8/2/2020 Hightower, Dont'a 8/2/2020 LaCosse, Matt

8/2/2020 Lee, Marqise 8/5/2020 Zuber, Isaiah

Reserve/Opt-out Reserve/Opt-out

Reserve/Opt-out

Signed



2020 TRANSACTIONS

OCTOBER 2020 (continued)

10/5/2020 Harris, Damien Activated to the 53-man roster 10/5/2020 Olszewski, Gunner Activated to the 53-man roster 10/5/2020 Elevated to the 53-man roster Zuber, Isaiah 10/5/2020 10/5/2020 Davis, Cody Michel, Sony Placed on Reserve/Injured Placed on Reserve/Injured 10/6/2020 Zuber, Isaiah Reverted back to the practice squad 10/8/2020 Quessenberry, Paul Signed to the practice squad 10/14/2020 Davis, Carl Signed off the Jaguars practice squad 10/15/2020 10/17/2010 Quessenberry, Paul Benenoch, Caleb Released from the practice squad Elevated to the 53-man roster 10/17/2020 Berry, Rashod Elevated to the 53-man roster 10/17/2020 Thurman, Nick Elevated to the 53-man roster 10/17/2020 Zuber, Isaiah Elevated to the 53-man roster 10/29/2020 Benenoch, Caleb Reverted back to the practice squad 10/19/2020 Berry, Rashod Reverted back to the practice squad 10/19/2020 Thurman, Nick Reverted back to the practice squad 10/19/2020 Zuber, Isaiah Reverted back to the practice squad 10/19/2020 Kinsey, Mason Signed to the practice squad 10/19/2020 Ross, Devin Released from the practice squad Placed on Reserve/Injured 10/21/2020 Eluemunor, Jermaine 10/24/2020 Andrews, David Activated to the 53-man roste 10/24/2020 Bower, Tashawn Elevated to the 53-man roster 10/24/2020 Thurman, Nick Elevated to the 53-man roster 10/25/2020 Bower Tashawn Reverted back to the practice squad 10/25/2020 Thurman, Nick Reverted back to the practice squad 10/27/2020 Steckler, Jordan Signed to the practice squad 10/27/2020 Roos, Jordan Released from the practice squad 10/28/2020 10/28/2020 Placed on Reserve/Injured
Placed on Practice Squad//Reserve Injured Copeland, Brandon 10/31/2020 Edelman, Julian Placed on Reserve/Injured 10/31/2020 Herron, Justin Placed on Reserve/Injured Thurman, Nick 10/31/2020 Signed to the 53-man roster 10/31/2020 Davis, Cody Activated to the 53-man roster 10/31/2020 Uche, Josh Activated to the 53-man roster 10/31/2020 10/31/2020 Bower, Tashawn Zuber, Isaiah Elevated to the 53-man roster Elevated to the 53-man roster

NOVEMBER 2020

11/2/2020 Bower, Tashawn Reverted back to the practice squad 11/2/2020 Zuber, Isaiah Reverted back to the practice squad 11/3/2020 Ford, Isaiah Acquired via trade (Miami) 11/3/2020 Mack, Isaiah Claimed off Waivers from Tennessee 11/3/2020 Asiasi, Devin Placed on Reserve/Injured 11/4/2020 Signed to the practice squad Glasgow, Ryan 11/4/2020 Moncrief, Donte Signed to the practice squad 11/9/2020 Bower, Tashawn Signed from the practice squad Hall, Terez 11/9/2020 Elevated to the 53-man roster 11/9/2020 Wilkerson Kristian Flevated to the 53-man roster 11/10/2020 Hall, Terez Reverted back to the practice squad 11/10/2020 Wilkerson, Kristian Reverted back to the practice squad 11/10/2020 Thomas, Jordan Claimed off Waivers from Arizona 11/10/2020 Maluia, Cassh Placed on Reserve/Injured 11/10/2020 Keene, Dalton 11/10/2020 Cantrell, Dylan Signed to the practice squad 11/10/2020 Wells, David Signed to the practice squad 11/10/2020 Glasgow, Ryan Released from the practice squad 11/12/2020 Maluia, Cassh Signed to the practice squad 11/12/2020 Dolegala, Jake Released from the practice squad Released from the practice squad 11/13/2020 Cantrell, Dylan 11/13/2020 Benenoch, Caleb Placed on Practice Squad/Reserve Injured 11/14/2020 Eluemunor, Jermaine Activated to the 53-man roster 11/14/2020 11/14/2020 Calhoun, Shilique Placed on Reserve/Injured Thurman, Nick Released 11/14/2020 Hall, Terez Elevated to the 53-man roster 11/14/2020 Maluia, Cassh Elevated to the 53-man roster 11/14/2020 Quessenberry, Paul Signed to the practice squad 11/16/2020 Hall, Terez Reverted back to the practice squad 11/16/2020 Maluia, Cassh Reverted back to the practice squad 11/16/2020 11/16/2020 Dolegala, Jake Wells, David Signed to the practice squad Released from the practice squad 11/18/2020 Thurman Nick Signed to the practice squad 11/18/2020 Burt, Jake Restored to the practice squad from IR 11/18/2020 Kinsey, Mason Released from the practice squad 11/21/2020 Hall, Terez Signed from the practice squad 11/21/2020 Activated to the 53-man roster Michel, Sony 11/21/2020 11/21/2020 Moncrief, Donte Spence, Akeem Elevated to the 53-man roster Signed to the practice squad 11/21/2020 Froholdt, Hialte Released 11/21/2020 Rivers, Derek Released 11/23/2020 Moncrief, Donte Reverted back to the practice squad 11/28/2020 Burkhead, Rex Placed on Reserve/Injured 11/28/2020 Davis, Carl Placed on Reserve/Injured 11/28/2020 Wynn, Isaiah Placed on Reserve/Injured 11/28/2020 Herron, Justin Activated to the 53-man roster 11/28/2020 Moncrief, Donte Elevated to the 53-man roster 11/28/2020 Spence, Akeem Elevated to the 53-man roster Placed on Practice Squad/Reserve Injured 11/28/2020 Burt, Jake Moncrief, Donte 11/30/2020 Reverted back to the practice squad Reverted back to the practice squad 11/30/2020 Spence, Akeem 11/29/2020 Signed to the practice squad

11/29/2020 Rey

Revnolds, Ross

12/3/2020 Cichy, Jack Claimed off waivers from Tampa Bay 12/6/2020 Keene, Dalton Signed from the practice squad 12/6/2020 Spence, Akeem Signed from the practice squad 12/6/2020 Berry, Rashod Elevated to the 53-man roster 12/6/2020 Ford Isaiah Released

Signed to the practice squad

14

DECEMBER 2020 (continued)

12/7/2020 Berry, Rashod

Reverted back to the practice squad

SERIES HISTORY

The New England Patriots will face the Los Angeles Rams for the first time since their 13-3 Super Bowl LIII victory on Feb. 3, 2019, in Atlanta.

The Patriots will play the Rams in Los Angeles for the first time since a 14-0 loss on Sept. 13, 1992, when the franchise was located in Southern California, prior to their move to St. Louis.

The two clubs have played 12 times in the regular season and twice in the Super Bowl. In addition to Super Bowl LIII, the two teams met in Super Bowl XXXVI following the 2001 season, a 24-17 New England win.

New England scored one of the greatest victories in franchise history when the Patriots defeated the heavily favored Rams in Super Bowl XXXVI. That victory followed a tight game in the 2001 regular season that ended in a 24-17 St. Louis victory at Foxboro Stadium.

The franchise moved from Los Angeles to St. Louis following the 1994 season and returned to Los Angeles in 2017.

In their last regular season meeting, the Patriots defeated the Rams, 26-10, at Gillette Stadium on Dec. 4, 2016. Including both Super Bowls wins, the Patriots have won the last six meetings.

Overall, the Patriots lead the series by a 9-5 margin, including a 2-1 record against the Rams in Los Angeles.

The series dates back to 1974, when the Patriots defeated the Los Angeles Rams by a 20-14 score at what was then Schaefer Stadium in Foxborough.

REGULAR SEASON - PATRIOTS 7, RAMS 5

Date	Result	Score	H/A	Stadium
09/29/74	W	20-14	Н	Schaefer Stadium
11/16/80	L	14-17	Н	Schaefer Stadium
12/11/83	W	21-7	Α	Anaheim Stadium
11/16/86	W	30-28	Α	Anaheim Stadium
12/24/89	L	20-24	Н	Sullivan Stadium
09/13/92	L	0-14	Α	Anaheim Stadium
12/13/98	L	18-32	Α	Trans World Dome
11/18/01	L	17-24	Н	Foxboro Stadium
11/07/04	W	40-22	Α	Edward Jones Dome
10/26/08	W	23-16	Н	Gillette Stadium
10/28/12	W	45-7	Α	Wembley Stadium*
12/04/16	W	26-10	Н	Gillette Stadium

^{*}Game played in London

POSTSEASON - PATRIOTS 2, RAMS 0

Date	Result	Score	H/A	Stadium
02/03/02*	W	20-17	Ν	Louisiana Superdome
02/03/19&	W	13-3	NM	lercedes-Benz Stadium

^{*-}Super Bowl XXXVI

SERIES BREAKDOWN

Overall Record9	-5
Home Record3	-3
Gillette Stadium3	-0
Schaefer/Sullivan/Foxboro Stadium1	-3
Road Record4	-2
Anaheim Stadium2	2-1
Trans World/Edward Jones Dome	1-1
Wembley Stadium1	-0
Neutral Site Record (at Louisiana Superdome)2	-0
Total PointsPatriots 307, Rams 23	35
Longest winning streak	
Rill Belichick vs. St. Louis/L Δ. 6-2 (6-1 with New Englan	d)

TALE OF THE TAPE

2020 Regular Season	New England	L.A. Rams
Record	6-6	8-4
Divisional Standings	3rd	1stT
Total Yards Gained	4,108	4,744
Total Offense (Rank)	342.3 (22)	395.3 (3)
Rush Offense	150.9 (3)	124.2 (8T)
Pass Offense	191.4 (30)	271.2 (5)
Points Per Game	22.8 (23)	25.0 (17)
Total Yards Allowed	4,135	3,496
Total Defense	344.6 (12)	291.3 (2)
Rush Defense	118.8 (18)	93.1 (3)
Pass Defense	225.8 (13T)	198.3 (3)
Points Allowed/Game	21.3 (7)	20.3 (5)
Possession Avg.	30:29	32:01
Sacks Allowed/Yards Lost	22/133	16/118
Sacks Made/Yards	18/121	36/252
Passing TD/Int (off.)	8/13	17/10
Passing TD/Int (def.)	16/14	14/12
Total Touchdowns	31	37
Penalties Against/Yards	45/415	51/494
Punts/Avg.	34/48.3	49/46.6
Field Goals Made/Att.	20/22	15/21
Takeaway/Giveaway Ratio	+1 (14t)	O (17T)

SUPER BOWL REMATCH

Super Bowl LIII between the Patriots and Rams was the seventh Super Bowl rematch in NFL history. The game marked the third instance that the Patriots were involved in a Super Bowl rematch, after facing the New York Giants and Philadelphia Eagles in two Super Bowls. Dallas is the only other NFL teams with two different Super Bowl rematches.

SUPER BOWL REMATCHES

Miami vs. Washington – Super Bowl VII and Super Bowl XVII

Dallas vs. Pittsburgh – Super Bowl X, Super Bowl XIII, Super Bowl XXX

San Francisco vs. Cincinnati – Super Bowl XVI, Super Bowl XXIII

Dallas vs. Buffalo - Super Bowl XXVII, Super Bowl XXVIII

New England vs. N.Y. Giants – Super Bowl XLII, Super Bowl XLVI New England vs. Philadelphia - Super Bowl XXXIX, Super Bowl LII New England vs. STL/L.A. Rams - Super Bowl XXXVI and Super Bowl LIII

[&]amp;-Super Bowl LIII

LAST REGULAR-SEASON MEETING: NEW ENGLAND 26, L.A. RAMS 10

DECEMBER 4, 2016 • GILLETTE STADIUM

	1	2	3	4	Final
Los Angeles Rams	0	0	3	7	10
New England Patriots	7	10	6	3	26

SCORING SUMMARY

First Quarter:

NE: L.Blount 43 vd. run (S.Gostkowski kick) (8-80, 4:22)

Second Quarter

NE: C.Hogan 14 yd. pass from T.Brady (S.Gostkowski kick) (4-30, 1:56) NE: S.Gostkowski 28 yd. Field Goal (13-48, 5:19)

Third Quarter

LAR: G.Zuerlein 44 yd. Field Goal (8-29, 4:55) NE: S.Gostkowski 48 yd. Field Goal (6-49, 2:42) NE: S.Gostkowski 45 yd. Field Goal (6-13, 1:56)

Fourth Quarter

NE: S.Gostkowski 45 yd. Field Goal (10-58, 4:26)

LAR: K.Britt 1 yd. pass from J.Goff (G.Zuerlein kick) (6-66, 2:14)

TEAM STATISTICS	LAR	NE
First Downs	7	20
Rushes-Yds (Net)	13-36	29-133
Passing Yds (Net)	126	269
Passes Comp-Att-Int	32-14-2	46-33-0
Total Offense Plays-Yds	49-162	75-402
Fumble Returns-Yards	0-0	0-0
Punt Returns-Yards	4-8	6-7
Kickoff Returns-Yards	4-92	2-34
Interception Returns-Yards	0-0	2-7
Punts (Number-Avg)	8-53.8	6-41.2
Fumbles-Lost	0-0	1-0
Penalties-Yards	4-30	8-46
Possession Time	22:03	37:57
Third-Down Conversions	1-12	4-16
Fourth-Down Conversions	1-1	2-2
Red-Zone Scores-Chances	1-1	1-2
Sacks By: Number-Yards	0-0	4-35
Attendance: 66,829		

RUSHING: NE- L.Blount 18-88-1 TD, D.Lewis 5-27, J.White 3-17, T.Brady 3-1. **LAR** - T.Gurley 11-38, J.Goff 1-(-1), B.Cunningham 1-(-1).

PASSING: NE - T.Brady 46-33-269 1 TD/0 INT. **LAR** -J.Goff 32-14-161 1 TD/2 INT.

RECEIVING: NE - J.Edelman 8-101, M.Mitchell 8-82, C.Hogan 4-23-1 TD, J.White 4-18, D.Lewis 4-11, D.Amendola 3-30, M.Bennett 2-4. **LAR** - B.Quick 5-48, K.Britt 2-67-1 TD, T.Higbee 2-16, L.Kendricks 2-13, T.Gurley 2-9, P.Cooper 1-8.

PATRIOTS ON THURSDAY

The Patriots will play on Thursday for the 21st time in team history. New England is 14-6 on Thursday entering this week's contest against the Rams.

PATRIOTS Date	ON THURSDAY Opponent	(14-6) Score
11/29/79	at Miami	24-39 (L)
11/22/84*	at Dallas	17-20 (L)
09/11/86	at NY Jets	20-6 (W)
10/18/90	at Miami	10-17 (L)
11/23/00*	at Detroit	9-34 (L)
11/28/02*	at Detroit	20-12 (W)
09/09/04	Indianapolis	27-24 (W)
09/08/05	Oakland	30-20 (W)
11/13/08	NY Jets	31-34 ot (L
11/25/10*	at Detroit	45-24 (W)
11/22/12*	at NY Jets	49-19 (W)
09/12/13	NY Jets	13-10 (W)
10/16/14	NY Jets	27-25 (W)
09/10/15	Pittsburgh	28-21 (W)
10/29/15	Miami	36-7 (W)
09/22/16	Houston	27-0 (W)
09/07/17	Kansas City	27-42 (L)
10/05/17	at Tampa Bay	19-14 (W)
10/04/18	Indianapolis	38-24 (W)
10/10/19	NY Giants	35-14 (W)

^{*}Thanksgiving

BILL BELICHICK ON THURSDAY

Patriots head coach Bill Belichick will coach in his 18th Thursday game, including his 17th with the Patriots. Belichick is 14-3 all-time when coaching on Thursday.

BELICHICK ON THURSDAY (14-3)

Date	Opponent	Score
10/13/94^	at Houston	11-8 (W)
11/23/00*	at Detroit	9-34 (L)
11/28/02*	at Detroit	20-12 (W)
09/09/04	Indianapolis	27-24 (W)
09/08/05	Oakland	30-20 (W)
11/13/08	NY Jets	31-34 (L) ot
11/25/10*	at Detroit	45-24 (W)
11/22/12*	at NY Jets	49-19 (W)
09/12/13	NY Jets	13-10 (W)
10/16/14	NY Jets	27-25 (W)
09/10/15	Pittsburgh	28-21 (W)
10/29/15	Miami	36-7 (W)
09/22/16	Houston	27-0 (W)
09/07/17	Kansas City	27-42 (L)
10/05/17	at Tampa Bay	19-14 (W)
10/04/18	Indianapolis	38-24 (W)
10/10/19	NY Giants	35-14 (W)

[^]Head Coach at Cleveland

^{*}Thanksgiving



CONNECTIONS

FORMER COLLEGE TEAMMATES



NE RB Damien Harris - (2015-18) * ^ NE LB Anfernee Jennings - (2015-18) * ^ LAR LB Terrell Lewis - (2016-19) ^ LAR DL A'Shawn Robinson - (2013-15) *



NE DB Terrence Brooks - (2010-13) ** NE TE Ryan Izzo - (2014-17) LAR CB Jalen Ramsey - (2013-15) ** LAR RB Cam Akers - (2017-18)



NE C David Andrews - (2011-14) NE RB Sony Michel - (2014-17) LAR LB Leonard Floyd - (2013-15) LAR LB Natrez Patrick - (2014-18) LAR Head Strength Coach Justin Lovett - (Ast S&C 2012-13)



NE C James Ferentz – (2008-12) LAR C Austin Blythe - (2011-15)



NE OL Mike Onwenu - (2016-19) NE LB Josh Uche - (2016-19) NE LB Chase Winovich - (2015-18) NE QBC Jedd Fisch - (2015-16) LAR CB David Long Jr. - (2016-18)



NE LB John Simon - (2009-12) LAR S Jordan Fuller - (2016-19) LAR LS Jake McQuaide - (2006-09)



NE DB Adrian Phillips - (2010-13) LAR RB Malcolm Brown - (2011-14)



NE OL Jermaine Eluemunor - (2014-16) LAR WR Josh Reynolds - (2014-16



NE TE Devin Asiasi - (2017-19) QBC Jedd Fisch - (Int HC 2017) LAR LB Kenny Young - (2014-17)



NE DB Myles Bryant - (2016-19) LAR DL Greg Gaines - (2014-18) LAR OL Coleman Shelton - (2013-17)



LAR RBC Thomas Brown - (RBC 2014) LAR OL Rob Havenstein - (2010-14)



NE OLC Carmen Bricillo - (OLC 2010-18) LAR DL Derek Rivers - (2013-16)

- ** Won 2013 National Championship with Florida State
- * Won 2015 National Championship with Alabama
- ^ Won 2017 National Championship with Alabama

RAMS TIES TO NEW ENGLAND

S John Johnson III College: Boston College (2013-16)

STC John Bonamego -Coaching: Maine (Ast. Coach 1988-91)

Coaching: Brown (QBC 2010) (Pass Game/QBC 2012-13) Ast. OBC Liam Coen -

Coaching: University of Rhode Island (Pass Game 2011)

Coaching: UMass (Pass Game 2014-15) Coaching: Maine (OC 2016-17) College: UMass (QB 2004-07) Hometown: Warwick, RI

High School: La Salle Academy (Providence, RI)

Ast. OLC Andy Dickerson Coaching: Tufts University (Grad Ast. 2003)

College: Tufts University (OL 1999-02)

Pass Game Coordinator -Coaching: Hartford Colonials (WRC 2010)

Coaching: BB&N (OC 2011) Coaching: UMass (TEC 2013-15) (OLC 2014-15)

College: Tufts University (TE 1999-02)

WORTH NOTING

Rams assistant wide receivers coach Zac Robinson was drafted by the Patriots 250th overall in the seventh round of the 2010 draft. He spent one season on the practice squad in New England.

L.A. cornerback Troy Hill spent a brief period of time with the Patriots in 2015 after being released by Cincinnati on December 24th. Five days later, the Rams claimed him off waivers.

FORMER NFL TEAMMATES





QB Brian Hoyer - (2016)



LB Leonard Floyd - (2016-19)

K Nick Folk - (2007-09)



TEC Wes Phillips - (O Ast. 2007-12)

DB Justin Bethel - (2019) OL Jermaine Eluemunor - (2017-18)



CB Darious Williams - (2018) LB Kenny Young - (2018-19)

DB Stephon Gilmore - (2012-16)



WR Robert Woods - (2013-16) OLC Aaron Kromer - (OLC 2015-16) OQC Zak Kromer - (Coaching Ast. 2016)

DB Jason McCourty - (2017)



OL Austin Corbett - (2018-19) CBC Aubrey Pleasant - (Off staff 2013)

WR Donte Moncrief - (2014-17)



OL Austin Blythe - (2016)

DB Cody Davis - (2018-19) QBC Jedd Fisch - (2013-2014) WR Donte Moncrief - (2018)



CB Jalen Ramsey - (2016-19) agement Jacues McClendon (C 2013-14)

DL Lawrence Guy - (2013-14) DB Adrian Phillips - (2014-19)



Ast. HC Joe Barry - (LBC 2011-14) DLC Erisc Henderson - (2017-18)

K Nick Folk - (2010-16)



OC Kevin O'Connell - (QB 2011)

PATRIOTS TIES TO CALIFORNIA

College: UCLA (2017-19) TE Devin Asiasi

Hometown: Shoreview, CA

P Jake Bailey -College: Stanford

Hometown: Solana Beech, CA

DB Myles Bryant -Hometown: Pasadena, CA

LS Joe Cardona -Hometown: El Cajon, CA

K Nick Folk -Hometown: Sherman Oaks, CA

WR Matthew Slater -College UCLA (2004-07)

Hometown: Anaheim, CA

Special Teams Ast Joe Houston - College: USC (2007-10)

FORMER PATRIOTS

DE Derek Rivers - (2018-20).... Won Super Bolw LIII with the Patriots

Ast. OLC Andy Dickerson - (Operations Intern 2004-05) (Football Ops Ast. 2005)

OC Kevin O'Connell - Drafted 94th overall in 2008 as a quarterback. Spent one year with the

Pass Game Coordinator Shane Waldron – (Operations 2002-04) (OQC 2008) (TEC 2009) Was part of the Super Bowl XXXVIII and XXVIX teams Director of Pro Scouting Ray Agnew - (DT 1990-94)

FORMER RAMS

DB Cody Davis (2013-17)

OBC Jedd Fisch - (Offensive Assistant, 2018-19)

OC Josh McDaniels - (OC 2011)



PATRIOTS WHAT TO LOOK FOR THIS WEEK

IF THE PATRIOTS WIN...

- New England will improve on their NFL-best 90-31 record during the month of December since 1994, when Robert Kraft purchased the team.
- · And a player eclipses 100 yards rushing, the team will improve to 54-3 since the 2000 regular season when a player rushes for at least 100 yards.
- And the team does not commit a turnover, New England will win its 73rd game since 2008 without committing a turnover. The Patriots enter Week 14 with a 72-10 record in zero turnover games since 2008.

WHAT TO LOOK FOR...

- Last week, the Patriots won with a 45-0 shutout victory over the L.A. Chargers. The team last achieved back-to-back shutout wins in 1982, with a 3-0 win vs. Miami on Dec. 12 followed by a 16-0 win at Seattle on Dec. 19.
- The New England rushing attack enters this week third in the NFL, averaging 150.9 rushing yards per game (1,811 total rushing yards), on pace for 2,415 rushing yards for the season. That would rank fourth in team annals behind the 3,165 rushing yards in 1978, 2,948 in 1976 and 2,605 in 1983.
- The Patriots are averaging 4.55 yards per rushing attempt (398 rushes for 1,811 yards). If the team holds that pace, it would mark the fifth-highest average in team history.
- Damien Harris (3) and Sony Michel (1) have combined for four 100-yard rushing performances so far in 2020, the most since 2007 (5).

BEST DECEMBER RECORD SINCE 1994					HIGHEST RUSHING AVERAGE IN PATRIOTS HIS			
Team	W	L	T	Pct	Season	Attempts	Yards	Average
New England	89	31	0	.742	1976	591	2,948	4.99
Green Bay	88	33	0	.727	1983	538	2,605	4.83
Pittsburgh	80	41	0	.661	1978	671	3,165	4.72
Indianapolis	75	47	0	.615	1962	432	1,970	4.56
Baltimore	64	46	0	.582	2020	398	1.811	4.55

P JAKE BAILEY

WHAT TO LOOK FOR...

- Jake Bailey is second in the NFL with 45.4 net yards per punt. Detroit's Jack Fox currently leads the NFL at 45.6.
 Bailey's gross punting average is 48.3 yards per punt. If it holds it would be the highest in team history. Zoltan Mesko set the team record by averaging 46.5 yards per punt in 2011.
- Bailey's 45.4 net yards per punt would set a new Patriots single-season record. Zoltan Mesko currently holds the
 record after averaging 41.5 net yards per punt in 2011 (minimum 40 punts).
- Bailey's punting in 2020 has allowed just 38 return yards so far in 2020, the fewest yards allowed by any team. The
 Patriots record for fewest punt return yards allowed in a season is 75 in 2007.



K NICK FOLK

WHAT TO LOOK FOR...

- Entering this week's game, Patriots K Nick Folk has successfully converted 20 consecutive field goal attempts, now the second-longest streak of his
 career, behind the 23 consecutive field goals made in 2013 when Folk played for the New York Jets. Overall, Folk now has seven streaks of 10 or
 more consecutive field goal conversions in his career.
- Folk enters this week 20-of-22 on field goal attempts in 2020, good for a 90.9 percent conversion rate. Stephen Gostkowski holds the single season club record when he converted 35-of-37 field goals in 2014, good for a 94.6 conversion rate.


RB DAMIEN HARRIS

WHAT TO LOOK FOR...

Harris is averaging 5.09 yards per carry (126 rushing attempts for 641 yards) in 2020. Four Patriots have finished
with at least a 5.0-yard average (minimum 100 attempts) in a single season. If Harris holds his current pace, he will
finish with the third-highest single-season rushing average in team history.

HIGHEST RUSHING AVERAGE IN A SINGLE SEASON/PATRIOTS HISTORY (MINIMUM 100 ATTEMPTS)

Player	Season	Attempts	Yards	Average
Don Calhoun	1976	129	721	5.59
Mosi Tatupu	1983	106	578	5.45
Damien Harris	2020	126	641	5.09
LeGarrette Blount	2013	153	772	5.05
Carl Garrett	1969	137	691	5.04





PATRIOTS WHAT TO LOOK FOR THIS WEEK

CB J.C. JACKSON

WHAT TO LOOK FOR...

DB Ron Hall set a Patriots franchise record in 1964 with 13 takeaways (11 interceptions, 2 fumble recoveries) in a single season. J.C. Jackson has recorded seven interceptions and recovered two fumbles for nine takeaways in 2020, becoming the third Patriot with at least nine takeaways in a single season since 1990. CB Asante Samuel (10 interceptions) has the team mark for most takeaways in a single season under Bill Belichick as Patriots head coach.

MOST TAKEAWAYS BY A PATRIOT IN A SEASON

Player	Year	Takeaways	Interceptions	Fumble Recoveries
Ron Hall	1964	13	11	2
Mike Haynes	1976	10	8	2
Fred Marion	1985	10	7	3
Ty Law	1998	10	9	1
Asante Samuel	2006	10	10	0
J.C. Jackson	2020	9	7	2
Steve Nelson	1978	9	5	4

QB CAM NEWTON

WHAT TO LOOK FOR...

- Cam Newton has scored 11 rushing touchdowns in 2020. With one more rushing touchdown, he will tie former Patriots QB Steve Grogan for the Patriots team record for most rushing TDs in a season by a QB. He set the NFL record for rushing touchdowns by a QB in a single season with 14 in 2011.
- · Newton is the only QB in NFL history with three double-digit rushing touchdown seasons.
- Newton has four multi-rush TD games so far this season, most by a QB in a single season in NFL history.
- Steve Grogan set a Patriots QB record in 1978 with 81 rushing attempts for 539 yards. Newton currently has 106 carries for 435 yards and is on pace for 141 rushing attempts for 580 yards.



MOST MULTI-RUSH TD GAMES BY A QB IN A SEASON

MOST RUSH TDS BY A QB IN A SEASON

Player	Team	Season	Rush TDs	Player	Team	Season	Multi-TD Games
Cam Newton	Carolina	2011	14	Cam Newton	New England	2020	4
Steve Grogan	New England	1976	12	Cam Newton	Carolina	2011	3
Cam Newton	New England	2020	11	Steve McNair	Tennessee	1997	3
Johnny Lujack	Chicago	1950	11	Kordell Stewart	Pittsburgh	1997	3
Tobin Rote	Green Bay	1956	11	Steve Grogan	New England	1976	3
Kordell Stewart	Pittsburgh	1997	11	Johnny Lujack	Chicago	1950	3

WR GUNNER OLSZEWSKI

WHAT TO LOOK FOR...

- Olszewski currently leads the NFL with a 26.9 punt return average on nine punt returns for 242 yards. The NFL record for highest punt return average in a single season belongs to Herb Rich of the 1950 Baltimore Colts, who returned 12 punts for 276 yards, good for a 23.0 yard average (minimum 12 returns).
- The Patriots single-season record for highest punt return average belongs to Julian Edelman, who carried a 15.5 yard return average in 2012.

RB JAMES WHITE

WHAT TO LOOK FOR...

- White needs two receiving touchdowns to tie Larry Garron (26) for the most in franchise history by a running back.
- White's 357 career regular season receptions rank ninth in team history. He needs seven more receptions to move past Irving Fryar (363) into eighth place.
- Since White became a regular contributor on offense in 2015, he has more receptions (352), receiving yards (3,053) and receiving touchdowns (24) than any other running back in the NFL.



PATRIOTS 45, CHARGERS 0

DECEMBER 6, 2020 · SOFI STADIUM

		_	3	-	riiidi
New England Patriots	7	21	7	10	45
Los Angeles Chargers	0	0	0	0	0

TEAM NOTES

- Patriots reach .500 record after a 2-5 start.
- Patriots score on two special teams plays a punt returned for a TD and a blocked field goal returned for a TD. It marked the third time the Patriots had two special teams scores under Bill Belichick.
- Cam Newton becomes the only NFL quarterback with double-digit rushing touchdowns in three different seasons.
- Newton sets NFL record for most multiple-TD games in a season by a QB with four in 2020.
- Gunner Olszewski scores first NFL touchdown on a 70-yard punt return.
- Olszewski adds his first offensive touchdown on a career-long 38-yard reception.
- J.C. Jackson has seventh pick and ninth turnover in 2020.

PATS CLIMB BACK TO .500

The Patriots reached a .500 record at 6-6 after a 2-5 start with the 45-0 win over the Chargers. The Patriots lead the NFL with 19 straight seasons of at least a .500 record (2001-19), which is the second-longest in NFL history to the 21 straight seasons of at least a .500 record by Dallas (1965-1985).

SPECIAL TEAMS SUCCESS

The Patriots scored two touchdowns on special teams. WR Gunner Olszewski scored on a 70-yard punt returned for a touchdown and then DB Cody Davis blocked a field goal that was returned 44 yards for a touchdown by S Devin McCourty. Both of those plays were in the second quarter. It is the third game under Bill Belichick that the Patriots have scored two times on special teams. The Patriots scored two touchdowns on special teams with a 95-yard kickoff return by WR Cordarrelle Patterson in the second quarter and a 29-yard return of a blocked punt by LB Kyle Van Noy in the third at Chicago on Oct. 21, 2018. On Oct. 4, 2010, at Miami, WR Brandon Tate returned a kickoff 103 yards for a score and CB Kyle Arrington returned a blocked field goal 35 yards for a touchdown. It is the fifth time since the 1970 AFL-NFL merger that the Patriots have had two special teams touchdowns in one game - Nov. 18, 1979, vs. Baltimore and Nov. 23, 1980, vs. Baltimore were the others. It is the second time that the Patriots have scored two special teams touchdowns in one quarter. The Patriots scored two special teams touchdowns in the fourth quarter vs. Baltimore on Nov. 23, 1980.

A RARE OCCURRENCE

The Patriots are the sixth team in NFL history with both a punt returned for a touchdown and a blocked field goal returned for a touchdown in the same game and the first since Baltimore in Week 12 of the 2015 season.

BLOCKED FG RETURNED FOR A SCORE

Devin McCourty returned a blocked field goal 44 yards for a touchdown in the second quarter. It is the first blocked field goal returned for a touchdown for the Patriots since DB Kyle Arrington returned a blocked field goal 62 yards for a touchdown vs. Miami on Dec. 14, 2014.

FINDING WAYS TO SCORE

The Patriots now have four non-offensive touchdowns in 2020. The 2020 Patriots recovered one fumble for a touchdown, returned an interception for a touchdown, returned a blocked field goal and returned a punt for a touchdown. The Patriots 11 non-offensive touchdowns since the start of the 2019 season are the most in the NFL during that time. Baltimore is second with 10 non-offensive touchdowns over that span. Last season, the Patriots had seven non-offensive touchdowns. They returned two fumbles, two blocked punts, and three interceptions for touchdowns. The Patriots' record for most non-offensive touchdowns in a season is nine in 2010 and 1961.

BLANKING THE OPPONENT

The Patriots earned their 29th shutout in franchise history and 12th under Bill Belichick with the 45-0 victory over the Los Angeles Chargers. It is the Patriots' first shutout since a 33-0 win at the New York Jets on Oct. 21, 2019.

INDIVIDUAL NOTES

BELICHICK PASSES LANDRY

New England Patriots head coach Bill Belichick coached in his 455th NFL game against the Chargers to move past Tom Landry for the third-most games coached in NFL history, behind the 526 games coached by Don Shula and the 506 games by George Halas.

MOST GAMES AS A HEAD COACH IN NFL HISTORY (INCLUDING POSTSEASON)

Head Coach	Team(s)	Years	Games	W	L	T	Pct.
Don Shula	BLT/MIA	1963-95	526	347	173	6	.666
George Halas	Chicago	1920-29, 33-41,	506	324	151	31	682
		46-55, 58-67					
Bill Belichick	CLE/NE	1991-95, 2000-20	455	310	145	0	.681
Tom Landry	Dallas	1960-88	454	270	178	6	.601

NEWTON'S NOSE FOR THE END ZONE

Cam Newton capped the Patriots' first offensive drive with a 1-yard touchdown run, his 10th rushing touchdown of the season. He added a 2-yard touchdown run in the second quarter for his 11th of the season. Newton is the only NFL quarterback with three seasons with double-digit rushing touchdowns in a season. He had an NFL-record of 14 in 2011, 10 in 2015 and now 11 in 2020. The Patriots record for most rushing touchdowns by a quarterback in a season is 12 by Steve Grogan in 1976.

MOST RUSH TDS BY A QB IN A SEASON

Player	Team	Season	Rush TDs
Cam Newton	Carolina	2011	14
Steve Grogan	New England	1976	12
Cam Newton	New England	2020	11
Johnny Lujack	Chicago	1950	11
Tobin Rote	Green Bay	1956	11
Kordell Stewart	Pittsburgh	1997	11

NEWTON REACHES DOUBLE-DIGIT RUSH TDS

Newton became the 11th Patriots player to reach at least 10 rushing touchdowns.

MOST RUSH TDS BY A PATRIOT IN A SINGLE SEASON

Player	Rush TDs	Season
LeGarrette Blount	18	2016
Curtis Martin	14	1996
Curtis Martin	14	1995
BenJarvus Green-Ellis	13	2010
Corey Dillon	13	2006
Steven Ridley	12	2012
Corey Dillon	12	2005
Corey Dillon	12	2004
Antowain Smith	12	2001
Steve Grogan	12	1976
Cam Newton	11	2020
BenJarvus Green-Ellis	11	2011
Horace Ivory	11	1978
Jim Nance	11	1966
Tony Collins	10	1983

ANOTHER NEWTON RECORD

Newton scored multiple rushing touchdowns in a game for the fourth time in 2020, the most in a single season by an NFL quarterback.



MOST MULTI-RUSH TD GAMES BY A QB IN A SEASON

Player	Team	Season	Multi-TD Games
Cam Newton	New England	2020	4
Cam Newton	Carolina	2011	3
Steve McNair	Tennessee	1997	3
Kordell Stewart	Pittsburgh	1997	3
Steve Grogan	New England	1976	3
Johnny Lujack	Chicago	1950	3

10TH CAREER MULTI-TD RUSH PERFORMANCE

Newton had his 10th game with at least two rushing touchdowns, the most in NFL history by an NFL quarterback.

CAM NEWTON MULTI-TD RUSHING GAMES

Date	Opponent	Rush TDs
12/04/11	at Tampa Bay	3
12/06/20	at L.A. Chargers	2
11/01/20	at N.Y. Jets	2
09/20/20	at Seattle	2
09/13/20	vs. Miami	2
09/23/18	vs. Cincinnati	2
01/03/16	vs. Tampa Bay	2
11/26/12	at Philadelphia	2
11/20/11	at Detroit	2
10/02/11	at Chicago	2

MOST MULTI-RUSH TD GAMES BY A QB

Player	Games
Cam Newton	10
Otto Graham	7
Jack Kemp	7
Steve McNair	7
Steve Young	7

NEWTON ANOTHER RECORD

Newton extended his NFL record with his 42nd career performance with both a rushing and passing touchdown. Steve Young (31), Aaron Rodgers (25) and Frank Tarkenton (24) are next in line.

GUNNER IN THE ZONE

WR Gunner Olszewski scored his first NFL touchdown on a 70-yard punt return in the second guarter. It is the first punt return for a touchdown for New England since WR Julian Edelman returned a punt 84 yards vs. Denver on Nov. 2, 2014. Olszewski's return comes on the heels of an 82-yard punt return for a touchdown that was reduced after a penalty to a 58-yard punt return in the win vs. Arizona on Nov. 29.

TEAM RECORD FOR OLSZEWSKI

Olszewski added a 61-yard punt return in the fourth quarter, in addition to his 70-yard touchdown return in the second quarter. He is the first player in Patriots history with two punt returns of at least 60 yards in a single game and the first NFL player to do so since Indianapolis RB Nyheim Hines had 84- and 71-yard punt returns for touchdowns vs. Carolina on Dec. 22, 2019.

OLSZEWSKI SECOND-MOST PR YARDS IN A GAME

Olszewski finished with 145 punt return yards, the second-most ever by a Patriots player in a single game.

MOST PUNT RETURN YARDS IN A GAME/PATRIOTS

Mike Haynes vs. Buffalo, Nov. 7, 1976

Gunner Olszewski, at LA Chargers, Dec. 6, 2020

FIRST TD RECEPTION

Olszewski scored his first touchdown reception on a career-long 38-yard pass from QB Jarrett Stidham in the fourth quarter. His previous best was a 29-yard reception vs. the NY Giants on Oct. 10, 2019.

MCCOURTY SCORES AGAIN

DB Devin McCourty returned a blocked field goal 44 yards for a touchdown in the second quarter. It is his second touchdown of the 2020 season. He returned an interception 43 yards for a touchdown at Seattle on Sept. 20.

DAVIS ON THE BLOCK

DB Cody Davis blocked Michael Badgley's 58-yard field goal attempt right before halftime and S Devin McCourty returned it 44 yards for a touchdown. It was Davis' first blocked field goal. He blocked an extra point vs. Houston on Nov. 3, 2019, while with Jacksonville. It also marked the second blocked kick of the 2020 season for the Patriots. DB Justin Bethel blocked an extra point vs. San Francisco on Oct. 25.

WINO'S FIRST PICK

DL Chase Winovich recorded his first career interception when he picked off Chargers QB Justin Herbert in the third quarter.

JACKSON EYING TAKEAWAY RECORD

J.C. Jackson has recorded seven interceptions and recovered two fumbles for a total of nine takeaways in 2020. CB Asante Samuel (10 interceptions) has the team mark for most takeaways in a single season under head coach Bill Belichick. The all-time Patriots record is held by DB Ron Hall, who recorded 13 takeaways (11 interceptions, 2 fumble recoveries) in a single season

MOST TAKEAWAYS BY A PATRIOT UNDER BILL BELICHICK

Player	Year	Takeaways	Interceptions	Fumble
Recoveries		-	•	
Asante Samuel	2006	10	10	0
J.C. Jackson	2020	9	7	2
Kyle Arrington	2011	8	7	1

FOLK EXTENDS FG STREAK

K Nick Folk extended his streak to 20 consecutive field goals with his 32yard field goal in the fourth guarter. It is the second-longest streak of his career. He made 23 straight field goals in 2013 when he played for the New

BAILEY PINNING OPPONENTS

Jake Bailey's punting in 2020 has allowed an NFL-low of 38 punt return yards. The Patriots record for fewest yards allowed on punt returns in a season is 75 in 2007.

PHILLIPS' CAREER DAY

S Adrian Phillips tied a career high with 12 total tackles. He also had 12 tackles at Denver in 2018 and at New England in 2017 while he played for the Chargers. Phillips leads the 2020 Patriots with 82 total tackles, a new single-season high. His previous best was 77 total tackles in 2018 with the Chargers.

LINEUP NOTES

MICHEL RETURNS TO FORM

RB Sony Michel had his first rushing attempts since returning from injured reserve. He finished the game with 10 rushing attempts for 35

KEENE BACK IN ACTION

TE Dalton Keene returned to action after missing three games while on injured reserve.



PATRIOTS PROJECTED CONTRIBUTORS: OFFENSE

QB



CAM NEWTON | 6-5 | 245 | AUBURN

- Played nine seasons with the Carolina Panthers after joining the team as the No. 1 overall pick in the 2011 NFL Draft. Signed with New England on July 8,
- League MVP in 2015 and a three-time Pro Bowl selection.
- Is the first NFL player with 30,000 passing yards and 5,000 rushing yards.





JAMES WHITE | 5-10 | 205 | WISCONSIN

- Holds three Super Bowl single-game records for receptions (14), points (20) and TDs (three).
- Currently has the most receptions (350), receiving yards (3,053) and receiving touchdowns (24) by a running back since 2015.
- Elected captain by his teammates for the past three seasons.

RB 37



DAMIEN HARRIS | 5-11 | 213 | ALABAM*I*

- After playing sparingly as a third-round draft choice in 2019, Harris earned the starting RB role and now leads the team in rushing.
- Produced his first 100-yard rushing game at Kansas City (10/5), picking up 100 yards on 17 carries. Now has three 100-yard rushing performances in 2020.
- Played youth football on the same team as QB Jarrett Stidham for a season in 2003. The duo also competed against one another in college and were both drafted by New England in 2019.

WR 10



DAMIERE BYRD | 5-9 | 180 | SOUTH CAROLINA

- Fifth-year WR out of South Carolina joined the Patriots as a free agent in the 2020 offseason.
- Was teammates with Cam Newton on the Carolina Panthers from 2015-18.
- Set career-highs in 2020 with 37 receptions for 518 yards receiving.

WR 16



<u> Jakobi M</u>eyers | 6-2 | 200| N.C. State

- Second-vear receiver made the team as an undrafted rookie in 2019.
- Has emerged as a strong contributor in 2020 and posted single-game career highs with 12 receptions for 169 yards in a win at N.Y. Jets (11/9).



DAVID ANDREWS | 6-3 | 300 | GEORGIA

- Signed as a rookie free agent in 2015 and has played in 69 games over his six seasons.
- Has been named team captain four times (2017- 20). Was named to the Patriots All-Decade 2010s team at center



JOE THUNEY | 6-5 | 308 | N.C. STATE

- First player in NFL history to start in the Super Bowl in each of his first three
- Has played the most offensive snaps in the NFL since entering the league in 2016 with 5,245. Philadelphia's Jason Kelce (5,200) is second.



SHAQ MASON | 6-1 | 310 | GEORGIA TECH

- Full name is Shaquille Olajuwon Mason after Shaquille O'Neal and Hakeem
- Was named to the Patriots All-Decade 2010s team at guard.
- Has started 80-of-85 career games, playing mainly right guard.



JERMAINE ELUEMUNOR | 6-4 | 335 | TEXAS A&M

- Born in London and began playing football after moving to the U.S. at the age of 14. Drafted in the fifth round by Baltimore in 2017.
- Joined New England via trade during the 2019 preseason from Baltimore.
- Started four games at right tackle this season and made his second career start at left tackle vs. Arizona (11/29)

N'KEAL HARRY



- Started 2019 rookie season on IR. Played seven games and caught first career touchdown in a 13-9 win vs. Dallas (11/24).
- Became the first receiver the Patriots have selected in the first round since Terry Glenn in 1996.
- Left Arizona State sitting third in program history in both career receptions and career receiving yards.

RYAN IZZO | 6-5 | 255

games in 2020 and caught 13 passes for 199 yards.



- Caught first career touchdown pass at Washington in a 33-7 win in 2019
- Spent his rookie season in 2018 on injured reserve.



PATRIOTS PROJECTED CONTRIBUTORS: DEFENSE



BYRON COWART | 6-3 | 300 | MARYLAND

- Drafted by New England in the fifth round (159th overall) of the 2019 NFL Draft out of Maryland
- Played sparingly in five games as a rookie in 2019.
- Has moved into a prominent role in 2020 and made his first career start in the season-opener vs. Miami, Has 21 tackles in 10 games.



LAWRENCE GUY | 6-4 | 315 | ARIZONA STATE

- Started 10 games for the Patriots in 2020 and has registered 37 tackles, one sack and one fumble recovery.
- Nine-year NFL veteran with stints with the Packers, Colts, Chargers and Ra-
- He was named to the Patriots All-Decade Team for the 2010s.



JOHN SIMON | 6-2 | 260 | OHIO STATE

- Has started all 12 games in 2020 and tallied 41 tackles, two sacks and three passes defensed.
- Was named Big-10 Defensive Player of the Year in 2012 after his senior season

DEATRICH WISE JR. | 6-5 | 275

91

- Played in every game in 2020 and totaled 35 tackles. 21/2 sacks and one fumble recovery for a TD.
- Scored his first touchdown against the Raiders (9/27) after helping force a fumble on a sack at the goal line.
- Finished with 26 tackles 2019.



CHASE WINOVICH | 6-3 | 250 | MICHIGAN

- Third-round draft pick out of Michigan in 2019, played as a reserve on defense and on special teams as a rookie. Recorded his first NFL touchdown on a blocked punt vs. N.Y. Giants (10/10/19).
- Tallied 5½ sacks as a rookie and leads the team with 3½ sacks in 2020.



- Showed promise as a fifth-round pick in his rookie season before getting iniured.
- Has started nine games at LB in 2020 and registered 67 tackles and $1\frac{1}{2}$ sacks.
- Notched a career-high 13 tackles vs. Arizona (11/29).
- He was the first three-time captain at Purdue. Named Patriots captain in 2020.

JONATHAN JONES | 5-10 | 190







 Originally signed as a rookie free agent in 2016.



STEPHON GILMORE | 6-1 | 202 | SOUTH CAROLINA

- Was named AP Defensive Player of the Year last season, the first defensive back to win the award since Troy Polamalu in 2010 and the first corner back since Charles Woodson in 2009.
- Has been selected to two consecutive Pro Bowls.
- His 20 passes defended in 2019 were the most in the league and rank sixth all time in team history. Ty Law has the most with 27 in the 1998 season.



J.C. JACKSON | 6-1 | 198 | MARYLAND

- · Signed as a rookie free agent in May of 2018.
- Second in the NFL with 15 interceptions since 2018.
- · Set a team record with a takeaway in seven consecutive games and an interception in five straight contests.
- Second in the NFL with seven interceptions in 2020.



ADRIAN PHILLIPS | 5-11 | 210 | TEXAS

- Seven-year veteran singed with New England this past offseason after six seasons with the Chargers. Originally entered the NFL as a rookie free agent and started his pro career on the Chargers practice squad.
- Earned Pro Bowl and AP All-Pro First-Team accolades as a special teamer in
- Leads the team with 82 tackles through 12 games



DEVIN McCOURTY | 5-10 | 195 | RUTGERS

- Named captain every year since 2011.
- Was named to the Patriots 2010s All-Decade Team as a safety.
- Was named AFC Defensive Player of the Month for September 2019.
- Has started every game in 2020 and registered 47 tackles and two intercep-

JASON McCOURTY | 5-11 | 195





- He and his brother Devin are just the third set of twins to play on the same NFL team together, joining Gene and Tom Olsen for the Louisville Colonels (1926) Shaquill and Shaquem Griffin, currently on the Seattle Seahawks.
- Jason and Devin are enshrined in the Rutgers Hall of Distinguished Alumni.



INDIVIDUAL AND TEAM NOTES



ROBERT KRAFT CHAIRMAN 8 CEO

6

10

SUPER BOWL WINS

CONFERENCE TITLES

THE MOST BY ANY SINGLE OWNER IN PRO FOOTBALL HISTORY

FASTEST OWNER IN NFL HISTORY TO REACH

300 WINS

23-YEAR

SEASON TICKET HOLDER
BEFORE BUYING THE TEAM IN 1994

Since purchasing the team in 1994, the Patriots, under Robert Krafts' leadership, have experienced one of the most dramatic turnarounds in the history of sports. Kraft has led the two most dominant decades in NFL history in terms of overall wins – 141 (2010-19) and 126 (2000-09)

Mr. Kraft is the most successful owner since he purchased the team in 1994 in terms of wins (330), division titles (19), winning percentage (.693), playoff wins (33), playoff seasons (21).



Since Robert Kraft purchased the team in 1994, the Patriots have experienced one of the most dramatic turnarounds in the history of sports. In his 26 seasons of ownership, he has transformed one of the league's least successful clubs into what many observers view as a model NFL franchise. In the five seasons immediately preceding his purchase (1989-93), the Patriots were a moribund team, winning just 19 of 80 games (.238 pct.), logging the worst record in the NFL over that span. When he bought the franchise on Jan. 21, 1994, Kraft announced



his intention to bring a championship to New England, a tall order considering the team's previous success rate. But under Kraft's leadership, the Patriots have won more division titles (19), conference crowns (10) and Super Bowl championships (6) than any other NFL team. Additionally, the Patriots have achieved the most winning seasons (23) and have the fewest losing seasons (2) since Kraft assumed ownership beginning in 1994. Super Bowl LIII was the 10th Super Bowl appearance since Kraft purchased the team, a period during which no other team has appeared in more than four Super Bowls. In Kraft's 26 seasons, the Patriots have qualified for the playoffs 21 times, more than doubling the franchise's accomplishments during its first 34 seasons. Kraft earned his 23rd winning season in 26 years of owning the franchise in 2019.

THE				
OTAL VICTORIES SINC	•			•
New England Patriots				
Pittsburgh Steelers				
Green Bay Packers				27
OTAL VICTORIES SINC	E 1994 (II	VCL. POS	STSEAS	ON)
New England Patriots				330
Pittsburgh Steelers				293
Green Bay Packers				292
Indianapolis Colts				26
OST HOME VICTORIES	SINCE 1	99 <i>4 (INC</i>	e Post	TSEASO!
New England Patriots		-		
Green Bay Packers				
Pittsburgh Steelers				
Denver Broncos				
INNING PERCENTAGE				
	SINCE 19	194 (INC L		
TEAM New England Patriots	330	146	7 0	Pct. .693
Pittsburgh Steelers	293	166	2	.638
Green Bay Packers	292	172	2	.629
Indianapolis Colts	265	194	0	.577
•			· ·	.077
LAYOFF WINNING PER				
TEAM	W	L	T	Pct.
New England Patriots	33	15	0	.688
Denver Broncos	14	9	0	.609
Baltimore Ravens	15	10 14	0	.600
Pittsburgh Steelers New York Giants	20 10	14 7	0	.588 .588
San Francisco 49ers	14	10	0	.583
Sali Flancisco 49ers	14	10	U	.565
New England Patriots Denver Broncos Baltimore Ravens Green Bay Packers Pittsburgh Steelers N.Y. Giants				
Denver Broncos	ONSHIPS	SINCE 1	994	2
Denver Broncos	ONSHIPS	SINCE 1	994	
Denver Broncos	ONSHIPS	SINCE 1	994	
Denver Broncos	ONSHIPS	SINCE 1	994	10
Denver Broncos	ONSHIPS	SINCE 1	994	10
Denver Broncos	ONSHIPS	SINCE 1	994	10
Denver Broncos	ONSHIPS	SINCE 1	994	10
Denver Broncos	ONSHIPS	SINCE 1	994	10
Denver Broncos	ONSHIPS	SINCE 1	994	10
Denver Broncos	ONSHIPS MIPS SINC	SINCE 1	994	10
Denver Broncos	ONSHIPS HIPS SINC	SINCE 1	994	10
Denver Broncos	ONSHIPS HIPS SINC	SINCE 1	994	
Denver Broncos	ONSHIPS HIPS SINC	SINCE 1	994	
Denver Broncos	ONSHIPS HIPS SINC	SINCE 1	994	
Denver Broncos	ONSHIPS HIPS SINC	SINCE 1	994	11
Denver Broncos	ONSHIPS HIPS SINC	SINCE 1	994	
Denver Broncos	ONSHIPS HIPS SINC	SINCE 1	994	
Denver Broncos	ONSHIPS HIPS SINC	SINCE 1	994	
Denver Broncos	ONSHIPS HIPS SINC	SINCE 1	994	
Denver Broncos	DNSHIPS HIPS SINC	SINCE 1	994	
Denver Broncos	NCE 1994 L TIME (1933-pres	SINCE 1	994	
Denver Broncos	NCE 1994 L TIME (1933-presoresent)	SINCE 1	994	
Denver Broncos	NCE 1994 L TIME (1933-presoresent)	SINCE 1	994	
Denver Broncos	NCE 1994 L TIME (1933-presoresent)d Patriots	SINCE 1:	994	
Denver Broncos	DNSHIPS MIPS SINCE 1994 L TIME (1933-presoresent) d Patriots (SINCE 1: EE 1994 ent) (1994-pre-	994 	
Denver Broncos	NCE 1994 L TIME (1933-presoresent) d Patriots (SINCE 1:	994 	
Denver Broncos	NCE 1994 L TIME (1933-presoresent)d Patriots (SINCE 1.	994 	
Denver Broncos	NCE 1994 L TIME (1933-presort)d Patriots (SINCE 1	994 sent)	
Denver Broncos	NCE 1994 L TIME (1933-presoresent)d Patriots (SINCE 1	994 sent)	
Denver Broncos	DNSHIPS HIPS SINCE NCE 1994 L TIME (1933-presoresent) d Patriots (SINCE 1.	994 	
Denver Broncos	DNSHIPS HIPS SINCE NCE 1994 L TIME (1933-presoresent) d Patriots (SINCE 1:	994 	
Denver Broncos	NCE 1994 L TIME (1933-presoresent) d Patriots (SINCE 1.	994 	

DYNASTY VS. DYNASTY

Of all of the great teams throughout the Super Bowl era, the New England Patriots and the San Francisco 49ers have set a standard of extended excellence above all of the others.

49ERS (1981-98)	PATE	RIOTS (2001-PRESENT)
5	Super Bowl Appearances .	9
5	Super Bowl Titles	6
10 in 18 years	Conference Title Games	13 in 19 years
22-11 (.667)	Playoff Record	30-11 (.732)
13	Division Titles	17
16	Playoff Seasons	17
207-72-1 (.741)	Regular Season Record	238-78 (.753)
108	Pro Bowl Selections	94
21 in 18 years	Home Playoff Games	24 in 19 years
13 in 18 years	First-Round Byes	13 in 19 years
4 in 18 years	Playoff One-and-Dones	3 in 19 years
122 (1990-99)	Most Wins in a Decade	141 (2010-19)

	Pre-Kraft	Pre-Kraft	Kraft Era
	1960-93	1989-93	1994-20
Overall Record	225-276-9	19-61	330-146
Winning Pct.	.450	.238	.693
Super Bowl Titles	0	0	6
Conference Titles	1	0	10
Division Titles	3	0	19
Playoff Seasons	6	0	21
Playoff Record	4-6		33-15
Home Playoff Games	1	0	27
Home Playoff Record	0-1		23-4





TEN CONFERENCE TITLES

The 2018 AFC Championship marked the 10th conference championship for Robert Kraft as Patriots owner. His 10 conference crowns are more than any other owner in NFL history in the Super Bowl Era (since 1966).

MOST CONFERENCE CHAMPIONSHIPS BY AN OWNER IN SUPER BOWL ERA

Owner	TEAM	#	SEASONS	SUPER BOWL APPEARANCES
Robert Kraft	New England	10	1996, 2001, 2003, 2004, 2007	XXXI, XXXVI, XXXVIII, XXXIX,
			2011, 2014, 2016, 2017, 2018	XLII, XLVI, XLIX, LI, LII, LIII
Pat Bowlen	Denver	7	1986, 1987, 1989, 1997, 1998,	XXI, XXII, XXIV, XXXII,
			2013, 2015	XXXIII, XLVIII, 50
Jack Kent Cooke	Washington	5	1972, 1982, 1983, 1987, 1991	VII, XVII, XVIII, XXII, XXVI
Al Davis	Oakland/L.A. Raiders	5	1967, 1976, 1980, 1983, 2002	II, XI, XV, XVIII, XXXVII
Eddie DeBartolo	San Francisco	5	1981, 1984, 1988, 1989, 1994	XVI, XIX, XXIII, XXIV, XXIX
Clint Murchison	Dallas	5	1970, 1971, 1975, 1977, 1978	V, VI, X, XII, XIII
Packers Stockholders	Green Bay	5	1966, 1967, 1996, 1997, 2010	I, II, XXXI, XXXII, XLV
Joe Robbie	Miami	5	1971, 1972, 1973, 1982, 1984	VI, VII, VIII, XVII, XIX

A WINNING TRADITION I

Robert Kraft won his 300th game overall as owner of the New England Patriots against Miami on Sept. 30, 2018. Kraft reached the milestone in his 25th NFL season and in his 432nd game, the fastest an owner has reached the milestone. Al Davis of Oakland/Los Angeles accomplished the feat in 495 games (31 seasons) while Pat Bowlen of Denver reached 300 career wins in 501 games (30 seasons).

A WINNING TRADITION II

Kraft's winning percentage with the Patriots (.693) since taking over the team in 1994 is the highest among all owners/ownership groups with at least 200 wins (regular and postseason) with one team. He is one of just four owners with at least 200 wins and a winning percentage over .600.

Owner	Team	Years	Winning Pct.
Robert Kraft	Patriots	1994-present	.693
Eddie DeBartolo, Jr.	49ers	1977-1999	.636
Clint Murchison, Jr.	Cowboys	1960-1983	.634
Joe Robbie	Dolphins	1966-1989	.609
Pat Bowlen	Broncos	1984-2018	.596

ALL-TIME POSTSEASON WINS

Robert Kraft has 33 career postseason wins, which are the third-most in NFL history.

OWNERSHIP	YEARS	WINS
The Rooney Family, Pittsburgh (1933-present)	88	36
Green Bay Packers (1919-present)	102	35
Robert Kraft, New England (1994-present)	27	33
The Mara Family, N.Y. Giants (1925-present)	96	24
Eddie DeBartolo, Jr., San Francisco (1977-1999).	23	22
Al Davis, Oakland/Los Angeles (1972-2011)	40	21
Pat Bowlen, Denver (1984-2018)	35	21

KRAFT PASSES OTHER OWNERS

The Patriots have 330 wins overall under Robert Kraft. He has produced more victories than every other Patriots owner combined. Under Kraft, the Patriots are 330-146 overall since he purchased the team in 1994. Kraft's predecessors in the owner's office went 225-276-9 in the 34 years prior to his purchase of the team.

CONTINUITY BREEDS SUCCESS

New England is the first team in NFL history to win six Super Bowls with the same owner (Robert Kraft), head coach (Bill Belichick) and quarterback (Tom Brady).

PATRIOTS IN THE PLAYOFFS

The Patriots have qualified for the playoffs 27 times in their 60-year history. Twenty-one of those playoff berths have come in the 26 seasons since Robert Kraft purchased the team in 1994, a dramatic contrast to the six total playoff berths the team earned in its first 34 years of existence. The Patriots have won 22 division crowns, including 17 in the last 19 seasons and 19 of which have come since Robert Kraft's purchase in 1994.

PATRIOTS PLAYOFF SEASONS (27)

Year	How Qualified	Seed	Rec.	Result
2019	Division Champions	3	0-1	Wild Card Round
2018	Division Champions	2	3-0	Super Bowl Champions
2017	Division Champions	1	2-1	AFC Champions
2016	Division Champions	1	3-0	Super Bowl Champions
2015	Division Champions	2	1-1	AFC Championship Game
2014	Division Champions	1	3-0	Super Bowl Champions
2013	Division Champions	2	1-1	AFC Championship Game
2012	Division Champions	2	1-1	AFC Championship Game
2011	Division Champions	1	2-1	AFC Champions
2010	Division Champions	1	0-1	AFC Divisional Round
2009	Division Champions	3	0-1	Wild Card Round
2007	Division Champions	1	2-1	AFC Champions
2006	Division Champions	4	2-1	AFC Championship Game
2005	Division Champions	4	1-1	AFC Divisional Round
2004	Division Champions	2	3-0	Super Bowl Champions
2003	Division Champions	1	3-0	Super Bowl Champions
2001	Division Champions	2	3-0	Super Bowl Champions
1998	Wild Card	6	0-1	Wild Card Round
1997	Division Champions	3	1-1	AFC Divisional Round
1996	Division Champions	2	2-1	AFC Champions
1994	Wild Card	5	0-1	Wild Card Round
1986	Division Champions	3	0-1	AFC Divisional Round
1985	Wild Card	5	3-1	AFC Champions
1982*	16-Team Format	7	0-1	First Round
1978	Division Champions	2	0-1	AFC Divisional Round
1976	Wild Card	4	0-1	AFC Divisional Round
1963	Division Champions		1-1	AFL Championship Game

*-Strike Year | Bold indicates Kraft era

37-21 Record

A MODEL OF CONSISTENCY

Since Kraft took ownership of the team in 1994, the Patriots have had just three head coaches - Bill Parcells (1994-96), Pete Carroll (1997-99) and current head coach Bill Belichick (2000-present). The only team with fewer head coaches since 1994 is the Pittsburgh Steelers, who have had two: Bill Cowher (1992-2006) and Mike Tomlin (2007-present).

FEWEST HEAD COACHES SINCE 1994

Pittsburgh	2
New England	3
Baltimore Ravens*	3
NFL average	7.3
*Since 1996	

AFC EAST HEAD COACHES SINCE 1994

New England	3
N.Y. Jets	9
Buffalo	10
Miami	12

WWW.PATRIOTS.COM 27 ₩ @PATRIOTS

TEAM - POINTS OF INTEREST

- The Patriots are tied with Pittsburgh for the most Super Bowl wins with six.
- The Patriots have played in 11 Super Bowls, the most by any team in NFL history.
- The Patriots are third in NFL history with 15 Conference Championship Game appearances, one behind the 16 by Pittsburgh and San Francisco
- The New England Patriots have 37 postseason victories, the most in NFL history. Pittsburgh is second with 36 playoff wins all-time.
- The Patriots have qualified for the playoffs for 11 straight seasons (2009-19), the longest streak in NFL history. Dallas and Indianapolis are tied for second with nine consecutive seasons with a playoff berth.
- The Patriots have won an NFL record 11 straight division titles (2009-19). The Los Angeles Rams are second with seven straight division titles (1973-79).
- The New England Patriots have earned seven No. 1 seeds and need one more to tie Denver (8) for second behind San Francisco (9) for the most since playoff seeding began in 1975.
- The Patriots have earned a first-round playoff bye an NFL-best 14 times since the current playoff format was instituted in 1990. Pitts-burgh and San Francisco are second with nine byes since 1990. New England is the only team in NFL history with nine straight first-round byes (2010-18).
- The Patriots have played in 58 postseason games, tied with Green Bay for third all-time. They need to play in two more postseason games to become the third NFL team to play in 60 postseason games, joining Dallas (63) and Pittsburgh (61).

TEAM - POINTS OF INTEREST (CONT.)

- The Patriots have achieved 19 straight seasons (2001-19) with a record of .500 or better, second all-time behind the 21 seasons by Dallas (1965-85).
- The Patriots have posted a winning record for 19 straight seasons (2001-19), the most since the 1970 merger and the second-most alltime, behind Dallas with 20 straight winning seasons (1966-85).
- The Patriots have won at least 10 regular season games for 17 consecutive seasons (2003-19), an NFL best and one more than the 16 by San Francisco (1983-98) for the most consecutive seasons with at least 10 victories, and look to add to that number in 2020.
- The Patriots have 34 winning seasons since 1970, second all-time behind the 37 winning seasons by Pittsburgh.
- New England has 27 undefeated months since 2000, the most in the NFL over that span. Indianapolis is second with 17 undefeated months during that time.
- The Patriots finished the 2019 season with 420 points and have now reached 400 or more points in 13 straight seasons (2007-19) to extend their NFL record. The San Diego Chargers previously held the record by scoring at least 400 points in eight straight seasons from 2004-11. The New Orleans Saints have the second-longest active streak, scoring 400 points for their ninth straight season in 2019.
- The Patriots have tallied seven safeties since 2015, second to the 8 by Indianapolis for the most during that time. The Los Angeles Rams and Seattle Seahawks are third with six safeties during that time.



2020 TEAM NOTES

PATRIOTS 2020 CAPTAINS

The New England Patriots 2020 team captains were elected by their teammates:



OFFENSE

· C David Andrews, QB Cam Newton & RB James White

DEFENSE

LB Ja'Whaun Bentley, DL Lawrence Guy, DB Devin McCourty, CB Jason McCourty

SPECIAL TEAMS

WR Matthew Slater

Devin McCourty and Matthew Slater were chosen captains for the 10th consecutive season. Andrews is a captain for the fourth straight year , and White was elected for the third time. Bentley, Guy, Jason McCourty and Newton are all first-time Patriots captains.

EIGHT PATRIOTS BEGAN THEIR COLLEGE CAREERS PLAYING A DIFFERENT POSITION:

ADAM BUTLER – Moved from an offensive lineman to a defensive lineman after his freshman year at Vanderbilt.

JULIAN EDELMAN – Moved from a college quarterback at Kent State to an NFL wide receiver and a punt returner.

JAKOB JOHNSON – Moved from a college linebacker and tight end at Tennessee to an NFL fullback.

BRANDON KING – Moved from safety and defensive end to a line-backer while at Auburn.

JAKOBI MEYERS – Moved from a quarterback during his first year at North Carolina State to a wide receiver.

GUNNER OLSZEWSKI – Moved from a defensive back at Bemidji State to an NFL wide receiver.

MIKE ONWENU – Onwenu began his collegiate career at Michigan as a defensive lineman before switching to offensive line following his freshman season.



Patriots QB Jarrett Stidham and RB Damien Harris were youth football teammates for one season and went undefeated in the Madison County (Ky.) Youth Football League in 2003. Stidham then moved to Texas, but the duo stayed in touch over the years and even competed against one another in college before both were drafted by the Patriots in 2019.

OFFENSE

THE PATRIOTS OFFENSE HAS ECLIPSED

200 YARDS RUSHING IN A SINGLE GAME 16 TIMES

UNDER BILL BELICHICK



- The Patriots rushed for 217 yards in Week 1 vs. Miami and for 250 yards in Week 3 vs. Las Vegas. The Patriots have also rushed for 200 yards twice in a single season under Belichick in 2004, '08, '10, '12, '14 and '18 but never three times in a single year.
- The Patriots 6.59 yards per carry average vs. Las Vegas in Week 3 was their highest since 7.06 vs. Green Bay on Dec. 19, 2010. It marked the 11th time under Bill Belichick that the Patriots have averaged at least six yards per carry in a single game.



PUT A RUSH ON THAT

The Patriots have rushed for 1,811 yards in 2020 and rank third in the NFL at 150.9 yards per game. The offense is on pace to finish with 2,415 yards rushing, which would rank fourth in team history.

PATRIOTS MOST RUSHING YARDS IN A SINGLE SEASON

Season	Rushing Yards	Avg. per Game
1978	3,165	197.8
1976	2,948	184.3
1983	2,605	162.8
1985	2,331	145.7

RUSHING TOWARD THE RECORD BOOKS

The New England offense has scored 19 rushing touchdowns through 12 games in 2020, tied with Arizona for second, behind the 20 by New Orleans. The Patriots rushing attack is on pace to finish the season with 25 rushing touchdowns, which would tie for the second-most in team history.

MOST RUSH TDS IN A SEASON IN PATRIOTS HISTORY

Season	Rush	TD s
1978		30
2012		25
1976		24

PENALTY-FREE FOOTBALL

The Patriots have committed an NFL-low 45 penalties through 12 games this season (on pace for 60) and set a team record by not committing an offensive foul through the first three games of the year. The Patriots ended a streak of 226 straight offensive plays without a penalty at Kansas City (10/5). The Patriots average of 3.8 penalties per game is the lowest since the St. Louis Cardinals averaged 3.21 penalties per game in 1965.

FEWEST PENALTIES IN A 16-GAME SEASON

Season	Team	Penalties
2012	Atlanta Falcons	55
2008	New England Patriots	57
2010	Atlanta Falcons	58
2007	Seattle Seahawks	59
1992	New Orleans Saints	60

MEYERS JOINS SELECT WR CLUB

Jakobi Meyers became the third wide receiver to throw a touchdown pass under head coach Bill Belichick in the regular season with a 24-yard touchdown pass vs. Baltimore (11/15/20). David Patten threw a 60-yard TD pass at Indianapolis (10/21/01) and Julian Edelman threw a 15-yard TD pass to WR Phillip Dorsett at Philadelphia (11/17/19).

DEFENSE

- The Patriots defense has scored two touchdowns through 12 games in 2020. DB Devin McCourty returned an interception 43 yards for a score in Week 2 at Seattle and DL Deatrich Wise Jr. recovered a stripsack fumble in the end zone for his first career TD in the Week 3 win vs. Las Vegas.
- The Patriots have scored 11 non-offensive touchdowns since the start of the 2019 season, most in the NFL during that span. In 2019, the Patriots had seven non-offensive touchdowns - two fumbles, two blocked punts, and three interceptions for touchdowns. The Patriots record for most non-offensive touchdowns in a single season is nine in 1961 and 2010.



PICKING OFF THE COMPETITION

The Patriots defense has recorded 14 interceptions in 2020, tied with Tampa Bay for second in the NFL, behind the 19 by Pittsbrugh. The 2019 Patriots defense led the NFL with 25 interceptions.

MOST INTERCEPTIONS - SINGLE SEASON IN TEAM HISTORY

Season(s)	Interceptions
1964	31
1963, 2003	29
1960, 1962, 2010 & 2019	25
1974, 1980 & 1998	24

ARCHIVED TEAM NOTES

TWO DECADES OF DOMINANCE

The Patriots finished the 2010s with 125 regular season and 16 postseason wins, (141 total), the most ever in a single decade.

TEAMS OF THE DECADES

Years	Reg. Season	Postseason	Total
2010-19	125-35 (.781)	16-7 (.696)	141-42 (.770)
2000-09	112-48 (.700)	14-4 (.778)	126-52 (.708)
2000-09	115-45 (.719)	9-8 (.529)	124-53 (.701)
1990-99	113-47 (.706)	9-7 (.563)	122-54 (.693)
	2000-09 2000-09	2010-19 125-35 (.781) 2000-09 112-48 (.700) 2000-09 115-45 (.719)	2010-19 125-35 (.781) 16-7 (.696) 2000-09 112-48 (.700) 14-4 (.778) 2000-09 115-45 (.719) 9-8 (.529)

TRIUMPH IN THE 2000S

The Patriots record of 273-100 (.732) since Bill Belichick became head coach in 2000 is the best in the NFL over that span. Only four NFL teams have posted a winning percentage of .600 or better and the Patriots are the only team over .700.

BEST RECORDS SINCE 2000 (INCLUDING POSTSEASON)

Team	W	L	T	Pct.
New England	273	100	0	.732
Pittsburgh	231	123	2	.652
Green Bay	219	137	2	.615
Indianapolis	218	140	0	.609
Baltimore	211	144	0	.594

AFC EAST SUPREMACY

The New England Patriots own a 93-26 (.782) record in regular season AFC East games since the beginning of the 2001 season, compiling the best intra-division record of any team in the NFL.

NFL'S TOP DIVISIONAL RECORDS SINCE 2001

Team	W	L	T	Pct.
New England	93	26	0	.782
Pittsburgh	86	35	1	.709
Green Bay	81	37	2	.683
Indianapolis	81	39	0	.675

AFC EAST DIVISIONAL RECORDS SINCE 2001

Team	W	L	T	Pct.	Div. Titles	Years
New England	93	26	0	.782	17	2001, 03-07, 09-19
Miami	51	69	0	.425	1	2008
N.Y. Jets	50	71	0	.413	1	2002
Buffalo	47	73	0	.392	0	

The New England Patriots have won 16 division titles and have 16 playoff berths since realignment in 2002, most in the NFL.

MOST DIVISION TITLES SINCE 2002 REALIGNMENT

	Division Titles	
•	10	
Indianapolis	9	13
Seattle	8	13
Pittsburgh	8	11
Philadelphia	8	11

MOST DIVISION TITLES IN A DECADE

The New England Patriots won 10 division titles in the 2010s, the most ever by a team in a single decade. The Patriots have also won 11 straight division crowns overall, a mark currently leading the league.

MOST DIVISION TITLES IN A DECADE

Team	Decade	Division Titles
New England	2010-19	10
Minnesota	1970-79	8
New England	2000-09	7
San Francisco	1980-89	7
Dallas	1970-79	7
L.A. Rams	1970-79	7
Pittsburgh	1970-79	7
Cleveland	1950-58	7

CURRENT CONSECUTIVE DIVISION TITLES

Team	Division	Consec. Titles
New England	AFC East	11
Kansas City	AFC West	4
New Orleans	NFC South	3

ALL-TIME WINNING SEASONS

The Patriots have 34 seasons in which the team has finished above .500 since the 1970 merger, second only to the Pittsburgh Steelers (37). New England also leads the NFL with 19 consecutive winning seasons since 2001, the only NFL team to post a winning record every year since 2001.

MOST WINNING SEASONS SINCE THE 1970 MERGER

Team	Seasons
Pittsburgh	37
New England	34
Dallas	33
Minnesota	31
Miami	30
Denver	29

MOST WINNING SEASONS WINS SINCE 2001

Team	Seasons
New England	19
Pittsburgh	15
Seattle	14
Green Bay	14
Indianapolis	13
Philadelphia	13

ALL-TIME WINNING SEASONS

MOST CONSECUTIVE WINNING SEASONS (ACTIVE)

Team	Seasons
New England	19
Seattle	8
Kansas City	8

MOST CONSECUTIVE SEASONS WITH A .500 RECORD OR BETTER RECORD

Team	Seasons	Consecutive Seasons
Dallas	1965-85	21
New England	2001-2019	19
Cleveland	1957-73	17

17 STRAIGHT 10-WIN SEASONS

New England has reached at least 10 regular season wins for 17 consecutive seasons, most since the 1970 merger.

MOST CONSECUTIVE 10-WIN SEASONS

Team	Years	Consec. Seasons w/10+ Wins
New England	2003-2019	17
San Francisco	1983-1998 .	16
Indianapolis	2002-2010.	9
Dallas	1975-1981	7

TEN STRAIGHT 11-WIN SEASONS

The Patriots have won 11 games 21 times in team history, including an NFL-record 10 consecutive seasons from 2010-19. The Patriots have had 11 or more wins 16 times in Robert Kraft's 26 seasons of ownership after having only four 11-win seasons prior to Kraft purchasing the team (1976, '78, '85 & '86).

MOST 11-WIN SEASONS SINCE 1970 MERGER

Team	11+ Win Seasons
New Englan	d 21
Dallas	17
Pittsburgh	17
San Francisc	co 16
Denver	15

MOST CONSECUTIVE 11-WIN SEASONS

Team New England		Consec. Seasons w/11+ Wins
•		7
Dallas	1976-81.	6
San Francisco	1994-98	5

ANOTHER SEASON WITH A DOZEN W'S

The Patriots have 13 seasons of 12 or more wins since 1970, second-most in the NFL over that span.

MOST 12-WIN SEASONS SINCE 1970 MERGER

Team	12+ Win Seasons
San Francisco	14
New England	13
Dallas	12
Denver	11
Pittsburah	10

FLOATING ABOVE .500

Since 2001, the New England Patriots have held a record below .500 for only 19 weeks, fewest in the NFL over that span.

FEWEST WEEKS UNDER .500 SINCE 2001

Team	Weeks Under .500
New England	19
Pittsburgh	63
Baltimore	67
Green Bay	70
Denver	85

MOST WINS AMONG ORIGINAL AFL TEAMS

The Patriots have the most overall wins among the original eight AFL teams.

OVERALL VICTORY TOTAL OF ORIGINAL AFL TEAMS (INCLUDING PLAYOFFS)

Team	W	L	T
New England	555	422	9
Denver	510	450	10
Las Vegas	505	456	11
Kansas City	505	443	12
L.A. Chargers	467	480	11
Tennessee	465	495	6
Buffalo	447	503	8
N.Y. Jets	420	525	8

TOP 3 IN WINS SINCE 1960

Since the Patriots franchise began play in 1960, they have the third-most wins in the professional football.

MOST WINS IN PRO FOOTBALL SINCE 1960 (INCLUDING PLAYOFFS)

Team	W	L	T
Pittsburgh Steelers	567	408	10
Dallas Cowboys	558	424	6
New England Patriots	555	422	9
Green Bay Packers	549	415	15

NFL'S BEST AT HOME

Since Gillette Stadium opened in 2002, the Patriots own the NFL's best record at home. The Patriots hold a 125-25 (.833) record at home in regular season games and a 144-29 (.832) record including playoffs. The Patriots are an NFL-best 188-53 at home since 1994, when Robert Kraft purchased the team.

BEST HOME RECORDS SINCE 2002 (INCLUDING PLAYOFFS)

Team	W	L	T	Pct
New England	144	29	0	.832
Pittsburgh	115	45	1	.717
Seattle	114	47	0	.708
Indianapolis	112	49	0	.696
Green Bay	112	47	2	.702

ROAD WARRIORS

Since the start of the 1994 season when Robert Kraft purchased the team, the Patriots have the best regular season road record in the NFL. New England has finished undefeated on the road twice (2007 and 2016).

BEST ROAD RECORDS SINCE 1994

Team	W	L	T	Pct
New England	132	82	0	.617
Pittsburgh	120	92	1	.566
Green Bay	110	104	0	.514
Indianapolis	109	105	0	.509

WINNING THE CLOSE ONES

Since 2001, New England owns the NFL's best record (including postseason) in games decided by three points or fewer. New England is 7-2 in those close games in the playoffs.

BEST RECORD IN GAMES DECIDED BY 3 POINTS OR FEWER SINCE 2001 (INCLUDING PLAYOFFS)

Team	W	L	T	Win Pct
New England	44	20	0	.688
Indianapolis	50	27	0	.649
Seattle	46	34	1	.574
Denver	43	33	0	.566
New Orleans	44	35	0	.557
Las Vegas	39	32	0	.549

INTER-CONFERENCE RECORD

The New England Patriots own a 59-16 (.787) record vs. NFC teams since realignment in 2002, the best inter-conference record in the NFL during that time

NFL'S BEST INTER-CONFERENCE RECORD SINCE 2002

Team	W	L	T	Pct.
New England	59	16	0	.787
Pittsburgh	51	23	1	.687
Indianapolis	49	27	0	.645
Baltimore	45	29	0	.608

BOUNCE BACK PATS

Since 2003, the Patriots are 49-12 (.803) in regular season games following a loss. They have dropped back-to-back regular season games in 2006, '09, '11, '12, '15 (twice), '18 (twice), '19 and '20 (four straight).

MODEL OF CONSISTENCY

The New England Patriots have had only one head coach since 2000, showing a level of stability unparalleled in the AFC East.

HEAD COACHES IN AFC EAST SINCE 2000

Team	Head Coaches
New England	1
N.Y. Jets	6
Buffalo	10
Miami	10

OFFENSE

400-POINT SEASONS

The Patriots extended their NFL record to 13 straight seasons with at least 400 total points (2007-19) after finishing seventh in the NFL in 2019 with 420 total points. The Chargers previously held the record by scoring at least 400 points in eight consecutive seasons from 2004-11. New Orleans has a current streak of nine straight seasons with 400 points.



PROTECTING THE BALL

Since 2008, the Patriots lead the NFL with 82 regular season games without turning the ball over. The Patriots are 72-10 in those games.

ZERO TURNOVER GAMES (SINCE 2008)

New England	82
Green Bay	79
Kansas City	68
Seattle	61
San Francisco	59
Indianapolis	58
Baltimore	57

BALL SECURITY PAYS OFF

Since 2001, the Patriots are an NFL-best 145-25 when not throwing an interception.

ZERO INT GAMES

Team	Games with No Ints	W-L-T	Win Pct.
New England	170	145-25-0	853
Kansas City	156	. 107-49-0	686
Green Bay	155	. 125-28-2	813
Seattle	148	108-39-1	733
Jacksonville	143	82-61-0	573

RUSH TO VICTORY

Since 2000, New England is 53-3 in the regular season when a Patriot eclipses 100 yards rushing. The only losses during the Bill Belichick era came in a 29-28 loss at Miami (12/20/04) when Corey Dillon rushed for 121 yards, at Kansas City (10/05/20) when Damien Harris had 100 yards rushing in a 26-10 loss and a 24-21 defeat at Buffalo (11/01/20) when Harris had 102 yards rushing.

DEFENSE

FORCING THE ISSUE

The Patriots lead the NFL with a plus-226 turnover margin since 1994.

NFL TURNOVER MARGIN SINCE 1994

New England+2	226
Kansas City+	166
Green Bay	+114

MOST SAFETIES SINCE 2015

New England is second with 7 safeties since 2015.

Indianapolis8
New England7
St. Louis/L.A. Rams6

SPECIAL TEAMS

BLOCKED PUNT RECORD

New England set a new team record in 2019 with four blocked punts, most in the NFL since the 2014 Philadelphia Eagles also blocked four punts. The 1986 Patriots previously held the team record with three blocked punts. The NFL record for most blocked punts in a season is six by the 1990 Kansas City Chiefs.

MOST BLOCKED KICKS SINCE 2014

The Patriots lead the NFL lead with 20 blocked kicks since 2014.

New England	20 (9 FGs, 3 XPs & 8 Punts)
Philadelphia	19
Denver	16
Miami	16
Baltimore	15

2019

DEFENSE HAD A HISTORIC SEASON

•The Patriots finished with the **NO. 1 RANKED OVER- ALL DEFENSE IN THE NFL** for the first time in team history in 2019. The Patriots finished in the top-10 in defense 15 other times, but never No. 1.

•The team finished with the **NO. 1 RANKED SCORING DEFENSE** last year by allowing 14.1 points per game. The Patriots finished first in that category two other times in team history, allowing 15.6 points per game in 2016 and 14.9 points per game in 2003.

- The NFL-LOW 225 POINTS ALLOWED in 2019 were the fewest the team has ever allowed in a 16-game schedule. The previous low was 237 in 2006.
- The 2019 Patriots finished first in the NFL with 25 INTERCEPTIONS and tied for sixth with 47 sacks.
- New England led the NFL with a PLUS-21 TURNOVER MARGIN.

DOWNRIGHT OFFENSIVE

 The Patriots scored SEVEN NON-OFFENSIVE TOUCHDOWNS in 2019. They returned two blocked punts, three interceptions and two fumbles for touchdowns. The Patriots record for most non-offensive touchdowns in a season is nine in 2010 and 1961.

THIRD-DOWN DOMINANCE

The Patriots defense held opposing offenses to 47-of-195 (24.1 pct.) on third down in 2019 - the *FEWEST THIRD-DOWN CONVERSIONS ALLOWED AND THE LOWEST CONVERSION PERCENTAGE IN NFL HISTORY*.



THE SCORING TOUCH

- The 2019 Patriots defense limited opponents
 to 20 touchdowns becoming the 20TH NFL
 TEAM TO ALLOW 20 OR FEWER DEFENSIVE
 TOUCHDOWNS in a season since the league went to
 a 16-game schedule in 1978. The 2000 Baltimore Ravens
 and 1986 Chicago Bears had the fewest ever with 16 touchdowns.
- In allowing 14.1 POINTS PER GAME, the Patriots defense reached its 13th season under Bill Belichick allowing fewer than 20 points per game. That mark is tied with Baltimore for most seasons since 2000 allowing under 20 points per game.

SEASONS ALLOWING 20 POINTS PER GAME OR FEWER SINCE 2001

Team	Seasons	Years
New England	13	2001, 03-04, 06-10, 14-17, 19
Baltimore	13	2001, 03-06, 08-11, 14, 17-19
Pittsburgh	12	2001, 04-08, 10-12, 15, 17, 19
Miami	8	2001-03, 05-06, 08, 11-12
Chicago	8	2001, 2005-06, 10, 12, 17-19
Denver	8	2003-06, 12, 15-16, 19
Seattle	8	2005, 07, 11-16
Jacksonville	8	2001-02, 04-07, 17-18



REGULAR SEASON HOME RECORD SINCE 2002

Team	W	L	T	Pct.
New England	125	25	0	.833
Baltimore	108	41	0	.725
Pittsburgh	108	41	1	.723
Green Bay	106	42	2	.713
Seattle	104	46	0	.693
Indianapolis	104	46	0	.693

HOME PLAYOFF RECORD SINCE 2002

Team	W	L	Pct.
Seattle	10	1	.909
New England	19	3	.864
Indianapolis	8	3	.727
Denver	6	3	.667
Pittsburgh	7	4	.636

HOME RECORD SINCE 2002 (INCLUDING PLAYOFFS)

Team	W	L	T	Pct.
New England	144	29	0	.832
Pittsburgh	115	45	1	.717
Seattle	114	48	0	.704
Baltimore	110	45	0	.710
Indianapolis	112	49	0	.696

HOME RECORD AFTER HALLOWEEN SINCE 2002 (INCLUDING PLAYOFFS)

Team	W	L	T	Pct.
New England	82	19	0	.812
Baltimore	67	26	0	.720
Indianapolis	69	28	0	.7111
Pittsburgh	67	26	1	.718
Seattle	69	30	0	.697

HOME RECORD VS. NFC SINCE 2002

Team	W	L	T	Pct.
New England	30	8	0	.789
Pittsburgh	29	7	1	.797
Baltimore	28	8	0	.778

HOME RECORD VS. DIVISIONAL OPPONENTS SINCE 2002

W	L	T	Pct.
47	8	0	.855
42	13	0	.764
43	14	0	.754
40	15	2	.719
39	17	0	.696
	47 42 43 40	47 8 42 13 43 14 40 15	47 8 0 42 13 0 43 14 0 40 15 2

POINT DIFFERENTIAL AT HOME SINCE 2002 (INCLUDING PLAYOFFS)

Team	Point Differential	
New England	1,862	
Pittsburgh	1,141	
Baltimore	1,155	
Green Bay	1,169	
Seattle	1,069	

POINTS ALLOWED PER GAME AT HOME SINCE 2002 (INCLUDING PLAYOFFS)

Team	Point Average
Baltimore	17.1
New England	17.5
Pittsburgh	18.9
Seattle	19.1
Philadelphia	19.5
Green Bay	19.5

POINTS SCORED PER GAME AT HOME SINCE 2002 (INCLUDING PLAYOFFS)

,			
Team	Point Average		
New England	28.2		
New Orleans	27.9		
Green Bay	26.9		
Pittsburgh	25.9		
L.A. Chargers	25.6		
Seattle	25.6		



TEAM

2

The Patriots had two of their 2020 sixth-round draft picks in the starting lineup on the offensive line at Kansas City (10/5) and gained 185 yards rushing. Mike Onwenu started at right guard and Justin Herron started at right tackle.

3

The Patriots had three players finish with at least five interceptions in 2019 - Stephon Gilmore (6), J.C. Jackson (5) and Devin McCourty (5). The Patriots also accomplished that feat in 1962 and 1964.

3

Julian Edelman had a 49-yard reception and a 33-yard reception at Seattle (9/20). It is the third time in his career he had two 30-yard receptions in a single game. He also did it at Atlanta (9/29/13) and vs. Seattle (11/13/16).

5

The Patriots have rushed for over 170 yards in a game five times in 2020.

11

New England is the only team to make the playoffs in each of the last 11 seasons (2009-19). Kansas City is next with five straight.

15

J.C. Jackson is second to Miami's Xavien Howard (16) for the most interceptions since 2018 with 15.

19

Since 2001, the Patriots have the fewest weeks with a losing record in the NFL with 19. Pittsburgh is second with 63 weeks.

19

The Patriots have gone 19 straight seasons without being swept in a series by a division opponent, extending the longest such streak since the 1970 NFL merger.

36

Jake Bailey set a franchise record with 36 punts inside the 20-yard line in 2019. The previous mark was 31 by Lee Johnson (2000) and Ryan Allen (2015).

38

Jake Bailey's directional punting in 2020 has allowed just 38 punt return yards in 2020, the fewest punt return yards allowed in 2020.

45.4

Jake Bailey is second in the NFL in 2020 with a 45.4 net-yard punting average behind the 45.6 net average by Detroit's Jack Fox.

51

Nick Folk's 51-yard field goal at N.Y. Jets (11/09) and his 50-yarder vs. Arizona (11/29) are the longest game-winning field goals with no time left in Patriots history. The previous long was 48 yards by Adam Vinatieri in Super Bowl XXXVI vs the Rams.

102-1

The Patriots are 102-1 all-time at Gillette Stadium when leading at halftime in the regular season.

158.3

Julian Edelman has a perfect passing rating in his career.

404

Cam Newton has the most rushing first downs by a quarterback in NFL history with 404. Michael Vick is second with 343. His 45 rushing first downs by a QB in 2020 are the most.

10,694

Devin McCourty has played the most defensive snaps of any player with 10,694 since he entered the NFL in 2010. Malcolm Jenkins (New Orleans and Philadelphia) is second with 10,588 defensive snaps.

ROBERT KRAFT

6

The number of Super Bowl championships the Patriots have won since Robert Kraft purchased the team in 1994. That mark ties the most in Super Bowl history.

10

The number of conference championships the Patriots have won since Robert Kraft purchased the team in 1994, the NFL record for most conference championships as an owner.

19

The number of division championships won by the Patriots since Kraft purchased the team in 1994.

21

The number of playoff seasons earned by the Patriots in the 26 seasons since Robert Kraft purchased the team.

48

The number of playoff games the Patriots have appeared in since 1994, the most in the NFL. Green Bay is second with 36.

330

The number of games the Patriots have won since Robert Kraft purchased the franchise in 1994. Prior to Kraft's ownership, the team had won 225 total games in its entire 34-year history from 1960-93.

BILL BELICHICK

3

Bill Belichick's 310 wins (regular season and playoffs combined) ranks third among all-time NFL head coaches.

4

Bill Belichick is the first head coach to lead his team to four 500-point seasons (2007, 2010-12).

6

Bill Belichick has won six Super Bowls as a head coach, the most Super Bowl wins by a head coach in NFL history.

7

The number of 13-win seasons by Bill Belichick, the most among all NFL coaches.

9

Bill Belichick has the most conference championships by a head coach with nine.

12

Super Bowl LIII was Belichick's 12th Super Bowl overall, nine as a head coach and three as an assistant coach.

19


Bill Belichick has led the Patriots to 19-straight seasons with a winning record (2001-19), second all-time behind Tom Landry, whose Dallas Cowboys accomplished the feat 20 straight years from 1966-85.

31

Bill Belichick has the most postseason wins by an NFL coach with 31. Tom Landry is second with 20 postseason wins.



BILL BELICHICK NEWS 8 NOTES



BELICHICK BY THE NUMBERS

46TH COACHING SEASON | 46TH NFL SEASON
21ST SEASON AS PATRIOTS HEAD COACH
26TH HEAD COACHING SEASON

SUPER BOWL WINS (8):

'86 | '90 | '01 | '03 | '04 | '14 | '16 | '18

CONFERENCE TITLES (12):

'86 | '90 | '96 | '01 | '03 | '04 | '07 | '11 | '14 | '16 | '17 | '18

DIVISION TITLES (24):

'75 | '78 | '86 | '89 | '90 | '96 | '98 | '01 | '03 | '04 | '05 | '06 | '07 | '09 | '10 | '11 | '12 | '13 | '14 | '15 | '16 | '17 | '18 | '19

CAREER RECORD: **310-145** (.681)
REGULAR SEASON: **279-133** (.677)
POSTSEASON: **31-12** (.721)
PATRIOTS RECORD: **273-100** (.732)

Bill Belichick is the only head coach in NFL history to win six Super Bowl titles. He won more regular season games (123) and more games overall (136) during a 10-year stretch (2002-11) than any other coach in NFL history. In 2007, Belichick led the Patriots to the fourth undefeated and untied regular season in NFL history and the first since the NFL established a 16-game schedule in 1978. His 46 consecutive years as an NFL coach are first in NFL history, passing the 45 by Dick LeBeau. The only other NFL coach with at least 40 consecutive NFL coaching seasons is Tom Moore with 41.



WHAT TO WATCH FOR IN 2020

- Bill Belichick has an NFL-best six Super Bowl championships as a head coach and joins George Halas and Curly Lambeau as the only NFL coaches with six championships since the league began postseason play in 1933.
- Belichick is third all-time with 279 career regular season wins, behind Don Shula (328) and George Halas (318).
- Belichick has 310 victories (regular season and playoffs combined), third all-time behind Don Shula (347) and George Halas (324).
- Belichick's 17 division titles are the most by a head coach in NFL history.
 Don Shula and Tom Landry are second with 13 division crowns.
- Belichick entered 2020 with 19 straight winning seasons, one behind Tom Landry with 20 (1966-85).

- Belichick has 17 straight 10-win seasons, an NFL record. George Seifert is second with eight (1989-96).
- Belichick has led his teams to 18 postseason berths as a head coach, tied with Tom Landry for second all-time, behind the 19 by Don Shula.

2020 ACCOMPLISHMENTS

- The 2020 season is Belichick's 46th consecutive NFL season as a coach, breaking a tie with Dick LeBeau, who coached in the NFL for 45 straight seasons.
- Belichick coached in his 455th game at LA Chargers (12/06), to move past Tom Landry for the third-most games coached, behind the 526 by Don Shula and the 506 by George Halas.

NINE CONFERENCE TITLES ARE THE MOST IN SUPER BOWL ERA

The 2018 AFC Championship was Bill Belichick's ninth conference championship, the most in NFL history during the Super Bowl era (since 1966).

MOST CONFERENCE CHAMPIONSHIPS BY A HEAD COACH IN SUPER BOWL ERA

HEAD COACH	TEAM	#	SEASONS	SUPER BOWL APPEARANCES
Bill Belichick	New England	9	2001, 2003, 2004, 2007, 2011, 2014, 2016, 2017, 2018	XXXVI, XXXVIII, XXXIX, XLII, XLVI, XLIX, LI, LII, LIII
Don Shula	Baltimore/Miami	6	1968, 1971, 1972, 1973, 1982, 1984	III, VI, VII, VIII, XVII, XIX
Tom Landry	Dallas	5	1970, 1971, 1975, 1977, 1978	V, VI, X, XII, XIII
Joe Gibbs	Washington	4	1982, 1983, 1987, 1991	XVII, XVIII, XXII, XXVI
Bud Grant	Minnesota	4	1969, 1973, 1974, 1976	IV, VII, IX, XI
Marv Levy	Buffalo	4	1990, 1991, 1992, 1993	XXV, XXVI, XXVII, XXVIII
Chuck Noll	Pittsburgh	4	1974, 1975, 1978, 1979	IX, X, XIII, XIV
Dan Reeves	Denver/Atlanta	4	1986 1987 1989 1998	XXI XXII XXIV XXIII

THE SECOND HIGHEST WINNING PCT.

Bill Belichick's 310 career wins as a head coach are third-most in NFL history and his career winning percentage of .681 is second in NFL history.

TOP WINNING PERCENTAGE AMONG HEAD COACHES WITH AT LEAST 160 WINS (INCL. POSTSEASON)

Head Coach	Team(s)	Years	W	L	T	Pct.
George Halas	Chicago	1920-29, 33-41,	324	151	31	.682
		46-55, 58-67				
Bill Belichick	CLE/NE	1991-95, 2000-20	310	145	0	.681
Don Shula	BLT/MIA	1963-95	347	173	6	.666
Curly Lambeau	GB/CHI/WAS	1921-53	229	134	22	.630
NOTE: Winning p	orcontago calcu	lated using surrent N	IEI eul	00 00	untin	a a tio

NOTE: Winning percentage calculated using current NFL rules, counting a tie as a half-win, half-loss.

MOVING ON UP

Bill Belichick ranks third all-time in NFL history with 309 career wins.

MOST WINS BY NFL COACHES

Head Coach	Team(s)	Years	W	L	T
Don Shula	BLT/MIA	1963-95	347	173	6
George Halas	Chicago	1920-29, 33-41,	324	151	31
		46-55, 58-67			
Bill Belichick	CLE/NE	1991-95, 2000-20	310	145	0
Tom Landry	Dallas	1960-88	270	178	6
Andy Reid	PHI/GB	1999-2020	233	143	1
Curly Lambeau	GB/CHI/WAS	1921-53	229	134	22

SUPER SUCCESS

Bill Belichick has won six Super Bowls, the most by a head coach.

MOST SUPER BOWL VICTORIES

Head Coach	Team	Titles	Seasons
Bill Belichick	New England	6	2001, 03-04, 14, 16, 18
Chuck Noll	Pittsburgh	4	1974-75, 78-79
Joe Gibbs	Washington	3	1982, 87, 91
Bill Walsh	San Francisco	3	1981, 84, 88

NOTE: Sorted by most recent championship. Super Bowls have determined the NFL champion since 1966.

12 SUPER BOWL APPEARANCES

Super Bowl LIII was Bill Belichick's 12th career Super Bowl appearance, the most appearances by a coach that eventually became a head coach.

MOST SUPER BOWL APPEARANCES AS A HEAD COACH (INCLUDING YEARS AS AN ASSISTANT)

Bill Belichick	12 (nine as a head coach)
Dan Reeves	7 (four as a head coach)
Don Shula	6 (six as head coach)
Tom Landry	5 (five as a head coach)
Chuck Noll	5 (four as a head coach)
Mary Levy	5 (four as a head coach)

ELITE COMPANY

Bill Belichick joined George Halas and Curly Lambeau as the only coaches with six NFL championships.

HEAD COACHES WITH FOUR OR MORE NFL TITLES

Coach	NFL Titles	Championship Teams
Bill Belichick	6	New England (SB XXXVI, XXXVIII,
		XXXIX, XLIX, LI and LIII)
George Halas	6	Chicago (1921, 33, 40, 41, 46 & 63)
Curly Lambeau	6	Green Bay (1929, 30, 31, 36, 39 & 44)
Vince Lombardi	5	Green Bay (1961, 62, 65, SB I & II)

POSTSEASON COACHING MARK

Bill Belichick coached in his NFL-record 37th postseason game in the 2017 AFC Divisional Playoff against Tennessee, moving past Tom Landry and Don Shula. He has now coached in 43 postseason games.

MOST POSTSEASON GAMES AS A HEAD COACH

Head Coach	Team(s)	Games
Bill Belichick	Cleveland/New England	43
Tom Landry	Dallas	36
Don Shula	Baltimore/Miami	36
Andy Reid	Philadelphia/Kansas City	29
Chuck Noll	Pittsburgh	24
Mike Holmgren	Green Bay/Seattle	24
Joe Gibbs	Washington	24

13 CONFERENCE CHAMPIONSHIP GAME APPEARANCES

Coach Belichick reached his 13th conference championship game as a head coach in 2018 to extend his record for the most since the 1970 merger.

MOST CONFERENCE CHAMPIONSHIP GAMES AS A HEAD COACH

Head Coach	Conference Championship Games
Bill Belichick	13
Tom Landry	10
Don Shula	7
Chuck Noll	7
Andy Reid	7
John Madden	6
Bill Cowher	6

MOST POSTSEASON WINS

Coach Belichick earned his NFL-record 21st postseason victory after the Patriots defeated the Indianapolis Colts in the 2014 AFC Championship Game. He now has 31 career postseason victories.

MOST PLAYOFF WINS BY AN NFL HEAD COACH

COACH	TEAM(s)	WINS
Bill Belichick	CLE/NE	31
Tom Landry	Dallas	20
Don Shula	BLT/MIA	19
Joe Gibbs	Washington	17
Chuck Noll	Pittsburgh	16

BEST NFL POSTSEASON WIN PERCENTAGE (MINIMUM 10 GAMES)

HEAD COACH	TEAM	W	L	PCT.
Vince Lombardi	GB/WAS	9	1	.900
Tom Flores	Oakland	8	3	.727
Bill Belichick	CLE/NE	31	12	.721
Bill Walsh	San Francisco	10	4	.714
Joe Gibbs	Washington	17	7	.708
Jimmy Johnson	DAL/MIA	9	4	.692

POSTSEASON BERTHS

Bill Belichick has led his teams to 18 postseason berths, tied for second all-time among NFL head coaches.

NFL HEAD COACHES WITH THE MOST POSTSEASON BERTHS

Head Coach	Postseason Appearances
Don Shula	19
Bill Belichick	18
Tom Landry	18

DIVISION TITLES RECORD

Coach Belichick again guided the Patriots to the AFC East title in 2019. His 17 division titles are the most by a head coach in NFL history. Don Shula and Tom Landry are second with 13 titles.

MOST CONSECUTIVE DIVISION TITLES

Coach Belichick is the first NFL coach to lead his team to 11 consecutive division titles after claiming another AFC East crown in 2019. Paul Brown (1950-55), Tom Landry (1966-71), Bud Grant (1973-78) and Chuck Noll (1974-79) led their teams to six straight titles.

NFL COACHES WITH THE MOST CONSECUTIVE DIVISION TITLES

	Team	
Bill Belichick	New England	11 (2009-19)
Paul Brown	Cleveland	6 (1950-55)
Tom Landry	Dallas	6 (1966-71)
Bud Grant	Minnesota	6 (1973-78)
Chuck Noll	Pittsburgh	6 (1974-79)

CAREER MILESTONE

Coach Belichick is the fourth NFL head coach to reach 250 career regular season victories. His 279 regular season wins are the third-most regular season wins all-time.

MOST REGULAR SEASON WINS, NFL HEAD COACHES

Head Coach	Team(s)	W	L	T
Don Shula	BLT/MIA	328	156	6
George Halas	Chicago	318	148	6
Bill Belichick	CLE/NE	279	133	0
Tom Landry	Dallas	250	162	6
Curly Lambeau	GB/CHI/WAS	226	132	22

CLIMBING THE WINS LADDER

Coach Belichick has 243 career regular season wins with the Patriots, the fourth-most regular season wins with one team among head coaches.

NFL HEAD COACHES WITH THE MOST REGULAR SEASON WINS WITH ONE TEAM

Coach	Team	W	L	T
George Halas	Chicago	318	148	31
Don Shula	Miami	257	133	2
Tom Landry	Dallas	250	162	6
Bill Belichick	New England	243	89	0
Curly Lambeau	Green Bay	209	104	21

PATRIOTS RENAISSANCE

Once head coach Bill Belichick implemented his coaching design on the Patriots, his approach has given him the best record of any NFL head coach since 2001 (including the postseason).

NEL COACHES RECORDS SINCE 2001

IN E COMONIES RECORDS SINGE ESCI					
Coach	Team(s)	W	L	T	Pct.
Bill Belichick	New England	268	89	0	.751
Tony Dungy	TB/IND	101	41	0	.711
Jim Harbaugh	San Francisco	49	22	1	.688
Sean McVay	L.A. Rams	43	21	0	.672
Bill Cowher	Pittsburgh	70	35	1	.665

3X COACH OF THE YEAR

The Associated Press has named Bill Belichick the NFL's Coach of the Year in 2003, 2007 and 2010. He joins Don Shula (four-time winner) and Chuck Knox as the only three-time winners.

ABOVE THE CENTURY MARK

Bill Belichick has an overall record of 310-145, 165 games above the .500 mark. He joins Don Shula and George Halas as the only coaches with 100 more wins than losses.

COACHES WITH 100 OR MORE WINS THAN LOSSES

Head Coach	Team(s)	W	L	T	Wins above .500
Don Shula	BLT/MIA	347	173	6	174
George Halas	Chicago	324	151	31	173
Bill Belichick	CLE/NE	310	145	0	165

500+ FOR 3 STRAIGHT YEARS

Coach Belichick became the first head coach in NFL history to lead his team to three straight 500-point seasons (2010-12) and four overall (2007-589, 2010-518, 2011-513 and 2012-557). St. Louis was the only other team to have done it three times (1999-526, 2000-540, 2001-503).

BILL BELICHICK 500-POINT SEASONS

Season	Points Scored
2007	589
2010	518
2011	513
2012	557

TWO DECADES WITH THE PATRIOTS

Bill Belichick is now in his 21st year as head coach of the New England Patriots and is one of seven to coach one team for at least 20 years.

20 YEAR HEAD COACHES WITH ONE TEAM

Head Coach	Years with Team
George Halas	40 with Chicago
Curly Lambeau	29 with Green Bay
Tom Landry	29 with Dallas
Don Shula	26 with Miami
Chuck Noll	23 with Pittsburgh
Steve Owen	23 with N.Y. Giants
Bill Belichick	21 with New England

BETTER THAN AVERAGE

Coach Belichick has led the Patriots to 19 straight seasons with a winning record (2001-19), second all-time behind Tom Landry, whose Dallas Cowboys accomplished the feat 20 straight seasons.

MOST CONSECUTIVE SEASONS WITH A WINNING RECORD

Head Coach	Team	Years
Tom Landry	Dallas	20 – 1966-85
Bill Belichick	New England	19 – 2001-19
Curly Lambeau	Green Bay	14 – 1934-47
Curly Lambeau	Green Bay	12 – 1921-32
George Halas	Chicago	10 – 1933-42
John Madden	Oakland	10 – 1969-78

DOUBLE-DIGIT WINS

Coach Belichick has led New England to 17 consecutive seasons with at least 10 wins, an NFL record.

MOST CONSECUTIVE 10-WIN SEASONS

Team	Years	Consec. Seasons w/10+ Wins
New England	2003-19	17
San Francisco	1993-98	16
Indianapolis	2002-10	9
Dallas	1975-81	7

DIVISIONAL SUCCESS

HIGHEST WIN PCT. VS. DIVISION OPPONENTS (SINCE 1970 - MINIMUM 60 GAMES)

Head Coach	Team(s)	W	L	T	Win Pct.
Mike Tomlin	Pittsburgh	56	22	1	.715
George Allen	LAR/WAS	42	18	2	.700
Bill Belichick	CLE/NE	110	49	0	.692
Bud Grant	Minnesota	69	31	1	.688
Tom Landry	Dallas	101	46	0	.687

MOST WINS VS. DIVISION OPPONENTS SINCE 1970

Head Coach	Team(s)	Wins vs. Div. Opponents
Don Shula	Miami	132
Bill Belichick	CLE/NE	110
Tom Landry	Dallas	101
Dan Reeves	DEN/NYG/	ATL95
Marty Schottenheimer	CLE/KC/SE)/WΔS 95



PATRIOTS OFFENSIVE NOTES



WR JIII IAN **EDELMAN**

2020 ACCOMPLISHMENTS

- In Week 1 vs. Miami, Edelman (620) joined Wes Welker (672) to become the second Patriot to reach 600 career receptions. Edelman now needs 53 more receptions to move past Welker.
- Set a single-game career high with 179 yards receiving on eight receptions at Seattle Week 2. His previous career-high was

151 receiving yards on eight receptions at Miami (/1//17).

WHAT TO WATCH FOR IN 2020

- Edelman is in fourth place on the Patriots career receiving yards list with 6,822 receiving yards. He needs 638 yards to move past Wes Welker (7,459) into third place in team history, behind the 7,861 yards by Rob Gronkowski and 10,352 by Stanley Morgan.
- Edelman enters 2020 in ninth place on the Patriots all-time list with 36 receiving touchdowns and can move past Wes Welker (37), Irving Fryar (38), Jim Colclough (39) in 2020.
- Edelman enters the 2020 season with 1,986 punt return yards in the regular season, third in team history to the 2,625 by Troy Brown and 2,055 by Irving Fryar. Edelman needs 14 punt return yards to become the third Patriots player with 2,000 punt return yards.
- Edelman enters 2020 second in NFL history with 118 postseason receptions, second behind Jerry Rice (151).
- Edelman is one of 15 NFL players with at least 1,000 career postseason receiving yards and his 1,442 postseason receiving yards are second all-time, behind the 2,245 playoff receiving yards by Jerry Rice.
- Edelman has accrued six postseason 100-yard receiving games, the most in New England history and tied with Michael Irvin for second all-time, behind the eight 100-yard receiving games by Jerry Rice.

CLIMBING THE FRANCHISE RANKS

Edelman is second in team history in receptions and fourth in receiving yards and all-purpose yards.

MOST RECEPTIONS IN PATRIOTS HISTORY (REGULAR SEASON)

Player	Receptions
Wes Welker	672
Julian Edelman	620
Troy Brown	557
Stanley Morgan	534
Rob Gronkowski	521

MOST RECEIVING YARDS IN PATRIOTS HISTORY (REGULAR SEASON)

Player	Receiving Yards
Stanley Morgan	10,352
Rob Gronkowski	7,861
Wes Welker	7,459
Julian Edelman	6,822
Troy Brown	6,366

MOST ALL-PURPOSE YARDS IN PATRIOTS HISTORY (REGULAR SEASON)

Player	All-Purpose Yards
Kevin Faulk	12,339
Stanley Morgan	11,468
Troy Brown	11,128
Julian Edelman	9,869
Wes Welker	9,070



TWO 100-RECEPTION SEASONS

Julian Edelman notched his second career 100-reception season in 2019, joining Wes Welker as the only other Patriot with multiple 100-reception seasons.

MOST 100-RECEPTION SEASONS/PATRIOTS HISTORY Player 100-Catch Seasons

,		 	
Wes Welker		 	.5
Julian Edelma	an	 	. 2
Troy Brown		 	1

100 RECEPTION SEASONS IN PATRIOTS HISTORY

Player	Season	Receptions
Wes Welker	2009	123
Wes Welker	2011	122
Wes Welker	2012	118
Wes Welker	2007	112
Wes Welker	2008	111
Julian Edelman	2013	105
Troy Brown	2001	101
Julian Edelman	2019	100

VERY RECEPTIVE

Julian Edelman has averaged 6.2 receptions per game since 2013, sixth-highest average in the NFL over that span.

Player	Team(s)	Receptions Per Game
Antonio Brown	Pitt/NE/TB	7.3
Michael Thomas	New Orleans	7.3
Julio Jones	Atlanta	6.7
Christian McCaffrey	Carolina	6.3
Keenan Allen	SD/L.A. Chargers	6.3
Julian Edelman	New England	6.2

STREAKING RECEIVER

Edelman has at least one reception in 92 consecutive games played.

CONSECUTIVE GAMES WITH AT LEAST ONE RECEPTION

Player	Team(s)	Consec. Games
Larry Fitzgerald	Arizona	253
Julio Jones	Atlanta	127
Golden Tate	SEA/DET/PHI/NYG	125
DeAndre Hopkins	HOU/ARZ	122
Travis Kelce	Kansas City	107
Jarvis Landry	MIA/CLE	106
Julian Edelman	New England	92

EDELMAN ECLIPSES 1,000 YARDS RECEIVING

Edelman became the 10th Patriots player to register a 1,000-yard receiving season in 2013. He now has three such seasons after tallying 1,106 receiving yards in 2016 and 1,117 yards in 2019.

1,000-YARD RECEIVING SEASONS IN PATRIOTS HISTORY

PAIRIOIS HISTORY			
Player	Season	Yards	
Wes Welker			
Randy Moss	2007	1,493	
Stanley Morgan	1985	1,491	
Wes Welker	2012	1,354	
Wes Welker	2009	1,348	
Rob Gronkowski	2011	1,327	
Randy Moss	2009	1,264	
Troy Brown	2001	1,199	
Rob Gronkowski			
Wes Welker	2007	1,175	
Ben Coates	1994	1,174	
Wes Welker	2008	1,165	
Terry Glenn	1999	1,147	
Terry Glenn	1996	1,132	
Rob Gronkowski	2014	1,124	
Julian Edelman	2019	1,117	
Julian Edelman			
Rob Gronkowski	2017	1,084	
Brandin Cooks	2017	1,082	
Julian Edelman	2013	1,056	
Stanley Morgan	1981	1,029	
Irving Fryar			
Harold Jackson			
Randy Moss			
Stanley Morgan	1979	1,002	

THREE 1,000-YARD RECEIVING SEASONS

Edelman had his third career 1,000-yard receiving season in 2019. He joined Wes Welker (5), Rob Gronkowski (4), Randy Moss (3) and Stanley Morgan (3) as the only Patriots with at least three 1,000-yard receiving seasons.

MOST 1,000-YARD RECEIVING SEASONS/PATRIOTS HISTORY

Player	1,000-Yard Seasons
Wes Welker	5
Rob Gronko	wski4
Julian Edeli	man3
Stanley Mor	gan 3
Randy Moss	s3

PERFECT PASSER RATING

Edelman has completed 7-of-8 passing attempts for 179 yards with two touchdowns and a perfect 158.3 passer rating in his career (including playoffs). Against Denver on Oct. 18, 2020, he joined RB Andy Johnson (Sept. 6, 1981 vs. Baltimore) and RB Dick Christy (Nov. 18, 1960 vs. Dallas Texans) as the three Patriots non-quarterbacks who have completed two passes in a game.

EDELMAN PASSES - REGULAR SEASON

- Nov 4, 2018 vs. Green Bay 1-for-1 37 yards to James White
- Nov. 11, 2018 at Tennessee 1-for-1 for 6 yards to Tom Brady
- Sept. 8, 2019 vs. Pittsburgh 1-for-1 for 32 yards to James White
- Nov. 17, 2019 at Philadelphia 1-for-1 for a 15-yard touchdown to Phillip Dorsett
- Oct. 18, 2020 vs. Denver 2-for-2 for 38 yards (22 yards to James White and 16 yards to Cam Newton)

EDELMAN PASSES - POSTSEASON

- Jan. 10, 2015 vs. Baltimore 1-for-1 for 1 51-yard touchdown to Danny Amendola
- Feb. 5, 2017 vs. Atlanta 0-for-1 on an intended pass to Dion Lewis

EDELMAN IN A RUSH

Edelman has 58 rushing attempts for 413 yards, the most rushing attempts and rushing yards by a Patriots wide receiver in team history.

MOST RUSHING ATTEMPTS & RUSHING YARDS BY A PATRIOTS WIDE RECEIVER

Player	Rush Attempts	Player Rus	hing Yards
Julian Edelm	ıan58	Julian Edelman	413
Cordarrelle F	atterson42	Darryl Stingley	244
Irving Fryar	35	Cordarrelle Patterso	n 228
Troy Brown	29	Irving Fryar	188
Darryl Stingle	ey28	Troy Brown	178

ANOTHER TEAM RECORD

Edelman had a 47-yard rush vs. Indianapolis (11/18/12). It is the longest run by a Patriots receiver, topping Troy Brown's 35-yard run vs. Tampa Bay (09/03/00) and Terry Glenn's 35-yarder vs. Kansas City (12/04/00).

FROM STANDOUT QB TO WR

Edelman began his college football career with a year at the College of San Mateo (Calif.) before transferring to Kent State, where, as a senior, he completed 56 percent of his passes (153-of-275 for 1,820 yards) with 13 touchdowns. He was also the team's leading rusher, gaining 1,551 yards on 215 attempts (an average of 7.5 yards per carry) and scoring 13 touchdowns. His offensive numbers broke Kent State's single-season record for total offense set by Joshua Cribbs in 2003.

"He played the quarterback position in college at Kent State and all the positions really that he's played in the NFL – covering kicks, returning kicks, slot receiver, outside receiver, slot defender – he didn't do any of those things in college. I think that really speaks to his versatility and how much he's grown as a player and how many things he's learned how to do that he really didn't have much experience with in college. I'd say that's pretty unusual, especially to be as competent in them as he is." said Bill Belichick.

FATHERLY ADVICE

If there is one thing Julian Edelman has never lacked, it is athletic ability. A dual-threat quarterback at Kent State and former baseball standout in high school, Edelman once wowed Toronto Blue Jays players with his impressive footwork while fielding ground balls in an appearance at batting practice in 2011.

This natural ability may have been overlooked by NFL scouts, who let him fall to the Patriots in the seventh round of the 2009 NFL Draft. Edelman remains focused on the lessons his father, Frank Edelman, taught him at a young age. "I'm still constantly trying to learn," Edelman told the *Boston Herald*. "My dad always put it in my head, when you're green, you're growing, when you're ripe, you're lost. When you're done learning, you're done."



EDELMAN PLAYOFF **NOTES**

SUPER BOWL MVP

Edelman was named Most Valuable Player of Super Bowl LIII vs. the L.A. Rams after finishing with 10 receptions for 141 yards. He became the seventh wide receiver to win Super Bowl MVP honors and the second Patriots wide receiver to win the award. Deion Branch was named MVP of Super Bowl XXXIX.

INCHING CLOSER TO THE TOP

Edelman ranks second all-time in NFL postseason history with 118 receptions. He also ranks second all-time in postseason receiving yards and is one of 15 players with at least 1,000 career playoff receiving yards. He is the Patriots all-time playoff leader with 118 receptions and 1,442 receiving yards.

MOST POSTSEASON RECEPTIONS IN NFL HISTORY

Jerry Rice	15′
Julian Edelman	118
Reggie Wayne	93
Hines Ward	88
Wes Welker	88

MOST POSTSEASON RECEIVING YARDS IN NFL HISTORY

Jerry Rice	2,245
Julian Edelman	1,442
Michael Irvin	1,315
Cliff Branch	1,289
Reggie Wayne	1,254

MOST POSTSEASON RECEPTIONS IN PATRIOTS HISTORY

Julian Edelman	118
Rob Gronkowski	81
Wes Welker	69
Troy Brown	58
Danny Amendola	57

MOST POSTSEASON RECEIVING YARDS IN PATRIOTS HISTORY

Julian Edelman	1,442
Rob Gronkowski	1,163
Deion Branch	852
Danny Amendola	709
Troy Brown	694

CAREER PERFORMANCES

Edelman has six 100-yard playoff receiving games, including two in the Super Bowl. He is tied with Michael Irvin with six 100-yard postseason games, behind the eight by Jerry Rice.

MOST 100-YARD RECEIVING GAMES IN PLAYOFF HISTORY

8 Jerry Rice – 29 postseason games played

6 Julian Edelman – 18 postseason games played

6 Michael Irvin – 16 postseason games played

5 John Stallworth – 18 postseason games played

5 Andre Reed – 21 postseason games played

5 Hines Ward – 18 postseason games played

5 Larry Fitzgerald – 9 postseason games played

5 Antonio Brown – 10 postseason games played

MOST 100-YARD RECEIVING GAMES IN PATRIOTS PLAYOFF HISTORY

Julian Edelman	6
Rob Gronkowski	4
Deion Branch	4
Wes Welker	3

K NICK FOLK

LOCAL LINEAGE

Nick Folk's mother is a direct descendant of William Bradford, a founder, settler and longtime governor of the Plymouth Colony settlement. Bradford was also a passenger on the *Mayflower*'s original voyage to America.

FOLK HERO

Folk kicked his second game-winning field goal as time expired, connecting on a 50-yard field goal against Arizona (11/29) to give the Patriots a 20-17 win. He had a 51-yard game-winning field goal as time expired at the New York Jets on Nov. 9 to give the Patriots a 30-27 victory. He is the first NFL kicker with two game-winning field goals as time expired in a single season. Overall, he has three-game-winning field goals as time expired. He also kicked a 53-yard field game-winning field goal as time expired at Buffalo on Oct. 8, 2007 when he was a rookie with the Dallas Cowboys.

FOLK DIGS THE LONG BALL

Folk's 50-yard game-winning field goal vs. Arizona (11/29) was the second-longest game-winning field goal with no time left in Patriots history, behind the 51-yarder he hit at N.Y. Jets (11/9). The previous long was 48 yards by Adam Vinatieri in Super Bowl XXXVI vs. the St. Louis Rams.



RB DAMIEN **HARRIS**

BETTER THAN AVERAGE

Damien Harris is averaging 5.09-yards per carry (126 rushing attempts for 641 yards) in 2020. Four Patriots have finished with at least a 5.0-yard average (minimum 100 attempts) in a single season. If Harris holds his current pace, he will finish with the third-highest single-season rushing average in team history.

HIGHEST RUSH AVERAGE IN A SEASON/PATRIOTS HISTORY (MINIMUM 100 ATTEMPTS)

Player	Season	Attempts	Yards	Average
Don Calhoun	1976	129	721	5.59
Mosi Tatupu	1983	106	578	5.45
Damien Harris	2020	126	641	5.09
LeGarrette Blount	2013	153	772	5.05
Carl Garrett	1969	137	691	5.04



OL SHAO MASON

A FAMOUS NAMESAKE

A noted sports fan and basketball enthusiast, Shaq's mother, Alicia McGuire, named him Shaquille Olajuwon Mason in 1993 after her two favorite NBA stars at the time, Shaquille O'Neal and Hakeem Olajuwon. The Tennessee native had the opportunity to meet one of his namesakes at a Memphis Grizzlies game

while O'Neal was a member of the Miami Heat, receiving a special meet-and-greet and having his jersey signed.





WR JAKOBI **MEYERS**

POSITIONAL SWITCH AND A CHANCE MEETING

Jakobi Meyers and Cam Newton are teammates now, but the wide receiver and former quarterback looked up to Newton and had a chance meeting with him when he was in high school. "When I was younger in high school, I made [Newton's] 7-on-7 team — his all-star team — and we traveled to Florida to play in a league," Meyers said. "We ended up losing, but it was still a great experience. It was a good experience to meet Cam when I was very young. A lot of guys where I come from look up guys where I come from look up to him, so that was definitely a once-in-a lifetime opportunity for me."

A SPECIAL BIRTHDAY PERFORMANCE

WR Jakobi Meyers set career highs on his 24th birthday (11/09/20) with 12 receptions for 169 yards in a win over the New York Jets. His previous career highs were six receptions in Week 8 at Buffalo and 74 yards receiving vs. Dallas on Nov. 24, 2019. The 12 receptions were the most by a Patriot since Julian Edelman caught 13 passes at Miami on Dec. 15, 2013.



RB SONY **MICHEL**

WHAT TO WATCH FOR IN 2020

 The Patriots are 10-1 in games when Michel scores a touchdown.

ROOKIE RUSHING SURGE

RB Sony Michel finished his rookie season with 931 yards rushing. It is the most

by a rookie running back under Bill Belichick, surpassing the 745 rushing yards by Lawrence Maroney as a rookie in 2006.

HIGH AVERAGE I

Michel had a 13.0-yard rushing average on nine attempts for 177 yards Week 3 vs. Las Vegas (9/27), marking the highest single-game average for a Patriots running back with at least nine rushing attempts.

HIGHEST RUSHING AVERAGE/SINGLE GAME (Minimum 9 Attempts)

Sony Michel – 13.0 – vs. Las Vegas (09/27/20) Larry Garron – 11.6 – vs. Buffalo (10/22/61) Sam Cunningham – 11.4 at Buffalo (10/20/74)

HIGH AVERAGE II

Three Patriots Players have rushed for at least 100 yards and averaged at least 13 yards per carry in a single game:

- QB Steve Grogan rushed seven times for 103 yards (14.7 avg.) vs. the N.Y. Jets (10/18/76).
- RB Robert Weathers totaled six rushing attempts for 100 yards (16.7 avg.) vs. Baltimore Colts (9/4/83).
- RB Sony Michel ran for 117 yards on nine carries (13.0-yard average) vs. Las Vegas (9/27/20).

MICHEL GOES LONG (TWICE)

Michel ripped off a 38-yard run and a 48-yard run in the third quarter vs. Las Vegas (9/27), the two longest runs of his career. His previous long was a 34-yard touchdown run vs. Indianapolis (10/4/18).

SONY SETS ROOKIE PLAYOFF TD MARK

Michel set the NFL postseason record for most rushing touchdowns by a rookie in a single postseason with six. He finished second behind Terrell Davis (8) for most rushing touchdowns in a single postseason.

MOST POSTSEASON RUSH TDS BY A ROOKIE

Player	Team	Season	Rush TDs
Sony Michel	New England	2018	6
Leonard Fournette	Jacksonville	2017	4
Jamal Lewis	Baltimore	2000	4
William Floyd	San Francisco	1994	4
Tony Dorsett	Dallas	1977	4
Norm Standlee	Chicago	1977	4

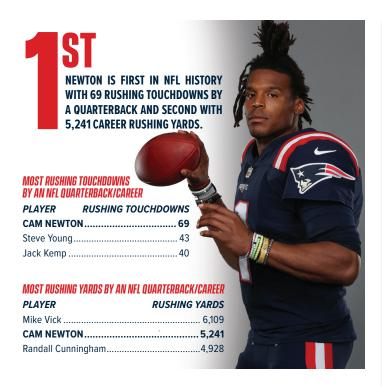
MOST RUSH TDS IN A SINGLE POSTSEASON

Player	Team	Season	Rush TDs
Terrell Davis	Denver	1997	8
Sony Michel	New England	2018	6
Larry Csonka	Miami	1973	6
Franco Harris	Pittsburgh	1974	6
John Riggins	Washington	1983	6
Gerald Riggs	Washington	1991	6
Emmitt Smith	Dallas	1995	6
Ricky Watters	San Francisco	1993	6

OB CAM **NEWTON**

2020 ACCOMPLISHMENTS

- Became the 48th QB in NFL history to reach 30,000 career passing yards vs. San Francisco (10/25) and is the only player in NFL history with 30,000 passing yards and 5,000 career rushing yards.
- Joined Michael Vick as the second QB in NFL history to reach 5,000 career rushing yards vs. Denver (10/18).
- Newton has scored double-digit rushing touchdowns for the third time in his career, becoming the only NFL quarterback with three seasons with double-digit rushing touchdowns. He had an NFL-record of 14 in 2011, 10 in 2015 and now 11 in 2020.
- Newton has scored multiple rushing touchdowns in a game for the fourth time in 2020, the most in a single season by an NFL quarterback.
- Cam Newton (106) set a new franchise record for most rush attempts by a Patriots QB in a single season at Houston (11/22). Steve Grogan previously held the record with 81 rushing attempts in 1978.
- In the season-opener vs. Miami (9/13), Newton set a Patriots record for most rushing attempts in a single game by a QB with 15 attempts for 75 yards. The previous record was held by Steve Grogan, with 12 rushing attempts at Buffalo (11/20/77).



RECORD-SETTING QB

In addition to owning the NFL record for career rushing touchdowns by a quarterback and sitting second for career rushing yards by a QB, Newton owns two additional QB records for most rushing first downs and most games with a passing and rushing touchdown.

MOST RUSHING FIRST DOWNS BY A QB IN NFL HISTORY

Player	Rushing 1st Downs
Cam Newton	404
Michael Vick	343
Steve McNair	277

MOST GAMES WITH PASSING AND RUSHING TD IN NFL HISTORY

Games
42
31
25
24

SEASONAL RUSHING RECORD

Newton set the NFL record for most rushing touchdowns by a quarterback in a single season with 14 in 2011, surpassing the 12 rushing touchdowns by former Patriots QB Steve Grogan in 1976. Newton is also the only NFL QB with three seasons of double-digit rushing touchdowns. He has 11 rushing touchdowns in 2020

MOST RUSH TDS IN A SEASON BY A QB

MOOT ROOM IDO IN A CEACON DI A GI				
Player	Team	Season	Rush TDs	
Cam Newton	Carolina	2011	14	
Steve Grogan	New England	1976	12	
Cam Newton	New England	2020	11	
Kordell Stewart	Pittsburgh	1997	11	
Tobin Rote	Green Bay	1956	11	
Johnny Lujack	Chicago	1950	11	
Cam Newton	Carolina	2015	10	
Billy Kilmer	San Francisco	1961	10	
Daunte Culpepper	Minnesota	2002	10	
Kyle Murray	Arizona	2020	10	

TEN CAREER GAME WITH MULTIPLE RUSH TDS

Newton has scored two rushing touchdowns four times this season: vs. Miami (9/13), at Seattle (9/20), at N.Y. Jets (11/9) and LA Chargers (12/6). He passed Otto Graham, Steve Young, Jack Kemp and Steve McNair for the most career multi-rush touchdown games by a quarterback in NFL history with nine.

MOST MULTI-RUSH TDS BY A QB IN NFL HISTORY

Player	Multi-Rush TD Games
Cam Newton	10
Otto Graham	7
Jack Kemp	7
Steve McNair	7
Steve Young	7

NEWTON MULTI-RUSH TD GAMES

Date	Opponent	Rushing TDs
12/04/11	at Tampa Bay	3
12/06/20	at LA Chargers	2
11/01/20	at N.Y. Jets	2
09/20/20	at Seattle	2
09/13/20	vs. Miami	2
01/03/16	vs. Tampa Bay	2
09/23/18	vs. Cincinnati	2
11/20/11	at Detroit	2
10/02/11	at Chicago	2
11/26/12	at Philadelphia	2

NEWTON TAKES OFF VS. MIAMI

Cam Newton rushed for 75 yards on 15 carries in the season-opener vs. Miami (9/15), the most rushing yards by a Patriots quarterback under Bill Belichick. He topped that performance with 76 rushing yards vs. Denver (10/18). His 15 rushing attempts against Miami were also the most by a Patriots QB in a single game.

MOST RUSH YARDS BY PATRIOTS QB SINCE 1976

Player	Date	Opponent	Yards
Steve Grogan	10/18/1976	vs. N.Y. Jets	103
Babe Parilli	11/06/1964	vs. Houston	96
Tom Yewcic	11/30/1962	vs. N.Y. Titans	90
Steve Grogan	11/20/1977	at Buffalo	81
Cam Newton	10/18/2020	vs. Denver	76
Steve Grogan	09/19/1976	vs. Miami	76
Cam Newton	09/13/20	vs. Miami	75

MOST RUSH ATTEMPTS BY PATRIOTS QB SINCE 1976

Player	Date	Opponent Atte	mpts
Cam Newton	09/13/20	vs. Miami	15
Cam Newton	12/06/20	at LA Chargers	14
Steve Grogan	11/20/77	at Buffalo	12
Cam Newton	09/20/20	at Seattle	11
Tony Eason	11/09/86	at Indianapolis	11
Tom Brady	12/24/06	at Jacksonville	10
Steve Grogan	10/21/79	vs. Miami	10

PATRIOTS QBS WITH MULTI-RUSH TD GAMES

Newton's two touchdown runs at LA Chargers (12/06) marked the 16th time that a Patriots quarterback has rushed for multiple touchdowns in a single game.

PATRIOTS HEISMAN TROPHY WINNERS

IAIMOIS			WINTERS
Player	Position	Season	School
Joe Bellino	RB	1960	Navy
John Huarte	QB	1964	Notre Dame
Jim Plunkett	QB	1970	Stanford
Doug Flutie	QB	1984	Boston College
Vinny Testaverde	QB	1986	Miami
Cam Newton	QB	2010	Auburn





WR MATTHEW **SLATER**

WHAT TO WATCH FOR IN 2020

 Slater is tied with Tom Brady and Patrick Chung for most consecutive seasons appearing in a playoff game with 11 from 2009 through 2019.

LIKE FATHER LIKE SON

Slater is one of 10 sons of Hall of Fame members to be drafted in NFL history.

HALL OF FAME FATHERS WITH SONS DRAFTED IN THE NFL

Jackie Slater (class of 2001) – son, Matthew Slater (NE)
Bobby Bell (class of 1983) – son, Bobby Bell (NYJ)
Tony Dorsett (class of 1994) – son, Anthony Dorsett (HOU)
Bob Griese (class of 1990) – son, Brian Griese (DEN)
Russ Grimm (class of 2010) – son, Cody Grimm (TB)
Howie Long (class of 2000) – sons Chris Long (STL) and Kyle Long (CHI)
Bruce Matthews (class of 2007) – son, Jake Matthews (ATL)
Don Shula (class of 1997) – son, Mike Shula (TB)
Kellen Winslow (class of 1995) – son, Kellen Winslow (CLE)

PRO BOWL RECORD



Slater has earned eight Pro Bowl invitations (2011-17, '19) as a special teams player to pass Steve Tasker (1987, 1990-95) for the most special teams Pro Bowl honors in NFL history. Slater is the only special teams player to earn seven consecutive Pro Bowls, which he did from 2011-17.



ALL-STAR COMBINATION

Slater was voted to the Pro Bowl for seven straight seasons from 2011-17 and in 2019, one more than the seven that his father was voted to with the L.A. Rams. The Slater family's 15 combined Pro Bowls are the second-most among father-son contingents to have been voted to at least one Pro Bowl each.

MOST FATHER AND SON PRO BOWL SELECTIONS

MOST TATTLER AND SOUTH RO BOWE SE	
Players	Pro Bowls
Archie (2), Peyton (14) and Eli Manning (4)	20
Jackie (7) and Matthew Slater (8)	15

ELECTED TEAM LEADER

Slater was named to eight Pro Bowls (2011-17, '19) for his special teams work, but perhaps more revealing of his value to New England is the fact that he was elected a captain by his teammates for the 10th straight season in 2020.

The special teams ace shared what it means to be a captain with high school football players in a story published by *The Boston Globe*. "You have to be able to put others before yourself. Being a captain and leadership is about serving, and to me, that means a great deal of sacrifice – putting aside personal agendas for the greater common goal. Leadership is equated with sacrifice. I think you have to be willing to do whatever it takes for the unit to succeed. I think you need to lead by example. A lot of times, it's about what you do, not what you say."

SLATER'S EMERGENCE WAS SPECIAL

Bill Belichick acknowledged Matthew Slater's role as a gunner on special teams: "Matt is one of the best in the league," Belichick said. "Any time the punt return team has to double somebody, that makes it one less guy they can use somewhere else in the return. He almost always draws two guys out there unless they're in an eight-man rush. Most of the time, there's two guys out there — fourth-and-short, where they're trying to protect the box — but he draws a lot of double teams, and deservedly so. He does an outstanding job of covering punts."

SLATER SCORES FIRST CAREER TOUCHDOWN

During a 2007 game against Arizona State, UCLA's Matthew Slater returned a kickoff 89 yards for the final touchdown of his collegiate career. In the Patriots 16-10 win over Buffalo on Sept. 29, 2019, DB J.C. Jackson blocked a punt, which Slater returned 11 yards for his first NFL touchdown, 12 seasons after his last touchdown.

OL JOE **THUNEY**

SUPER BOWL RECORD SETTER

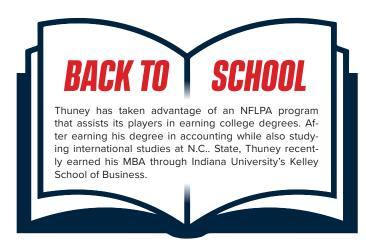
Joe Thuney became the first player in NFL history to start in the Super Bowl in each of his first three seasons in the NFL.

SNAPS FOR THUNEY

Joe Thuney has registered the most offensive snaps since he entered the league in 2016 with 5,245. Philadelphia's Jason Kelce (5,200) is second.

THUNEY STARTS AT CENTER

Thuney made his first NFL start at center Week 3 vs. Las Vegas (9/27). He entered the game with 66 straight starts at left guard, appearing at center for a single drive in the 2017 preseason. He was the projected starting center at North Carolina State as a sophomore, but started at right tackle and right guard to start the year before eventually settling in at left tackle for the rest of that season.




RB JAMES WHITE

2020 ACCOMPLISHMENTS

- White passed Deion Branch (328) and Terry Glenn (329) into sole possession of ninth place on the club's all-time receptions list. He enters this week with 355 career regular season receptions.
- With 24 yards receiving in the win over N.Y.
 Jets (11/9), White joined Kevin Faulk as the only RBs in team history with 3,000 career receiving yards in the regular season.

WHAT TO WATCH FOR IN 2020

 James White has 24 career touchdown receptions in the regular season, second all-time among Patriots running backs behind the 26 by Larry Garron.



- White is seventh in NFL history among running backs since 1970 with 24 touchdown receptions.
- White has 357 career regular season receptions are second in New England history among running backs, behind the 431 by Kevin Faulk.
- White is second among all Patriots running backs with 3,076 career receiving yards, behind Kevin Faulk (3,701), He needs 626 yards to move into first place on the Patriots all-time list.

WHITE'S RECEIVING RANKS

James White ranks second in franchise history among running backs in receptions, receiving yards and receiving touchdowns.

RB RECEPTIONS IN PATRIOTS HISTORY

Player	Seasons	Receptions
Kevin Faulk	1999-2011	431
James White	2014-present	357
Tony Collins	1981-87	261
Sam Cunningham	1973-82	210

RB RECEIVING YARDS IN PATRIOTS HISTORY

Player	Seasons	Receiving Yards
Kevin Faulk	1999-2011	3,701
James White	2014-present	3,076
Larry Garron	1960-68	2,502
Tony Collins	1981-87	2,356

RB TD RECEPTIONS IN PATRIOTS HISTORY

Player	Seasons	Receiving TDs
Larry Garron	1960-68	26
James White	2014-present	24
	1999-2011	

TD RECEPTIONS RECORD

White owns the NFL record for most receiving touchdowns by a running back in his first six seasons.

MOST RECEIVING TDS BY A RB IN FIRST SIX SEASONS

Player	Team	Receiving TDs
James White	New England	24
Chuck Foreman	Minnesota	23
Brain Westbrook	Philadelphia	23

MOST RECEIVING TDS BY A RB IN FIRST SEVEN SEASONS

Player	Team(s)	Receiving TDs
Brian Westbrook	Philadelphia	28
Darren Sproles	SD/NO	25
James White	New England	24

300 CLUB

White tallied his 300th career regular season reception in his 74th game, tied for sixth-fewest games to reach 300 career receptions by a running back.

FEWEST GAMES TO REACH 300 RECEPTIONS/RB

Player	Team(s)	Games
Le'Veon Bell	Pittsburgh	60
Reggie Bush	NO/MIA	61
Roger Craig	San Francisco	65
LaDainian Tomlinson	San Diego	67
James Wilder	Tampa Bay	68
James White	New England	74
Ray Rice	Baltimore	74

PROLIFIC SCORING PACE

In 2018, White tied former Patriots RB Larry Garron for the most touchdown receptions by a Patriots running back in a single season.

SINGLE-SEASON RB TD RECEPTIONS IN PATRIOTS HISTORY

Player	Year	Receiving TDs
James White	. 2018	7
Larry Garron	1964	7
Billy Lott	1961	6

COPIOUS CATCHES

Since 2015, White leads all NFL running backs in receptions, receiving yards and receiving touchdowns by a running back.

RB RECEPTIONS SINCE 2015

Player	Team	Receptions
James White	New England	352
Christian McCaffrey	Carolina	320
Alvin Kamara	New Orleans	313
Duke Johnson Jr	Cleveland/Houston	305
Le'Veon BellPit	tsburgh/N.Y. Jets/Kansas City	260

RB RECEIVING YARDS SINCE 2015

Player	Team	Receiving Yds
James White	New England	3,053
Duke Johnson Jr	Cleveland/Houston	2,776
Alvin Kamara	New Orleans	2,723
Christian McCaffrey	Carolina	2,672

RBS WITH THE MOST RECEIVING TDS SINCE 2015

Player	Team	TD s
James White	New England	24
	Arizona/Houston	
Christian McCaffrey	Carolina	16
Kareem Hunt	Kansas City/Cleveland	15
Austin Ekeler	L.A. Chargers	14
Alvin Kamara	New Orleans	14

RECORD-SETTING SEASON

White had 87 receptions in 2018, a team record for a running back in a single season.

MOST RECEPTIONS IN A SEASON BY A PATRIOTS RB

Player	Year	Receptions
James White	2018	87
Tony Collins	1986	77
James White	2019	72
Leroy Thompson	1994	65
James White	2016	60
Kevin Faulk	2008	58
James White	2017	56

RECEIVING YARDS RECORD

White occupies three of the top four spots for a single season receiving yards by a Patriots running back.

MOST RECEIVING YARDS IN A SEASON BY A PATRIOTS RB

Player	Year	Receiving Yards
James White	2018	751
Tony Collins	1986	684
James White	2019	645
James White	2016	551

WHITE JOINS EXCLUSIVE GROUP

In 2018, White became the fourth running back in the Super Bowl era with at least 750 receiving yards and seven receiving touchdowns in a season, joining Gary Anderson (1986), Larry Centers (1996) and Marshall Faulk (2000 and 2001).

WHITE HAS CAREER DAY

White set career regular season highs with 10 receptions and 115 receiving yards vs. Philadelphia (12/06/15). He is the only Patriots running back with four games with 10 or more receptions.

MOST RECEPTIONS IN A GAME BY A RUNNING BACK IN PATRIOTS HISTORY

Player	Date	Opponent	Rec
Shane Vereen	12/08/13	Cleveland	12
Tony Collins	11/29/87	Philadelphia	11
Kevin Faulk	09/03/20	Tampa Bay	11
Leroy Thompson	11/13/94	Minnesota	11
James White	10/29/18	Buffalo	10
James White	10/04/18	Indianapolis	10
James White	10/01/17	Carolina	10
James White	12/06/15	Philadelphia	10
Tony Collins	11/16/86	L.A. Raiders	10

MOST RECEIVING YARDS IN A GAME BY A RUNNING BACK IN PATRIOTS HISTORY

Player	Date	Opponent	Yds
Shane Vereen	12/08/13	Cleveland	153
Dick Christy	11/04/60	Oakland	124
Joe Johnson	11/25/60	Houston	123
James White	12/06/15	Philadelphia	115
Larry Garron	12/11/66	Houston	113



WHITE PLAYOFF **NOTES**

SUPER BOWL RECORD SETTER

White set a Super Bowl record with 14 receptions (for 110 yards) in Super Bowl LI.

MOST RECEPTIONS IN A SUPER BOWL

Player	Team	SB	Opponent	Rec.
James White	New England	LI	Atlanta	14
Demaryius Thomas	Denver	XLVII	Seattle	13
Dan Ross	Cincinnati	XVI	San Fransisco	11
Jerry Rice	San Francisco	XXIX	San Diego	11
Wes Welker	New England	XLII	N.Y. Giants	11
Shane Vereen	New England	XLIX	Seattle	11

White also set a Super Bowl record by scoring 20 points with two rushing touchdowns, one touchdown reception and one two-point conversion.

MOST POINTS SCORED IN A SUPER BOWL

Player	Team	SB	Opponent	Points
James White	New England	LI	Atlanta	20
Roger Craig	San Francisco	XIX	Miami	18
Jerry Rice	San Francisco	XXIV	Denver	18
Ricky Watters	San Francisco	XXIX	San Diego	18
Terrell Davis	Denver	XXXII	Green Bay	18

MOST TOUCHDOWNS IN A SUPER BOWL

Player	Team	SB	Opponent	TD s
James White	New England	LI	Atlanta	3 (2 rush, 1 rec.)
Roger Craig	San Francisco	XIX	Miami	3 (2 rec., 1 rush)
Jerry Rice	San Francisco	XXIV	Denver	3 (3 rec.)
Ricky Watters	San Francisco	XXIX	San Diego	3 (2 rec., 1 rush)
Terrell Davis	Denver	XXXII	Green Bay	3 (3 rush)

WHITE TIES RECEPTIONS RECORD

White's 15 receptions in the 2018 Divisional Playoff win against L.A. Chargers tied Darren Sproles for most catches in a single playoff contest.

MOST RECEPTIONS IN A PLAYOFF GAME

Player	Team	Rd/Yr	Opponent	Receptions
James White	New England	Div/18	L.A. Chargers	15
Darren Sproles	New Orleans	Div/11	San Francisco	15
James White	New England	SB/16	Atlanta	14
T.Y. Hilton	Indianapolis	WC/13	Kansas City	13
Chad Morton	New Orleans	Div/00	Minnesota	13
Shannon Sharpe	Denver	WC/93	L.A. Raiders	13
Thurman Thomas	Buffalo	Div/89	Cleveland	13
Kellen Winslow	San Diego	Div/81	Miami	13

LB JA'WHAUN **BENTLEY**



Ja'Whaun and his family were homeless starting his freshman year of high school, living with one set of grandparents, then the other, then an aunt. Ja'Whaun and his brother slept on couches and floors at time over the course of several years. Once Ja'Whaun entered the NFL, he was able to secure permanent housing for his family.

DL ADAM **Butler**



BUTLER NETTED SIX SACKS IN 2019

Adam Butler set a new single-season career-high in 2019 with six sacks. His previous high was three sacks in 2018.

CAREER-DEFINING CONTEST

Adam Butler arrived at Vanderbilt as an accomplished high school offensive lineman and spent his freshman season redshirting as a backup at center and guard. During his first offseason, Butler entered a rib eating contest, which judges ruled that his team had lost. Butler disagreed and began arguing with the judges. Then Commodore defensive coordinator Bob Shoop was in attendance and witnessed Butler's demeanor and was impressed with his competitive attitude. Shoop convinced then head coach James Franklin to ask Butler to transition to defense.



"Coach Franklin brought me into his office and he asked me what I wanted, and I wanted whatever was best for the team," Butler told The Tennessean. "Because we were so short on defensive linemen at that time, that's how it happened."

LB BRANDON COPELAND



Copeland interned at investment bank UBS during summer breaks in college and has since returned to Penn to teach a financial literacy seminar called "Life 101."

• Ste pla at 1

CB STEPHON **GILMORE**

WHAT TO WATCH FOR IN 2020

 Stephon Gilmore became the first Patriots player to record two consecutive seasons with at least 20 passes defensed, after recording 20 in both 2018 and 2019. He can become the first NFL player to have three straight seasons with 20 passes defensed.





THE FIRST PATRIOT TO WIN THE ACCOLADE







EARNED HIS THIRD PRO BOWL SELECTION AND WAS A UNANIMOUS ALL-PRO FIRST TEAM SELECTION IN 2019.

HE TIED FOR NFL LEAD WITH SIX INTERCEPTIONS AND LED THE NFL WITH 20 PASSES DEFENSED IN 2019.



LOCK-DOWN DEFENDER

Gilmore tied for the NFL lead with six interceptions and led the NFL with 20 passes defensed in 2019. The six interceptions marked a career-high and 20 passes defensed matched the career-high 20 he had in 2018.

2019 NFL INTERCEPTION LEADERS

Player	Team	Interceptions
Stephon Gilmore	New England	6
Tre'Davious White	Buffalo	6
Anthony Harris	Minnesota	6

2019 NFL PASSES DEFENSED LEADERS

Player	Team	Passes Defensed
Stephon Gilmore	New England	20
Carlton Davis	Tampa Bay	18
Logan Ryan	Tennessee	18
Tre'Davious White	Buffalo	17
Jamel Dean	Tampa Bay	17
Joe Haden	Pittsburgh	17
Jaire Alexander	Green Bav	17

MOST PASSES DEFENSED IN A SINGLE SEASON IN PATRIOTS HISTORY

Player	Passes Defensed
Ty Law (1998)	27
Asante Samuel (2006)24
Maurice Hurst (1994)	23
Ty Law (2003)	23
Tyrone Poole (2003)	21
Stephon Gilmore (20	19)20
Stephen Gilmore (20	18)20

LEAGUE LEADER

Since entering the NFL in 2012, Stephon Gilmore is second with 114 passes defensed.

NFL PASSES DEFENSED LEADERS SINCE 2012

Player	Team	Passes Defensed
Janoris Jenkins	STL/NYG/NO	117
Stephon Gilmore	BUF/NE	114
Joe Haden	CLE/PIT	110
Johnathan Joseph	HOU/TEN	109
Darius Slay	DET/PHI	109

SERIOUS BALL SKILLS

Gilmore became the 11th player since 2000 to record back-to-back seasons with 20 or more passes defensed.

CONSECUTIVE SEASONS - 20+ PASSES DEFENSED

Player	Team	Seasons
Stephon Gilmore	New England	2018 (20) & 2019 (20)
Kyle Fuller	Chicago	2017 (22) & 2018 (21)
Casey Howard	L.A. Chargers	2016 (20) & 2017 (22
Marcus Peters	Kansas City	2015 (26) & 2016 (20)
Joe Haden	Cleveland	2013 (20) & 2014 (20)
Tramon Williams	Green Bay	2010 (20) & 2011 (22)
Leon Hall	Cincinnati	2008 (24) & 2009 (24)
Champ Bailey	Denver	2005 (23) & 2006 (21)
Marcus Trufant	Seattle	2003 (20) & 2004 (20)
Marcus Coleman	Houston	2002 (22) & 2003 (22)
Troy Vincent	Philadelphia	2000 (22) & 2001 (27)

GILMORE LEARNS FROM PATRIOTS PREDECESSORS

Stephon Gilmore may be one of the best cover corners in football, and recognizes the importance of the history of his position. "I'm a big history person. I like to know my history. I've watched the players who have played the game. I wouldn't be in the position I'm in now without those guys," Gilmore told the *Boston Herald*. As a player who appreciates the history of the game, Gilmore has placed emphasis on building relationships with former Patriots defensive backs and Pro Football Hall of Famers Ty Law and Mike Haynes.



DB J.C. JACKSON

ACTION JACKSON

J.C. Jackson recorded three interceptions as an undrafted rookie in 2018, five interceptions last year, and is second in the NFL with seven interceptions in 2020. His 15 interceptions are second in the NFL lead since the start of the 2018 season.

MOST INTERCEPTIONS SINCE 2018

Player	Team	Interceptions
Xavien Howard	Miami	16
J.C. Jackson	New England	15
Kyle Fuller	Chicago	11
Justin Simmons	Denver	11
Damonte Kazee	Atlanta	10
Donte Jackson	Carolina	10
Tre'Davious White	Buffalo	10

JACKSON TIES TEAM PICK RECORD

Jackson became the fifth Patriot overall and first since Asante Samuel (2006-07) to net at least five interceptions in consecutive seasons. Jackson totaled five interceptions last year and has seven in 2020.

MOST CONSECUTIVE SEASONS WITH 5+ INTERCEPTIONS

Player	INTs (Year)	INTs (Year)	INTs (Year)
Ron Bolton	6 (1973)	7 (1974)	5 (1975)
Mike Haynes	8 (1976)	5 (1977)	6 (1978)
J.C. Jackson	5 (2019)	7 (2020)	
Raymond Clayborn	5 (1979)	5 (1980)	
Asante Samuel	10 (2006)	7 (2007)	

JACKSON SETS TEAM PICK RECORD

J.C. Jackson set a team record in the win over Baltimore (11/15) with an interception in his fifth consecutive game. Devin McCourty and Mike Haynes held the previous team record with picks in four straight games.

MOST CONSECUTIVE GAMES WITH AN INT IN PATRIOTS HISTORY

5- J.C. Jackson (10/18/20 - 11/15/20)

- 4- Devin McCourty (09/08/19 09/29/19)
 - 4 Mike Haynes (11/07/76-11/28/76)

JACKSON TAKETH AWAY

With fumble recoveries in back-to-back contests in Weeks 3 & 4, followed by an interception in five consecutive games, Jackson had a takeaway in seven straight games. That mark is a franchise record and is one short of the NFL record for most consecutive games with a takeaway.

MOST CONSECUTIVE GAMES WITH A TAKEAWAY (SINCE 1970 MERGER)

Player	Team	Season	Games
Mark Murphy	Washington	1980	8
Al Richardson	Atlanta	1981	8
J.C. Jackson	New England	2020	7
Chris Dishman	Houston Oilers	1991	7

J.C. EYING TAKEAWAY RECORD UNDER BELICHICK

DB Ron Hall set a Patriots franchise record in 1964 with 13 takeaways (11 interceptions, 2 fumble recoveries) in a single season. J.C. Jackson has recorded seven interceptions and recovered two fumbles for nine takeaways in 2020, becoming the 15th Patriot with at least eight takeaways in a single season. CB Asante Samuel (10 interceptions) has the record for most takeaways in a single season under Bill Belichick as Patriots head coach.

MOST TAKEAWAYS BY A PATRIOT UNDER BILL BELICHICK

Player	Year	Takeaways	Interceptions	Fumble Recoverie
Asante Samuel	2006	10	10	0
J.C. Jackson	2020	9	7	2
Kyle Arrington	2011	8	7	1



DB DEVIN McCOURTY

2020 ACCOMPLISHMENTS

McCourty entered the 2020 season in eighth place in franchise history with 26 interceptions and tied Maurice Hurst for seventh place with 27 after an interception return for a touchdown at Seattle on Sept. 20. He then tied Mike Haynes for sixth place with a pick vs. San Francisco (10/25).

WHAT TO WATCH FOR IN 2020


- Devin McCourty entered 2020 tied with Ty Law for second most Pro Bowls as a Patriots defensive back with four. Only CB Mike Haynes had more Pro Bowl invites as a Patriots defensive back with six.
- McCourty (28) needs two interceptions to join Ty Law (36), Raymond Clayborn (36) as the third Patriot to reach 30 career interceptions.

PICK LEADER

Devin McCourty tied for fourth in the NFL with five interceptions in 2019, his third career season with five-plus interceptions. That mark tied Marcus Peters and Earl Thomas for most seasons with five-plus interception seasons since 2010. Additionally, McCourty's 28 regular season interceptions since he entered the league in 2010 are tied for the sixth-most in the NFL over that span.

2019 NFL INTERCEPTION LEADERS

Player	Team	Interceptions
Stephon Gilmore	New England	6
Tre'Davious White	Buffalo	6
Anthony Harris	Minnesota	6
J.C. Jackson	New England	5
Devin McCourty	New England	5
Darius Leonard	Indianapolis	5
Marcus Peters	LAR/BAL	5
Minkah Fitzpatrick	MIA/PIT	5
Joe Haden	Pittsburgh	5
Kevin King	Green Bay	5
Kevin Byard	Tennessee	5



NFL INTERCEPTION LEADERS (SINCE 2010)

NFL INTERCEPTION LEADERS (SINCE 2010)			
Player	Team(s)	Interceptions	
Richard Sherman.	SEA/SF	36	
Reggie Nelson	CIN/OAK	31	
Earl Thomas III	SEA/BAL	30	
Marcus Peters	KC/LAR/BAL	30	
Joe Haden	CLE/PIT	29	
Devin McCourty	New England	28	
Patrick Peterson	Arizona	28	
Harrison Smith	Minnesota	27	
Brent Grimes	ATL/MIA/TB	26	
Aqib Talib	TB/NE/DEN/LAR/MIA	26	
Janoris Jenkins	NY Giants/Stl/NO	26	

THE MOST IMPORTANT ABILITY IS AVAILABILITY

McCourty has played the most defensive snaps since he entered the NFL in 2010 with 10,694 defensive snaps. Malcolm Jenkins (New Orleans and Philadelphia) is second with 10,588 defensive snaps.

McCOUR-TD

DB Devin McCourty now has four career touchdowns following return of a blocked field goal for a touchdown at LA Chargers (12/6) and his 43-yard interception return for a touchdown at Seattle (9/20/20). McCourty also had an 84-yard interception return for a touchdown at Buffalo in 2018 and a 104-yard kickoff return vs. N.Y. Jets in 2012.

DOUBLE TROUBLE

After being selected by the Patriots in the first round of the 2010 NFL Draft, Devin McCourty became part of a select group in league history. McCourty's identical twin brother, Jason, joined the Patriots in 2018. The two became the 12th set of twins to play in the NFL. In the 2018 season opener, Devin and Jason became the first set of twins to play together on the same NFL team since 1926 when Gene and Tom Golsen suited up together for the Louisville Colonels.

Devin became the second twin to suit up for the Patriots, after CB Kato Serwanga was a member of the team from 1998-2000. His twin brother, Jason, played for San Francisco and Minnesota from 1999-2001. According to McCourty's mother, the two can only be told apart by tiny scars on their faces left by chickenpox.

IN GOOD COMPANY

Devin McCourty earned Associated Press All-Pro Second Team honors at safety in 2013 and 2016. He also earned Second Team All-Pro Honors as a rookie in 2010 when he played cornerback. McCourty joined Pro Football Hall of Famers Rod Woodson and Ronnie Lott as the only NFL players to earn All-Pro honors at both safety and cornerback.

BROTHERS IN ARMS

Devin and Jason McCourty have seen first-hand the effects of sickle cell disease. Both their aunt and uncle lived with the disease while their father carried the trait. Devin and Jason partnered with Embrace Kids Foundation to form their own "Tackle Sickle Cell" campaign aiming to educate the public, increase blood donations and raise money and awareness for the fight against sickle cell disease. Devin's work with the local Boston Children's Hospital has helped advance research of the disease with doctors now as close as they've ever been to a cure.

ALL-TIME PLAYOFF RESULTS

The Patriots have compiled a 37-21 record in their 58 playoff games and their .638 playoff winning percentage is the best in NFL history among teams that have played at least 15 postseason games.

PATRIOTS PLAYOFF RECORD BY ROUND

Round	Record
First Round*	0-1
Wild Card Round	4-4
Divisional Round	16-6
AFC Championship	11-4
AFL Championship	0-1
Super Bowl	6-5
Total	37-21

*1982 Strike Season

ALL-TIME BEST NFL PLAYOFF RECORDS (MINIMUM 15 POSTSEASON GAMES)

Team	Wins	Losses	Win Pct.
New England	37	21	.638
San Francisco	32	21	.604
Green Bay	35	23	.603
Baltimore	15	10	.600
Pittsburgh	36	25	.590
OAK/L.A. Raiders	25	19	.568
Dallas	35	28	.556

MOST POSTSEASON WINS ALL-TIME

Team	Wins
New England Patriots	37
Pittsburgh Steelers	36
Dallas Cowboys	35
Green Bay Packers	35
San Francisco 49ers	32
Oakland Raiders	25

PATRIOTS IN THE PLAYOFFS

The Patriots have qualified for the playoffs 27 times in their 60-year history. Twenty-one of those playoff berths have come in the 26 seasons since Robert Kraft purchased the team in 1994, a dramatic contrast to the six total playoff berths the team earned in its first 34 years of existence. The Patriots have won 22 division crowns - 19 since Robert Kraft's purchase in 1994 and 17 in the last 19 seasons.

PATRIOTS PLAYOFF SEASONS (27)

	.,			
Year	How Qualified	Seed	Rec.	Result
2019	Division Champions	3	0-1	Wild Card Round
2018	Division Champions	2	3-0	Super Bowl Champions
2017	Division Champions	1	2-1	AFC Champions
2016	Division Champions	1	3-0	Super Bowl Champions
2015	Division Champions	2	1-1	AFC Championship Game
2014	Division Champions	1	3-0	Super Bowl Champions
2013	Division Champions	2	1-1	AFC Championship Game
2012	Division Champions	2	1-1	AFC Championship Game
2011	Division Champions	1	2-1	AFC Champions
2010	Division Champions	1	0-1	AFC Divisional Round
2009	Division Champions	3	0-1	Wild Card Round
2007	Division Champions	1	2-1	AFC Champions
2006	Division Champions	4	2-1	AFC Championship Game
2005	Division Champions	4	1-1	AFC Divisional Round
2004	Division Champions	2	3-0	Super Bowl Champions
2003	Division Champions	1	3-0	Super Bowl Champions
2001	Division Champions	2	3-0	Super Bowl Champions
1998	Wild Card	6	0-1	Wild Card Round
1997	Division Champions	3	1-1	AFC Divisional Round
1996	Division Champions	2	2-1	AFC Champions
1994	Wild Card	5	0-1	Wild Card Round
1986	Division Champions	3	0-1	AFC Divisional Round
1985	Wild Card	5	3-1	AFC Champions
1982*	16-Team Format	7	0-1	First Round
1978	Division Champions	2	0-1	AFC Divisional Round
1976	Wild Card	4	0-1	AFC Divisional Round
1963	Division Champions		1-1	AFL Championship Game

*-Strike Year | Bold indicates Kraft era 37-21 Record

PLAYOFF BERTHS UNDER KRAFT

New England has qualified for the playoffs 27 times in the team's 60-year history. The Patriots have earned 21 of those playoff berths in the 26 seasons since Robert Kraft purchased the team in 1994. New England has won 22 division crowns overall (21 AFC East crowns) and has qualified as a Wild Card team on four



occasions (1976, '85, '94 and '98). The Patriots also qualified for the playoffs in 1982 as part of a 16-team tournament following a players' strike.

ANNUAL ACHIEVEMENT

The Patriots won more than half of their games for the 19th straight year in 2019. They are the first team to win more than half of their games in 19 straight seasons since free agency began in 1993.

The Patriots are also the first team to win more than half of their games in 19 straight seasons since the 1970 AFL-NFL merger, more than the 49ers (16 straight from 1983-98) and the Cowboys (16 straight from 1970-85).

The Patriots have now won nine or more games in 23 of the 26 seasons Robert Kraft has owned the team.

MOST CONSECUTIVE WINNING SEASONS (SINCE 1970 NFL MERGER)

Team	Years	Winning Seasons
New England	2001-19	19
San Francisco	1983-98	16
Dallas	1970-85	16
Oakland	1970-80	11

MOST CONSECUTIVE WINNING SEASONS ALL-TIME

Team	Years	Winning Seasons
Dallas	1966-85	20
New England	2001-19	19
San Francisco	1983-98	16
Oakland	1965-80	16
Chicago	1930-44	15
Green Bay	1934-47	14
Cleveland	1957-69	13

CONTINUED ADVANCEMENT

TEAMS TO WIN AT LEAST ONE PLAYOFF GAME IN CONSECUTIVE SEASONS

III CONSECUTIVE SEASONS					
Team	Years	Consec. Seasons	Wins		
New England	2011-18	8	16		
Dallas	1991-96	6	12		
Seattle	2012-16	5	8		
New England	2003-07	5	11		
Baltimore	2008-12	5	9		
Philadelphia	2000-04	5	7		
Green Bay	1993-97	5	9		
Oakland	1973-77	5	7		

2019 AFC EAST CHAMPIONS

The New England Patriots claimed the AFC East Division title for the 11th consecutive season and for the 19th time under Robert Kraft in 2019. New England joined the Atlanta Braves as the only franchises from the NFL, NBA, MLB or NHL to win at least 10 straight division titles. Atlanta won 14 consecutive division championships from 1991-2005.

DIVISION CHAMPIONSHIPS SINCE 1994

New England	19
Green Bay	
Pittsburgh	13
Indianapolis	10

PLAYOFF TRENDS SINCE 1970

PATRIOTS PLAYOFF TRENDS (SINCE 1970 NFL MERGER)

All-Time (36-20)	Record
vs. AFC	30-15
vs. NFC	6-5
Home	23-5
Away	7-10
Neutral	6-5
Leading at Halftime	27-4
Trailing at Halftime	6-14
Tied at Halftime	
Leading After 3 Quarters	26-4
Tied After 3 Quarters	4-0
Trailing After 3 Quarters	
Decided by 7 Points or Fewer	
Decided by 3 Points or Fewer	
When Scoring First	
When Not Scoring First	
Positive Turnover Ratio	
Even Turnover Ratio	
Negative Turnover Ratio	8-14
Winning or Even Penalty Ratio	
Losing Penalty Ratio	
With a 100-Yard Rusher	
Without a 100-Yard Rusher	
With a 100-Yard Receiver	
Without a 100-Yard Receiver	
When Allowing a 100-Yard Rusher	4-6
When Not Allowing a 100-Yard Rusher	
When Allowing a 100-Yard Receiver	
When Not Allowing a 100-Yard Receiver	
With a 300-Yard Passer	
Without a 300-Yard Passer	
Allowing a 300-Yard Passer	
Not Allowing a 300-Yard Passer	28-1/

RECORD PLAYOFF PARTICIPATION

The Patriots have played at least one postseason game in 11 straight seasons, the most consecutive seasons participating in a postseason game in NFL history.

MOST CONSECUTIVE SEASONS PARTICIPATING IN A PLAYOFF GAME

Team	Consec. Seasons (Yrs)		
New England	11 (2009-19)		
Dallas	9 (1975-83)		
Indianapolis	9 (2002-10)		
Dallas	8 (1966-73)		
Green Bay	8 (2009-16)		
L.A. Rams	8 (1973-80)		
Pittsburgh	8 (1972-79)		
San Francisco	8 (1983-90)		

MOST PLAYOFF WINS IN A DECADE

The Patriots won 16 playoff games in the 2010's, a new record for the most playoff victories by any NFL team in a decade.

MOST PLAYOFF VICTORIES IN A DECADE

Team	Decade	Playoff Wins	Championships	
New England	2010s	16	2014, 16, 18	
New England	2000s	14	2001, 03, 04	
Dallas	1970s	14	1971, 77	
Pittsburgh	1970s	14	1974-75, 1978-79	
San Francisco	1980s	13	1981, 84, 1988-89	
Dallas	1990s	12	1992-93, 95	
Washington	1980s	11	1982, 87	
Buffalo	1990s	10		
Philadelphia	2000s	10	-	
Pittsburgh	2000s	10	2005, 08	

SUSTAINED PLAYOFF SUCCESS

The Patriots won 12 playoff games from 2014-18, the NFL's highest playoff victory total over a five-season span.

MOST PLAYOFF VICTORIES IN A FIVE-YEAR SPAN

Team	5-Year Span	Playoff Wins	SB Wins
New England	2014-18	12	3
New England	2003-07	11	2
Dallas	1991-95	11	3
Dallas	1992-96	11	3
New England	2013-17	10	2
New England	2001-05	10	3
Pittsburgh	1974-78	10	3
Pittsburgh	1975-79	10	3

PATS REACH 50 PLAYOFF GAMES

The Patriots are one of five NFL teams with 50 or more postseason games played in their franchise's history.

MOST POSTSEASON GAMES PLAYED

Team	Games Played
Dallas	63
Pittsburgh	61
New England	58
Green Bay	58
San Francisco	53

PATRIOTS AT HOME IN THE PLAYOFFS

The Patriots are 23-5 (.821) at home in the playoffs in their history. Twenty-seven of the franchise's 28 home playoff games have taken place since Robert Kraft purchased the team in 1994. After Kraft bought the team, the Patriots won 11 consecutive home playoff games before experiencing a home loss.

PATRIOTS AT HOME IN THE PLAYOFFS (23-5)

Date	Round	Opponent	W/L	Score
01/04/20	AFC Wild Card	Tennessee	L	13-20
01/13/19	AFC Divisional	L.A. Chargers	W	41-28
01/21/18	AFC Championship	Jacksonville	W	24-20
01/13/18	AFC Divisional	Tennessee	W	35-14
01/22/17	AFC Championship	Pittsburgh	W	36-17
01/14/17	AFC Divisional	Houston	W	34-16
01/16/16	AFC Divisional	Kansas City	W	27-20
01/18/15	AFC Championship	Indianapolis	W	45-7
01/10/15	AFC Divisional	Baltimore	W	35-31
01/11/14	AFC Divisional	Indianapolis	W	43-22
01/20/13	AFC Championship	Baltimore	L	13-28
01/13/13	AFC Divisional	Houston	W	41-28
01/22/12	AFC Championship	Baltimore	W	23-20
01/14/12	AFC Divisional	Denver	W	45-10
01/16/11	AFC Divisional	N.Y. Jets	L	21-28
01/10/10	AFC Wild Card	Baltimore	L	14-33
01/20/08	AFC Championship	San Diego	W	21-12
01/12/08	AFC Divisional	Jacksonville	W	31-20
01/07/07	AFC Wild Card	N.Y. Jets	W	37-16
01/07/06	AFC Wild Card	Jacksonville	W	28-3
01/16/05	AFC Divisional	Indianapolis	W	20-3
01/18/04	AFC Championship	Indianapolis	W	24-14
01/10/04	AFC Divisional	Tennessee	W	17-14
01/19/02	AFC Divisional	Oakland	W	16-13 (OT)
12/28/97	AFC Wild Card	Miami	W	17-3
01/12/97	AFC Championship	Jacksonville	W	20-6
01/05/97	AFC Divisional	Pittsburgh	W	28-3
12/31/78	AFC Divisional	Houston	L	14-31

HOME DOMINANCE

The Patriots have a 23-5 (.821) all-time record in home playoff games. The Patriots .821 winning percentage at home in the post-season is first among teams with at least 15 home playoff games and their 23 wins are the most. The Patriots are one of four teams with at least 20 playoff wins at home. Pittsburgh, Dallas and San Francisco have 21 home wins in the postseason.

BEST HOME PLAYOFF RECORDS

Team	Record	Win Pct.
New England	23-5	821
Oakland	19-5	
Green Bay	19-5	792
Denver	17-5	773
Washington	13-5	722
San Francisco	22-9	710
Dallas	21-9	700

AT HOME IN THE PLAYOFFS

LONGEST CONSECUTIVE HOME PLAYOFF WINNING STREAKS

Team	Wins	Seasons
Green Bay	13	1939-2001
New England	11	1996-2008
Seattle	10	2005-16
New England	9	2013-18
Buffalo	9	1988-95
Washington	8	1942-83

PATRIOTS IN THE WILD CARD ROUND

WILD CARD PLAYOFF RESULTS (4-5)

Date	Round	Opponent	W/L	Score
01/04/20	AFC Wild Card	Tennessee	L	13-20
01/10/10	AFC Wild Card	Baltimore	L	14-33
01/07/07	AFC Wild Card	N.Y. Jets	W	37-16
01/07/06	AFC Wild Card	Jacksonville	W	28-3
01/03/99	AFC Wild Card	at Jacksonville	L	10-25
12/28/97	AFC Wild Card	Miami	W	17-3
01/01/95	AFC Wild Card	at Cleveland	L	13-20
12/28/85	AFC Wild Card	at N.Y. Jets	W	26-14
01/08/83*	First Round	at Miami	L	13-28

^{*16-}Team Format

PATRIOTS IN THE DIVISIONAL ROUND

DIVISIONAL PLAYOFF RESULTS (16-6)

Date	Round		Opponent	W/L	Score
01/13/19	AFC Divisional		L.A. Chargers	W	41-28
01/13/18	AFC Divisional		Tennessee	W	35-14
01/14/17	AFC Divisional		Houston	W	34-16
01/16/16	AFC Divisional		Kansas City	W	27-20
01/10/15	AFC Divisional		Baltimore	W	35-31
01/11/14	AFC Divisional		Indianapolis	W	43-22
01/13/13	AFC Divisional		Houston	W	41-28
01/14/12	AFC Divisional		Denver	W	45-10
01/16/11	AFC Divisional		N.Y. Jets	L	21-28
01/12/08	AFC Divisional		Jacksonville	W	31-20
01/14/07	AFC Divisional	at	San Diego	W	24-21
01/14/06	AFC Divisional	at	Denver	L	13-27
01/16/05	AFC Divisional		Indianapolis	W	20-3
01/10/04	AFC Divisional		Tennessee	W	17-14
01/19/02	AFC Divisional		Oakland	W	16-13 (OT)
01/03/98	AFC Divisional	at	Pittsburgh	L	6-7
01/05/97	AFC Divisional		Pittsburgh	W	28-3
01/04/87	AFC Divisional	at	Denver	L	17-22
01/05/86	AFC Divisional	at	L.A. Raiders	W	27-20
12/31/78	AFC Divisional		Houston	L	14-31
12/18/76	AFC Divisional	at	Oakland	L	21-24
12/28/63	AFC Divisional	at	Buffalo	W	26-8

PATRIOTS IN THE AFC TITLE GAME

AFC CHAMPIONSHIP GAME RESULTS (11-4)

Date	Round	Opponent	W/L	Score
01/20/19	AFC Championship at	Kansas City	W	37-31 (OT)
01/21/18	AFC Championship	Jacksonville	W	24-20
01/22/17	AFC Championship	Pittsburgh	W	36-17
01/24/16	AFC Championship at	Denver	L	18-20
01/18/15	AFC Championship	Indianapolis	W	45-7
01/19/14	AFC Championship at	Denver	L	16-26
01/20/13	AFC Championship	Baltimore	L	13-28
01/22/12	AFC Championship	Baltimore	W	23-20
01/20/08	AFC Championship	San Diego	W	21-12
01/21/07	AFC Championship at	Indianapolis	L	34-38
01/23/05	AFC Championship at	Pittsburgh	W	41-27
01/18/04	AFC Championship	Indianapolis	W	24-14
01/27/02	AFC Championship at	Pittsburgh	W	24-17
01/12/97	AFC Championship	Jacksonville	W	20-6
01/12/86	AFC Championship at	Miami	W	31-14

PATRIOTS IN THE SUPER BOWL

SUPER BOWL RESULTS (6-5)

			- •	
Date	Round	Opponent	W/I	Score
02/03/19	Super Bowl LIII	L.A. Rams	W	13-3
02/04/18	Super Bowl LII	Philadelphia	L	33-41
02/05/17	Super Bowl LI	Atlanta	W	34-28 (OT)
02/01/15	Super Bowl XLIX	Seattle	W	28-24
02/05/12	Super Bowl XLVI	N.Y. Giants	L	17-21
02/03/08	Super Bowl XLII	N.Y. Giants	L	14-17
02/06/05	Super Bowl XXXIX	Philadelphia	W	24-21
02/01/04	Super Bowl XXXVIII	Carolina	W	32-29
02/03/02	Super Bowl XXXVI	St. Louis	W	20-17
01/26/96	Super Bowl XXXI	Green Bay	L	21-35
01/26/86	Super Bowl XX	Chicago	L	10-46

WRAPPING IT UP

The Patriots clinched the division title for the 22nd time in their history in 2019. It was the 11th consecutive year that the Patriots have won the division.

DIVISION-CLINCHING GAMES

Year	Date Clinched	Opponent	Score	Record	2nd Place
2019	12/21/19	BUF	24-17	12-4	BUF (10-6)
2018	12/23/18	BUF	24-12	11-5	MIA (7-9)
2017	12/17/17	at PIT	27-24	13-3	BUF (9-7)
2016	12/18/16	at DEN	16-3	14-2	MIA (10-6)
2015	12/13/15	at HOU	27-6	12-4	NYJ (10-6)
2014	12/14/14	MIA	41-13	12-4	BUF (9-7)
2013	12/15/13	at BAL	41-7	12-4	NYJ (8-8)
2012	12/02/12	at MIA	23-16	12-4	MIA (7-9)
2011	12/18/11	at DEN	41-23	13-3	NYJ (8-8)
2010	12/26/10	at BUF	34-3	14-2	NYJ (11-5)
2009	12/27/09	JAX	35-7	10-6	NYJ (9-7)
2007	11/25/07	PHI	31-28	16-0	BUF (7-9)
2006	12/24/06	at JAX	24-21	12-4	NYJ (10-6)
2005	12/17/05	TB	28-0	10-6	MIA (9-7)
2004	12/12/04	CIN	35-28	14-2	NYJ (10-6)
2003	12/07/03	MIA	12-0	14-2	MIA (10-6)
2001	01/06/02@	at CAR	38-6	11-5	MIA (11-5)
1997	12/22/97@	at MIA	14-12	10-6	MIA (9-7)
1996	12/15/96	at DAL	6-12	11-5	BUF (10-6)
1986	12/22/86@	at MIA	34-27	11-5	NYJ (10-6)
1978	12/10/78	BUF	26-24	11-5	MIA (11-5)
1963	12/28/63*	at BUF	26-8	7-6-1	BUF (7-6-1)
@Season	Finale				

^{*}Division-deciding AFL playoff in Buffalo, N.Y.

EIGHT STRAIGHT AFC CHAMP. GAMES

The Patriots advanced to the AFC Championship for the eighth straight season in 2018, the most consecutive conference title game appearances by any team in NFL history.

MOST CONSECUTIVE CONFERENCE CHAMPIONSHIP GAME APPEARANCES SINCE 1970 MERGER

O,		
Team	Years	Results
New England	. (8) 2011-18	(5-3) W, L, L, W, L, W, W, W
Oakland	. (5) 1973-77	(1-4) L, L, L, W, L
Philadelphia	.(4) 2001-04	(1-3) L, L, L, W
Buffalo	. (4) 1990-93	(4-0) W, W, W, W
Dallas	. (4) 1970-73	(2-2) W, W, L, L
Dallas	. (4) 1992-95	(3-1) W, W, L, W
San Francisco	(3) 2011-13	(1-2) L, W, L
Dallas	. (3) 1980-82	(0-3) L, L, L
Green Bay	. (3) 1995-97	(2-1) L, W, W
Miami	(3) 1971-73	(3-0) W, W, W
Pittsburgh	. (3) 1974-76	(2-1) W, W, L
San Francisco	. (3) 1992-94	(1-2) L, L, W
		(2-1) W, W, L
St. Louis	. (3) 1974-76	(0-3) L, L, L

PATRIOTS MOST BYES SINCE 2001

The Patriots secured a first round playoff bye in 2018 for the 13th time since 2001 - a feat unmatched by any team in the NFL in the last 18 years.

MOST PLAYOFF BYES SINCE 2001

Team	Playoff Byes
New England	13
Denver	5
Pittsburgh	5
Atlanta	4
Chicago	4
Philadelphia	4

MOST BYES SINCE 1990

The Patriots earned a first-round bye in the 2018 NFL playoffs and lead the NFL with 14 first-round byes since the current NFL playoff format was instituted in 1990. The Patriots earned a first-round bye for the ninth consecutive season, becoming the first team in NFL history to do so. Dallas and San Francisco earned four straight byes from 1992-95 and Denver had four straight from 2012-15.

MOST BYES SINCE 1990

Team	Playoff Byes
New England	14
Pittsburgh	9
San Francisco	9
Denver	8

TITLE TOWN

The Patriots extended their mark to 11 straight division titles in 2019. They joined the Atlanta Braves (14) as the only franchises from the NFL, NBA, MLB or NHL to win at least 10 straight division titles. The New York Yankees (1998-2006), Colorado Avalanche (1995-2003), LA Lakers (1982-90) and Boston Celtics (1957-65) are the teams from the other major four sports that have streaks of nine straight titles.

MOST CONSECUTIVE NFL DIVISION TITLES

Team	Division	Titles	Years
New England	AFC East	11	2009-19
L.A. Rams	NFC West	7	1973-79
Pittsburgh	AFC Central	6	1974-79
Minnesota	NFC Central	6	1973-78
Dallas	NFL Capitol/NFC East	6	1966-71
Cleveland	American/Eastern Conf.	6	1950-55
New England	AFC East	5	2003-07
Denver	AFC West	5	2011-15
Indianapolis	AFC South	5	2003-07
Dallas	NFC East	5	1992-96
San Francisco	NFC West	5	1986-90
Chicago	NFC Central	5	1984-88
Oakland	AFC West	5	1972-76

The Patriots won the AFC East for 11 straight seasons from 2009-19, besting the five straight the team won from 2003-07 for the longest streak in AFC East division history. The Patriots have also won 17 of the last 19 division crowns overall and 19 division titles in the 26 seasons since Robert Kraft bought the team in 1994.

MOST CONSECUTIVE AFC EAST TITLES

Team	Streak	Years
New England	11	2009-19
New England	5	2003-07
Buffalo	4	1988-91
Miami	4	1981, 83-85*
Miami	4	1971-74
Baltimore Colts	3	1975-77
Buffalo Bills	3	1964-66@

^{*}Due to 1982 strike, the NFL played just a nine-game season and the standings were not divided into divisions that season.

@AFL

ALL-TIME SUPER BOWL BERTHS

The Patriots advanced to their 11th Super Bowl in the 2018 season, a total that is the most in NFL history.

MOST SUPER BOWL APPEARANCES

Team	Super Bowls
New England	11
Dallas	8
Denver	8
Pittsburgh	8
San Francisco	7
GB, NYG, OAK, WAS, M	IA5

CONSECUTIVE WINNING SEASONS

The Patriots have 34 seasons in which the team has finished above .500 since the 1970 merger, second only to the Pittsburgh Steelers (37). New England also leads the NFL with 19 consecutive winning seasons since 2001, the only NFL team to post a winning record every year since 2001.

MOST CONSECUTIVE SEASONS AT .500 OR BETTER

Team	Seasons	Consecutive Seasons
Dallas	1965-85	21
New England	2001-2019	19
Cleveland	1957-73	17

STRONG IN THE SECOND HALF

Since 2001, the Patriots have done a remarkable job of finishing the season strong, compiling an NFL-best 116-35 (.768) record in games on or after Thanksgiving.

PATRIOTS BEFORE AND AFTER THANKSGIVING SINCE 2001

Season	Pre-Thanksgiving	Post-Thanksgiving	Overall	
2001	5-5 (.500)	9-0 (1.000)	14-5*	
2002	6-5 (.545)	3-2 (.600)^	9-7	
2003	9-2 (.818)	8-0 (1.000)	17-2*	
2004	9-1 (.900)	8-1 (.889)	17-2*	
2005	6-4 (.600)	5-3 (.625)	11-7*	
2006	7-3 (.700)	7-2 (.777)	14-5*	
2007	10-0 (1.000)	8-1 (.889)	18-1*	
2008	7-4 (.636)	4-1 (.800)	11-5	
2009	7-3 (.700)	3-4 (.429)	10-7*	
2010	8-2 (.800)	6-1 (.857)^	14-3*	
2011	7-3 (.700)	8-1 (.889)	15-4*	
2012	7-3 (.700)	6-2 (.750)^	13-5*	
2013	8-3 (.727)	5-2 (.833)	13-5*	
2014	9-2 (.818)	6-2 (.750)	15-4*	
2015	10-0 (1.000)	3-5 (.375)	13-5*	
2016	8-2 (.800)	9-0 (1.000)	17-2*	
2017	8-2 (.800)	7-2 (.777)	15-4*	
2018	7-3 (.700)	7-2 (.778)	14-5*	
2019	10-1 (.909)	2-4 (.333)	12-5*	
2020	4-6 (.400)	2-0 (1.000)	???	
Totals	152-54 (.738)	116-35 (.768)	262-83	
*-Includes playoffs ^Includes games played on Thanksgiving				

BEST RECORDS ON OR AFTER THANKSGIVING

SINCE 2001 (INCLUDING PLAYOFFS) Team W L T Pct. New England 116 35 0 768

Team	W	L	T	Pct.
New England	116	35	0	.768
Pittsburgh	90	45	0	.667
Green Bay	86	51	0	.628
Philadelphia	81	53	0	.604
Indianapolis	80	56	0	.588

FORCING THE ISSUE

The Patriots lead the NFL with a plus-226 turnover margin since 1994.

NFL TURNOVER MARGIN SINCE 1994

New England	.+226
Kansas City	+166
Green Bay	+114

SHARP AT GILLETTE

The Patriots not only have the best home record in the NFL since 1970 but the club also owns two 20-game home win streaks in Gillette Stadium history: a 20-game regular season win streak from 2008-11 and a 21-game win streak from 2017-19 that included the playoffs.

Gillette STADIUM

HIGHEST HOME WINNING PERCENTAGE SINCE 1970 (MINIMUM 25 GAMES)

Team	Stadium	W-L-T	Win Pct.
New England	Gillette Stadium	125-25-0	.833
Miami	Orange Bowl	101-22-1	.819
Minnesota	Metropolitan Stadium	64-23-1	.733
Pittsburgh	Heinz Field	115-42-1	.731
Pittsburgh	Three Rivers Stadium	169-67-0	.716
Seattle	Century Link	104-46-0	.693

LONGEST HOME WINNING STREAK/PATRIOTS HISTORY (REGULAR SEASON ONLY)

Streak	First Win	Last Win
20	Dec. 21, 2008	Oct. 16, 2011
18	Oct. 22, 2017	Nov. 24, 2019
18	Dec. 29, 2002	Sept. 8, 2005
16	Dec. 30, 2012	Dec. 28, 2014
12	Nov. 26, 2006	Sept. 7, 2008
10	Sept. 18, 1976	Oct. 30, 1977

LONGEST HOME WINNING STREAK/NFL HISTORY (REGULAR SEASON)

Streak	Team
27	Miami (1971-74)
25	Green Bay (1995-98)
24	Denver (1996-98)
20	New England (2008-11)
20	Green Bay (1928-32)

LONGEST HOME WINNING STREAK/PATRIOTS HISTORY (REGULAR SEASON AND POSTSEASON)

Streak	First Win	Last Win
21	Oct. 22, 2017	Nov. 24, 2019
21	Dec. 29. 2002	Sept. 8. 2005

LONGEST HOME WINNING STREAK/NFL HISTORY (REGULAR SEASON AND POSTSEASON)

Streak	Tean
31	Miami (1971-74)
29	Green Bay (1995-98)
21	New England (2017-19)
21	New England (2002-05)
20	Green Bay (1929-32

TOP OFFENSE

The Patriots finished in the top 10 in offense for seven straight seasons (2007-13), third behind the San Francisco 49ers with 15 (1982-96) and the 11 straight by New Orleans (2006-16)

TOP-10 OFFENSE

Since the 1970 merger, the Patriots offense has finished in the top-10 23 times, including 13 times under Bill Belichick.

TOP-10 OFFENSE UNDER BILL BELICHICK

Year	Rank	Yards per Game
2018	5	393.4
2017	1	394.2
2016	4	386.3
2015	6	374.4
2013	7	384.5
2012	1	427.9
2011	2	428.0
2010	8	363.8
2009	3	397.3
2008	5	365.4
2007	1	411.3
2005	7	352.0
2004	7	411.3

BEND DON'T BREAK

The Patriots finished first in the NFL in total defense for the first time in team history in 2019 and first in points allowed for the third time in team history.

PATRIOTS DEFENSIVE RANKINGS SINCE 2000

Year 2020	Avg. Points Allowed 21.3 (7)	
	14.0 (1)	• ,
	20.3 (7)	
2017	18.5 (5)	366.0 (29)
2016	15.6 (1)	326.4 (8)
2015	19.7 (10)	339.4 (9)
2014	19.5 (8)	344.1 (13)
2013	21.1 (10)	373.1 (26)
2012	20.7 (9t)	373.3 (25)
2011	21.4 (15)	411.1 (31)
2010	19.6 (8)	365.5 (25)
2009	17.8 (5)	320.2 (11)
2008	19.3 (8)	309.0 (10)
	17.1 (4)	
	14.8 (2)	
	21.1 (17)	
	16.3 (2t)	
	14.9 (1)	
	21.6 (17)	, ,
	17.0 (6)	
2000	21.1 (17)	334.6 (20)

IN A RUSH FOR THE END ZONE

Since 2003, the Patriots are the only team to average at least one rushing touchdown per game. The Patriots have 314 rushing touchdowns in 284 games.

MOST RUSHING TOUCHDOWNS SINCE 2003 (REGULAR SEASON ONLY)

Team	Rush	TDs	since	2003
New England				314
New Orleans				283

HISTORIC SCORING CLIP

The Patriots had a historic scoring output over a three-game span in October and November 2014. New England tied a team record by scoring 40 or more points in three consecutive games from Oct. 26 to Nov. 16. The Patriots also scored 40 or more in three straight games in 2007. The Patriots have scored 40 or more points 62 times in team history, including 35 times since Bill Belichick became head coach in 2000, and 19 times since 2010.

MOST CONSECUTIVE GAMES WITH 40+ POINTS IN PATRIOTS HISTORY

Gm	Year	Game 1	Game 2	Game 3
3	2014	10/26/14 (51-23 v. CHI)	11/02/14 (43-21 v. DEN)	11/16/14 (42-20 @ IND)
3	2007	10/14/07 (48-27 @ DAL)	10/21/07 (49-28 @ MIA)	10/28/07 (52-7 v. WAS)
2	1962	09/21/62 (41-16 v. DEN)	10/06/62 (43-14 @ NYT)	
2	2002	09/15/02 (44-7 @ NYJ)	09/22/02 (41-38 v. KC)	
2	2008	12/14/08 (49-26 @ OAK)	12/21/08 (47-7 v. ARZ)	
2	2010	11/25/10 (45-24 @ DET)	12/06/10 (45-3 v. NYJ)	
2	2012	11/18/12 (59-24 v. IND)	11/22/12 (49-19 @ NYJ)	
2	2015	09/20/15 (40-32 @ BUF)	09/27/15 (51-17 vs. JACK)	

SCORING FLURRY

The Patriots scored three touchdowns in a 57-second span during the final two minutes of the first half against Chicago on Oct. 26, 2014, turning a 17-7 lead into a 38-7 cushion. It was the fastest three-touchdown flurry in the NFL since the Patriots had three touchdowns in 52 seconds against the New York Jets on Nov. 22, 2012. The Patriots are one of three teams to score three touchdowns in under a minute since the 1970 merger, and are the only team to have achieved the feat twice.

NFL TEAMS TO SCORE THREE TDS IN LESS THAN ONE MINUTE

Team	Opponent	Date
New England	Chicago	10/26/14
New England	N.Y. Jets	11/22/12
Seattle	Minnesota	09/29/02
Atlanta	Carolina	10/04/98

HOW THE PATRIOTS SCORED THREE TOUCHDOWNS IN 57 SECONDS:

- Rob Gronkowski caught a 2-yard touchdown pass from Tom Brady with 1:57 left in the first half to make the score 24-7 and cap off a 10-play, 80-yard drive.
- After the Patriots defense forced a three-and-out, a 42-yard Julian Edelman punt return gave New England possession at the Chicago 9-yard line, and Brady found Brandon LaFell for a 9-yard touchdown on the next play to give the Patriots a 31-7 lead with 1:07 left in the first half.
- On the Bears first play following the LaFell touchdown, Zach Moore forced a Jay Cutler fumble that was recovered by Rob Ninkovich and returned for a 15-yard touchdown that gave the Patriots a 38-7 Patriots lead with 55 seconds left in the first half.

COMEBACKS FOR THE AGES

The Patriots have staged two historic come-from-behind victories over the past several seasons:

Belichick coached the Patriots back from a 25-point deficit to win Super Bowl LI. A comeback of that magnitude is extremely rare. There had been 2,656 games in which a team led by 25 points or more in NFL history, including the postseason. Teams leading by 25 had recorded 2,647 wins, seven losses and two ties, a winning percentage of .997.

New England came back from a 24-point deficit to defeat the Broncos, 34-31, in overtime in a Sunday Night Football matchup on Nov. 24, 2013, marking the largest regular season comeback win in team history, after trailing 24-0 at halftime.

New England's previous best comeback win was from a 23-0 deficit to win, 38-23, vs. Seattle (09/16/84). The Patriots also came back from 22 points down to win at the New York Giants, 23-22 (12/21/96). The Patriots have come from 21 points down to win four times, most recently vs. Buffalo (01/01/12).

The Patriots Football Network (PFN) is the full portfolio of media offerings from the six-time Super Bowl Champion New England Patriots. PFN provides Patriots content produced both in-house and with media partners spanning print, television, radio and the Internet.

PATRIOTS ALL ACCESS

The Emmy Award-winning "Patriots All-Access" airs weekly throughout the season on WBZ-TV Channel 4 in Boston and regional affiliates in Hartford, Providence, Springfield, Burlington, Portland and Bangor. "Patriots All-Access" features exclusive behind-the-scenes access and in-depth weekly features on Patriots players and personnel. Hosted by WBZ's Steve Burton, the show features weekly sit-downs with Bill Belichick including the popular "Belestrator" segment where the coach breaks down upcoming opponents with Scott Zolak.

"Patriots All-Access" airs Fridays from 7-8 p.m. on **WBZ-TV** and Sunday from 9-10 a.m. on **myTV38** in Boston. **Check local listings for airtime.**

PATRIOTS THIS WEEK

Insider information. Passionate debate. Timely analysis. That's what "Patriots This Week" delivers. The show, hosted by Bob Socci with former Patriots Scott Zolak and Matt Chatham, is a fast-paced, half-hour of football talk. From breaking down the previous contest to game planning the next opponent, there's no better way to get ready for football than "Patriots This Week" — every Friday night at 10:30 p.m. on NBC Sports Boston.

PATRIOTS.COM

NEWS

Patriots.com features daily updates and exclusive content from the writers of Patriots Football Weekly, offering everything from breaking news to player features and the popular "Unfiltered Q&A" postings.

VIDEO

The Patriots offer video ready for any device with a screen. Live video includes every Bill Belichick and player press conference, the Dunkin' pregame and postgame shows and other events such as special episodes of Patriots All-Access and the Patriots Hall of Fame induction ceremony. On demand video ranges from daily news updates, special features, player interviews, game highlights and Patriots Cheerleaders. Video offerings also include exclusive content such as postgame locker room celebrations and "Belichick Breakdowns" where coach gives his unique insight into opponents and plays.

AUDIO

Live, original radio shows and on demand podcasts produced from the studios at Gillette Stadium are available on Patriots.com, the Patriots app, Tuneln Radio, iTunes and other podcast platforms. The line-up includes "Patriots Unfiltered," the team's flagship show featuring the writers from Patriots.com and "Patriots Playbook" with John Rooke. Also, "Pats from the Past" has Patriots Hall of Fame Executive Director Bryan Morry and Matt Smith, Patriots Executive Producer, sitting down for extended conversations with former Patriots. Morry and Smith's combined 40 years of experience with the team makes for great interviews with fan favorites over the decades.

Additional audio content includes every press conference and conference call, player interviews, Training Camp-cast, Patriots Roster Report, Patriots Prospect Reports and special live NFL Draft shows. Wherever there's a speaker, there's Patriots audio, anytime, anywhere. Check Patriots.com for in-season and out-of-season schedules.

PHOTOS

The Patriots in-house photographers produce the largest selection of Patriots game action and behind-the-scenes photos in the world. Hundreds of player and cheerleader galleries will keep you clicking!

PATRIOTS SOCIAL MEDIA

The Patriots social media channels bring the fans closer to the team with unmatched behind-the-scenes access. From press releases and roster transactions to action photos and exclusive videos, the Patriots social media accounts are a must follow for all Patriots fans. The Patriots are active on multiple platforms, providing on-field statistics and milestones, off-the-field lifestyle content as well as information, news and updates. Follow the team's official accounts: Facebook (NewEnglandPatriots), Twitter (@patriots), Instagram (@patriots), Snapchat ('patriots'), YouTube (patriots), Google+ (+patriots) Pinterest (patriots) and TikTok (patriots).

PATRIOTS MONDAY ON WEEL

WEEI Sports Radio broadcasts Patriots Monday each week, offering fans unique insight and analysis from Bill Belichick and Patriots players. WEEI will broadcast Patriots Monday each week, kicking off with "The Greg Hill Show" at 6 a.m., followed by Dale Arnold and Rich Keefe at 10 a.m. and Glenn Ordway, Lou Merloni and Christian Fauria from 2 to 6 p.m.

PATRIOTS FRIDAY ON WEEL

WEEI also broadcasts Patriots Friday each week, offering fans a look ahead at the weekend's game, match ups and rivalries. Various Patriots players will be featured on air. WEEI will broadcast Patriots Fridays each week throughout the season with.

98.5 THE SPORTS HUB PATRIOTS RADIO NETWORK





FLAGSHIP STATION OF THE NEW ENGLAND PATRIOTS

98.5 The Sports Hub is the Patriots flagship station, broadcasting every Patriots game across its radio network and featuring broadcasting duo Bob Socci and Scott Zolak. Three hours prior to kickoff, during halftime and after the game, Marc Bertrand and Chris Gasper will be serving up all the timely news and notes, while Jim Murray will join Bertrand for the postgame news, including live sound from the postgame press conferences.

FLAGSHIP STATION

WBZ-FM Boston	98.5 FM
---------------	---------

MASSACHUSETTS

WBZ-FM	Boston	98.5 FM
WAQY	Springfield	102.1 FM
WBEC	Pittsfield	1420 AM
WPKZ	Fitchburg 1280	AM/105.3 FM
WNAW	North Adams	1230 AM
WBSM	New Bedford	1420 AM
WPVQ	Greenfield	95.3 FM
WSAR	Fall River	1480 AM
WWFX	Worcester	100.1 FM
WXTK	Hyannis	95.1 FM
WMRC	Milford 103.1 F	M/1490 AM
WBOQ	Gloucester	104.9 FM

MAINE

WBLM	Portland	102.9 FM
WEBB	Augusta	98.5 FM
WEZQ	Bangor	92.9 FM
WOZI	Presque Isle	101.9 FM

CONNECTICUT

WTIC	Hartford	1080 AM
WINY	Putnam	1350 AM
WGCH	Greenwich	1490 AM

NEW HAMPSHIRE

WFNQ	Nashua	106.3 FM
WPKQ	North Conv	vay 103.7 FM
WSAK	Hampton	102.1 FM
WSHK	Portsmouth/[Dover 105.3 FM
WNNH	Concord	99.1 FM
WLNH	Laconia	98.3 FM
WINQ	Keene	98.7 FM
WTSV	Claremont	94.3, 94.5 FM/
		1230 AM

VERMONT

WCPV	Burlington	101.3 FM
WDVT	Rutland	94.5 FM
WINQ	Brattleboro	1490 AM
WRFK	Barre/Montpelier	107.1 FM

RHODE ISLAND

WPRO	Providence	630 AM
WEAN	Providence	99.7 FM

NEW YORK

WHTK	Rochester	1280 AM

ALABAMA

WQSI	Auburn	93.9/95.9 FM