



# NEW ENGLAND PATRIOTS GAME RELEASE





NEW ENGLAND PATRIOTS vs. CLEVELAND BROWNS
REGULAR SEASON WEEK 10



# CANTERELEASE REGULAR SEASON WEEK 10



# **TABLE OF CONTENTS**

**NEW ENGLAND PATRIOTS VS. CLEVELAND BROWNS** 

### **TEAM INFORMATION**

	Game Summary	3
	Broadcast Information	3
	Media Schedule	3
	2021 Patriots Schedule	3
	2021 AFC East Standings	3
	2021 Regular Season Statistics	4
	2021 Player Participation	6
	2021 Game-By-Game Starters & Inactives	7
	Rosters & Depth Chart	
	Matchup Notes	15
	What to Look for This Week	19
	Week 9 Recap	23
INI	DIVIDUAL AND TEAM NOTES	
	Robert Kraft	. 28
	Patriots Team Notes	32
	Home Dominance	38
	Inside the Numbers	. 39
	Bill Belichick	. 40
	Patriots Offensive Notes	44
	Patriots Defensive Notes	47
	Special Teams Notes	. 54
	Patriots Playoff Notes	. 58
	Patriots Reference Notes	. 62
	Patriots Football Network	64



### NEW ENGLAND PATRIOTS

# GAMERELEASE

### **REGULAR SEASON WEEK 10**





### **MEDIA SCHEDULE**

ALL TIMES ARE APPROXIMATE

### **WEDNESDAY, NOVEMBER 10**

11:15-11:452-3 Patriots Player Interviews11:45Bill Belichick in-person interview12:35Media access at practice4:15Mac Jones plus 2 or 3 players

### **THURSDAY, NOVEMBER 11**

11:15-11:45 2-3 Patriots Player Interviews 12:35 Media access at practice 4:15 Patriots player availability

### **FRIDAY, NOVEMBER 12**

11:00 Bill Belichick video conference11:50 Media access at practice1:45 Patriots player availability

### **SATURDAY, NOVEMBER 13**

No Media Availability

### **SUNDAY, NOVEMBER 14**

Patriots vs. Cleveland. - 1:00 p.m. ET

### **2021 PATRIOTS SCHEDULE**

<b>REGULAR SEASO</b>	N (5-	4)		
Sun., Sept. 12		Miami	16-17	L
Sun, Sept. 19	at	New York Jets	25-6	W
Sun., Sept. 26		New Orleans	13-28	L
Sun., Oct. 3		Tampa Bay	17-19	L
Sun., Oct. 10	at	Houston	25-22	W
Sun., Oct. 17		Dallas	29-35 OT	L
Sun., Oct. 24		New York Jets	54-13	W
Sun., Oct. 31	at	L.A. Chargers	27-24	W
Sun., Nov. 7	at	Carolina	24-6	W
Sun., Nov. 14		Cleveland	1:00 p.m.	CBS
Thurs., Nov. 18	at	Atlanta	8:20 p.m.	FOX#
Sun., Nov. 28		Tennessee	1:00 p.m.	CBS*
Mon., Dec. 6	at	Buffalo	8:15 p.m.	ESPN
Sun., Dec. 12		BYE WEEK		
Sat./Sun., Dec. 18/1	9at	Indianapolis	TBD	TBD
Sun., Dec. 26		Buffalo	1:00 p.m.	CBS*
Sun., Jan. 2		Jacksonville	1:00 p.m.	CBS*

\*Game time and network subject to change #NFLN/Amazon

Sun., Jan. 9

### **2021 AFC EAST FINAL STANDINGS**

Miami

1:00 p.m.

CBS\*

TEAM	W	L	T	PCT.	PF	PA
Buffalo Bills	5	3	0	.625	235	118
<b>NEW ENGLAND</b>	5	4	0	.556	230	170
New York Jets	2	6	0	.250	144	251
Miami Dolphins	2	7	Ω	222	155	242

### **GAME SUMMARY**

**NEW ENGLAND PATRIOTS (5-4) VS. CLEVELAND BROWNS (5-4)** 

Sunday, November 14, 2021 • Gillette Stadium (65,878) • 1:00 p.m. ET

The New England Patriots will attempt to extend their win streak to four games when they return to Gillette Stadium following a two-game road trip to face the Cleveland Browns on Sunday.

After a 2-4 start to the season, the Patriots have won three straight games to push them over .500 with a 5-4 record, a half a game behind the 5-3 Buffalo Bills for first place in the AFC East.

The Patriots have won the last three games against the Browns, including a 27-13 victory in the last meeting between the two teams on Oct. 27, 2019 at Gillette Stadium.

### **BROADCAST INFORMATION**

**TELEVISION:** This week's game will be broadcast by **CBS** and can be seen locally on **WBZ-TV Channel 4. Ian Eagle** will handle play-by-play duties with **Charles Davis** as the color analyst. **Evan Washburn** will work from the sidelines. The game will be produced by **Mark Wolff** and directed by **Bob Fishman**.

**NATIONAL RADIO:** Sunday's game will be broadcast to a national audience on **ESPN** Radio. Jay Alter will call the game with **Rob Ninkovich** providing analysis. **Dan Graziano** will work the sidelines.

**LOCAL RADIO:** 98.5 The Sports Hub is the flagship station for the Patriots Radio Network. A complete listing of the network's 35 stations can be found on page 64. Play-by-play broadcaster **Bob Socci** will call the action along with former Patriots quarterback **Scott Zolak**, who will provide color analysis. The games are produced by **Marc Cappello**.

### **PATRIOTS SET TO PLAY IN 1,000TH GAME**

The New England Patriots will play in their 1,000th game this Sunday (941 regular season, 58 postseason games), the most among any of the original AFL teams that began play in 1960. The Patriots 58 postseason games are the fourth-most in NFL history behind Dallas (63), Pittsburgh (62) and Green Bay (60). Of the current NFL teams that began play in 1960, only Dallas (1,001) has played in more games.

### MOST GAMES PLAYED OVERALL OF THE ORIGINAL AFL TEAMS

Team	Games	W	L	7
New England	999	561	429	9
Las Vegas	984	511	462	11
Denver	983	516	457	10
Tennessee	980	475	499	6

### **WEEK 10 HIGHLIGHTS**

**PAGE 15:** New England Patriots vs. Cleveland Browns matchup notes

PAGE 19: What to look for in this week's game

PAGE 25: Projected Contributors

PAGE 51: Carl Davis community efforts

### **MEDIA CONTACTS**

Stacey James, Vice President of Communications, staceyj@patriots.com, 508-326-6868

Aaron Salkin, Director of Communications, aarons@patriots.com, 508-326-6870

Stephanie Burnham, Communications Coordinator, stephanieb@patriots.com, 508-431-7773

Michael Jurovaty, Corporate Communications Director, mjurovaty@patriots.com, 508-326-6187



# 2021 REGULAR SEASON OFFENSIVE STATISTICS

WON 5, LOST 4				
NON 3, HOST 4			* RUSHING	No. Yds Avg Long TD
09/12 L 16-17	Miami	65 <b>,</b> 878	Harris	133 547 4.1 35 7
9/19 W 25- 6	at N.Y. Jets	75,626	Stevenson	35 136 3.9 13 1
9/26 L 13-28	New Orleans	65,878	Bolden	22 108 4.9 24 0
)/03 L 17-19	Tampa Bay	65,878	M. Jones	19 59 3.1 13 0
)/10 W 25-22	at Houston	68,450		10 38 3.8 10 1
0/17 L 29-35 OT			Bourne	2 28 14.0 16 0
0/24 W 54-13	N.Y. Jets		Taylor	13 26 2.0 15 2
0/31 W 27-24	at L.A. Chargers		J. Smith	4 20 5.0 6 0
1/07 W 24- 6	at Carolina		Agholor	2 5 2.5 4 0
L/14	Cleveland	12,203	Hoyer	6 -6 -1.0 -1 0
			TEAM	246 961 3.9 35 11
1/18	at Atlanta			
1/28	Tennessee		OPPONENTS	237 980 4.1 75 5
2/06	at Buffalo		* RECEIVING	No. Yds Avg Long TD
2/19	at Indianapolis		Meyers	46 434 9.4 27 0
2/26	Buffalo		Bourne	29 422 14.6 75t 2
1/02	Jacksonville		Henry	27 316 11.7 33 5
L/09	at Miami		Agholor	22 335 15.2 44 2
	N.E.	Opp.	Bolden	22 189 8.6 28 1
TAL FIRST DOWNS	S 185	169	J. Smith	21 193 9.2 28 1
Rushing	63		White	12 94 7.8 28 0
Passing	102	104	Harris	11 63 5.7 21 0
Penalty	20	11	Stevenson	7 97 13.9 41 0
3rd Down: Made,		47/119	Harry	5 77 15.4 28 0
3rd Down Pct.		39.5	Taylor	4 8 2.0 5 0
4th Down: Made,		7/14	Johnson	3 34 11.3 29 0
4th Down: Made,		50.0	Olszewski	1 22 22.0 22 0
OSSESSION AVG.	30:16		TEAM	210 2284 10.9 75t 11
		29:44		
OTAL NET YARDS	3110	3063	OPPONENTS	187 2214 11.8 67t 12
Avg. Per Game	345.6	340.3	* INTERCEPTIONS	No. Yds Avg Long TD
Total Plays	570	570	J. Jackson	5 89 17.8 88t 1
Avg. Per Play	5.5	5.4	Phillips	3 39 13.0 26t 1
T YARDS RUSHING		980	Dugger	2 43 21.5 29 0
Avg. Per Game	106.8	108.9	D. McCourty	1 22 22.0 22 0
Total Rushes	246	237	Collins LG	1 1 1.0 1 0
T YARDS PASSING		2083	Collins TM	1 1 1.0 1 0
Avg. Per Game		231.4	J. Jones	1 0 0.0 0 0
Sacked/Yards Lo		19/131	TEAM	13 194 14.9 88t 2
Gross Yards	2284	2214	OPPONENTS	7 155 22.1 46 2
Att./Completion	ns 307/210	314/187	* PUNTING	No. Yds Avg Net TB In Lg B
Completion Pct		59.6	Bailey	28 1341 47.9 39.3 4 14 68 2
			TEAM	
Had Intercepted	d 7	13	I DAM	30 1341 44.7 39.3 4 14 68 2
Had Intercepted				
JNTS/AVERAGE	30/44.7	29/46.2	OPPONENTS	29 1339 46.2 35.3 3 1 59 0
JNTS/AVERAGE ET PUNTING AVG.	30/44.7 30/39.3	29/46.2 29/35.3	OPPONENTS  * PUNT RETURNS	29 1339 46.2 35.3 3 1 59 0  Ret FC Yds Avg Long TD
UNTS/AVERAGE ET PUNTING AVG. ENALTIES/YARDS	30/44.7 30/39.3 52/479	29/46.2 29/35.3 62/531	OPPONENTS  * PUNT RETURNS Olszewski	29 1339 46.2 35.3 3 1 59 0  Ret FC Yds Avg Long TD  18 3 248 13.8 27 0
JNTS/AVERAGE ET PUNTING AVG. ENALTIES/YARDS JMBLES/BALL LOS	30/44.7 30/39.3 52/479 12/7	29/46.2 29/35.3 62/531 6/3	OPPONENTS  * PUNT RETURNS Olszewski Meyers	29     1339     46.2     35.3     3     1     59     0       Ret     FC     Yds     Avg     Long     TD       18     3     248     13.8     27     0       1     1     7     7.0     7     0
UNTS/AVERAGE ET PUNTING AVG. ENALTIES/YARDS UMBLES/BALL LOS! DUCHDOWNS	30/44.7 30/39.3 52/479 T 12/7 24	29/46.2 29/35.3 62/531 6/3 19	OPPONENTS  * PUNT RETURNS  Olszewski Meyers TEAM	Ret     FC     Yds     Avg     Long     TD       18     3     248     13.8     27     0       1     1     7     7.0     7     0       19     4     255     13.4     27     0
JNTS/AVERAGE ET PUNTING AVG. ENALTIES/YARDS JMBLES/BALL LOS! DUCHDOWNS Rushing	30/44.7 30/39.3 52/479 T 12/7 24 11	29/46.2 29/35.3 62/531 6/3 19 5	OPPONENTS  * PUNT RETURNS Olszewski Meyers TEAM OPPONENTS	Ret     FC     Yds     Avg     Long     TD       18     3     248     13.8     27     0       1     1     7     7.0     7     0       19     4     255     13.4     27     0       10     8     82     8.2     25     0
JNTS/AVERAGE ET PUNTING AVG. ENALTIES/YARDS JMBLES/BALL LOS! SUCHDOWNS Rushing Passing	30/44.7 30/39.3 52/479 T 12/7 24 11	29/46.2 29/35.3 62/531 6/3 19 5	OPPONENTS  * PUNT RETURNS Olszewski Meyers TEAM OPPONENTS * KICKOFF RETURNS	Ret     FC     Yds     Avg     Long     TD       18     3     248     13.8     27     0       1     1     7     7.0     7     0       19     4     255     13.4     27     0       10     8     82     8.2     25     0       No.     Yds     Avg     Long     TD
JNTS/AVERAGE ET PUNTING AVG. ENALITES/YARDS JMBLES/BALL LOSS JUCHDOWNS Rushing Passing Returns	30/44.7 30/39.3 52/479 T 12/7 24 11 11	29/46.2 29/35.3 62/531 6/3 19 5 12	OPPONENTS  * PUNT RETURNS Olszewski Meyers TEAM OPPONENTS  * KICKOFF RETURNS Olszewski	Ret     FC     Yds     Avg     Long     TD       18     3     248     13.8     27     0       1     1     7     7.0     7     0       19     4     255     13.4     27     0       10     8     82     8.2     25     0       No     Yds     Avg     Long     TD       10     242     24.2     31     0
JNTS/AVERAGE ET PUNTING AVG. ENALITES/YARDS JMBLES/BALL LOSS JUCHDOWNS RUSHING Passing Returns SCORE BY PERIO	30/44.7 30/39.3 52/479 T 12/7 24 11 11 2 DS Q1 Q2 Q3	29/46.2 29/35.3 62/531 6/3 19 5 12 2	OPPONENTS  * PUNT RETURNS  Olszewski Meyers TEAM OPPONENTS  * KICKOFF RETURNS  Olszewski Bolden	Ret     FC     Yds     Avg     Long     TD       18     3     248     13.8     27     0       1     1     7     7.0     7     0       19     4     255     13.4     27     0       10     8     82     8.2     25     0       No.     Yds     Avg     Long     TD       10     242     24.2     31     0       2     48     24.0     25     0
UNTS/AVERAGE ET PUNTING AVG. ENALTIES/YARDS MBLES/BALL LOS' DUCHDOWNS Rushing Passing Returns SCORE BY PERIOL EAM	30/44.7 30/39.3 52/479 T 12/7 24 11 11 2 DS Q1 Q2 Q3 45 69 37	29/46.2 29/35.3 62/531 6/3 19 5 12 2 <b>Q4 OT PTS</b> 79 0 230	OPPONENTS  * PUNT RETURNS  Olszewski Meyers TEAM OPPONENTS  * KICKOFF RETURNS  Olszewski Bolden D. McCourty	29 1339 46.2 35.3 3 1 59 0       Ret     FC     Yds     Avg     Long     TD       18 3 248 13.8 27 0     7 7.0 7 0     7 0     7 0     7 0       19 4 255 13.4 27 0     10 8 82 8.2 25 0     8.2 25 0       No. Yds     Avg     Long     TD       10 242 24.2 31 0       2 48 24.0 25 0       1 18 18.0 18 0
UNTS/AVERAGE ET PUNTING AVG. ENALTIES/YARDS MBLES/BALL LOS' DUCHDOWNS Rushing Passing Returns SCORE BY PERIOL EAM	30/44.7 30/39.3 52/479 T 12/7 24 11 11 2 DS Q1 Q2 Q3	29/46.2 29/35.3 62/531 6/3 19 5 12 2	OPPONENTS  * PUNT RETURNS  Olszewski Meyers TEAM OPPONENTS  * KICKOFF RETURNS  Olszewski Bolden D. McCourty	Ret     FC     Yds     Avg     Long     TD       18     3     248     13.8     27     0       1     1     7     7.0     7     0       19     4     255     13.4     27     0       10     8     82     8.2     25     0       No.     Yds     Avg     Long     TD       10     242     24.2     31     0       2     48     24.0     25     0
NTS/AVERAGE T PUNTING AVG. NALTIES/YARDS MBLES/BALL LOS' UCHDOWNS Rushing Passing Returns SCORE BY PERION AM PONENTS	30/44.7 30/39.3 52/479 T 12/7 24 11 11 2 DS Q1 Q2 Q3 45 69 37	29/46.2 29/35.3 62/531 6/3 19 5 12 2 <b>Q4 OT PTS</b> 79 0 230	OPPONENTS  * PUNT RETURNS Olszewski Meyers TEAM OPPONENTS  * KICKOFF RETURNS Olszewski Bolden D. McCourty TEAM	29 1339 46.2 35.3 3 1 59 0       Ret     FC     Yds     Avg     Long     TD       18 3 248 13.8 27 0     7 7.0 7 0     7 0     7 0     7 0       19 4 255 13.4 27 0     10 8 82 8.2 25 0     8.2 25 0       No. Yds     Avg     Long     TD       10 242 24.2 31 0       2 48 24.0 25 0       1 18 18.0 18 0
NTS/AVERAGE I PUNTING AVG. NALTIES/YARDS MBLES/BALL LOS! UCHDOWNS Rushing Passing Returns Seturns AM PONENTS SCORING I PUNTING	30/44.7 30/39.3 52/479 T 12/7 24 11 11 2 DS Q1 Q2 Q3 45 69 37 37 48 44 D-Ru-Pa-Rt K-PAT	29/46.2 29/35.3 62/531 6/3 19 5 12 2  Q4 OT PTS 79 0 230 35 6 170 FG S PTS	OPPONENTS  * PUNT RETURNS Olszewski Meyers TEAM OPPONENTS  * KICKOFF RETURNS Olszewski Bolden D. McCourty TEAM OPPONENTS	Ret   FC   Yds   Avg   Long   TD
NTS/AVERAGE T PUNTING AVG. NATIES/YARDS MBLES/BALL LOS' UCHDOWNS Rushing Passing Returns SCORE BY PERION AM PONENTS SCORING TI	30/44.7 30/39.3 52/479 T 12/7 24 11 11 2 DS Q1 Q2 Q3 45 69 37 37 48 44 D-Ru-Pa-Rt K-PAT 0 0 0 0 19/22	29/46.2 29/35.3 62/531 66/3 19 5 12 2  Q4 OT PTS 79 0 230 35 6 170 FG 8 PTS 21/23 0 82	OPPONENTS  * PUNT RETURNS Olszewski Meyers TEAM OPPONENTS  * KICKOFF RETURNS Olszewski Bolden D. McCourty TEAM OPPONENTS  * FIELD GOALS	Ret   FC   Yds   Avg   Long   TD
INTS/AVERAGE IT PUNTING AVG. INALITES/YARDS IMBLES/BALL LOSS UNCHDOWNS Rushing Passing Returns SCORE BY PERIOD IMPONENTS SCORING ILL ILL ILL ILL ILL ILL ILL ILL ILL IL	30/44.7 30/39.3 52/479 T 12/7 24 11 11 2 DS Q1 Q2 Q3 45 69 37 37 48 44 D-Ru-Pa-Rt K-PAT 0 0 0 0 19/22 7 7 0 0	29/46.2 29/35.3 62/531 6/3 19 5 12 2  Q4 OT PTS 79 0 230 35 6 170 FG S PTS 21/23 0 82 0 42	OPPONENTS  * PUNT RETURNS Olszewski Meyers TEAM OPPONENTS  * KICKOFF RETURNS Olszewski Bolden D. McCourty TEAM OPPONENTS  * FIELD GOALS Folk	Ret   FC   Yds   Avg   Long   TD
NTS/AVERAGE T PUNTING AVG. NALTIES/YARDS MBLES/BALL LOS' UCHDOWNS Rushing Passing Returns SCORE BY PERIO AM PONENTS SCORING TI lk ( rris , rry !!	30/44.7 30/39.3 52/479 T 12/7 24 11 11 2 DS Q1 Q2 Q3 45 69 37 37 48 44 D-Ru-Pa-Rt K-PAT 0 0 0 0 19/22 7 7 0 0 5 0 5 0	29/46.2 29/35.3 62/531 6/3 19 5 12 2 <b>Q4 OT PTS</b> 79 0 230 35 6 170 <b>FG S PTS</b> 21/23 0 82 0 42 0 30	OPPONENTS  * PUNT RETURNS Olszewski Meyers TEAM OPPONENTS  * KICKOFF RETURNS Olszewski Bolden D. McCourty TEAM OPPONENTS  * FIELD GOALS Folk TEAM	29   1339   46.2   35.3   3   1   59   0       Ret   FC   Yds   Avg   Long   TD     18   3   248   13.8   27   0     1   1   7   7.0   7   0     19   4   255   13.4   27   0     10   8   82   8.2   25   0     No   Yds   Avg   Long   TD     10   242   24.2   31   0     2   48   24.0   25   0     1   18   18.0   18   0     1   3   308   23.7   31   0     24   533   22.2   38   0     1-19   20-29   30-39   40-49   50+     0   0   6   6   6   6   6   6   6   3   5     0   0   6   6   6   6   6   6   6   6
NTS/AVERAGE I PUNTING AVG. NALTIES/YARDS MBLES/BALL LOS! UCHDOWNS Rushing Passing Returns SCORE BY PERION AM PONENTS SCORING It k (rris nry holor	30/44.7 30/39.3 52/479 T 12/7 24 11 11 2 DS Q1 Q2 Q3 45 69 37 37 48 44 D-Ru-Pa-Rt K-PAT 0 0 0 0 19/22 7 0 0 5 0 5 0 2 0 2 0	29/46.2 29/35.3 62/531 6/3 19 5 12 2  Q4 OT PTS 79 0 230 35 6 170 FG S PTS 21/23 0 82 0 42 0 30 0 30 0 12	OPPONENTS  * PUNT RETURNS Olszewski Meyers TEAM OPPONENTS  * KICKOFF RETURNS Olszewski Bolden D. McCourty TEAM OPPONENTS  * FIELD GOALS Folk TEAM OPPONENTS	Ret   FC   Yds   Avg   Long   TD
NTS/AVERAGE T PUNTING AVG. NALTIES/YARDS MBLES/BALL LOST UCHDOWNS Rushing Passing Returns SCORE BY PERION AM PONENTS SCORING TI lk rris nry holor urne	30/44.7 30/39.3 52/479 T 12/7 24 11 11 2 DS Q1 Q2 Q3 45 69 37 48 44 D-Ru-Pa-Rt K-PAT 0 0 0 0 19/22 7 7 0 0 5 0 5 0 2 0 2 0 2 0 2 0	29/46.2 29/35.3 62/531 66/3 19 5 12 2  Q4 OT PTS 79 0 230 35 6 170 FG S PTS 21/23 0 82 0 42 0 30 0 12 0 12	OPPONENTS  * PUNT RETURNS Olszewski Meyers TEAM OPPONENTS  * KICKOFF RETURNS Olszewski Bolden D. McCourty TEAM OPPONENTS  * FIELD GOALS Folk TEAM OPPONENTS Folk TEAM OPPONENTS Folk: (27G, 42G, 33	29 1339 46.2 35.3 3 1 59 0  Ret FC Yds Avg Long TD  18 3 248 13.8 27 0 19 4 255 13.4 27 0 10 8 82 8.2 25 0  No. Yds Avg Long TD  10 242 24.2 31 0 2 48 24.0 25 0 1 1 18 18.0 18 0 13 308 23.7 31 0 24 533 22.2 38 0  1-19 20-29 30-39 40-49 50+ 0/ 0 6/ 6 6/ 6 6/ 6 3/ 5 0/ 0 3/ 3 4/ 6 7/ 8 0/ 4 G) (46G,49G,32G,26G) (45G,26G)
NTS/AVERAGE T PUNTING AVG. NALTIES/YARDS MBLES/BALL LOS' UCHDOWNS Rushing Passing Returns SCORE BY PERION AM PONENTS SCORING TI lk rris nry holor urne ylor	30/44.7 30/39.3 52/479 T 12/7 24 11 11 2 DS Q1 Q2 Q3 45 69 37 48 44 D-Ru-Pa-Rt K-PAT 0 0 0 0 19/22 7 7 0 0 5 0 5 0 2 0 2 0 2 0 2 0 2 0 2 0 2 0 0	29/46.2 29/35.3 62/531 6/3 19 5 12 2  Q4 OT PTS 79 0 230 35 6 170 FG 8 PTS 21/23 0 82 0 42 0 30 0 12 0 12	OPPONENTS  * PUNT RETURNS Olszewski Meyers TEAM OPPONENTS  * KICKOFF RETURNS Olszewski Bolden D. McCourty TEAM OPPONENTS  * FIELD GOALS Folk TEAM OPPONENTS Folk TEAM OPPONENTS Folk: (27G, 42G, 33 (27G, 56N) (52G, 52G	Ret   FC   Yds   Avg   Long   TD
NTS/AVERAGE I PUNTING AVG. NALTIES/YARDS MBLES/BALL LOSS UCHDOWNS Rushing Passing Returns SCORE BY PERIO AM PONENTS SCORING II k (rris nry holor urne ylor lden	30/44.7 30/39.3 52/479 T 12/7 24 11 11 2 DS Q1 Q2 Q3 45 69 37 37 48 44  D-Ru-Pa-Rt K-PAT 0 0 0 0 19/22 7 7 0 0 5 0 5 0 2 0 2 0 2 0 2 0 2 0 0 1 0 1 0	29/46.2 29/35.3 62/531 6/3 19 5 12 2  Q4 OT PTS 79 0 230 35 6 170 FG S PTS 21/23 0 82 0 42 0 30 0 12 0 12 0 12 0 12	OPPONENTS  * PUNT RETURNS Olszewski Meyers TEAM OPPONENTS  * KICKOFF RETURNS Olszewski Bolden D. McCourty TEAM OPPONENTS  * FIELD GOALS Folk TEAM OPPONENTS Folk: (27G,42G,33 (27G,56N) (52G,52G 48G,30G) (37G,54N)	29 1339 46.2 35.3 3 1 59 0  Ret FC Yds Avg Long TD  18 3 248 13.8 27 0 1 1 7 7.0 7 0 19 4 255 13.4 27 0 10 8 82 8.2 25 0  No. Yds Avg Long TD  10 242 24.2 31 0 2 48 24.0 25 0 1 18 18.0 18 0 13 308 23.7 31 0 24 533 22.2 38 0  1-19 20-29 30-39 40-49 50+  0/ 0 6/ 6 6/ 6 6/ 6 6/ 6 3/ 5 0/ 0 3/ 3 4/ 6 7/ 8 0/ 4 G) (46G,49G,32G,26G) (45G,26G) ,32G,21G) () (39G,50G) (24G,48G,
NTS/AVERAGE T PUNTING AVG. NALTIES/YARDS MBLES/BALL LOS' UCHDOWNS Rushing Passing Returns SCORE BY PERIO AM PONENTS SCORING TI lk ( rris nry ( holor urne ylor lden ( Jackson ( T)	30/44.7 30/39.3 52/479 T 12/7 24 11 11 2 DS Q1 Q2 Q3 45 69 37 37 48 44 D-Ru-Pa-Rt K-PAT 0 0 0 0 19/22 7 7 0 0 5 0 5 0 2 0 2 0 2 0 2 0 2 0 2 0 2 0 2 0 1 0 1 0 1 0 0 1	29/46.2 29/35.3 62/531 6/3 19 5 12 2  Q4 OT PTS 79 0 230 35 6 170 FG S PTS 21/23 0 82 0 42 0 30 0 12 0 12 0 12 0 6 0 6	OPPONENTS  * PUNT RETURNS Olszewski Meyers TEAM OPPONENTS  * KICKOFF RETURNS Olszewski Bolden D. McCourty TEAM OPPONENTS  * FIELD GOALS Folk TEAM OPPONENTS Folk (27G,42G,33 (27G,56N) (52G,52G 48G,30G) (37G,54N) OPP: (48G) (21G,53	29 1339 46.2 35.3 3 1 59 0  Ret FC Yds Avg Long TD  18 3 248 13.8 27 0 19 4 255 13.4 27 0 10 8 82 8.2 25 0  No. Yds Avg Long TD  10 242 24.2 31 0 2 48 24.0 25 0 1 18 18.0 18 0 1 18 18.0 18 0 1 3 308 23.7 31 0 24 533 22.2 38 0  1-19 20-29 30-39 40-49 50+ 0/ 0 6/ 6 6/ 6 6/ 6 3/ 5 0/ 0 3/ 3 4/ 6 7/ 8 0/ 4 G) (46G,49G,32G,26G) (45G,26G) ,32G,21G) () (39G,50G) (24G,48G, N,35G) (52N,36N) (29G,36N,44G,
NTS/AVERAGE IP PUNTING AVG. NALTIES/YARDS MBLES/BALL LOSS UCHDOWNS Rushing Passing Returns SCORE BY PERION AM PONENTS SCORING IN	30/44.7 30/39.3 52/479 T 12/7 24 11 11 2 DS Q1 Q2 Q3 45 69 37 37 48 44 D-Ru-Pa-Rt K-PAT 0 0 0 0 19/22 7 0 0 5 0 5 0 2 0 2 0 2 0 2 0 2 0 2 0 2 0 2 0 2 0 2 0 2 0 2 0 1 0 1 0 1 0 0 1	29/46.2 29/35.3 62/531 6/3 19 5 12 2  Q4 OT PTS 79 0 230 35 6 170 FG S PTS 21/23 0 82 0 42 0 30 0 12 0 12 0 12 0 12 0 6 0 6	OPPONENTS  * PUNT RETURNS Olszewski Meyers TEAM OPPONENTS  * KICKOFF RETURNS Olszewski Bolden D. McCourty TEAM OPPONENTS  * FIELD GOALS Folk TEAM OPPONENTS Folk: (27G,42G,33 (27G,56N) (52G,52G 48G,30G) (37G,54N) OPP: (48G) (21G,53:27G,48G) (33G,56N)	29 1339 46.2 35.3 3 1 59 0  Ret FC Yds Avg Long TD  18 3 248 13.8 27 0 1 1 7 7.0 7 0 19 4 255 13.4 27 0 10 8 82 8.2 25 0  No. Yds Avg Long TD  10 242 24.2 31 0 2 48 24.0 25 0 1 18 18.0 18 0 24 533 22.2 38 0  1-19 20-29 30-39 40-49 50+  0/ 0 6/ 6 6/ 6 6/ 6 6/ 6 3/ 5 0/ 0 3/ 3 4/ 6 7/ 8 0/ 4 G) (46G,49G,32G,26G) (45G,26G) ,32G,21G) () (39G,50G) (24G,48G,
NTS/AVERAGE IP PUNTING AVG. NALTIES/YARDS MBLES/BALL LOS! JCHDOWNS Rushing Passing Returns SCORE BY PERIOR AM PONENTS SCORING The inry nolor arne ylor dden Jackson illips Smith	30/44.7 30/39.3 52/479 T 12/7 24 11 11 2 DS Q1 Q2 Q3 45 69 37 37 48 44 D-Ru-Pa-Rt K-PAT 0 0 0 0 19/22 7 7 0 0 2 0 2 0 2 0 2 0 2 0 2 0 2 0 2 0 2 0 2 0 1 0 1 0 1 0 0 1 1 0 0 1	29/46.2 29/35.3 62/531 6/3 19 5 12 2  Q4 OT PTS 79 0 230 35 6 170 FG S PTS 21/23 0 82 0 42 0 30 0 12 0 12 0 12 0 6 0 6 0 6 0 6	OPPONENTS  * PUNT RETURNS Olszewski Meyers TEAM OPPONENTS  * KICKOFF RETURNS Olszewski Bolden D. McCourty TEAM OPPONENTS  * FIELD GOALS Folk TEAM OPPONENTS Folk: (27G,42G,33 (27G,56N) (52G,52G 48G,30G) (37G,54N) OPP: (48G) (21G,53 27G,48G) (33G,56N)	29 1339 46.2 35.3 3 1 59 0  Ret FC Yds Avg Long TD  18 3 248 13.8 27 0 1 1 7 7.0 7 0 19 4 255 13.4 27 0 10 8 82 8.2 25 0  No. Yds Avg Long TD  10 242 24.2 31 0 2 48 24.0 25 0 1 18 18.0 18 0 1 18 18.0 18 0 13 308 23.7 31 0 24 533 22.2 38 0  1-19 20-29 30-39 40-49 50+ 0/ 0 6/ 6 6/ 6 6/ 6 3/ 5 0/ 0 3/ 3 4/ 6 7/ 8 0/ 4 G) (46G,49G,32G,26G) (45G,26G) ,32G,21G) () (39G,50G) (24G,48G, N,35G) (52N,36N) (29G,36N,44G,
NTS/AVERAGE T PUNTING AVG. NALTIES/YARDS MBLES/BALL LOS' UCHDOWNS Rushing Passing Returns SCORE BY PERIOR AM PONENTS SCORING TI lk (rris nry holor urne ylor lden Jackson illips Smith evenson	30/44.7 30/39.3 52/479 T 12/7 24 11 11 2  DS Q1 Q2 Q3 45 69 37 37 48 44  D-Ru-Pa-Rt K-PAT 0 0 0 0 19/22 7 7 0 0 5 0 5 0 2 0 2 0 2 0 2 0 2 0 2 0 2 0 2 0 1 0 1 0 1 0 0 1 1 0 0 1 1 0 0 1 1 0 0 1 1 0 0 0 1 1 0	29/46.2 29/35.3 62/531 6/3 19 5 12 2  Q4 OT PTS 79 0 230 35 6 170 FG S PTS 21/23 0 82 0 42 0 30 0 12 0 12 0 12 0 6 0 6 0 6 0 6 0 6	OPPONENTS  * PUNT RETURNS Olszewski Meyers TEAM OPPONENTS  * KICKOFF RETURNS Olszewski Bolden D. McCourty TEAM OPPONENTS  * FIELD GOALS Folk TEAM OPPONENTS Folk: (27G,42G,33 (27G,56N) (52G,52G 48G,30G) (37G,54N) OPP: (48G) (21G,53:27G,48G) (33G,56N)	29 1339 46.2 35.3 3 1 59 0  Ret FC Yds Avg Long TD  18 3 248 13.8 27 0 19 4 255 13.4 27 0 10 8 82 8.2 25 0  No. Yds Avg Long TD  10 242 24.2 31 0 2 48 24.0 25 0 1 18 18.0 18 0 1 18 18.0 18 0 1 3 308 23.7 31 0 24 533 22.2 38 0  1-19 20-29 30-39 40-49 50+ 0/ 0 6/ 6 6/ 6 6/ 6 3/ 5 0/ 0 3/ 3 4/ 6 7/ 8 0/ 4 G) (46G,49G,32G,26G) (45G,26G) ,32G,21G) () (39G,50G) (24G,48G, N,35G) (52N,36N) (29G,36N,44G,
NTS/AVERAGE T PUNTING AVG. NALTIES/YARDS MBLES/BALL LOS' UCHDOWNS Rushing Passing Returns SCORE BY PERIO AM PONENTS SCORENG TI lk (rris nry holor urne ylor lden Jackson illips Smith evenson ite	30/44.7 30/39.3 52/479 T 12/7 24 11 11 2 DS Q1 Q2 Q3 45 69 37 37 48 44 D-Ru-Pa-Rt K-PAT 0 0 0 0 19/22 7 7 0 0 5 0 5 0 2 0 2 0 2 0 2 0 2 0 2 0 2 0 2 0 2 0 2 0 1 0 1 0 1 0 0 1 1 0 0 1 1 0 0 1 1 0 0 0 1 1 0 0 1 1 0 0	29/46.2 29/35.3 62/531 6/3 19 5 12 2  Q4 OT PTS 79 0 230 35 6 170 FG S PTS 21/23 0 82 0 42 0 30 0 12 0 12 0 12 0 6 0 6 0 6 0 6 0 6 0 6	OPPONENTS  * PUNT RETURNS Olszewski Meyers TEAM OPPONENTS  * KICKOFF RETURNS Olszewski Bolden D. McCourty TEAM OPPONENTS  * FIELD GOALS Folk TEAM OPPONENTS Folk: (27G,42G,33 (27G,56N) (52G,52G 48G,30G) (37G,54N) OPP: (48G) (21G,53:27G,48G) (33G,56N)	29 1339 46.2 35.3 3 1 59 0  Ret FC Yds Avg Long TD  18 3 248 13.8 27 0 1 1 7 7.0 7 0 19 4 255 13.4 27 0 10 8 82 8.2 25 0  No. Yds Avg Long TD  10 242 24.2 31 0 2 48 24.0 25 0 1 18 18.0 18 0 1 18 18.0 18 0 13 308 23.7 31 0 24 533 22.2 38 0  1-19 20-29 30-39 40-49 50+ 0/ 0 6/ 6 6/ 6 6/ 6 3/ 5 0/ 0 3/ 3 4/ 6 7/ 8 0/ 4 G) (46G,49G,32G,26G) (45G,26G) ,32G,21G) () (39G,50G) (24G,48G, N,35G) (52N,36N) (29G,36N,44G,
INTS/AVERAGE INT PUNTING AVG. INALTIES/YANDS MBLES/BALL LOSS UUCHDOWNS Rushing Passing Returns SCORE BY PERIO IAM PONENTS SCORING Tilk (rris inry tholor iurne ylor idden Jackson dillips Smith evenson iite	30/44.7 30/39.3 52/479 T 12/7 24 11 11 2 DS Q1 Q2 Q3 45 69 37 37 48 44 D-Ru-Pa-Rt K-PAT 0 0 0 0 19/22 7 0 0 5 0 5 0 2 0 2 0 2 0 2 0 2 0 2 0 2 0 2 0 1 0 1 0 1 0 0 1 1 0 0 1 1 0 0 0 1 1 0 0 0 0 0 0	29/46.2 29/35.3 62/531 6/3 19 5 12 2  Q4 OT PTS 79 23035 6 170 FG S PTS 21/23 0 82 0 42 0 30 0 12 0 12 0 12 0 6 0 6 0 6 0 6 0 6 0 6 0 6	OPPONENTS  * PUNT RETURNS Olszewski Meyers TEAM OPPONENTS  * KICKOFF RETURNS Olszewski Bolden D. McCourty TEAM OPPONENTS  * FIELD GOALS Folk TEAM OPPONENTS Folk: (27G,42G,33 (27G,56N) (52G,52G 48G,30G) (37G,54N) OPP: (48G) (21G,53:27G,48G) (33G,56N)	29 1339 46.2 35.3 3 1 59 0  Ret FC Yds Avg Long TD  18 3 248 13.8 27 0 1 1 7 7.0 7 0 19 4 255 13.4 27 0 10 8 82 8.2 25 0  No. Yds Avg Long TD  10 242 24.2 31 0 2 48 24.0 25 0 1 18 18.0 18 0 1 18 18.0 18 0 13 308 23.7 31 0 24 533 22.2 38 0  1-19 20-29 30-39 40-49 50+ 0/ 0 6/ 6 6/ 6 6/ 6 3/ 5 0/ 0 3/ 3 4/ 6 7/ 8 0/ 4 G) (46G,49G,32G,26G) (45G,26G) ,32G,21G) () (39G,50G) (24G,48G, N,35G) (52N,36N) (29G,36N,44G,
UNTS/AVERAGE ET PUNTING AVG. ENALTIES/YARDS MBLES/BALL LOSS UNCHDOWNS Rushing Passing Returns SCORE BY PERIOD EM PPONENTS SCORING Tolk diris enry gholor burne applor burne ap	30/44.7 30/39.3 52/479 T 12/7 24 11 11 2 DS Q1 Q2 Q3 45 69 37 37 48 44 D-Ru-Pa-Rt K-PAT 0 0 0 0 19/22 7 7 0 0 5 0 5 0 2 0 2 0 2 0 2 0 2 0 2 0 2 0 2 0 1 0 1 0 1 0 0 1 1 0 0 1 1 0 0 0 1 1 0 0 1 1 0 0 0 0 0 0 4 11 11 2 19/22	29/46.2 29/35.3 62/531 66/3 19 5 12 2  Q4 OT PTS 79 0 230 35 6 170 FG S PTS 21/23 0 82 0 42 0 30 0 12 0 12 0 6 0 6 0 6 0 6 0 6 0 6 0 6 0 6 0 6 0 6	OPPONENTS  * PUNT RETURNS Olszewski Meyers TEAM OPPONENTS  * KICKOFF RETURNS Olszewski Bolden D. McCourty TEAM OPPONENTS  * FIELD GOALS Folk TEAM OPPONENTS Folk: (27G,42G,33 (27G,56N) (52G,52G 48G,30G) (37G,54N) OPP: (48G) (21G,53:27G,48G) (33G,56N)	29 1339 46.2 35.3 3 1 59 0  Ret FC Yds Avg Long TD  18 3 248 13.8 27 0 1 1 7 7.0 7 0 19 4 255 13.4 27 0 10 8 82 8.2 25 0  No. Yds Avg Long TD  10 242 24.2 31 0 2 48 24.0 25 0 1 18 18.0 18 0 1 18 18.0 18 0 13 308 23.7 31 0 24 533 22.2 38 0  1-19 20-29 30-39 40-49 50+ 0/ 0 6/ 6 6/ 6 6/ 6 3/ 5 0/ 0 3/ 3 4/ 6 7/ 8 0/ 4 G) (46G,49G,32G,26G) (45G,26G) ,32G,21G) () (39G,50G) (24G,48G, N,35G) (52N,36N) (29G,36N,44G,
UNTS/AVERAGE ET PUNTING AVG. ENALTIES/YARDS UMBLES/BALL LOS! DUCHDOWNS Rushing Passing Returns SCORE BY PERIOD EAM PPONENTS SCORING TO DIA CARRES CORING COURTE COURT CO	30/44.7 30/39.3 52/479 T 12/7 24 11 11 2 DS Q1 Q2 Q3 45 69 37 37 48 44 D-Ru-Pa-Rt K-PAT 0 0 0 0 19/22 7 7 0 0 5 0 5 0 2 0 2 0 2 0 2 0 2 0 2 0 2 0 2 0 1 0 1 0 1 0 0 1 1 0 0 1 1 0 0 0 1 1 0 0 1 1 0 0 0 0 0 0 4 11 11 2 19/22	29/46.2 29/35.3 62/531 6/3 19 5 12 2  Q4 OT PTS 79 23035 6 170 FG S PTS 21/23 0 82 0 42 0 30 0 12 0 12 0 12 0 6 0 6 0 6 0 6 0 6 0 6 0 6	OPPONENTS  * PUNT RETURNS Olszewski Meyers TEAM OPPONENTS  * KICKOFF RETURNS Olszewski Bolden D. McCourty TEAM OPPONENTS  * FIELD GOALS Folk TEAM OPPONENTS Folk: (27G,42G,33 (27G,56N) (52G,52G 48G,30G) (37G,54N) OPP: (48G) (21G,53:27G,48G) (33G,56N)	29 1339 46.2 35.3 3 1 59 0  Ret FC Yds Avg Long TD  18 3 248 13.8 27 0 1 1 7 7.0 7 0 19 4 255 13.4 27 0 10 8 82 8.2 25 0  No. Yds Avg Long TD  10 242 24.2 31 0 2 48 24.0 25 0 1 18 18.0 18 0 1 18 18.0 18 0 13 308 23.7 31 0 24 533 22.2 38 0  1-19 20-29 30-39 40-49 50+ 0/ 0 6/ 6 6/ 6 6/ 6 3/ 5 0/ 0 3/ 3 4/ 6 7/ 8 0/ 4 G) (46G,49G,32G,26G) (45G,26G) ,32G,21G) () (39G,50G) (24G,48G, N,35G) (52N,36N) (29G,36N,44G,
UNTS/AVERAGE ET PUNTING AVG. ENALTIES/YARDS UMBLES/BALL LOS' DUCHDOWNS Rushing Passing Returns SCORE BY PERIOD EAM PPONENTS SCORING TO DUTE DUTE SUPPLY SUPP	30/44.7 30/39.3 52/479 T 12/7 24 11 11 2 DS Q1 Q2 Q3 45 69 37 37 48 44 D-Ru-Pa-Rt K-PAT 0 0 0 0 19/22 7 7 0 0 5 0 5 0 2 0 2 0 2 0 2 0 2 0 2 0 2 0 2 0 1 0 1 0 1 0 0 1 1 0 0 1 1 0 0 0 1 1 0 0 1 1 0 0 0 0 0 0 4 11 11 2 19/22	29/46.2 29/35.3 62/531 6/3 19 5 12 2  Q4 OT PTS 79 0 230 35 6 170 FG 8 PTS 21/23 0 82 0 42 0 30 0 12 0 12 0 6 0 6 0 6 0 6 0 6 0 6 0 6 0 6 21/23 0 230 14/21 0 170	OPPONENTS  * PUNT RETURNS Olszewski Meyers TEAM OPPONENTS  * KICKOFF RETURNS Olszewski Bolden D. McCourty TEAM OPPONENTS  * FIELD GOALS Folk TEAM OPPONENTS Folk: (27G,42G,33 (27G,56N) (52G,52G 48G,30G) (37G,54N) OPP: (48G) (21G,53:27G,48G) (33G,56N)	29 1339 46.2 35.3 3 1 59 0  Ret FC Yds Avg Long TD  18 3 248 13.8 27 0 1 1 7 7.0 7 0 19 4 255 13.4 27 0 10 8 82 8.2 25 0  No. Yds Avg Long TD  10 242 24.2 31 0 2 48 24.0 25 0 1 18 18.0 18 0 1 18 18.0 18 0 13 308 23.7 31 0 24 533 22.2 38 0  1-19 20-29 30-39 40-49 50+ 0/ 0 6/ 6 6/ 6 6/ 6 3/ 5 0/ 0 3/ 3 4/ 6 7/ 8 0/ 4 G) (46G,49G,32G,26G) (45G,26G) ,32G,21G) () (39G,50G) (24G,48G, N,35G) (52N,36N) (29G,36N,44G,
UNTS/AVERAGE ET PUNTING AVG. ET PUNTING ET PUNTI	30/44.7 30/39.3 52/479 T 12/7 24 11 11 2 DS Q1 Q2 Q3 45 69 37 37 48 44  D-Ru-Pa-Rt K-PAT 0 0 0 0 19/22 7 7 0 0 5 0 5 0 2 0 2 0 2 0 2 0 2 0 2 0 2 0 2 0 1 0 1 0 1 0 0 1 1 0 0 1 1 0 0 1 1 0 0 0 1 1 0 0 1 1 0 0 1 1 0 0 1 1 0 0 1 1 0 0 1 1 1 0 0 1 1 1 0 0 1 1 1 0 0 1 1 1 0 0 1 1 1 1	29/46.2 29/35.3 62/531 6/3 19 5 12 2  Q4 OT PTS 79 0 230 35 6 170 FG S PTS 21/23 0 82 0 42 0 30 0 12 0 12 0 12 0 6 0 6 0 6 0 6 0 6 0 6 0 6 0 6 21/23 0 230 14/21 0 170	OPPONENTS  * PUNT RETURNS Olszewski Meyers TEAM OPPONENTS  * KICKOFF RETURNS Olszewski Bolden D. McCourty TEAM OPPONENTS  * FIELD GOALS Folk TEAM OPPONENTS Folk: (27G,42G,33 (27G,56N) (52G,52G 48G,30G) (37G,54N) OPP: (48G) (21G,53:27G,48G) (33G,56N) (39G,49G)	29 1339 46.2 35.3 3 1 59 0  Ret FC Yds Avg Long TD  18 3 248 13.8 27 0 1 1 7 7.0 7 0 19 4 255 13.4 27 0 10 8 82 8.2 25 0  No. Yds Avg Long TD  10 242 24.2 31 0 2 48 24.0 25 0 1 18 18.0 18 0 1 18 18.0 18 0 13 308 23.7 31 0 24 533 22.2 38 0  1-19 20-29 30-39 40-49 50+ 0/ 0 6/ 6 6/ 6 6/ 6 3/ 5 0/ 0 3/ 3 4/ 6 7/ 8 0/ 4 G) (46G,49G,32G,26G) (45G,26G) ,32G,21G) () (39G,50G) (24G,48G, N,35G) (52N,36N) (29G,36N,44G, (30G,45G,51N,49G) (48N) (48G)
UNTS/AVERAGE ET PUNTING AVG. ET PUNTING AVG. ENALTIES/YARDS UMBLES/BALL LOS! OUCHDOWNS Rushing Passing Returns SCORE BY PERIOD EAM PPONENTS SCORING TO OLK CONTROL OF CONTROL	30/44.7 30/39.3 52/479 T 12/7 24 11 11 2 DS Q1 Q2 Q3 45 69 37 37 48 44 D-Ru-Pa-Rt K-PAT 0 0 0 0 19/22 7 7 0 0 5 0 5 0 2 0 2 0 2 0 2 0 2 0 2 0 2 0 2 0 1 0 1 0 1 0 0 1 1 0 0 1 1 0 0 0 1 1 0 0 1 1 0 0 1 1 0 0 1 1 0 0 1 1 0 0 1 1 0 0 1 1 0 0 0 1 1 1 0 0 1 1 0 0 0 1 1 0 0 0 0	29/46.2 29/35.3 62/531 6/3 19 5 12 2  Q4 OT PTS 79 0 230 35 6 170 FG S PTS 21/23 0 82 0 42 0 30 0 12 0 12 0 12 0 6 0 6 0 6 0 6 0 6 0 6 0 6 21/23 0 230 14/21 0 170 0-2 Bolden 1/0,I	OPPONENTS  * PUNT RETURNS Olszewski Meyers TEAM OPPONENTS  * KICKOFF RETURNS Olszewski Bolden D. McCourty TEAM OPPONENTS  * FIELD GOALS Folk TEAM OPPONENTS Folk: (27G,42G,33 (27G,56N) (52G,52G 48G,30G) (37G,54N) OPP: (48G) (21G,53) 27G,48G) (33G,56N) (39G,49G)  Bourne 1/1,Olszews	29 1339 46.2 35.3 3 1 59 0  Ret FC Yds Avg Long TD  18 3 248 13.8 27 0 1 1 7 7.0 7 0 19 4 255 13.4 27 0 10 8 82 8.2 25 0  No. Yds Avg Long TD  10 242 24.2 31 0 2 48 24.0 25 0 1 18 18.0 18 0 1 3 308 23.7 31 0 24 533 22.2 38 0  1-19 20-29 30-39 40-49 50+ 0/ 0 6/ 6 6/ 6 6/ 6 3/ 5 0/ 0 3/ 3 4/ 6 7/ 8 0/ 4 G) (46G,49G,32G,26G) (45G,26G) ,32G,21G) () (39G,50G) (24G,48G, N,35G) (52N,36N) (29G,36N,44G, (30G,45G,51N,49G) (48N) (48G)
UNTS/AVERAGE ET PUNTING AVG. ET PUNTING AVG. ENALTIES/YARDS UMBLES/BALL LOS! OUCHDOWNS Rushing Passing Returns SCORE BY PERION EAM PPONENTS SCORING TO olk arris enry gholor ourne aylor olden . Jackson hillips . Smith tevenson hitle eyers EAM 24 PPONENTS EAM 27 PPONENTS 11 PT Conv: Meyers UM/LOST:M. Jones PASSING	30/44.7 30/39.3 52/479 T 12/7 24 11 11 2 DS Q1 Q2 Q3 45 69 37 37 48 44 D-Ru-Pa-Rt K-PAT 0 0 0 0 19/22 7 0 0 5 0 5 0 2 0 2 0 2 0 2 0 2 0 2 0 2 0 2 0 1 0 1 0 1 0 0 1 1 0 0 1 1 0 0 0 1 1 0 0 1 1 0 0 1 1 0 0 1 1 0 0 1 1 0 0 1 1 0 0 1 1 1 0 0 1 1 1 0 0 1 1 1 0 0 1 1 1 0 0 1 1 1 0 0 1 1 1 0 0 1 1 1 0 0 1 1 1 0 0 1 1 1 0 0 1 1 1 0 0 1 1 0 0 0 1 1 1 0 0 1 1 1 0 0 1 0 0 0 1 0 0 0 1 0 0 0 1 0 0 0 0	29/46.2 29/35.3 62/531 6/3 19 5 12 2  Q4 OT PTS 79 0 230 35 6 170 FG S PTS 21/23 0 82 0 30 0 12 0 12 0 12 0 6 0 6 0 6 0 6 0 6 0 6 21/23 0 230 14/21 0 170 0-2 Bolden 1/0,F	OPPONENTS  * PUNT RETURNS Olszewski Meyers TEAM OPPONENTS  * KICKOFF RETURNS Olszewski Bolden D. McCourty TEAM OPPONENTS  * FIELD GOALS Folk TEAM OPPONENTS Folk: (27G,42G,33 (27G,56N) (52G,52G 48G,30G) (37G,54N) OPP: (48G) (21G,53:27G,48G) (33G,56N) (39G,49G)  Bourne 1/1,0lszews Yds/Att TD TD%	29 1339 46.2 35.3 3 1 59 0  Ret FC Yds Avg Long TD  18 3 248 13.8 27 0 1 1 7 7.0 7 0 19 4 255 13.4 27 0 10 8 82 8.2 25 0  No. Yds Avg Long TD  10 242 24.2 31 0 2 48 24.0 25 0 1 1 8 18.0 18 0 1 3 308 23.7 31 0 24 533 22.2 38 0  1-19 20-29 30-39 40-49 50+ 0/ 0 6/ 6 6/ 6 6/ 6 3/ 5 0/ 0 3/ 3 4/ 6 7/ 8 0/ 4 G) (46G,49G,32G,26G) (45G,26G) ,32G,21G) () (39G,50G) (24G,48G, N,35G) (52N,36N) (29G,36N,44G, (30G,45G,51N,49G) (48N) (48G)  kii 1/0,J. Smith 1/0,Stevenson Int Int% Long Sack/Lost Rating
UNTS/AVERAGE ET PUNTING AVG. ET PUNTING AVG. ENALTIES/YARDS UMBLES/BALL LOS! OUCHDOWNS Rushing Passing Returns SCORE BY PERION EAM PPONENTS SCORING TO OUTHOR OF THE TENT OF T	30/44.7 30/39.3 52/479 T 12/7 24 11 11 2 DS Q1 Q2 Q3 45 69 37 37 48 44 D-Ru-Pa-Rt K-PAT 0 0 0 0 19/22 7 7 0 0 2 0 2 0 2 0 2 0 2 0 2 0 2 0 2 0 2 0 2 0 1 0 1 0 1 0 0 1 1 0 0 1 1 0 0 1 1 0 0 1 1 0 0 1 1 0 0 0 1 1 0 0 0 1 1 0 0 1 0 0 0 0	29/46.2 29/35.3 62/531 6/3 19 5 12 2  Q4 OT PTS 79 0 230 35 6 170 FG S PTS 21/23 0 82 0 42 0 30 0 12 0 12 0 6 0 6 0 6 0 6 0 6 0 6 0 6 0 6 0 6 21/23 0 230 14/21 0 170 0-2 Bolden 1/0, FS P Yds Cmp%	OPPONENTS  * PUNT RETURNS Olszewski Meyers TEAM OPPONENTS  * KICKOFF RETURNS Olszewski Bolden D. McCourty TEAM OPPONENTS  * FIELD GOALS Folk TEAM OPPONENTS Folk: (27G, 42G, 33 (27G, 56N) (52G, 52G 48G, 30G) (37G, 54N) OPP: (48G) (21G, 53: 27G, 48G) (33G, 56N) (39G, 49G)  Bourne 1/1, Olszews Yds/Att TD TD% 0 7.12 10 3.3	Ret FC   Yds   Avg   Long TD
NTS/AVERAGE T PUNTING AVG. NALTIES/YARDS MBLES/BALL LOS' UCHDOWNS Rushing Passing Returns SCORE BY PERIO AM PONENTS SCORING TI lk (rris nry holor urne ylor Jackson illips Smith evenson ite yers AM 24 PONENTS Pt Conv: Meyers M/LOST:M. Jones PASSING JUNINGLER JONES YET JONES YET JONES YET JONES YET JONES JUNINGLE JONES	30/44.7 30/39.3 52/479 T 12/7 24 11 11 2 DS Q1 Q2 Q3 45 69 37 37 48 44 D-Ru-Pa-Rt K-PAT 0 0 0 0 19/22 7 7 0 0 5 0 5 0 2 0 2 0 2 0 2 0 2 0 2 0 2 0 2 0 1 0 1 0 1 0 0 1 1 0 0 1 1 0 0 0 1 1 0 0 1 0 0 0 1 0 0 0 1 0 0 0 1 0 0 0 0	29/46.2 29/35.3 62/531 6/3 19 19 5 12 2  Q4 OT PTS 79 0 230 35 6 170 FG S PTS 21/23 0 82 0 42 0 30 0 12 0 12 0 6 0 6 0 6 0 6 0 6 0 6 0 6 0 6 0 6 21/23 0 230 14/21 0 170 0-2 Bolden 1/0,IF p Yds Cmp% 3 4 2135 68.6 3 79 75.6	OPPONENTS  * PUNT RETURNS Olszewski Meyers TEAM OPPONENTS  * KICKOFF RETURNS Olszewski Bolden D. McCourty TEAM OPPONENTS  * FIELD GOALS Folk TEAM OPPONENTS Folk: (27G, 42G, 33 (27G, 56N) (52G, 52G 48G, 30G) (37G, 54N) OPP: (48G) (21G, 53: 27G, 48G) (33G, 56N) (39G, 49G)  BOURNE 1/1, Olszews Yds/Att TD TD% 0 7.12 10 3.3 0 19.75 0 0.0	Ret FC   Yds   Avg   Long TD
NTS/AVERAGE T PUNTING AVG. NALTIES/YARDS MBLES/BALL LOS' UCHDOWNS Rushing Passing Returns SCORE BY PERION AM PONENTS SCORING TI lk ( rris nry ( pholor urne ylor lden ( packson illips Smith evenson ite yers ( ponents ( packson ite yers ( ponents (	30/44.7 30/39.3 52/479 T 12/7 24 11 11 2 DS Q1 Q2 Q3 45 69 37 37 48 44 D-Ru-Pa-Rt K-PAT 0 0 0 0 19/22 7 7 0 0 5 0 5 0 2 0 2 0 2 0 2 0 2 0 2 0 2 0 2 0 2 0 2 0 1 0 1 0 1 0 0 1 1 0 0 1 1 0 0 1 1 0 0 0 1 1 0 0 1 1 0 0 1 1 0 0 1 1 0 0 1 1 0 0 1 1 0 0 1 1 0 0 1 1 0 0 0 1 1 1 0 0 1 1 0 0 1 1 0 0 1 1 0 0 1 1 0 0 1 1 0 0 1 1 0 0 1 1 0 0 1 1 0 0 1 1 0 0 1 1 0 0 1 1 0 0 1 1 0 0 1 1 0 0 1 1 0 0 1 1 0 0 1 1 0 0 1 1 0 0 1 0 0 0 1 0 0 0 1 0 0 0 1 0 0 0 1 0 0 0 1 0 0 0 1 0 0 0 1 0 0 0 1 0 0 0 1 0 0 0 1 0 0 0 1 0 0 0 1 0 0 0 1 0 0 0 1 0 0 0 1 0 0 0 1 0 0 0 1 0 0 0 0	29/46.2 29/35.3 62/531 6/3 19 5 12 2  Q4 OT PTS 79 0 230 35 6 170 FG S PTS 21/23 0 82 0 42 0 12 0 12 0 12 0 12 0 6 0 6 0 6 0 6 0 6 0 6 0 6 0 6 0 6 0 6	OPPONENTS  * PUNT RETURNS Olszewski Meyers TEAM OPPONENTS  * KICKOFF RETURNS Olszewski Bolden D. McCourty TEAM OPPONENTS  * FIELD GOALS Folk TEAM OPPONENTS Folk (27G, 42G, 33 (27G, 56N) (52G, 52G 48G, 30G) (37G, 54N) OPP: (48G) (21G, 53: 27G, 48G) (33G, 56N) (39G, 49G)  BOURNE 1/1, Olszews Yds/Att TD TD% 0 7.12 10 3.3 19.75 0 0.0 0 22.50 0 0.0	Ret FC   Yds   Avg Long TD
NTS/AVERAGE T PUNTING AVG. NALTIES/YARDS MBLES/BALL LOS' UCHDOWNS Rushing Passing Returns SCORE BY PERION AM PONENTS SCORING TI lk () rris nry () holor urne ylor lden () Jackson illips Smith evenson ite yers () AM () EVENSOR () EVE	30/44.7 30/39.3 52/479 T 12/7 24 11 11 2 DS Q1 Q2 Q3 45 69 37 37 48 44 D-Ru-Pa-Rt K-PAT 0 0 0 0 19/22 7 0 0 5 0 5 0 2 0 2 0 2 0 2 0 2 0 2 0 2 0 2 0 1 0 1 0 1 0 0 1 1 0 0 0 1 1 0 0 1 1 0 0 1 1 0 0 1 1 0 0 1	29/46.2 29/35.3 62/531 6/3 19 5 12 2  Q4 OT PTS 79 0 230 35 6 170 FG S PTS 21/23 0 82 0 42 0 0 12 0 12 0 12 0 12 0 6 0 6 0 6 0 6 0 6 0 6 0 6 0 6 0 6 0 7 21/23 0 230 14/21 0 170 0-2 Bolden 1/0,F 0 Yds Cmp% 04 2135 68.0 3 79 75.0 2 45 100.0	OPPONENTS  * PUNT RETURNS Olszewski Meyers TEAM OPPONENTS  * KICKOFF RETURNS Olszewski Bolden D. McCourty TEAM OPPONENTS  * FIELD GOALS Folk TEAM OPPONENTS Folk: (27G, 42G, 33 (27G, 56N) (52G, 52G 48G) (37G, 54N) OPP: (48G) (21G, 53 27G, 48G) (33G, 56N) (39G, 49G)  BOURNE 1/1, Olszews Yds/Att TD TD% 0 7.12 10 3.3 0 19.75 0 0.0 0 22.50 0 0.00 0 25.00 1 100.0	Ret FC   Yds   Avg Long TD
INTS/AVERAGE IT PUNTING AVG. INALTIES/YANDS IMBLES/BALL LOSS UUCHDOWNS Rushing Passing Returns SCORE BY PERIO IMM PONENTS SCORING INT	30/44.7 30/39.3 52/479 T 12/7 24 11 11 2 DS Q1 Q2 Q3 45 69 37 37 48 44 D-Ru-Pa-Rt K-PAT 0 0 0 0 19/22 7 7 0 0 2 0 2 0 2 0 2 0 2 0 2 0 2 0 2 0 2 0 2 0 2 0 2 0 1 0 1 0 1 0 0 1 1 0 0 1 1 0 0 1 1 0 0 1 1 0 0 1 1 0 0 0 1 1 0 0 1 0 0 0 0	29/46.2 29/35.3 62/531 6/3 19 5 12 2  Q4 OT PTS 79 0 230 35 6 170 FG S PTS 21/23 0 82 0 42 0 12 0 12 0 12 0 12 0 6 0 6 0 6 0 6 0 6 0 6 0 6 0 6 0 6 0 6	OPPONENTS  * PUNT RETURNS Olszewski Meyers TEAM OPPONENTS  * KICKOFF RETURNS Olszewski Bolden D. McCourty TEAM OPPONENTS  * FIELD GOALS Folk TEAM OPPONENTS Folk: (27G, 42G, 33 (27G, 56N) (52G, 52G 48G, 30G) (37G, 54N) OPP: (48G) (21G, 53: 27G, 48G) (33G, 56N) (39G, 49G)  BOURNE 1/1, Olszews Yds/Att TD TD% 0 7.12 10 3.3 0 19.75 0 0.0 0 22.50 0 0.0 0 25.00 1 100.0 4 7.44 11 3.6	29 1339 46.2 35.3 3 1 59 0  Ret FC Yds Avg Long TD  18 3 248 13.8 27 0 1 1 7 7.0 7 0 19 4 255 13.4 27 0 10 8 82 8.2 25 0  No. Yds Avg Long TD  10 242 24.2 31 0 2 48 24.0 25 0 1 1 8 18.0 18 0 13 308 23.7 31 0 24 533 22.2 38 0  1-19 20-29 30-39 40-49 50+ 0/ 0 6/ 6 6/ 6 6/ 6 3/ 5 0/ 0 3/ 3 4/ 6 7/ 8 0/ 4 G) (46G, 49G, 32G, 26G) (45G, 26G) ,32G, 21G) () (39G, 50G) (24G, 48G, N, 35G) (52N, 36N) (29G, 36N, 44G, (30G, 45G, 51N, 49G) (48N) (48G)  kki 1/0, J. Smith 1/0, Stevenson Int Int% Long Sack/Lost Rating 7 2.3 75t 17/ 135 89.8 0 0.0 29 0/ 0 116.7 0 0.0 30 0/ 0 118.8 0 0.0 25 t 0/ 0 158.3 7 2.3 75t 17/ 135 92.5



# **2021 REGULAR SEASON DEFENSIVE STATISTICS**

PLAYER	Т	ACKLE	S		SACKS	KS INTERCEPTIONS						FUM	BLES			SP	. TEA	MS	
Name	П	UT	Α	S	Yds	QH	Int	Yds	TD	PD	FF	FR	Yds	TD	π	UT	Α	FF	FR
Kyle Dugger	53	40	13	0.0	0.0	1	2	43	0	2	0	0	0	0	3	2	1	0	0
JaWhaun Bentley	48	37	11	0.0	0.0	1	0	0	0	2	1	0	0	0	1	1	0	0	0
Adrian Phillips	41	25	16	0.0	0.0	1	3	39	1	3	1	0	0	0	2	2	0	0	0
J.C. Jackson	38	31	7	0.0	0.0	0	5	89	1	12	0	0	0	0	0	0	0	0	0
Matthew Judon	36	23	13	9.0	54.5	16	0	0	0	0	0	1	0	0	0	0	0	0	0
Devin McCourty	32	24	8	0.0	0.0	0	1	22	0	4	0	0	0	0	0	0	0	0	0
Lawrence Guy	31	21	10	1.0	5.0	3	0	0	0	0	0	0	0	0	0	0	0	0	0
Dont'a Hightower	28	18	10	0.0	0.0	2	0	0	0	0	0	0	0	0	0	0	0	0	0
Jalen Mills	28	20	8	0.0	0.0	0	0	0	0	2	0	0	0	0	0	0	0	0	0
Deatrich Wise Jr.	28	18	10	0.5	1.5	3	0	0	0	3	0	0	0	0	0	0	0	0	0
Davon Godchaux	26	11	15	0.0	0.0	2	0	0	0	0	0	0	0	0	0	0	0	0	0
Kyle Van Noy	22	16	6	1.0	10.0	1	0	0	0	5	0	1	0	0	0	0	0	0	0
Christian Barmore	21	12	9	0.5	4.0	5	0	0	0	2	0	0	0	0	0	0	0	0	0
Jonathan Jones	18	13	5	0.0	0.0	0	1	0	0	3	0	0	0	0	2	2	0	0	0
Myles Bryant	16	9	7	1.0	8.0	2	0	0	0	1	1	0	0	0	0	0	0	0	0
Joejuan Williams	13	11	2	0.0	0.0	1	0	0	0	4	0	0	0	0	1	1	0	0	0
Carl Davis	10	6	4	1.0	9.0	1	0	0	0	0	0	0	0	0	0	0	0	0	0
Josh Uche	8	8	0	3.0	23.0	3	0	0	0	1	0	1	0	0	0	0	0	0	0
Jamie Collins	7	6	1	1.0	8.0	2	1	1	0	1	0	0	0	0	0	0	0	0	0
Chase Winovich	3	2	1	0.0	0.0	1	0	0	0	0	0	0	0	0	4	2	2	0	0
Henry Anderson	3	3	0	0.0	0.0	0	0	0	0	0	0	0	0	0	0	0	0	0	0
Justin Bethel	3	3	0	0.0	0.0	0	0	0	0	1	0	0	0	0	3	1	2	0	0
Tashawn Bower	1	0	1	0.0	0.0	0	0	0	0	0	0	0	0	0	0	0	0	0	0
Daniel Ekuale	1	1	0	1.0	8.0	1	0	0	0	0	0	0	0	0	0	0	0	0	0
Harvey Langi	1	0	1	0.0	0.0	0	0	0	0	0	0	0	0	0	2	1	1	0	0
Jahlani Tavai	1	0	1	0.0	0.0	0	0	0	0	0	0	0	0	0	2	0	2	0	0
Brandon King	0	0	0	0.0	0.0	0	0	0	0	0	0	0	0	0	5	2	3	0	0
Brandon Bolden	0	0	0	0.0	0.0	0	0	0	0	0	0	0	0	0	5	4	1	0	0
Cody Davis	0	0	0	0.0	0.0	0	0	0	0	0	0	0	0	0	7	4	3	0	0
Joe Cardona	0	0	0	0.0	0.0	0	0	0	0	0	0	0	0	0	1	1	0	0	0
Gunner Olszewski	0	0	0	0.0	0.0	0	0	0	0	0	0	0	0	0	1	0	1	0	0
Calvin Munson	0	0	0	0.0	0.0	0	0	0	0	0	0	0	0	0	2	2	0	0	0
Matthew Slater	0	0	0	0.0	0.0	0	0	0	0	0	0	0	0	0	6	2	4	0	0
	517	358	159	19.0	131.0	46	13	194	2	46	3	3	0	0	47	27	20	0	0

FUMBLES -	LOST	(12-7	)	
			Own	
	No.	Lost	Rec	O.B.
Mac Jones	4	2	1	0
Damien Harris	2	2	0	0
Jonnu Smith	1	0	1	0
Kendrick Bourne	1	1	0	0
Rhomandre Stevenson	1	1	0	0
J.J. Taylor	1	1	0	0
David Andrews	0	0	1	0
Brandon Bolden	1	0	0	0
Gunner Olszewski	1	0	1	0
Yasir Durant	0	0	1	0
	12	7	5	0

TT Total Tablica Total	
TT-Total Tackles Int/Y	'ds-Interceptions/Yards Returned
UT-Unassisted Tackles PD-Pa	asses Defensed
A-Assisted Tackles FF-Fo	rced Fumbles

BLOC	KED KICK	S	
	XP	FG	P
Totals			



# NEW ENGLAND PATRIOTS 2021 STATS PACK PATRIOTS PARTICIPATION

Aghdor, Nelson 9 8 0 0 0 W W W W W W W W W W W W W W W W	B	Re	gular	Sea	son	1							110								
Agholer, Nelson  9 8 0 0 0 WR Anderson, Henry  4 0 0 0 0 0 0 0 0 0 0 0 0 0 0 0 0 0 0	Player	В	GS	DNP	INA	MIA		NO	TB		DAL	CYN			CLE		TEN		BUF	JAX	at MIA
Andrews, David Andrews, David Andrews, David Andrews, David Andrews, David Andrews, David Angrey, Da	Agholor, Nelson	9	8	0	0	WR		WR	WR		sub	WR						 			10
AGASI-Devin  9 0 0 0 9 9 X X X X X X X X X X X X X X	Anderson, Henry	4	0	0	0	sub	sub	sub	sub	IR	IR	IR	IR	IR							
Salley_lake   9	Andrews, David	9	9	0	0		U	U	C	С	U	С	С	С							
Barmone_Christian	Asiasi, Devin					Χ	Х	Χ	Χ	Χ	Χ	Х	Χ	Χ							
Senterle, Justima   Senterle, Justima   Senterle, Justima   Senterle, Justima   Senterle, Justima   Senterle, Justima   Senterle, Sentendine   Senterle, Sentendine   Senterle, Sentendine   Sentendine, Sentendine		_		-	_	sub	sub	sub	sub	sub	sub		sub	sub							
Berthel, Justins  9 0 0 0 0 0 0 0 0 0 0 0 0 0 0 0 0 0 0		_																			
Selfern   Self																					
Searme, Rendrick	·	_		_																	
Sewer, Tashawn	·																				
Bryant, Myles	·			-	_																
Payant, Myles						_			_	_	_			-							
Gajuste, Yodny					_																
Gardona, Joe 9 0 0 0 0 sub	, , ,							•													
Collins, Jamie 5 0 0 0 0 signed 10/6/21 sub sub sub sub sub sub sub sub ordinary. And the sub						_			-												
Davis, Carl Davis, Cody Davis,		_	-	-		Sub															
Davis, Cody  9 0 0 0 0 0 sub				0	0	sub	_														
Dugger, Kyle  9 8 0 0 0 DB DB DB DB DB DB S S S S sub  Durant, Yasir  6 1 0 3 sub RT sub sub sub sub sub J X X X  Ferentz, James  3 2 2 0 0 0 0 Ps		9		0	0																
Durant, Yasir		9	8	0	0	_															
Ferentz, James		6	1	0	3	sub	RT	sub	sub	sub	sub	Х	Х	Х							
Folk, Nick  9 9 0 0 0 0 0 0 0 0 0 0 0 0 0 0 0 0 0	Ekuale, Daniel	2	0	0	0	ps	ps	ps	ps	ps	ps	sub	sub	ps							
Gody, Lawrence 9 9 9 0 0 0 DT	Ferentz, James	3	2	2	0	ps	ps	ps	ps	LG	LG	sub	dnp	dnp							
Guy, Lawrence 9 9 9 9 0 0 0 RB	Folk, Nick	9	0	0	0	sub	sub														
Harris, Damien	Godchaux, Davon	_		-	0	DT	DT	DT	DT	DT	DT	sub	DT	DT							
Harry, N'Keal 5 1 0 1 1 IR IR IR Sub Sub WR Sub Sub X	Guy, Lawrence	_																			
Henroy, Hunter			_		_				RB	RB				_							
Herron, Justin				-																	
Hightower, Dont'a												_									
Hover, Brian 2 0 0 7 0 0 dnp	·	_			_							_									
Jackson, J.C.   9   9   0   0   LCB   LC																					
International Part	·					— ·	_	_		-	_	_	<u> </u>	_							
Jones, Jonathan	· · · · · · · · · · · · · · · · · · ·	_	_	-									_								
Judon, Matt															ve/in	iurod					
Judon, Matt				-	_	1									VC/III	Jureu					
Karras, Fed 9 5 0 0 0 sub			_									_		_							
King, Brandon         8         0         0         1         sub         sub </td <td>·</td> <td>_</td> <td>-</td> <td>-</td> <td>_</td> <td></td>	·	_	-	-	_																
Langi, Harvey 7 1 0 0 0 sub sub sub sub sub sub la IR IR IR IR   IR   IR   Mason, Shaq   7 7 0 0 2 RG RG RG RG X X X RG RG RG   MCCourty, Devin   9 9 0 0 0 S S S S S S S S S S S S S S S		8	0	0	1																
Mason, Shaq         7         7         0         2         RG         RG         RG         X         X         RG		7	1	0	0		sub	sub		sub		LB	IR	IR	IR						
Meyers, Jakobi         9         8         0         0         WR         WB         WI         WR         WR	Mason, Shaq	7	7	0	2	RG		RG	RG	Х	Х	RG	RG	RG							
Mills	McCourty, Devin	9	9	0	0	S	S	S	S	S	S	S	S	S							
Munson, Calvin         2         0         0         0         1         X         IR         <	Meyers, Jakobi	9	8	0	0	WR	WR	WR	WR	WR	sub	WR	WR	WR							
Nordin, Quinn	Mills, Jalen		8	0	1	RCB	RCB	RCB	RCB	Χ	RCB	RCB	RCB	RCB							
Olszewski, Gunner         9         0         0         0         sub	Munson, Calvin	_			0								sub	sub							
Onwenu, Mike         8         7         0         0         LG         LT         RT         <						Χ	IR	IR	IR	IR	IR										
Perkins, Ronnie         0         0         9         X	·				_																
Phillips, Adrian         9         7         0         0         S         S         S         sub         S         D         D	·	_										_									
Redmond, Alex         0         0         1         0         ps         ps         ps         dnp         ps				-	_								_								
Sherman, William         1         0         0         0         ps																					
Slater, Matthew       9       0       0       0       sub			_		_			·				_		•							
Smith, Jonnu         9         7         0         0         TE         sub         TE         sub         TE	·					_	_				_	_	_								
Stevenson, Rhamondre         5         0         0         4         sub         X         X         sub         sub         X         x         sub         x         x         sub         sub         x         x         x         x         sub         sub         x						1															
Taylor, J.J.       4       0       0       5       X       sub       sub       sub       X       X       sub       X       X         Tavai, Jahlani       6       0       0       0       ps       ps       sub		_		-	_	t -															
Tavai, Jahlani       6       0       0       0       ps       ps       sub	· · · · · · · · · · · · · · · · · · ·	_										_									
Uche, Josh         8         0         0         1         sub													_	_							
Van Noy, Kyle         8         3         0         1         sub         X         sub         LB         sub         <	·	_				_	_			-											
Wade, Shaun       0       0       0       9       X <td< td=""><td></td><td></td><td></td><td></td><td></td><td></td><td></td><td></td><td></td><td>-</td><td></td><td>_</td><td><b>—</b></td><td>-</td><td></td><td></td><td></td><td></td><td></td><td></td><td></td></td<>										-		_	<b>—</b>	-							
White, James       3       0       0       0       sub	,, ,											_									
Wilkerson, Kristian       1       0       0       0       ps       ps </td <td>· · · · · · · · · · · · · · · · · · ·</td> <td>3</td> <td>0</td> <td>0</td> <td>0</td> <td>-</td> <td></td> <td></td> <td></td> <td></td> <td></td> <td>_</td> <td></td> <td></td> <td></td> <td></td> <td></td> <td></td> <td></td> <td></td> <td></td>	· · · · · · · · · · · · · · · · · · ·	3	0	0	0	-						_									
Williams, Joejuan       7       1       0       2       sub		1	0	0	0																
Winovich, Chase       6       0       0       0       sub       <		7	1	0	2				•	-		_	_								
Wynn, Isaiah 8 7 0 0 LT LT LT LT * sub LT LT LT LT LT	·		0	0	0			sub	sub	sub			IR	IR							
7 7 7 7 7 7 7 7 7 7 7 7 7 7 7 7 7 7 7 7	Wise Jr., Deatrich				0	DE	DE	DE	DE	DE	DE	sub	DE	sub							
Totals 420 109 12 55		_				LT	LT	LT	LT	*	sub	LT	LT	LT							
420 198 12 55 Available 198 12 55 Available 198 12 55 Available 198 12 18 18 18 18 18 18 18 1	Totals	420	198	12	55					_		_	_	_	_						

X - inactive / CAPS - starters / sub - played / dnp - did not play / PS - Practice Squad / \* - COVID deactivation

KEY:

Not on active roster



# NEW ENGLAND PATRIOTS 2021 STATS PACK GAME-BY-GAME STARTERS

						2021 OFF	ENSIVE S	TARTERS BY	GAME			
Date	Opponent	WR	LT	LG	С	RG	RT	TE	TE	WR	QB	RB
09/12	Miami	Agholor	Wynn	Onwenu	Andrews	Mason	Brown	Henry	Smith	Meyers	Jones	Harris
09/19	at N.Y. Jets	Agholor	Wynn	Onwenu	Andrews	Mason	Durant	Henry	Johnson (FB)	Meyers	Jones	Harris
09/26	New Orleans	Agholor	Wynn	Onwenu	Andrews	Mason	Herron	Bourne (WR)	Smith	Meyers	Jones	Harris
10/03	Tampa Bay	Agholor	Wynn	Onwenu	Andrews	Mason	Herron	Henry	Bourne (WR)	Meyers	Jones	Harris
10/10	at Houston	Agholor	Herron	Ferentz	Andrews	Karras	Cajuste	Henry	Smith	Meyers	Jones	Harris
10/17	Dallas	Harry	Herron	Ferentz	Andrews	Karras	Cajuste	Henry	Smith	Johnson (FB)	Jones	Harris
10/24	N.Y. Jets	Agholor	Wynn	Karras	Andrews	Mason	Onwenu	Johnson (FB)	Smith	Meyers	Jones	Harris
10/31	at L.A. Chargers	Agholor	Wynn	Karras	Andrews	Mason	Onwenu	Henry	Smith	Meyers	Jones	Harris
11/07	at Carolina	Agholor	Wynn	Karras	Andrews	Mason	Onwenu	Bolden (RB)	Smith	Meyers	Jones	Harris
11/14	Cleveland											
11/18	at Atlanta											
11/28	Tennessee											
12/06	at Buffalo											
12/18 19	at Indianapolis											
12/26	Buffalo											
01/02	Jacksonville											
01/09	at Miami											
								TARTERS BY				
Date	Opponent	DL	DL	DL	LB	LB	LB	DB	LCB	RCB	S	S
09/12	Miami	Wise	Godchaux	Guy	Judon	Bentley	Hightower	Dugger	Jackson	Mills	Phillips	McCourty
09/19												
	at N.Y. Jets	Wise	Godchaux	Guy	Judon	Bentley	Hightower	Dugger	Jackson	Mills	Phillips	McCourty
09/26	New Orleans	Wise	Godchaux	Guy	Judon	Bentley	Hightower	Dugger	Jackson	Mills	Phillips	McCourty
09/26 10/03	New Orleans Tampa Bay		Godchaux Godchaux			- '	Hightower Hightower	Dugger Dugger	Jackson Jackson		Phillips Phillips	McCourty McCourty
09/26 10/03 10/10	New Orleans Tampa Bay at Houston	Wise Wise Wise	Godchaux Godchaux Godchaux	Guy Guy Guy	Judon <mark>Judon</mark> Judon	Bentley Van Noy Bentley	Hightower Hightower Hightower	Dugger Dugger Dugger	Jackson <mark>Jackson</mark> Jackson	Mills Mills Williams	Phillips Phillips Phillips	McCourty McCourty McCourty
09/26 10/03 10/10 10/17	New Orleans Tampa Bay at Houston Dallas	Wise Wise Wise Wise	Godchaux Godchaux Godchaux Godchaux	Guy Guy	Judon Judon Judon Judon	Bentley Van Noy Bentley Bentley	Hightower Hightower Hightower Hightower	Dugger  Dugger  Dugger  Jones	Jackson Jackson Jackson Jackson	Mills Mills Williams Mills	Phillips Phillips Phillips Dugger	McCourty McCourty McCourty McCourty
09/26 10/03 10/10 10/17 10/24	New Orleans Tampa Bay at Houston Dallas N.Y. Jets	Wise Wise Wise Wise	Godchaux Godchaux Godchaux Godchaux Ca. Davis	Guy Guy Guy	Judon Judon Judon Judon Judon	Bentley Van Noy Bentley	Hightower Hightower Hightower Hightower Van Noy	Dugger Dugger Dugger	Jackson Jackson Jackson Jackson Jackson	Mills Mills Williams Mills Mills Mills	Phillips Phillips Phillips	McCourty McCourty McCourty McCourty McCourty
09/26 10/03 10/10 10/17 10/24 10/31	New Orleans Tampa Bay at Houston Dallas N.Y. Jets at L.A. Chargers	Wise Wise Wise Wise Barmore Wise	Godchaux Godchaux Godchaux Ca. Davis Godchaux	Guy Guy Guy Guy	Judon Judon Judon Judon Judon Judon Judon Judon	Bentley Van Noy Bentley Bentley	Hightower Hightower Hightower Hightower Van Noy Hightower	Dugger Dugger Dugger Jones Langi (LB) Dugger	Jackson Jackson Jackson Jackson Jackson Jackson Jackson	Mills Mills Williams Mills Mills Mills Mills	Phillips Phillips Phillips Dugger Dugger Phillips	McCourty McCourty McCourty McCourty
09/26 10/03 10/10 10/17 10/24 10/31 11/07	New Orleans Tampa Bay at Houston Dallas N.Y. Jets at L.A. Chargers at Carolina	Wise Wise Wise Wise Barmore Wise	Godchaux Godchaux Godchaux Godchaux Ca. Davis	Guy Guy Guy Guy Guy	Judon Judon Judon Judon Judon	Bentley Van Noy Bentley Bentley Bentley	Hightower Hightower Hightower Hightower Van Noy Hightower	Dugger Dugger Dugger Jones Langi (LB)	Jackson Jackson Jackson Jackson Jackson	Mills Mills Williams Mills Mills Mills	Phillips Phillips Phillips Dugger Dugger	McCourty McCourty McCourty McCourty McCourty
09/26 10/03 10/10 10/17 10/24 10/31 11/07 11/14	New Orleans Tampa Bay at Houston Dallas N.Y. Jets at L.A. Chargers at Carolina Cleveland	Wise Wise Wise Wise Barmore Wise	Godchaux Godchaux Godchaux Ca. Davis Godchaux	Guy Guy Guy Guy Guy Guy Guy	Judon Judon Judon Judon Judon Judon Judon Judon	Bentley Van Noy Bentley Bentley Bentley Bentley	Hightower Hightower Hightower Hightower Van Noy Hightower	Dugger Dugger Dugger Jones Langi (LB) Dugger	Jackson Jackson Jackson Jackson Jackson Jackson Jackson	Mills Mills Williams Mills Mills Mills Mills	Phillips Phillips Phillips Dugger Dugger Phillips	McCourty McCourty McCourty McCourty McCourty McCourty
09/26 10/03 10/10 10/17 10/24 10/31 11/07 11/14 11/18	New Orleans Tampa Bay at Houston Dallas N.Y. Jets at L.A. Chargers at Carolina Cleveland at Atlanta	Wise Wise Wise Wise Barmore Wise	Godchaux Godchaux Godchaux Ca. Davis Godchaux	Guy Guy Guy Guy Guy Guy Guy	Judon Judon Judon Judon Judon Judon Judon Judon	Bentley Van Noy Bentley Bentley Bentley Bentley	Hightower Hightower Hightower Hightower Van Noy Hightower	Dugger Dugger Dugger Jones Langi (LB) Dugger	Jackson Jackson Jackson Jackson Jackson Jackson Jackson	Mills Mills Williams Mills Mills Mills Mills	Phillips Phillips Phillips Dugger Dugger Phillips	McCourty McCourty McCourty McCourty McCourty McCourty
09/26 10/03 10/10 10/17 10/24 10/31 11/07 11/14 11/18 11/28	New Orleans Tampa Bay at Houston Dallas N.Y. Jets at L.A. Chargers at Carolina Cleveland at Atlanta Tennessee	Wise Wise Wise Wise Barmore Wise	Godchaux Godchaux Godchaux Ca. Davis Godchaux	Guy Guy Guy Guy Guy Guy Guy	Judon Judon Judon Judon Judon Judon Judon Judon	Bentley Van Noy Bentley Bentley Bentley Bentley	Hightower Hightower Hightower Hightower Van Noy Hightower	Dugger Dugger Dugger Jones Langi (LB) Dugger	Jackson Jackson Jackson Jackson Jackson Jackson Jackson	Mills Mills Williams Mills Mills Mills Mills	Phillips Phillips Phillips Dugger Dugger Phillips	McCourty McCourty McCourty McCourty McCourty McCourty
09/26 10/03 10/10 10/17 10/24 10/31 11/07 11/14 11/18 11/28 12/06	New Orleans Tampa Bay at Houston Dallas N.Y. Jets at L.A. Chargers at Carolina Cleveland at Atlanta Tennessee at Buffalo	Wise Wise Wise Wise Barmore Wise	Godchaux Godchaux Godchaux Ca. Davis Godchaux	Guy Guy Guy Guy Guy Guy Guy	Judon Judon Judon Judon Judon Judon Judon Judon	Bentley Van Noy Bentley Bentley Bentley Bentley	Hightower Hightower Hightower Hightower Van Noy Hightower	Dugger Dugger Dugger Jones Langi (LB) Dugger	Jackson Jackson Jackson Jackson Jackson Jackson Jackson	Mills Mills Williams Mills Mills Mills Mills	Phillips Phillips Phillips Dugger Dugger Phillips	McCourty McCourty McCourty McCourty McCourty McCourty
09/26 10/03 10/10 10/17 10/24 10/31 11/07 11/14 11/18 11/28 12/06	New Orleans Tampa Bay at Houston Dallas N.Y. Jets at L.A. Chargers at Carolina Cleveland at Atlanta Tennessee at Buffalo at Indianapolis	Wise Wise Wise Wise Barmore Wise	Godchaux Godchaux Godchaux Ca. Davis Godchaux	Guy Guy Guy Guy Guy Guy Guy	Judon Judon Judon Judon Judon Judon Judon Judon	Bentley Van Noy Bentley Bentley Bentley Bentley	Hightower Hightower Hightower Hightower Van Noy Hightower	Dugger Dugger Dugger Jones Langi (LB) Dugger	Jackson Jackson Jackson Jackson Jackson Jackson Jackson	Mills Mills Williams Mills Mills Mills Mills	Phillips Phillips Phillips Dugger Dugger Phillips	McCourty McCourty McCourty McCourty McCourty McCourty
09/26 10/03 10/10 10/17 10/24 10/31 11/07 11/14 11/18 11/28 12/06 12/18 19	New Orleans Tampa Bay at Houston Dallas N.Y. Jets at L.A. Chargers at Carolina Cleveland at Atlanta Tennessee at Buffalo at Indianapolis Buffalo	Wise Wise Wise Wise Barmore Wise	Godchaux Godchaux Godchaux Ca. Davis Godchaux	Guy Guy Guy Guy Guy Guy Guy	Judon Judon Judon Judon Judon Judon Judon Judon	Bentley Van Noy Bentley Bentley Bentley Bentley	Hightower Hightower Hightower Hightower Van Noy Hightower	Dugger Dugger Dugger Jones Langi (LB) Dugger	Jackson Jackson Jackson Jackson Jackson Jackson Jackson	Mills Mills Williams Mills Mills Mills Mills	Phillips Phillips Phillips Dugger Dugger Phillips	McCourty McCourty McCourty McCourty McCourty McCourty
09/26 10/03 10/10 10/17 10/24 10/31 11/07 11/14 11/18 11/28 12/06 12/18 19 12/26 01/02	New Orleans Tampa Bay at Houston Dallas N.Y. Jets at L.A. Chargers at Carolina Cleveland at Atlanta Tennessee at Buffalo at Indianapolis Buffalo Jacksonville	Wise Wise Wise Wise Barmore Wise	Godchaux Godchaux Godchaux Ca. Davis Godchaux	Guy Guy Guy Guy Guy Guy Guy	Judon Judon Judon Judon Judon Judon Judon Judon	Bentley Van Noy Bentley Bentley Bentley Bentley	Hightower Hightower Hightower Hightower Van Noy Hightower	Dugger Dugger Dugger Jones Langi (LB) Dugger	Jackson Jackson Jackson Jackson Jackson Jackson Jackson	Mills Mills Williams Mills Mills Mills Mills	Phillips Phillips Phillips Dugger Dugger Phillips	McCourty McCourty McCourty McCourty McCourty McCourty
09/26 10/03 10/10 10/17 10/24 10/31 11/07 11/14 11/18 11/28 12/06 12/18 19 12/26	New Orleans Tampa Bay at Houston Dallas N.Y. Jets at L.A. Chargers at Carolina Cleveland at Atlanta Tennessee at Buffalo at Indianapolis Buffalo	Wise Wise Wise Wise Barmore Wise	Godchaux Godchaux Godchaux Ca. Davis Godchaux Godchaux	Guy Guy Guy Guy Guy Guy Guy Guy	Judon Judon Judon Judon Judon Judon Judon Judon	Bentley Van Noy Bentley Bentley Bentley Bentley Bentley	Hightower Hightower Hightower Van Noy Hightower Hightower	Dugger Dugger Dugger Jones Langi (LB) Dugger	Jackson Jackson Jackson Jackson Jackson Jackson Jackson	Mills Mills Williams Mills Mills Mills Mills	Phillips Phillips Phillips Dugger Dugger Phillips	McCourty McCourty McCourty McCourty McCourty McCourty

			2	021 GAI	ME-BY-G	AME INAC	TVES	
Date	Opponent							
09/12	Miami	Asiasi	Perkins	Wade	Cajuste	Taylor	Nordin	
09/19	at N.Y. Jets	Asiasi	Perkins	Wade	Brown	Stevenson	Van Noy	
09/26	New Orleans	Asiasi	Perkins	Wade	Brown	Stevenson	Uche	
10/03	Tampa Bay	Asiasi	Perkins	Wade	Brown	Stevenson	Bentley	Williams
10/10	at Houston	Asiasi	Perkins	Wade	Mason	Taylor	Mills	
10/17	Dallas	Asiasi	Perkins	Wade	Mason	Taylor	Williams	
10/24	N.Y. Jets	Asiasi	Perkins	Wade	Durant	Stevenson	Hightower	
10/31	at L.A. Chargers	Asiasi	Perkins	Wade	Durant	Taylor	King	
11/07	at Carolina							
11/14	Cleveland							
11/18	at Atlanta							
11/28	Tennessee							
12/06	at Buffalo							
12/18 19	at Indianapolis							
12/26	Buffalo							
01/02	Jacksonville							
01/09	at Miami		·		·			



# 2021 NEW ENGLAND PATRIOTS ROSTER AS OF NOVEMBER 9, 2021

ALPHABETICAL ROSTER										
#	NAME	POS	HT	WT	BORN	YR	COLLEGE	H.S. HOMETOWN		#
15	Agholor, Nelson	WR	6-0	198	5/24/1993	7	Southern California	Tampa, Fla.		1
60	Andrews, David	С	6-3	300	7/10/1992	7	Georgia	Johns Creek, Ga.	ı	2
86	Asiasi, Devin	TE	6-3	257	8/14/1997	2	UCLA	Shoreview, Calif.	ı	5
7	Bailey, Jake	Р	6-2	205	6/18/1997	3	Stanford	Solana Beach, Calif.	ı	6
90	Barmore, Christian	DL	6-5	310	7/28/1999	R	Alabama	Philadelphia, Pa.	ı	7
8	Bentley, Ja'Whaun	LB	6-2	255	8/24/1996	4	Purdue	Glenarden, Md.	ı	8
29	Bethel, Justin	DB	6-0	200	6/17/1990	10	Presbyterian	Blythewood, S.C.	ı	9
25	Bolden, Brandon	RB	5-11	220	1/26/1990	9	Mississippi	Baton Rouge, La.	ı	10
84	Bourne, Kendrick	WR	6-1	190	8/4/1995	5	Eastern Washington	Portland, Ore.	ı	15
41	Bryant, Myles	DB	5-9	185	1/2/1998	2	Washington	Pasadena, Claif.	ı	16
72	Cajuste, Yodny	OL	6-5	310	2/21/1996	3	West Virginia	Miami, Fla.	1	18
49	Cardona, Joe	LS	6-3	245	4/16/1992	7	Navy	El Cajon, Calif.		21
58	Collins Sr., Jamie	LB	6-3	255		9	Southern Mississippi	McCall Creek, Miss.		22
98	Davis, Carl	DL	6-5	320	3/2/1992	7	lowa	Detroit, Mich.		23
22	Davis, Cody	DB	6-2	203	6/6/1989	9	Texas Tech	Stephenville, Texas		25
23	Dugger, Kyle	DB	6-2	220	3/22/1996	2	Lenoir-Rhyne	Decatur, Ga.		26
70	Durant, Yasir	OL	6-7	330	5/21/1998	2	Missouri	Philadelphia, Pa.		27
6	Folk, Nick	K	6-1	222	11/5/1984	14	Arizona	Sherman Oaks, Calif.		29
92	Godchaux, Davon	DL	6-3	311	11/11/1994	5	Louisiana State	Plaquemine, La.		32
93	Guy, Lawrence	DL	6-4	315	3/17/1990	11	Arizona State	Las Vegas, Nev.		33
37	Harris, Damien	RB	5-11	213	2/11/1997	3	Alabama	Richmond, Ky.	1	36
1	Harry, N'Keal	WR	6-4	225	12/17/1997	3	Arizona State	Chandler, Ariz.	ı	37
85	Henry, Hunter	TE	6-5	250	12/7/1994	6	Arkansas	Little Rock, Ark.	ı	38
75	Herron, Justin	OL	6-5	305	11/27/1995	2	Wake Forest	Potomac, Md.	ı	41
54	Hightower, Dont'a	LB	6-3	260	3/12/1990	9	Alabama	Lewisburg, Tenn.	ı	42
5	Hoyer, Brian	QB	6-2	216	10/13/1985	13	Michigan State	North Olmstead, Ohio	ı	43
27	Jackson, J.C.	DB	6-1	198	11/17/1995	4	Maryland	Immokalee, Fla.	ı	47
47	Johnson, Jakob	FB	6-3	255	12/15/1994	3	Tennessee	Stuttgart, Germany	ı	48
10	Jones, Mac	QB	6-3	214	9/5/1998	R	Alabama	Jacksonville, Fla.	ı	49
9	Judon, Matthew	LB	6-3	261	8/15/1992	6	Grand Valley State	West Bloomfield, Mich.	ı	51
67	Karras, Ted	OL	6-4	305	3/15/1993	6	Illinois	Indianapolis, Ind.	1	53
36	King, Brandon	LB	6-2	220	6/8/1993	7	Auburn	Alabaster, Ala.		54
69	Mason, Shaq	OL	6-1	310	8/28/1993	7	Georgia Tech	Columbia, Tenn.		55
32	McCourty, Devin	DB	5-10	195	8/13/1987		Rutgers	Nyack, N.Y.		58
16	Meyers, Jakobi	WR	6-2	200	11/9/1996	3	North Carolina State	Lithonia, Ga.		60
2	Mills, Jalen	DB	6-0	191	4/6/1994	6	Louisiana State	Dallas, Texas		67
43	Munson, Calvin	LB	6-1	235	12/27/1994	3	San Diego State	St. Charles, Mo.		69
80	Olszewski, Gunner	WR	6-0	190	11/26/1996	3	Bemidji State	Alvin, Texas		70
71	Onwenu, Mike	OL	6-3	350	12/10/1997	2	Michigan	Detroit. Mich.		71
51	Perkins, Ronnie	LB	6-3	253	9/29/1999	R	Oklahoma	St. Louis Mo.		72
21	Phillips, Adrian	DB	5-11	210	3/28/1992	8	Texas	Garland, Texas	1	75
18	Slater, Matthew	WR	6-0	205	9/9/1985	14		Anaheim, Calif.	ı	76
81	Smith, Jonnu	TE	6-3	248	8/22/1995	5	Florida Internnational	Ocala, Fla.	ı	80
38	Stevenson, Rhamondre	RB	6-0	246	2/23/1998	Ř	Oklahoma	Las Vegas, Nev.	ı	81
48	Tavai, Jahlani	LB	6-2	246	9/28/1996	3	Hawaii	Inglewood, Calif.	1	84
42	Taylor, J.J.	RB	5-6	185	1/4/1998	2	Arizona	Corona, Calif.	1	85
55	Uche, Josh	LB	6-3	245	9/18/1998	2	Michigan	Miami, Fla.		86
53	Van Noy, Kyle	LB	6-3	250	3/26/1991	8	Brigham Young	Reno, Nev.	1	90
26	Wade, Shaun	СВ	6-1	191	9/16/1998	R	Ohio State	Jacksonville, Fla.	1	91
33	Williams, Joejuan	CB	6-3	212	12/6/1997	3	Vanderbilt	Nashville, Tenn.	1	92
91	Wise Jr., Deatrich	DL	6-5	275	7/26/1994	5	Arkansas	Carrollton, Texas	1	93
76	Wynn, Isaiah	OL	6-2	310	12/9/1995	4	Georgia	St. Petersburg, Fla.	1	98
	·· j ··· i, iəuiuii	<u> </u>	0-2	0.0	12/3/1333		ooo.giu	oa . otoroburg, r ia.	1	- 00

	NUMERICAL ROSTER	
#	NAME	POS
1	N'Keal Harry	WR
2	Jalen Mills	DB
5	Brian Hoyer	QB
6	Nick Folk	K
7	Jake Bailey	Р
8	Ja'Whaun Bentley	LB
9	Matthew Judon	LB
10	Mac Jones	QB
15	Nelson Agholor	WR
16	Jakobi Meyers	WR
18	Matthew Slater	WR
21	Adrian Phillips	DB
22	Cody Davis	DB
23	Kyle Dugger	DB
25	Brandon Bolden	RB
26	Shaun Wade	СВ
27	J.C. Jackson	DB
29	Justin Bethel	DB
32	Devin McCourty	DB
33	Joeiuan Williams	СВ
36	Brandon King	LB
37	Damien Harris	RB
38	Rhamondre Stevenson	RB
41	Myles Bryant	DB
42	J.J. Taylor	RB
43	Calvin Munson	LB
47	Jakob Johnson	FB
48	Jahlani Tavai	LB
49	Joe Cardona	LS
51	Ronnie Perkins	LB
53	Kyle Van Nov	LB
54	Dont'a Hightower	LB
55	Josh Uche	LB
58	Jamie Collins Sr.	LB
60	David Andrews	C
67	Ted Karras	OL
69	Shaq Mason	OL
70	Yasir Durant	OL
71	Mike Onwenu	OL
72	Yodny Cajuste	OL
75	Justin Herron	OL
76	Isaiah Wynn	OL
80	Gunner Olszewski	WR
81	Jonnu Smith	TE
84	Kendrick Bourne	WR
85	Hunter Henry	TE
86	Devin Asiasi	TE
90	Christian Barmore	DL
91	Deatrich Wise Jr.	DL
92	Davon Godchaux	DL
93	Lawrence Guy	DL
98	Carl Davis	DL
<b>7</b> 0	Juli Davis	ᅜᆫ

PRACTICE SOLIAD

FRA	TICE SQUAD							
#	NAME	POS	HT	WT	BORN	YR	COLLEGE	H.S. HOMETOWN
13	Bausby, De'Vante	DB	6-2	190	1/15/1993	5	Pittsburg State	Kansas City, Mo.
96	Bower, Tashawn	DL	6-5	250	2/18/1995	4	Louisiana State	Kenilworth, N.J.
30	Davis, Sean	DB	6-1	202	10/23/1993	6	Maryland	Washington, D.C.
95	Ekuale, Daniel	DL	6-3	305	1/13/1994	3	Washington State	Pago Pago, Amer. Somoa
14	Gilbert, Garrett	QB	6-4	230	7/1/1991	4	Southern Methodist	Austin, Texas
83	LaCosse, Matt	TE	6-6	255	9/21/1992	5	Illinois	Naperville, III.
97	Murray, Bill	DL	6-4	265	7/3/1997	1	William & Mary	Morristown, N.J.
87	Nixon, Tre	WR	6-2	180	1/26/1998	R	Central Florida	Viera, Fla.
11	Patterson, Riley	K	6-0	190	9/7/1999	R	Memphis	Edwardsville, III.
34	Poole, Brian	DB	5-10	213	10/20/1992	6	Florida	Bradenton, Fla.
64	Redmond, Alex	OL	6-5	320	1/18/1995	5	UCLA	Cerritos, Calif.
39	Ross, D'Angelo	DB	5-9	190	10/29/1996	2	New Mexico	La Puente, Calif.
68	Sherman, Will	OL	6-4	310	5/27/1999	R	Colorado	Allen, Texas
47	Williaman Kulatian	WD	0.4	204	4/40/4007	4	Courthoant Minneywi C	4 Mamubia Tana

PRA	PRACTICE SQUAD									
#										
11	Riley Patterson	K								
13	De'Vante Bausby	DB								
14	Garrett Gilbert	QB								
17	Kristian Wilkerson	WR								
30	Sean Davis	DB								
34	Brian Poole	DB								
39	D'Angelo Ross	DB								
64	Alex Redmond	OL								
68	Will Sherman	OL								
83	Matt LaCosse	TE								
87	Tre Nixon	WR								
95	Daniel Ekuale	DL								
96	Tashawn Bower	DL								
97	Bill Murray	DL								

RESERVE/INJURED

#	NAME	POS	HT	WT	BORN	YR	COLLEGE	H.S. HOMETOWN
94	Anderson, Henry	DL	6-6	301	8/3/1991	7	Stanford	Atlanta, Ga.
77	Brown, Trent	OL	6-8	380	4/13/1993	7	Florida	Albany, Ga.
88	Fumagalli, Troy	TE	6-6	248	2/17/1995	4	Wisconsin	Aurora, III.
59	Jennings, Anfernee	LB	6-3	259	5/1/1997	2	Alabama	Dadeville, Ala.
31	Jones, Jonathan	DB	5-10	190	9/20/1993	6	Auburn	Carrollton, Ga.
44	Keene, Dalton	TE	6-4	251	4/14/1999	2	Virginia Tech	Littleton, Colo.
52	Langi, Harvey	LB	6-2	250	9/24/1992	4	Brigham Young	South Jordan, Utah
46	McMillan, Raekwon	LB	6-2	242	11/17/1995	5	Ohio State	Hinseville, Ga.
3	Nordin, Quinn	K	6-1	196	8/16/1998	R	Michigan	Rockford, Mich.
19	Perry, Malcolm	WR	5-10	190	4/19/1997	2	Navy	Clarksville, Tenn.
28	White, James	RB	5-10	205	2/3/1992	8	Wisconsin	Ft. Lauderdale, Fla.
50	Winovich, Chase	DL	6-3	250	4/19/1995	3	Michigan	Jefferson Hills, Pa.

RESERVE/INJURED								
#	NAME	POS						
3	Quinn Nordin	K						
19	Malcolm Perry	WR						
28	James White	RB						
31	Jonathan Jones	DB						
44	Dalton Keene	TE						
46	Raekwon McMillan	LB						
50	Chase Winovich	DL						
52	Harvey Langi	LB						
59	Anfernee Jennings	LB						
77	Trent Brown	OL						
88	Troy Fumagalli	TE						
94	Henry Anderson	DL						

RESERVE/PUP LIST

#	NAME	POS	HT	WT	BORN	YR	COLLEGE	H.S. HOMETOWN
99	Cowart, Byron	DL	6-3	300	5/20/1996	3	Maryland	Tampa, Fla.
59	Hall, Terez	LB	6-2	235	11/18/1996	2	Missouri	Lithonia, Ga.
4	Stidham, Jarrett	QB	6-3	215	8/8/1996	3	Auburn	Stephenville, Texas

#	NAME	POS
4	Jarrett Stidham	QB
59	Terez Hall	LB
99	Byron Cowart	DL

RESERVE/PUP LIST

RESERVE/NON-FOOTBALL INJURY

#	NAME	POS	HT	WT	BORN	YR	COLLEGE	H.S. HOMETOWN
34	Bledsoe, Joshuah	S	5-11	201	12/30/1998	R	Missouri	Houston, Texas
45	McGrone, Cameron	LB	6-1	236	6/22/2000	R	Michigan	Indianapolis, Ind.

RESE	RVE/NON-FOOTBAL	L INJURY
#	NAME	POS
34	Joshuah Bledsoe	S
45	Cameron McGrone	LB

### **HEAD COACH: BILL BELICHICK**

ASSISTANTS: Cam Achord, Special Teams Coordinator; Brian Belichick, Safeties; Steve Belichick, Outside Linebackers; Carmen Bricillo, Offensive Line;
Troy Brown, Wide Receivers/Kick Returners; Moses Cabrera, Head Strength and Conditioning; Nick Caley, Tight Ends/Fullbacks; DeMarcus Covington, Defensive Line;
Ross Douglas, NFL Coaching Fellowship/Defense; Ivan Fears, Running Backs; Bo Hardegree, Quality Control/Quarterbacks; Joe Houston, Special Teams Assistant;
Tyler Hughes, Offensive Assistant; Mick Lombardi, Wide Receivers; Deron Mayo, Strength and Conditioning Assistant; Jerod Mayo, Inside Linebackers;
Josh McDaniels, Offensive Coordinator/Quarterbacks; Mike Pellegrino, Cornerbacks; Cole Popovich, Offensive Line; Evan Rothstein, Research and Analysis/Coaching;
Vinnie Sunseri, Running Backs; Billy Yates, Assistant Offensive Line; Matt Patricia, Senior Football Advisor.



# 2021 NUMERICAL ROSTER

	4			N	ovember 9	9, 2021		
#	NAME	POS	HT	WT	AGE	YR	COLLEGE	HOW ACQ.
1	N'Keal Harry	WR	6-4	225	23	3	Arizona State	D1-19
2	Jalen Mills	DB	6-0	191	27	6	Louisiana State	UFA (PHI)-21
5	Brian Hoyer	QB	6-2	216	36	13	Michigan State	FA-21
6	Nick Folk	ĸ	6-1	222	37	14	Arizona	FA-20
7	Jake Bailey	Р	6-2	205	24	3	Stanford	D5b-19
8	Ja'Whaun Bentley	LB	6-2	255	25	4	Purdue	D5-18
9	Matthew Judon	LB	6-3	261	29	6	Grand Valley State	UFA (BAL)-21
10	Mac Jones	QB	6-3	214	23	R	Alabama	D1-21
15	Nelson Agholor	WR	6-0	198	28	7	Southern California	UFA (LV)-21
16	Jakobi Meyers	WR	6-2	200	24	3	North Carolina State	FA-19
18	Matthew Slater	WR	6-0	205	36	14	UCLA	D5-08
21	Adrian Phillips	DB	5-11	210	29	8	Texas	UFA (LAC)-20
22	Cody Davis	DB	6-2	203	32	9	Texas Tech	UFA (JAX)-20
23	Kyle Dugger	DB	6-2	220	25	2	Lenoir-Rhyne	D2a-20
25	Brandon Bolden	RB	5-11	220	31	9	Mississippi	UFA (MIA)-19
26	Shaun Wade	CB	6-1	191	23	R	Ohio State	
		DB		191	25 25	- К 4		TR (BAL)-21
27 29	J.C. Jackson		6-1	198 200		-	Maryland	FA-18
	Justin Bethel	DB	6-0		31	10	Presbyterian	FA-19
32	Devin McCourty	DB	5-10	195	34	12	Rutgers	D1-10
33	Joejuan Williams	СВ	6-3	212	23	3	Vanderbilt	D2-19
36	Brandon King	LB	6-2	220	28	7	Auburn	FA-15
37	Damien Harris	RB	5-11	213	24	3	Alabama	D3b-19
38	Rhamondre Stevenson	RB	6-0	246	23	R	Oklahoma	D4-21
41	Myles Bryant	DB	5-9	185	23	2	Washington	FA-20
42	J.J. Taylor	RB	5-6	185	23	2	Arizona	FA-20
43	Calvin Munson	LB	6-1	235	26	3	San Diego State	FA-21
47	Jakob Johnson	FB	6-3	255	26	3	Tennessee	FA-19
48	Jahlani Tavai	LB	6-2	246	25	3	Hawaii	FA-21
49	Joe Cardona	LS	6-3	245	29	7	Navy	D5-15
51	Ronnie Perkins	LB	6-3	253	22	R	Oklahoma	D3-21
53	Kyle Van Noy	LB	6-3	250	30	8	Brigham Young	FA-21
54	Dont'a Hightower	LB	6-3	260	31	9	Alabama	D1b-12
55	Josh Uche	LB	6-3	245	23	2	Michigan	D2b-20
58	Jamie Collins Sr.	LB	6-3	255	32	9	Southern Mississippi	FA-21
60	David Andrews	С	6-3	300	29	7	Georgia	FA-15
67	Ted Karras	OL	6-4	305	28	6	Illinois	UFA (MIA)-21
69	Shaq Mason	OL	6-1	310	28	7	Georgia Tech	D4c-15
70	Yasir Durant	OL	6-7	330	23	2	Missouri	TR (KC)-21
71	Mike Onwenu	OL	6-3	350	23	2	Michigan	D6a-20
72	Yodny Cajuste	OL	6-5	310	25	3	West Virginia	D3c-19
75	Justin Herron	OL	6-5	305	25	2	Wake Forest	D6b-20
76	Isaiah Wynn	OL	6-2	310	25	4	Georgia	D1a-18
80	Gunner Olszewski	WR	6-0	190	24	3	Bemidji State	FA-19
81	Jonnu Smith	TE	6-3	248	26	5	Florida International	UFA (TEN)-21
84	Kendrick Bourne	WR	6-1	190	26	5	Eastern Washington	UFA (SF)-21
85	Hunter Henry	TE	6-5	250	26	6	Arkansas	UFA (LAC)-21
86	Devin Asiasi	TE	6-3	257	24	2	UCLA	D3b-20
90	Christian Barmore	DL	6-5	310	22	R	Alabama	D2-21
91	Deatrich Wise Jr.	DL	6-5	275	27	5	Arkansas	D2-21 D4-17
91	Davon Godchaux	DL	6-3	311	26	5 5	Louisiana State	
92		DL	6-4	311	31	11	Arizona State	UFA (MIA)-21
	Lawrence Guy							UFA (BAL)-17
98	Carl Davis	DL	6-5	320	29	7	Iowa	FA-20

PRACTICE SQUAD

#	NAME	POS	HT	WT	AGE	YR	COLLEGE	HOW ACQ.
11	Riley Patterson	K	6-0	190	22	R	Memphis	FA-21
13	De'Vante Bausby	DB	6-2	190	28	5	Pittsburg State	FA-21
14	Garrett Gilbert	QB	6-4	228	30	4	Southern Methodist	FA-21
17	Kristian Wilkerson	WR	6-1	201	24	1	Southeast Missouri State	FA-20
30	Sean Davis	DB	6-1	202	28	6	Maryland	FA-21
34	Brian Poole	DB	5-10	213	29	6	Florida	FA-21
39	D'Angelo Ross	DB	5-9	190	25	2	New Mexico	FA-19
64	Alex Redmond	OL	6-5	320	26	5	UCLA	FA-21
68	Will Sherman	OL	6-4	310	22	R	Colorado	D6b-21
83	Matt LaCosse	TE	6-6	255	29	5	Illinois	FA-19
87	Tre Nixon	WR	6-2	180	23	R	Central Florida	D7-21
95	Daniel Ekuale	DL	6-3	305	27	3	Washington State	FA-21
96	Tashawn Bower	DL	6-5	250	26	4	Louisiana State	FA-19
97	Bill Murray	DL	6-4	265	24	1	William & Mary	FA-20

RESERVE/INJURED

#	NAME	POS	HT	WT	AGE	YR	COLLEGE	DATE
3	Quinn Nordin	K	6-1	196	23	R	Michigan	(9/18/2021)
19	Malcolm Perry	WR	5-10	190	24	2	Navy	(9/11/2021)
28	James White	RB	5-10	205	29	8	Wisconsin	(10/1/2021)
31	Jonathan Jones	DB	5-10	190	28	6	Auburn	(10/23/2021)
44	Dalton Keene	TE	6-4	251	22	2	Virginia Tech	(8/7/2021)
46	Raekwon McMillan	LB	6-2	242	25	5	Ohio State	(8/7/2021)
50	Chase Winovich	DL	6-3	250	26	3	Michigan	(10/19/2021)
52	Harvey Langi	LB	6-2	250	29	4	Brigham Young	(10/26/2021
59	Anfernee Jennings	LB	6-3	259	24	2	Alabama	(8/31/2021)
77	Trent Brown	OL	6-8	380	28	7	Florida	(10/9/2021)
88	Troy Fumagalli	TE	6-6	248	26	4	Wisconsin	(8/18/2021)
94	Henry Anderson	DL	6-6	301	30	7	Stanford	(10/6/2021)

RESERVE/PUP LIST

#	NAME	POS	HT	WT	AGE	YR	COLLEGE	HOW ACQ.
4	Jarrett Stidham	QB	6-3	215	25	3	Auburn	D4b-19
59	Terez Hall	LB	6-2	235	24	2	Missouri	FA-19
99	Byron Cowart	DL	6-3	300	25	3	Maryland	D5a-19

RESERVE/NON FOOTBALL INJURY

#	NAME	POS	HT	WT	AGE	YR	COLLEGE	HOW ACQ.
34	Joshuah Bledsoe	S	5-11	201	22	R	Missouri	D6a-21
45	Cameron McGrone	LB	6-1	236	21	R	Michigan	D5-21



# 2021 Positional Roster

	8							
					November 9, 2 DEFENSE (2			
# DEFEN	NAME ISIVE LINE (5)	POS	НТ	WT	BORN	YR	COLLEGE	H.S. HOMETOWN
90	Barmore, Christian	DL	6-5	310	7/28/1999	R	Alabama	Philadelphia, Pa.
98	Davis, Carl	DL	6-5	320	3/2/1992	7	Iowa	Detroit, Mich.
92	Godchaux, Davon	DL	6-3	311	11/11/1994	5	Louisiana State	Plaquemine, La.
93	Guy, Lawrence	DL	6-4	315	3/17/1990	11	Arizona State	Las Vegas, Nev.
91 TNFR	Wise Jr., Deatrich  ACKER (10)	DL	6-5	275	7/26/1994	5	Arkansas	Carrollton, Texas
8	Bentley, Ja'Whaun	LB	6-2	255	8/24/1996	4	Purdue	Glenarden, Md.
58	Collins Sr., Jamie	LB	6-1	205	9/5/1996	9	Southern Mississippi	McCall Creek, Miss.
54	Hightower, Dont'a	LB	6-3	260	3/12/1990	9	Alabama	Lewisburg, Tenn.
9	Judon, Matthew	LB	6-3	261	8/15/1992	6	Grand Valley State	West Bloomfield, Mich.
36 43	King, Brandon Munson, Calvin	LB LB	6-2 6-1	220 235	6/8/1993	7 3	Auburn San Diego State	Alabaster, Ala. St. Charles Mo.
51	Perkins, Ronnie	LB	6-3	253	12/27/1994 9/29/1999	R	Oklahoma	St. Louis, Mo.
48	Tavai, Jahlani	LB	6-2	246	9/28/1996	3	Hawaii	Inglewood, Calif.
55	Uche, Josh	LB	6-3	245	9/18/1998	2	Michigan	Miami, Fla.
53	Van Noy, Kyle	LB	6-3	250	3/26/1991	8	Brigham Young	Reno, Nev.
	ISIVE BACK (10)	DD		200	6474000	10	December Associates	District C C
29 41	Bethel, Justin Bryant, Myles	DB DB	6-0 5-9	200 185	6/17/1990 1/2/1998	10 2	Presbyterian Washington	Blythewood, S.C. Pasadena, Calif
22	Davis, Cody	DB	6-2	203	6/6/1989	9	Texas Tech	Stephenville, Texas
23	Dugger, Kyle	DB	6-2	220	3/22/1996	2	Lenoir-Rhyne	Decatur, Ga.
27	Jackson, J.C.	DB	6-1	198	11/17/1995	4	Maryland	Immokalee, Fla.
32	McCourty, Devin	DB	5-10	195	8/13/1987	12	Rutgers	Nyack, N.Y.
2	Mills, Jalen	DB	6-0	191	4/6/1994	6	Louisiana State	Dallas, Texas
21 26	Phillips, Adrian Wade, Shaun	DB CB	5-11 6-1	210 191	3/28/1992 9/16/1998	8 R	Texas Ohio State	Garland, Texas Jacksonville, Fla.
33	Williams, Joejuan	CB	6-3	212	12/6/1997	3	Vanderbilt	Nashville, Tenn.
	,				OFFENSE (2			y
#	NAME	POS	HT	WT	BORN	YR	COLLEGE	H.S. HOMETOWN
	ISIVE LINE (8)	_		300	7/10/1000	_	Canada	Johns Currell Cr
60 72	Andrews, David Cajuste, Yodny	C OL	6-3 6-5	300 310	7/10/1992 2/21/1996	7 3	Georgia West Virginia	Johns Creek, Ga. Miami, Fla.
70	Durant, Yasir	OL OL	6-5 6-7	330	5/21/1998	2	vvest virginia Missouri	Philadelphia, Pa.
75	Herron, Justin	OL	6-5	305	11/27/1995	2	Wake Forest	Potomac, Md.
67	Karras, Ted	OL	6-4	305	3/15/1993	6	Illinois	Indianapolis, Ind.
69	Mason, Shaq	OL	6-1	310	8/28/1993	7	Georgia Tech	Columbia, Tenn.
71	Onwenu, Mike	OL	6-3	350	12/10/1997	2	Michigan	Detroit, Mich.
76 NIIADT	Wynn, Isaiah FERBACK (2)	OL	6-2	310	12/9/1995	4	Georgia	St. Petersburg, Fla.
5	Hoyer, Brian	QB	6-2	216	10/13/1985	13	Michigan State	North Olmsted, Ohio
10	Jones, Mac	QB	6-3	214	9/5/1998	R	Alabama	Jackconville, Fla.
WIDE	RECEIVER (6)	-						
15	Agholor, Nelson	WR	6-0	198	5/24/1993	7	Southern California	Tampa, Fla.
84	Bourne, Kendrick	WR	6-1	190	8/4/1995	5	Eastern Washington	Portland, Ore.
1 16	Harry, N'Keal Meyers, Jakobi	WR WR	6-4 6-2	225 200	12/17/1997 11/9/1996	3	Arizona State North Carolina State	Chandler, Ariz. Lithonia, Ga.
80	Olszewski, Gunner	WR	6-0	190	11/26/1996	3	Bemidji State	Alvin, Texas
18	Slater, Matthew	WR	6-0	205	9/9/1985	14	UCLA	Anaheim, Calif.
RUNN	ING BACK (5)							
25	Bolden, Brandon	RB	5-11	220	1/26/1990	9	Mississippi	Baton Rouge, La.
37 47	Harris, Damien Johnson, Jakob	RB FB	5-11 6-3	213 255	2/11/1997 12/15/1994	3	Alabama Tennessee	Richmond, Ky.
38	Stevenson, Rhamondre	RB	6-0	246	2/23/1998	R	Oklahoma	Stuttgart, Germany Las Vegas, Nev.
42	Taylor, J.J.	RB	5-6	185	1/4/1998	2	Airozna	Corono, Calif.
TIGHT	END (3)							
86	Asiasi, Devin	TE	6-3	257	8/14/1997	2	UCLA	Shoreview, Calif.
85	Henry, Hunter	TE	6-5	250	12/7/1994	6	Arkansas	Little Rock, Ark.
81	Smith, Jonnu	TE	6-3	248	8/22/1995 SPECIALISTS	5	Florida International	Ocala, Fla.
#	NAME	POS	нт	WT	BORN	YR	COLLEGE	H.S. HOMETOWN
	ALISTS (3)							
7	Bailey, Jake	Р	6-2	205	6/18/1997	3	Stanford	Solana Beach, Calif.
49	Cardona, Joe	LS	6-3	245	4/16/1992	7	Navy	El Cajon, Calif.
6	Folk, Nick	K	6-1	222	11/5/1984 SERVE/INJUR	14 ED <b>/12</b>	Arizona	Sherman Oaks, Calif.
#	NAME	POS	нт	WT	BORN	YR YR	) COLLEGE	H.S. HOMETOWN
	VE/INJURED (12)							
94	Anderson, Henry	DL	6-6	301	8/3/1991	7	Stanford	Atlanta, Ga.
77	Brown, Trent	OL	6-8	380	4/13/1993	7	Florida	Albany, Ga.
88	Fumagalli, Troy	TE	6-6	248	2/17/1995	4	Wisconsin	Aurora, Ill.
	Jennings, Anfernee	LB	6-3 E 10	259	5/1/1997	2	Alabama	Dadeville, Ala.
59 31			5-10	190 251	9/20/1993 4/14/1999	6 2	Auburn Virginia Tech	Carrollton, Ga. Littleton, Colo.
31	Jones, Jonathan	DB TE	6-4		1 4 11 2 2 2 2	4	Brigham Young	South Jordan, Utah
		TE LB	6-4 6-2	250	9/24/1992	7		
31 44	Jones, Jonathan Keene, Dalton	TE			9/24/1992 11/17/1995	5	Ohio State	Hinsevilla, Ga.
31 44 52	Jones, Jonathan Keene, Dalton Langi, Harvey	TE LB	6-2	250			Ohio State Michigan	
31 44 52 46 3 19	Jones, Jonathan Keene, Dalton Langi, Harvey McMillan, Raekwon Nordin, Quinn Perry, Malcolm	TE LB LB K WR	6-2 6-2 6-1 5-10	250 242 196 190	11/17/1995 8/16/1998 4/19/1997	5 R 2	Michigan Navy	Hinsevilla, Ga. Rockford, Mich. Clarsville, Tenn.
31 44 52 46 3 19 50	Jones, Jonathan Keene, Dalton Langi, Harvey McMillan, Raekwon Nordin, Quinn Perry, Malcolm Winovich, Chase	TE LB LB K WR DL	6-2 6-2 6-1 5-10 6-3	250 242 196 190 250	11/17/1995 8/16/1998 4/19/1997 4/19/1995	5 R 2 3	Michigan Navy Michigan	Hinsevilla, Ga. Rockford, Mich. Clarsville, Tenn. Jefferson Hills, Pa.
31 44 52 46 3 19	Jones, Jonathan Keene, Dalton Langi, Harvey McMillan, Raekwon Nordin, Quinn Perry, Malcolm	TE LB LB K WR	6-2 6-2 6-1 5-10	250 242 196 190 250 205	11/17/1995 8/16/1998 4/19/1997 4/19/1995 2/3/1992	5 R 2 3	Michigan Navy Michigan Wisconsin	Hinsevilla, Ga. Rockford, Mich. Clarsville, Tenn.
31 44 52 46 3 19 50 28	Jones, Jonathan Keene, Dalton Langi, Harvey McMillan, Raekwon Nordin, Quinn Perry, Malcolm Winovich, Chase White, James	TE LB LB K WR DL RB	6-2 6-2 6-1 5-10 6-3 5-10	250 242 196 190 250 205	11/17/1995 8/16/1998 4/19/1997 4/19/1995 2/3/1992 ESERVE/PUP L	5 R 2 3 8	Michigan Navy Michigan Wisconsin	Hinsevilla, Ga. Rockford, Mich. Clarsville, Tenn. Jefferson Hills, Pa. Ft. Lauderdale, Fla.
31 44 52 46 3 19 50 28	Jones, Jonathan Keene, Dalton Langi, Harvey McMillan, Raekwon Nordin, Quinn Perry, Malcolm Winovich, Chase White, James	TE LB LB K WR DL	6-2 6-2 6-1 5-10 6-3	250 242 196 190 250 205	11/17/1995 8/16/1998 4/19/1997 4/19/1995 2/3/1992	5 R 2 3	Michigan Navy Michigan Wisconsin	Hinsevilla, Ga. Rockford, Mich. Clarsville, Tenn. Jefferson Hills, Pa.
31 44 52 46 3 19 50 28	Jones, Jonathan Keene, Dalton Langi, Harvey McMillan, Raekwon Nordin, Quinn Perry, Malcolm Winovich, Chase White, James	TE LB LB K WR DL RB	6-2 6-2 6-1 5-10 6-3 5-10	250 242 196 190 250 205	11/17/1995 8/16/1998 4/19/1997 4/19/1995 2/3/1992 ESERVE/PUP L BORN	5 R 2 3 8	Michigan Navy Michigan Wisconsin	Hinsevilla, Ga. Rockford, Mich. Clarsville, Tenn. Jefferson Hills, Pa. Ft. Lauderdale, Fla.
31 44 52 46 3 19 50 28	Jones, Jonathan Keene, Dalton Langi, Harvey McMillan, Raekwon Nordin, Quinn Perry, Malcolm Winovich, Chase White, James  NAME VE/PUP LIST (3)	TE LB LB K WR DL RB	6-2 6-2 6-1 5-10 6-3 5-10	250 242 196 190 250 205	11/17/1995 8/16/1998 4/19/1997 4/19/1995 2/3/1992 ESERVE/PUP L	5 R 2 3 8 IST (3) YR	Michigan Navy Michigan Wisconsin	Hinsevilla, Ga. Rockford, Mich. Clarsville, Tenn. Jefferson Hills, Pa. Ft. Lauderdale, Fla. H.S. HOMETOWN
31 44 52 46 3 19 50 28 # RESER	Jones, Jonathan Keene, Dalton Langi, Harvey McMillan, Raekwon Nordin, Quinn Perry, Malcolm Winovich, Chase White, James  NAME IVE/PUP LIST (3) Cowart, Byron	TE LB LB K WR DL RB	6-2 6-2 6-1 5-10 6-3 5-10 HT	250 242 196 190 250 205 <b>R</b> <b>WT</b> 300 235 215	11/17/1995 8/16/1998 4/19/1997 4/19/1995 2/3/1992 ESERVE/PUP L BORN 5/20/1996 11/18/1996 8/8/1996	5 R 2 3 8 IST (3) YR 3 2 3	Michigan Navy Michigan Wisconsin  COLLEGE  Maryland Missouri Auburn	Hinsevilla, Ga. Rockford, Mich. Clarsville, Tenn. Jefferson Hills, Pa. Ft. Lauderdale, Fla. H.S. HOMETOWN Tampa, Fla.
31 44 52 46 3 19 50 28 # RESER 99 59 4	Jones, Jonathan Keene, Dalton Langi, Harvey McMillan, Raekwon Nordin, Quinn Perry, Malcolm Winovich, Chase White, James  NAME VE/PUP LIST (3) Cowart, Byron Hall, Terez Stidham, Jarrett	TE LB LB K WR DL RB  POS  DL LB QB	6-2 6-2 6-1 5-10 6-3 5-10 HT 6-3 6-2 6-3	250 242 196 190 250 205 <b>R</b> <b>WT</b> 300 235 215	11/17/1995 8/16/1998 4/19/1999 4/19/1995 2/3/1992 ESERVE/PUP L BORN 5/20/1996 11/18/1996 8/8/1996	5 R 2 3 8 IST (3) YR 3 2 3	Michigan Navy Michigan Wisconsin  COLLEGE  Maryland Missouri Auburn URY (2)	Hinsevilla, Ga. Rockford, Mich. Clarsville, Tenn. Jefferson Hills, Pa. Ft. Lauderdale, Fla.  H.S. HOMETOWN  Tampa, Fla. Lithonia, Ga. Stephenville, Texas
31 44 52 46 3 19 50 28 # RESER 99 59 4	Jones, Jonathan Keene, Dalton Langi, Harvey McMillan, Raekwon Nordin, Quinn Perry, Malcolm Winovich, Chase White, James NAME IVE/PUP LIST (3) Cowart, Byron Hall, Terez Stidham, Jarrett	TE LB LB K WR DL RB  POS	6-2 6-2 6-1 5-10 6-3 5-10 HT	250 242 196 190 250 205 <b>R</b> <b>WT</b> 300 235 215	11/17/1995 8/16/1998 4/19/1997 4/19/1995 2/3/1992 ESERVE/PUP L BORN 5/20/1996 11/18/1996 8/8/1996	5 R 2 3 8 IST (3) YR 3 2 3	Michigan Navy Michigan Wisconsin  COLLEGE  Maryland Missouri Auburn	Hinsevilla, Ga. Rockford, Mich. Clarsville, Tenn. Jefferson Hills, Pa. Ft. Lauderdale, Fla.  H.S. HOMETOWN  Tampa, Fla. Lithonia, Ga.
31 44 52 46 3 19 50 28 # RESER 99 59 4	Jones, Jonathan Keene, Dalton Langi, Harvey McMillan, Raekwon Nordin, Quinn Perry, Malcolm Winovich, Chase White, James  NAME VE/PUP LIST (3) Cowart, Byron Hall, Terez Stidham, Jarrett	TE LB LB K WR DL RB  POS  DL LB QB	6-2 6-2 6-1 5-10 6-3 5-10 HT 6-3 6-2 6-3	250 242 196 190 250 205 <b>R</b> <b>WT</b> 300 235 215	11/17/1995 8/16/1998 4/19/1999 4/19/1995 2/3/1992 ESERVE/PUP L BORN 5/20/1996 11/18/1996 8/8/1996	5 R 2 3 8 IST (3) YR 3 2 3	Michigan Navy Michigan Wisconsin  COLLEGE  Maryland Missouri Auburn URY (2)	Hinsevilla, Ga. Rockford, Mich. Clarsville, Tenn. Jefferson Hills, Pa. Ft. Lauderdale, Fla.  H.S. HOMETOWN  Tampa, Fla. Lithonia, Ga. Stephenville, Texas



# How The Patriots Were Built

	•			
UPDATED	: November 9, 2021			
<u>YEAR</u> 2008	DRAFTEES (22) Matthew Slater (5)	VETERAN FREE AGENTS (20)	WAIVERS (0) / <u>TRADES (2)</u>	ROOKIE AND FIRST-YEAR <u>FREE AGENTS (8)</u>
2010	Devin McCourty (1)			
2012	Dont'a Hightower (1b)			
2015	Shaq Mason (4c) Joe Cardona (5)			David Andrews (fa) Brandon King (fa)
2016				
2017	Destrick Wiss In (4)	Laurence Con (7) (CD)		
2017	Deatrich Wise Jr. (4)	Lawrence Guy (7) (GB)		
2018	Isaiah Wynn (1a) Ja'Whaun Bentley (5)			J.C. Jackson (fa)
2019	N'Keal Harry (1) Joejuan Williams (2) Damien Harris (3b) Yodny Cajuste (3c) Jake Bailey (5b)	Justin Bethel (6) (ARI) Brandon Bolden (fa) (NE)		Jakob Johnson (fa) Jakobi Meyers (fa) Gunner Olszewski (fa)
2020	Kyle Dugger (2a) Josh Uche (2b) Devin Asiasi (3b) Mike Onwenu (6a) Justin Herron (6b)	Carl Davis (3) (BAL) Cody Davis (fa) (STL) Nick Folk (6) (DAL) Brian Hoyer (fa) (NE) Adrian Phillips (fa) (SD)		Myles Bryant (fa) J.J. Taylor (fa)
2021	Mac Jones (1) Christian Barmore (2) Ronnie Perkins (3) Rhamondre Stevenson (4)	Nelson Agholor (1) (PHI) Kendrick Bourne (fa) (SF) Jamie Collins Sr. (2) (NE) Davon Godchaux (5) (MIA) Hunter Henry (2) (LAC) Matthew Judon (5) (BAL) Ted Karras (6) (NE) Jalen Mills (7) (PHI) Calvin Munson (fa) (NYG) Jahlani Tavai (2) (DET) Jonnu Smith (3) (TEN) Kyle Van Noy (2) (DET)	Yasir Durant (fa) (tr-KC) Shaun Wade (5) (tr-BAL)	
NOTE: Team in parenthesis is the player's original team  (#) – indicates round drafted  (fa) – indicates non-drafted free agents			RESERVE/PUP LIST Byron Cowart (5a) Terez Hall (fa) Jarrett Stidham (4b)  RESERVE/NFI LIST	RESERVE/INJURED  Henry Anderson (3) (IND) Trent Brown (7) (tr-LV) Troy Fumagalli (5) (DEN) Anfernee Jennings (3a) Jonathan Jones (fa) Dalton Keene (3c) Harvey Langi (fa) (NE) Raekwon McMillan (2) (MIA) Quinn Nordin (fa)
			Cameron McGrone (5) Joshuah Bledsoe (6a)	Malcolm Perry (7) CW (MIA) Chase Winovich (3a) James White (4b)



### **Unofficial depth chart compiled by Patriots Media Relations**

n		-	N	ra	
•			IV.	<b>►</b> 1	

WK:	15 Nelson Agnolor	80 Gunner Olszewski	18 Matthew Slater
LT:	76 Isaiah Wynn	75 Justin Herron	72 Yodny Cajuste

**LG:** 67 Ted Karras 71 Mike Onwenu

C: 60 David Andrews 67 Ted Karras

**RG:** 69 Shaq Mason 67 Ted Karras

RT:71 Mike Onwenu75 Justin Herron70 Yasir DurantTE:85 Hunter HenryOR81 Jonnu Smith86 Devin Asiasi

WR: 16 Jakobi Meyers 84 Kendrick Bourne 1 N'Keal Harry

**QB:** <u>10 Mac Jones</u> 5 Brian Hoyer

**RB:** 37 Damien Harris 25 Brandon Bolden 42 J.J. Taylor

**RB:** 47 Jakob Johnson (FB) 38 Rhamondre Stevenson

### **DEFENSE**

**LE:** 91 Deatrich Wise Jr. 98 Carl Davis**DL:** 92 Davon Godchaux 98 Carl Davis

**RE:** 93 Lawrence Guy 90 Christian Barmore

**LB:** 9 Matthew Judon 58 Jamie Collins Sr. 43 Calvin Munson

36 Brandon King

**LB:** 54 Dont'a Hightower 55 Josh Uche <u>51</u> Ronnie Perkins

**LB:** 8 Ja'Whaun Bentley 53 Kyle Van Noy 48 Jahlani Tavai

**DB:** 23 Kyle Dugger 33 Joejuan Williams

LCB: 27 J.C. Jackson 41 Myles Bryant <u>26 Shaun Wade</u>

**RCB:** 2 Jalen Mills 33 Joejuan Williams

S: 21 Adrian Phillips 23 Kyle Dugger

S: 32 Devin McCourty 29 Justin Bethel 22 Cody Davis

### SPECIAL TEAMS

**K:** 6 Nick Folk 7 Jake Bailey

**P:** 7 Jake Bailey 6 Nick Folk

**H:** 7 Jake Bailey 80 Gunner Olszewski

PR: 80 Gunner Olszewski 42 J.J. Taylor 16 Jakobi Meyers
KR: 80 Gunner Olszewski 25 Brandon Bolden 42 J.J. Taylor

LS: 49 Joe Cardona

### **PRONUNICATION GUIDE**

**Nelson Agholor** AGG-uh-lore Matthew Judon Devin Asiasi AH-see AH-see **Ted Karras** ja-WHAN Jalen Mills Ja'Whaun Bentley YAHD-nee kuh-JUST Gunner Olszewski Yodny Cajuste car-DOAN-a Joe Cardona Mike Onwenu Yasir Durant YAH-seer Jonnu Smith Davon Godchaux duh-VAHN GOD-chaw Rhamondre Stevenson day-MEE-en Damien Harris Jahlani Tavai N'Keal Harry nuh-KEEL Josh Uche her-RON Joejuan Williams Justin Herron Dont'a Hightower don-TAY Deatrich Wise Jr. Jakob Johnson YAH-kob Isaiah Wynn

Ted Karras CARE-us
Jalen Mills JAY-lin
Gunner Olszewski O-sheh-ski
Mike Onwenu oh-WHEN-new
Jonnu Smith JAH-new
Rhamondre Stevenson ruh-MON-dray
Jahlani Tavai ja-LAN-EE TAH-vay-ya
Josh Uche OO-chay
Joejuan Williams joe-WAHN
Deatrich Wise Jr. DEE-tritch
Isaiah Wynn eye-ZAY-ah WIN

JOO-don



# **2021 TRANSACTIONS**

	13	
	~	
UPDATED: N	OVEMBER 9, 2021	
JANUARY 202		
	Aguayo, Roberto	Signed to a future contract
	Dolegala, Jake Murray, Bill	Signed to a future contract Signed to a future contract
1/4/2021	Downolds Doss	Signed to a future contract
1/4/2021	Rohrwasser, Justin	Signed to a future contract
1/4/2021	Ross, D'Angelo	Signed to a future contract
	Smith, Devin	Signed to a future contract
	Thurman, Nick Wilkerson, Kristian	Signed to a future contract
	Zuber, Isaiah	Signed to a future contract Signed to a future contract
	Pinckney, Michael	Signed to a future contract
		<b>,</b>
MARCH 2021 3/18/2021	Brown, Trent	Acquired via Trade (Las Vegas)
3/18/2021	Cannon, Marcus	Traded to Houston
	Allen, Beau	Released
	Lee, Marqise	Released
	Izzo, Ryan	Traded to Houston
3/19/2021	Adams, Montravius	Signed
	Agholor, Nelson	Signed
	Anderson, Henry	Signed
	Bourne, Kendrick Henry, Hunter	Signed Signed
		Signed
3/19/2021	Judon, Matthew Karras, Ted	Signed
	McMillan, Raekwon	Signed
	Mills, Jalen	Signed
	Smith, Jonnu	Signed
	Van Noy, Kyle	Signed
3/19/2021	Davis, Cody Wise Jr., Deatrich	Re-signed Re-signed
	Chung, Patrick	Placed on Reserve/Retired List
3/22/2021	Andrews, David	Re-signed
3/23/2021	Folk, Nick Godchaux, Davon	Re-signed
3/23/2021	Godchaux, Davon	Signed
	Maluia, Cassh	Released
	Pinckney, Michael Rohrwasser, Justin	Released Released
	Reynolds, LaRoy	Signed
	Johnson, Jakob	Re-signed
3/25/2021	White, James	Re-signed
3/30/2021	Guy, Lawrence	Re-signed
ADDTI 2024		
4/7/2021	Woodard, Dustin	Reinstated from Reserve/Retired
	Reynolds, Ross	Released
	Edelman, Julian	Retired
	Barnett, Michael	Released
4/16/2021	Jackson, J.C.	Re-signed
4/10/2021	Woodard, Dustin	Released
	Jones, Mac Dolegala, Jake	Drafted
	Barmore, Christian	Released Drafted
4/30/2021		Drafted
MAY 2021 5/1/2021	Stevenson, Rhamondre	Drafted
	McGrone, Cameron	Drafted
5/1/2021	Bledsoe, Joshuah	Drafted
	Sherman, Will	Drafted
	Nixon, Tre	Drafted
5/6/2021	Nordin, Quinn Langi, Harvey	Signed Signed
	Sherman, Will	Signed/Draft Choice
5/11/2021		Signed/Draft Choice
	McGrone, Cameron	Signed/Draft Choice
5/17/2021	Ferentz, James	Signed
5/17/2021	Redmond, Alex	Signed
5/18/2021	Hoyer, Brian	Signed
5/18/2021	Bledsoe, Joshuah	Signed/Draft Choice
	Toran, Najee Stevenson, Rhamondre	Released
	Farnsworth, Wes	Signed/Draft Choice Signed
5/21/2021	Colbert, Adrian	Signed
	Gaffney, Tyler	Signed
5/27/2021	Fumagalli, Troy	Signed
	Reynolds, LaRoy	Released
	Vitale, Danny	Released
JUNE 2021		6
	Hall, Marvin	Signed
	Aguayo, Roberto Farnsworth, Wes	Released Released
	Prince, R.J.	Signed
	Ross, Devin	Signed
JULY 2021		

	Agricior, Neisori	Signed
	Anderson, Henry	Signed
3/19/2021	Bourne, Kendrick	Signed
3/19/2021	Henry, Hunter Judon, Matthew Karras, Ted	Signed
3/19/2021	Judon, Matthew	Signed
3/19/2021	Karras, Ted	Signed
3/19/2021	McMillan, Raekwon	Signed
3/19/2021		Signed
	Smith, Jonnu	Signed
3/19/2021	Ver New Kode	
3/19/2021	Van Noy, Kyle	Signed
	Davis, Cody	Re-signed
3/19/2021	Wise Jr., Deatrich	Re-signed
3/22/2021	Chung, Patrick	Placed on Reserve/Retired List
3/22/2021	Andrews, David Folk, Nick	Re-signed
3/23/2021	Folk. Nick	Re-signed
3/23/2021	Godchaux, Davon	Signed
		Released
	Maluia, Cassh	
	Pinckney, Michael	Released
3/23/2021	Rohrwasser, Justin	Released
3/24/2021	Reynolds, LaRoy	Signed
3/25/2021	Johnson, Jakob	Re-signed
3/25/2021	Johnson, Jakob White, James	Re-signed
	Guy, Lawrence	Re-signed
	•	•
PRIL 2021		
	Woodard, Dustin	Dainstated from Dason o / Datirod
		Reinstated from Reserve/Retired
	Reynolds, Ross	Released
4/12/2021	Edelman, Julian	Retired
4/12/2021	Barnett, Michael Jackson, J.C. Woodard, Dustin	Released
4/16/2021	Jackson, J.C.	Re-signed
4/16/2021	Woodard, Dustin	Released
4/29/2021	lones. Mac	Drafted
4/30/2021	Dolegala Take	Released
4/30/2021	Jones, Mac Dolegala, Jake Barmore, Christian	Drafted
4/20/2021	Darriore, Critistian	
4/30/2021	Perkins, Ronnie	Drafted
AY 2021		
5/1/2021	Stevenson, Rhamondre	Drafted
5/1/2021	McGrone, Cameron	Drafted
5/1/2021	McGrone, Cameron Bledsoe, Joshuah	Drafted
5/1/2021	Sherman, Will	Drafted
	Nixon, Tre	Drafted
5/6/2021	Nordin Ouinn	Signed
5/10/2021	Nordin, Quinn Langi, Harvey Sherman, Will	Signed
5/10/2021	Character Will	
5/11/2021	Snerman, Will	Signed/Draft Choice
5/11/2021		Signed/Draft Choice
5/14/2021	McGrone, Cameron	Signed/Draft Choice
5/17/2021	Ferentz, James	Signed
5/17/2021	Redmond, Alex	Signed
5/18/2021	Ferentz, James Redmond, Alex Hoyer, Brian	Signed
5/18/2021	Bledsoe, Joshuah	Signed/Draft Choice
5/18/2021	Toran, Najee	Released
5/19/2021	Stevenson, Rhamondre	Signed/Draft Choice
5/20/2021	Farnsworth, Wes	Signed
	Farnsworth, Wes Colbert, Adrian	Signed
	Gaffney, Tyler	Signed
5/27/2021	Fumagalli, Troy	Signed
	Reynolds, LaRoy	Released
	Vitale, Danny	Released
	. ,	
INE 2021		
	Hall, Marvin	Signed
6/17/2021	Aguaria Roberto	
0/1//2021	Aguayo, Roberto Farnsworth, Wes	Released
6/1//2021	Farnswortn, wes	Released
	Prince, R.J.	Signed
6/21/2021	Ross, Devin	Signed
ILY 2021		
	Jones, Mac	Signed/Draft Choice
	Jones, Mac Perkins, Ronnie	
7/6/2021 7/20/2021	Jones, Mac Perkins, Ronnie Barmore, Christian	Signed/Draft Choice
7/6/2021 7/20/2021 7/21/2021	Barmore, Christian	Signed/Draft Choice Signed/Draft Choice
7/6/2021 7/20/2021 7/21/2021 7/23/2021	Barmore, Christian Wells, David	Signed/Draft Choice Signed/Draft Choice Signed
7/6/2021 7/20/2021 7/21/2021 7/23/2021	Barmore, Christian Wells, David	Signed/Draft Choice Signed/Draft Choice Signed Released
7/6/2021 7/20/2021 7/21/2021 7/23/2021 7/27/2021 7/29/2021	Barmore, Christian Wells, David Smith, Devin Dolegala, Jake	Signed/Draft Choice Signed/Draft Choice Signed Released Claimed off Waivers (GB)
7/6/2021 7/20/2021 7/21/2021 7/23/2021 7/27/2021 7/29/2021	Barmore, Christian Wells, David	Signed/Draft Choice Signed/Draft Choice Signed Released
7/6/2021 7/20/2021 7/21/2021 7/23/2021 7/27/2021 7/29/2021 7/30/2021	Barmore, Christian Wells, David Smith, Devin Dolegala, Jake Hawkins, Jerald	Signed/Draft Choice Signed/Draft Choice Signed Released Claimed off Waivers (GB)
7/6/2021 7/20/2021 7/21/2021 7/23/2021 7/27/2021 7/29/2021	Barmore, Christian Wells, David Smith, Devin Dolegala, Jake Hawkins, Jerald	Signed/Draft Choice Signed/Draft Choice Signed Released Claimed off Waivers (GB)
7/6/2021 7/20/2021 7/21/2021 7/23/2021 7/27/2021 7/29/2021 7/30/2021	Barmore, Christian Wells, David Smith, Devin Dolegala, Jake Hawkins, Jerald	Signed/Draft Choice Signed/Draft Choice Signed Released Claimed off Waivers (GB)
7/6/2021 7/20/2021 7/21/2021 7/23/2021 7/27/2021 7/29/2021 7/30/2021 JGUST 2021 8/7/2021	Barmore, Christian Wells, David Smith, Devin Dolegala, Jake Hawkins, Jerald  Maluia, Cassh	Signed/Draft Choice Signed/Draft Choice Signed Released Claimed off Waivers (GB) Signed
7/6/2021 7/20/2021 7/21/2021 7/23/2021 7/27/2021 7/29/2021 7/30/2021 JGUST 2021 8/7/2021 8/7/2021	Barmore, Christian Wells, David Smith, Devin Dolegala, Jake Hawkins, Jerald  Maluia, Cassh Keene, Dalton	Signed/Draft Choice Signed/Draft Choice Signed Released Claimed off Waivers (GB) Signed Signed Placed on Reserve/Injured
7/6/2021 7/20/2021 7/21/2021 7/23/2021 7/27/2021 7/29/2021 7/30/2021 JGUST 2021 8/7/2021 8/7/2021	Barmore, Christian Wells, David Smith, Devin Dolegala, Jake Hawkins, Jerald  Maluia, Cassh Keene, Dalton McMillan, Raekwon	Signed/Draft Choice Signed/Draft Choice Signed Released Claimed off Waivers (GB) Signed Signed Placed on Reserve/Injured Placed on Reserve/Injured
7/6/2021 7/20/2021 7/21/2021 7/23/2021 7/27/2021 7/29/2021 7/30/2021 JGUST 2021 8/7/2021 8/7/2021	Barmore, Christian Wells, David Smith, Devin Dolegala, Jake Hawkins, Jerald  Maluia, Cassh Keene, Dalton	Signed/Draft Choice Signed/Draft Choice Signed Released Claimed off Waivers (GB) Signed Signed Placed on Reserve/Injured

AUGUST 202	21	
8/9/2021	Khoury, Brian	Signed
8/10/2021	Gant, Malik	Signed
8/10/2021	Gaffney, Tyler	Released
8/15/2021	Berry, Rashod	Released
8/15/2021	Hawkins, Jerald	Released
8/15/2021	Wells, David	Released
8/17/2021	Hall, Marvin	Placed on Reserve/Injured
8/18/2021	Fumagalli, Troy	Placed on Reserve/Injured
8/24/2021	Gant, Malik	Released
8/24/2021	Khoury, Brian	Released
8/24/2021	Maluia, Cassh	Released
8/24/2021	Prince, R.J.	Released
8/24/2021	Ross, Devin	Released
8/24/2021	Martin, Marcus	Released
8/24/2021	Warring, Kahale	Claimed off Waivers (Houston)
8/25/2021	Michel, Sony	Traded to LA Rams
8/25/2021	Hall, Marvin	Waived from Reserve/Injured
8/26/2021	Wade, Shaun	Acquired via Trade (Baltimore)
8/27/2021	Warring, Kahale	Released
8/31/2021	Adams, Montravius	Released
8/31/2021	Bower, Tashawn	Released
8/31/2021	Bryant, Myles	Released
8/31/2021	Colbert, Adrian	Released
8/31/2021	Cunningham, Korey	Released
8/31/2021	Ferentz, James	Released
8/31/2021	Folk, Nick	Released
8/31/2021	Hoyer, Brian	Released
8/31/2021	Jackson, Michael	Released
8/31/2021	LaCosse, Matt	Released
8/31/2021	Murray, Bill	Released
8/31/2021	Newton, Cam	Released
8/31/2021	Nixon, Tre	Released
8/31/2021	Redmond, Alex	Released
8/31/2021	Ross, D'Angelo	Released
8/31/2021	Sherman, Will	Released
8/31/2021	Spence, Akeem	Released
8/31/2021	Thurman, Nick	Released
8/31/2021	Virgin, Dee	Released
8/31/2021	Wilkerson, Kristian	Released
8/31/2021	Zuber, Isaiah	Released
8/31/2021	Cowart, Byron	Placed on Reserve/PUP List
8/31/2021	Gilmore, Stephon	Placed on Reserve/PUP List
8/31/2021	Hall, Terez	Placed on Reserve/PUP List
8/31/2021	Stidham, Jarrett	Placed on Reserve/PUP List
8/31/2021	Jennings, Anfernee	Placed on Reserve/Injured
8/31/2021	Bledsoe, Joshuah	Placed Reserve/NFI List
8/31/2021	McGrone, Cameron	Placed on Reserve/NFI List
8/31/2021	Durant, Yasir	Acquired via Trade (KC)
SEPTEMBER	2021	

PTEMBER 2	2021	
9/1/2021	Thurman, Nick	Placed on Reserve/Injured
9/1/2021	Bower, Tashawn	Signed to the practice squad
9/1/2021	Bryant, Myles	Signed to the practice squad
9/1/2021	Ferentz, James	Signed to the practice squad
9/1/2021	Folk, Nick	Signed to the practice squad
9/1/2021	Hoyer, Brian	Signed to the practice squad
9/1/2021	LaCosse, Matt	Signed to the practice squad
9/1/2021	Murray, Bill	Signed to the practice squad
9/1/2021	Nixon, Tre	Signed to the practice squad
9/1/2021	Redmond, Alex	Signed to the practice squad
9/1/2021	Ross, D'Angelo	Signed to the practice squad
9/1/2021	Sherman, Will	Signed to the practice squad
9/1/2021	Wilkerson, Kristian	Signed to the practice squad
9/2/2021	Perry, Malcolm	Claimed off Waivers (Miami)
9/2/2021	Harry, N'Keal	Placed on Reserve/Injured
9/2/2021	Gilbert, Garrett	Signed to the practice squad
9/2/2021	Mason, Ben	Signed to the practice squad
9/2/2021	Tavai, Jahlani	Signed to the practice squad
9/3/2021	Thurman, Nick	Released from Reserve/Injured
9/5/2021	Ekuale, Daniel	Signed to the practice squad
/11/2021	Folk, Nick	Elevated to the active roster
/11/2021	Hoyer, Brian	Elevated to the active roster
/11/2021	Perry, Malcolm	Placed on Reserve/Injured
/13/2021	Folk, Nick	Reverted back to the practice squad
/13/2021	Hoyer, Brian	Reverted back to the practice squad
/18/2021	Hoyer, Brian	Signed from the practice squad
/18/2021	Nordin, Quinn	Placed on Reserve/Injured
/18/2021	Folk, Nick	Elevated to the active roster
/18/2021	Bower, Tashawn	Elevated to the active roster
/19/2021	Bower, Tashawn	Reverted back to the practice squad
/19/2021	Folk, Nick	Reverted back to the practice squad
/21/2021	Folk, Nick	Signed from the practice squad
/21/2021	Jackson, Drake	Signed to the practice squad
/22/2021	Eldrenkamp, Jake	Signed to the practice squad
/25/2021	Tavai, Jahlani	Eleavted to the active roster
/25/2021	Eldrenkamp, Jake	Released from the practice squad
/27/2021	Tavai, Jahlani	Reverted back to the practice squad

OCTOBER 20	121	
10/1/2021	White, James	Placed on Reserve/Injured
	,	
10/2/2021	Harry, N'Keal	Activated to the 53-man roster
10/2/2021	Bryant, Myles	Elevated to the active roster
10/2/2021	Tavai, Jahlani	Elevated to the active roster
10/4/2021	Bryant, Myles	Reverted back to the practice squad
10/4/2021	Tavai, Jahlani	Reverted back to the practice squad
10/6/2021	Gilmore, Stephon	Traded to Carolina
10/6/2021	Collins Sr., Jamie	Signed
10/6/2021	Benton, Elijah	Signed to the practice squad
10/6/2021	Anderson, Henry	Placed on Reserve/Injured
10/9/2021	Brown, Trent	Placed on Reserve/Injured
10/9/2021	Bryant, Myles	Elevated to the active roster
10/9/2021	Ferentz, James	Elevated to the active roster



# **2021 TRANSACTIONS**

### OCTOBER 2021 (continued)

10/9/2021 10/9/2021	Redmond, Alex Sherman, Alex	Elayted to the active roster Flayted to the active roster
10/9/2021	Bryant, Myles	Reverted back to the practice squad
10/11/2021	Ferentz, James	Reverted back to the practice squad
10/11/2021	Redmond, Alex	Reverted back to the practice squad
10/11/2021	Sherman, Alex	Reverted back to the practice squad
10/13/2021	Tavai, Jahlani	Signed from the practice squad
10/13/2021	Davis, Sean	Signed to the practice squad
10/16/2021	Ferentz, James	Elayted to the active roster
10/18/2021	Ferentz, James	Reverted back to the practice squad
10/19/2021	Bryant, Myles	Signed from the practice squad
10/19/2021	Winovich, Myles	Placed on Reserve/Injured
10/19/2021	Patterson, Riley	Signed to the practice squad
10/23/2021	Jones, Jonathan	Placed on Reserve/Injured
10/23/2021	Ekuale, Daniel	Elavted to the active roster
10/23/2021	Ferentz, James	Elayted to the active roster
10/24/2021	Ekuale, Daniel	Reverted back to the practice squad
10/24/2021	Ferentz, James	Reverted back to the practice squad
10/26/2021	Langi, Harvey	Placed on Reserve/Injured
10/26/2021	Benton, Elijah	Released from the practice squad
10/27/2021	Ferentz, James	Signed from the practice squad
10/27/2021	Munson, Calvin	Signed from the Miami practice squad
10/27/2021	Bausby, De'Vante	Signed to the practice squad
10/7/2021	Poole, Brain	Signed to the practice squad
10/30/2021	Ekuale, Daniel	Elayted to the active roster

### NOVEMBER 202:

VENDER 2	021	
11/2/2021	Ekuale, Daniel	Reverted back to the practice squ
11/6/2021	Wilkerson, Kristian	Elevated to the active roster
11/8/2021	Wilkerson, Kristian	Reverted back to the practice squ
11/9/2021	Ferentz, James	Released
11/9/2021	Jackson, Drake	Released from the practice squad
11/9/2021	Mason, Ben	Released from the practice squad

### **SERIES HISTORY**

The Patriots and Browns will meet for the 26th time overall, including one postseason meeting, when the clubs square off on Sunday.

The teams will be playing against each other for the first time since a 27-13 New England victory at Gillette Stadium on Oct. 27, 2019.

Cleveland leads the all-time series with a 13-12 mark, including the one postseason game when the Bill Belichick-led Browns claimed a 20-13 victory over the Patriots on New Year's Day, 1995, in a Wild Card Playoff game at Cleveland's Municipal Stadium. The regular season series is tied at 12-12.

The Patriots are 7-5 all-time against the Browns in games played in New England, including 4-0 at Gillette Stadium. The Patriots have won six straight over the Browns.

### **REGULAR SEASON • PATRIOTS 12. BROWNS 12**

REGULAR SEASON • PATRIOTS 12, BROWNS 12					
DATE	RESULT	SCORE	H/A	STADIUM	
11/21/71	L	7-27	Α	Cleveland Municipal	
11/10/74	L	14-21	Н	Schaefer Stadium	
09/26/77	L OT	27-30	Α	Cleveland Municipal	
09/07/80	W	34-17	Н	Schaefer Stadium	
11/21/82	L	7-10	Α	Cleveland Municipal	
11/20/83	L	0-30	Н	Sullivan Stadium	
10/07/84	W	17-16	Α	Cleveland Municipal	
10/06/85	L	20-24	Α	Cleveland Municipal	
10/04/87	L	10-20	Н	Sullivan Stadium	
09/08/91	L	0-20	Н	Foxboro Stadium	
10/25/92	L	17-19	Н	Foxboro Stadium	
12/19/93	W	20-17	Α	Cleveland Municipal	
11/06/94	L	6-13	Α	Cleveland Municipal	
09/03/95	W	17-14	Н	Foxboro Stadium	
10/03/99	W	19-7	Α	Cleveland Browns	
11/12/00	L	11-19	Α	Cleveland Browns	
12/09/01	W	27-16	Н	Foxboro Stadium	
10/26/03	W	9-3	Н	Gillette Stadium	
12/05/04	W	42-15	Α	Cleveland Browns	
10/07/07	W	34-17	Н	Gillette Stadium	
11/07/10	L	14-34	Α	Cleveland Browns	
12/08/13	W	27-26	Н	Gillette Stadium	
10/09/16	W	33-13	Α	FirstEnergy Stadium	
10/27/19	W	27-13	Н	Gillette Stadium	

### **POSTSEASON • BROWNS 1, PATRIOTS 0**

DATE	RESULT	SCORE	H/A	STADIUM
01/01/95	L	13-20	Α	Cleveland Municipal

### SERIES BREAKDOWN (INCLUDING PLAYOFFS)

Overall Record	12-13
Record in New England	7-5
Schaefer/Sullivan/Foxboro Stadium	3-5
Gillette Stadium	4-0
Record in Cleveland	5-8
Cleveland Municipal Stadium	2-6
Cleveland Browns/FirstEnergy Stadium	3-2
Bill Belichick vs. Cleveland	7-2

### **BELICHICK IN CLEVELAND**

Patriots Head Coach Bill Belichick was the head coach of the Cleveland Browns for five seasons from 1991-95. Belichick took over with the Browns coming off of what was their worst season in franchise history, a 3-13 campaign in 1990. By 1994, Belichick had coached the Browns to an 11-5 record and a playoff berth. The Browns' 11 victories in 1994 are tied for the second highest single-season win total in the history of the franchise, and their playoff victory over the Patriots in the wild card round that season stands as the franchise's most recent playoff win. In 1994, the Browns allowed just 204 points – the fewest points allowed in the NFL that season and the fewest points allowed by a defense coached by Belichick.

### TALE OF THE TAPE

2021 Regular Season	New England	Cleveland
Record	5-4	5-4
Divisional Standings	2nd	3rdT
Total Yards Gained	3,110	3,421
Total Offense (Rank)	345.6 (19)	380.1 (11)
Rush Offense	106.8 (19)	160.2 (2)
Pass Offense	238.8 (15)	219.9 (25)
Points Per Game	25.6 (10)	24.9 (13)
Total Yards Allowed	3,063	2,787
Total Defense (Rank)	340.3 (9)	309.7 (3)
Rush Defense	108.9 (14)	84.8 (3)
Pass Defense	231.4 (11)	224.9 (9)
Points Allowed/Game	18.9 (4)	21.8 (10T)
Possession Avg.	30:16	32:06
Sacks Allowed/Yards Lost	17/135	25/143
Sacks Made/Yards	19/131	27/179
Total Touchdowns Scored	24	26
Penalties Against/Yards	52/479	64/602
Punts/Avg.	30/44.7	27/44.6
Turnover Differential	+2 (12T)	O (17T)

### LAST REGULAR SEASON MEETING: PATRIOTS 27, BROWNS 13

### **OCTOBER 27, 2019 • GILLETTE STADIUM**

	1	2	3	4	Score
Cleveland	0	7	3	3	13
New England	17	0	7	3	27

### **SCORING SUMMARY**

### First Quarter:

NE: M.Nugent 20 yd. Field Goal (12-71, 5:53)

NE: D.Hightower 26 yd. fumble return (M.Nugent kick)

NE: J.Edelman 8 yd. pass from T.Brady (M.Nugent kick) (2-11, 0:44)

### **Second Quarter**

CLE: D.Harris 21 yd. pass from B.Mayfield (A.Seibert kick) (6-54, 3:28)

### **Third Quarter**

CLE: A.Seibert 38 yd. Field Goal (12-55, 6:23)

NE: J.Edelman 14 yd. pass from T.Brady (M.Nugent kick) (7-84, 2:26)

### **Fourth Quarter**

NE: M.Nugent 29 yd. Field Goal (11-62, 5:27) CLE: A.Seibert 47 yd. Field Goal (7-47, 1:34)

TEAM STATISTICS	CLE	NE
First Downs	15	19
Rushes-Yds (Net)	22-159	27-79
Passing Yds (Net)	151	239
Passes Comp-Att-Int	31-20-1	36-20-0
Total Offense Plays-Yds	58-310	66-318
Fumble Returns-Yards	0-0	2-26
Punt Returns-Yards	2-1	1-8
Kickoff Returns-Yards	2-46	2-42
Interception Returns-Yards	0-0	1-5
Punts (Number-Avg)	4-44.5	5-45.4
Fumbles-Lost	3-2	0-0
Penalties-Yards	13-85	4-32
Possession Time	27:45	32:15
Third-Down Conversions	3-12	5-16
Fourth-Down Conversions	0-1	2-2
Red-Zone Scores-Chances	0-1	2-6
Sacks By: Number-Yards	3-20	5-43

Attendance: 65,878

**RUSHING: CLE-**N.Chubb 20-131, B.Mayfield 1-18, D.Hilliard 1-10. **NE** -S.Michel 21-74, R.Burkhead 3-4, J.White 2-4, J.Edelman 1-(-3).

**PASSING: CLE** - B.Mayfield 31-20-194 1 TD/1 INT. **NE** -T.Brady 36-20-259 2 TD/0 INT.

**RECEIVING:** CLE - J.Landry 5-65, O.Beckham 5-52, D.Hilliard 4-24, D.Harris 2-33, A.Callaway 2-11, N.Chubb 1-7, R.Higgins 1-2. **NE** -J.Edelman 8-78, J.White 4-75, P.Dorsett 3-43, M.Sanu 2-23, B.Watson 1-26, J.Meyers 1-5.





# **PATRIOTS** VS. CLEVELAND BROWNS

### **CONNECTIONS**

### ORMER COLLEGE TEAMMATES

NE DT Christian Barmore	(2018-20)*
NE RB Damien Harris	(2015-18)*
NE LB Dont'a Hightower	(2008-12)*
NE LB Anfernee Jennings	(2015-19)*
NE RBC Vinnie Sunseri	(2011-13)*
NE QB Mac Jones	(2018-20)*
CLE DB Ronnie Harrison Jr.	(2015-17)*
CLE LB Mack Wilson	(2016-18)*
CLE OT Jedrick Wills Jr.	(2017-19)*

NE NE	DLC DeMarcus Covington	(2012)
CLE	DLC DeMarcus Covington OT Chris Hubbard	(2009-12)

NE CLE	RB J.J. Taylor E LB Tony Fields II	(2016-19) (2017-19)
	TE Hunter Henry DE Deatrich Wise Jr.	(2013-15) (2012-16)

ME QB Jarrett Stidham	(2017-18)
NE QB Jarrett Stidham CLE WR Anthony Schwartz	(2018-20)

(2015-18)

(2016-18)

CLE OL Hjalte Froholdt

	NE	QB Jarrett Stidham	(2015)
PI	CLE	QB Jarrett Stidham DT Andrew Billings	(2013-15)

P	NE	Asst. OLC	Billy Yates Zach Dunn	(2016-17)
4	CLE	Def. Asst.	Zach Dunn	(2014-18)

NE	LB Harvey Langi	(2014-16)	
CLE	LB Sione Takitaki	(2014-18)	

N	IE (	C David Andrews	(2011-14)	)
	IE (	OL Isaiah Wynn	(2014-17)	)
	LE I	OL Isaiah Wynn RB Nick Chubb	(2014-17)	)
(	LE I	DB Richard LeCount	e (2017-20)	j

NE OL Ted Karras	(2011-15)
CLE K Chase McLaughlin	(2015-18)

M	NE NF	DT Byron Cowart DB J.C. Jackson OG Michael Dunn	(2015-18) (2016-17)
	CLE	OG Michael Dunn	(2012-17)

CLE DB Greedy Williams

NE LB Terez Hall (20	017-20) 017-19) 015-18) 018-19)
----------------------	--

\* Won National Championship

### FORMER NFL TEAMMATES





DB Justin Bethel (2018)



TE Austin Hooper (2016-19) DE Takkarist McKinley (2017-20)

DB Justin Bethel (2012-17)



RBC Stump Mitchell (2013-16)

OL James Ferentz (2015-16) QC/QBs Bo Hardegree (2014) TE Matt LaCosse (2017-19) Asst. S&C Deron Mayo (Player, 2011) OC Josh McDaniels (2009-10)



DT Malik Jackson (2012-15) RB Andy Janovich (2016-19) QB Case Keenum (2018)
Off. Asst. T.C. McCartney (2019)
STC Mike Priefer (2009-10)
DC Joe Woods (2015-18)

Sr. Football Advisor Matt Patricia (2018-20) Research & Analysis/Coaching Evan Rothstein (2012-20) Asst. OLC Billy Yates (2018-20)



LB Elijah Lee (2020)

DL Lawrence Guy (2012-13)



OC Alex Van Pelt (2012-17) C J.C. Tretter (2013-16)

QB Brian Hoyer (2015)



DE Jadeveon Clowney (2014-18) Asst. STC Doug Colman (2014-17) QB Case Keenum (2012-14)

DL Henry Anderson (2015-17) DL Carl Davis (2019) DL Lawrence Guy (2012-13) QB Brian Hoyer (2019)



GM Andrew Berry (2009-15) K Chase McLaughlin (2019) LB Anthony Walker (2017-20)

DB Cody Davis (2018-19)



S Ronnie Harrison Jr. (2018-19) DT Malik Jackson (2016-18) K Chase McLaughlin (2020) LB Malcolm Smith (2019)

TE Hunter Henry (2016-20) DB Adrian Philips (2014-19)



Dir. S&C Larry Jackson (2017) K Chase McLaughlin (2019)

DB Cody Davis (2013-17)



OG Michael Dunn (2017) DB Troy Hill (2015-20)
DB John Johnson (2017-20)
QB Case Keenum (2015-16) RB John Kelly (2018-19)

RB Brandon Bolden (2018) DT Davon Godchaux (2017-20) QC/QBC Bo Hardegree (2016-18) LB Raekwon McMillan (2018-19)



DE Joe Jackson (2016-18) WR Jarvis Landry (2014-17) PGC/WRC Chad O'Shea (2019)

TE Matt LaCosse (2015, 2017)



WR Odell Beckham Jr. (2014-18)

DL Henry Anderson (2018-20) Quality Control/QBC Bo Hardegree (2019-20) LB Harvey Langi (2018-20) Receivers Coach Mick Lombardi (2017-18)



Chief of Staff Callie Brownson (2017) OLC Bill Callahan (2008-11) K Chase McLaughlin (2020) RBC Stump Mitchell (2017-18)

WR Nelson Agholor (2015-19)^ CB Jalen Mills (2016-20)^



GM Andrew Berry (2019) Dir. of Performance Shaun Huls (2013-19) DT Malik Jackson (2019-20)

WR Kendrick Bourne (2017-20) OL Trent Brown (2015-17) QB Brian Hoyer (2017) Receivers Coach Mick Lombardi (2013-16) RBC Vinnie Sunseri (2016)



Coaching Asst. Ryan Cordell (2014-18) Coaching Asst. Ryan Cordell (2014-18)
DLC Chris Kiffin (2018-19)
LB Elijah Lee (2017-19)
Off. Asst. T.C. McCartney (2015, 2017-18)
K Chase McLaughlin (2019)
LB Malcolm Smith (2018-19)
LBC Jason Tarver (2001-10, 2015-17)
DC Joe Woods (2019)

TE Jonnu Smith (2017-20) WR Kristian Wilkerson (2020) ^ Won Super Bowl



DE Jadeveon Clowney (2020) OT Jack Conklin (2016-19)

^ Won Super Bowl





# **PATRIOTS** VS. CLEVELAND BROWNS

### **CONNECTIONS**

### FORMER COLLEGE TEAMMATES CONT.

NE	WR Jakobi Meyers	(2016-18)
CLE	Asst. S&C Josh Christovich	(2015-16)

OHIOSTRIT	NE NE	LB Raekwon McMillan CB Shaun Wade DT Tommy Togiai	(2014-16)* (2017-20)
li, Colt	CLE	DT Tommy Togiai	(2018-20)
		DB Denzel Ward	(2015-17)

0	NE	LB Ronnie Perkins	(2018-20)
Wı	NE	LB Ronnie Perkins RB Rhamondre Stevenson QB Baker Mayfield	(2019-20)
U	CLE	QB Baker Mayfield	(2014-17)

ObMiss	NE	DLC DeMarcus Covingt	on (2013-14)	
	CLE	DLC DeMarcus Covington DLC Chris Kiffin	(2007, 2012-10	5)

<b>≥</b> NE	WR Kristian Wilkerson OG Drew Forbes	(2016-18)
<b>PSEMO</b> CLE	OG Drew Forbes	(2015-18)

 NE DL Henry Anderson	(2011-14)
NE P Jake Bailey	(2015-18)
CLE TE Austin Hooper	(2012-15)
CLE LBC Jason Tarver	(2011)



NE FB Jakob Johnson	(2014-17)
L CLE RB John Kelly	(2015-17)

CLE	PGC/DBC Jeff Howard DB Cody Davis	(2011-12)
NE	DB Cody Davis	(2009-12)

NE ST Asst. Joe Houston	(2015)
CLE RB Kareem Hunt	(2013-16)

NE TE Devin Asiasi	(2017-19)
NE OL Alex Redmond CLE RB Demetric Felton	(2013-15)
CLE RB Demetric Felton	(2016-20)
CLE DE Takkarist McKinlev	(2014-16)

4	NE	DB Joejuan Williams	(2016-18)
X	CLE	DB Joejuan Williams LBC Jason Tarver	(2018-19)

V	NE	TE Dalton Keene	(2017-19)
77	CLE	OG Wyatt Teller	(2013-17)

N GWW	ΙE	OL Justin Herron	(2015-19)
AAJG C	LE	OL Justin Herron Def. QC Stephen Bravo-Brown	(2016-18)

TAT	NE	DB Myles Bryant	(	2016-19)
W	CLE	DB Myles Bryant C Nick Harris	(	2016-19)

\* Won National Championship

### **PATRIOTS TIES TO CLEVELAND**

OLC Carmen Bricillo Coaching: University of Akron (2006-08) Coaching: Youngstown State (2008-18)

TEC/FBC Nick Caley Hometown: Canton, OH

College: John Carroll University (2003-06) Coaching: John Carroll University (2005-06) Coaching: University of Akron (2006-07)

ST Asst. Joe Houston Coaching: Toledo (2015)

QB Brian Hoyer Hometown: North Olmsted, OH

OC Josh McDaniels Hometown: Canton, OH

College: John Carroll University (1995-98)

LB Raekwon McMillan College: Ohio State (2014-16)

DB Shaun Wade College: Ohio State (2017-20)

Asst. OLC Billy Yates Coaching: Bowling Green State (2016-17)

Director of Player Personnel Dave Ziegler Hometown: Tallmage, OH

College: John Carroll University (1996-99)

### **BROWNS TIES TO NEW ENGLAND**

GM Andrew Berry College: Harvard (2005-09)

Run Game Coordinator Ben Bloom Hometown: Wellesley, MA

College: Tufts University (2001-04)

Coaching: Harvard (2008)

Chief of Staff Callie Brownson Coaching: Dartmouth (2018)

QBC Shane Day Coaching: UConn (2012-13)

Coaching Fellow Ashton Grant Hometown: Manchester, CT

High School: Manchester High School

High School: East Coach Prep

College: Assumption College (WR, 2014-17)

Coaching: Holy Cross (2019-20)

Off. Asst. Tyler Hughes Coaching: Ohio State (2013)

S John Johnson III College: Boston College (2013-16))

TEC Drew Petzing Hometown: Wellesley, MA

College: Middlebury (DB, 2005-06) Coaching: Middlebury (2007-08) Coaching: Harvard (2009)

Coaching: Boston College (2010-11)

Coaching: Yale (2012)

Sr. Off. Asst. Kevin Rogers Coaching: Boston College (2011)

### **FORMER BROWNS**

HC Bill Belichick (1991-95)

LB Jamie Collins Sr. (2016-18)

DL Carl Davis (2018)

QB Brian Hoyer (2013-14)

Director of Skill Development Joe Kim (1992)

Asst. OLC Billy Yates (2009-10)

### **FORMER PATRIOTS**

OL Hjalte Froholdt (2019-20)

Pass Game Coordinator/WRC Chad O'Shea (2009-18)



### IF THE PATRIOTS WIN...

- New England has played in 999 games in franchise history (regular season and playoffs combined) and will play game No. 1,000 against Cleveland. They will become the first original AFL team to play in 1,000 games.
- The Patriots have returned interceptions for touchdowns in each of the last two games. The only time the Patriots returned interceptions for touchdown in three straight weeks was in 1998 9/13/98 vs. Indianapolis, 9/20/98 vs. Tennessee and 10/4/98 at New Orleans. The last NFL team with three consecutive games with an interception returned for a touchdown in a season was the 2012 Chicago Bears.
- The Patriots lead the NFL with 13 interceptions in 2021. In 2020, the Patriots tied for the NFL lead with Miami, New Orleans and Pittsburgh with 18 interceptions. The 2019 New England team led the NFL with 25 interceptions. Two teams have led the NFL in interceptions in three or more straight seasons: Kansas City (5 straight 1966-70) and the New York Giants (3 straight 1937-39). Overall, the Patriots have led the NFL in interceptions four times (2003, 2010, 2019 and 2020).

# **HC** BILL BELICHICK

### WHAT TO LOOK FOR...

 Bill Belichick has 249 regular season wins with the Patriots and needs one more regular season win in 2021 to reach 250. He will join Tom Landy (250), Don Shula (257) and George Halas (318) to become the fourth coach with at least 250 career regular season wins with one team.

### NFL HEAD COACHES WITH THE MOST REGULAR SEASON WINS WITH ONE TEAM

Coach	Team	W	L	T
George Halas	Chicago	318	148	31
Don Shula	Miami	257	133	2
Tom Landry	Dallas	250	162	6
Bill Belichick	New England	249	96	0
Curly Lambeau	Green Bay	209	104	21



# **DB** J.C. JACKSON

### WHAT TO LOOK FOR...

- J.C. Jackson had two interceptions last week at Carolina and looks to become the first Patriots player to record back-to-back games with at least two interceptions since Mike Haynes in 1976. Haynes had two interceptions at Baltimore on Nov. 14, 1976, followed by three interceptions at the New York Jets on Nov. 21, 1976.
- Jackson led the NFL with 11 takeaways in 2020. Since 2019, he has 21 total takeaways (19 interceptions and two fumble recoveries). The Patriots record for most takeaways in a three-year span is 22 by Ron Hall (1964-66 - (20 interceptions in two fumble recoveries).
- Jackson is tied for first in the NFL with Dallas's Trevon Diggs with 12 passes defensed. Jackson had a career-high 14 passes defensed in 2020.
- Jackson is tied with Asante Samuel for 11th in team history with 22 career interceptions and with one more pick will
  move into sole possession of 10th place on the Patriots all-time interception list.
- Jackson has the most interceptions since he entered the NFL as a rookie free agent in 2018 with a total of 22 picks.

### **MOST INTERCEPTIONS SINCE 2018**

Player	Team	Interceptions
J.C. Jackson	New England	22
Xavien Howard	Miami	20
Justin Simmons	Denver	15
Kevin Byard	Tennessee	15

# **WR** GUNNER OLSZEWSKI

### WHAT TO LOOK FOR...

Gunner Olszewski, who led the NFL with a team record 17.3-yard punt return average in 2020, is currently second
in the NFL with an 13.8-yard punt return average. The last time that a player has averaged 10-plus yards per return
with at least 20 returns in consecutive seasons was Darren Sproles in 2014 and 2015. Ted Ginn accomplished the
feat for six consecutive seasons, from 2010-15.







# **QB** MAC JONES

### WHAT TO LOOK FOR...

- Mac Jones has completed over 70 percent of his passes in five of his first nine NFL games, the only rookie quarterback to ever do so. The rookie record is nine games by Dak Prescott. The NFL record is 13 games by Drew Brees in 2017
- Mac Jones has passed for 2,135 yards during the first nine games and is on pace for 4,033 passing yards for the season. He leads all rookie quarterbacks in passing yards (2,135) completions (204), completion percentage (68.0) and touchdown passes (10). Only three rookie quarterbacks have ever passed for at least 4,000 yards.
- After nine games, Jones' completion percentage is 68.0. The best completion percentage for a season by a rookie quarterback is Dak Prescott at 67.7 percent in 2016.



### MOST PASSING YARDS BY ROOKIE QUARTERBACKS IN 2021

Player	Passing Yar
Mac Jones	2,135
Trevor Lawrence	1,821
Davis Mills	1,357

### MOST GAMES COMPLETIONS BY ROOKIE QUARTERBACKS IN 2021

Player Mac Jones	Completion:
Trevor Lawrence	
Davis Mills	140

### MOST PASSING YDS IN A SEASON BY A ROOKIE QUARTERBACK

Pass Yds	Player	Team	Year
4,374	Andrew Luck	Indianapolis	2012
4,336	Justin Herbert	L.A. Chargers	2020
4,051	Cam Newton	Carolina	2011

### HIGHEST COMPLETION PERCENTAGE ROOKIE SEASON

Percentage	Player	Team	Year
67.7	Dak Prescott	Dallas	2016
66.6	Justin Herbert	L.A. Chargers	2020
66.4	Ben Roethlisberger	Pittsburgh	2004

# **RB** DAMIEN HARRIS

### WHAT TO LOOK FOR...

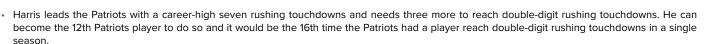
 Damien Harris is looking to score a rushing touchdown in his sixth straight game. If successful, he will tie for the second-most consecutive games with a rushing touchdown in team history.

### MOST CONSECUTIVE GAMES WITH A RUSHING TOUCHDOWN

- 7 Curtis Martin (10/13/96-11/24/96)
- 6 Stevan Ridley (10/28/12-12/11/11) Laurence Maroney (10/18/09-11/30/09) Robert Edwards (97/98-10/19/98)

### MOST CONSECUTIVE GAMES WITH A TOUCHDOWN

- 7 Curtis Martin (10/13/-96-11/24/96)
- 6 Rob Gronkowski (11/06/11-12/11/11) Stevan Ridley (10/28/12-12/10/12) Laurence Maroney (10/18/09-11/30/09) Robert Edwards (9/7/98-10/19/98)





### WHAT TO LOOK FOR...

Folk enters this week first in the NFL with 21 field goals. Folk has never led the NFL in field goals. Since 1970, the
Patriots have had a player finish first in the NFL in field goals five times – Tony Franklin in 1986, Adam Vinatieri in
2004 and Stephen Gostkowski in 2008, 2013 and 2014.





# **WR** JAKOBI MEYERS

### WHAT TO LOOK FOR...

- · WR Jakobi Meyers completed two passes for 45 yards in Week 4 against Tampa Bay. He is now 4-of-4 for 88 yards with two touchdowns and a perfect 158.3 passer rating in his career. The Patriots have never had a wide receiver complete more than two passes in a single season. Julian Edelman completed two passes in 2018, 2019 and 2020, and Harold Jackson completed two passes in 1980. In addition to the Tampa Bay game, Meyers completed two passes, both for touchdowns, in 2020.
- The most passes thrown by a non quarterback in a single season for the Patriots were by RB Andy Johnson, who was 7-of-9 for 194 yards with four touchdowns in 1981 and RB Dick Christy, who was 6-of-11 for 94 yards with two touchdowns in 1960.
- Jakobi Meyers has two 2-point conversions in 2021 after converting vs. Dallas on Oct. 17 and at LA Chargers on Oct. 31. Only 17 players have had three in one season. The NFL record for most in a season is four by Todd Heap of Baltimore in 2003.
- Jakobi Meyers has three total 2-point conversions and needs one more to tie Julian Edelman and Gino Cappelletti for the team's all-time career high with four 2-point conversions.



- 4 Julian Edelman Gino Cappeletti
- Jakobi Meyers
- Meyers has the best two regular seasons for any Patriots wide receiver that originally joined the team as a rookie free agent. With a team-leading 45 receptions for 427 yards he is nearing his 2020 totals of 59 receptions for 729 yards.

### **MOST RECEPTIONS & YARDS BY AN UNDRAFTED PATRIOT** (SINGLE SEASON SINCE 1970)

Player	Season	Rec.	Yds	Avg.	TDs
Jakobi Meyers	2020	59	729	12.4	0
Jakobi Meyers	2021	46	434	9.4	0
Will Moore	1995	43	502	11.7	1
Kenbrell Thompkins	2013	32	466	14.6	4
Ray Crittenden	1994	28	379	13.5	3
Jakobi Meyers	2019	26	359	13.8	0

# **DB** DEVIN MCCOURTY

### WHAT TO LOOK FOR...

- · Devin McCourty has 29 career regular season interceptions, tied for third all-time in team history, behind Ty Law and Raymond Clayborn, with 36 interceptions. He needs one more interception to become the third Patriots player with
- McCourty has 35 career takeaways in the regular season and is tied with Mike Haynes for fifth all-time in team history. He needs one more takeaway to tie Roland James at 36 for fourth in team history.



### PATRIOTS ALL-TIME INTERCEPTION LIST

Player	Interceptions
Ty Law	36
Raymond Clayb	oorn 36
Devin McCourt	ty 29
Ron Hall	29
Fred Marion	29
Roland James	29

### PATRIOTS ALL-TIME INTERCEPTION YARDAGE LEADERS

MOTO ALL TIME INTERCED TION TARBAGE LEADE				
Player	Seasons	Interception Yards		
Ty Law	1995-2004	583		
Raymond Clayborn	1977-89	555		
Devin McCourty	2010-present	515		
Ron Hall	1961-67	476		
Fred Marion	1982-91	457		

MIOST TAKEAWAYS IN PATRIOTS HISTORY		
Player	Total Takeaways	
Raymond Clayborn	44 (36 INT, 8 opp rec)	
Fred Marion	42 (29 INT, 13 opp rec)	
Ty Law	40 (36 INT, 4 opp rec)	
Roland James	36 (29 INT, 7 opp rec)	
Devin McCourty	35 (29 INT, 6 opp rec)	
Mike Haynes	35 (28 INIT 7 opp rec)	



# **LB** MATTHEW JUDON

### WHAT TO LOOK FOR...

• Matthew Judon leads the Patriots with nine sacks. His career high is 9½ sacks in 2019 when he played for Baltimore.

### **PATRIOTS 10-PLUS SACK SEASONS**

Sacks	Player	Year
12.0	Tony McGee	1977
10.0	Bobby Hamilton	1977
11.5	Tony McGee	1978
10.5	Tony McGee	1979
18.5	Andre Tippett	1984
16.5	Andre Tippett	1985
10.0	Garin Veris	1985
11.0	Garin Veris	1986
12.5	Andre Tippett	1987
11.0	Willie McGinest	1995
12.5	Mike Vrabel	2007
10.0	Tully Banta-Cain	2009
10.0	Mark Anderson	2011
10.0	Andre Carter	2011
11.5	Chandler Jones	2013
12.5	Chandler Jones	2015



• Judon has registered two games with at least two sacks in 2021. The Patriots record for the most two-sack games in a season is six by Andre Tippett in 1984.





Final

### **PATRIOTS 24, PANTHERS 6**

### **NOVEMBER 7, 2021 • BANK OF AMERICA STADIUM**

2

3 1 4 **New England Patriots** 0 24 Carolina Panthers Λ 0 6

### TEAM NOTES

- · Patriots improve to 4-0 road record.
- RB Damien Harris scores in his fifth straight game.
- WR Jakobi Meyers returns first NFL punts following injury to Gunner Olszewski
- J.C. Jackson returns interception 88 yards for a touchdown.
- Jackson has fourth two-pick game.
- Jackson reaches five picks for third straight season.

### PATRIOTS ARE PERFECT ON THE ROAD IN 2021

The Patriots improved to a perfect 4-0 road record in 2021. The Patriots have finished undefeated on the road twice before (2007 and 2016). Since the start of the 1994 season when Robert Kraft purchased the team, the Patriots have the best regular season road record in the NFL.

### **BEST ROAD RECORDS SINCE 1994**

Team	W	L	Τ	Pct
New England	136	84	0	.618
Pittsburgh	122	96	1	.559

### PATRIOTS GO OVER .500 FOR FIRST TIME IN 2021

After a 2-4 start to the season the Patriots are now over .500 for the first time with a 5-4 record.

### PATRIOTS EXTEND NFL RECORD TO 95 STRAIGHT GAMES **SCORING IN FIRST HALF**

The Patriots have gone 95 straight games (regular season and postseason) scoring in the first half, to extend an NFL record, following RB Damien Harris' 3-yard touchdown run in the second guarter. The Patriots also own the second-longest streak at 82 games with a first half score (2006-11). The last time the Patriots failed to score in the first half was a 16-0 loss at home against Buffalo on Oct. 2, 2016.

### INDIVIDUAL NOTES

### DAMIEN HARRIS HAS RUSHING TOUCHDOWN IN FIFTH STRAIGHT GAME

RB Damien Harris scored a rushing touchdown in his fifth straight game when he scored on a 3-yard run in the second quarter. His five-game scoring streak is tied for the third-longest streak for consecutive games with a rushing touchdown in team history and the longest streak since LeGarrette Blount had a streak of five straight games in 2016.

### MOST CONSECUTIVE GAMES WITH A **RUSHING TOUCHDOWN**

- Curtis Martin (10/13/96-11/24/96)
- 6 Stevan Ridley (10/28/12-12/11/11) Laurence Maroney (10/18/09-11/30/09) Robert Edwards (97/98-10/19/98)
- 5 Damien Harris (10/10/21- present) LeGarrette Blount (12/04/16-1/1/17) LeGarrette Blount (10/9/16-11/13/16) Stevan Ridley (10/13/13-11/18/13) BenJarvus Green-Ellis (9/16/10-10/31/10) Curtis Martin (10/23/95-11/19/95) Horace Ivory (10/22/78-11/19/78)

### RB RHAMONDRE STEVENSON AND QB MAC JONES CON-**NECT ON A 41-YARD PASS PLAY**

RB Rhamondre Stevenson and QB Mac Jones connected on a short pass that resulted in a 41-yard gain to help set up the Patriots first score of the day when RB Damien Harris scored on a 3-yard touchdown run. Stevenson led the team with 62 yards rushing on 10 attempts for a 6.2-yard average.

### JAKOBI MEYERS PRESSED INTO ACTION AS RETURNER

WR Jakobi Meyers returned his first NFL punt in the second guarter for 7 yards after he was pressed into return duty following an injury to Gunner Olszewski. It was the first punt return since his one return in college against Marshall as a junior.

### MATTHEW JUDON NEARING CAREER HIGH AFTER REGISTER-ING HIS 9TH SACK OF THE SEASON

LB Matt Judon registered his 9th sack of the season when dropped Sam Darnold for a 10-yard loss in the fourth guarter. He had a career-high of 9 1/2 sacks in 2019 with Baltimore.

### J.C. JACKSON RETURNS PICK 88 YARDS FOR A TOUCHDOWN

CB J.C. Jackson returned a third quarter interception 88 yards for a touchdown for his first career score. It is the second straight week that the Patriots have scored on an interception return following Adrian Phillips' pick six at the LA Chargers. It is also the sixth-longest return in team history. Jackson's previous longest return was 30 yards vs. Denver on Oct. 18, 2020.

### LONGEST INTERCEPTION RETURN IN TEAM HISTORY

Player	Yards	Date
Jimmy Hitchcock	100T	vs. Miami, Nov. 23, 1997
Rick Sanford	99T	at Chicago, Dec. 5, 1982
Bob Suci	91T	at Houston, Nov. 1, 1963
Darius Butler	91T	at Houston, Jan. 3, 2010
Victor Green	90T	at N.J. Jets,, Sept. 15, 2002
J.C. Jackson	88T	at Carolina, Nov. 7, 2021

### JACKSON HAS FOURTH GAME WITH TWO PICKS

Jackson had his second interception of the game when he picked off Sam Darnold in the end zone in the fourth quarter. It is his fourth game with two interceptions and second two-pick game of the 2021 season. He had two interceptions at the New York Jets on Sept. 19. He also had two interceptions at Buffalo on Sept. 29, 2019G and at Cincinnati on Dec. 15, 2019.

### JACKSON NOW HAS 22 INTERCEPTIONS THROUGH FIRST **FOUR SEASONS**

Jackson now has 22 interceptions through his first four NFL seasons, tying Mike Haynes for the most through a player's first four seasons with the

### JACKSON NOW HAS FIVE PICKS IN 2021: THIRD CONSECU-TIVE YEAR HE REACHES FIVE PICKS

Jackson now has 5 interceptions in 2021. He was the only player to have at least 5 interceptions in each of the last two seasons with 9 in 2020 and 5 in 2019. He joins Ron Bolton (6 in 1973, 7 in 1974 and 5 in 1975) and Mike Haynes (8 in 1976, 5 in 1977 and 6 in 1978) as the only Patriots players with five or more picks in three consecutive seasons.

### JACKSON LEADS THE NFL IN PICKS SINCE ENTERING THE **NFL IN 2018**

Since Jackson entered the NFL in 2018, he leads all NFL players with 22 interceptions.

### **MOST INTERCEPTIONS SINCE 2018**

Player	Team	Interceptions
J.C. Jackson	New England	22
		20

### JAMIE COLLINS RECORDS FIRST PICK OF THE 2021 SEASON

LB Jamie Collins intercepted a Sam Darnold pass in the third quarter for his 12th career pick and first of the 2021 season. Nine of the 12 interceptions have come as a member of the Patriots.

### MAC JONES IS FIRST ROOKIE QB TO WIN FIRST FOUR ROAD GAMES SINCE DAK PRESCOTT IN 2016

Mac Jones improved to a 4-0 road record to start his career. He is the first rookie quarterback to win his first four road games since Dak Prescott in 2016. The most consecutive road wins to start a season by a rookie QB is six by Roethlisberger (2004) and Prescott.

### BRANDON BOLDEN SETS CAREER HIGHS FOR RECEPTIONS AND SETS MARK FOR YARDS.

Brandon Bolden entered this week with 20 receptions for 162 yards. He needed two receptions to set a new single-season career high mark. He had 21 receptions in 2013 with the Patriots. He needed 19 receiving yards to move past his career high of 180 receiving yards in 2015 with the Patriots. Bolden caught 2 passes for 27 yards for career highs of 22 receptions 189 yards.

### **OLSZEWSKI HAS TWO BIG RETURNS**

WR Gunner Olszewski had returns of 17 and 18 yards in the first half. He now has 18 returns for 248 yards and a 13.8-yard average. In 2020, he led the NFL with a 17.3-yard punt return average. The last time a player has averaged 10+ yards per return with at least 20 returns in consecutive seasons was Darren Sproles (2, 2014-15) and Ted Ginn (6, 2010-15)

# **LINEUP NOTES**

- WR Kristian Wilkerson saw action in his second career NFL game after being elevated to the active roster from the practice squad. He played in his first NFL game at the New York Jets on Nov. 9, 2020.
- LB Brandon King returned to the lineup after missing the Chargers game due to injury.
- RB Brandon Bolden made his first start of the 2021 season. It was his first start since Nov. 17, 2019 at Philadelphia.









# PATRIOTS PROJECTED CONTRIBUTORS: OFFENSE

**QB** 10



### MAC JONES | 6-3 | 214 | ALABAMA

- Was the Patriots first-round draft pick in the 2021 NFL Draft out of Alabama. Tied with Burrow for the most completions in his first five NFL games with 135.
- Has completed over 70 percent of his passes in five of his nine NFL games.
- Selected as one of four Heisman Trophy finalists.

**RB** 37



### DAMIEN HARRIS | 5-11 | 213 | ALABAMA

- Third-round draft pick out of Alabama in 2019.
- Averaged 6.4 yards per carry on 477 carries in college to set the Alabama alltime career mark (minimum 400 rushes).
- After only seeing action in two games in 2019, Harris played 10 games in 2020  $\,$ and led the team in rushing with 691 yards with a 5.04-yard average.

RB



### BRANDON BOLDEN | 5-11 | 220 |

- Originally made the Patriots as a rookie free agent in 2012
- Played with the Patriots through 2017, then joined Miami in 2018 before returning
- Changed his jersey from #38 to #25 to honor his grandfather Frank Pitts, who played in the NFL for 10 seasons with the Chiefs, Browns and Raiders

76



### ISAIAH WYNN | 6-2 | 310 | GEORGIA

- Drafted 23rd overall in 2018, but missed his rookie season after he was placed
- Started in all 11 games he played in last season before being placed on IR prior to Week 12



### TED KARRAS | 6-4 | 305 | ILLINOIS

- In is second stint with the Patriots after re-joining the team following a season in Miami in 2020
- Originally a sixth-round draft pick by New England in 2016.
- Has started at both guard spots as well as center during his career. Made his first starts at left guard in 2021.



### DAVID ANDREWS | 6-3 | 300 | GEORGIA

- Signed as a rookie free agent in 2015 and has played in 81 games over seven seasons at center.
- Two-time Super Bowl winner with the Patriots.
- Has been named team captain the last five seasons (2017-21).
- Was named to the Patriots All-Decade 2010's team at center.

**69** 



### SHAQ MASON | 6-1 | 310 | GEORGIA TECH

- Drafted in fourth round of the 2015 draft, 131st overall out of Georgia Tech.
- Started at right guard in three consecutive Super Bowls (LI, LII, LIII).
- Was named to the Patriots All-Decade 2010's team at guard.



### MIKE ONWENU | 6-3 | 350 | MICHIGAN

- Selected in the sixth round of the 2020 NFL Draft and started all 16 games.
- Earned a spot on the PFWA All-Rookie Team and Pro Football Focus ranked him as the eighth-best tackle in the NFL.
- Appeared as a right tackle (10 games), right guard (3 games), left guard (1 game) and tackle-eligible (3 games) in 2020.



### HUNTER HENRY | 6-5 | 250 | ARKANSAS

- After spending the first five years of his career in Los Angeles with the Chargers Henry signed with the Patriots in the offseason as an unrestricted free agent.
- Coach Belichick has been following Henry's career since the tight end was in high school at Pulaski Academy in Little Rock, Ark., from 2009 to 2013. Belichick has a relationship with Henry's former high school coach, Kevin Kelley.
- Henry wears No. 85 this season, which is a tribute to his former teammate and legendary tight end, Antonio Gates.



### JONNU SMITH | 6-3 | 248 | FLORIDA INT.

- 100th pick in the 2017 NFL Draft by the Tennessee Titans out of Florida International
- Coming off his best NFL season with 41 receptions for 448 yards and eight touchdowns.

### JAKOBI MEYERS | 6-2 | 200





- Led the team in receptions (59) and receiving yards (729) last season.
- Played quarterback in high school and threw two touchdown passes in 2020.

### **NELSON AGHOLOR | 6-0 | 198**



Born in Lagos, Nigeria; one of only nine active Nigerian-born players in the NFL

- Spent four seasons in Philadelphia after being selected by the Eagles in the first round of the 2015 NFL Draft and one season with Las Vegas in 2020.
- Recorded nine receptions for 84 yards for the Eagles in Philadelphia's Super Bowl LII victory over New England.
- Emerged in 2020 with a career-high 876 receiving yards and 8 touchdowns on 67.5% of the offensive snaps for the Las Vegas Raiders.

### GUNNER OLSZEWSKI | 6-0 | 190

Played four years at



ty as a defensive back before switching to wide receiver in hopes of an NFL tryout.

- Signed by the Patriots in 2019 as a rookie free agent.
- Selected to AP First-Team All-Pro for Special Teams in 2020 after averaging 17.3 yards per punt return with a touchdown.



# PATRIOTS PROJECTED CONTRIBUTORS: DEFENSE

**DL** 91



### DEATRICH WISE JR. | 6-5 | 275 | ARKANSAS

- Selected in the fourth round of the 2017 NFL Draft by the Patriots and re-signed with New England this offseason.
- Became the first Patriot since Chandler Jones to record a sack in his first two NFL games as a rookie in 2017.
- Has two brothers who play football, Daniel (DT, Washington Football Team practice squad) and Solomon (DB, Alcorn State).

**DL** 93



### LAWRENCE GUY | 6-4 | 315 | ARIZONA STATE

- Ten-year NFL veteran with stints with the Packers, Colts, Chargers and Ravens
- Three-time honorable mention All-Pac-10 selection at Arizona State.
- Was named to the Patriots All-Decade team for the 2010's.

**DL 92** 



### DAVON GODCHAUX | 6-3 | 311 LSU

- Fifth-round pick by the Dolphins out of LSU.
- Calls former Patriots nose tackle Vince Wilfork a "mentor" after training with him this
  offseason in South Florida.
- His hometown of Plaquemine, Louisiana honored him in 2017 by making May 9th "Davon Godchaux Day"

LB 9



### MATTHEW JUDON | 6-23 | 261 | GRAND VALLEY STATE

- Drafted by the Ravens in the fifth round of the 2016 NFL Draft out of Grand Vallev State.
- · Selected to the Pro Bowl each of the last two seasons.
- · Signed with the Patriots this offseason as an unrestricted free agent.
- Chose number 9 in New England to represent his nine siblings.

LB 53



### KYLE VAN NOY | 6-3 | 250 | BRIGHAM YOUNG

- Returned to New England this offseason after spending 2020 playing for the Miami Dolphins.
- Served as captain and tallied six sacks last season.
- Won two Super Bowls with New England in 2016 and 2018.

LB 54



### DONT'A HIGHTOWER | 6-3 | 260 | ALABAMA

- Returns to the Patriots this year after opting out of the 2020 season.
- Nicknamed "Mr. February" for making significant plays in the Patriots' last three Super Bowl victories.
- Played four different positions in high school: tight end, running back, defensive end and linebacker.

**S** 32



### DEVIN McCOURTY | 5-10 | 195 | RUTGERS

- Named captain every year since 2011, his second season in the NFL.
- Was named to the Patriots 2010's All-Decade team as a safety.
- Has started every game he has played in since entering the NFL.
- Led the team in snaps last season (1051).

**DB 21** 



### ADRIAN PHILLIPS | 5-11 | 210 | TEXAS

- Led the team in tackles last year (107), his first season with the Patriots.
- An extremely versatile defensive player, Phillips made the Pro Bowl as a special teamer in 2018 with the Chargers.
- Phillips' wife, Camille, is a pediatrician, joining Shahrzad Slater, wife of Matthew Slater, and Michelle Powell, wife of Devin McCourty, as other Patriots wives in the medical field.

**DB 27** 



### J.C. JACKSON | 6-1 | 198 | MARYLANI

- Signed as a rookie free agent in March of 2018 of out of Maryland.
- Led the team in interceptions last season with nine, trailing on Miami's Xavier Howard (10) for most in the NFL.
- Jackson is first in the NFL with 22 interceptions since entering the NFL in 2018.

**DB 23** 



### KYLE DUGGER | 6-2 | 220 | LENOIR-RHYNE

- Drafted by New England in the second round of the 2020 NFL Draft out of Lenoir-Rhyne.
- Awarded the 2020 Cliff Harris Award, which is given to the best defensive player in NCAA Division II football.
- Was the highest drafted defensive back from a Division II school since S Danieal Manning was drafted by Chicago in 2006 in the second round out of Abilene Christian.



# INDIVIDUAL AND TEAMNOTES



# ROBERT KRAFT CHAIRMAN 8 CEO

6

**SUPER BOWL** 

**WINS** 

10

CONFERENCE

THE MOST BY ANY SINGLE OWNER IN PRO FOOTBALL HISTORY

FASTEST OWNER IN NFL HISTORY TO REACH

**300 WINS** 




SEASON TICKET HOLDER
BEFORE BUYING THE TEAM IN 1994

Under Kraft's leadership since he purchased the team in 1994, the Patriots have experienced one of the most dramatic turnarounds in the history of sports.

Kraft has led the two most dominant decades in NFL history in terms of overall wins – 141 (2010-19) and 126 (2000-09).

Kraft is the most successful owner since he purchased the team in 1994 in terms of wins (336), division titles (19), winning percentage (.687), playoff wins (33) and playoff seasons (21).



Since Robert Kraft purchased the team in 1994, the Patriots have experienced one of the most dramatic turnarounds in the history of sports. In his 27 seasons of ownership, he has transformed one of the league's least successful clubs into what many observers view as a model NFL franchise. In the five seasons immediately preceding his purchase (1989-93), the Patriots were a moribund team, winning just 19 of 80 games (.238 pct.), the worst record in the NFL over that span. When he bought the franchise on Jan. 21, 1994, Kraft announced his intention



to bring a championship to New England, a tall order considering the team's previous success rate. But under Kraft's leadership, the Patriots have won more division titles (19), conference crowns (10) and Super Bowl championships (6) than any other NFL team. Additionally, the Patriots have achieved the most winning seasons (23) and are tied with Pittsburgh for the fewest losing seasons (3) since Kraft assumed ownership beginning in 1994. Super Bowl LIII was the 10th Super Bowl appearance since Kraft purchased the team, a period during which no other team has appeared in more than four Super Bowls. In Kraft's 27 seasons, the Patriots have qualified for the playoffs 21 times, more than doubling the franchise's accomplishments during its first 34 seasons, and finished with a winning record 23 times.

### SINCE ROBERT KRAFT PURCHASED THE TEAM IN 1994

THE.	17-11/1		_	
TOTAL VICTORIES SINC	E 1994 (R	EGULAR	SEASO	N)
New England Patriots				
Green Bay Packers				
Pittsburgh Steelers				
TOTAL VICTORIES SINC	E 1994 (II	NCL. PO	STSEAS	ON)
New England Patriots				
Green Bay Packers				
Pittsburgh SteelersIndianapolis Colts				
·				
MOST HOME VICTORIES	SINCE 1	994 (INC	CL. POST	<b>TSEASOI</b>
New England Patriots				
Green Bay Packers				
Pittsburgh Steelers  Denver Broncos				
WINNING PERCENTAGE				
TEAM New England Patriots	<b>W</b> 336	<i>L</i> 153	<i>T</i> 0	<b>Pct.</b> .687
Green Bay Packers	304	175	2	.634
Pittsburgh Steelers	299	174	2	.632
Indianapolis Colts	272	201	0	.575
PLAYOFF WINNING PER	CENTAGI	F SINCE	1994	
TEAM	W	L	 T	Pct.
New England Patriots	33	_ 15	Ō	.688
Denver Broncos	14	9	0	.609
Tampa Bay Buccaneers	9	6	0	.600
Baltimore Ravens	16	11	0	.593
New York Giants	10	7	0	.588
SUPER BOWL CHAMPIO				
New England Patriots				e
Denver Broncos				
				_
Baltimore Ravens				2
Green Bay Packers				2
Green Bay Packers Pittsburgh Steelers				2 2
Green Bay Packers Pittsburgh Steelers N.Y. Giants				2 
Green Bay Packers Pittsburgh Steelers N.Y. Giants Tampa Bay Buccaneers				2 
Green Bay Packers Pittsburgh Steelers N.Y. Giants				2 
Green Bay Packers Pittsburgh Steelers N.Y. Giants Tampa Bay Buccaneers	ONSHIPS	SINCE 1	994	
Green Bay Packers Pittsburgh Steelers N.Y. Giants Tampa Bay Buccaneers  CONFERENCE CHAMPIC  New England Patriots Pittsburgh Steelers	ONSHIPS	SINCE 1	994	2
Pittsburgh Steelers  N.Y. Giants Tampa Bay Buccaneers  CONFERENCE CHAMPIC  New England Patriots  Pittsburgh Steelers  Denver Broncos	ONSHIPS	SINCE 1	994	2
Green Bay Packers Pittsburgh Steelers N.Y. Giants Tampa Bay Buccaneers  CONFERENCE CHAMPIC New England Patriots Pittsburgh Steelers Denver Broncos Los Angeles Rams	ONSHIPS	SINCE 1	994	10
Pittsburgh Steelers  N.Y. Giants Tampa Bay Buccaneers  CONFERENCE CHAMPIC New England Patriots Pittsburgh Steelers Denver Broncos Los Angeles Rams Green Bay Packers	ONSHIPS	SINCE 1	994	10
Green Bay Packers Pittsburgh Steelers N.Y. Giants Tampa Bay Buccaneers  CONFERENCE CHAMPIC New England Patriots Pittsburgh Steelers Denver Broncos Los Angeles Rams Green Bay Packers N.Y. Giants	ONSHIPS	SINCE 1	994	10
Green Bay Packers	ONSHIPS	SINCE 1	994	10
Green Bay Packers	ONSHIPS	SINCE 1	994	10
Green Bay Packers	ONSHIPS	SINCE 1	994	11
Pittsburgh Steelers  N.Y. Giants Tampa Bay Buccaneers  CONFERENCE CHAMPIC  New England Patriots  Pittsburgh Steelers  Denver Broncos  Los Angeles Rams  Green Bay Packers  N.Y. Giants  San Francisco 49ers  Seattle Seahawks  DIVISION CHAMPIONSE  New England Patriots	ONSHIPS HIPS SINC	SINCE 1	994	
Pittsburgh Steelers  N.Y. Giants Tampa Bay Buccaneers  CONFERENCE CHAMPIC  New England Patriots  Pittsburgh Steelers  Denver Broncos  Los Angeles Rams  Green Bay Packers  N.Y. Giants  San Francisco 49ers  Seattle Seahawks  DIVISION CHAMPIONSI-  New England Patriots  Green Bay Packers  Green Bay Packers  Green Bay Packers	ONSHIPS HIPS SINC	SINCE 1	994	10
Green Bay Packers Pittsburgh Steelers N.Y. Giants Tampa Bay Buccaneers  CONFERENCE CHAMPIC  New England Patriots Pittsburgh Steelers Denver Broncos Los Angeles Rams Green Bay Packers N.Y. Giants San Francisco 49ers Seattle Seahawks  DIVISION CHAMPIONSE New England Patriots Green Bay Packers Pittsburgh Steelers	ONSHIPS HIPS SINC	SINCE 1	994	
Pittsburgh Steelers  N.Y. Giants Tampa Bay Buccaneers  CONFERENCE CHAMPIC  New England Patriots  Pittsburgh Steelers  Denver Broncos  Los Angeles Rams  Green Bay Packers  N.Y. Giants  San Francisco 49ers  Seattle Seahawks  DIVISION CHAMPIONSI-  New England Patriots  Green Bay Packers  Pittsburgh Steelers  Pittsburgh Steelers  Indianapolis Colts	ONSHIPS	SINCE 1	994	
PLAYOFF VICTORIES SIL	ONSHIPS  HIPS SINC	SINCE 1	994	
Green Bay Packers	ONSHIPS HIPS SINC	SINCE 1	994	
Green Bay Packers Pittsburgh Steelers N.Y. Giants Tampa Bay Buccaneers  CONFERENCE CHAMPIC  New England Patriots Pittsburgh Steelers Denver Broncos Los Angeles Rams Green Bay Packers N.Y. Giants San Francisco 49ers Seattle Seahawks  DIVISION CHAMPIONSE New England Patriots Green Bay Packers PITTS DIVISION CHAMPIONSE PITTS DIVISION CHAMPIONSE PLAYOFF VICTORIES SII New England Patriots Green Bay Packers PLAYOFF VICTORIES SII New England Patriots Green Bay Packers	ONSHIPS HIPS SINC	SINCE 1	994	
Pittsburgh Steelers  Pittsburgh Steelers  N.Y. Giants  Tampa Bay Buccaneers  CONFERENCE CHAMPIC  New England Patriots  Pittsburgh Steelers  Denver Broncos  Los Angeles Rams  Green Bay Packers  N.Y. Giants  San Francisco 49ers  Seattle Seahawks  DIVISION CHAMPIONSE  New England Patriots  Green Bay Packers  Pittsburgh Steelers  Indianapolis Colts  PLAYOFF VICTORIES SII  New England Patriots  Green Bay Packers  PLAYOFF VICTORIES SII  New England Patriots  Green Bay Packers  Pittsburgh Steelers  Pittsburgh Steelers	ONSHIPS HIPS SINC	SINCE 1	994	
Pittsburgh Steelers Pittsburgh Steelers N.Y. Giants Tampa Bay Buccaneers  CONFERENCE CHAMPIC  New England Patriots Pittsburgh Steelers Denver Broncos Los Angeles Rams Green Bay Packers N.Y. Giants San Francisco 49ers Seattle Seahawks.  DIVISION CHAMPIONSE New England Patriots Green Bay Packers Pittsburgh Steelers Indianapolis Colts  PLAYOFF VICTORIES SII New England Patriots Green Bay Packers Pittsburgh Steelers Baltimore Ravens	ONSHIPS HIPS SINC	SINCE 1	994	
PLAYOFF VICTORIES ALL  Pittsburgh Steelers N.Y. Giants Tampa Bay Buccaneers  CONFERENCE CHAMPIC  New England Patriots Pittsburgh Steelers Denver Broncos Los Angeles Rams Green Bay Packers N.Y. Giants San Francisco 49ers Seattle Seahawks  DIVISION CHAMPIONSE New England Patriots Green Bay Packers Pittsburgh Steelers Indianapolis Colts  PLAYOFF VICTORIES SII New England Patriots Green Bay Packers Pittsburgh Steelers Pittsburgh Steelers Playoff Victories SII New England Patriots Baltimore Ravens  PLAYOFF VICTORIES AL	ONSHIPS  HIPS SINC	SINCE 1	994	
PLAYOFF VICTORIES AL ROYN, Giants Pittsburgh Steelers	NCE 1994  L TIME (1933-pres	SINCE 1:	994	
PLAYOFF VICTORIES SI  New England Patriots  Seattle Seahawks  Pittsburgh Steelers  Pittsburgh Steelers  Denver Broncos  Los Angeles Rams  Green Bay Packers  N.Y. Giants  San Francisco 49ers  Seattle Seahawks  DIVISION CHAMPIONSP.  New England Patriots  Green Bay Packers  PLAYOFF VICTORIES SII  Rooney Family, Pittsburgh  Green Bay Packers  PLAYOFF VICTORIES AL  Rooney Family, Pittsburgh  Green Bay Packers (1919-p	DINSHIPS  HIPS SINCE  NCE 1994  L TIME  (1933-presoresent)	SINCE 1	994	
PLAYOFF VICTORIES AL ROYN, Giants Pittsburgh Steelers	DINSHIPS  HIPS SINCE  NCE 1994  L TIME  (1933-presoresent)	SINCE 1	994	
Pittsburgh Steelers NY. Giants Tampa Bay Buccaneers  CONFERENCE CHAMPIC  New England Patriots Pittsburgh Steelers Denver Broncos Los Angeles Rams Green Bay Packers NY. Giants San Francisco 49ers Seattle Seahawks  DIVISION CHAMPIONSE New England Patriots Green Bay Packers PITTSBURGH Steelers Indianapolis Colts  PLAYOFF VICTORIES SII New England Patriots Green Bay Packers PITTSBURGH Steelers PITTSBURGH STEELERS PITTSBURGH STEELERS Baltimore Ravens PLAYOFF VICTORIES AL Rooney Family, Pittsburgh Green Bay Packers (1919-p Robert Kraft, New Englan	NCE 1994  L TIME (1933-presoresent)d Patriots (	SINCE 1:	994	
Pittsburgh Steelers NY. Giants Tampa Bay Buccaneers  CONFERENCE CHAMPIC  New England Patriots Pittsburgh Steelers Denver Broncos Los Angeles Rams Green Bay Packers NY. Giants San Francisco 49ers Seattle Seahawks  DIVISION CHAMPIONSE New England Patriots Green Bay Packers PITTSBURGH Steelers Indianapolis Colts  PLAYOFF VICTORIES SII New England Patriots Green Bay Packers PITTSBURGH Steelers PITTSBURGH STEELERS PITTSBURGH STEELERS Baltimore Ravens PLAYOFF VICTORIES AL Rooney Family, Pittsburgh Green Bay Packers (1919-p Robert Kraft, New Englan	NCE 1994  L TIME (1933-presoresent) d Patriots (	SINCE 1.	994 	
Green Bay Packers Pittsburgh Steelers N.Y. Giants Tampa Bay Buccaneers  CONFERENCE CHAMPIC  New England Patriots Pittsburgh Steelers Denver Broncos Los Angeles Rams Green Bay Packers N.Y. Giants San Francisco 49ers San Francisco 49ers PIVISION CHAMPIONSE New England Patriots Green Bay Packers PITTSBURGH Steelers Indianapolis Colts PLAYOFF VICTORIES SII New England Patriots Green Bay Packers PITTSBURGH Steelers PITTSBURGH Steelers Baltimore Ravens PLAYOFF VICTORIES AL Rooney Family, Pittsburgh Green Bay Packers (1919-p Robert Kraft, New Englan PLAYOFF GAMES PLAYE	NCE 1994  L TIME (1933-presoresent)d Patriots (	SINCE 1.	994 	
Green Bay Packers Pittsburgh Steelers N.Y. Giants Tampa Bay Buccaneers  CONFERENCE CHAMPIC  New England Patriots Pittsburgh Steelers Denver Broncos Los Angeles Rams Green Bay Packers N.Y. Giants San Francisco 49ers Seattle Seahawks  DIVISION CHAMPIONSE  New England Patriots Green Bay Packers PLAYOFF VICTORIES SII  New England Patriots Green Bay Packers PLAYOFF VICTORIES SII  Rooney Family, Pittsburgh Green Bay Packers (1919-p Robert Kraft, New Englan  PLAYOFF GAMES PLAYE  New England Patriots	NCE 1994  L TIME (1933-presort)d Patriots (	SINCE 1.	994 	
PLAYOFF VICTORIES SII New England Patriots Green Bay Packers Pittsburgh Steelers Pittsburgh Steelers Pittsburgh Steelers Denver Broncos Los Angeles Rams Green Bay Packers N.Y. Giants San Francisco 49ers Seattle Seahawks  DIVISION CHAMPIONSF New England Patriots Green Bay Packers PLAYOFF VICTORIES SII New England Patriots Green Bay Packers PITTSBURGH Steelers PITTSBURGH STEELERS Baltimore Ravens PLAYOFF VICTORIES AL Rooney Family, Pittsburgh Green Bay Packers (1919-p Robert Kraft, New Englan PLAYOFF GAMES PLAYE New England Patriots Green Bay Packers PLAYOFF GAMES PLAYE New England Patriots Green Bay Packers Green Bay Packers	NCE 1994  L TIME (1933-presort)d Patriots (	SINCE 1.	994 sent)	
Green Bay Packers	NCE 1994  L TIME (1933-presoresent) d Patriots (	SINCE 1.	994 sent)	
Green Bay Packers Pittsburgh Steelers N.Y. Giants Tampa Bay Buccaneers N.Y. Giants  CONFERENCE CHAMPIC New England Patriots Pittsburgh Steelers Denver Broncos Los Angeles Rams Green Bay Packers N.Y. Giants San Francisco 49ers Seattle Seahawks  DIVISION CHAMPIONSI New England Patriots Green Bay Packers Pittsburgh Steelers Indianapolis Colts  PLAYOFF VICTORIES SII New England Patriots Green Bay Packers Pittsburgh Steelers Baltimore Ravens PLAYOFF VICTORIES AL Rooney Family, Pittsburgh Green Bay Packers (1919-p Robert Kraft, New Englan PLAYOFF GAMES PLAYE New England Patriots Green Bay Packers Pittsburgh Steelers PITTS GRAMES PLAYE New England Patriots Green Bay Packers Pittsburgh Steelers Indianapolis Colts PLAYOFF SEASONS SIN	NCE 1994  L TIME (1933-presoresent) and Patriots (	SINCE 1.	994 sent)	
Green Bay Packers Pittsburgh Steelers N.Y. Giants Tampa Bay Buccaneers N.Y. Giants  CONFERENCE CHAMPIC New England Patriots Pittsburgh Steelers Denver Broncos Los Angeles Rams Green Bay Packers N.Y. Giants San Francisco 49ers Seattle Seahawks  DIVISION CHAMPIONSI New England Patriots Green Bay Packers Pittsburgh Steelers Indianapolis Colts PLAYOFF VICTORIES SII New England Patriots Green Bay Packers Pittsburgh Steelers Baltimore Ravens PLAYOFF VICTORIES AL Rooney Family, Pittsburgh Green Bay Packers (1919-p Robert Kraft, New Englan PLAYOFF GAMES PLAYE New England Patriots Green Bay Packers Pittsburgh Steelers PITTS GRAMES PLAYE New England Patriots Green Bay Packers Pittsburgh Steelers Indianapolis Colts PLAYOFF SEASONS SIN New England Patriots	NCE 1994  L TIME (1933-presoresent) d Patriots (1951)	SINCE 1.	994 	
Green Bay Packers Pittsburgh Steelers NY. Giants Tampa Bay Buccaneers NY. Giants Tampa Bay Buccaneers Pittsburgh Steelers Pittsburgh Steelers Pittsburgh Steelers Denver Broncos Los Angeles Rams Green Bay Packers NY. Giants San Francisco 49ers San Francisco 49ers Seattle Seahawks  PIVISION CHAMPIONSI New England Patriots Green Bay Packers Pittsburgh Steelers Indianapolis Colts PLAYOFF VICTORIES SII Rooney Family, Pittsburgh Green Bay Packers (1919-p Robert Kraft, New Englan PLAYOFF GAMES PLAYE New England Patriots Green Bay Packers (1919-p Robert Kraft, New Englan PLAYOFF GAMES PLAYE New England Patriots Green Bay Packers Pittsburgh Steelers Indianapolis Colts PLAYOFF SEASONS SIN	NCE 1994  L TIME (1933-presoresent)d Patriots (	SINCE 1.	994 	

### **DYNASTY VS. DYNASTY**

Of all the great teams throughout the Super Bowl era, the New England Patriots and the San Francisco 49ers have set a standard of extended excellence above all of the others.

49ERS (1981-98)		PATRIOTS (2001-2019)
5	Super Bowl Appearances	9
5	Super Bowl Titles	6
10 in 18 years	Conference Title Games	13 in 19 years
22-11 (.667)	Playoff Record	30-11 (.732)
13	Division Titles	17
16	Playoff Seasons	17
207-72-1 (.741)	Regular Season Record.	232-72 (.763)
108	Pro Bowl Selections	94
21 in 18 years	Home Playoff Games	24 in 19 years
13 in 18 years	First-Round Byes	13 in 19 years
4 in 18 years	Playoff One-and-Dones .	3 in 19 years
122 (1990-99)	Most Wins in a Decade	141 (2010-19)

	Pre-Kraft	Pre-Kraft	Kraft Era
	1960-93	1989-93	1994-21
Overall Record	225-276-9	19-61	336-153
Winning Pct.	.450	.238	.687
Super Bowl Titles	0	0	6
Conference Titles	1	0	10
Division Titles	3	0	19
Playoff Seasons	6	0	21
Playoff Record	4-6		33-15
Home Playoff Games	1	0	27
Home Playoff Record	0-1		23-4

### **WHAT TO LOOK FOR IN 2021**

Robert Kraft has 33 career postseason wins as an owner, third most in NFL history behind the Rooney Family in Pittsburgh (36) and the Green Bay Packers (36). Kraft needs three postseason wins in 2021 to match the Rooney family and the Green Bay Packers for the most postseason wins in NFL history.





### TEN CONFERENCE TITLES

The 2018 AFC Championship marked the 10th conference championship for Robert Kraft as Patriots owner. His 10 conference crowns are more than any other owner in the Super Bowl Era (since 1966).

### MOST CONFERENCE CHAMPIONSHIPS BY AN OWNER IN SUPER BOWL ERA

<b>Owner</b> Robert Kraft	<i>TEAM</i> New England	# 10	<b>SEASONS</b> 1996, 2001, 2003, 2004, 2007	SUPER BOWL APPEARANCES XXXI, XXXVI, XXXVIII, XXXIX,
			2011, 2014, 2016, 2017, 2018	XLII, XLVI, XLIX, LI, LII, LIII
Pat Bowlen	Denver	7	1986, 1987, 1989, 1997, 1998,	XXI, XXII, XXIV, XXXII,
			2013, 2015	XXXIII, XLVIII, 50
Jack Kent Cooke	Washington	5	1972, 1982, 1983, 1987, 1991	VII, XVII, XVIII, XXII, XXVI
Al Davis	Oakland/L.A. Raiders	5	1967, 1976, 1980, 1983, 2002	II, XI, XV, XVIII, XXXVII
Eddie DeBartolo	San Francisco	5	1981, 1984, 1988, 1989, 1994	XVI, XIX, XXIII, XXIV, XXIX
Clint Murchison	Dallas	5	1970, 1971, 1975, 1977, 1978	V, VI, X, XII, XIII
Packers Stockholders	Green Bay	5	1966, 1967, 1996, 1997, 2010	I, II, XXXI, XXXII, XLV
Joe Robbie	Miami	5	1971, 1972, 1973, 1982, 1984	VI, VII, VIII, XVII, XIX

### A WINNING TRADITION I

Robert Kraft won his 300th game overall as owner of the New England Patriots against Miami on Sept. 30, 2018. Kraft reached the milestone in his 25th NFL season and in his 432nd game, the fastest an owner has reached the milestone. Al Davis of the Raiders accomplished the feat in 495 games (31 seasons) while Pat Bowlen of Denver reached 300 career wins in 501 games (30 seasons).

### A WINNING TRADITION II

Kraft's winning percentage with the Patriots (.687) since taking over the team in 1994 is the highest among all owners/ownership groups with at least 200 wins (regular and postseason) with one team. He is one of just four owners with at least 200 wins and a winning percentage over .600.

Owner	Team	Years	Winning Pct.
Robert Kraft	<b>Patriots</b>	1994-present	.687
Eddie DeBartolo, Jr.	49ers	1977-1999	.636
Clint Murchison, Jr.	Cowboys	1960-1983	.634
Joe Robbie	Dolphins	1966-1989	.609
Pat Bowlen	Broncos	1984-2018	.596

### **ALL-TIME POSTSEASON WINS**

Robert Kraft has 33 career postseason wins, which are the third-most in NFL history.

OWNERSHIP	YEARS	WINS
The Rooney Family, Pittsburgh (1933-present)	88	36
Green Bay Packers (1919-present)	102	36
Robert Kraft, New England (1994-present)	27	33
The Mara Family, N.Y. Giants (1925-present)	96	24
Eddie DeBartolo, Jr., San Francisco (1977-1999).	23	22
Al Davis, Oakland/Los Angeles (1972-2011)	40	21
Pat Bowlen, Denver (1984-2018)	35	21

### **KRAFT PASSES OTHER OWNERS**

The Patriots have 336 wins overall under Robert Kraft. He has produced more victories than every other Patriots owner combined. Under Kraft, the Patriots are 336-153 overall since he purchased the team in 1994. Kraft's predecessors in the owner's office went 225-276-9 in the 34 years prior to his purchase of the team.

### **CONTINUITY BREEDS SUCCESS**

New England is the first team in NFL history to win six Super Bowls with the same owner (Robert Kraft), head coach (Bill Belichick) and quarterback (Tom Brady).

### **PATRIOTS IN THE PLAYOFFS**

The Patriots have qualified for the playoffs 27 times in their 61-year history. Twenty-one of those playoff berths have come in the 27 seasons since Robert Kraft purchased the team in 1994, a dramatic contrast to the six total playoff berths the team earned in its first 34 years of existence. The Patriots have won 22 division crowns, including 17 in the last 20 seasons and 19 of which have come since Robert Kraft's purchase in 1994.

### **PATRIOTS PLAYOFF SEASONS (27)**

Year	How Qualified	Seed	Rec.	Result
2019	<b>Division Champions</b>	3	0-1	Wild Card Round
2018	<b>Division Champions</b>	2	3-0	Super Bowl Champions
2017	<b>Division Champions</b>	1	2-1	AFC Champions
2016	<b>Division Champions</b>	1	3-0	Super Bowl Champions
2015	<b>Division Champions</b>	2	1-1	AFC Championship Game
2014	<b>Division Champions</b>	1	3-0	Super Bowl Champions
2013	<b>Division Champions</b>	2	1-1	AFC Championship Game
2012	<b>Division Champions</b>	2	1-1	AFC Championship Game
2011	<b>Division Champions</b>	1	2-1	AFC Champions
2010	<b>Division Champions</b>	1	0-1	AFC Divisional Round
2009	<b>Division Champions</b>	3	0-1	Wild Card Round
2007	<b>Division Champions</b>	1	2-1	AFC Champions
2006	<b>Division Champions</b>	4	2-1	AFC Championship Game
2005	<b>Division Champions</b>	4	1-1	AFC Divisional Round
2004	<b>Division Champions</b>	2	3-0	Super Bowl Champions
2003	<b>Division Champions</b>	1	3-0	Super Bowl Champions
2001	<b>Division Champions</b>	2	3-0	Super Bowl Champions
1998	Wild Card	6	0-1	Wild Card Round
1997	<b>Division Champions</b>	3	1-1	AFC Divisional Round
1996	<b>Division Champions</b>	2	2-1	AFC Champions
1994	Wild Card	5	0-1	Wild Card Round
1986	Division Champions	3	0-1	AFC Divisional Round
1985	Wild Card	5	3-1	AFC Champions
1982*	16-Team Format	7	0-1	First Round
1978	Division Champions	2	0-1	AFC Divisional Round
1976	Wild Card	4	0-1	AFC Divisional Round
1963	Division Champions		1-1	AFL Championship Game

\*-Strike Year | Bold indicates Kraft era

37-21 Record

### A MODEL OF CONSISTENCY

Since Kraft took ownership of the team in 1994, the Patriots have had just three head coaches - Bill Parcells (1994-96), Pete Carroll (1997-99) and current head coach Bill Belichick (2000-present). The only team with fewer head coaches since 1994 is the Pittsburgh Steelers, who have had two: Bill Cowher (1992-2006) and Mike Tomlin (2007-present).

### FEWEST HEAD COACHES SINCE 1994

Pittsburgh	2
New England	
Baltimore Ravens*	3
NFL average	7.4

### AFC EAST HEAD COACHES SINCE 1994

New England	చ
N.Y. Jets	10
Buffalo	10
Miami	12

\*Since 1996



### **PATRIOTS**

- The New England Patriots are tied with the Pittsburgh Steelers for the most Super Bowl wins in the NFL with six.
- The Patriots have played in 11 Super Bowls, the most by any team in NFL history. Dallas, Denver and Pittsburgh have played in eight.
- The Patriots are third in NFL history with 15 Conference Championship Game appearances, one behind the 16 by Pittsburgh and San Francisco.
- The New England Patriots have 37 postseason victories, the most in NFL history. Pittsburgh is second with 36 playoff wins all-time.
- The New England Patriots earned seven No. 1 seeds, behind Denver (8) and San Francisco (9) since playoff seeding began in 1975.
- The Patriots earned a first-round playoff bye an NFL-best 14 times since the current playoff format was instituted in 1990. Pittsburgh and San Francisco are second with nine byes since 1990. New England is the only team in NFL history with nine straight first-round byes (2010-18).
- The Patriots have played in 58 postseason games, fourth-most in NFL history behind Dallas (63), Pittsburgh (62) and Green Bay (60).
- The Patriots need to play in two more postseason games in 2021 to become the fourth NFL team to play in 60 postseason games.
- The Patriots are second with 13 seasons of 12 wins since 1970, behind San Francisco's 14 seasons with 12 victories






- New England has won 13 games in a single season seven times in franchise history. Only San Francisco has more 13-win seasons with 10.
- The New England Patriots have won 14 or more games in a season five times, most in NFL history. San Francisco is second with four 14-win seasons.
- New England has 27 undefeated months since 2000, most in the NFL over that span. Indianapolis is second with 17 undefeated months during that time.
- The Patriots have 34 winning seasons since 1970, second all-time behind Pittsburgh's 37.
- The Patriots have 561 total victories, tied with Green Bay for the third-most wins since 1960, behind the 573 wins by Pittsburgh and the 567 wins by Dallas.
- New England has played in 999 games in franchise history (regular season and playoffs combined) and will play game No. 1,000 in Week 10 against Cleveland. They will become the first original AFL team to play in 1,000 games.
- With rookie free agent K Quinn Nordin making the initial 53-man roster in 2021, the Patriots have now had a rookie free agent make the opening day roster for the 18th straight season, the third-longest streak in the NFL. The L.A. Chargers have had a rookie free agent make their opening day roster for 25 straight seasons and Indianapolis has had a rookie free agent make their opening day roster for 23 straight seasons.
- The Patriots have finished in the top 10 for fewest points allowed in each of the last nine seasons (2012-2020) and need to accomplish the feat in 2021 to tie Tampa Bay, who became the last team to reach 10 straight seasons (1996-2005) for the fewest points allowed. The 2021 Patriots are 4th with 18.9 points allowed per game.

### **2021 TEAM NOTES**

### **2021 TEAM CAPTAINS**



### **2021 TEAM CAPTAINS WERE ELECTED BY TEAMMATES**

### **OFFENSE**

C David Andrews and RB James White

### **DEFENSE**

LB Dont'a Hightower and DB Devin McCourty

### SPECIAL TEAMS

WR Matthew Slater

McCourty and Slater were chosen captains for the 11th consecutive season. Andrews is a captain for the fifth straight year, and Hightower and White were elected for the fourth time.

### **DIFFERENT POSITIONS**

### **7 BEGAN CAREERS PLAYING A DIFFERENT SPOTS**

**JAKOB JOHNSON** – Moved from a college linebacker and tight end at Tennessee to an NFL fullback.

**BRANDON KING** – Moved from safety and defensive end at Auburn to a linebacker in the NFL.

**JAKOBI MEYERS** – Moved from a quarterback during his first year at North Carolina State to a wide receiver.

**GUNNER OLSZEWSKI** – Moved from a defensive back at Bemidji State to an NFL wide receiver and kick/punt returner.

**MIKE ONWENU** – Onwenu began his collegiate career at Michigan as a defensive lineman before switching to offensive line following his freshman season.

**HARVEY LANGI** – Began college career at Utah as a running back before moving to a linebacker and defensive end at BYU.

**RONNIE PERKINS** – Perkins moved from a defensive lineman at Oklahoma to an NFL linebacker.

### **GONE AND BACK**

26 players have had at least two stints with New England since 2000 (on the active roster with the Patriots for at least one game in each stint; on the active roster with another team for at least one game in between). That is tied with Seattle for the most in that category. In 2021, the Patriots have five such players returning for a second stint: Trent Brown, Jamie Collins (3 stints), Ted Karras, Harvey Langi and Kyle Van Noy. In addition, Brandon Bolden and Brian Hoyer (3 stints) are two other players on the active roster that have had at least two stints with the team.

### PLAYERS WITH MULTIPLE STINTS IN NEW ENGLAND

Player	Years
Tully Banta-Cain	2003-06, 2009-10
Caleb Benenoch	2019, 2020
Martelllus Bennett	2016, 2017
LeGarrett Blount	2013, 2014-16
Brandon Bolden	2012-17, 2019-21
Deion Branch	2002-05, 2010-12
Chad Brown	2005, 2007
Trent Brown	2018, 2021
Andre Carter	
Patrick Chung	2009-12, 2014-19
Thomas Clayton	2010, 2010
Michael Cloud	2003, 2005
lamie Collins	2013-16, 2019, 2021
Junic Coming	
Jonathan Freeny	2015-16, 2017
	2015-16, 2017
Jonathan Freeny	2015-16, 2017 2009-11, 2017-18, 2020-21
Jonathan Freeny Brian Hoyer	2015-16, 2017 2009-11, 2017-18, 2020-21 2016-19, 2021
Jonathan Freeny Brian Hoyer Ted Karras	2015-16, 2017 2009-11, 2017-18, 2020-21 2016-19, 2021 2017, 2021
Jonathan Freeny Brian Hoyer Ted Karras Harvey Langi	
Jonathan Freeny	
Jonathan Freeny  Brian Hoyer  Ted Karras  Harvey Langi  Steve Maneri  Jordan Richards	
Jonathan Freeny.  Brian Hoyer Ted Karras Harvey Langi Steve Maneri Jordan Richards Mike Rivera	2015-16, 2017 2009-11, 2017-18, 2020-21 
Jonathan Freeny.  Brian Hoyer Ted Karras Harvey Langi Steve Maneri Jordan Richards Mike Rivera Guss Scott	2015-16, 2017 2009-11, 2017-18, 2020-21 
Jonathan Freeny.  Brian Hoyer	2015-16, 2017 2009-11, 2017-18, 2020-21
Jonathan Freeny.  Brian Hoyer	2015-16, 2017 2009-11, 2017-18, 2020-21

### **COLLEGE TEAMMATES REUNITING**

The Patriots drafted two players from Alabama (QB Mac Jones and DL Christian Barmore) with their first two picks and drafted two players from Oklahoma with their next two picks (LB Ronnie Perkins and RB Rhamondre Stevenson) in the 2021 NFL Draft. Since 1970, the only other team to have two picks from one school followed by their next two picks from one school was the 1992 Los Angeles Rams who drafted DE Sean Gilbert (Pittsburgh) in the first round followed by DB Steve Israel (Pittsburgh) in the second round and then used two third-round picks for DL Marc Boutte (LSU) and WR Todd Kinchen (LSU).



# PATRIOTS CLAIM 12 STRAIGHT WINS OVER THE JETS

The Patriots secured a 54-13 victory over the Jets in Week 7 of the 2021 regular season to mark their 12th straight win over the New York Jets.

### PATRIOTS LONGEST WINNING STREAKS

Win Streak	Opponent	Date Begun	Date Ended
15	Buffalo Bills	12/27/03	12/26/10
12	New York Jets	11/27/16	current
11	Buffalo Bills	01/02/83	12/20/87
10	San Diego Chargers	12/02/73	10/14/01

### LONGEST CURRENT NFL WINNING STREAKS

Team	Opponent	Win Streak
New England Patriots	New York Jets	12
Philadelphia Eagles	New York Jets	11
Kansas City Chiefs	Denver Broncos	11

### **LONGEST NFL WINNING STREAKS**

Team	Opponent	Win Streak (Dates)
Miami Dolphins	Buffalo Bills	20 (1970-79)
San Francisco 49ers	St. Louis Rams	17 (1990-98)
Washington	Detroit Lions	16 (1968-97)
New England Patriots	<b>Buffalo Bills</b>	15 (2003-10)
San Francisco 49ers	Arizona Cardinals	15 (1990-98)

### PATRIOTS DEFENSE PRODUCES FOUR INTERCEPTIONS; END FIRST TWO JETS DRIVES WITH INTERCEPTIONS

The Patriots had four interceptions against the Jets (9/19/21), the most picks in a single game since they had four at Cincinnati on Dec. 15, 2019. The Patriots had four games with four picks total in 2019, including their game on Oct. 21, at the New York Jets, the only other time the Patriots picked off four passes against the Jets. The Patriots ended the first two Jets drives with interceptions from CB J.C. Jackson and DB Adrian Phillips, leading to 10 points. Jackson added a second interception in the second quarter, and Devin McCourty had a pick in the third quarter. The Patriots finished tied for the NFL lead with Pittsburgh and New Orleans with 18 interceptions in 2020. The Patriots have 8 picks so far in 2021.

### **PATRIOTS SCORE 50**

The Patriots finished with 54 points against the New York Jets on Oct. 24, 2021, the 14th time in team history that the team has scored at least 50 points. It is the 9th time scoring at least 50 points under Bill Belichick and the first since a 51-17 win vs Jacksonville on Sept. 27, 2015. The 54 points are the 7th most points scored in team history.

### PATRIOTS SCORE 50 AGAINST THE JETS FOR THE THIRD TIME IN TEAM HISTORY

The 50-point output marks the third 50-point game the Patriots have produced against the Jets. The Patriots scored a 56-3 win vs. the Jets on Sept. 9, 1979 and a 55-21 victory vs. the Jets on Oct. 29, 1978.

### PATRIOTS EXPLODE FOR 31 POINTS IN THE FIRST HALF

The Patriots scored 31 points in the first half against the Jets (10/24). It is the 12th time in team history that they have had a 30-point first half, the 10th time under Bill Belichick and the first since a 30-13 halftime lead in a 36-20 win at New Orleans on Sept. 17, 2017.

### PATRIOTS TIE TEAM RECORD WITH FOUR RUSHING TDS

The Patriots tied a team record with four rushing touchdowns in the win against the Jets (10/24). The Patriots have had four rushing touchdowns in a game 10 times overall. They have accomplished the mark four times against the Jets – Sept. 8, 1963, Oct. 18, 1976, Oct. 29, 1978 and Oct. 24, 2021.

### **PATRIOTS OFFENSE PRODUCES 32 FIRST DOWNS**

The Patriots offense produced 32 first downs in the win against the New York Jets (10/24), the 12th time in team history that they have had at least 32 first downs. It is the most since tying a team record with 35 first downs in the win vs. Jacksonville on Sept. 27, 2015.

### **PATRIOTS OFFENSE GAINS 551 TOTAL YARDS**

The Patriots offense generated 551 total yards against the New York Jets (10/24), the 7th highest total in team history and the most since 555 total yards at New Orleans on Sept. 17, 2017.

### **MOST TOTAL NET YARDS/GAME**

551	vs. N.Y. Jets. Oct. 24, 2021
555	at New Orleans, Sept. 17, 2017
580	at Buffalo, Sept. 30, 2012
597	vs. N.Y. Jets, Sept. 9, 1979
610	vs. Pittsburgh, Nov. 3, 2013
619	vs. Tennessee, Oct. 18, 2009
622	at Miami, Sept. 12, 2011

### PATRIOTS RECEIVERS HAVE NOW COMPLETED THREE PASSES IN 2020

Kendrick Bourne's 25-yard touchdown pass to Nelson Agholor against the Jets on Oct. 24 was the third pass completion by a Patriots wide receiver in 2021. Jakobi Meyers completed two passes vs. Tampa Bay on Oct. 3. The 2020 Patriots had four completions by wide receivers. The most passes completed by a New England team by non-quarterbacks was seven in 1981.

### **ARCHIVED TEAM NOTES**

### TWO DECADES OF DOMINANCE

The Patriots finished the 2010s with 125 regular season and 16 postseason wins (141 total), the most ever in a single decade.

### TEAMS OF THE DECADES

Team	Years	Reg. Season	Postseason	Total
New England	2010-19	125-35 (.781)	16-7 (.696)	141-42 (.770)
New England	2000-09	112-48 (.700)	14-4 (.778)	126-52 (.708)
Indianapolis	2000-09	115-45 (.719)	9-8 (.529)	124-53 (.701)
San Francisco	1990-99	113-47 (.706)	9-7 (.563)	122-54 (.693)

### **TRIUMPH IN THE 2000S**

The Patriots record of 279-107 (.723) since Bill Belichick became head coach in 2000 is the best in the NFL over that span.

### BEST RECORDS SINCE 2000 (INCLUDING POSTSEASON)

(INCLUDING PUSTSEASON)				
Team	W	L	<b>T</b>	Pct.
New England	279	107	0	.723
Pittsburgh	237	131	2	.643
Green Bay	231	140	2	.622
Indianapolis	225	147	0	.605
Baltimore	223	148	0	.601

### **AFC EAST SUPREMACY**

The New England Patriots own a 96-29 (.768) record in regular season AFC East games since the beginning of the 2001 season, compiling the best intra-division record of any team in the NFL.

### **NFL'S TOP DIVISIONAL RECORDS SINCE 2001**

Team	W	L	<b>T</b>	Pct.
New England	96	29	0	.768
Pittsburgh	87	38	1	.694
Green Bay	85	37	2	.694
Indianapolis	84	41	0	.672

### **AFC EAST DIVISIONAL RECORDS SINCE 2001**

Team	W	L	T	Pct.	Div. Titles	Years
New England	96	29	0	.768	17	2001, 03-07, 09-19
Miami	53	72	0	.424	1	2008
Buffalo	51	73	0	.411	1	2020
N.Y. Jets	50	74	0	.403	1	2002

The New England Patriots have won 16 division titles and have 16 playoff berths since realignment in 2002, most in the NFL.

### MOST DIVISION TITLES SINCE 2002 REALIGNMENT

Team	<b>Division Titles</b>	Playoff Berths
New England	16	16
Green Bay	11	14
Indianapolis		
Seattle		
Pittsburgh	9	12
Philadelphia	8	11

### **MOST DIVISION TITLES IN A DECADE**

The New England Patriots won 10 division titles in the 2010s, the most ever by a team in a single decade. The Patriots also won 11 straight division crowns overall from 2009-19, an NFL record.

### MOST DIVISION TITLES IN A DECADE

Team		<b>Division Titles</b>
New England	2010-19	10
Minnesota	1970-79	8
New England	2000-09	7
San Francisco	1980-89	7
Dallas	1970-79	7
L.A. Rams	1970-79	7
Pittsburgh	1970-79	7
Cleveland	1950-58	7

### **ALL-TIME WINNING SEASONS**

The Patriots have 34 seasons since the 1970 merger in which the team has finished above .500, second only to the Pittsburgh Steelers (37). New England also had 19 consecutive winning seasons from 2001-19, the second longest streak in NFL history.

### MOST WINNING SEASONS SINCE THE 1970 MERGER

Team	Seasons
Pittsburgh	37
New England	34
Dallas	33
Minnesota	31
Miami	31
Denver	29

### ALL-TIME WINNING SEASONS (CONTINUED)

### **MOST WINNING SEASONS SINCE 2001**

Team	Seasons
New England	19
Pittsburgh	15
Green Bay	15
Seattle	15
Baltimore	14
Indianapolis	14
Philadelphia	13

### **MOST CONSECUTIVE SEASONS AT .500**

### MOST CONSECUTIVE SEASONS WITH A .500 RECORD OR BETTER

Team	Seasons	Consecutive Seasons
Dallas	1965-85	21
New England	2001-19	19
Cleveland	1957-73	17

### **17 STRAIGHT 10-WIN SEASONS**

New England reached at least 10 regular season wins for 17 consecutive seasons (2003-19), most in the NFL since the 1970 merger.

### **MOST CONSECUTIVE 10-WIN SEASONS**

Team	Years	Consec. Seasons w/10+ Wins
New England	2003-19	17
San Francisco	1983-18	16
Indianapolis	2002-10	9
Dallas	1975-81	7

### **TEN STRAIGHT 11-WIN SEASONS**

The Patriots won 11 games 21 times in team history, including an NFL record 10 consecutive seasons from 2010-19. The Patriots have had 11 or more wins 16 times in Robert Kraft's 27 seasons of ownership after having only four 11-win seasons prior to Kraft purchasing the team (1976, '78, '85 & '86).

### **MOST 11-WIN SEASONS SINCE 1970 MERGER**

Team	11+ Win S	easons
New Engla	and	21
Pittsburgh		18
Dallas		17
San Franci	sco	16
Denver		15

### **TEN STRAIGHT 11-WIN SEASONS**

### MOST CONSECUTIVE 11-WIN SEASONS

Team	Years	Consec. Seasons w/11+ Wins
New England	2010-19	10
Indianapolis	2003-09	7
Dallas	1976-81.	6
San Francisco	1994-98.	5

### **SEASONS WITH A DOZEN W'S**

The Patriots have 13 seasons of 12 or more wins since 1970, second-most in the NFL over that span.

### **MOST 12-WIN SEASONS SINCE 1970 MERGER**

Team	12+ Win Seasons
San Francisco	14
New England	13
Dallas	12
Denver	11
Pittsburgh	11

### **FLOATING ABOVE .500**

Since 2001, the New England Patriots have held a record below .500 for only 29 weeks, fewest in the NFL over that span.

### **FEWEST WEEKS UNDER .500 SINCE 2001**

Team	Weeks Under .500
New England	29
Pittsburgh	66
Baltimore	68
Green Bay	71
Denver	90

### **MOST WINS AMONG ORIGINAL AFL TEAMS**

The Patriots have the most overall wins among the original eight AFL teams.

### OVERALL VICTORY TOTAL OF ORIGINAL AFL TEAMS (INCLUDING PLAYOFFS)

Team	W	L	<b>T</b>
New England	561	429	9
Denver	516	457	10
Kansas City	515	449	12
Las Vegas	511	462	11
L.A. Chargers	476	483	11
Tennessee	475	499	6
Buffalo	459	507	8
N.Y. Jets	424	533	8

### **TOP 3 IN WINS SINCE 1960**

Since the Patriots franchise began play in 1960, they are tied with Green Bay for the third-most wins.

### MOST WINS IN PRO FOOTBALL SINCE 1960 (INCLUDING PLAYOFFS)

Team	W	L	<b>T</b>
Pittsburgh Steelers	573	416	10
Dallas Cowboys	567	428	6
New England Patriots	561	429	9
Green Bay Packers	561	418	15

### **NFL'S BEST AT HOME**

Since Gillette Stadium opened in 2002, the Patriots own the NFL's best home record. The Patriots hold a 127-30 (.809) record at home in regular season games and a 146-34 (.811) record including playoffs. The Patriots are an NFL-best 190-58 at home since 1994, the year Robert Kraft purchased the team.

### BEST HOME RECORDS SINCE 2002 (INCLUDING PLAYOFFS)

Team	W	L	<b>T</b>	Pct
New England	146	34	0	.811
Pittsburgh	119	49	1	.707
Green Bay	118	48	2	.708
Seattle	117	51	0	.696
Baltimore	117	46	0	.718

### **ROAD WARRIORS**

Since the start of the 1994 season when Robert Kraft purchased the team, the Patriots have the best regular season road record in the NFL. New England has finished undefeated on the road twice (2007 and 2016).

### **BEST ROAD RECORDS SINCE 1994**

Team	W	L	T	Pct
New England	136	84	0	.618
Pittsburgh	122	96	1	.559
Green Bay	116	106	0	.523
Indianapolis	112	108	0	.509
New Orleans	112	108	0	.509

### WINNING THE CLOSE ONES

Since 2001, New England owns the NFL's best record (including postseason) in games decided by three points or fewer. New England is 7-2 in those close games in the playoffs.

### BEST RECORD IN GAMES DECIDED BY 3 POINTS OR FEWER SINCE 2001 (INCLUDING PLAYOFFS)

Team	W	L	T	Win Pct
New England	46	22	0	.676
Indianapolis	50	30	0	.625
Seattle	47	37	1	.559
N.Y. Jets	38	30	0	.559
Tennessee	49	39	0	.557
Las Vegas	41	34	0	.547
Denver	43	36	0	.544
New Orleans	45	38	0	.542

### **INTER-CONFERENCE RECORD**

The New England Patriots own a 60-20 (.750) record vs. NFC teams since realignment in 2002, the best inter-conference record in the NFL during that time.

### **NFL'S BEST INTER-CONFERENCE RECORD SINCE 2002**

Team	W	L	T	Pct.
New England	60	20	0	.750
Pittsburgh	53	25	1	.677
Indianapolis	50	29	0	.633
Baltimore	49	29	0	.628

### **MODEL OF CONSISTENCY**

The New England Patriots have had only one head coach since 2000, showing a level of stability unparalleled in the AFC East.

### **HEAD COACHES IN AFC EAST SINCE 2000**

Team New England	Head Coaches
N.Y. Jets	
Buffalo	10
Miami	10

### OFFENSE

### **PUT A RUSH ON THAT**

The Patriots finished fourth in the NFL with 2,346 rushing yards in 2020, the fourth-highest single-season rushing total in team history.

### MOST RUSHING YARDS IN A SEASON IN PATRIOTS HISTORY

Season	Attempts	Yards	Average/Gm
1978	671	3,165	197.8
1976	591	2,948	184.3
1983	538	2,605	162.8
2020	502	2,346	146.6
1985	565	2,331	145.7
1977	603	2.303	164.5

The Patriots finished the season with 4.67 yards per rushing attempt in 2020, the fourth-highest average in team history.

### HIGHEST RUSHING AVERAGE IN A SEASON IN PATRIOTS HISTORY

Season	Attempts	Yards	Average/Rush
1976	591	2,948	4.99
1983	538	2,605	4.84
1978	671	3,165	4.72
2020	502	2,346	4.67
1962	432	1,970	4.56

The Patriots scored 20 rushing touchdowns in 2020, tied for seventh-most in a single season in team history and tied for sixth in the NFL in 2020.

### MOST RUSHING TDS IN A SEASON IN TEAM HISTORY

Season	Rush TDs
1978	30
2012	25
1976	24
1981	23
2008	21
1974	21
2020	20
2006	20

### **PENALTY-FREE FOOTBALL**

The Patriots committed an NFL-low 62 penalties in 2020, tied for sixth-fewest in a 16-game season.

### **FEWEST PENALTIES IN A 16-GAME SEASON**

TETTEST TETTALITES IN A 10 CAME SEASON			
Season	Team	Penalties	
2012	Atlanta Falcons	55	
2008	New England Patriots	57	
2010	Atlanta Falcons	58	
2007	Seattle Seahawks	59	
1992	New Orleans Saints	60	
2020	New England Patriots	62	
2001	New York Jets	62	
1991	Miami Dolphins	62	

### **400-POINT SEASONS**

The Patriots set an NFL record with 13 straight seasons of at least 400 total points (2007-19). The Chargers previously held the record by scoring at least 400 points in eight consecutive seasons from 2004-11. New Orleans has a current streak of 10 straight seasons with 400 points (2011-20).

### PROTECTING THE BALL

Since 2008, the Patriots lead the NFL with 86 regular season games without turning the ball over. The Patriots are 75-11 in those games.

# ZERO TURNOVER GAMES (SINCE 2008)

New England	86
Green Bay	85
Kansas City	71
Seattle	68
Indianapolis	63
San Francisco	61

### **BALL SECURITY PAYS OFF**

Since 2001, the Patriots are an NFL-best 149-28 when not throwing an interception.

### **ZERO INT GAMES**

Team	Games with No Ints	W-L-T	Win Pct.
New England	177	149-28-0	842
Green Bay	164	134-28-2 .	823
Kansas City	161	111-50-0	689
Seattle	157	113-43-1	723
Jacksonville	148	84-64-0	568

### **RUSH TO VICTORY**

Since 2000, New England is 54-5 in the regular season when a Patriot reaches 100 yards rushing. The only losses during the Bill Belichick era came in a 29-28 loss at Miami (12/20/04) when Corey Dillon rushed for 121 yards, at Kansas City (10/05/20) when Damien Harris had 100 yards rushing in a 26-10 loss, a 24-21 defeat at Buffalo (11/01/20) when Harris had 102 yards rushing. vs. Miami (9/12/21) when Harris had 100 yards and vs. Dallas (10/17/21) when Harris had 101 yards.

# **DEFENSE**

#### **FORCING THE ISSUE**

The Patriots lead the NFL with a plus-230 turnover margin since 1994.

#### **NFL TURNOVER MARGIN SINCE 1994**

New England	+230
Kansas City	+152
Green Bay	+123

#### **LIMITING OFFENSES**

The 2020 New England Patriots finished 7th in the NFL for fewest points allowed with 22.1 points allowed per game. The Patriots have finished in top 10 in fewest points allowed in each of the last nine seasons, which is the longest current streak. The last team to do that in nine or more consecutive seasons is Tampa Bay (10 straight from 1996 to 2005). The 2021 Patriots are 4th in the NFL with 18.9 points allowed.


# **SPECIAL TEAMS**

#### **MOST BLOCKED KICKS SINCE 2014**

The Patriots are tied with Philadelphia for the NFL lead with 20 blocked kicks since 2014.

New England	20 (9 FGs, 3 XPs & 8 Punts)
Philadelphia	20
Denver	19
Miami	16
Dalking and	10







#### **REGULAR SEASON HOME RECORD SINCE 2002**

Team	W	L	T	Pct.
New England	127	30	0	.809
Baltimore	115	42	0	.732
Green Bay	111	42	2	.723
Pittsburgh	112	44	1	.717
Indianapolis	108	49	0	.688
Seattle	107	49	0	.686

#### **HOME PLAYOFF RECORD SINCE 2002**

Team	W	L	Pct.
Seattle	10	2	.833
San Francisco	5	1	.833
New England	19	4	.826
New Orleans	7	2	.778
Indianapolis	8	3	.727

# HOME RECORD SINCE 2002 (INCLUDING PLAYOFFS)

Team	W	L	<b>T</b>	Pct.
New England	146	34	0	.811
Baltimore	117	46	0	.718
Green Bay	118	48	2	.708
Pittsburgh	119	49	1	.707
Seattle	117	51	0	.696

# HOME RECORD AFTER HALLOWEEN SINCE 2002 (INCLUDING PLAYOFFS)

Team	W	L	<b>T</b>	Pct.
New England	83	20	0	.806
Baltimore	71	26	0	.732
Indianapolis	71	28	0	.717
Pittsburgh	69	28	1	.709
Spattle	71	30	Λ	703

#### **HOME RECORD VS. NFC SINCE 2002**

Team	W	L	T	Pct.
Baltimore	31	8	0	.795
Pittsburgh	31	8	1	.788
New England	30	11	0	.732

#### **HOME RECORD VS. DIVISIONAL OPPONENTS SINCE 2002**

Team	W	L	<b>T</b>	Pct.
New England	49	10	0	.831
Indianapolis	45	14	0	.763
Pittsburgh	43	15	0	.741
Green Bay	41	15	2	.724
Seattle	40	18	0	.690

# POINT DIFFERENTIAL AT HOME SINCE 2002 (INCLUDING PLAYOFFS)

Team	Point Differential
New England	1,864
Green Bay	1,254
Baltimore	1,226
Pittsburgh	1,118
Seattle	1,116

# POINTS ALLOWED PER GAME AT HOME SINCE 2002 (INCLUDING PLAYOFFS)

Team	Point Average
Baltimore	17.3
New England	17.8
Seattle	19.2
Pittsburgh	19.3
Green Bay	19.5
Philadelphia	19.7

# POINTS SCORED PER GAME AT HOME SINCE 2002 (INCLUDING PLAYOFFS)

Team	Point Average
New England	27.6
New Orleans	26.6
Green Bay	25.8
Indianapolis	24.7
Los Angeles Chargers	24.5



#### TEAM

6

The Patriots opened and then will close the season with Miami, marking the sixth time in team history that the team will open and close the season against the same opponent. It also happened in 2003 and 2013 against Buffalo, 1974 and 1987 against Miami and 1981 against the Baltimore Colts.

#### 9

The Patriots have finished in top 10 in fewest points allowed in each of the last nine seasons, which is the longest current streak. The last team to do that in 9 or more consecutive seasons is Tampa Bay (10 straight from 1996 to 2005).

#### 13.8

Gunner Olszewski is second in the NFL with an 13.8-yard punt return average. He led the NFL with a 17.13-yard average in 2020.

#### 18

With K Quinn Nordin making the 53-man roster, the Patriots have now had a rookie free agent make the team for 18 straight seasons.

#### 19

Mac Jones completed 19 straight passes vs. Tampa Bay on Oct. 3, tied with Tom Brady for the longest streak in Patriots history.

#### 21

Nick Folk leads the NFL with 21 field goals.

#### 22

J.C. Jackson (22) leads the NFL in interceptions since entering the NFL in 2018.

#### 19

The Patriots went 19 straight seasons (2001-19) without being swept in a series by a division opponent, the longest such streak since the 1970 NFL merger.

#### 36

K Nick Folk made a franchise-record 36 straight field goals, tied for the sixth longest in NFL history.

#### 51

Nick Folk's 51-yard field goal at N.Y. Jets (11/09/20) and his 50-yarder vs. Arizona (11/29/20) are the longest game-winning field goals as time expired in Patriots history. The previous long was 48 yards by Adam Vinatieri in Super Bowl XXXVI vs. the Rams.

#### 70

Mac Jones (74.4) and (73.3) completed over 70 percent of his passes in his first two games and became the first NFL quarterback to start his career with two 70-plus completion games.

#### 95

The Patriots have gone 95 straight games (regular and postseason) scoring in the first half, an NFL record. The Patriots also own the second-longest streak at 82 games with a first-half score (2006-11).

#### 103-3

The Patriots are 103-3 all-time at Gillette Stadium in the regular season when leading at halftime.

#### 135

Mac Jones tied Joe Burrow (2020) for the most completions in a players first five NFL games with 135 completions.

#### 2,135

Mac Jones leads all rookie quarterbacks with 2,135 passing yards through the first nine weeks.

#### 2,477

The Patriots have 2,477 total touchdowns since 1960, the third-most since that time behind Dallas (2,506) and Green Bay (2,482).

#### **ROBERT KRAFT**

6

The number of Super Bowl championships the Patriots have won since Robert Kraft purchased the team in 1994. That mark is tied for most in Super Bowl history.

#### 10

The number of conference championships the Patriots have won since Robert Kraft purchased the team in 1994, the NFL record for most conference championships as an owner.

#### 19

The number of division championships won by the Patriots since Kraft purchased the team in 1994.

#### 21

The number of playoff berths earned by the Patriots in the 27 seasons since Robert Kraft purchased the team.

#### 48

The number of playoff games the Patriots have appeared in since 1994, the most in the NFL. Green Bay is second with 36.

#### 336

The number of games the Patriots have won, including playoffs, since Robert Kraft purchased the franchise in 1994. Prior to Kraft's ownership, the team had won 225 total games in its entire 34-year history from 1960-93.

#### **BILL BELICHICK**

3

Bill Belichick's 316 wins (regular season and playoffs combined) ranks third among all-time NFL head coaches.

#### 4

Bill Belichick is the first head coach to lead his team to four 500-point seasons (2007, 10-12).

#### 6

Bill Belichick has won six Super Bowls as a head coach, the most Super Bowl wins by a head coach in NFL history.

#### 7

The number of 13-win seasons by Bill Belichick, the most among all NFL coaches.

#### 9

Bill Belichick has the most conference championships by a head coach with nine.

#### 12

Super Bowl LIII was Belichick's 12th Super Bowl overall, including nine as a head coach and three as an assistant coach.

#### 19

Bill Belichick led the Patriots to 19-straight seasons with a winning record (2001-19), second all-time behind Tom Landry, whose Dallas Cowboys accomplished the feat 20 straight seasons from 1966-85.

#### 31


Bill Belichick has the most postseason victories by an NFL coach with 31. Tom Landry is second with 20 postseason wins.

#### 50

Bill Belichick has won at least one game in 50 different stadiums, including the postseason.



# BILL BELICHICK NEWS 8 NOTES



# **BELICHICK BY THE NUMBERS**

47<sup>TH</sup> COACHING SEASON | 47<sup>TH</sup> NFL SEASON
22<sup>ST</sup> SEASON AS PATRIOTS HEAD COACH
27<sup>TH</sup> HEAD COACHING SEASON

**SUPER BOWL WINS (8):** 

'86 | '90 | '01 | '03 | '04 | '14 | '16 | '18

**CONFERENCE TITLES (12):** 

'86 | '90 | '96 | '01 | '03 | '04 | '07 | '11 | '14 | '16 | '17 | '18

**DIVISION TITLES (24):** 

'75 | '78 | '86 | '89 | '90 | '96 | '98 | '01 | '03 | '04 | '05 | '06 | '07 | '09 | '10 | '11 | '12 | '13 | '14 | '15 | '16 | '17 | '18 | '19

CAREER RECORD: **316-152** (.**675**)
REGULAR SEASON: **285-140** (.**671**)
POSTSEASON: **31-12** (.**721**)
PATRIOTS RECORD: **279-107** (.**723**)

Bill Belichick is the only head coach in NFL history to win six Super Bowl titles. He won more games overall (141) during a 10-year stretch (2010-19) than any other coach in NFL history. In 2007, Belichick led the Patriots to the fourth undefeated and untied regular season in NFL history and the first since the NFL established a 16-game schedule in 1978. His 47 consecutive years as an NFL coach are most in NFL history, passing the 45 by Dick LeBeau. The only other NFL coach with at least 40 consecutive NFL coaching seasons is Tom Moore with 41.



#### **BELICHICK POINTS OF INTEREST**

- Belichick has an NFL-best six Super Bowl championships as a head coach, joining George Halas and Curly Lambeau as the only NFL coaches with six championships since the league began postseason play in 1933.
- Belichick is third all-time with 285 career regular season wins, behind Don Shula (328) and George Halas (318).
- Belichick has 316 total victories (regular season and playoffs combined), third all-time behind Don Shula (347) and George Halas (324).
- Belichick's 17 division titles are most by a head coach in NFL history.
   Don Shula and Tom Landry are tied for second with 13.
- Belichick owns the NFL record with 17 seasons of 11 wins in the regular season. Don Shula is second with 13.
- Belichick has the NFL record with 13 seasons with 12 regular season victories. Don Shula is second with eight.

#### **BELICHICK POINTS OF INTEREST**

- Belichick is the only head coach in NFL history with seven seasons of 13-plus wins. George Seifert is second with four 13-win seasons.
- Belichick has five 14-win seasons. George Seifert is second with three 14-win seasons.
- Belichick has led his teams to 18 postseason berths as a head coach, tied with Tom Landry for second all-time, behind the 19 by Don Shula.
- The 2021 is Belichick's 47th consecutive NFL season as a coach, the most consecutive coaching seasons in NFL history.
- Belichick has 249 regular season wins with the Patriots and needs one more regular season wins in 2021 to reach 250 and join Tom Landy (250). Don Shula (257) and George Halas (318) to become the fourth coach with at least 250 career regular season wins with one team

#### **ACCOMPLISHMENTS**

- Belichick (468 games) coached in his 455th game at L.A. Chargers (12/06/20), moving past Tom Landry for the third-most games coached, behind the 526 by Don Shula and the 506 by George Halas.
- Belichick has 249 regular season wins as New England Patriots head coach, fourth-most for a head coach with a single team behind George Halas's 318 with Chicago, Don Shula's 257 with Miami and Tom Landry's 250 with Dallas
- Belichick is in his 22nd year as head coach of the New England Patriots in 2020 and is one of seven to serve as head coach for one team for at least 20 years.

#### THE SECOND HIGHEST WINNING PCT.

Bill Belichick's 316 career wins as a head coach are third-most in NFL history and his career winning percentage of .675 is second in NFL history.

# TOP WINNING PERCENTAGE AMONG HEAD COACHES WITH AT LEAST 160 WINS (INCL. POSTSEASON)

Head Coach	Team(s)	Years	W	L	T	Pct.
George Halas	Chicago	1920-29, 33-41,	324	151	31	.682
		46-55, 58-67				
Bill Belichick	CLE/NE	1991-95, 2000-21	316	152	0	.675
Don Shula	BLT/MIA	1963-95	347	173	6	.666
Curly Lambeau	GB/CHI/WAS	1921-53	229	134		630

**NOTE:** Winning percentage calculated using current NFL rules, counting a tie as a half-win, half-loss.

#### **MOVING ON UP**

Bill Belichick ranks third all-time in NFL history with 316 career wins.

#### MOST WINS BY NFL COACHES (INCL. POSTSEASON)

<b>Head Coach</b>	Team(s)	Years	W	L	T
Don Shula	BLT/MIA	1963-95	347	173	6
George Halas	Chicago	1920-29, 33-41,	324	151	31
		46-55, 58-67			
Bill Belichick	CLE/NE	1991-95, 2000-21	316	152	0
Tom Landry	Dallas	1960-88	270	178	6
Andy Reid	PHI/KC	1999-2021	243	149	1

Curly Lambeau GB/CHI/WAS 1921-53 229 134 22

#### **SUPER SUCCESS**

Bill Belichick has won six Super Bowls, the most by a head coach.

#### **MOST SUPER BOWL VICTORIES**

Head Coach	Team	Titles	Seasons
Bill Belichick	New England	6	2001, 03-04, 14, 16, 18
Chuck Noll	Pittsburgh	4	1974-75, 78-79
Joe Gibbs	Washington	3	1982, 87, 91
Bill Walsh	San Francisco	3	1981, 84, 88
	Bill Belichick Chuck Noll Joe Gibbs	Bill BelichickNew EnglandChuck NollPittsburghJoe GibbsWashington	Bill BelichickNew England6Chuck NollPittsburgh4Joe GibbsWashington3

**NOTE:** Sorted by most recent championship. Super Bowls have determined the NFL champion since 1966.

#### **ELITE COMPANY**

Bill Belichick joined George Halas and Curly Lambeau as the only coaches with six NFL championships.

#### **HEAD COACHES WITH FOUR OR MORE NFL TITLES**

Coach	NFL Titles	Championship Teams
Bill Belichick	6	New England (SB XXXVI, XXXVIII,
		XXXIX, XLIX, LI and LIII)
George Halas	6	Chicago (1921, 33, 40, 41, 46 & 63)
Curly Lambeau	6	Green Bay (1929, 30, 31, 36, 39 & 44)
Vince Lombardi	5	Green Bay (1961, 62, 65, SB I & II)
Chuck Noll	4	Pittsburgh (SB IX, X, XII, XIV)

#### **12 SUPER BOWL APPEARANCES**

Super Bowl LIII was Bill Belichick's 12th career Super Bowl appearance, the most appearances by a coach who eventually became a head coach.

# MOST SUPER BOWL APPEARANCES AS A HEAD COACH (INCLUDING YEARS AS AN ASSISTANT)

Bill Belichick	12 (nine as a head coach)
Dan Reeves	7 (four as a head coach)
Don Shula	6 (six as head coach)
Tom Landry	5 (five as a head coach)
Chuck Noll	5 (four as a head coach)
Marv Levy	5 (four as a head coach)
Andy Reid	5 (three as a head coach)

# NINE CONFERENCE TITLES ARE THE MOST IN SUPER BOWL ERA

The 2018 AFC Championship was Bill Belichick's ninth conference championship, the most in NFL history during the Super Bowl era (since 1966).

#### MOST CONFERENCE CHAMPIONSHIPS BY A HEAD COACH IN SUPER BOWL ERA

HEAD COACH	TEAM	#	SEASONS	SUPER BOWL APPEARANCES
Bill Belichick	New England	9	2001, 2003, 2004, 2007, 2011, 2014, 2016, 2017, 2018	XXXVI, XXXVIII, XXXIX, XLII, XLVI, XLIX, LI, LII, LIII
Don Shula	Baltimore/Miami	6	1968, 1971, 1972, 1973, 1982, 1984	III, VI, VII, VIII, XVII, XIX
Tom Landry	Dallas	5	1970, 1971, 1975, 1977, 1978	V, VI, X, XII, XIII
Joe Gibbs	Washington	4	1982, 1983, 1987, 1991	XVII, XVIII, XXII, XXVI
Bud Grant	Minnesota	4	1969, 1973, 1974, 1976	IV, VII, IX, XI
Marv Levy	Buffalo	4	1990, 1991, 1992, 1993	XXV, XXVI, XXVII, XXVIII
Chuck Noll	Pittsburgh	4	1974, 1975, 1978, 1979	IX, X, XIII, XIV
Dan Reeves	Denver/Atlanta	4	1986, 1987, 1989, 1998	XXI, XXII, XXIV, XXIII

#### **POSTSEASON COACHING MARK**

Bill Belichick coached in his NFL-record 37th postseason game in the 2017 AFC Divisional Playoff against Tennessee, moving past Tom Landry and Don Shula. He has now coached in 43 postseason games, the most in NFL history.

#### MOST POSTSEASON GAMES AS A HEAD COACH

Head Coach	Team(s)	Games
Bill Belichick	Cleveland/New England	43
Tom Landry	Dallas	36
Don Shula	Baltimore/Miami	36
Andy Reid	Philadelphia/Kansas City	32
Chuck Noll	Pittsburgh	24
Mike Holmgren	Green Bay/Seattle	24
Joe Gibbs	Washington	24

#### 13 CONFERENCE CHAMPIONSHIP GAME APPEARANCES

Coach Belichick reached his 13th conference championship game as a head coach in 2018, extending his record for the most since the 1970 merger.

# MOST CONFERENCE CHAMPIONSHIP GAMES AS A HEAD COACH

	Conference Championship Games
Bill Belichick	13
Tom Landry	10
Andy Reid	8
	7
Chuck Noll	7
John Madden	6
Bill Cowher	6

#### **MOST POSTSEASON WINS**

Coach Belichick earned his NFL-record 21st postseason victory after the Patriots defeated the Indianapolis Colts in the 2014 AFC Championship Game. He now has 31 career postseason victories.

#### MOST PLAYOFF WINS BY AN NFL HEAD COACH

COACH	TEAM(s)	WINS
Bill Belichick	CLE/NE	31
Tom Landry	Dallas	20
Don Shula	BLT/MIA	19
Andy Reid	KC/PHIL	17
Joe Gibbs	Washington	17
Chuck Noll	Pittsburgh	16

# BEST NFL POSTSEASON WIN PERCENTAGE (MINIMUM 10 GAMES)

HEAD COACH	TEAM	W	L	PCT.
Vince Lombardi	GB/WAS	9	1	.900
Tom Flores	Oakland	8	3	.727
Bill Belichick	CLE/NE	31	12	.721
Bill Walsh	San Francisco	10	4	.714
Joe Gibbs	Washington	17	7	.708
Jimmy Johnson	DAL/MIA	9	4	.692

#### **POSTSEASON BERTHS**

Bill Belichick has led his teams to 18 postseason berths, tied for second all-time among NFL head coaches.

# NFL HEAD COACHES WITH THE MOST POSTSEASON BERTHS

<b>Head Coach</b>	Postseason Appearances
Don Shula	19
Bill Belichick	18
Tom Landry	18

#### **DIVISION TITLES RECORD**

Coach Belichick guided the Patriots to the AFC East title in 2019. His 17 division titles are the most by a head coach in NFL history. Don Shula and Tom Landry are second with 13 titles.

#### **MOST CONSECUTIVE DIVISION TITLES**

Coach Belichick is the first NFL coach to lead his team to 11 consecutive division titles, after claiming the AFC East crown in 2019. Paul Brown (1950-55), Tom Landry (1966-71), Bud Grant (1973-78) and Chuck Noll (1974-79) led their teams to six straight titles.

# NFL COACHES WITH THE MOST CONSECUTIVE DIVISION TITLES

Head Coach	Team	Consec. Div. Titles
Bill Belichick	New England	11 (2009-19)
Paul Brown	Cleveland	6 (1950-55)
Tom Landry	Dallas	6 (1966-71)
Bud Grant	Minnesota	6 (1973-78)
Chuck Noll	Pittsburgh	6 (1974-79)

#### **CAREER MILESTONE**

Coach Belichick is the fourth NFL head coach to reach 250 career regular season victories. His 285 regular season wins are third-most all-time.

#### MOST REGULAR SEASON WINS, NFL HEAD COACHES

Head Coach	Team(s)	W	L	T
Don Shula	BLT/MIA	328	156	6
George Halas	Chicago	318	148	31
Bill Belichick	CLE/NE	285	140	0
Tom Landry	Dallas	250	162	6
Curly Lambeau	GB/CHI/WAS	226	132	22
Andy Reid	PH/KC	226	134	1

#### **CLIMBING THE WINS LADDER**

Belichick has 249 career regular season wins with the Patriots, the fourth-most regular season wins with one team among head coaches.

# NFL HEAD COACHES WITH THE MOST REGULAR SEASON WINS WITH ONE TEAM

Coach	Team	W	L	<b>T</b>
George Halas	Chicago	318	148	31
Don Shula	Miami	257	133	2
Tom Landry	Dallas	250	162	6
Bill Belichick	New England	249	96	0
Curly Lambeau	Green Bay	209	104	21

#### PATRIOTS RENAISSANCE

Once head coach Bill Belichick implemented his coaching design on the Patriots, his approach has given him the best record of any NFL head coach since 2001 (including the postseason).

# NFL COACHES RECORDS SINCE 2001 (MINIMUM 50 GAMES)

Coach	Team(s)	W	L	T	Pct.
Bill Belichick	New England	274	96	0	.741
Tony Dungy	TB/IND	101	41	0	.711
Jim Harbaugh	San Francisco	49	22	1	.688
Sean McVay	L.A. Rams	53	26	0	.671
Bill Cowher	Pittsburah	70	35	1	.665

#### 3X COACH OF THE YEAR

The Associated Press has named Bill Belichick the NFL's Coach of the Year in 2003, 2007 and 2010. He joined Don Shula (four-time winner) and Chuck Knox as the only three-time winners.

#### **ABOVE THE CENTURY MARK**

Bill Belichick has an overall record of 316-152, 164 games above the .500 mark. Belichick, Don Shula and George Halas are the only coaches with 100 more wins than losses.

#### **COACHES WITH 100 OR MORE WINS THAN LOSSES**

Head Coach	Team(s)	W	L	T	Wins above .500
Don Shula	BLT/MIA	347	173	6	174
George Halas	Chicago	324	151	31	173
Bill Belichick	CLE/NE	316	152	0	164

#### **500+ FOR 3 STRAIGHT YEARS**

Coach Belichick became the first head coach in NFL history to lead his team to three straight 500-point seasons (2010-12) and four overall (2007-589, 2010-518, 2011-513 and 2012-557). St. Louis was the only other team to have done it three times (1999-526, 2000-540, 2001-503).

#### **BILL BELICHICK'S 500-POINT SEASONS**

Season	Points Scored
2007	589
2010	518
2011	513
2012	557

#### TWO DECADES WITH THE PATRIOTS

The 2021 season is Bill Belichick's 22nd year as head coach of the New England Patriots. He is one of seven to coach one team for at least 20 years.

#### 20 YEAR HEAD COACHES WITH ONE TEAM

Head Coach	Years with Team
George Halas	40 with Chicago
Curly Lambeau	29 with Green Bay
Tom Landry	29 with Dallas
Don Shula	26 with Miami
Chuck Noll	23 with Pittsburgh
Steve Owen	23 with N.Y. Giants
Bill Belichick	22 with New England

#### **BETTER THAN AVERAGE**

Coach Belichick led the Patriots to 19 straight seasons with a winning record (2001-19), second all-time behind Tom Landry, whose Dallas Cowboys accomplished the feat 20 straight seasons.

# MOST CONSECUTIVE SEASONS WITH A WINNING RECORD

Head Coach	Team	Years
Tom Landry	Dallas	20 – 1966-85
Bill Belichick	New England	19 – 2001-19
Curly Lambeau	Green Bay	14 – 1934-47
Curly Lambeau	Green Bay	12 – 1921-32
George Halas	Chicago	10 – 1933-42
John Madden	Oakland	10 – 1969-78

#### **DOUBLE-DIGIT WINS**

Coach Belichick led New England to 17 consecutive seasons with at least 10 wins, an NFL record.

#### **MOST CONSECUTIVE 10-WIN SEASONS**

Team	Years	Consec. Seasons w/10+ Wins
New England	2003-19	
San Francisco	1993-98	16
Indianapolis	2002-10	9
Dallas	1975-81	7

#### **DIVISIONAL SUCCESS**

# HIGHEST WIN PCT. VS. DIVISION OPPONENTS (SINCE 1970 - MINIMUM 60 GAMES)

Head Coach	Team(s)	W	L	T	Win Pct.
George Allen	LAR/WAS	42	18	2	.700
Mike Tomlin	Pittsburgh	59	26	1	.692
Bud Grant	Minnesota	69	31	1	.688
Tom Landry	Dallas	101	46	0	.687
Bill Belichick	CLE/NE	113	52	0	.685

#### **MOST WINS VS. DIVISION OPPONENTS SINCE 1970**

Head Coach	Team(s)	Wins vs. Div. Opponents
Don Shula	Miami	132
Bill Belichick	CLE/NE	113
Tom Landry	Dallas	101
Dan Reeves	DEN/NYG/	ATL95
Marty Schottenheimer	CLE/KC/SI	D/WAS95

# **WR** NELSON **AGHOLOR**



#### A DEEP THREAT

• WR Nelson Agholor finished second in the NFL in 2020 by averaging a career-high 18.7 yards per reception.

#### 2020 NFL YARDS PER RECEPTION LEADERS (MINIMUM 30 RECEPTIONS)

Player	Team	Rec.	Yds.	Avg.
1. M. Valdes-Scantling	Green Bay	33	690	20.9
2. Nelson Agholor	Las Vegas	48	896	18.7
3. DJ Moore	Carolina	66	1,193	18.1
4. Gabriel Davis	Buffalo	35	599	17.1
5. Breshad Perriman	N.Y. Jets	30	505	16.8

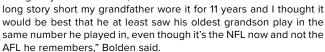
# **RB** BRANDON **BOLDEN**

#### JERSEY SWAP

 Heading into his 9th season in the league, RB Brandon Bolden announced that he would change jersey numbers. Instead of wearing the familiar No. 38 that he wore previously with New England

as well as his one season in Miami in 2018, he will be moving forward in jersey number 25.

- The reason behind the move is in honor of his grandfather Frank Pitts, who wore that number during his time as a pro football player during his 10 seasons with the Kansas City Chiefs, Cleveland Browns and Oakland Raiders
- "So I was asked 'Why did I change my number?' Well,



Pitts was part of the Kansas City Chiefs team that won Super Bowl
 V and played in the first Super Bowl.

#### **CAREER-HIGHS IN 2021**

• Bolden set career highs in receptions (22) and receiving yards (189) in 2021, surpassing the 21 receptions for 152 yards he had in 2013.

# **WR** KENDRICK **Bourne**

# WR KENDRICK BOURNE COMPLETES FIRST NFL PASS FOR A TOUCHDOWN


WR Kendrick Bourne completed his first NFL pass attempt for a 25-yard touchdown pass to WR Nelson Agholor in the first quarter against the New York Jets on Oct. 24, 2021, giving him a perfect passer rating of 158.3.

# **OL** TRENT **Brown**

#### **BACK IN NEW ENGLAND**

 When the Patriots acquired Trent Brown in 2021 via trade for the second time, he became the fourth NFL player since 1980 to be traded to the same team multiple times.

# PLAYERS TRADED MULTIPLE TIMES TO SAME TEAM (SINCE 1980)



# **RB** DAMIEN **HARRIS**

#### **WHAT TO LOOK FOR IN 2021**

 Damien Harris averaged 5.04-yards per carry (137 rushing attempts for 691 yards) in 2020, becoming the fourth Patriots player to finish with at least a 5.0-yard average (minimum 100 attempts) in a season. The best back-to-back average in team history was Craig James with a 4.9 average in 1984 followed by a 4.7-yard average in 1985.

#### **BETTER THAN AVERAGE**

• Harris averaged 5.04-yards per carry (137 rushing attempts for 691 yards) in 2020. Four other Patriots have finished with at least a 5.0-yard average (minimum 100 attempts) in a single season. Harris finished 2020 with the fourth-highest single-season rushing average in team history.

# HIGHEST RUSH AVERAGE IN A SEASON/PATRIOTS HISTORY (MINIMUM 100 ATTEMPTS)

(IIIII IIII IO AI IEIII IO)						
Player	Season	Attempts	Yards	Average		
Don Calhoun	1976	129	721	5.59		
Mosi Tatupu	1983	106	578	5.45		
LeGarrette Blount	2013	153	772	5.05		
Damien Harris	2020	137	691	5.04		
Carl Garrett	1969	137	691	5.04		



# **OB** MAC **JONES**

#### HIGH COMPLETION PCT.

• New England Patriots 2021 first-round draft pick Mac Jones made his first NFL start in the season-opener vs. Miami on Sept. 12 and completed 29-of-39 passes for 281 yards with one touchdown for a completion percentage of 74.4. That is the fourth-highest completion percentage by a rookie in Week 1 since 1970 (min. 10 attempts).



Date	Player			
Att.	Comp.			
PCT.				
09/08/2019	Gardner Minshew (Jacksonville)	25	22	.880
09/13/2015	Marcus Mariota (Tennessee)	15	13	.867
09/10/2018	Sam Darnold (New York Jets)	21	16	.762
09/12/2021	Mac Jones (Patriots)	39	29	.744
09/05/1993	Rick Mirer (Seattle)	27	20	.741

# MAC JONES - FIRST NFL QB WITH 70-PLUS COMPLETION PERCENTAGE IN FIRST TWO GAMES

• Jones followed a 74.4 completion percentage in the opener against Miami by completing 73.3 percent of his passes (22-of-30 passes) for 186 yards at the NY Jets (9/19). He is the first quarterback with a 70-plus completion percentage in each of his first two games (min. 10 attempts in each game). He has now completed over 70 percent of his passes in five of his first nine NFL games.

# JONES COMPLETES 19 CONSECUTIVE PASSES TO TIE TEAM MARK

Jones completed 19 straight passes during a stretch from the second quarter to the fourth quarter vs. Tampa Bay on Oct. 3, tied for the longest streak in team history. Tom Brady had a streak of 19 consecutive passes in Week 1 of the 2015 season vs. Pittsburgh on Sept. 10, 2015. The streak of 19 consecutive completions is the most by a rookie in at least the last 40 years.

# MAC JONES TIES RECORD FOR MOST COMPLETIONS BY A ROOKIE IN FIRST FIVE STARTS

Mac Jones tied Joe Burrow (135 completions in 2020) for the most completions by a rookie quarterback in his first five starts in NFL history.

#### ROOKIE QUARTERBACKS WITH THE MOST COMPLE-TIONS IN THEIR FIRST FIVE STARTS

Player	Team	Season	Completions
Mac Jones	Patriots	2021	135
Joe Burrow	Cincinnati	2020	135
Kyler Murray	Arizona	2019	126
Justin Herhert	I Δ Chargers	2020	124

#### MAC JONES WINS FIRST FOUR ROAD GAMES

Mac Jones has won his first four road games, joining Dak Prescott (6 in 2016) and Ben Roethlisberger (6 in 2004) as the only rookie quarterbacks to win each of their first road games in league annals.

# **WR** JAKOBI **MEYERS**

#### WHAT TO LOOK FOR IN 2021

• WR Jakobi Meyers (131 receptions for 1,522 yards) has the most career receptions and receiving yards by any undrafted Patriots receiver that began his career with the team. His 59 receptions for 729 yards in 2020 were also the most in a single season by a rookie free agent that was originally signed by the team. .

#### A SPECIAL BIRTHDAY PERFOR-MANCE

 Meyers set career highs on his 24th birthday (11/09/20) with 12 receptions for 169 yards in a win over the New York Jets. The 12 receptions were the most by a Patriot since Julian Edelman caught 13 passes at Miami on Dec. 15, 2013.



#### **MEYERS MAKES HIS MARK**

• Meyers has the most receptions and receiving yards for any undrafted player who signed with the Patriots as an undrafted free agent.

# MOST RECEPTIONS & YARDS BY AN UNDRAFTED PATRIOT (SINCE 1970)

Player	Seasons	Rec.	Yds	Avg.	<b>TD</b> s
Jakobi Meyers	2019-21	131	1,522	11.6	0
Brandon Bolden	2012-17, 19	56	484	8.6	3
Will Moore	1995-96	46	539	11.7	1
Ray Crittenden	1993-94	44	672	15.3	4
Kenbrell Thompkins	2013-14	38	519	13.7	4

# MOST RECEPTIONS & YARDS BY AN UNDRAFTED PATRIOT (SINGLE SEASON SINCE 1970)

Player	Season	Rec.	Yds	Avg.	TDs
Jakobi Meyers	2020	59	729	12.4	0
Jakobi Meyers	2021	46	434	9.4	0
Will Moore	1995	43	502	11.7	1
Kenbrell Thompkins	2013	32	466	14.6	4
Ray Crittenden	1994	28	379	13.5	3
Jakobi Meyers	2019	26	359	13.8	0

#### **MEYERS USING HIS ARM**

• Meyers threw two touchdown passes in 2020. He completed a 24-yard touchdown pass to RB Rex Burkhead vs. Baltimore (11/15) and a 19-yard touchdown pass to QB Cam Newton vs. N.Y. Jets (1/3). Overall, Patriots wide receivers completed four passes in 2020. WR Julian Edelman also completed two passes. The four pass completions by wide receivers are the most in team history. They have three so far in 2021.

#### **MULTIPLE TDS FROM JAKOBI**

• Meyers (two touchdown passes) became the third Patriots wide receiver to throw a touchdown pass under head coach Bill Belichick. David Patten threw a 60-yard touchdown pass on Oct. 21, 2001, at Indianapolis and WR Julian Edelman threw a 15-yard touchdown pass to WR Phillip Dorsett at Philadelphia on Nov. 17, 2019. Kendrick Bourne became the fourth to do so with a 25-yard touchdown to WR Nelson Agholor vs. N.Y. Jets on Oct. 24, 2021.

#### JAKOBI JOINS ELITE CLUB

 Meyers, who threw touchdown passes in Weeks 10 and 17 in 2020, became the fourth wide receiver with two touchdown passes in a single season in the Super Bowl era, joining Rod Gardner (2003), Antwaan Randle El (2010) and Odell Beckham Jr. (2018).

#### JAKOBI MEYERS COMPLETES TWO PASSES IN ONE GAME

• Meyers completed two passes vs. Tampa Bay on Oct. 3, 2021. He caught a backwards pass from QB Mac Jones and then threw across the field to RB Brandon Bolden, who managed a 15-yard gain in the second quarter. He completed a 30-yard pass to WR Nelson Agholor in the fourth quarter on a flea flicker. The only other wide receiver to complete two passes in single game for New England was Julian Edelman vs. Denver on Oct. 18, 2020. The only other non-quarterbacks to complete two passes in a game for New England were running backs – Dick Christy on Nov. 18, 1960 vs. Dallas Texans and Andy Johnson on Sept. 6, 1981 vs. Baltimore Colts.

#### PERFECT PASSER RATING

• Meyers has completed 4-of-4 passes for 88 yards with two touchdown passes for a perfect 158.3 passer rating in his career.

#### **MEYERS PASSES = REGULAR SEASON**

- Nov. 15, 2020 vs. Baltimore 1-for-1 for a 24-yard touchdown to RB Rex Burkhead (second quarter)
- Jan. 3, 2021 vs. N.Y. Jets 1-for-1 for a 19-yard touchdown to QB Cam Newton (third quarter)
- Oct. 3, 2021 vs. Tampa Bay 2-for-2 for 45 yards (15 yards to RB Brandon Bolden (second quarter) and 30-yards to WR Nelson Agholor (fourth quarter).

#### **POSITIONAL SWITCH AND A CHANCE MEETING**

• Jakobi Meyers and Cam Newton were teammates in 2020, but the wide receiver and former quarterback looked up to Newton and had a chance meeting with him while at an impressionable age. "When I was younger in high school, I made [Newton's] 7-on-7 team — his all-star team — and we traveled to Florida to play in a league," Meyers said. "We ended up losing, but it was still a great experience. It was a good experience to meet Cam when I was very young. A lot of guys where I come from look up to him, so that was definitely a once-in-a lifetime opportunity for me."

# **G** SHAO **MASON**

#### A FAMOUS NAMESAKE

• A noted sports fan and basketball enthusiast, Shaq's mother, Alicia McGuire, named her son Shaquille Olajuwon Mason in 1993 after her two favorite NBA stars at the time, Shaquille O'Neal and Hakeem Olajuwon. The Tennessee native had the opportunity to meet one of his namesakes at a Memphis Grizzlies game while O'Neal was a member of the Miami Heat, receiving a special meet-and-greet and having his jersey signed.

# **HELLO**MY NAME IS







# **LB** JA'WHAUN **BENTLEY**

#### **2020 ACCOMPLISHMENTS**

• LB Ja'Whaun Bentley set single-season career-highs with 91 tackles and 1½ sacks in 2020.



Ja'Whaun and his family were homeless starting his freshman year of high school, living with one set of grandparents, then the other, then an aunt. Ja'Whaun and his brother slept on couches and floors at times over the course of several years. Once Ja'Whaun entered the NFL, he was able to secure permanent housing for his family.

# LB JAMIF COLLINS SR.

#### PATH TO THE NFL

- The road to the NFL was anything but easy for linebacker and 2013 second-round draft pick Jamie Collins Sr. The youngest of five siblings growing up in Quentin, Miss., Collins Sr. lost both of his parents when he was six years old and was raised by one of his sisters. Collins Sr. turned to football as an outlet to help him through the tough times.
- "It means a lot. It's my living," Collins Sr. told the Boston Herald. "It kept me on track." Collins Sr.'s resiliency in dealing with adversity has made a lasting impact on fellow Mississippi native and former Patriots teammate Stevan Ridley, who grew up 30 miles west of Meadville in Natchez, Miss., and got to know Collins through a family friend.
- "What I've known about him, he really has been a strong person," Ridley told the Herald in 2013. "Anybody that's gone through the things that he's gone through and still finds a way to be successful on the football field, you have to be mentally tough. That's what he's kind of done as a teammate here. He's come in here and accepted his role and done a pretty good job as a rookie."

#### **SACKS AND PICKS**

• Since entering the NFL in 2013, Collins is the player in the NFL with at least 25 sacks and 10 interceptions. Collins has accumulated 26 ½ sacks and 12 picks during his career. He is the first player to accomplish the feat within his first 100 career games.

#### LB DONT'A HIGHTOWER

#### **WINNER ON MULTIPLE LEVELS**

 Dont'a Hightower (three Super Bowl championships and two national titles at Alabama) and Russell Maryland (two national championships at Miami and three Super Bowl Championships with Dallas) are the only two players in NFL history with at least two national championships and two Super Bowl wins.

#### MR. FEBRUARY

- Hightower has made two Super-Bowl altering plays during his career and was part of a record-setting performance in another. Head coach Bill Belichick referred to Hightower as "Mr. February" at the team's Super Bowl LIII ring ceremony.
- In Super Bowl XLIX vs. Seattle, Hightower made a crucial tackle on Seahawks
  RB Marshawn Lynch at the
  1-yard line the play before
  CB Malcolm Butler intercepted Seattle QB Russell
  Wilson to seal the victory in
  the waning moments.
- New England trailed the Atlanta Falcons, 28-12, midway through the fourth quarter when Hightower strip-sacked Falcons QB Matt Ryan at the Atlanta 25-yard line. The fumble was recovered by the Patriots and the turnover led to a touchdown that helped spark the record comeback in Super Bowl LI.
- Led a defensive unit in the Super Bowl LIII win over the L.A. Rams (2/3/19). Hightower recorded two sacks and a pass defensed as part of a stifling defense that became the second team in Super Bowl history to hold its opponent to just three points.







# DB J.C. JACKSON

#### **WHAT TO LOOK FOR IN 2021**

- J.C. Jackson led the Patriots with nine interceptions in 2020. Asante Samuel set the team record for most interceptions in consecutive seasons with 16. Samuel picked off 10 passes in 2006 and six in 2007.
- Jackson has 22 interceptions since 2018, the most in the NFL over that span.
- Jackson led the NFL with 11 takeaways in 2020. From 2019-20, Jackson had a total of 16 takeaways, tied with Ron Hall (1963-64) and Asante Samuel (2006-07) for the best



two-year total in New England. The Patriots record for most takeaways in a three-year span is 22 by Ron Hall (1964-66 - (20 interceptions in two fumble recoveries). Jackson now has 21 total takeways since 2019 (22 interceptions and two fumble recoveries).

#### **EXCLUSIVE INT CLUB**

• Jackson became the fifth Patriot and first since Asante Samuel (2006-07) to net at least five interceptions in consecutive seasons. Jackson has five picks so far in 2021 and is the third Patriots player with at least five interceptions in three straight seasons. He is the only NFL player to have at least five picks in the last three seasons.

#### **MOST CONSECUTIVE SEASONS WITH 5+ INTERCEPTIONS**

Player	INTs (Year)	INTs (Year)	INTs (Year)
Ron Bolton	6 (1973)	7 (1974)	5 (1975)
Mike Haynes	8 (1976)	5 (1977)	6 (1978)
J.C. Jackson	5 (2019)	9 (2020)	5 (2021)
Raymond Clayborn	5 (1979)	5 (1980)	
Asante Samuel	10 (2006)	7 (2007)	

#### **ACTION JACKSON**

• Jackson has the most interceptions since netering the NFL in 2018 with 22. He has four games with two interceptions, including two games in 2021 with two at the New York Jets on Sept. 19, 2021 and at Carolina on Nov. 7, 21. Jackson led the NFL in 2020 with 11 total takeaways (nine interceptions and two fumble recoveries).

#### **MOST INTERCEPTIONS SINCE 2018**

Player	Team	Interceptions
J.C. Jackson	New England	22
	Miami	
Justin Simmons	Denver	15
Kevin Byard	Tennessee	15
Tyrann Mathieu	HOU/KC	14
Quandre Diggs	DET/SEA	14

#### JACKSON SETS TEAM PICK RECORD

 Jackson set a team record in the win over Baltimore (11/15/20) with an interception in his fifth consecutive game. Devin McCourty and Mike Haynes held the previous record with picks in four straight games.

#### MOST CONSECUTIVE GAMES WITH AN INT IN PATRIOTS HISTORY

5- J.C. Jackson (10/18/20 - 11/15/20)

4- Devin McCourty (09/08/19 - 09/29/19)

4 - Mike Haynes (11/07/76-11/28/76)

#### JACKSON TAKETH AWAY

 With fumble recoveries in back-to-back contests in Weeks 3 & 4, followed by an interception in five consecutive games, Jackson had a takeaway in seven straight contests in 2020. That mark is a franchise record and is one short of the NFL record for most consecutive games with a takeaway.

# MOST CONSECUTIVE GAMES WITH A TAKEAWAY (SINCE 1970 MERGER)

Player	Team	Season	Games
Mark Murphy	Washington	1980	8
Al Richardson	Atlanta	1981	8
J.C. Jackson	New England	2020	7
Chris Dishman	<b>Houston Oilers</b>	1991	7

#### J.C. HAS TAKEAWAY RECORD UNDER BELICHICK

• DB Ron Hall set a Patriots franchise record in 1964 with 13 takeaways (11 interceptions & two fumble recoveries) in a single season. J.C. Jackson recorded nine interceptions and recovered two fumbles for an NFL-leading 11 takeaways in 2020. He passed CB Asante Samuel (10 interceptions) for the record for most takeaways in a single season under Bill Belichick as Patriots head coach. His nine interceptions were tied for third-most in a single season in team history.

#### MOST TAKEAWAYS BY A PATRIOT UNDER BILL BELICHICK

Player	Year	Takeaways	Interceptions	Fumble Recoveries
J.C. Jackson	2020	11	9	2
Asante Samuel	2006	10	10	0
Kyle Arrington	2011	8	7	1

#### MOST INTS IN A SINGLE SEASON IN PATRIOTS HISTORY

Player	season	interceptions
Ron Hall	1964	11
Asante Samuel	2006	10
J.C. Jackson	2020	9
Ty Law	1998	9
Ronnie Lippett	1986	8
Mike Haynes		
,		

# J.C. JACKSON HAS A PICK AGAINST JETS FOR FOURTH STRAIGHT GAME

J.C. Jackson registered his first interception of the 2021 season when he intercepted a Zach Wilson pass in the first quarter to give the Patriots a first down at the Jets 35-yard line at the NY Jets (9/19). It was his third straight pick against the Jets after intercepting a pass in both Jets games in 2020. He also picked off a pass in the second Jets game (10/24) in 2021 for his fourth straight game against the Jets with a pick to join Baltimore's Eric Waddle, who had four interceptions against Cleveland (2016-17) as the last player to accomplish the feat.

# JACKSON HAD TWO PICKS IN A GAME FOR FOURTH TIME IN HIS CAREER

Jackson had two interceptions at Carolina on Nov. 7, 2021, his fourth time recording two interceptions in a game and the second time in 2021. He had two picks at the N.Y. Jets (9/19). He also had two picks at Buffalo on Sept. 29, 2019 and two picks at Cincinnati on Dec. 15, 2019.

#### JACKSON HAD FIRST PICK SIX

Jackson returned an interception 88 yards for a touchdown int he win at Carolina on Nov. 7, 2021. It is the sixth-longest interception return in team history.

#### JACKSON TIED FOR FIRST IN THE NFL IN PASSES DEFENSED

Jackson is tied for first in the NFL with Dallas Trevon Digg with 12 passes defensed. Jackson had a career-high of 14 passes defensed in 2020.

# **LB** MATTHEW **JUDON**



#### REPRESENTING FAMILY


- Matthew Judon wore jersey #99 during his five seasons with the Baltimore Ravens but chose jersey #9 upon joining New England in 2021.
- Said Judon, "I'm one of 10 children, so I got nine siblings. Every time I go out there, I represent them. I like nine. That's one of the reasons I rock it. Ninety-nine was taken, so I chose to use the new rule and getting on it."

# LB MATT JUDON HAS EIGHTH TWO-SACK GAME; SECOND OF THE 2021 SEASON

• LB Matt Judon had two sacks in a three-play sequence in the second quarter at Houston (10/10/21). It is the 8th time in his career that he has had a multi-sack game and second time in 2021. He had 2  $\frac{1}{2}$  sacks vs. New Orleans on Sept. 26. His career-best is 3 sacks vs. Oakland on Nov. 25, 2018, when he played for Baltimore. His best season total is 9  $\frac{1}{2}$  sacks in 2019. In 2020, DL Chase Winovich led the team with 5  $\frac{1}{2}$  sacks. Judon is tied for second in 2021 with 9 sacks.

# JUDON SETS TEAM RECORD FOR MOST SACKS IN FIRST FIVE GAMES


• Judon set a team record with 6  $\frac{1}{2}$  sacks through the first five games. The previous record was 5  $\frac{1}{2}$  sacks by Chandler Jones in 2015 and Andre Tippett in 1984



#### **DB** DEVIN McCOURTY

#### **WHAT TO LOOK FOR IN 2021**

- Devin McCourty is sixth all-time in New England history with 35 total takeaways. He needs five total takeaways to join Raymond Clayborn (44), Fred Marion (42) and Ty Law (40) as the only players in team history with 40 total takeaways.
- McCourty enters 2021 tied with Ty Law for second-most Pro Bowl invitations as a Patriots defensive back with four. Only CB Mike Haynes (6) had more Pro Bowl nods as a Patriots defensive back.



- McCourty tied for fourth in the NFL with five interceptions in 2019, his
  third career season with five-plus interceptions. That mark tied Marcus
  Peters and Earl Thomas for most seasons with five-plus interception seasons since 2010. Additionally, McCourty's 29 regular season interceptions
  since he entered the league in 2010 are tied for the fifth-most in the NFL
  over that span.
- McCourty has played in 180 career regular season games. If he plays in all 16 games in 2021 he will have played in the 10th-most games in New England history.

#### **2021 ACCOMPLISHMENTS**

- McCourty had his first pick of the season at the NY Jets (9/19) and moved into a tie for third place on the Patriots all-time interception list with Ron Hall, Roland James and Fred Marion with 29, behind Ty Law (36) and Raymond Clayborn (36).
- McCourty now has 515 interception return yards in his regular season career and became the third Patriot with 500 return yards at the NY Jets (9/19).





#### **NFL INTERCEPTION LEADERS SINCE 2010**

Player	Team(s)	Interceptions
Richard Sherman	SEA/SF/TB	36
Reggie Nelson	CIN/OAK	31
Marcus Peters	KC/LAR/BAL	31
Earl Thomas III	SEA/BAL	30
Devin McCourty	New England	29
Joe Haden	CLE/PIT	29
Patrick Peterson	Arizona/Minnesota	28
Harrison Smith	Minnesota	28

#### MOST TAKEAWAYS IN PATRIOTS HISTORY

Player	Total Takeaways
Raymond Clayborn	44 (36 INT, 8 opp rec)
Fred Marion	42 (29 INT, 13 opp rec)
Ty Law	40 (36 INT, 4 opp rec)
Roland James	36 (29 INT, 7 opp rec)
Devin McCourty	35 (29 INT, 6 opp rec)
Mike Havnes	35 (28 INT. 7 opp rec)

#### THE MOST IMPORTANT ABILITY IS AVAILABILITY

 McCourty has played the most defensive snaps since he entered the NFL in 2010 with 10,990 defensive snaps. Malcolm Jenkins (New Orleans and Philadelphia) is second with 10,903 defensive snaps.

#### McCOUR-TD

• McCourty has four career touchdowns following return of a blocked field goal for a touchdown at L.A. Chargers (12/6/20) and his 43-yard interception return for a touchdown at Seattle (9/20/20). McCourty also had an 84-yard interception return for a touchdown at Buffalo in 2018 and a 104-yard kickoff return vs. N.Y. Jets in 2012.

#### **DOUBLE TROUBLE**

- After being selected by the Patriots in the first round of the 2010 NFL Draft, Devin McCourty became part of a select group in league history. McCourty's identical twin brother, Jason, joined the Patriots in 2018 (now with Miami). The two became the 12th set of twins to play in the NFL. In the 2018 season opener, Devin and Jason became the first set of twins to play together on the same NFL team since 1926 when Gene and Tom Golsen suited up together for the Louisville Colonels.
- Devin became the second twin to suit up for the Patriots, after CB Kato Serwanga was a member of the team from 1998-2000. His twin brother, Jason, played for San Francisco and Minnesota from 1999-2001. According to McCourty's mother, the two can only be told apart by tiny scars on their faces left by chickenpox.

#### IN GOOD COMPANY

• Devin McCourty earned Associated Press All-Pro Second Team honors at safety in 2013 and 2016. He also earned Second Team All-Pro Honors as a rookie in 2010 when he played cornerback. McCourty joined Pro Football Hall of Famers Rod Woodson and Ronnie Lott as the only NFL players to earn All-Pro honors at both safety and cornerback.

#### **BROTHERS IN ARMS**

• Devin and Jason McCourty have seen first-hand the effects of sickle cell disease. Both their aunt and uncle lived with the disease while their father carried the trait. Devin and Jason partnered with Embrace Kids Foundation to form their own "Tackle Sickle Cell" campaign aiming to educate the public, increase blood donations and raise money and awareness for the fight against sickle cell disease. Devin's work with the local Boston Children's Hospital has helped advance research of the disease with doctors now as close as they've ever been to a cure.

# **DB** ADRIAN **PHILLIPS**

#### **VERSATILITY**

- "I'm one of the guys that when you ask me what position I play, I say 'defense.'
   I want to be able to line up everywhere, and most importantly, I want to be able to produce everywhere."
- Began his career in 2014 in San Diego focusing on special teams and was selected to his first Pro Bowl in 2018 as a special teamer.




- Started all 16 games at safety last year for the Patriots and led the team in tackles with a career-high 107.
- Phillips scored his first career touchdown on a 26-yard interceptions return at LA Chargers (10/31/21) and now has a career-high of three picks in 2021.

#### ADRIAN PHILLIPS HAS FIRST CAREER PICK SIX

DB Adrian Phillips picked off a fourth quarter pass from QB Justin Herbert and returned it 26 yards for a touchdown at the L.A. Chargers on Oct. 31. It is Phillips' first career touchdown. It is the Patriots first interception returned for a touchdown since DB Devin McCourty returned a pick 43 yards for a touchdown at Seattle on Sept. 20, 2020. He was named AFC Defensive Player of the Week for his performance.

#### PHILLIPS HAS FIRST CAREER TWO-INTERCEPTION GAME

Phillips finished with two interceptions against the Chargers. He also picked off Herbert in the second quarter. He earned AFC Defensive Player of the Week honors for his effort



# CARL DAVIS TRENCHWORK FOUNDATION HOMES FOR HEROIC FORGOTTEN VETERANS

www.trenchworkfoundation.org



# CARL DAVIS GET TO KNOW YOUR TEAM, MATE!

# TRENCHWORK FOUNDATION

Trenchwork Foundation, Inc. is committed to healthy living, education and community redevelopment.

Founded by Carl Davis of the New England Patriots, Trenchwork Foundation, Inc. aims to focus on revitalizing Carl's hometown of Detroit, Michigan through construction of new and renovation of existing homes. Trenchwork Foundation will help create opportunities for the children of our future.

**FOUNDATION** 

"Trenchwork is about football and it's also about life. Everyone knows what it is like to sacrifice and struggle in one way or another. It's about the tough people who get up and do it every day and get knocked down and get up again. That's what this whole brand is about. It's for anybody; men, and women who do the dirty work and grind. It's something to be prideful about. I don't care if you're a football player or a garbage man or a CEO. Everybody has their own grind." - Carl Davis

#### WHAT TRENCHWORK AIMS TO ACHIEVE

- Help people become homeowners.
- Create a safe and livable environment.
- Build a recreational Center to keep kids off the street.
- Teach kids life skills that will make them valuable.
- Be an aid to the Detroit public school system where kids can get help and also become more advanced.

The Trenchwork Foundation is working on an exciting new venture, building the Trenchwork Community Wellness and Recreation Center. The proposed building site is on a closed school building lot, ironically Carl's old elementary school. The designs include tennis courts, parking, an urban gardening roof deck, a play lot area, an outdoor basketball court and an outdoor football and soccer field. The center will provide community recreation, health and counseling services and community athletics.

# ES FOR HEROIC FORGOTTEN VETERANS

On top of the Trenchwork Foundation, Carl partnered up with his aunt, Pazzella Colston Bonner, to fight homelessness among military veterans through the creation of a non-profit organization - Homes for Heroic Forgotten Veterans.

Homes for Heroic Forgotten Veterans motto is SERVING THE FORGOTTEN VETERAN.

Their purpose is to provide transitional housing for homeless veterans while connecting them with VA support and services needed to get back to becoming a productive citizen again.

"For people that served our country, who give us the freedom that we have, not to have a place to stay, it's crazy," explained Carl. "If you don't have a place to stay, how are you going to get employed? We've had so many guys transition out of our program into becoming stable and it's been a good feeling to give back and watch them grow – a new place, new car, a job."

Pazzella Colston Bonner is a forgotten U.S. Army Veteran. She served in the U.S. Army for over 16 years and is a Gulf War vet. She was denied VA healthcare for 37 years. She was also denied VA service connected disability for over 9 years, for injuries she sustained while serving her country. During those 37 years, alternatively Social Security disabled her and gave her medical benefits so she could get both hips replaced from her military injuries. Homes for Heroic Forgotten Veterans was born out of her adverse military experience.

Since their inception in 2019, they have acquired two transitional homes in, Macomb County, and have successfully helped 10 veterans to get VA benefits, jobs, permanent housing and a great outlook on their future!

Scan the QR code to watch a short video on Home for Heroic Forgotten Veterans.

VIDEO



# PATRIOTS PLAYER FOUNDATION WORK

# **LB** JOSH UCHE

#### THE JOSH UCHE FOUNDATION

- The Josh Uche Foundation was created to empower and provide at-risk youth with educational advancement, resource programming, mentorship, and mental health empowerment.
- Josh plans to start an annual football camp that incorporates yoga and athletic mobility to show young athletes that there's more to physical fitness than just lifting weights and running fast.
- On top of the introduction of the football camps, Josh Uche is currently in the process of developing a mental health app specified for athletes.

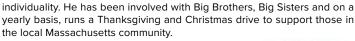




# **DL** DEATRICH **WISE JR**.

#### **WISE UP & CO. FOUNDATION**

- Wise Up & Co. is a foundation started by Patriots defensive lineman Deatrich Wise Jr. and his brothers, Daniel and Solomon Wise. The brothers started the Foundation to leverage their name off the field with the aim to have a positive impact on the community.
- Deatrich has been a community pillar by supporting organizations that share the same mission, to assist youth, fight hunger, and celebrate



• To support the Wise Up & Co. Foundation or to find out more, scan the QR code.





# **LB** KYLE **VAN NOY**

#### THE VAN NOY VALOR FOUNDATION

• The Van Noy Valor Foundation was created in 2014 by Kyle and Marissa Van Noy. Their inspiration to start their own foundation came from their love of helping adopted, foster, and disadvantaged youth who are in need. Kyle was adopted as a baby, as well as Marissa's father and little brother. The Van Noy Valor Foundation strives to provide opportunities to encourage personal valor in youth by giving them resources and tools to grow, which will teach the youth to armor themselves for success. The Van Noys believe that children are 100% of our future and know the importance of providing resources to help children reach their full potential starting from a young age.





## D.JAKF **BAILEY**

#### **BAILEY SETS TEAM RECORD**

Jake Bailey finished first in the NFL with 45.6 net yards per punt in 2020, a new single-season team record. The previous record was 41.5 by Zoltan Mesko in 2011. His gross punt average of 48.7 is also a team record, besting the 46.5 gross average by Mesko in 2011. His 45.6 net yards per punt is second all-time in NFL history in a single season to the 46.0 net average by Johnny Hekker in 2016 with the Rams

#### **DIMINISHING [PUNT] RETURNS**

Bailey's punting in 2020 allowed a total of just 71 punt return yards on 12 returns. It is the fewest punt return yards allowed by the Patriots in team history and the sixth-fewest punt return yards allowed in a season in NFL history. The 12 punt returns allowed are second in NFL history and team history to the 11 by New England in 2008.

#### **FEWEST PR YARDS ALLOWED IN A 16-GAME SEASON**

Season	Team	PR Yards Allowed
2020	New Orleans	46
2008	Atlanta	49
1991	Buffalo	53
1997	Atlanta	55
2018	New Orleans	60
2020	New England	71

#### FEWEST PR YARDS ALLOWED IN TEAM HISTORY

Season	PR Yards Allowed
2020	71
2007	75
2017	105
2001	124
2016	134
1973	152

#### FEWEST PUNT RETURNS ALLOWED IN A 16-GAME SEASON

Season	Team	Punt Returns Allowed
2008	New England	11
2020	New England	12
2018	New Orleans	12
2018	L.A. Rams	12
2007	New England	14

# **DB** JUSTIN **BETHEL**



#### WHAT TO LOOK FOR IN 2021

Justin Bethel has reached double-digit special teams tackles in each of his nine NFL seasons, and will try to reach 10 straight in 2021. Bethel led the team with 14 special teams tackles in 2020.

#### **WR** GUNNFR **OLSZEWSKI**

#### **WHAT TO LOOK FOR IN 2021**

Gunner Olszewski will attempt to become the first New England player to lead the NFL in two straight years in punt return average and the first NFL player to do so since Devin Hester led the NFL in 2010 and 2011.

Olszewski will look to become the first NFL player to average 17.0-yards per punt return or more in back-to-back seasons. Devin Hester owns the best mark with a 17.1-yard average in 2010 followed by 16.2-yard average in 2011. He is currently second in the NFL with an 13.8-yard punt return average so far in 2021.



#### **PUNT RETURN RECORD**

WR Gunner Olszewski finished first in the NFL with a 17.3-yard punt return average (20 returns for 346 yards and one touchdown) in 2020. It is the highest return average in Patriots history and the second-highest in the NFL since 1970. Julian Edelman had the highest average in a season at 15.5 in 2012. Olszewski is the fourth Patriots player to lead the league in punt return average. Danny Amendola led the NFL with a 12.0-yard average in 2015, Troy Brown led in 2001 with a 14.2-yard average and Irving Fryar tied for the NFL lead with a 14.1-yard average in 1985.

# HIGHEST PUNT RETURN AVERAGE IN A SINGLE SEASON (SINCE 1970 MERGER) (MIN. 20 RETURNS)

Player	Team	Season	PR Avg.
Leodis McKelvin	Buffalo	2012	18.7
Gunner Olszewski	New England	2020	17.3
Devin Hester	Chicago	2010	17.1

#### **OLSZEWSKI SCORES FIRST NFL TD ON A PUNT RETURN**

WR Gunner Olszewski scored his first NFL touchdown on a 70-yard punt return at the L.A. Chargers on Dec. 6, 2020. It was the first punt return for a touchdown for New England since WR Julian Edelman returned a punt 84 yards vs. Denver on Nov. 2, 2014. Olszewski's return came on the heels of an 82-yard punt return for a touchdown that was called back due to a penalty in the previous game.

#### NO. 2 ON SINGLE GAME LIST

Olszewski finished with 145 punt return yards in the win at the L.A. Chargers (12/6/20), the second-most ever by a Patriot in a single game.

#### MOST PR YARDS IN A SINGLE GAME IN PATRIOTS HISTORY

Player	Game	PR Taras
Mike Haynesv	s. Buffalo - Nov. 7,	1976156
Gunner Olszewski at L.	A. Chargers - Dec.	6, 2020145

#### **GUNNER GOES LONG TWICE**

Olszewski scored on a 70-yard punt return touchdown and had a 61-yard return in the Patriots win at the L.A. Chargers on Dec. 6, 2020. He is the first player in Patriots history with two punt returns of at least 60 yards in a single game and the first NFL player to do so since Indianapolis RB Nyheim Hines had 84 and 71-yard punt return touchdowns vs. Carolina on Dec. 22, 2019. Before Olszewski, the two longest punt returns in a single game for the Patriots was Julian Edelman on Nov. 18, 2012, vs. Indianapolis with a 68-yard punt returned for a touchdown and a 49-yard return.

#### MULTIPLE LONG PUNT RETURNS IN A SINGLE GAME IN PATRIOTS HISTORY

Player	Opponent	Date	PR Yards	Returns
Gunner Olszewski	at L.A. Chargers	12/6/20	131	70t, 61
Julian Edelman	vs. Indianapolis	11/18/12	117	68, 49

#### **GAME BALL TO GUNNER**

Olszewski scored his first touchdown reception on a career-long 38-yard pass in the win at the L.A. Chargers on Dec. 6, 2020. Olszewski joined Julian Edelman (vs. Denver in 2014 and vs. Indianapolis in 2012), Stanley Morgan (vs. Baltimore in 1979) and Irving Fryar (vs. Indianapolis in 1985) as the only Patriots with a punt returned touchdown and a touchdown reception in the same game.

#### **GUNNER OLSZEWSKI GOES LONG THREE TIMES**

Gunner Olszewski had three 20-yard punt returns at the L.A. Chargers on Oct. 31, 2021 with a 20-yard return, a 21-yard return and a 27-yard return. The last NFL player with three punt returns of 20 or more yards in a single game was Nyheim Hines of Indianapolis on Dec. 22, 2019 vs. Tennessee. The last New England player to do so was Troy Brown on Sept. 11, 2000 at the New York Jets (31, 21 and 38-yard returns).

#### **OLSZEWSKI MOVING UP TO HISTORIC RECORD**

Olszewski has returned 58 punts for 773 yards for a 13.3-yard punt return average. The NFL uses 75 punt returns to qualify for the NFL record, which is 12.8 yards per return by George McAfee.

# HIGHEST PUNT RETURN AVERAGE IN THE NFL (75 RETURNS)

Player	Punt Return Avg.	Years
George McAfee (Chicago)	12.8 (112-1,431)	(1940-41, 45-50)
Jack Christiansen (Detroit)	12.8 (85-1,084)	(1951-58)
Claude Gibson (SD, OAK)	12.6 (110-1,381)	(1961-65)
Bill Dudley (PITT, DEN, WAS)	12.2 (124-1,515)	(1942-53)
Rick Upchurch (DEN)	12.1 (248-3,008)	(1975-83)

# HIGHEST PUNT RETURN AVERAGE IN PATRIOTS HISTORY (20 RETURNS)

13.3 - Gunner Olszewski

12.0 - Mack Herron

11.3 – Carl Garrett

11.2 – Julian Edelman

# **WR** MATTHEW **SLATER**



#### **WHAT TO LOOK FOR IN 2021**

- Matthew Slater has earned an NFL record nine special teams Pro Bowl invitations and will look to add to that in 2021.
- Slater entered his 14th season with the Patriots in 2021, tied with Stephen Gostkowski, Bruce Armstrong and Steve Nelson for the fourth-most in team history, behind the 15 by Troy Brown and Julius Adams, the 16 by Steve Grogan and the 20 by Tom Brady.
- Slater has played in 198 regular season games. If he plays in all 16 games in 2021 he will reach 205, the fourth-most in team history and will be one of five players to play in 200 regular season games for the Patriots.

#### **2020 ACCOMPLISHMENTS**

Slater earned his ninth Pro Bowl invitation in 2020, extending his NFL record for most Pro Bowl selections as a special teamer. Slater is now tied with John Hannah (1976, 78-85) for second-most Pro Bowl selections as a Patriot with nine. Tom Brady holds the franchise record with 14.

#### LIKE FATHER LIKE SON

Slater is one of 10 sons of Hall of Fame members to be drafted in NFL history

# HALL OF FAME FATHERS WITH SONS DRAFTED IN THE NFL

Jackie Slater (class of 2001) – son, Matthew Slater (NE)
Bobby Bell (class of 1983) – son, Bobby Bell (NYJ)
Tony Dorsett (class of 1994) – son, Anthony Dorsett (HOU)
Bob Griese (class of 1990) – son, Brian Griese (DEN)
Russ Grimm (class of 2010) – son, Cody Grimm (TB)
Howie Long (class of 2000) – sons Chris Long (STL) and Kyle Long (CHI)
Bruce Matthews (class of 2007) – son, Jake Matthews (ATL)
Don Shula (class of 1997) – son, Mike Shula (TB)

#### **PRO BOWL RECORD**

Kellen Winslow (class of 1995) - son, Kellen Winslow (CLE)

• Slater has earned nine Pro Bowl invitations (2011-17, 19-20) as a special teams player. He passed Steve Tasker (1987, 90-95) for the most special teams Pro Bowl honors in NFL history last year. Slater is also the only special teams player to earn seven consecutive Pro Bowls, which he did from 2011-17.



#### **ALL-STAR COMBINATION**

• Slater was voted to the Pro Bowl for seven straight seasons from 2011-17 and two more from 2019-20. Those nine selections are two more than the seven that his father earned with the L.A. Rams. The Slater family's 16 combined Pro Bowls are the second-most among father-son contingents to have been voted to at least one Pro Bowl each.

#### MOST FATHER AND SON PRO BOWL SELECTIONS

Players	Pro Bowls
Archie (2), Peyton (14) and Eli Manning (4)	20
Jackie (7) and Matthew Slater (9)	16

#### **ELECTED TEAM LEADER**

- Slater has been named to nine Pro Bowls (2011-17, 19-20) for his special teams work, but perhaps more revealing of his value to New England is the fact that he was elected a captain by his teammates for the 11th straight season in 2021.
- The special teams ace shared what it means to be a captain with high school football players in a story published by *The Boston Globe*. "You have to be able to put others before yourself. Being a captain and leadership is about serving, and to me, that means a great deal of sacrifice putting aside personal agendas for the greater common goal. Leadership is equated with sacrifice. I think you have to be willing to do whatever it takes for the unit to succeed. I think you need to lead by example. A lot of times, it's about what you do, not what you say."

#### SLATER'S EMERGENCE WAS SPECIAL

• Bill Belichick acknowledged Matthew Slater's role as a gunner on special teams: "Matt is one of the best in the league," Belichick said. "Any time the punt return team has to double somebody, that makes it one less guy they can use somewhere else in the return. He almost always draws two guys out there unless they're in an eight-man rush. Most of the time, there's two guys out there — fourth-and-short, where they're trying to protect the box — but he draws a lot of double teams, and deservedly so. He does an outstanding job of covering punts."

#### **SLATER'S SCORE**

 During a 2007 game against Arizona State, UCLA's Matthew Slater returned a kickoff 89 yards for the final touchdown of his collegiate career. In the Patriots 16-10 win over Buffalo on Sept. 29, 2019, DB J.C.
 Jackson blocked a punt, which Slater returned 11 yards for his first NFL touchdown. 12 seasons after his last touchdown.



# K NICK FOLK

#### **LOCAL LINEAGE**

Nick Folk's mother is a direct descendant of William Bradford, a founder, settler and longtime governor of the Plymouth Colony settlement. Bradford was also a passenger on the *Mayflower*'s original voyage to America.



#### **FOLK HERO**

Folk kicked his second game-winning field goal as time expired in 2020, connecting on a 50-yard field goal against Arizona (11/29/20) to give the Patriots a 20-17 win.

He had a 51-yard game-winning field goal as time expired at the New York Jets on Nov. 9, 2020 to give the Patriots a 30-27 victory. He is the first NFL kicker with two game-winning field goals as time expired in a single season. Overall, he has three-game-winning field goals as time expired. He also kicked a 53-yard field game-winning field goal as time expired at Buffalo on Oct. 8, 2007, when he was a rookie with the Dallas Cowboys.

#### **FOLK DIGS THE LONG BALL**

Folk's 50-yard game-winning field goal vs. Arizona (11/29/20) was the second-longest game-winning field goal with no time left in Patriots history, behind the 51-yarder he hit at N.Y. Jets (11/9). The previous long was 48 yards by Adam Vinatieri in Super Bowl XXXVI vs. the St. Louis Rams.

# NICK FOLK SETS TEAM RECORD FOR CONSECUTIVE FIELD GOALS

K Nick Folk set the team record with 33 consecutive field goals after connecting on field goals of 46, 49, 32 and 26 yards at the New York (9/19/21) and extended that mark to 36 straight field with a 27-yarder vs. Tampa Bay before missing a 56-yarder in the fourth quarter. He passed Stephen Gostkowski, who connected on 31 straight field goals. After missing his first two field goals of the 2020 season, he kicked 36 straight field goals. Folk's previous longest streak was 23 straight field goals in 2013 when he played for the New York Jets. The NFL record is 44 straight field goals by Adam Vinatieri.

#### MOST CONSECUTIVE FIELD GOALS/PATRIOTS HISTORY

36 Nick Folk

31 Stephen Gostkowski

25 Adam Vinatieri

23 Adam Vinatieri

21 Stephen Gostkowski

#### MOST CONSECUTIVE FIELD GOALS/NFL HISTORY

Player	Team	Year
Adam Vinatieri	Indianapolis	2015-16
Mike Vaderjagt	Indianapolis	2002-04
Gary Anderson	SF/MIN	1997-98
Graham Gano	New York Giants	2020-2021
Jason Myers	Seattle	2019-2021
Nick Folk	Patriots	2020-2021
Matt Stover	Baltimore	2005-2006
Justin Tucker	Baltimore	2015-16
Adam Vinatieri	Indianapolis	2013-14
Robbie Gould	San Francisco	2017-18
Justin Tucker	Baltimore	2013
	Adam Vinatieri Mike Vaderjagt Gary Anderson Graham Gano Jason Myers <b>Nick Folk</b> Matt Stover Justin Tucker Adam Vinatieri Robbie Gould	Adam Vinatieri Indianapolis Mike Vaderjagt Indianapolis Gary Anderson Graham Gano Jason Myers Seattle Nick Folk Patriots Matt Stover Justin Tucker Adam Vinatieri Robbie Gould Mike Vaderjagt Indianapolis Indianapolis Indianapolis San Francisco

#### NICK FOLK DRILLS TWO 52-YARD FIELD GOALS LONGEST FIELD GOALS AS A MEMBER OF THE PATRIOTS

K Nick Folk drilled a 52-yard field goal in the second quarter and 52-yard field goal in the third quarter at Houston (10/10/21), his longest field goals as a member of the Patriots. He had a 51-yard field goal on Dec. 21, 2019 vs. Buffalo and a 51-yard field goal at the New York Jets on Nov. 9, 2020. His career-long is a 56-yard field goal on Oct. 17, 2010 at Denver when he played for the New York Jets.

# FOLK HAS SECOND NFL GAME WITH TWO 50-YARD FIELD GOALS

Folk had his second NFL game with two 50-yard field goals at Houston (10/10/21) He had two 51-yard field goals on Nov. 18, 2012 t St. Louis as a member of the New York Jets.

# FOLK BECOMES SECOND PATS PLAYER TO CONNECT ON TWO 50-YARD FIELD GOALS IN ONE GAME

Folk is the second Patriots player to have two 50-yard field goals in one game after he drilled two 52-yard field goals at Houston on Oct. 10, 2021. K Stephen Gostkowski accomplished the feat three times with the most recent happening against Oakland on Nov. 19, 2017 in Mexico City.

#### FOLK 4-FOR-4 ON FIELD GOALS IN THREE 2021 ROAD GAMES


Folk connected on all four field goals (52, 52, 32 and 21) at Houston on Oct. 10, 201 and was named AFC Special Teams Player of the Week. He connected on four field goal at the NY Jets (9/19) and at LA Chargers (10/31). Overall he has had at least four field goals in a game 12 times and four times as a member of the Patriots. He has connected on five field goals in a game twice.

#### NICK FOLK CONNECTS ON HIS 300TH CAREER FIELD GOAL

Nick Folk (306) became the 35th NFL player to reach 300 career field goals following his 39-yard field goal in the second quarter. at the New York Jets on Oct. 24, 2021. He became the fifth active kicker to reach 300 career field goals, joining Robbie Gould (404), Mason Crosby (358), Matt Prater (334) and Justin Tucker (307).

#### FOLK MAKES 3RD 50-YARD FIELD GOAL OF THE 2021 SEASON

Folk connected on a 50-yard field goal in the third quarter against the New York Jets on Oct. 24, 2021. He made two 52-yard field goals at Houston on Oct. 10 and now has three 50-yard field goals for the 2021 season. Stephen Gostkowski (5 in 2013), (4 in 2017) and (4 in 2015) is the only New England player with more than two 50-yard field goals in a single season.



#### **ALL-TIME PLAYOFF RESULTS**

The Patriots have compiled a 37-21 record in their 58 playoff games and their .638 playoff winning percentage is the best in NFL history among teams that have played at least 15 postseason games.

#### PATRIOTS PLAYOFF RECORD BY ROUND

Round	Record
First Round*	0-1
Wild Card Round	4-4
Divisional Round	16-6
AFC Championship	11-4
AFL Championship	0-1
Super Bowl	6-5
Total	37-21

\*1982 Strike Season

# ALL-TIME BEST NFL PLAYOFF RECORDS (MINIMUM 15 POSTSEASON GAMES)

Team	Wins	Losses	Win Pct.
New England	37	21	.638
San Francisco	32	21	.604
Green Bay	36	24	.600
Baltimore	16	11	.593
Pittsburgh	36	26	.581
OAK/L.A. Raiders	25	19	.568
Dallas	35	28	.556

#### MOST POSTSEASON WINS ALL-TIME

Team	Wins
New England Patriots	37
Green Bay Packers	36
Pittsburgh Steelers	36
Dallas Cowboys	35
San Francisco 49ers	32
Oakland Raiders	25

#### PATRIOTS IN THE PLAYOFFS

The Patriots have qualified for the playoffs 27 times in their 60-year history. Twenty-one of those playoff berths have come in the 27 seasons since Robert Kraft purchased the team in 1994, a dramatic contrast to the six total playoff berths the team earned in its first 34 years of existence. The Patriots have won 22 division crowns - 19 since Robert Kraft's purchase in 1994 and 17 in the last 19 seasons.

#### **PATRIOTS PLAYOFF SEASONS (27)**

Year	How Qualified	Seed	Rec.	Result
2019	Division Champions	3	0-1	Wild Card Round
2018	Division Champions	2	3-0	Super Bowl Champions
2017	Division Champions	1	2-1	AFC Champions
2016	Division Champions	1	3-0	Super Bowl Champions
2015	Division Champions	2	1-1	AFC Championship Game
2014	Division Champions	1	3-0	Super Bowl Champions
2013	Division Champions	2	1-1	AFC Championship Game
2012	Division Champions	2	1-1	AFC Championship Game
2011	Division Champions	1	2-1	AFC Champions
2010	Division Champions	1	0-1	AFC Divisional Round
2009	Division Champions	3	0-1	Wild Card Round
2007	Division Champions	1	2-1	AFC Champions
2006	Division Champions	4	2-1	AFC Championship Game
2005	Division Champions	4	1-1	AFC Divisional Round
2004	Division Champions	2	3-0	Super Bowl Champions
2003	Division Champions	1	3-0	Super Bowl Champions
2001	Division Champions	2	3-0	Super Bowl Champions
1998	Wild Card	6	0-1	Wild Card Round
1997	Division Champions	3	1-1	AFC Divisional Round
1996	Division Champions	2	2-1	AFC Champions
1994	Wild Card	5	0-1	Wild Card Round
1986	Division Champions	3	0-1	AFC Divisional Round
1985	Wild Card	5	3-1	AFC Champions
1982*	16-Team Format	7	0-1	First Round
1978	Division Champions	2	0-1	AFC Divisional Round
1976	Wild Card	4	0-1	AFC Divisional Round
1963	Division Champions		1-1	AFL Championship Game

\*-Strike Year | Bold indicates Kraft era

37-21 Record

#### **PLAYOFF BERTHS UNDER KRAFT**

New England has qualified for the playoffs 27 times in the team's 61-year history. The Patriots have earned 21 of those playoff berths

in the 27 seasons since Robert Kraft purchased the team in 1994. New England has won 22 division crowns overall (21 AFC East crowns) and has qualified as a Wild Card team on four occasions (1976, '85, '94 and '98). The Patriots also qualified for the playoffs in 1982 as part of a 16-team tournament following a players' strike.



#### **ANNUAL ACHIEVEMENT**

The Patriots are also the only team to win more than half of their games in 19 straight seasons since the 1970 AFL-NFL merger, more than the 49ers (16 straight from 1983-98) and the Cowboys (16 straight from 1970-85).

The Patriots have now won nine or more games in 23 of the 27 seasons Robert Kraft has owned the team.

# MOST CONSECUTIVE WINNING SEASONS (SINCE 1970 NFL MERGER)

Team	Years	Winning Seasons
New England		_
San Francisco		
Dallas	1970-85	16
Oakland	1970-80	11

#### MOST CONSECUTIVE WINNING SEASONS ALL-TIME

Years	Winning Seasons
1966-85	20
2001-19	19
1983-98	16
1965-80	16
1930-44	15
1934-47	14
1957-69	13
	<b>Years</b> 1966-85

#### **CONTINUED ADVANCEMENT**

# TEAMS TO WIN AT LEAST ONE PLAYOFF GAME IN CONSECUTIVE SEASONS

III OONOLOO IIVL OLAGOING					
Team	Years	Consec. Seasons	Wins		
New England	2011-18	8	16		
Dallas	1991-96	6	12		
Seattle	2012-16	5	8		
New England	2003-07	5	11		
Baltimore	2008-12	5	9		
Philadelphia	2000-04	5	7		
Green Bay	1993-97	5	9		
Oakland	1973-77	5	7		

#### **2019 AFC EAST CHAMPIONS**

The New England Patriots claimed the AFC East Division title for the 11th consecutive season and for the 19th time under Robert Kraft in 2019. New England joined the Atlanta Braves as the only franchises from the NFL, NBA, MLB or NHL to win at least 10 straight division titles. Atlanta won 14 consecutive division championships from 1991-2005.

#### **DIVISION CHAMPIONSHIPS SINCE 1994**

New England	19
Green Bay	
Pittsburgh	14
Indianapolis	10

WWW.PATRIOTS.COM 58 @PATRIOTS

#### **PLAYOFF TRENDS SINCE 1970**

#### PATRIOTS PLAYOFF TRENDS (SINCE 1970 NFL MERGER)

All-Time (36-20)	Record
vs. AFC	30-15
vs. NFC	6-5
Home	23-5
Away	7-10
Neutral	6-5
Leading at Halftime	27-4
Trailing at Halftime	6-14
Tied at Halftime	3-2
Leading After 3 Quarters	26-4
Tied After 3 Quarters	
Trailing After 3 Quarters	6-16
Decided by 7 Points or Fewer	15-10
Decided by 3 Points or Fewer	7-4
When Scoring First	27-8
When Not Scoring First	
Positive Turnover Ratio	
Even Turnover Ratio	
Negative Turnover Ratio	
Winning or Even Penalty Ratio	
Losing Penalty Ratio	
With a 100-Yard Rusher	
Without a 100-Yard Rusher	
With a 100-Yard Receiver	
Without a 100-Yard Receiver	
When Allowing a 100-Yard Rusher	
When Not Allowing a 100-Yard Rusher	
When Allowing a 100-Yard Receiver	
When Not Allowing a 100-Yard Receiver	
With a 300-Yard Passer	
Without a 300-Yard Passer	
Allowing a 300-Yard Passer	
Not Allowing a 300-Yard Passer	28-17

#### **RECORD PLAYOFF PARTICIPATION**

The Patriots played at least one postseason game for 11 straight seasons from 2009-19, the most consecutive seasons participating in a postseason game in NFL history.

# MOST CONSECUTIVE SEASONS PARTICIPATING IN A PLAYOFF GAME

Team	Consec. Seasons (Yrs)		
New England	11 (2009-19)		
Dallas	9 (1975-83)		
Indianapolis	9 (2002-10)		
Dallas	8 (1966-73)		
Green Bay	8 (2009-16)		
L.A. Rams	8 (1973-80)		
Pittsburgh	8 (1972-79)		
San Francisco	8 (1983-90)		

#### **MOST PLAYOFF WINS IN A DECADE**

The Patriots won 16 playoff games in the 2010's, a new record for the most playoff victories by any NFL team in a decade.

#### **MOST PLAYOFF VICTORIES IN A DECADE**

Team	Decade	Playoff Wins	Championships	
New England	2010s	16	2014, 16, 18	
New England	2000s	14	2001, 03, 04	
Dallas	1970s	14	1971, 77	
Pittsburgh	1970s	14	1974-75, 1978-79	
San Francisco	1980s	13	1981, 84, 1988-89	
Dallas	1990s	12	1992-93, 95	
Washington	1980s	11	1982, 87	
Buffalo	1990s	10		
Philadelphia	2000s	10	-	
Pittsburgh	2000s	10	2005, 08	

#### **SUSTAINED PLAYOFF SUCCESS**

The Patriots won 12 playoff games from 2014-18, the NFL's highest playoff victory total over a five-season span.

#### MOST PLAYOFF VICTORIES IN A FIVE-YEAR SPAN

Team	5-Year Span	Playoff Wins	SB Wins
New England	2014-18	12	3
New England	2003-07	11	2
Dallas	1991-95	11	3
Dallas	1992-96	11	3
New England	2013-17	10	2
New England	2001-05	10	3
Pittsburgh	1974-78	10	3
Pittsburgh	1975-79	10	3

#### **PATS REACH 50 PLAYOFF GAMES**

The Patriots are one of six NFL teams with 50 or more postseason games played in their franchise's history.

#### **MOST POSTSEASON GAMES PLAYED**

Team	Games Played
Dallas	63
Pittsburgh	62
Green Bay	60
New England	58
San Francisco	53
Minnesota	51

#### **PATRIOTS AT HOME IN THE PLAYOFFS**

The Patriots are 23-5 (.821) at home in the playoffs in their history. Twenty-seven of the franchise's 28 home playoff games have taken place since Robert Kraft purchased the team in 1994. After Kraft bought the team, the Patriots won 11 consecutive home playoff games before experiencing a home loss.

#### PATRIOTS AT HOME IN THE PLAYOFFS (23-5)

Date	Round	Opponent	W/L	Score
01/04/20	AFC Wild Card	Tennessee	L	13-20
01/13/19	AFC Divisional	L.A. Chargers	W	41-28
01/21/18	AFC Championship	Jacksonville	W	24-20
01/13/18	AFC Divisional	Tennessee	W	35-14
01/22/17	AFC Championship	Pittsburgh	W	36-17
01/14/17	AFC Divisional	Houston	W	34-16
01/16/16	AFC Divisional	Kansas City	W	27-20
01/18/15	AFC Championship	Indianapolis	W	45-7
01/10/15	AFC Divisional	Baltimore	W	35-31
01/11/14	AFC Divisional	Indianapolis	W	43-22
01/20/13	AFC Championship	Baltimore	L	13-28
01/13/13	AFC Divisional	Houston	W	41-28
01/22/12	AFC Championship	Baltimore	W	23-20
01/14/12	AFC Divisional	Denver	W	45-10
01/16/11	AFC Divisional	N.Y. Jets	L	21-28
01/10/10	AFC Wild Card	Baltimore	L	14-33
01/20/08	AFC Championship	San Diego	W	21-12
01/12/08	AFC Divisional	Jacksonville	W	31-20
01/07/07	AFC Wild Card	N.Y. Jets	W	37-16
01/07/06	AFC Wild Card	Jacksonville	W	28-3
01/16/05	AFC Divisional	Indianapolis	W	20-3
01/18/04	AFC Championship	Indianapolis	W	24-14
01/10/04	AFC Divisional	Tennessee	W	17-14
01/19/02	AFC Divisional	Oakland	W	16-13 (OT)
12/28/97	AFC Wild Card	Miami	W	17-3
01/12/97	AFC Championship	Jacksonville	W	20-6
01/05/97	AFC Divisional	Pittsburgh	W	28-3
12/31/78	AFC Divisional	Houston	L	14-31

#### **HOME DOMINANCE**

The Patriots have a 23-5 (.821) all-time record in home playoff games. The Patriots .821 winning percentage at home in the post-season is first among teams with at least 15 home playoff games and their 23 wins are the most. The Patriots are one of four teams with at least 20 playoff wins at home. Pittsburgh, Dallas and San Francisco have 21 home wins in the postseason.

#### **BEST HOME PLAYOFF RECORDS**

Team	Record	Win Pct.
New England	23-5	821
Seattle	12-3	800
Buffalo	12-3	800
Las Vegas	19-5	792
Denver	17-5	773
Green Bay	20-6	

#### AT HOME IN THE PLAYOFFS

# LONGEST CONSECUTIVE HOME PLAYOFF WINNING STREAKS

Team	Wins	Seasons
Green Bay	13	1939-2001
New England	11	1996-2008
Seattle	10	2005-16
New England	9	2013-18
Buffalo	9	1988-95
Washington	8	1942-83

#### PATRIOTS IN THE WILD CARD ROUND

#### **WILD CARD PLAYOFF RESULTS (4-5)**

Date	Round	Opponent	W/L	Score
01/04/20	AFC Wild Card	Tennessee	L	13-20
01/10/10	AFC Wild Card	Baltimore	L	14-33
01/07/07	AFC Wild Card	N.Y. Jets	W	37-16
01/07/06	AFC Wild Card	Jacksonville	W	28-3
01/03/99	AFC Wild Card	at Jacksonville	L	10-25
12/28/97	AFC Wild Card	Miami	W	17-3
01/01/95	AFC Wild Card	at Cleveland	L	13-20
12/28/85	AFC Wild Card	at N.Y. Jets	W	26-14
01/08/83*	First Round	at Miami	L	13-28

<sup>\*16-</sup>Team Format

#### PATRIOTS IN THE DIVISIONAL ROUND

#### **DIVISIONAL PLAYOFF RESULTS (16-6)**

Date	Round		Opponent	W/L	Score
01/13/19	AFC Divisional		L.A. Chargers	W	41-28
01/13/18	AFC Divisional		Tennessee	W	35-14
01/14/17	AFC Divisional		Houston	W	34-16
01/16/16	AFC Divisional		Kansas City	W	27-20
01/10/15	AFC Divisional		Baltimore	W	35-31
01/11/14	AFC Divisional		Indianapolis	W	43-22
01/13/13	AFC Divisional		Houston	W	41-28
01/14/12	AFC Divisional		Denver	W	45-10
01/16/11	AFC Divisional		N.Y. Jets	L	21-28
01/12/08	AFC Divisional		Jacksonville	W	31-20
01/14/07	AFC Divisional	at	San Diego	W	24-21
01/14/06	AFC Divisional	at	Denver	L	13-27
01/16/05	AFC Divisional		Indianapolis	W	20-3
01/10/04	AFC Divisional		Tennessee	W	17-14
01/19/02	AFC Divisional		Oakland	W	16-13 (OT)
01/03/98	AFC Divisional	at	Pittsburgh	L	6-7
01/05/97	AFC Divisional		Pittsburgh	W	28-3
01/04/87	AFC Divisional	at	Denver	L	17-22
01/05/86	AFC Divisional	at	L.A. Raiders	W	27-20
12/31/78	AFC Divisional		Houston	L	14-31
12/18/76	AFC Divisional	at	Oakland	L	21-24
12/28/63	AFC Divisional	at	Buffalo	W	26-8

#### PATRIOTS IN THE AFC TITLE GAME

#### **AFC CHAMPIONSHIP GAME RESULTS (11-4)**

Date	Round	Opponent	W/L	Score
01/20/19	AFC Championship at	Kansas City	W	37-31 (OT)
01/21/18	AFC Championship	Jacksonville	W	24-20
01/22/17	AFC Championship	Pittsburgh	W	36-17
01/24/16	AFC Championship at	Denver	L	18-20
01/18/15	AFC Championship	Indianapolis	W	45-7
01/19/14	AFC Championship at	Denver	L	16-26
01/20/13	AFC Championship	Baltimore	L	13-28
01/22/12	AFC Championship	Baltimore	W	23-20
01/20/08	AFC Championship	San Diego	W	21-12
01/21/07	AFC Championship at	Indianapolis	L	34-38
01/23/05	AFC Championship at	Pittsburgh	W	41-27
01/18/04	AFC Championship	Indianapolis	W	24-14
01/27/02	AFC Championship at	Pittsburgh	W	24-17
01/12/97	AFC Championship	Jacksonville	W	20-6
01/12/86	AFC Championship at	Miami	W	31-14

#### **PATRIOTS IN THE SUPER BOWL**

#### **SUPER BOWL RESULTS (6-5)**

		- •	
Round	Opponent	W/L	. Score
Super Bowl LIII	L.A. Rams	W	13-3
Super Bowl LII	Philadelphia	L	33-41
Super Bowl LI	Atlanta	W	34-28 (OT)
Super Bowl XLIX	Seattle	W	28-24
Super Bowl XLVI	N.Y. Giants	L	17-21
Super Bowl XLII	N.Y. Giants	L	14-17
Super Bowl XXXIX	Philadelphia	W	24-21
Super Bowl XXXVIII	Carolina	W	32-29
Super Bowl XXXVI	St. Louis	W	20-17
Super Bowl XXXI	Green Bay	L	21-35
Super Bowl XX	Chicago	L	10-46
	Super Bowl LIII Super Bowl LII Super Bowl LI Super Bowl XLIX Super Bowl XLVI Super Bowl XLII Super Bowl XXXIX Super Bowl XXXIX Super Bowl XXXVIII Super Bowl XXXVIII Super Bowl XXXVI Super Bowl XXXII	Super Bowl LIII L.A. Rams Super Bowl LII Philadelphia Super Bowl LI Atlanta Super Bowl XLIX Seattle Super Bowl XLVI N.Y. Giants Super Bowl XLII N.Y. Giants Super Bowl XXXIX Philadelphia Super Bowl XXXVIII Carolina Super Bowl XXXVII Super Bowl XXXVI St. Louis Super Bowl XXXI Green Bay	Super Bowl LIII L.A. Rams W Super Bowl LII Philadelphia L Super Bowl LI Atlanta W Super Bowl XLIX Seattle W Super Bowl XLVI N.Y. Giants L Super Bowl XLII N.Y. Giants L Super Bowl XXXIX Philadelphia W Super Bowl XXXVIII Carolina W Super Bowl XXXVI St. Louis W Super Bowl XXXI Green Bay L

#### **WRAPPING IT UP**

The Patriots clinched the division title for the 22nd time in their history in 2019. It was the 11th consecutive year that the Patriots won the division.

#### **DIVISION-CLINCHING GAMES**

Year	<b>Date Clinched</b>	Opponent	Score	Record	2nd Place
2019	12/21/19	BUF	24-17	12-4	BUF (10-6)
2018	12/23/18	BUF	24-12	11-5	MIA (7-9)
2017	12/17/17	at PIT	27-24	13-3	BUF (9-7)
2016	12/18/16	at DEN	16-3	14-2	MIA (10-6)
2015	12/13/15	at HOU	27-6	12-4	NYJ (10-6)
2014	12/14/14	MIA	41-13	12-4	BUF (9-7)
2013	12/15/13	at BAL	41-7	12-4	NYJ (8-8)
2012	12/02/12	at MIA	23-16	12-4	MIA (7-9)
2011	12/18/11	at DEN	41-23	13-3	NYJ (8-8)
2010	12/26/10	at BUF	34-3	14-2	NYJ (11-5)
2009	12/27/09	JAX	35-7	10-6	NYJ (9-7)
2007	11/25/07	PHI	31-28	16-0	BUF (7-9)
2006	12/24/06	at JAX	24-21	12-4	NYJ (10-6)
2005	12/17/05	TB	28-0	10-6	MIA (9-7)
2004	12/12/04	CIN	35-28	14-2	NYJ (10-6)
2003	12/07/03	MIA	12-0	14-2	MIA (10-6)
2001	01/06/02@	at CAR	38-6	11-5	MIA (11-5)
1997	12/22/97@	at MIA	14-12	10-6	MIA (9-7)
1996	12/15/96	at DAL	6-12	11-5	BUF (10-6)
1986	12/22/86@	at MIA	34-27	11-5	NYJ (10-6)
1978	12/10/78	BUF	26-24	11-5	MIA (11-5)
1963	12/28/63*	at BUF	26-8	7-6-1	BUF (7-6-1)
@Season	Finale				

<sup>\*</sup>Division-deciding AFL playoff in Buffalo, N.Y.

#### **EIGHT STRAIGHT AFC CHAMP. GAMES**

The Patriots advanced to the AFC Championship for the eighth straight season in 2018, the most consecutive conference title game appearances by any team in NFL history.

# MOST CONSECUTIVE CONFERENCE CHAMPIONSHIP GAME APPEARANCES SINCE 1970 MERGER

Team	Years	Results
New England (8	8) 2011-18 (5-3	B) W, L, L, W, L, W, W, W
Oakland (!	5) 1973-77	(1-4) L, L, L, W, L
Philadelphia(4	4) 2001-04	(1-3) L, L, L, W
Buffalo(4	4) 1990-93	(4-0) W, W, W, W
Dallas(4	4) 1970-73	(2-2) W, W, L, L
Dallas(4	4) 1992-95	(3-1) W, W, L, W
Kansas City(3	3) 2018-20	(2-1) L, W, W
San Francisco(	3) 2011-13	(1-2) L, W, L
Dallas(3	3) 1980-82	(0-3) L, L, L
Green Bay(3	3) 1995-97	(2-1) L, W, W
Miami(	3) 1971-73	(3-0) W, W, W
Pittsburgh(	3) 1974-76	(2-1) W, W, L
San Francisco (3	3) 1992-94	(1-2) L, L, W
San Francisco(3	3) 1988-90	(2-1) W, W, L
St. Louis (3	3) 1974-76	(0-3) L, L, L

#### **PATRIOTS MOST BYES SINCE 2001**

The Patriots secured a first round playoff bye in 2018 for the 13th time since 2001- a feat unmatched by any team in the NFL in the last 18 years.

#### **MOST PLAYOFF BYES SINCE 2001**

Team	Playoff Byes
New England	13
Denver	5
Pittsburgh	5
Atlanta	4
Chicago	4
Philadelphia	4

#### **MOST BYES SINCE 1990**

The Patriots lead the NFL with 14 first-round byes since the current NFL playoff format was instituted in 1990. The Patriots earned a first-round bye for nine straight seasons from 2010-18, becoming the first team in NFL history to do so. Dallas and San Francisco earned four straight byes from 1992-95 and Denver had four straight from 2012-15.

#### **MOST BYES SINCE 1990**

Team	Playoff Byes
New England	14
Pittsburgh	9
San Francisco	9
Denver	8

#### **TITLE TOWN**

The Patriots extended their mark to 11 straight division titles in 2019. They joined the Atlanta Braves (14) as the only franchises from the NFL, NBA, MLB or NHL to win at least 10 straight division titles. The New York Yankees (1998-2006), Colorado Avalanche (1995-2003), LA Lakers (1982-90) and Boston Celtics (1957-65) are the teams from the other major four sports that have streaks of nine straight titles.

#### MOST CONSECUTIVE NFL DIVISION TITLES

Team	Division	Titles	Years
New England	AFC East	11	2009-19
L.A. Rams	NFC West	7	1973-79
Pittsburgh	AFC Central	6	1974-79
Minnesota	NFC Central	6	1973-78
Dallas	NFL Capitol/NFC East	6	1966-71
Cleveland	American/Eastern Conf.	6	1950-55
New England	AFC East	5	2003-07
Kansas City	AFC West	5	2016-20
Denver	AFC West	5	2011-15
Indianapolis	AFC South	5	2003-07
Dallas	NFC East	5	1992-96
San Francisco	NFC West	5	1986-90
Chicago	NFC Central	5	1984-88
Oakland	AFC West	5	1972-76

The Patriots won the AFC East for 11 straight seasons from 2009-19, besting the five straight the team won from 2003-07 for the longest streak in AFC East division history. The Patriots have also won 17 of the last 19 division crowns overall and 19 division titles in the 26 seasons since Robert Kraft bought the team in 1994.

#### MOST CONSECUTIVE AFC EAST TITLES

Team	Streak	Years
New England	11	2009-19
New England	5	2003-07
Buffalo	4	1988-91
Miami	4	1981, 83-85*
Miami	4	1971-74
Baltimore Colts	3	1975-77
Buffalo Bills	3	1964-66@

\*Due to 1982 strike, the NFL played just a nine-game season and the standings were not divided into divisions that season.

@AFL

#### **ALL-TIME SUPER BOWL BERTHS**

The Patriots advanced to their 11th Super Bowl in the 2018 season, a total that is the most in NFL history.

#### **MOST SUPER BOWL APPEARANCES**

Team	Super Bowls
New England	11
Dallas	8
Denver	8
Pittsburgh	8
San Francisco	7
GB, NYG, OAK, WAS, M	IA5

#### **CONSECUTIVE WINNING SEASONS**

The Patriots have 34 seasons in which the team has finished above .500 since the 1970 merger, second only to the Pittsburgh Steelers with 37. New England also led the NFL with 19 consecutive winning seasons (2001-19).

#### MOST CONSECUTIVE SEASONS AT .500 OR BETTER

Team	Seasons	Consecutive Seasons
Dallas	1965-85	21
New England	2001-19	19
Cleveland	1957-73	17

#### STRONG IN THE SECOND HALF

Since 2001, the Patriots have done a remarkable job of finishing the season strong, compiling an NFL-best 117-38 (.755) record in games on or after Thanksgiving.

# PATRIOTS BEFORE AND AFTER THANKSGIVING SINCE 2001

Season	Pre-Thanksgiving	Post-Thanksgiving	Overall
2001	5-5 (.500)	9-0 (1.000)	14-5*
2002	6-5 (.545)	3-2 (.600)^	9-7
2003	9-2 (.818)	8-0 (1.000)	17-2*
2004	9-1 (.900)	8-1 (.889)	17-2*
2005	6-4 (.600)	5-3 (.625)	11-7*
2006	7-3 (.700)	7-2 (.777)	14-5*
2007	10-0 (1.000)	8-1 (.889)	18-1*
2008	7-4 (.636)	4-1 (.800)	11-5
2009	7-3 (.700)	3-4 (.429)	10-7*
2010	8-2 (.800)	6-1 (.857)^	14-3*
2011	7-3 (.700)	8-1 (.889)	15-4*
2012	7-3 (.700)	6-2 (.750)^	13-5*
2013	8-3 (.727)	5-2 (.833)	13-5*
2014	9-2 (.818)	6-2 (.750)	15-4*
2015	10-0 (1.000)	3-5 (.375)	13-5*
2016	8-2 (.800)	9-0 (1.000)	17-2*
2017	8-2 (.800)	7-2 (.777)	15-4*
2018	7-3 (.700)	7-2 (.778)	14-5*
2019	10-1 (.909)	2-4 (.333)	12-5*
2020	4-6 (.400)	3-3 (.500)	7-9
Totals	152-54 (.738)	117-38 (.755)	269-92

<sup>\*-</sup>Includes playoffs ^Includes games played on Thanksgiving

# BEST RECORDS ON OR AFTER THANKSGIVING SINCE 2001 (INCLUDING PLAYOFFS)

Team	W	L	T	Pct.
New England	117	38	0	.755
Pittsburgh	91	50	0	.645
Green Bay	91	52	0	.636
Baltimore	83	54	0	.606
Philadelphia	83	57	0	.593

#### **FORCING THE ISSUE**

The Patriots lead the NFL with a plus-230 turnover margin since 1994.

#### **NFL TURNOVER MARGIN SINCE 1994**

New England	+230
Kansas City	+152
Green Ray	+123

#### **SHARP AT GILLETTE**

The Patriots not only have the second-best home record at their home stadium in the NFL since 1970, but the club also owns three 20-game home win streaks in Gillette Stadium history: a 20-game regular season win streak from 2008-11 and two 21-game win streaks that includes the playoffs.

# Gillette STADIUM

# HIGHEST HOME WINNING PERCENTAGE SINCE 1970 (MINIMUM 25 GAMES)

Team	Stadium	W-L-T	Win Pct.
Miami	Orange Bowl	101-22-1	.819
New England	Gillette Stadium	127-30-0	.809
Minnesota	Metropolitan Stadium	64-23-1	.733
Pittsburgh	Heinz Field	119-45-1	.724
Pittsburgh	Three Rivers Stadium	169-67-0	.716
Denver	Mile High Stadium	167-66-4	.715
Baltimore	MT&T Bank Stadium	135-54-0	.714
Seattle	Lumen Field	107-49-0	.686

# LONGEST HOME WINNING STREAK/PATRIOTS HISTORY (REGULAR SEASON ONLY)

Streak	First Win	Last Win
20	Dec. 21, 2008	Oct. 16, 2011
18	Oct. 22, 2017	Nov. 24, 2019
18	Dec. 29, 2002	Sept. 8, 2005
16	Dec. 30, 2012	Dec. 28, 2014
12	Nov. 26, 2006	Sept. 7, 2008
10	Sept. 18, 1976	Oct. 30, 1977

# LONGEST HOME WINNING STREAK/NFL HISTORY (REGULAR SEASON)

Streak	ream
27	Miami (1971-74)
25	Green Bay (1995-98)
24	Denver (1996-98)
20	New England (2008-11)
20	Green Bay (1928-32)

# LONGEST HOME WINNING STREAK/PATRIOTS HISTORY (REGULAR SEASON AND POSTSEASON)

Streak	First Win	Last Win
21	Oct. 22, 2017	Nov. 24, 2019
21	Dec. 29. 2002	Sept. 8, 2005

# LONGEST HOME WINNING STREAK/NFL HISTORY (REGULAR SEASON AND POSTSEASON)

Streak	Team
31	Miami (1971-74)
29	Green Bay (1995-98)
21	New England (2017-19)
21	New England (2002-05)
20	Green Bay (1929-32)

#### **TOP OFFENSE**

The Patriots finished in the top-10 in offense for seven straight seasons (2007-13), third behind the San Francisco 49ers with 15 (1982-96) and the 11 straight by New Orleans (2006-16)

#### **TOP-10 OFFENSE**

Since the 1970 merger, the Patriots offense has finished with a top-10 ranking 23 times, including 13 times under Bill Belichick.

#### **TOP-10 OFFENSE UNDER BILL BELICHICK**

Year	Rank	Yards per Game
2018	5	393.4
2017	1	394.2
2016	4	386.3
2015	6	374.4
2013	7	384.5
2012	1	427.9
2011	2	428.0
2010	8	363.8
2009	3	397.3
2008	5	365.4
2007	1	411.3
2005	7	352.0
2004	7	411.3

#### **BEND DON'T BREAK**

The Patriots finished first in the NFL in total defense for the first time in team history in 2019 and first in points allowed for the third time in team history.

#### **PATRIOTS DEFENSIVE RANKINGS SINCE 2000**

Year	Avg. Points Allowed	Avg. Yds Allowed
2021	18.9 (4)	340.3 (9)
2020	22.1 (7)	353.8 (15)
2019	14.0 (1)	275.9 (1)
2018	20.3 (7)	359.1 (21)
2017	18.5 (5)	366.0 (29)
2016	15.6 (1)	326.4 (8)
2015	19.7 (10)	339.4 (9)
2014	19.5 (8)	344.1 (13)
	21.1 (10)	
2012	20.7 (9t)	373.3 (25)
2011	21.4 (15)	411.1 (31)
2010	19.6 (8)	365.5 (25)
2009	17.8 (5)	320.2 (11)
2008	19.3 (8)	309.0 (10)
2007	17.1 (4)	288.3 (4)
2006	14.8 (2)	294.4 (6)
2005	21.1 (17)	330.2 (26)
2004	16.3 (2t)	310.6 (9)
2003	14.9 (1)	291.6 (7)
2002	21.6 (17)	336.1 (23)
	17.0 (6)	
	21.1 (17)	

#### IN A RUSH FOR THE END ZONE

Since 2003, the Patriots and Saints are the only teams to average at least one rushing touchdown per game. The Patriots have 326 rushing touchdowns in 297 games.

# MOST RUSHING TOUCHDOWNS SINCE 2003 (REGULAR SEASON ONLY)

Team	Rush TDs since 2003
New England	326
New Orleans	300

#### **HISTORIC SCORING CLIP**

The Patriots had a historic scoring output over a three-game span in October and November 2014. New England tied a team record by scoring 40 or more points in three consecutive games from Oct. 26 to Nov. 16. The Patriots also scored 40 or more in three straight games in 2007. The Patriots have scored 40 or more points 69 times in team history, including 42 times since Bill Belichick became head coach in 2000, and 26 times since 2010.

#### MOST CONSECUTIVE GAMES WITH 40+ POINTS IN PATRIOTS HISTORY

Gm	Year	Game 1	Game 2	Game 3
3	2014	10/26/14 (51-23 v. CHI)	11/02/14 (43-21 v. DEN)	11/16/14 (42-20 @ IND)
3	2007	10/14/07 (48-27 @ DAL)	10/21/07 (49-28 @ MIA)	10/28/07 (52-7 v. WAS)
2	1962	09/21/62 (41-16 v. DEN)	10/06/62 (43-14 @ NYT)	
2	2002	09/15/02 (44-7 @ NYJ)	09/22/02 (41-38 v. KC)	
2	2008	12/14/08 (49-26 @ OAK)	12/21/08 (47-7 v. ARZ)	
2	2010	11/25/10 (45-24 @ DET)	12/06/10 (45-3 v. NYJ)	
2	2012	11/18/12 (59-24 v. IND)	11/22/12 (49-19 @ NYJ)	
2	2015	09/20/15 (40-32 @ BUF)	09/27/15 (51-17 vs. JACK)	

#### **SCORING FLURRY**

The Patriots scored three touchdowns in a 57-second span during the final two minutes of the first half against Chicago on Oct. 26, 2014, turning a 17-7 lead into a 38-7 cushion. It was the fastest three-touchdown flurry in the NFL since the Patriots had three touchdowns in 52 seconds against the New York Jets on Nov. 22, 2012. The Patriots are one of three teams to score three touchdowns in under a minute since the 1970 merger, and are the only team to have achieved the feat twice.

# NFL TEAMS TO SCORE THREE TDS IN LESS THAN ONE MINUTE

Team	Opponent	Date
New England	Chicago	10/26/14
New England	N.Y. Jets	11/22/12
Seattle	Minnesota	09/29/02
Atlanta	Carolina	10/04/98

# HOW THE PATRIOTS SCORED THREE TOUCHDOWNS IN 57 SECONDS:

- Rob Gronkowski caught a 2-yard touchdown pass from Tom Brady with 1:57 left in the first half to make the score 24-7 and cap off a 10-play, 80-yard drive.
- After the Patriots defense forced a three-and-out, a 42-yard Julian Edelman punt return gave New England possession at the Chicago 9-yard line, and Brady found Brandon LaFell for a 9-yard touchdown on the next play to give the Patriots a 31-7 lead with 1:07 left in the first half.
- On the Bears first play following the LaFell touchdown, Zach Moore forced a Jay Cutler fumble that was recovered by Rob Ninkovich and returned for a 15-yard touchdown that gave the Patriots a 38-7 Patriots lead with 55 seconds left in the first half

#### **COMEBACKS FOR THE AGES**

The Patriots have staged two historic come-from-behind victories over the past several seasons:

Belichick coached the Patriots back from a 25-point deficit to win Super Bowl LI. A comeback of that magnitude is extremely rare. There had been 2,656 games in which a team led by 25 points or more in NFL history, including the postseason. Teams leading by 25 had recorded 2,647 wins, seven losses and two ties, a winning percentage of .997.

New England came back from a 24-point deficit to defeat the Broncos, 34-31, in overtime in a Sunday Night Football matchup on Nov. 24, 2013, marking the largest regular season comeback win in team history, after trailing 24-0 at halftime.

New England's previous best comeback win was from a 23-0 deficit to win, 38-23, vs. Seattle (09/16/84). The Patriots also came back from 22 points down to win at the New York Giants, 23-22 (12/21/96). The Patriots have come from 21 points down to win four times, most recently vs. Buffalo (01/01/12).

The Patriots Football Network (PFN) is the full portfolio of media offerings from the six-time Super Bowl Champion New England Patriots. PFN provides Patriots content produced both in-house and with media partners spanning print, television, radio and the Internet.

#### PATRIOTS ALL ACCESS

The Emmy Award-winning "Patriots All-Access" airs weekly throughout the season on WBZ-TV Channel 4 in Boston and regional affiliates in Hartford, Providence, Springfield, Burlington, Portland and Bangor. "Patriots All-Access" features exclusive behind-the-scenes access and in-depth weekly features on Patriots players and personnel. Hosted by WBZ's Steve Burton, the show features weekly sit-downs with Bill Belichick including the popular "Belestrator" segment where the coach breaks down upcoming opponents with Scott Zolak.

"Patriots All-Access" airs Fridays from 7-8 p.m. on **WBZ-TV** and Sunday from 9-10 a.m. on **myTV38** in Boston. **Check local listings for airtime.** 

#### **PATRIOTS THIS WEEK**

Insider information. Passionate debate. Timely analysis. That's what "Patriots This Week" delivers. The show, hosted by Bob Socci with former Patriots Scott Zolak and Levin Reid, is a fast-paced, half-hour of football talk. From breaking down the previous contest to game planning the next opponent, there's no better way to get ready for football than "Patriots This Week" — every Friday night at 10:30 p.m. on NBC Sports Boston.

#### **PATRIOTS.COM**

#### **NEWS**

Patriots.com features daily updates and exclusive content from the writers of Patriots Football Weekly, offering everything from breaking news to player features and the popular "Unfiltered Q&A" postings.

#### **VIDEO**

The Patriots offer video ready for any device with a screen. Live video includes every Bill Belichick and player press conference, the Dunkin' pregame and postgame shows and other events such as special episodes of Patriots All-Access and the Patriots Hall of Fame induction ceremony. On demand video ranges from daily news updates, special features, player interviews, game highlights and Patriots Cheerleaders. Video offerings also include exclusive content such as postgame locker room celebrations and "Belichick Breakdowns" where coach gives his unique insight into opponents and plays.

#### **AUDIO**

Live, original radio shows and on demand podcasts produced from the studios at Gillette Stadium are available on Patriots.com, the Patriots app, Tuneln Radio, iTunes and other podcast platforms. The line-up includes "Patriots Unfiltered," the team's flagship show featuring the writers from Patriots.com and "Patriots Playbook" with John Rooke. Also, "Pats from the Past" has Patriots Hall of Fame Executive Director Bryan Morry and Matt Smith, Patriots Executive Producer, sitting down for extended conversations with former Patriots. Morry and Smith's combined 40 years of experience with the team makes for great interviews with fan favorites over the decades.

Additional audio content includes every press conference and conference call, player interviews, Training Camp-cast, Patriots Roster Report, Patriots Prospect Reports and special live NFL Draft shows. Wherever there's a speaker, there's Patriots audio, anytime, anywhere. Check Patriots.com for in-season and out-of-season schedules.

#### **PHOTOS**

The Patriots in-house photographers produce the largest selection of Patriots game action and behind-the-scenes photos in the world. Hundreds of player and cheerleader galleries will keep you clicking!

#### **PATRIOTS SOCIAL MEDIA**

The Patriots social media channels bring the fans closer to the team with unmatched behind-the-scenes access. From press releases and roster transactions to action photos and exclusive videos, the Patriots social media accounts are a must follow for all Patriots fans. The Patriots are active on multiple platforms, providing on-field statistics and milestones, off-the-field lifestyle content as well as information, news and updates. Follow the team's official accounts: Facebook (NewEnglandPatriots), Twitter (@patriots), Instagram (@patriots), Snapchat ('patriots'), YouTube (patriots), Google+ (+patriots) Pinterest (patriots) and TikTok (patriots).

#### **PATRIOTS MONDAY ON WEEL**

WEEI Sports Radio broadcasts Patriots Monday each week, offering fans unique insight and analysis from Bill Belichick and Patriots players. WEEI will broadcast Patriots Monday each week, kicking off with "The Greg Hill Show" at 6 a.m., followed by Andy Gresh and Rich Keefe at 10 a.m. and Lou Merloni and Christian Fauria from 2 to 6 p.m.

#### **PATRIOTS FRIDAY ON WEEL**

WEEI also broadcasts Patriots Friday each week, offering fans a look ahead at the weekend's game, match ups and rivalries. Various Patriots players will be featured on air. WEEI will broadcast Patriots Fridays each week throughout the season with.

# 98.5 THE SPORTS HUB PATRIOTS RADIO NETWORK





#### FLAGSHIP STATION OF THE NEW ENGLAND PATRIOTS

98.5 The Sports Hub is the Patriots flagship station, broadcasting every Patriots game across its radio network and featuring broadcasting duo Bob Socci and Scott Zolak. Three hours prior to kickoff, during halftime and after the game, Marc Bertrand and Chris Gasper will be serving up all the timely news and notes, while Jim Murray will join Bertrand for the postgame news, including live sound from the postgame press conferences.

will be serving up all the timely in will join Bertrand for the postgam the postgame press conferences.	ews and notes, while e news, including live	Jim Murray		
FLAGSHIP STATION				
WBZ-FM Boston 98.5 FM	NEW HAMPSHIR	E		
	WFNQ Nashua	106.3 FM		

## MASSACHUSETTS

WBZ-FM	Boston	98.5 FM
WAQY	Springfield	102.1 FM
WBEC	Pittsfield	1420 AM
WPKZ	Fitchburg 1280	AM/105.3 FM
WNAW	North Adams	1230 AM
WBSM	New Bedford	1420 AM
WPVQ	Greenfield	95.3 FM
WSAR	Fall River	1480 AM
WWFX	Worcester	100.1 FM
WXTK	Hyannis	95.1 FM
WMRC	Milford 103.1 F	M/1490 AN
WBOQ	Gloucester	104.9 FM

#### **MAINE**

WBLM	Portland	102.9 FM
WEBB	Augusta	98.5 FM
WWMJ	Bangor	92.9 FM
WOZI	Presque Isle	101.9 FM

#### CONNECTICUT

WTIC	Hartford	1080 AM
WINY	Putnam	1350 AM
WGCH	Greenwich149	90AM/105 5FM

WFNQ	Nashua		106.3	FΜ
WPKQ	North Conv	vay	103.7	FM
WSAK	Hampton		102.1	FΜ
WSHK	Portsmouth/I	Dover	105.3	FM
WNNH	Concord		99.1	FΜ
WLNH	Laconia		98.3	FM
WINQ	Keene		98.7	FM
WTSV	Claremont	94.3	, 94.5	FM/
			1230	ΑM

#### **VERMONT**

WCPV	Burlington	101.3 FM
WDEV	Waterbury550	AM/96.1 FM
WLVB	Morrisville	93.9 FM
WDVT	Rutland	94.5 FM
WINQ	Brattleboro	1490 AM

#### **RHODE ISLAND**

WEAN Providence 99.7 FM	WPRO	Providence	630 AM
	WEAN	Providence	99.7 FM

#### **NEW YORK**

WHTK	Rochester	1280 AM
***	Nochester	IZOU AIVI



# WINNINGEST PRO SPORTS TEAMS SINCE 1994

#### PATRIOTS ARE WINNINGEST PRO SPORTS FRANCHISE SINCE 1994

Since the 1994 season, the Patriots have won 68.7 percent of their regular season games (303-138), which is the highest winning percentage in major American professional sports over that period. Since 1994, there have been 145 franchises that have fielded teams in the five major American sports leagues (NFL, MLB, NBA, NHL and MLS) and completed more than two full seasons of competition.

#### HIGHEST WINNING PERCENTAGE IN MAJOR AMERICAN PROFESSIONAL SPORTS, 1994-PRESENT

(Regular Season - Includes National Football League, Major League Baseball, National Basketball Association, National Hockey League and Major League Soccer)

#### Records updated through games completed on November 8, 2021

Rk.	Records since 1994	Lg.	w	L	T/OTL	PCT.
1	New England Patriots	NFL	303	138	0	0.687
2	San Antonio Spurs	NBA	1438	718	0	0.667
3	Green Bay Packers	NFL	282	157	2	0.642
4	Pittsburgh Steelers	NFL	279	159	2	0.636
5	Vegas Golden Knights	NHL	179	100	24	0.630
6	Detroit Red Wings	NHL	1100	654	286	0.609
7	Los Angeles FC	MLS	58	34	32	0.597
8	Seattle Sounders FC	MLS	199	124	99	0.589
9	New York Yankees	MLB	2560	1803	0	0.587
10	Utah Jazz	NBA	1265	891	0	0.587
11	Indianapolis Colts	NFL	257	184	0	0.583
12	Dallas Stars	NHL	1046	714	276	0.582
13	Boston Bruins	NHL	1033	703	299	0.581
14	St. Louis Blues	NHL	1043	719	276	0.579
15	Pittsburgh Penguins	NHL	1058	736	240	0.579
16	Philadelphia Flyers	NHL	1038	700	304	0.579
17	Washington Capitals	NHL	1043	700	260	0.579
18	Los Angeles Lakers	NBA	1242	914	0	0.576
19	•	NHL	1027	730	278	0.573
20	New Jersey Devils Colorado Avalanche/Quebec Nordiques	NHL	1027	730 746	249	0.573
21	Atlanta United FC	MLS	73	50	36	0.572
22	Denver Broncos	NFL	73 252	189	0	0.572
23	Baltimore Ravens	NFL	232	176	1	0.567
23 24		NBA	1220	935	0	0.566
25	Oklahoma City/Seattle Thunder				55	
26	New York City FC	MLS	101	71		0.566
20 27	Miami Heat	NBA	1212	935	0	0.565
28	Houston Rockets San Jose Sharks	NBA NHL	1214 1015	942 760	266	0.563
26 29					200 224	0.562
30	Nashville Predators	NHL	858	651		0.560
30 31	Kansas City Chiefs	NFL MLB	245 2422	196	0	0.556
32	Atlanta Braves			1942	0	0.555
	Indiana Pacers	NBA	1194	963	-	0.554
33	Seattle Seahawks	NFL	243	196	1	0.553
34 35	Minnesota Wild	NHL	767	602	209 0	0.552
	Los Angeles Dodgers	MLB	2404	1964	-	0.550
36 <b>37</b>	Dallas Mavericks	NBA	1187	972	0	0.550
	Boston Red Sox	MLB	2397	1971	0	0.549
38	Los Angeles Galaxy	MLS	363	285	172	0.548
39	Portland Trail Blazers	NBA	1175	983	0	0.544
40	Philadelphia Eagles	NFL	238	200	2	0.543
41	St. Louis Cardinals	MLB	2366	1997	0	0.542
42	Anaheim Ducks	NHL	963	791	285	0.542
43	Dallas Cowboys	NFL	238	202	0	0.541
44	New York Rangers	NHL	975	814	250	0.539
45	Vancouver Canucks	NHL	959	802	269	0.539
46	Chicago Blackhawks	NHL	948	795	282	0.538
47	Minnesota Vikings	NFL	236	202	14	0.538
48	Toronto Maple Leafs	NHL	963	812	264	0.537
49	Montreal Canadiens	NHL	955	810	275	0.536
50	Ottawa Senators	NHL	950	816	272	0.533

**NOTES:** This analysis uses NFL rules when calculating winning percentage, counting ties as a half-win and a half-loss. For NHL teams, overtime losses (OTL) and ties from 2001-2004 (the NHL abolished ties in 2005-2006 and instituted a shootout system) are counted as ties when calculating winning percentage. \*The Miami Fusion were contracted following the 2001 MLS season.

#### HIGHEST WINNING PERCENTAGE AMONG BOSTON-AREA MAJOR PROFESSIONAL SPORTS TEAMS, 1994-PRESENT

(Rankings listed below are each team's overall ranking among the 145 major American pro sports teams that have completed more than two full seasons of competition)

#### Records updated through games completed on November 8, 2021

Rank	Team	Lg.	W	L	T/OTL	Pct.
1	New England Patriots	NFL	303	138	0	0.687
13	Boston Bruins	NHL	1033	703	299	0.581
38	Boston Red Sox	MLB	2397	1971	0	0.549
64	Boston Celtics	NBA	1112	1043	0	0.516
96	New England Revolution	MLS	314	332	176	0.490