



NEW ENGLAND PATRIOTS GAME RELEASE





NEW ENGLAND PATRIOTS AT PITTSBURGH STEELERS
REGULAR SEASON WEEK 2



TEAM INFORMATION





TABLE OF CONTENTS

	Game Summary	3
	Broadcast Information	3
	2022 Schedule Results	3
	2021 AFC East Standings	3
	2022 Regular Season Statistics	
	Rosters & Depth Chart	
	Matchup Notes	14
	What To Look For This Week	
	Week 1 Recap	20
	Projected Contributors	
IN	DIVIDUAL AND TEAM NOTES	
	Robert Kraft	25
	Team and Individual Rankings	28
	Patriots Team Notes	
	Home Dominance	38
	Inside the Numbers	39
	Bill Belichick	
	Patriots Offensive Notes	
	Patriots Defensive Notes	
	Special Teams Notes	
	Patriots Playoff Notes	
	1 dt 10 to 1 ta y 011 1 10 to 0	00



NEW ENGLAND PATRIOTS

GAMERELEASE

REGULAR SEASON WEEK 2





MEDIA SCHEDULE

ALL TIMES ARE APPROXIMATE

WEDNESDAY, SEPTEMBER 14

THURSDAY, SEPTEMBER 15
TBD

FRIDAY, SEPTEMBER 16
TBD

SATURDAY, SEPTEMBER 17
No Media Availability

SUNDAY, SEPTEMBER 18
1:00 p.m. Patriots at Steelers

2022 PATRIOTS SCHEDULE

REGULAR SEASON (0-1)

MEGGEN GENEG	, .	•,		
Sun., Sept. 11	at	Miami	7-20	L
Sun., Sept. 18	at	Pittsburgh	1:00 p.m.	CBS
Sun., Sept. 25		Baltimore	1:00 p.m.	FOX
Sun., Oct. 2	at	Green Bay	4:25 p.m.	CBS
Sun., Oct. 9		Detroit	1:00 p.m.	FOX
Sun., Oct. 16	at	Cleveland	1:00 p.m.	CBS
Mon., Oct. 24		Chicago	8:15 p.m.	ESPN
Sun., Oct. 30	at	N.Y. Jets	1:00 p.m.	CBS
Sun., Nov. 6		Indianapolis	1:00 p.m.	CBS
Sun., Nov. 13		BYE WEEK		
Sun., Nov. 20		N.Y. Jets	1:00 p.m.	CBS
Thurs., Nov. 24	at	Minnesota	8:20 p.m.	NBC
Thurs., Dec. 1		Buffalo	8:15 p.m.	PRIME VIDEO
Mon., Dec. 12	at	Arizona	8:15 p.m.	ESPN
Sun., Dec. 18	at	Las Vegas	8:20 p.m.	NBC
Sat., Dec. 24		Cincinnati	1:00 p.m.	CBS
Sun., Jan. 1		Miami	1:00 p.m.	CBS
Sat./Sun., Jan. 7/8	at	Buffalo	TBD	TBD

 $^{^*}$ Kickoff times for all Sunday games after Week 5 are subject to flex scheduling

2022 AFC EAST FINAL STANDINGS

TEAM	W	L	T	PCT.	PF	PA
Miami Dolphins	1	0	0	1.000	20	7
Buffalo Bills	1	0	0	1.000	31	10
New York Jets	0	1	0	.000	9	24
NEW ENGLAND	0	1	0	.000	7	20

GAME SUMMARY

NEW ENGLAND PATRIOTS (0-1) AT PITTSBURGH STEELERS (1-0) Sunday, September 18, 2022 • Acrisure Stadium (68,400) • 1:00 p.m. ET

The New England Patriots will be on the road for a second straight week when they travel to play the Pittsburgh Steelers in the newly named Acrisure Stadium. It will be the third time in the Bill Belichick era that the Patriots will start the season with two straight road games. They did so in 2003 and 2014. It will also mark the second time in team history that the Patriots open the season with Miami and Pittsburgh. In 2019, the Patriots began the year at home against the Steelers and then traveled to face the Dolphins.

BROADCAST INFORMATION

TELEVISION: This week's game will be broadcast by **CBS** and can be seen locally on **WBZ-TV** Channel 4. **Ian Eagle** will handle play-by-play duties with **Charles Davis** as the color analyst. **Evan Washburn** will work from the sidelines. The game will be produced by **Mark Wolff** and directed by **Suzanne Smith**.

NATIONAL RADIO: This week's game will be broadcast to a national audience by ESPN Radio. **Chris Carlin** and **Sal Paolantonio** will call the game.

LOCAL RADIO: 98.5 The Sports Hub is the flagship station for the Patriots Radio Network. A complete listing of the network's 33 stations can be found in this press release on page 62. Play-by-play broadcaster **Bob Socci** will call the action along with former Patriots quarterback **Scott Zolak**, who will provide color analysis. The games are produced by **Marc Cappello**.

MCCOURTY TIED FOR MOST PICKS AMONG ACTIVE PLAYERS

DB Devin McCourty, a team captain for the 12th straight season, is tied with Marcus Peters of Baltimore for the most interceptions among all active players with 31 picks. McCourty, Peters and Harrison Smith (Minnesota) are the only active players with at least 30 interceptions

MOST INTERCEPTIONS AMONG ACTIVE PLAYERS

<u>Player</u>	Interceptions
Devin McCourty	31
Marcus Peters	31
Harrison Smith	30
Patrick Peterson	29

WEEK 2 HIGHLIGHTS

PAGE 14: New England Patriots at Pittsburgh Steelers matchup notes

PAGE 18: What To Look For This WeekPAGE 20: Notes from Last Week's GamePAGE 44: Patriots Offensive Notes

MEDIA CONTACTS

Stacey James, Vice President of Communications, staceyj@patriots.com, 508-326-6868

Aaron Salkin, Director of Communications, aarons@patriots.com, 508-326-6870

Stephanie Burnham, Communications Coordinator, stephanieb@patriots.com, 508-431-7773



2022 OFFENSIVE STATISTICS

Meyers
Mac Jones 2 0 0.0 2 2 0 0.0 2 2 0 0.0 2 0 0.0 0 0 0 0 0 0 0
Montgomery 2 -2 -1.0 0 0 0 0 0 1 0 0 0
TEAM
OPPONENTS 23 65 2.8 11
Meyers
Meyers
N.Y. Jets
Agholor 3 28 9.3 17 2/01 Buffalo Montgomery 3 15 5.0 7 2/12 at Arizona Henry 2 20 10.0 11 2/18 at Las Vegas D. Harris 2 10 5.0 8 2/24 Cincinnati Stevenson 2 2 1.0 5 2/01 Miami Bourne 1 41 41.0 41 2/18 at Buffalo Parker 1 9 9.0 9 2/18 N.E. Opp. TEAM 21 213 10.1 41 2/18 Passing 5 3 FINTERCEPTIONS No. Yds Avg Long Penalty 2 2 2 OPPONENTS 1 31 31.0 31 2/18 Sevenson 2 2 2 OPPONENTS 1 31 31.0 31 2/18 Sevenson 2 2 2 OPPONENTS 1 31 31.0 31 2/18 Sevenson 2 2 2 0PPONENTS 1 31 31.0 31 2/18 Sevenson 2 2 2 OPPONENTS 2 3 270 11.7 42t 2/18 Sevenson 2 2 2 OPPONENTS 2 3 270 11.7 42t 2/18 Sevenson 2 2 2 OPPONENTS 2 3 270 11.7 42t 2/18 Sevenson 2 2 2 OPPONENTS 2 3 270 11.7 42t 2/18 Sevenson 2 2 2 OPPONENTS 2 3 270 11.7 42t 2/18 Sevenson 2 2 2 OPPONENTS 2 3 270 11.7 42t 2/18 Sevenson 2 2 2 OPPONENTS 2 3 270 11.7 42t 2/18 Sevenson 2 2 2 2 OPPONENTS 2 3 270 11.7 42t 2/18 Sevenson 2 2 2 2 OPPONENTS 2 3 270 11.7 42t 2/18 Sevenson 2 2 2 2 OPPONENTS 2 3 270 11.7 42t 2/18 Sevenson 2 2 2 2 OPPONENTS 2 3 270 11.7 42t 2/18 Sevenson 2 2 2 2 OPPONENTS 2 3 270 11.7 42t 2/18 Sevenson 2 2 2 2 OPPONENTS 2 3 270 11.7 42t 2/18 Sevenson 2 2 2 2 OPPONENTS 2 3 270 11.7 42t 2/18 Sevenson 2 2 2 2 OPPONENTS 2 3 270 11.7 42t 2/18 Sevenson 2 2 2 2 0 OPPONENTS 2 3 270 11.7 42t 2/18 Sevenson 2 2 2 2 0 OPPONENTS 2 3 270 11.7 42t 2/18 Sevenson 2 2 2 2 0 OPPONENTS 2 3 270 11.7 42t 2/18 Sevenson 2 2 2 2 0 OPPONENTS 2 3 270 11.7 42t 2/18 Sevenson 2 2 2 2 0 OPPONENTS 2 3 270 11.7 42t 2/18 Sevenson 2 2 2 2 0 OPPONENTS 2 3 270 11.7 42t 2/18 Sevenson 2 2 2 2 0 OPPONENTS 2 3 270 11.7 42t 2/18 Sevenson 2 2 2 2 0 OPPONENTS 2 3 270 11.7 42t 2/18 Sevenson 2 2 2 2 0 OPPONENTS 2 3 270 11.7 42t 2/18 Sevenson 2 2 2 2 0 OPPONENTS 2 3 270 11.7 42t 2/18 Sevenson 2 2 2 2 0 OPPONENTS 2 3 270 11.7 42t 2/18 Sevenson 2 2 2 2 0 OPPONENTS 2 3 270 11.7 42t 2/18 Sevenson 2 2 2 2 0 OPPONENTS 2 3 270 11.7 42t 2/18 Sevenson 2 2 2 2 0 OPPONENTS 2 3 270 11.7 42t 2/18 Sevenson 2 2 2 2 0 OPPONENTS 2 3 270 11.7 42t 2/18 Sevenson 2 2 2 2 0 OPPONENTS 2 3 270 11.7 42t 2/18 Sevenson 2 2 2 2 0 OPPONE
Montgomery 3 15 5.0 7
Henry 2 20 10.0 11 2/18 at Las Vegas D. Harris 2 10 5.0 8 2/24 Cincinnati Stevenson 2 2 1.0 5 2/01 Miami Bourne 1 41 41.0 41 2/18 at Buffalo Parker 1 9 9.0 9 N.E. Opp. TEAM 21 213 10.1 41 2/18 Passing 5 3 **INTERCEPTIONS No. Yds Avg Long 1 2/18 Passing 10 13 TEAM 0 0 0 2/18 Passing 10 13 TEAM 1 31.0 31 37d Down: Made/Att 4/9 6/14 **PUNTING No. Yds Avg Net TB In Lg 37d Down Pct. 44.4 42.9 Bailey 3 118 39.3 39.3 0 3 48 44th Down: Made/Att 0/1 1/1 TEAM 3 118 39.3 39.3 0 3 48 44th Down Pct. 0.0 100.0 OPPONENTS 4 183 45.8 42.8 0 3 58
2 10 5.0 8 2 24 Cincinnati Stevenson 2 2 1.0 5 5 6 6 7 7 7 7 7 7 7 7
2/24 Cincinnati Stevenson 2 2 1.0 5 ./01 Miami Bourne 1 41 41.0 41 ./08 at Buffalo Parker 1 9 9.0 9 N.E. Opp. TEAM 21 213 10.1 41 OTAL FIRST DOWNS 17 18 OPPONENTS 23 270 11.7 42 Rushing 5 3 *INTERCEPTIONS No. Yds No. Yds Long 1 Passing 10 13 TEAM 0 0 0 Penalty 2 2 OPPONENTS 1 31 31.0 31 31.0 31 3rd Down: Made/Att 4/9 6/14 *PUNTING No. Yds Avg Net TB In Lg 4th Down: Made/Att 0/1 1/1 TEAM 3 118 39.3 39.3 0 3 48 4th Down Pct. 0.0 100.0 OPPONENTS 4 183 45.8 42.8 0 3
Miami
N.E. Opp. TEAM 21 213 10.1 41 PATAL FIRST DOWNS 17 18 OPPONENTS 23 270 11.7 42t Rushing 5 3 *INTERCEPTIONS No. Yds Avg Long 1 Passing 10 13 TEAM 0 0 0 Penalty 2 2 0 OPPONENTS 1 31 31.0 31 3rd Down: Made/Att 4/9 6/14 *PUNTING No. Yds Avg Net TB In Lg 3rd Down Pct. 44.4 42.9 Bailey 3 118 39.3 39.3 0 3 48 4th Down Pct. 0.0 100.0 OPPONENTS 4 183 45.8 42.8 0 3 58
N.E. Opp. TEAM 21 213 10.1 41 OPP. TEAM 21 213 10.1 41 OPP. TEAM 22 270 11.7 42t OPP. TEAM 23 270 11.7 42t OPP. TEAM 25 27 0 11.7
TAIL FIRST DOWNS 17 18 OPPONENTS 23 270 11.7 42t Rushing 5 3 * INTERCEPTIONS No. Yds Avg Long 19 Passing 10 13 TEAM 0 0 Penalty 2 2 OPPONENTS 1 31 31.0 31 3rd Down: Made/Att 4/9 6/14 * PUNTING No. Yds Avg Net TB In Lg 3rd Down Pct. 44.4 42.9 Bailey 3 118 39.3 39.3 0 3 48 4th Down: Made/Att 0/1 1/1 TEAM 3 118 39.3 39.3 0 3 48 4th Down Pct. 0.0 100.0 OPPONENTS 4 183 45.8 42.8 0 3 58
Rushing 5 3 * INTERCEPTIONS No. Yds Avg Long 9 Passing 10 13 TEAM 0 0 Penalty 2 2 OPPONENTS 1 31 31.0 31 3rd Down: Made/Att 4/9 6/14 * PUNTING No. Yds Avg Net TB In Lg 3rd Down Pct. 44.4 42.9 Bailey 3 118 39.3 39.3 0 3 48 4th Down: Made/Att 0/1 1/1 TEAM 3 118 39.3 39.3 0 3 48 4th Down Pct. 0.0 100.0 OPPONENTS 4 183 45.8 42.8 0 3 58
Passing 10 13 TEAM 0 0 Penalty 2 2 OPPONENTS 1 31 31.0 31 3rd Down: Made/Att 4/9 6/14 * PUNTING No. Yds Avg Net TB In Lg Lg 3rd Down Pct. 44.4 42.9 Bailey 3 118 39.3 39.3 0 3 48 4th Down: Made/Att 0/1 1/1 TEAM 3 118 39.3 39.3 0 3 48 4th Down Pct. 0.0 100.0 OPPONENTS 4 183 45.8 42.8 0 3 58
Penalty 2 2 OPPONENTS 1 31 31.0 31 3rd Down: Made/Att 4/9 6/14 *PUNTING No. Yds Avg Net TB In Lg 3rd Down Pct. 44.4 42.9 Bailey 3 118 39.3 39.3 0 3 48 4th Down: Made/Att 0/1 1/1 TEAM 3 118 39.3 39.3 0 3 48 4th Down Pct. 0.0 100.0 OPPONENTS 4 183 45.8 42.8 0 3 58
3rd Down: Made/Att 4/9 6/14 * PUNTING No. Yds Avg Net TB In Lg 3rd Down Pct. 44.4 42.9 Bailey 3 118 39.3 39.3 0 3 48 4th Down: Made/Att 0/1 1/1 TEAM 3 118 39.3 39.3 0 3 48 4th Down Pct. 0.0 100.0 OPPONENTS 4 183 45.8 42.8 0 3 58
3rd Down Pct. 44.4 42.9 Bailey 3 118 39.3 39.3 0 3 48 4th Down: Made/Att 0/1 1/1 TEAM 3 118 39.3 39.3 0 3 48 4th Down Pct. 0.0 100.0 OPPONENTS 4 183 45.8 42.8 0 3 58
4th Down: Made/Att 0/1 1/1 TEAM 3 118 39.3 39.3 0 3 48 4th Down Pct. 0.0 100.0 OPPONENTS 4 183 45.8 42.8 0 3 58
4th Down Pct. 0.0 100.0 OPPONENTS 4 183 45.8 42.8 0 3 58
Total Indiana in the second in
OTAL NET YARDS 271 307 Bryant 2 1 12 6.0 12
Avg. Per Game 271.0 307.0 TEAM 2 1 12 6.0 12
Otal Plays 54 59 OPPONENTS 0 2 0
Avg. Per Play 5.0 5.2 * KICKOFF RETURNS No. Yds Avg Long !
TYARDS RUSHING 78 65 Montgomery 1 28 28.0 28
Avg. Per Game 78.0 65.0 TEAM 1 28 28.0 28 Total Rushes 22 23 OPPONENTS 2 28 14.0 16
TOTAL RUSHES 22 23 OFFORENTS 2 20 14.0 10 10 10 10 10 10 10 10 10 10 10 10 10
Avg. Per Game 193.0 242.0 TEAM 0/0 0/0 0/0 0/0 0/
Avg. Fer Game 193.0 242.0 TEAM 0/0 0/0 0/0 0/0 0/0 0/0 0/0 0/0 0/0 0/
Gross Yards 213 270 OPP: (43G, 49G)
Att./Completions 30/21 33/23
Completion Pct. 70.0 69.7
Had Intercepted 1 0
INTS/AVERAGE 3/39.3 4/45.8
Tr PUNTING AVG. 3/39.3 4/42.8
NALTIES/YARDS 3/15 4/20
MBLES/BALL LOST 2/2 2/0
JUCHDOWNS 1 2
Rushing 0 0
Returns 0 1
Returns 0 1 SCORE BY PERIODS Q1 Q2 Q3 Q4 OT PTS
Returns 0 1 SCORE BY PERIODS Q1 Q2 Q3 Q4 OT PTS CAM 0 0 7 0 0 7
Returns 0 1 SCORE BY PERIODS Q1 Q2 Q3 Q4 OT PTS CAM 0 0 7 0 0 7 PONENTS 3 14 3 0 0 20
Returns 0 1 SCORE BY PERIODS Q1 Q2 Q3 Q4 OT PTS CAM 0 0 7 0 0 7 PONENTS 3 14 3 0 0 20 SCORING TD-Ru-Pa-Rt K-PAT FG S PTS
Returns 0 1 SCORE BY PERIODS Q1 Q2 Q3 Q4 OT PTS CAM 0 0 7 0 0 7 PPONENTS 3 14 3 0 0 20 SCORING TD-Ru-Pa-Rt K-PAT FG S PTS Contigomery 1 0 1 0 0 6
Returns 0 1 SCORE BY PERIODS Q1 Q2 Q3 Q4 OT PTS CAM 0 0 7 0 0 7 PPONENTS 3 14 3 0 0 20 SCORING TD-Ru-Pa-Rt K-PAT FG S PTS Chtgomery 1 0 1 0 0 6 Clk 0 0 0 0 1/1 0/0 0 1
Returns 0 1 SCORE BY PERIODS Q1 Q2 Q3 Q4 OT PTS CAM 0 0 7 0 0 7 PPONENTS 3 14 3 0 0 20 SCORING TD-Ru-Pa-Rt K-PAT FG S PTS Contigomery 1 0 1 0 0 0 6 Clk 0 0 0 0 1/1 0/0 0 1 CAM 1 0 1 0 1/1 0/0 0 7
Returns 0 1 SCORE BY PERIODS Q1 Q2 Q3 Q4 OT PTS CAM 0 0 7 0 0 7 PPONENTS 3 14 3 0 0 20 SCORING TD-Ru-Pa-Rt K-PAT FG S PTS Contgomery 1 0 1 0 0 0 6 Clk 0 0 0 0 1/1 0/0 0 1 CAM 1 0 1 0 1/1 0/0 0 7 PPONENTS 2 0 1 1 2/2 2/2 0 20
Returns 0 1 SCORE BY PERIODS Q1 Q2 Q3 Q4 OT PTS CAM 0 0 7 0 0 7 PPONENTS 3 14 3 0 0 20 SCORING TD-Ru-Pa-Rt K-PAT FG S PTS Contigomery 1 0 1 0 0 0 6 Clk 0 0 0 0 1/1 0/0 0 1 CAM 1 0 1 0 1/1 0/0 0 7

* PASSING	Att	Cmp	Yds	Cmp%	Yds/Att	TD	TD%	Int	Int%	Long	Sack/	Lost	Rating
Mac Jones	30	21	213	70.0	7.10	1	3.3	1	3.3	41	2/	20	87.2
TEAM	30	21	213	70.0	7.10	1	3.3	1	3.3	41	2/	20	87.2
OPPONENTS	33	23	270	69.7	8.18	1	3.0	0	0.0	42t	3/	28	104.4

FUM/LOST: Agholor 1/1, Mac Jones 1/1



2022 Defensive Statistics

PLAYER	T	ACKLE	S		SACKS		IN	TERCE	PTIO	NS		FUM	BLES			SP	. TEA	MS	
Name	П	UT	Α	S	Yds	QH	Int	Yds	TD	PD	FF	FR	Yds	TD	TT	UT	Α	FF	FR
Ja'Whaun Bentley	7	4	3	1.0	12.0	1	0	0	0	0	0	0	0	0	0	0	0	0	0
Devin McCourty	6	6	0	0.0	0.0	0	0	0	0	0	0	0	0	0	0	0	0	0	0
Kyle Dugger	5	4	1	0.0	0.0	0	0	0	0	0	0	0	0	0	1	1	0	0	0
Raekwon McMillan	5	4	1	0.0	0.0	0	0	0	0	0	0	0	0	0	0	0	0	0	0
Matthew Judon	5	2	3	1.0	9.0	4	0	0	0	0	0	0	0	0	0	0	0	0	0
Jonathan Jones	4	3	1	0.0	0.0	0	0	0	0	0	1	0	0	0	0	0	0	0	0
Myles Bryant	4	3	1	0.0	0.0	0	0	0	0	0	0	0	0	0	0	0	0	0	0
Deatrich Wise Jr.	3	2	1	1.0	7.0	1	0	0	0	0	1	0	0	0	0	0	0	0	0
Adrian Phillips	3	2	1	0.0	0.0	0	0	0	0	0	0	0	0	0	0	0	0	0	0
Mack Wilson Sr.	3	1	2	0.0	0.0	0	0	0	0	0	0	0	0	0	0	0	0	0	0
Jalen Mills	2	2	0	0.0	0.0	0	0	0	0	0	0	0	0	0	0	0	0	0	0
Davon Godchaux	2	1	1	0.0	0.0	0	0	0	0	0	0	0	0	0	0	0	0	0	0
Jahlani Tavai	1	1	0	0.0	0.0	0	0	0	0	0	0	0	0	0	0	0	0	0	0
Lawrence Guy	1	1	0	0.0	0.0	0	0	0	0	0	0	0	0	0	0	0	0	0	0
Josh Uche	1	1	0	0.0	0.0	0	0	0	0	0	0	0	0	0	0	0	0	0	0
Carl Davis Jr.	1	1	0	0.0	0.0	0	0	0	0	0	0	0	0	0	0	0	0	0	0
Christian Barmore	0	0	0	0.0	0.0	1	0	0	0	0	0	0	0	0	0	0	0	0	0
Cody Davis	0	0	0	0.0	0.0	0	0	0	0	0	0	0	0	0	1	1	0	0	0
	53	38	15	3.0	28.0	7	0	0	0	0	2	0	0	0	2	2	0	0	0

FUMBLES -	· LOS	Г (2-2)		
			Own	
	No.	Lost	Rec	O.B.
Nelson Agholor	1	1	0	0
Mac Jones	1	1	0	0
	2	2	0	0

	KEY
TT-Total Tackles	Int/Yds-Interceptions/Yards Returned
UT-Unassisted Tackles	PD-Passes Defensed
A-Assisted Tackles	FF-Forced Fumbles

BLO	CKED KICK	(S	
	XP	FG	P
Totals			

NEW ENGLAND PATRIOTS 2022 STATS PACK PATRIOTS PARTICIPATION

Player	3		Re	gulaı	Sea:	son														
Agholaci, Nelson WR 1 0 0 0 Use Andrews, David C 1 1 0 0 C Balley, Jake P 1 0 0 0 bub Barnore, Christian DL 1 0 0 0 bub Bentley, Ja-Whaun LB 1 1 0 0 0 U Bentley, Ja-Whaun LB 1 1 0 0 0 U L U	Player	POS	В	GS	DNP	INA		BLT		DET	CHI		IND	CAN	BUF	at ARZ		CIN	MIA	at BUF
Andrews, David C 1 1 1 0 0 0 C S Sab Salley, Jake P 1 0 0 0 0 sub Samore, Christian Dt. 1 0 0 0 0 sub Samore, Christian Dt. 1 1 0 0 0 0 1 5 1 0 0 1 5 1 0 0 1 1 1 0 0 1 1 1 0 0 1 1 1 0 0 1 1 1 0 0 1 1 1 1 0 0 1 1 1 1 0 0 1 1 1 1 0 1 0 1 1 1 1 1 0 1 0 1 1 1 1 0 1 0 1 1 1 1 1 1 0 1 0 1	Agholor, Nelson	WR	1	0	0	0														
Balley, Jake P 1 0 0 0 0 sub Barnore, Christian DL 1 0 0 0 0 sub Bentley, JayWhaun LB 1 1 0 0 0 0 sub Bentley, JayWhaun LB 1 1 1 0 0 0 1 1 x Bourne, Kendrick WR 1 0 0 0 0 1 1 x Bourne, Kendrick WR 1 0 0 0 0 sub Brown, Trent Bourne, Kendrick WR 1 0 0 0 0 sub Cajuste, Yodry OL 1 1 0 0 0 0 sub Cajuste, Yodry OL 1 1 0 0 0 0 sub Cajuste, Yodry OL 1 1 0 0 0 0 sub Cajuste, Yodry OL 1 1 0 0 0 0 sub Davis Jr, Carl DL 1 1 0 0 0 0 sub Davis Jr, Carl DL 1 1 0 0 0 0 sub Davis Jr, Carl DL 1 0 0 0 0 sub Davis Jr, Carl DL 1 1 0 0 0 0 sub Davis Jr, Carl DL 1 1 0 0 0 0 sub Davis Jr, Carl DL 1 1 0 0 0 0 sub Davis Jr, Carl DL 1 1 0 0 0 0 sub Davis Jr, Carl DL 1 1 0 0 0 0 sub Davis Jr, Carl DL 1 1 0 0 0 0 sub Davis Jr, Carl DL 1 1 0 0 0 0 sub Davis Jr, Carl DL 1 1 0 0 0 0 sub Davis Jr, Carl DL 1 1 0 0 0 0 sub Davis Jr, Carl DR 1 1 0 0 0 0 sub Davis Jr, Carl DR 1 1 0 0 0 0 sub Davis Jr, Carl DR 1 1 0 0 0 0 sub Dayse, Chy Davis Jr, Carl DR 1 1 0 0 0 0 sub Dayse, Chy Exercise James OL 1 1 0 0 0 0 sub Ferentz, James OL 1 1 1 0 0 0 DF Godchaux, Davon DL 1 1 1 0 0 0 DF Godchaux, Davon DL 1 1 1 0 0 0 DE Henry, Hunter TE 1 1 1 0 0 dr 1 0		С	1	1	0	0														
Barmore, Christian DL 1 0 0 0 0 0 10 10 10 10 10 10 10 10 10	Bailey, Jake	Р	1	0	0	0														
Bentley, Ja-Whaun LB 1 1 1 0 0 0 LB Bladse, Ja-Whaun Server, Trent Bourne, Kendrick WR 1 0 0 0 0 0 Jub Bourne, Kendrick WR 1 1 0 0 0 0 Jub Bourne, Kendrick WR 1 1 0 0 0 0 Jub Bourne, Kendrick WR 1 1 0 0 0 0 Jub Bourne, Kendrick WR 1 1 0 0 0 0 Jub Cajuste, Cydny OL 1 0 0 0 0 Jub Cajuste, Cydny OL 1 0 0 0 0 Jub Cajuste, Cydny OL 1 0 0 0 0 Jub Cajuste, Cydny OL 1 0 0 0 0 Jub Cajuste, Cydny OL 1 0 0 0 0 Jub Cajuste, Cydny OL 1 0 0 0 0 Jub Cajuste, Cydny OL 1 0 0 0 0 Jub Cajuste, Cydny OL 1 0 0 0 0 Jub Cajuste, Cydny OL 1 0 0 0 0 Jub Cajuste, Cydny OL 1 1 0 0 0 Jub Cajuste, Cydny	•	DL	1	0	0	0	-													
Bledsoe, Joshuah S	Bentley, Ja'Whaun	LB	1	1	0	0														
Bourne, Kendrick WR 1 0 0 0 0 sub Frown, Trent OL 1 1 0 0 0 0 Sub Frown, Trent OL 1 1 0 0 0 0 Sub Frown, Trent OL 1 1 0 0 0 0 Sub Frown, Trent OL 1 1 0 0 0 0 Sub Frown, Trent OL 1 1 0 0 0 0 Sub Frown, Trent OL 1 1 0 0 0 0 Sub Frown, Trent OL 1 1 0 0 0 0 Sub Frown, Trent OL 1 1 0 0 0 Sub Frown, Trent OL 1 1 0 0 0 Sub Frown, Trent OL 1 1 0 0 0 Sub Frown, Trent OL 1 1 0 0 0 Sub Frown, Trent OL 1 1 0 0 0 Sub Frown, Trent OL 1 1 0 0 0 Sub Frown, Trent OL 1 1 0 0 0 Sub Frown, Trent OL 1 1 0 0 0 Sub Frown, Trent OL 1 1 0 0 0 Sub Frown, Trent OL 1 1 0 0 0 Sub Frown, Trent OL 1 1 0 0 0 Sub Frown, Trent OL 1 1 1 0 0 0 Sub Frown, Trent OL 1 1 1 0 0 0 DE Frown, Trent OL 1 1 1 0 0 DE Frown, Trent OL 1 1 1 0 0 DE Frown, Trent OL 1 1 1 0 0 DE Frown, Trent OL 1 1 1 0 0 DE Frown, Trent OL 1 1 1 0 0 DE Frown, Trent OL 1 1 1 0 0 DE Frown, Trent OL 1 1 1 0 0 DE Frown, Trent OL 1 1 1 0 0 DE Frown, Trent OL 1 1 1 DE Frown, Trent OL 1 1 1 DE Frown, Trent OL 1 DE Frow		S	0	0	0	1	х													
Byant, Myes Byant, Myes DB 1 0 0 0 sub	Bourne, Kendrick	WR	1	0	0	0														
Gajuste, Yodny OL 1 0 0 0 0 sub Cardona, Joe Als 1 0 0 0 0 sub Cardona, Joe Als 1 0 0 0 0 sub Davis, Cody Davis Jr., Carl DL 1 0 0 0 0 sub Davis, Cody Davis Garl DL 1 0 0 0 0 sub Davis, Cody Davis Garl DL 1 0 0 0 0 sub Davis, Cody Davis Jr., Carl Davis, Cody Dav	Brown, Trent	OL	1	1	0	0	LT													
Cardona, Joe LS 1 0 0 0 0 sub Davis J., Carl DL 1 0 0 0 0 sub Dugger, Kyle Ekuale, Daniel DL 1 0 0 0 0 Sub Dugger, Kyle Ekuale, Daniel DL 0 0 0 0 Sub Ferentz, James OL 1 0 0 0 0 Sub Ferentz, James OL 1 1 0 0 0 0 Sub Ferentz, James OL 1 1 0 0 0 D Sub Godchaux, Davon DL 1 1 1 0 0 D DE Harris, Damien RB 1 1 0 0 0 DE Harris, Damien RB 1 1 0 0 0 DE Henry, Hunter TE 1 1 0 0 TE Henry, Hunter TE 1 1 0 0 TE Henry, Hunter TE 1 1 0 0 D TE Henry, Hunter TE 1 1 0 0 D TE Hoyer, Frian QB 0 0 1 1 0 dnp Hoyer, Frian Jennings, Anfernee LB 0 0 0 1 1 x Jones, Jack Dass, Andrane DB 1 1 0 0 0 Sub Jones, Marcus DB 1 1 0 0 0 Sub McCourty, Devin DB 1 1 0 0 0 Sub McCourty, Devin DB 1 1 0 0 0 Sub McMillan, Raekwon DB 1 1 0 0 0 Sub McMillan, Dalaris Millan, Dalaris	Bryant, Myles	DB	1	0	0	0	sub													
Cardona, Joe	Cajuste, Yodny	OL	1	0	0	0	sub													
Davis, Cody Days, Cody Days, Kyle DB 1 1 0 0 0 S S S		LS	1	0	0	0	sub													
Davis, Cody Davis, Cyle Davis		DL	1	0	0	0	sub													
Dugger, Kyle Dag, Tyle Ekuale, Daniel DL 0 0 0 0 0 0 0 0 0 0 0 0 0 0 0 0 0 0 0		DB	1	0	0	0														
EBUBLE, Daniel DL 0 0 0 0 0 0 0 0 0 0 0 0 0 0 0 0 0 0 0		DB	1	1	0	0														
Ferentz, James		DL	0	0	0	0														
Folk, Nick							sub													
Gody, Lawrence DL 1 1 0 0 0 DT		К	1	0	0	0	-													
Guy, Lawrence		DL	1	1	0	0														
Harris, Damien RB 1 1 1 0 0 0 RB	'	1	1	1	0	0														
Henry, Hunter TE 1 1 1 0 0 0 TE	•		1	1	0	0														
Herron, Justin OL 0 0 0 1 1 0 dnp			1		0	0														
Hines, Chasen OL 0 0 0 1 1 x 0 dnp Hoyer, Brian OB 0 0 1 1 x 0 dnp	•				_															
Houghrey, Lir' Jordan QB 0 0 1 0 0 0 0 0 0 0							_													
Humphrey, Lil' Jordan WR 1 0 0 0 0 sub	· · · · · · · · · · · · · · · · · · ·	_	0																	
Jennings, Anfernee	•		1				_													
Jones, Jack DB																				
Jones, Jonathan		1			_		-													
Jones, Mac	· ·	1																		
Jones, Marcus	· ·					_														
Judon, Matthew	· · · · · · · · · · · · · · · · · · ·	-																		
Langi, Harvey				1																
McCourty, Devin DB 1 1 0 0 S McMillan, Raekwon LB 1 1 0 0 LB Meyers, Jakobi WR 1 1 0 0 WR Mills, Jalen DB 1 1 0 0 RCB Miltchell, DaMarcus DL 1 0 0 Sub Montgomery II, Ty WR 1 0 0 Sub Montgomery II, Ty WR 1 0 0 RG Onwenu, Mike OL 1 1 0 0 RG Parker, DeVante WR 1 1 0 0 RG Perpers, Jabrill DB 1 0 0 WR 0 0 0 WR 0 0 0 DB 0 0 DB 0 0 0 DB 0 0 0 DB 0 0 0 DB			1	0	0	0														
McMillan, Raekwon LB 1 1 0 0 LB					0															
Meyers, Jakobi WR 1 1 0 0 WR Image: Control of the part					_															
Mills, Jalen DB 1 1 0 0 RCB Image: Control of the property of th	· · · · · · · · · · · · · · · · · · ·						_													
Mitchell, DaMarcus DL 1 0 0 0 sub 0 montgomery II, Ty WR 1 0 0 0 sub 0 montgomery II, Ty WR 1 0 0 0 sub 0 montgomery II, Ty WR 1 0 0 0 RG 0 montgomery II, Ty WR 1 1 0 0 RG 0 WR Parker, DeVante WR 1 1 0 0 0 0 sub 0 Peppers, Jabrill DB 1 0 0 0 0 0 bB Phillips, Adrian DB 1 1 0 0 0 0 1 x Schooler, Brenden DB 1 0 0 0 sub Slater, Matthew WR 1 0 0 0 sub Smith, Jonnu TE 1 1 0 0 0 sub Stronge, Cole OL 1 1 0 0 0 1 x Strongy Jr., Pierre RB 0 0 0 0 0 1 x Made, Shaun CB 0 0 0 0 RT Wison Sr., Mack LB 1 0 0 0 RT Wynn, Isaiah OL I I I I I I I I I I I I I	•	1																		
Montgomery II, Ty WR 1 0 0 0 sub		1																		
Onwenu, Mike OL 1 1 0 0 RG Image: RG of the parker of th	·																			
Parker, DeVante WR 1 1 0 0 WR </td <td></td>																				
Peppers, Jabrill DB 1 0 0 0 sub <th< td=""><td></td><td></td><td></td><td></td><td>_</td><td></td><td></td><td></td><td></td><td></td><td></td><td></td><td></td><td></td><td></td><td></td><td></td><td></td><td></td><td></td></th<>					_															
Phillips, Adrian DB	,	1																		
Roberts, Sam DL 0 0 1 x <td>• • • • • • • • • • • • • • • • • • • •</td> <td>1</td> <td></td>	• • • • • • • • • • • • • • • • • • • •	1																		
Schooler, Brenden DB 1 0 0 0 sub	•	1	_																	
Slater, Matthew WR 1 0 0 0 sub <			-	-																
Smith, Jonnu TE 1 1 0 0 TE	· · · · · · · · · · · · · · · · · · ·			-	_		_													
Stevenson, Rhamondre RB 1 0 0 0 sub Image: Color of the co	·			-	-															
Strange, Cole OL 1 1 0 0 LG <td></td>																				
Strong Jr., Pierre RB 0 0 0 1 x			-			-														
Tavai, Jahlani LB 1 0 0 0 sub <td< td=""><td>•</td><td>1</td><td></td><td></td><td></td><td>_</td><td></td><td></td><td></td><td></td><td></td><td></td><td></td><td></td><td></td><td></td><td></td><td></td><td></td><td></td></td<>	•	1				_														
Uche, Josh LB 1 0 0 0 sub			_		_		-													
Wade, Shaun CB 0 0 1 x																				
Wilson Sr., Mack LB 1 0 0 0 sub <		1				_														
Wise Jr., Deatrich DL 1 1 0 0 DE		1	_																	
Wynn, Isaiah OL 1 1 0 0 RT	,																			
		1			_	_		-			-									
		1				_			-		 				-					
Totals 46 22 2 7		ŲΒ			_	_	Х				 				 		_			

x - inactive / CAPS - starters / sub - played / dnp - did not play / PS - Practice Squad / * - COVID deactivation

KEY:

Not on active roster



NEW ENGLAND PATRIOTS 2022 STATS PACK

GAME-BY-GAME STARTERS

					2	2022 OFFE	NSIVE ST	TARTERS BY	GAME			
Date	Opponent	WR	LT	LG	С	RG	RT	TE	TE	WR	QB	RB
09/11	at Miami	Parker	Brown	Strange	Andrews	Onwenu	Wynn	Henry	Smith	Meyers	Mac Jones	D. Harris
09/18	at Pittsburgh											
09/25	Baltimore											
10/02	at Green Bay											
10/09	Detroit											
10/16	at Cleveland											
10/24	Chicago											
10/30	at NY Jets											
11/06	Indianapolis											
11/20	NY Jets											
11/24	at Minnesota											
12/01	Buffalo											
12/12	at Arizona											
12/18	at Las Vegas											
12/24	Cincinnati Miami											
01/01												
1/7or8	at Buffalo					MAN DEEL	NCTVE-C	FADTEDC-D	/ CAME			
Date	Opponent	D:	P.	D:				TARTERS BY		DCD	_	
09/11	at Miami	DL	DL Codebaux	DL	LB	LB McMillan	LB	DB	LCB	RCB	S	S McCourty
09/11	at Pittsburgh	Wise	Godchaux	Guy	Judon	MCMillan	Bentley	Phillips	Jo. Jones	Mills	Dugger	McCourty
09/18	Baltimore											
10/02	at Green Bay											
10/02	Detroit											
10/03	at Cleveland											
10/24	Chicago											
10/30	at NY Jets											
11/06	Indianapolis											
11/20	NY Jets											
11/24	at Minnesota											
12/01	Buffalo											
12/12	at Arizona											
12/18	at Las Vegas											
12/24	Cincinnati											
01/01	Miami											
1/7or8	at Buffalo											
			202	22 <u>GAM</u> E	-BY-GAM	IE INACT\	/ES					
Date	Opponent											
09/11	at Miami	Zappe	Bledsoe	Wade	Strong	Jennings	Hines	Roberts				
09/18	at Pittsburgh											
09/25	Baltimore											
10/02	at Green Bay											
10/09	Detroit											
10/16	at Cleveland											
10/24	Chicago											
10/30	at NY Jets											
11/06	Indianapolis											
11/20	NY Jets								ĺ			



2022 NEW ENGLAND PATRIOTS ROSTER AS OF SEPTEMBER 13, 2022

	•						AS OF SEP	EMBER 13, 2022
				ALF	PHABETICAL RO	DSTER	ł	
#	NAME	POS	HT	WT	BORN	YR	COLLEGE	H.S. HOMETOWN
15	Agholor, Nelson	WR	6-0	198	5/24/1993	8	Southern California	Tampa, Fla.
60	Andrews, David	С	6-3	300	7/10/1992	8	Georgia	Johns Creek, Ga.
7	Bailey, Jake	Р	6-2	205	6/18/1997	4	Stanford	Solana Beach, Calif.
90	Barmore, Christian	DL	6-5	310	7/28/1999	2	Alabama	Philadelphia, Pa.
8	Bentley, Ja'Whaun	LB	6-2	244	8/24/1996	5	Purdue	Glenarden, Md.
24	Bledsoe, Joshuah	s	5-11	201	12/30/1998	2	Missouri	Houston, Texas
84	Bourne, Kendrick	WR	6-1	190	8/4/1995	6	Eastern Washington	Portland, Ore.
77	Brown, Trent	OL	6-8	370	4/13/1993	8	Florida	Albany, Ga.
27	Bryant, Myles	DB	5-9	185	1/2/1998	3	Washington	Pasadena, Claif.
72	Cajuste, Yodny	OL	6-5	310	2/21/1996	4	West Virginia	Miami, Fla.
49	Cardona, Joe	LS	6-3	245	4/16/1992	8	Navy	El Cajon, Calif.
98	Davis Jr., Carl	DL	6-5	320	3/2/1992	8	lowa	Detroit, Mich.
22	Davis, Cody	DB	6-2	203	6/6/1989	10	Texas Tech	Stephenville, Texas
23	Dugger, Kyle	DB DB	6-2	220	3/22/1996	3	Lenoir-Rhyne	Decatur, Ga.
95		DL	6-3	305		4	Washington State	•
95 65	Ekuale, Daniel				1/13/1994	7	•	Pago Pago, Amer. Somoa
	Ferentz, James	OL	6-2	300	6/5/1989	-	lowa	lowa City, Iowa
6	Folk, Nick	K	6-1	222	11/5/1984		Arizona	Sherman Oaks, Calif.
92 93	Godchaux, Davon	DL DL	6-3 6-4	311 315	11/11/1994	6	Louisiana State Arizona State	Plaquemine, La.
	Guy, Lawrence				3/17/1990			Las Vegas, Nev.
37	Harris, Damien	RB	5-11	213	2/11/1997	4	Alabama	Richmond, Ky.
85	Henry, Hunter	TE	6-5	250	12/7/1994	7	Arkansas	Little Rock, Ark.
75	Herron, Justin	OL	6-5	305	11/27/1995	3	Wake Forest	Potomac, Md.
63	Hines, Chasen	OL	6-3	330	4/3/2000	R	Louisiana State	Marshall, Texas
5	Hoyer, Brian	QB	6-2	216	10/13/1985	14	Michigan State	North Olmstead, Ohio
58	Jennings, Anfernee	LB	6-3	259	5/1/1997	3	Alabama	Dadeville, Ala.
13	Jones, Jack	DB	5-11	175	12/20/1997	R	Arizona State	Long Beach, Calif.
31	Jones, Jonathan	DB	5-10	190	9/20/1993	7	Auburn	Carrollton, Ga.
10	Jones, Mac	QB	6-3	214	9/5/1998	2	Alabama	Jacksonville, Fla.
25	Jones, Marcus	DB	5-8	175	10/22/1998	R	Houston	Enterprise, Ala.
9	Judon, Matthew	LB	6-3	261	8/15/1992	7	Grand Valley State	West Bloomfield, Mich.
32	McCourty, Devin	DB	5-10	195	8/13/1987	13	Rutgers	Nyack, N.Y.
50	McMillan, Raekwon	LB	6-2	242	11/17/1995	6	Ohio State	Hinseville, Ga.
16	Meyers, Jakobi	WR	6-2	200	11/9/1996	4	North Carolina State	Lithonia, Ga.
2	Mills, Jalen	DB	6-0	191	4/6/1994	7	Louisiana State	Dallas, Texas
97	Mitchell, DaMarcus	DL	6-3	260	12/13/1998	R	Purdue	Thibodaux, La.
14	Montgomery II, Ty	WR	6-0	216	1/22/1993	8	Stanford	Dallas, Texas
71	Onwenu, Mike	OL	6-3	350	12/10/1997	3	Michigan	Detroit, Mich.
1	Parker, DeVante	WR	6-3	219	1/20/1993	8	Louisville	Louisville, Ky.
3	Peppers, Jabrill	DB	5-11	215	3/4/1995	6	Michigan	Paramus, N.J.
21	Phillips, Adrian	DB	5-11	210	3/28/1992	9	Texas	Garland, Texas
96	Roberts, Sam	DL	6-5	295	4/14/1998	R	Northwest Missouri St.	· · · · · · · · · · · · · · · · · · ·
41	Schooler, Brenden	DB	6-1	205	5/30/1997	R	Texas	Dana Point, Calif.
18	Slater, Matthew	WR	6-0	205	9/9/1985		UCLA	Anaheim, Calif.
81	Smith, Jonnu	TE	6-3	248	8/22/1995	6	Florida Internnational	Ocala, Fla.
38	Stevenson, Rhamondre	RB	6-0	230	2/23/1998	2	Oklahoma	Las Vegas, Nev.
69	Strange, Cole	OL	6-5	305	7/31/1998	R	Chattanooga	Knoxville, Tenn.
35	Strong Jr., Pierre	RB	5-11	205	12/10/1998	R	South Dakota State	Little Rock, Ark.
48	Tavai, Jahlani	LB	6-2	246	9/28/1996	4	Hawaii	Inglewood, Calif.
55	Uche, Josh	LB	6-3	245	9/18/1998	3	Michigan	Miami, Fla.
26	Wade, Shaun	CB	6-1	191	9/16/1998	2	Ohio State	Jacksonville, Fla.
30	Wilson Sr., Mack	LB	6-1	233	2/14/1998	4	Alabama	Montgomery, Ala.
91		DL	6-5	275		-		
91	Wise Jr., Deatrich	DL	6-5	275	7/26/1994	6	Arkansas	Carrollton, Texas

	NUMERICAL ROSTER	
#	NAME	POS
1	DeVante Parker	WR
2	Jalen Mills	DB
3	Jabrill Peppers	DB
4	Bailey Zappe	QB
5	Brian Hoyer	QB
6	Nick Folk	K
7	Jake Bailey	Р
8	Ja'Whaun Bentley	LB
9	Matthew Judon	LB
10	Mac Jones	QB
13	Jack Jones	DB
14	Ty Montgomery II	WR
15	Nelson Agholor	WR
16	Jakobi Meyers	WR
18	Matthew Slater	WR
21	Adrian Phillips	DB
22	Cody Davis	DB
23	Kyle Dugger	DB
24	Joshuah Bledsoe	s
25	Marcus Jones	DB
26	Shaun Wade	СВ
27	Myles Bryant	DB
30	Mack Wilson Sr.	LB
31	Jonathan Jones	DB
32	Devin McCourty	DB
35	Pierre Strong Jr.	RB
37	Damien Harris	RB
38	Rhamondre Stevenson	RB
41	Brenden Schooler	DB
48	Jahlani Tavai	LB
49	Joe Cardona	LS
50	Raekwon McMillan	LB
55	Josh Uche	LB
58	Anfernee Jennings	LB
60	David Andrews	C
63	Chasen Hines	OL
65	James Ferentz	OL
69	Cole Strange	OL
71	Mike Onwenu	OL
72	Yodny Cajuste	OL
75	Justin Herron	OL
75 76		OL OL
76 77	Isaiah Wynn Trent Brown	OL
81	Jonnu Smith	TE
	Kendrick Bourne	
84		WR TE
85	Hunter Henry	
90	Christian Barmore	DL
91	Deatrich Wise Jr.	DL
92	Davon Godchaux	DL
93	Lawrence Guy	DL
95	Daniel Ekuale	DL
96	Sam Roberts	DL
97	DaMarcus Mitchell	DL
98	Carl Davis Jr.	DL

PRACTICE SQUAD

Wynn, Isaiah Zappe, Bailey

#	NAME	POS	HT	WΤ	BORN	YR	COLLEGE	H.S. HOMETOWN
86	Bowden Jr., Lynn	WR	6-1	203	10/14/1997	3	Kentucky	Youngstown, Ohio
36	Harris, Kevin	RB	5-10	225	11/17/2000	R	South Carolina	Hinesville, Ga.
29	Hawkins, Brad	DB	6-1	221	7/26/1998	R	Michigan	Camden, N.J.
83	Humphrey, Lil'Jordan	WR	6-4	225	4/18/1998	3	Texas	Southlake, Texas
52	Langi, Harvey	LB	6-2	250	9/24/1992	5	Brigham Young	South Jordan, Utah
45	McGrone, Cameron	LB	6-1	236	6/22/2000	2	Michigan	Indianapolis, Ind.
39	Mitchell, Terrance	DB	5-11	191	5/17/1992	9	Oregon	Sacramento, Calif.
62	Murray, Bill	OL	6-4	265	7/3/1997	1	William & Mary	Morristown, N.J.
82	Nixon, Tre	WR	6-2	180	1/26/1998	1	Central Florida	Viera, Fla.
70	Pharms Jr., Jeremiah	DL	6-3	275	10/16/1996	1	Friends	Stockton, Calif.
74	Ray, LaBryan	DL	6-4	290	12/5/1997	R	Alabama	Madison, Ala.
66	Russey, Kody	OL	6-2	300	5/14/1998	R	Houston	Burleson, Texas
87	Sokol, Matt	TE	6-5	249	11/9/1995	1	Michigan State	Rochester Hills, Mich.
42	Taylor, J.J.	RB	5-6	185	1/4/1998	3	Arizona	Corono, Calif.
19	Treadwell, Laquon	WR	6-2	215	6/14/1995	7	Mississippi	Crete, III.
88	Wydermyer, Jalen	TE	6-5	255	12/20/2000	R	Texas A&M	Dickinson, Texas

4/26/1999

6-2

PRACTICE SQUAD								
#	NAME	POS						
19	Laquon Treadwell	WR						
29	Brad Hawkins	DB						
36	Kevin Harris	RB						
39	Terrance Mitchell	DB						
42	J.J. Taylor	RB						
45	Camerone McGone	LB						
52	Harvey Langi	LB						
62	Bill Murray	OL						
66	Kody Russey	OL						
70	Jeremiah Pharms Jr.	DL						
74	LaBryan Ray	DL						
82	Tre Nixon	WR						
83	Lil'Jordan Humphrey	WR						
86	Lynn Bowden Jr.	WR						
87	Matt Sokol	TE						
88	Jalen Wydermyer	TE						

RESERVE/INJURED

#	NAME	POS	HT	WT	BORN	YR	COLLEGE	H.S. HOMETOWN
51	Perkins, Ronnie	LB	6-3	253	9/29/1999	2	Oklahoma	St. Louis Mo.
11	Thornton, Tyquan	WR	6-2	182	8/7/2000	R	Baylor	Miami, Fla.
17	Wilkerson, Kristian	WR	6-2	201	1/10/1997	1	Southeast Missouri St.	Memphis, Tenn.
33	Williams, Joejuan	СВ	6-3	212	12/6/1997	4	Vanderbilt	Nashville, Tenn.

RESERVE/INJURED									
#	NAME	POS							
11	Tyquan Thornton	WR							
17	Kristian Wilkerson	WR							
33	Joejuan Williams	CB							
51	Ronnie Perkins	IB							

RESERVE/NON FOOTBALL INJURY

#	NAME	POS	HT	WT	BORN	YR	COLLEGE	H.S. HOMETOWN
47	Nordin, Quinn	K	6-1	196	8/16/1998	2	Michigan	Rockford, Mich.
64	Stueber, Andrew	OL	6-6	325	7/1/1999	R	Michigan	Darien, Conn.

RESERVE/NON-FOOTBALL INJURY Quinn Nordin

Andrew Stueber

HEAD COACH: BILL BELICHICK

ASSISTANTS: Cam Achord, Special Teams Coordinator; Brian Belichick, Safeties; Steve Belichick, Linebackers; V'Angelo Bentley, NFL Coaching Fellowship/Defense;
Troy Brown, Wide Receivers/Kickoff Returners; Moses Cabrera, Head Strength and Conditioning; Nick Caley, Tight Ends; DeMarcus Covington, Defensive Line;
Ross Douglas, Wide Receivers/NFL Coaching Fellowship; Joe Houston, Special Teams Assistant; Tyler Hughes, Offensive Assistant; Joe Judge, Offensive Assistant/Quarterbacks;
Deron Mayo, Strength and Conditioning Assistant; Jerod Mayo, Linebackers; Matt Patricia, Senior Football Advisor/Offensive Line; Mike Pellegrino, Cornerbacks;
Evan Rothstein, Offensive Assistant; Vinnie Sunseri, Running Backs; Billy Yates, Assistant Offensive Line

Georgia

St. Petersburg, Fla.

Victroria, Texas



2022 NUMERICAL ROSTER

	September 13, 2022										
#	NAME	POS	HT	WT	AGE	YR	COLLEGE	HOW ACQ.			
1	DeVante Parker	WR	6-3	219	29	8	Louisville	TR (MIA)-22			
2	Jalen Mills	DB	6-0	191	28	7	Louisiana State	UFA (PHI)-21			
3	Jabrill Peppers	DB	5-11	215	27	6	Michigan	UFA (NYG)-22			
4	Bailey Zappe	QB	6-1	220	23	R	Western Kentucky	D4c-22			
5	Brian Hoyer	QВ	6-2	216	36	14	Michigan State	FA-21			
6	Nick Folk	K	6-1	222	37	15	Arizona	FA-20			
7	Jake Bailey	P	6-2	205	25	4	Stanford	D5b-19			
8	Ja'Whaun Bentley	LB	6-2	244	26	5	Purdue	D5-18			
9	Matthew Judon	LB	6-3	261	30	7	Grand Valley State	UFA (BAL)-21			
10	Mac Jones	ОВ	6-3	214	24	2	Alabama	D1-21			
13	Jack Jones	DB	5-11	175	24	R	Arizona State	D4a-22			
14	Ty Montgomery II	WR	6-0	216	29	8	Stanford	UFA (NO)-22			
15	Nelson Agholor	WR	6-0	198	29	8	Southern California	UFA (LV)-21			
16	Jakobi Meyers	WR	6-2	200	25	4	North Carolina State	FA-19			
18	Matthew Slater	WR	6-0	205	37	15	UCLA	D5-08			
21	Adrian Phillips	DB	5-11	210	30	9	Texas	UFA (LAC)-20			
22	Cody Davis	DB	6-2	203	33	10	Texas Tech	UFA (JAX)-20			
23	Kyle Dugger	DB	6-2	220	26	3	Lenoir-Rhyne	D2a-20			
24	Joshuah Bledsoe	S	5-11	201	23	2	Missouri	D6a-21			
25	Marcus Jones	DB	5-8	175	23	R	Houston	D3-22			
26	Shaun Wade	СВ	6-1	191	23	2	Ohio State	TR (BAL)-21			
27	Myles Bryant	DB	5-9	185	24	3	Washington	FA-20			
30	Mack Wilson Sr.	LB	6-1	233	24	4	Alabama	TR (CLE)-22			
31	Jonathan Jones	DB	5-10	190	28	7	Auburn	FA-16			
32	Devin McCourty	DB	5-10	195	35	13	Rutgers	D1-10			
35	Pierre Strong Jr.	RB	5-11	205	23	R	South Dakota State	D4b-22			
37	Damien Harris	RB	5-11	213	25	4	Alabama	D3b-19			
38	Rhamondre Stevenson	RB	6-0	230	24	2	Oklahoma	D4-21			
41	Brenden Schooler	DB	6-1	205	25	R	Texas	FA-22			
48	Jahlani Tavai	LB	6-2	246	25	4	Hawaii	FA-21			
49	Joe Cardona	LS	6-3	245	30	8	Navy	D5-15			
50	Raekwon McMillan	LB	6-2	243	26	6	Ohio State	UFA (LV)-21			
55	Josh Uche	LB	6-3	242	23	3	Michigan	D2b-20			
58		LB	6-3	245 259	25 25	3	Alabama	D26-20 D3a-20			
	Anfernee Jennings	C				8					
60	David Andrews		6-3	300	30		Georgia	FA-15			
63	Chasen Hines	OL OL	6-3 6-3	330 300	22	R 7	Louisiana State	D6c-22			
65	James Ferentz		6-2		33	-	Iowa	FA-17			
69	Cole Strange	OL.	6-5	305	24	R	Chattanooga	D1-22			
71	Mike Onwenu	OL	6-3	350	24	3 4	Michigan	D6a-20 D3c-19			
72	Yodny Cajuste	OL	6-5	310	26		West Virginia				
75	Justin Herron	OL	6-5	305	26	3	Wake Forest	D6b-20			
76	Isaiah Wynn	OL	6-2	310	26	5	Georgia	D1a-18			
77	Trent Brown	OL	6-8	370	29	8	Florida	TR (LV)-21			
81	Jonnu Smith	TE	6-3	248	27	6	Florida International	UFA (TEN)-21			
84	Kendrick Bourne	WR	6-1	190	27	6	Eastern Washington	UFA (SF)-21			
85	Hunter Henry	TE	6-5	250	27	7	Arkansas	UFA (LAC)-21			
90	Christian Barmore	DL	6-5	310	23	2	Alabama	D2-21			
91	Deatrich Wise Jr.	DL	6-5	275	28	6	Arkansas	D4-17			
92	Davon Godchaux	DL	6-3	311	27	6	Louisiana State	UFA (MIA)-21			
93	Lawrence Guy	DL	6-4	315	32	12	Arizona State	UFA (BAL)-17			
95	Daniel Ekuale	DL	6-3	305	28	4	Washington State	FA-22			
96	Sam Roberts	DL	6-5	295	24	R	Northwest Missouri St.	D6b-22			
97	DaMarcus Mitchell	DL	6-3	260	23	R	Purdue	FA-22			
98	Carl Davis Jr.	DL	6-5	320	30	8	Iowa	FA-20			

PRACTICE	SQUAD

#	NAME	POS	HT	WT	AGE	YR	COLLEGE	HOW ACQ.
19	Laquan Treadwell	WR	6-2	215	27	7	Mississippi	FA-22
29	Brad Hawkins	DB	6-1	221	24	R	Michigan	FA-22
36	Kevin Harris	RB	5-10	225	21	R	South Carolina	D6a-22
39	Terrance Mitchell	CB	5-11	191	30	9	Oregon	FA-22
42	J.J. Taylor	RB	5-6	185	24	3	Arizona	FA-20
45	Cameron McGrone	LB	6-1	236	22	2	Michigan	D5-21
52	Harvey Langi	LB	6-2	250	29	5	Brigham Young	FA-21
62	Bill Murray	OL	6-4	265	25	1	William & Mary	FA-20
66	Kody Russey	OL	6-2	300	24	R	Houston	FA-22
70	Jeremiah Pharms Jr.	DL	6-3	275	25	1	Friends	FA-22
74	LaBryan Ray	DL	6-4	290	24	R	Alabama	FA-22
82	Tre Nixon	WR	6-2	180	24	1	Central Florida	D7-21
83	Lil'Jordan Humphrey	WR	6-4	225	24	3	Texas	FA-22
86	Lynn Bowden Jr.	WR	6-1	203	24	3	Kentucky	FA-22
87	Matt Sokol	TE	6-5	249	26	1	Michigan State	CW (DET)-22
88	Jalen Wydermyer	TE	6-5	255	21	R	Texas A&M	FA-22

RESERVE/INJURED

#	NAME	POS	HT	WT	AGE	YR	COLLEGE	DATE
11	Tyquan Thornton	WR	6-2	182	22	R	Baylor	(9/1/22)
17	Kristian Wilkerson	WR	6-2	201	25	1	Southeast Missouri State.	(8/30/22)
33	Joejuan Williams	СВ	6-3	212	24	4	Vanderbilt	(8/16/22)
51	Ronnie Perkins	LB	6-3	253	22	2	Oklahoma	(8/23/22)

RESERVE/NON FOOTBALL INJURY

#	NAME	POS	HT	WT	AGE	YR	COLLEGE	HOW ACQ.
47	Quinn Nordin	К	6-1	196	24	2	Michigan	FA-21
64	Andrew Stueber	OL	6-6	325	23	R	Michigan	D7-22



2022 Positional Roster

	A				September 13,	2022		
					DEFENSE (2			
#	NAME	POS	нт	WT	BORN	YR	COLLEGE	H.S. HOMETOWN
	SIVE LINE (8)							
90	Barmore, Christian	DL	6-5	310	7/28/1999	2	Alabama	Philadelphia, Pa.
98	Davis Jr., Carl	DL	6-5	320	3/2/1992	8	Iowa	Detroit, Mich.
95	Ekuale, Daniel	DL	6-3	305	1/13/1994	4	Washington State	Pago Pago, American Somoa
92	Godchaux, Davon	DL	6-3	311	11/11/1994	6	Louisiana State	Plaquemine, La.
93	Guy, Lawrence	DL	6-4	315	3/17/1990	12	Arizona State	Las Vegas, Nev.
97	Mitchell, DaMarcus	DL	6-3	260	12/13/1998	R	Purdue	Thibodaux, La.
96	Roberts, Sam	DL	6-5	295	4/14/1998	R	Northwest Missouri St.	Waynesville, Mo.
91	Wise Jr., Deatrich	DL	6-5	275	7/26/1994	6	Arkansas	Carrollton, Texas
LINEB	ACKER (7)							
8	Bentley, Ja'Whaun	LB	6-2	244	8/24/1996	5	Purdue	Glenarden, Md.
58	Jennings, Anfernee	LB	6-3	259	5/1/1997	3	Alabama	Dadeville, Ala.
9	Judon, Matthew	LB	6-3	261	8/15/1992	7	Grand Valley State	West Bloomfield, Mich.
50	McMillan, Raekwon	LB	6-2	242	11/17/1995	6	Ohio State	Hinsevilla, Ga.
48	Tavai, Jahlani	LB	6-2	246	9/28/1996	4	Hawaii	Inglewood, Calif.
55	Uche, Josh	LB	6-3	245	9/18/1998	3	Michigan	Miami, Fla.
30	Wilson Sr., Mack	LB	6-1	233	2/141998	4	Alabama	Montogomery, Ala.
	SIVE BACK (13)		F 11	201	12/20/1000	2	Minner	Herreton Torres
24	Bledsoe, Joshuah	S	5-11	201	12/30/1998	2	Missouri	Houston, Texas
27	Bryant, Myles	DB	5-9	185	1/2/1998	3	Washington Toyon Took	Pasadena, Calif
22 23	Davis, Cody	DB DB	6-2 6-2	203 220	6/6/1989 3/22/1996	10 3	Texas Tech Lenoir-Rhyne	Stephenville, Texas Decatur, Ga.
	Dugger, Kyle	DB DB			12/20/1996		•	Long Beach, Calif.
13 31	Jones, Jack		5-11 5-10	175	1 1	R 7	Arizona State	Carrollton, Ga.
25	Jones, Jonathan	DB DB	5-10 5-8	190	9/20/1993		Auburn	,
32	Jones, Marcus	DB	5-8 5-10	175 195	10/22/1998	R 13	Houston Rutgers	Enterpirse, Ala. Nyack, N.Y.
2	McCourty, Devin Mills, Jalen	DB DB	5-10	195	8/13/1987 4/6/1994	7	Louisiana State	Dallas, Texas
3	Peppers, Jabrill	DB	5-11	215	3/4/1995	6	Michigan	Paramus, N.J.
21	Phillips, Adrian	DB	5-11	210		9	Texas	Garland, Texas
41	Schooler, Brenden	DB	6-1	205	3/28/1992 5/30/1997	R	Texas	Dana Point, Calif.
26	Wade, Shaun	CB	6-1	191	9/16/1998	2	Ohio State	Jacksonville, Fla.
20	wade, Siladii	CD	0-1	131	OFFENSE (2		Offio State	Jacksonville, Fla.
#	NAME	POS	нт	WT	BORN	YR	COLLEGE	H.S. HOMETOWN
	SIVE LINE (9)							
60	Andrews, David	С	6-3	300	7/10/1992	8	Georgia	Johns Creek, Ga.
77	Brown, Trent	OL	6-8	370	4/13/1993	8	Florida	Albany, Ga.
72	Cajuste, Yodny	OL	6-5	310	2/21/1996	4	West Virginia	Miami, Fla.
65	Ferentz, James	OL	6-2	300	6/5/1989	7	Iowa	Iowa City, Iowa
75	Herron, Justin	OL	6-5	305	11/27/1995	3	Wake Forest	Potomac, Md.
63	Hines, Chasen	OL	6-3	330	4/3/2000	R	Louisiana State	Marshall, Texas
71	Onwenu, Mike	OL	6-3	350	12/10/1997	3	Michigan	Detroit, Mich.
69	Strange, Cole	OL	6-5	305	7/31/1998	R	Chattanooga	Knoxville, Tenn.
76	Wynn, Isaiah	OL	6-2	310	12/9/1995	5	Georgia	St. Petersburg, Fla.
QUAR'	TERBACK (3)							
5	Hoyer, Brian	QB	6-2	216	10/13/1985	14	Michigan State	North Olmsted, Ohio
10	Jones, Mac	QB	6-3	214	9/5/1998	2	Alabama	Jackconville, Fla.
4	Zappe, Bailey	QB	6-0	210	4/26/1999	R	Western Kentucky	Victoria, Texas
WIDE	RECEIVER (6)							
15	Agholor, Nelson	WR	6-0	198	5/24/1993	8	Southern California	Tampa, Fla.
84	Bourne, Kendrick	WR	6-1	190	8/4/1995	6	Eastern Washington	Portland, Ore.
16	Meyers, Jakobi	WR	6-2	200	11/9/1996	4	North Carolina State	Lithonia, Ga.
14	Montgomery II, Ty	WR	6-0	216	1/22/1993	8	Stanford	Dallas, Texas
1	Parker, DeVante	WR	6-3	219	1/20/1993	8	Louisville	Louisville, Ky.
18	Slater, Matthew	WR	6-0	205	9/9/1985	15	UCLA	Anaheim, Calif.
	ING BACK (3)			0:-	0/44/:			B: 1
37	Harris, Damien	RB	5-11	213	2/11/1997	4	Alabama	Richmond, Ky.
38	Stevenson, Rhamondre	RB	6-0	230	2/23/1998	2	Oklahoma	Las Vegas, Nev.
35 TIGHT	Strong Jr., Pierre	RB	5-11	205	12/10/1998	R	South Dakota State	Little Rock, Ark.
	END (2)	TE	6 5	250	12/7/1004	-	Arkanasa	Little Deels Avis
85	Henry, Hunter	TE	6-5	250	12/7/1994	7	Arkansas	Little Rock, Ark.
81	Smith, Jonnu	TE	6-3	248	8/22/1995	6	Florida International	Ocala, Fla.
#	NAME	POS	шт	VA/T	SPECIALISTS		COLLEGE	H.S. HOMETOWN
	ALISTS (3)	POS	НТ	WT	BORN	YR	COLLEGE	H.S. HOMETOWN
7	Bailey, Jake	Р	6-2	205	6/18/1997	4	Stanford	Solana Beach, Calif.
49	Cardona, Joe	LS	6-3	245	4/16/1992	8	Navy	El Cajon, Calif.
6	Folk, Nick	K	6-3 6-1	245	11/5/1984	o 15	Arizona	Sherman Oaks, Calif.
j	. any men	18	· ·		ESERVE/INJUR			E. E. Mari Galloy Galli.
#	NAME	POS	HT	WT	BORN	YR	COLLEGE	H.S. HOMETOWN
	VE/INJURED (4)							
51	Perkins, Ronnie	LB	6-3	253	9/29/1999	2	Oklahoma	St. Louis, Mo.
11	Thornton, Tyquan	WR	6-2	182	8/7/2000	R	Baylor	Miami, Fla.
17	Wilkerson, Kristian	WR	6-2	201	1/10/1997	1	Southeast Missouri State	Memphis, Tenn.
33	Williams, Joejuan	CB	6-3	212	12/6/1997	4	Vanderbilt	Nashville, Tenn.
ققا	,,				/NON-FOOTBA			,
#	NAME	POS	нт	WT	BORN	YR	COLLEGE	H.S. HOMETOWN
	VE/NFI (2)							
47	Nordin, Quinn	K	6-1	196	8/16/1998	2	Michigan	Rockford, Mich.
64	Stueber, Andrew	OL	6-6	325	7/1/1998	R	Michigan	Darien, Conn.
	•						=	



UPDATED:		D: September 13, 2022				
	<u>YEAR</u> 2008	DRAFTEES (25) Matthew Slater (5)	VETERAN FREE AGENTS (19)	WAIVERS (0) / TRADES (4)	ROOKIE AND FIRST-YEAR FREE AGENTS (6)	
	2010	Devin McCourty (1)				
	2015	Joe Cardona (5)			David Andrews (fa)	
	2016				Jonathan Jones (fa)	
2017 Deatrich Wise Jr. (4) James Ferentz (fa) (HOU) Lawrence Guy (7) (GB)		, , , ,				
	2018	Isaiah Wynn (1a) Ja'Whaun Bentley (5)				
	2019	Damien Harris (3b) Yodny Cajuste (3c) Jake Bailey (5b)	Nick Folk (6) (DAL)		Jakobi Meyers (fa)	
	2020	Kyle Dugger (2a) Josh Uche (2b) Anfernee Jennings (3a) Mike Onwenu (6a) Justin Herron (6b)	Carl Davis Jr. (3) (BAL) Cody Davis (fa) (STL) Brian Hoyer (fa) (NE) Adrian Phillips (fa) (SD)		Myles Bryant (fa)	
	2021	Mac Jones (1) Christian Barmore (2) Rhamondre Stevenson (4) Joshuah Bledsoe (6a)	Nelson Agholor (1) (PHI) Kendrick Bourne (fa) (SF) Davon Godchaux (5) (MIA) Hunter Henry (2) (LAC) Matthew Judon (5) (BAL) Raekwon McMillan (2) (MIA) Jalen Mills (7) (PHI) Jahlani Tavai (2) (DET) Jonnu Smith (3) (TEN)	Trent Brown (7) (tr-LV) Shaun Wade (5) (tr-BAL)		
	2022	Cole Strange (1) Marcus Jones (3) Jack Jones (4a) Pierre Strong Jr. (4b) Bailey Zappe (4c) Sam Roberts (6b) Chasen Hines (6c)	Daniel Ekuale (fa) (CLE) Ty Montgomery II (3) (GB) Jabrill Peppers (1) (CLE)	DeVante Parker (1) (tr-MIA) Mack Wilson Sr. (5) (tr-CLE)	DaMarcus Mitchell Brenden Schooler	
	NOTE: Tear	m in parenthesis is the playe	er's original team	RESERVE/INJURED	RESERVE/NFI LIST	
(#) – indicates round drafted (fa) – indicates non-drafted free agents			-	Ronnie Perkins (3) Tyquan Thornton (2) Kristian Wilkerson (fa) (TEN) Joejuan Williams (2)	Quinn Nordin (fa) Andrew Stueber (7)	



Unofficial depth chart compiled by Patriots Media Relations

	Unomicial d	•	d by Patriots Media Relations
WR:	15 Nelson Agholor	84 Kendrick Bourne	NSE 18 Matthew Slater
LT:	77 Trent Brown		To Matthew States
	, - ,		CO. Okasan Himan
LG:	69 Cole Strange	65 James Ferentz	63 Chasen Hines
C:	60 David Andrews	65 James Ferentz	
RG:	71 Mike Onwenu	63 Chasen Hines	
RT:	76 Isaiah Wynn	75 Justin Herron	
TE:	85 Hunter Henry OR	81 Jonnu Smith	
WR:	16 Jakobi Meyers	1 DeVante Parker	
QB:	10 Mac Jones	5 Brian Hoyer	4 Bailey Zappe
RB:	37 Damien Harris	35 Pierre Strong Jr.	
RB:	38 Rhamondre Stevenson	14 Ty Montgomery II	NGE
LE:	91 Deatrich Wise Jr.	97 DaMarcus Mitchell	96 Sam Roberts
DL:	92 Davon Godchaux	98 Carl Davis Jr.	
DL:	90 Christian Barmore	95 Daniel Ekuale	
RE	93 Lawrence Guy	96 Sam Roberts	
LB	9 Matthew Judon	55 Josh Uche	58 Anfernee Jennings
LB:	8 Ja'Whaun Bentley	48 Jahlani Tavai	oo Americe semings
LB:	30 Mack Wilson Sr.	50 Raekwon McMillan	
			42 leak leman
LCB RCB	31 Jonathan Jones	25 Marcus Jones	13 Jack Jones 26 Shaun Wade
		27 Myles Bryant	
S:	23 Kyle Dugger	21 Adrian Phillips	22 Cody Davis 41 Brenden Schooler
S:	32 Devin McCourty	3 Jabrill Peppers	24 Joshuah Bledsoe
	CALLE	SPECIAL	TEAMS
K:	6 Nick Folk		
P:	7 Jake Bailey		
H:	7 Jake Bailey		
PR:	14 Ty Montgomery II	16 Jakobi Meyers	27 Myles Bryant
KR:	14 Ty Montgomery II	23 Kyle Dugger	
LS:	49 Joe Cardona	PRONUNICAT	TON CUIDE
		PRONUNICAL	TON GOIDE

	PRONUNICA	ITON GOIDE	
Nelson Agholor	AGG-uh-lore	Raekwon McMillan	RAY-kwon
Ja'Whaun Bentley	ja-WHAN	Mike Onwenu	oh-WHEN-new
Yodny Cajuste	YAHD-nee kuh-JUST	Jabrill Peppers	juh-BRILL
Joe Cardona	car-DOAN-a	Jonnu Smith	JAH-new
Daniel Ekuale	ee-QWALL-lay	Rhamondre Stevenson	ruh-MON-dray
James Ferentz	FAIR-ins	Jahlani Tavai	ja-LAN-EE TAH-vie-ya
Davon Godchaux	duh-VAHN-GOD-chaw	Josh Uche	OO-chay
Damien Harris	day-MEE-en	Deatrich Wise Jr.	DEE-tritch
Justin Herron	her-RON	Isaiah Wynn	eye-ZAY-ah WIN
Matthew Judon	JOO-don	Bailey Zappe	ZAPP-ee
Jalen Mills	JAY-lin		



2022 TRANSACTIONS

UPDATED: SEPTEMBER 13, 2022

ATED: SEPTEMBER	R 13, 2022	
JANUARY 2022		
1/17/2022	Nixon, Tre	Signed to a future contract
1/17/2022		Signed to a future contract
1/17/2022 1/17/2022		Signed to a future contract Signed to a future contract
1/17/2022	Sherman, Will	Signed to a future contract
1/17/2022		Signed to a future contract Signed to a future contract
1/18/2022 1/25/2022	Hambright, Arlington Ekuale, Daniel	Signed to a future contract
1/27/2022		Signed to a future contract
FEBRUARY 2022		
2/7/2022	Murray, Bill	Signed to a future contract
MARCH 2022		
3/7/2022		Released
3/14/2022 3/16/2022	Ferentz, James Mitchell, Terrance	Signed Signed
3/17/2022	Wilson Sr., Mack	Acquired Via Trade (Cleveland)
	Winovich, Chase	Traded to Cleveland
3/17/2022 3/17/2022		Traded to Tampa Bay Re-signed
3/19/2022	Montgomery, Ty	Signed
3/21/2022 3/21/2022	Bentley, Ja'Whuan Folk, Nick	Re-signed Re-signed
3/23/2022		Re-signed
3/24/2022	Butler, Malcolm	Signed
APRIL 2022		
4/4/2022	Peppers, Jabrill Parker, DeVante	Signed Acquired Via Trade (Miami)
4/5/2022 4/27/2022		Re-signed
4/28/2022	Strangem Cole	Drafted
4/29/2022 4/29/2022	Thornton, Tyquan Jones, Marcus	Drafted Drafted
4/30/2022		Drafted
4/30/2022		Drafted
4/30/2022 4/30/2022	Zappe, Bailey Harris, Kevin	Drafted Drafted
4/30/2022	Roberts, Sam	Drafted
4/30/2022 4/30/2022	Hines, Chasen Stueber, Andrew	Drafted Drafted
	Statisti, Anarew	Dialeca
MAY 2022 5/3/2022	Ozigbo, Devine	Released
5/5/2022		Released
5/9/2022	Hafford, Devin	Signed
5/9/2022 5/9/2022	Julien, Jake King, D'Eriq	Signed Signed
5/9/2022	Mitchell, DaMarcus	Signed
5/9/2022 5/9/2022	Ray, LaBryan Russey, Kody	Signed Signed
5/9/2022	Schooler, Brenden	Signed
5/9/2022	Shanahan, Liam	Signed
5/11/2022 5/13/2022	Sokol, Matt Stidhma, Jarrett	Claimed off waivers (Detroit) Traded to Las Vagas
5/13/2022	Jones, Marcus	Signed/Draft Choice
5/13/2022 5/13/2022	Harris, Kevin Roberts, Sam	Signed/Draft Choice Signed/Draft Choice
5/16/2022	Reiter, Ross	Signed
5/16/2022		Signed/Draft Choice Signed/Draft Choice
5/16/2022 5/16/2022	Steuber, Andrew Hafford, Devin	Released
5/16/2022	King, D ['] Eriq	Released
JUNE 2022		
6/9/2022 6/10/2022	Jones, Jack Vizcaino, Tristan	Signed/Draft Choice Signed
6/10/2022		Released
6/16/2022	Meyers, Jakobi	Re-signed
6/16/2022 6/16/2022	Humphrey, Lil'Jordan Strong Jr., Pierre	Signed Signed/Draft Choice
6/21/2022	Williams, Darryl	Signed
6/23/2022 6/23/2022	Strange, Cole Thornton, Tyquan	Signed/Draft Choice Signed/Draft Choice
6/23/2022	Zappe, Bailey	Signed/Draft Choice
JULY 2022		
7/13/2022	Harry, N'Keal	Traded to Chicago
7/18/2022 7/19/2022	Reiter, Ross Pharms Jr., Jeremiah	Released Signed
7/22/2022	Cowart, Byron	Released
7/22/2022	Perry, Malcolm	Reserve/Retired
7/26/2022 7/29/2022	Williams, Darryl Hammond, Josh	Released Signed
AUGUST 2022		
8/2/2022	Elliott, Jalen	Signed
8/2/2022	Hawkins, Brad	Signed
8/3/2022 8/11/2022	Wieland, Nate White, James	Signed Reserve/Retired
8/14/2022	Hafford, Devin	Signed
8/16/2022 8/16/2022	Julien, Jake Butler, Malcolm	Released Reserve/Injured
8/16/2022	Williams, Joejuan	Reserve/Injured
8/18/2022	Wydermyer, Jalen	Signed
8/20/2022 8/20/2022	Elliott, Jalen Hafford, Devin	Released Released
8/21/2022	Keene, Dalton	Released
8/23/2022 8/23/2022	Perkins, Ronnie Stueber, Andrew	Reserve/Injured Reserve/NFI List
-, 20, 2022		

August 2022	(Continued)	
8/25/2022	Butler, MacIcolm	Released from Reseve/Injured
8/30/2022	Anderson, Henry	Placed on Reserve/Injured
8/30/2022	Wilkerson, Kristian	Placed on Reserve/Injured
8/30/2022	Asiasi, Devin	Released
8/30/2022	Bethel, Justin	Released
8/30/2022	Desjarlais, Drew	Released
8/30/2022	Durant, Yasir	Released
8/30/2022	Ferentz, James	Released
8/30/2022	Hambright, Arlington	Released
8/30/2022	Hammond, Josh	Released
8/30/2022	Harris, Kevin	Released
8/30/2022	Hawkins, Brad	Released
8/30/2022	Humphrey, Lil'Jordan	Released
8/30/2022	Langi, Harvey	Released
8/30/2022	McGrone, Cameron	Released
8/30/2022	Mitchell, Terrance	Released
8/30/2022	Murray, Bill	Released
8/30/2022	Nixon, Tre	Released
8/30/2022	Pharms Jr., Jeremiah	Released
8/30/2022	Ray, LaBryan	Released
8/30/2022	Russey, Kody	Released
8/30/2022	Sherman, Will	Released
8/30/2022	Sokol, Matt	Released
8/30/2022	Taylor, J.J.	Released
8/30/2022	Vizcaino, Tristan Wieland, Nate	Released Released
8/30/2022 8/30/2022	Wydermyer, Jalen	Released
8/31/2022	Ferentz, James	Signed to the practice squad
8/31/2022	Harris, Kevin	Signed to the practice squad
8/31/2022	Hawkins, Brad	Signed to the practice squad
8/31/2022	Humphrey, Lil'Jordan	Signed to the practice squad
8/31/2022	Langi, Harvey	Signed to the practice squad
8/31/2022	McGrone, Cameron	Signed to the practice squad
8/31/2022	Mitchell, Terrance	Signed to the practice squad
8/31/2022	Murray, Bill	Signed to the practice squad
8/31/2022	Nixon, Tre	Signed to the practice squad
8/31/2022	Pharms Jr., Jeremiah	Signed to the practice squad
8/31/2022	Ray, LaBryan	Signed to the practice squad
8/31/2022	Russey, Kody	Signed to the practice squad
8/31/2022	Sokol, Matt	Signed to the practice squad
8/31/2022	Taylor, J.J.	Signed to the practice squad
8/31/2022	Wydermyer, Jalen	Signed to the practice squad
SEPTEMBER	2022	
9/1/2022	Bowden Jr., Lynn	Signed to the practice squad
9/1/2022	Thornton, Tyquan	Placed on Resesrve/Injured
9/1/2022	Anderson, Henry	Released from injured reserve
9/6/2022	Ferentz, James	Signed from the practice squad
9/6/2022	Treadwell, Laquon	Signed to the practice squad
9/10/2022	Humphrey, Lil'Jordan	Elevated to the active roster
9/10/2022	Langi, Harvey	Elevated to the active roster
9/12/2022	Humphrey, Lil'Jordan	Reverted back to the practice square
9/12/2022	Langi, Harvey	Reverted back to the practice square



SERIES HISTORY





The Patriots and Steelers will meet for the first time since the opening day of the 2019 season when the Patriots won, 33-3, at Gillette Stadium in a Sunday Night Football Game on Sept. 8. The Patriots will play at Pittsburgh for the first time since dropping a 17-10 decision on Dec. 16, 2018, the team's last loss of the year en route to the Super Bowl LIII title. Over the last six regular season matchups, the Patriots are 5-1.

This week's matchup will mark the 34th meeting overall. Pittsburgh leads the regular season series by a 15-13 margin, while New England leads 4-1 in the postseason.

The teams played in the AFC Championship Game during the 2001, '04 and '16 playoffs, with the Patriots winning each time, en route to Super Bowl titles. The teams also met in the 1996 and '97 Divisional Playoffs. The Patriots defeated Pittsburgh, 28-3, at Foxboro Stadium en route to their Super Bowl XXXI appearance. Pittsburgh beat New England the following season, 7-6, at Three Rivers Stadium.

The Patriots are 8-11 in road games against Pittsburgh in the regular season, including a 4-3 record at newly named Acrisure Stadium. The Patriots are 2-0 against Pittsburgh in the postseason on the road with two AFC Championship wins.

The Patriots first regular season home game at Gillette Stadium was the 2002 season-opening 28-21 win on Sept. 9, 2002 against Pittsburgh

REGULAR SEASON • STEELERS 15, PATRIOTS 13

DATE	RESULT	SCORE	H/A	STADIUM
10/22/72	L	3-33	Α	Three Rivers Stadium
12/08/74	L	17-21	Н	Schaefer Stadium
09/26/76	W	30-27	Α	Three Rivers Stadium
09/03/79	L	13-16	Н	Schaefer Stadium
09/27/81	L	21-27	Α	Three Rivers Stadium
12/26/82	L	14-37	Α	Three Rivers Stadium
09/25/83	W	28-23	Α	Three Rivers Stadium
10/19/86	W	34-0	Α	Three Rivers Stadium
12/17/89	L	10-28	Α	Three Rivers Stadium
12/09/90	L	3-24	Α	Three Rivers Stadium
09/15/91	L	6-20	Α	Three Rivers Stadium
12/05/93	L	14-17	Α	Three Rivers Stadium
12/16/95	L	27-41	Α	Three Rivers Stadium
12/13/97	L	21-24	Н	Foxboro Stadium
12/06/98	W	23-9	Α	Three Rivers Stadium
09/09/02	W	30-14	Н	Gillette Stadium
10/31/04	L	20-34	Α	Heinz Field
09/25/05	W	23-20	Α	Heinz Field
12/09/07	W	34-13	Н	Gillette Stadium
11/30/08	L	10-33	Н	Gillette Stadium
11/14/10	W	39-26	Α	Heinz Field
10/30/11	L	17-25	Α	Heinz Field
11/03/13	W	55-31	Н	Gillette Stadium
09/10/15	W	28-21	Н	Gillette Stadium
10/23/16	W	27-16	Α	Heinz Field
12/17/17	W	27-24	Α	Heinz Field
12/16/18	L	10-17	Α	Heinz Field
09/08/19	W	33-3	Н	Gillette Stadium

PLAYOFFS • PATRIOTS 4, STEELERS 1

DATE	RES	ULT	SCORE	H/A	STADIUM
01/05/97*	W		28-3	Н	Foxboro Stadium
01/03/98*	L		6-7	Α	Three Rivers Stadium
01/27/02^	W		24-17	Α	Heinz Field
01/23/05^	W		41-27	Α	Heinz Field
01/22/17^	W		36-17	Н	Gillette Stadium
*-Divisional P	lavoffs	^-AFC C	hampions	hip Game	

QUICK HITS

Overall Record (INCLUDES POSTSEASON)	17-16
Home Record	
Gillette Stadium	6-1
Foxboro Stadium	1-3
Road Record	. 10-12
Heinz/Acrisure Field	6-3
Three Rivers Stadium	4-9
Bill Belichick vs. Pittsburgh 15-12 (12-4 with New En	ıgland)
Mike Tomlin vs. New England	3-8

PATS AND STEELERS AT THE TOP

The Patriots and Steelers are at the top of the NFL charts in several categories since the 1994 season.

TOTAL VICTORIES SINCE 1994 (Incl. Postseason)

New England Patriots	. 341
Green Bay Packers	. 310
Pittsburgh Steelers	. 304

SUPER BOWL CHAMPIONSHIPS SINCE 1994

New England Patriots	6
Denver Broncos	3
Baltimore Ravens	2
Pittsburgh Steelers	2
Green Bay Packers	2
Los Angeles Rams	2
N.Y. Giants	2
Tampa Bay Buccaneers	2

CONFERENCE CHAMPIONSHIPS SINCE 1994

New England Patriots
Pittsburgh Steelers 4
Denver Broncos
Los Angeles Rams
PLAYOFF VICTORIES SINCE 1994

PLATOFF VICTORIES SINCE 1994

New England Patriots	33
Green Bay Packers	22
Pittsburgh Steelers	20

DIVISION CHAMPIONSHIPS SINCE 1994

New England Patriots	,
Green Bay Packers15	5
Pittsburgh Steelers	ı







TALE OF THE TAPE

2022 Regular Season	New England	Pittsburgh
Record	0-1	1-0
Divisional Standings	2ndT	1stT
Total Yards Gained	271	267
Total Offense (Rank)	271.0(25)	267.0 (26)
Rush Offense	78.0 (21)	75.0 (24)
Pass Offense	193.0 (22)	192.0 (23)
Points Per Game	7 (28t)	23.0 (12t)
Total Yards Allowed	307	432
Total Defense (Rank)	307.0 (10)	432.0 (27)
Rush Defense	65.0 (5)	133.0 (21)
Pass Defense	242.0 (19)	299.0 (27)
Points Allowed/Game	20.0 (10t)	20.0 (10t)
Possession Avg.	27.30	22.32
Sacks Allowed/Yards Lost	2/20	1/2
Sacks Made/Yards	3/28	7/39
Total Touchdowns Scored	1	2
Penalties Against/Yards	3/15	8/59
Punts/Avg.	3/39.3	8/48.5
Turnover Differential	-3 (28t)	+5 (1)

PATRIOTS 33, STEELERS 3

SEPTEMBER 8, 2019 • GILLETTE STADIUM

	1	2	3	4	Score
Pittsburgh	0	0	3	0	3
New England	7	13	10	3	33

SCORING SUMMARY

First Quarter:

NE: J.Gordon 20 yd. pass from T.Brady (S.Gostkowski kick) (7-82, 3:08)

Second Quarter

NE: S.Gostkowski 25 yd. Field Goal (12-55, 5:24)

NE: P.Dorsett 25 yd. pass from T.Brady (S.Gostkowski kick) (6-80, 3:09)

NE: S.Gostkowski 41 yd. Field Goal (8-30, 1:40)

Third Quarter

PIT: C.Boswell 19 yd. Field Goal (11-74, 4:43)

NE: P.Dorsett 58 yd. pass from T.Brady (S.Gostkowski kick) (4-75, 2:12)

NE: S.Gostkowski 35 yd. Field Goal (9-73, 5:07)

Fourth Quarter

NE: S.Gostkowski 39 yd. Field Goal (13-34, 5:48)

TEAM STATISTICS	PIT	NE
First Downs	15	24
Rushes-Yds (Net)	13-32	29-99
Passing Yds (Net)	276	366
Passes Comp-Att-Int	47-27-1	37-25-0
Total Offense Plays-Yds	61-308	67-465
Fumble Returns-Yards	0-0	0-0
Punt Returns-Yards	0-0	2-35
Kickoff Returns-Yards	2-43	2-35
Interception Returns-Yards	0-0	1-0
Punts (Number-Avg)	5-45.6	3-41.0
Fumbles-Lost	2-0	0-0
Penalties-Yards	6-54	7-55
Possession Time	27:27	32:33
Third-Down Conversions	3-12	7-14
Fourth-Down Conversions	1-3	0-0
Red-Zone Scores-Chances	0-1	0-3
Sacks Bv: Number-Yards	1-7	1-0

Attendance: 65,878

RUSHING: PIT- J.Conner 10-21, B.Roethlisberger 1-7, J.Samuels 2-4. NE - R.Burkead 8-44, J.White 4-26, S.Michel 15-14, Edelman 1-8, B.Bolden 1-7. PASSING: PIT - B.Roethlisberger 47-27-276 0 TD/1 INT. NE - T.Brady 36-24-341 3 TD/) INT., Edelman 1-1-32 0 TD/0 INT.

RECEIVING: PIT - J.Smith-Schuster 6-78, R.Switzer 6-29, J.Conner 4-44, D.Johnson 3-25, D.Moncrief 3-7, J.Washington 2-51, V.McDonald 2-40, J.Samuels 1-2.**NE** - J.Edelman 6-83, J.White 5-56, R.Burkhead 5-41, P.Dorsett 4-95-2 TD, J.Gordon 3-73 1 TD, J.Meyers 1-22, R. Izzo 1-3.



CONNECTIONS

FORMER COLLEGE TEAMMATES



NE	DT Christian Barmore	2018-20*
NE	RB Damien Harris	2015-18*
NE	LB Anfernee Jennings	2015-19*
NE	QB Mac Jones	2018-20*
NE	LB Mack Wilson Sr.	2016-2018
NE	ST Asst. Joe Houston	2019
NE	RB Coach Vinnie Sunseri 2011-13	[player]*, 2019
PIT	S Minkah Fitzpatrick	2015-17*
PIT	RB Najee Harris	2017-20*
PIT	C J.C. Hassenauer	2014-17*
PIT	CB Levi Wallace	2014-17
PIT	DL Coach Karl Dunbar	2016-17
NE	DP Jonathan Jones	2012 15

NE	DB Jonathan Jones	2012-15
PIT	DT Montravius Adams	2013-16

탕	NE	WR Tyquan Thornton	2018-21
7	PIT	WR Coach Frisman Jackson	2018-19

7-7-	NE	DB Marcus Jones	2019-21
ΨĦ	PIT	DB Marcus Jones CB Coach Grady Brown	2021

[NE NE NE NE PIT PIT	OL Mike Onwenu DB Jabrill Peppers LB Josh Uche Fellow/Def. Ross Douglas LB Devin Bush OL Mason Cole	2016-19 2014-16 2016-19 [player]2013-2015 2016-18 2014-17
	PIT	DL Chris Wormley	2013-16

PIT DB Tre Norwood 2017-20	NE DB Brenden Schooler 2016-19 PIT DB Tre Norwood 2017-20
----------------------------	---

NE	WR Jakobi Meyers	2016-18
PIT	RB Coach Eddie Faulkner	2013-18
PIT	Quality Control Matt Tomsho	2011-16

NE	Coaching Asst/Def. V'Angelo Bentley	2019-21
PIT	TE Pat Freiermuth	2018-20

*	NE	Fellow/Defense Ross Douglas	2021
	PIT	RB Coach David Corley	2021

	PIT	RB Coach David Corley	2021
TOLEDO	NE PIT	ST Asst. Joe Houston WR Diontae Johnson	2015 2015-18

DL Carl Davis Jr. 2015-17 2016-20

LB Matthew Judon WR Ty Montgomery 2018 CB Shaun Wade 2021^

FORMER NFL TEAMMATES

2019-21 WR Miles Boykin **DL Chris Wormley** 2017-19

	CLEVELAND	D K U W N S
DL Carl Davis Jr.	2018	DT Larry Ogun
DL Daniel Ekuale	2018-19	ILB Coach Jerry
DB Jabrill Peppers	2017-18	m.

LB Mack Wilson Sr. 2019-21 HC Bill Belichick 1991-95

2017-20 njobi y Olsavsky 1991-93

DETROIT LIONS

LB Jahlani Tavai 2019-20 **HC Bill Belichick** 1976-77 FB Advisor/OL Matt Patricia 2018-20 Off. Asst. Evan Rothstein 2012-20 Asst. OL Billy Yates 2018-20

S Miles Killebrew 2016-20 DC Teryl Austin 2014-17

GREEN BAY PACKERS

WR Ty Montgomery 2015-18 DT Montravius Adams 2017-20



INDIANAPOLIS COLTS

DL Lawrence Guy 2012-13

TE Coach Alfredo Roberts 2012-15

JACKSONVILLE JAGUARS

DL Carl Davis Jr 2019-20 **DB Cody Davis** 2018-19



2016-21 LS Christian Kuntz 2018^

2018-19

2016-19

2016-21

CHARGERS ANGELE

TE Hunter Henry 2016-20 **DB Adrian Phillips** 2014-19



OL Coach Pat Mever 2017-19 TE Coach Alfredo Roberts 2017-20

2017-20 DL Davon Godchaux LB Raekwon McMillan 2017-19 2015-21 WR DeVante Parker

OT Jesse Davis S Minkah Fitzpatrick

2018-19 Snr Def. Asst/LB Brian Flores 2019-21

NEW ORLEANS SAINTS

WR Ty Montgomery 2020-21

DT Montravius Adams 2021

K Nick Folk 2010-16 WR Ty Montgomery 2019



OT Jesse Davis 2015-16^ **CB Arthur Maulet** 2019-20 2012-14 DL Coach Karl Dunbar

SAN FRANCISCO

WR Kendrick Bourne 2017-20 **OL Trent Brown** 2015-17 QB Brian Hoyer 2017

TE Jonnu Smith

CB Ahkello Witherspoon 2017-20

FNNFSSFF TITANS

2017-20

LB Robert Spillane 2018 WR Coach Frisman Jackson 2017

^{* -} Won a National Championship



CONNECTIONS

STEELERS TIES TO NEW ENGLAND

Hometown: Merrimac, MA High School: Brooks School TE Pat Freiermuth Asst. QB Coach David Corley Coach: Connecticut 2014-16

> College: Boston College 1999-031



PATRIOTS TIES TO PENNSYLVANIA

DL Christian Barmore Hometown: Philadelphia, PA High School: Neumann

Goretti

Off. Asst./QB Coach Joe Judge Hometown:

Philadelphia, PA High School: Lansdale, PA



WORTH NOTING

Steelers Senior Defensive Assistant Brian Flores spent 15 seasons with the New England Patriots (2004-18). During his time, he served as the linebackers coach, safeties coach, defensive assistant, offensive assistant and special teams coach, a coaching assistant, pro scout and scouting assistant. He won four Super Bowls with the team.

Steelers Wide Receiver Gunner Olszewski spent three seasons with the New England Patriots. During that time he served as the return man earning an All-Pro nomination in the 2020 season.



Snr. Def. Asst./LB Brian Flores

Player DT 2021^ **Montravius Adams** Player DT 2021-

Player LS 2017^ **DeMarvin Leal**

Player WR 2019-21

LB Coach 2016-18 S Coach 2012-15 Def. Asst. 2011 Off. Asst./ST Coach 2010 Coaching Asst. 2008-09 Pro Scout 2006-07 Scouting Asst. 2004-05-

Player LS 2020-Gunner Olszewski Player WR 2022

Brian Flores Senior Def. Asst./LB 2022-





Player QB 2012

Brian Hoyer

Player QB 2009-11, 2017-18, 2020-





PATRIOTS WHAT TO LOOK FOR THIS WEEK

CHAIRMAN 8 CEO ROBERT KRAFT

WHAT TO LOOK FOR...

 This week's game against Pittsburgh will be the 500th game of the Robert Kraft era. Kraft is the most successful owner since he purchased the team in 1994 in terms of Super Bowl wins (6), overall wins (341), division titles (19), winning percentage (.683), playoff wins (33) and playoff seasons (22).



QBMAC JONES

WHAT TO LOOK FOR...

 QB Mac Jones passed for 213 yards in the season-opener at Miami to move into 8th place on the Patriots all-time passing list with 4,014 passing yards and needs 263 passing yards to move past Hugh Millen (4,276) into 7th place. Jim Plunkett is in 6th place on the list with 9,932 passing yards.

RB DAMIEN HARRIS

WHAT TO LOOK FOR...

RB Damien Harris enters the 2022 season with 17 rushing touchdowns and needs three
rushing touchdowns to become the 14th Patriots player to reach 20 career rushing
touchdowns and six to move into the Top 10 in team history. Harris is the last Patriots
player to have three rushing touchdowns in a single game. He had three vs. Buffalo last
season on Dec. 26, 2021.



WR JAKOBI MEYERS

WHAT TO LOOK FOR...

 WR Jakobi Meyers has scored on three twopoint plays and needs one more two-point score to tie Julian Edelman and Gino Cappelletti with four for the most in team history.





PATRIOTS WHAT TO LOOK FOR THIS WEEK

LB MATTHEW JUDON

WHAT TO LOOK FOR...

 LB Matthew Judon is one of five NFL players with at least 90 quarterback hits since 2018. He ranks third overall behind T.J. Watt and Aaron Darnod.

MOST QUARTERBACK HITS SINCE 2018

<u>Player</u>	Team	QB Hits
T.J. Watt	Pittsburgh	138
Aaron Donald	LA Rams	119
Matthew Judon	Patriots	103
Myles Garrett	Cleveland	100
Chris Jones	Kansas City	94

Judon had a career-high four quarterback hits in the season-opener at Miami. He can
join Roosevelt Colvin (3 games in 2006), Andre Carter (2 games in 2011), Chandler
Jones (2 in 2015) and Trey Flowers (2 games in 2018) as the only Patriots players with
at least four quarterback hits in two games in the same season.





DB DEVIN MCCOURTY

WHAT TO LOOK FOR...

 DB Devin McCourty is tied with Marcus Peters of Baltimore for the most interceptions among all active players with 31 picks and needs one pick this week to take the lead among all active players. McCourty, Peters and Harrison Smith (Minnesota) are the only active players with at least 30 interceptions.

MOST INTERCEPTIONS AMONG ACTIVE PLAYERS

<u>Player</u>	Interceptions
Devin McCourty	31
Marcus Peters	31
Harrison Smith	30
Patrick Peterson	29

 McCourty is currently tied with Tedy Bruschi for 9th in team history with 189 regular season games played and will move past Bruschi this week against Pittsburgh for sole possession of 9th place on the all-time list.

K NICK FOLK

WHAT TO LOOK FOR...

 K Nick Folk has a streak of 55 straight field goals made under 50 yards, the second-longest streak in NFL history behind the 56 straight field goals from inside 50 yards by Ryan Succop from 2014-2017 while with Tennessee. Folk's last miss from inside the 50-yard line was a 45-yard field goal attempt in the 2020 season-opener vs. Miami on Sept. 13.





MIAMI 20, NEW ENGLAND 7

SEPTEMBER 11, 2022 • HARD ROCK STADIUM

Final 2 0 0 **New England Patriots** 0 Miami Dolphins 3 14 3 0 20

TEAM NOTES

- Mac Jones moves into Top 10 on Patriots all-time passing list.
- Jones completes 70 percent of his passes.
- Ty Montgomery II has first TD reception since 2017.
- Kendrick Bourne has a 40-yard reception.

PATRIOTS PLAY IN 92 DEGREE WEATHER

The game time temperature was 92 degrees. The last time the Patri ots played in temperatures of at least 92 degrees was at Jacksonville on Sept. 16, 2018 when it was 97 degrees at kickoff. The Jacksonville game was the hottest game in team history.

PATRIOTS DEFENSE HOLDS MIAMI TO 2.8 RUSHING AVG.

The Patriots defense held the Dolphins to a 2.8-yard rushing average (23 attempts for 65 yards). In 2021, the Patriots held two teams under 3 yards per carry in a game - 2.8 at Houston (10/10) and 2.5 at Atlanta (11/18).

INDIVIDUAL NOTES

BELICHICK ENTERS 23RD SEASON AS HEAD COACH OF THE **PATRIOTS**

Bill Belichick enters his 23rd season as head coach of the New England Patriots in 2022 to tie Chuck Noll (23 with Pittsburgh) and Steve Owen (23 with the N.Y. Giants) for the fourth-longest tenure with one team as a head coach.

HEAD COACHES WITH AT LEAST 20 YEARS WITH ONE

Head Coach	Years	<u>Team</u>
George Halas	40	Chicago
Curly Lambeau	29	Green Bay
Tom Landry	29	Dallas
Don Shula	26	Miami
Bill Belichick	23	New England
Chuck Noll	23	Pittsburgh
Steve Owen	23	N.Y. Giants

COLE STRANGE STARTS, BECOMING THE 25TH ROOKIE UN-**DER BELICHICK TO START ON OPENING DAY**

This year's first-round draft pick, OL Cole Strange, started at left guard and became the 25th Patriots rookie under Bill Belichick to start on opening day. Strange joins five other current Patriots to start as a rookie on opening day, joining Mac Jones (2021), Mike Onwenu (2020), Ja'Whaun Bentley (2018), David Andrews (2015) and Devin McCourty (2010)

ROOKIES IN THE STARTING LINEUP UNDER BILL BELICHICK



WITH THE PATRIOTS

2022 - OL Cole Strange (first-round)

2021 - QB Mac Jones (first-round)

2020 - OL Mike Onwenu (sixth-round)

2018 - LB Ja'Whaun Bentley (fifth-round)

2016- OL Joe Thuney (third-round), WR Malcolm Mitchell (fourth-round) and OL Ted Karras (sixth-round)

2015 - DL Malcom Brown (first-round), OL Tre Jackson (fourth-round) and OL David Andrews (rookie free agent)

2013 – WR Kenbrell Thompkins (rookie free agent)

2012 - DL Chandler Jones (first-round) and LB Dont'a Hightower (firstround)

2011 - OL Nate Solder (first-round) and DB Ras-I Dowling (second-round)

2010- DB Devin McCourty (first-round), TE Rob Gronkowski (second-round) and TE Aaron Hernandez (fourth-round)

2008- LB Jerod Mayo (first-round)

2006 - OL Ryan O'Callaghan (fifth-round)

2005 -OL Logan Mankins (first-round)

2004 - DL Vince Wilfork (first-round) and TE Ben Watson (first-round)

2002- TE Daniel Graham (first-round)

2001 DL Jace Salyer (rookie free agent)

SLATER MOVES INTO THIRD ALL-TIME FOR GAMES PLAYED

Matthew Slater played in his 207th game and moved out of a tie with Julius Adams into sole possession of third for most games played as a Patriot, behind the 285 by Tom Brady and 212 by Bruce Armstrong.

MOST GAMES PLAYED IN PATRIOTS HISTORY

Player	Games Played
Tom Brady	285
Bruce Armstrong	212
Matthew Slater	207
Julius Adams	206

SLATER ENTERS 15TH SEASON IN THE NFL

Slater is entering his 15th NFL season.

MOST SEASONS WITH NEW ENGLAND

<u>Player</u>	<u>Seasons</u>
Tom Brady	
Steve Grogan	16
Matthew Slater	15
Troy Brown	15
Julius Adams	15

MAC JONES MOVES PAST THREE PLAYERS INTO 8TH ON PA-TRIOTS ALL-TIME PASSING LIST

QB Mac Jones finished his rookie season in 2021 with 3,801 passing yards and entered the game needing 105 passing yards to move past Ed "Butch" Songin (3,905) into 10th place New England's all-time passing list, 120 yards to move past Mike Taliaferro (3,920) and 146 yards to move past Matt Cassel (3,946) into 8th place. He moved past Songin in the third quarter on a 12-yard pass to WR Jakobi Meyers. He moved past Taliaferro on a 7-yard pass to Meyers on the same drive and then moved past Cassel on a 6-yard touchdown pass to RB Ty Montgomery II. Jones now has 4,014 career passing yards. Hugh Millen is in 7th place with 4,276 yards.

MAC JONES COMPLETES 70 PERCENT OF HIS PASSES

Mac Jones completed 21-of-30 passes for a .700 pass completion percentage. He had nine games as a rookie in 2021 with a completion percentage of 70 percent or more, including two games with an 80 percent completion percentage.



TY MONTGOMERY II SCORES FIRST TD WITH THE PATRIOTS;

Ty Montgomery II scored on a 6-yard reception from QB Mac Jones in the third quarter for his first touchdown as a member of the Patriots. It was Montgomery's first touchdown reception since the 2017 season when he caught a 1-yard touchdown pass from Aaron Rodgers while a member of Green Bay in a game at Atlanta on Sept. 17, 2017.

THREE OF THE 2022 DRAFT SELECTIONS MADE THEIR NFL **DEBUTS**

Three of the 2022 draft picks made their NFL debut with first-round pick OL Cole Strange in the starting lineup at left guard. Third-round pick DB Marcus Jones and fourth-round pick DB Jack Jones also made their debuts in reserve roles.

WR KENDRICK BOURNE HAS A 41-YARD RECEPTION


WR Kendrick Bourne had a 41-yard reception in the fourth quarter. He had five 40-yard receptions in 2021, including a career-long 75yard touchdown vs. Dallas on Oct. 17, 2021.

PATRIOTS HAVE A ROOKIE FREE AGENT MAKE THE ROSTER FOR THE 19TH STRAIGHT SEASON

With rookie free agents DL DaMarcus Mitchell and DB Brenden Schooler making the 53-man roster, the Patriots have had a rookie free agent make the 53-man roster for 19 straight seasons, tied with Denver for the longest streak in the NFL. Mitchell and Schooler made their NFL debuts on special teams.

LINEUP NOTES

- LB Raekwon McMillan made his New England regular season debut after missing the entire 2021 season due to injury and was in the starting lineup.
- DB Jonathan Jones returned to action after being limited to just six games due to injury in 2021.
- OL Mike Onwenu started at right guard. It was his fourth career start at right guard. He started three games at right guard as a rookie in 2020.
- WR Lil'Jordan Humphrey, RB Ty Montgomery, DB Jabrill Peppers, WR DeVante Parker and LB Mack Wilson Sr. made their regular season debut in a New England uniform.
- OL James Ferentz saw action at left guard in relief of rookie
- OL Yodny Cajuste saw action at right tackle at the end of the third quarter.





PATRIOTS PROJECTED CONTRIBUTORS: DEFENSE



DEATRICH WISE JR. | 6-5 | 275 | ARKANSAS

- Named a defensive team captain for the first time in his career in 2022.
- Named the 2022 Ron Burton Award winner.
- Selected in the fourth round of the 2017 NFL Draft by the Patriots and re-signed with New England in 2021.
- Has two brothers who play football, Daniel (DT, Washington Commanders) and Solomon (DB, Philadelphia Stars of the USFL).



LAWRENCE GUY | 6-4 | 315 | ARIZONA STATE

- Twelve-year NFL veteran with stints with the Packers, Colts, Chargers and Ravens.
- Three-time honorable mention All-Pac-10 selection at Arizona State.
- Was named to the Patriots All-Decade team for the 2010's.
- Was named the 2021 Ron Burton Award winner.



DAVON GODCHAUX | 6-3 | 311| LSU

- Fifth-round pick by the Dolphins out of LSU
- Calls former Patriots nose tackle Vince Wilfork a "mentor" after training with him this offseason in South Florida.
- His hometown of Plaguemine, Louisiana honored him in 2017 by making May 9th "Davon Godchaux Day"
- Started his own clothing brand called Chauxdown built around fitness and street



CHRISTIAN BARMORE | 6-5 | 310 | ALABAMA

- Drafted by the Patriots in the second round (38th overall) of the 2021 NFL Draft out of Alabama
- Was selected to the PFWA All-Rookie Team.
- Played in all 17 games with two starts and recorded 46 total tackles in 2021.



MATT JUDON | 6-23 | 261 | GRAND VALLEY STATE

- Drafted by the Ravens in the fifth round of the 2016 NFL Draft out of Grand Valley State.
- Selected to the Pro Bowl each of the last three seasons. Signed with the Patriots in 2021 an unrestricted free agent.
- Chose number 9 in New England to represent his nine siblings.
- Set new single-season personnel career in total tackles (60) and sacks (12 1/2)

LB



JA'WHAUN BENTLEY | 6-2 | 244 | PURDUE

- Drafted by the Patriots in the fifth round of the 2018 NFL draft and was re-signed this offseason.
- Set new single-season personnel career-high in total tackles (108) and forced fum-
- Was the first three-time captain in Purdue history. Named a defensive team captain for the second time in 2022 after also serving as a captain in 2020



RAEKWON MCMILLAN | 6-2 | 242 | OHIO STATE

- Originally drafted by Miami in the second round of the 2017 NFL draft. Spent the 2020 season in Las Vegas after the Raiders acquired him in a trade. Signed by New England in March of 2021.
- Hosted a youth camp this summer with Richard LeCounte (Cleveland) at their high school, Liberty County
- Led the team in tackles in each of his two seasons as a starter at Ohio State.



DEVIN MCCOURTY | 5-10 | 195 | RUTGERS

- Named captain every year since 2011, his second season in the NFL.
- Was named to the Patriots 2010's All-Decade team as a safety.
- Has started every game he has played in since entering the NFL.
- Returned two kickoffs last season for the first time since 2017.



ADRIAN PHILLIPS | 5-11 | 210 | TEXAS

- Led the team in tackles in 2021 (107), his first season with the Patriots.
- An extremely versatile defensive player, Phillips made the Pro Bowl as a special teamer in 2018 with the Chargers.
- Scored his first career touchdown in 2021 after returning an interception 26 yards against the Los Angeles Chargers
- Phillips' wife, Camille, is a pediatrician, joining Shahrzad Slater, wife of Matthew Slater, and Michelle Powell, wife of Devin McCourty, as other Patriots wives in the medical field.

JALEN MILLS | 6-0 | 191

DB





- Totaled nine tackles and two passes defended in Super Bowl LII.
- Nicknamed the Green Goblin.
- Wears No. 2 to honor his late uncle Uhkoto who preferred his nickname Two.

JONATHAN JONES | 5-10 | 190

DB





- rookie free agent in 2016 out of Auburn. Played 71% of defensive snaps and 42%
- of special teams snaps in 2020. Played in all 19 games of the 2016 and
- 2018 Super Bowl Championship seasons. Established the Jonathan Jones Next Step Foundation Inc. which aims to em-

MYLES BRYANT | 5-9 | 185

DB

Originally signed by the Patriots as a rookie free agent in 2020.

power the youth



- This year marks his first starting the season on the 53-man
- Has one interception in each of his first two seasons in the league.
- Walked on at Washington but quickly found a role on the team playing in 11 games his true freshman season.



PATRIOTS PROJECTED CONTRIBUTORS: OFFENSE

RB 37



MAC JONES | 6-3 | 214 | ALABAMA

- Was the Patriots first-round draft pick in the 2021 NFL Draft out of Alabama. Jones led all rookie quarterbacks with 3,801 passing yards in 2021, the fifth-highest total by a rookie quarterback.
- Jones' 10 wins are the most in a season by a Patriots rookie quarterback.
- Jones was named an offensive team captain in 2022.
- Jones was named to the PFWA All-Rookie Team as well as his first Pro Bowl.

DAMIEN HARRIS | 5-11 | 213 | ALABAMA

- · Third-round draft pick out of Alabama in 2019.
- Harris had a team-leading 15 rushing touchdowns in 2021. That tied for second in the NFL for most rushing touchdowns.
- Harris had 929 yards rushing with 15 TDs in 2021, moving past the 641 yards and 5 TDs he had in 2020.

38 RB



RHAMONDRE STEVENSON | 6-0 | 230 | OKLAHOMA

- Played in 12 games with two starts and finished with 606 rushing yards on 133 attempts with five touchdowns and 14 receptions for 123 yards.
- Scored his first NFL touchdown on a one-yard run vs. Dallas (10/17).
- Compiled two 100-yard performances against Cleveland and Jacksonville. He scored two touchdowns in each game.

76



ISAIAH WYNN | 6-2 | 310 | GEORGIA

- Drafted 23rd overall in 2018, but missed his rookie season after he was placed
- Played in 16 games with 15 starts at left tackle last season.
- Helped an offensive line that produced the eighth ranked rushing attack.

G



MIKE ONWENU | 6-3 | 350 | MICHIGAN

- Selected in the sixth round of the 2020 NFL Draft and started all 16 games.
- Earned a spot on the PFWA All-Rookie Team and Pro Football Focus ranked him as the eighth-best tackle in the NFL.
- Played in 16 of the 17 regular season games with eight starts last season, four at left guard, three at right tackle and one at tackle eligible



DAVID ANDREWS | 6-3 | 300 | GEORGIA

- Signed as a rookie free agent in 2015 and has played in 90 games and started 87at center.
- Two-time Super Bowl winner with the Patriots.
- Has been named team captain the last six seasons (2017-22).
- Was named to the Patriots All-Decade 2010's team at center.
- Led the team in snaps last season (1040).

G



COLE STRANGE | 6-5 | 305 | CHATTANOOGA

- Was the Patriots first-round draft pick in 2022 NFL Draft out of Chattanooga
- 2021 All-America First Team: Stats Perform, AFCA, Walter Camp, HERO Sports & Phil Steele
- Part of an offensive line that tied the school record with only nine sacks
- The first Patriots player drafted out of Chattanooga since 1996. Also the highest drafted player from Chattanooga.



TRENT BROWN | 6-8 | 380 | FLORIDA

- Has 70 total career starts 51 at right tackle and 19 at left tackle. Won Super Bowl LIIII with the Patriots as the team's starting left tackle.
- Traded to New England prior to last season for the second time in his career and is the starting right tackle.



HUNTER HENRY | 6-5 | 250 | ARKANSAS

- Signed with the Patriots prior to last season as an unrestricted free agent after spending the first five years of his career in Los Angeles with the Chargers.
- Set a single season career-high mark with 9 receiving touchdowns in 2021. He tied for the NFL lead among tight ends.
- Coach Belichick has been following Henry's career since the tight end was in high school at Pulaski Academy in Little Rock, Ark., from 2009 to 2013, Belichick has a relationship with Henry's former high school coach, Kevin Kelley.
- Henry wears No. 85, which is a tribute to his former teammate and legendary tight

JAKOBI MEYERS | 6-2 | 200

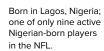
16

Signed by New England as an undrafted free agent out North



Carolina State University in 2019.

- Coming off his best season to date, Mevers set new career highs for receptions (83), receiving yards (866), touchdowns (2), and longest reception (39).
- He has led the team in receptions and receiving yards for the past two seasons. In 2020 he had 59 receptions and 729 receiving yards.
- Played quarterback in high school and threw two touchdown passes in 2020. He also completed two passes for 45 yards last season.

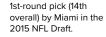


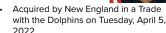


- Spent four seasons in Philadelphia after being selected by the Eagles in the first round of the 2015 NFL Draft and one season with Las Vegas in 2020.
- Recorded nine receptions for 84 yards for the Eagles in Philadelphia's Super Bowl LII victory over New England.
- Played in 15 games with 13 starts and recorded 37 receptions for 473 receiving yards and three touchdown receptions in 2021.

DEVANTE PARKER | 6-3 | 219







His best statistical season was in 2019 when he finished with 72 receptions for 1.202 vards and nine touchdowns. Last season, Parker started eight of the 10 games that he played and finished with 40 receptions for 515 yards with two touchdowns.

JONNU SMITH | 6-3 | 248

81



Tennessee Titans out



- of Florida International Had 28 receptions last year for 294 yards and one touchdown in 2021.
- Played a major role in the blocking game last season. Including serving as a blocker for three of the Patriots four rushing touchdowns against Jacksonville (1/2).
- In 2020 he had his best NFL season with 41 receptions for 448 yards and eight touchdowns.



INDIVIDUAL AND TEAMNOTES



ROBERT KRAFT CHAIRMAN 8 CEO

6 1

SUPER BOWL

WINS

10

CONFERENCE

THE MOST BY ANY SINGLE OWNER IN PRO FOOTBALL HISTORY

FASTEST OWNER IN NFL HISTORY TO REACH

300 WINS

23-YEAR

SEASON TICKET HOLDER
BEFORE BUYING THE TEAM IN 1994

Under Kraft's leadership since he purchased the team in 1994, the Patriots have experienced one of the most dramatic turnarounds in the history of sports.

Kraft has led the two most dominant decades in NFL history in terms of overall wins – 141 (2010-19) and 126 (2000-09).

Kraft is the most successful owner since he purchased the team in 1994 in terms of wins (341), division titles (19), winning percentage (.683), playoff wins (33) and playoff seasons (22).



Since Robert Kraft purchased the team in 1994, the Patriots have experienced one of the most dramatic turnarounds in the history of sports. In his 28 seasons of ownership, he has transformed one of the league's least successful clubs into what many observers view as a model NFL franchise. In the five seasons immediately preceding his purchase (1989-93), the Patriots were a moribund team, winning just 19 of 80 games (.238 pct.), the worst record in the NFL over that span. When he bought the franchise on Jan. 21, 1994, Kraft announced his intention



to bring a championship to New England, a tall order considering the team's previous success rate. But under Kraft's leadership, the Patriots have won more division titles (19), conference crowns (10) and Super Bowl championships (6) than any other NFL team. Additionally, the Patriots have achieved the most winning seasons (24) and are tied with Pittsburgh for the fewest losing seasons (3) since Kraft assumed ownership beginning in 1994. Super Bowl LIII was the 10th Super Bowl appearance since Kraft purchased the team, a period during which no other team has appeared in more than four Super Bowls. In Kraft's 28 seasons, the Patriots have qualified for the playoffs 22 times, more than doubling the franchise's accomplishments during its first 34 seasons, and finished with a winning record 24 times.

SINCE ROBERT KRAFT PURCHASED THE TEAM IN 1994

	TEAM I		_	
OTAL VICTORIES SINC	-			•
New England Patriots				
Green Bay Packers Pittsburgh Steelers				
· ·				
OTAL VICTORIES SINC				
New England Patriots Green Bay Packers				
Pittsburgh Steelers				
Indianapolis Colts				27
OST HOME VICTORIES	S SINCE 1	994 (INC	L. POST	TSEASO
New England Patriots		-		
Green Bay Packers				
Pittsburgh Steelers				
Denver Broncos				
'INNING PERCENTAGE TEAM	SINCE 19 W	994 (INC L	L. POST T	SEASOI Pct.
New England Patriots	w 341	<i>L</i> 158	0	.683
Green Bay Packers	310	179	2	.633
Pittsburgh Steelers	304	179	3	.629
Indianapolis Colts	277	204	1	.576
LAYOFF WINNING PER	CENTAG	E SINCE	1994	
TEAM	W	L	T	Pct.
New England Patriots Los Angeles Rams	33 13	16 7	0 0	.673 .650
Denver Broncos	14	9	0	.609
Baltimore Ravens	16	11	0	.593
San Francisco 49ers	16	11	0	.593
UPER BOWL CHAMPIC	NSHIPS :	SINCE 19	94	
New England Patriots				
Denver Broncos				
Baltimore Ravens Green Bay Packers				
Los Angeles Rams				
Pittsburgh Steelers				
Pittsburgh Steelers N.Y. Giants				
Pittsburgh Steelers				
Pittsburgh Steelers N.Y. Giants Tampa Bay Buccaneers				
Pittsburgh Steelers N.Y. Giants Tampa Bay Buccaneers ONFERENCE CHAMPIC New England Patriots	ONSHIPS	SINCE 1	994	1
Pittsburgh Steelers N.Y. Giants Tampa Bay Buccaneers ONFERENCE CHAMPIC New England Patriots Pittsburgh Steelers	ONSHIPS	SINCE 1	994	1
Pittsburgh Steelers N.Y. Giants Tampa Bay Buccaneers ONFERENCE CHAMPIC New England Patriots Pittsburgh Steelers Denver Broncos	ONSHIPS	SINCE 1	994	1
Pittsburgh Steelers N.Y. Giants Tampa Bay Buccaneers ONFERENCE CHAMPIC New England Patriots Pittsburgh Steelers Denver Broncos Los Angeles Rams	ONSHIPS	SINCE 1	994	1
Pittsburgh Steelers N.Y. Giants Tampa Bay Buccaneers ONFERENCE CHAMPIC New England Patriots Pittsburgh Steelers Denver Broncos	ONSHIPS	SINCE 1	994	1
Pittsburgh Steelers N.Y. Giants Tampa Bay Buccaneers ONFERENCE CHAMPIC New England Patriots Pittsburgh Steelers Denver Broncos Los Angeles Rams Green Bay Packers N.Y. Giants San Francisco 49ers	ONSHIPS	SINCE 1	994	1
Pittsburgh Steelers	ONSHIPS	SINCE 1	994	1
Pittsburgh Steelers N.Y. Giants Tampa Bay Buccaneers ONFERENCE CHAMPIC New England Patriots Pittsburgh Steelers Denver Broncos Los Angeles Rams Green Bay Packers N.Y. Giants San Francisco 49ers Seattle Seahawks IVISION CHAMPIONSI	ONSHIPS	SINCE 1	994	1
Pittsburgh Steelers	ONSHIPS	SINCE 1	994	1
Pittsburgh Steelers	ONSHIPS HIPS SINC	SINCE 1	994	1
Pittsburgh Steelers	ONSHIPS	SINCE 1	994	1
Pittsburgh Steelers N.Y. Giants Tampa Bay Buccaneers ONFERENCE CHAMPION New England Patriots Pittsburgh Steelers Denver Broncos Los Angeles Rams Green Bay Packers N.Y. Giants San Francisco 49ers Seattle Seahawks IVISION CHAMPIONSI New England Patriots Green Bay Packers Pittsburgh Steelers Indianapolis Colts/Kansas	ONSHIPS HIPS SINC	SINCE 1	994	1
Pittsburgh Steelers N.Y. Giants Tampa Bay Buccaneers ONFERENCE CHAMPION New England Patriots Pittsburgh Steelers Denver Broncos Los Angeles Rams Green Bay Packers N.Y. Giants San Francisco 49ers Seattle Seahawks IVISION CHAMPIONSP New England Patriots Green Bay Packers Pittsburgh Steelers Indianapolis Colts/Kansas	ONSHIPS HIPS SINCE City Chiefs	SINCE 1	994	1
Pittsburgh Steelers N.Y. Giants Tampa Bay Buccaneers ONFERENCE CHAMPION New England Patriots Pittsburgh Steelers Denver Broncos Los Angeles Rams Green Bay Packers N.Y. Giants San Francisco 49ers Seattle Seahawks IVISION CHAMPIONSI New England Patriots Green Bay Packers Pittsburgh Steelers Indianapolis Colts/Kansas	ONSHIPS HIPS SINC City Chiefs	SINCE 1	994	1
Pittsburgh Steelers N.Y. Giants Tampa Bay Buccaneers ONFERENCE CHAMPIC New England Patriots Pittsburgh Steelers Denver Broncos Los Angeles Rams Green Bay Packers N.Y. Giants San Francisco 49ers Seattle Seahawks IVISION CHAMPIONSF New England Patriots Green Bay Packers Pittsburgh Steelers Indianapolis Colts/Kansas LAYOFF VICTORIES SII New England Patriots Green Bay Packers Pittsburgh Steelers Indianapolis Colts/Kansas	City Chiefs	SINCE 1	994	1111
Pittsburgh Steelers N.Y. Giants Tampa Bay Buccaneers ONFERENCE CHAMPIC New England Patriots Pittsburgh Steelers Denver Broncos Los Angeles Rams Green Bay Packers N.Y. Giants San Francisco 49ers Seattle Seahawks IVISION CHAMPIONSE New England Patriots Green Bay Packers Pittsburgh Steelers Indianapolis Colts/Kansas LAYOFF VICTORIES SII New England Patriots Green Bay Packers	City Chiefs	SINCE 1	994	1111
Pittsburgh Steelers N.Y. Giants Tampa Bay Buccaneers ONFERENCE CHAMPION New England Patriots Pittsburgh Steelers Denver Broncos Los Angeles Rams Green Bay Packers N.Y. Giants San Francisco 49ers Seattle Seahawks IVISION CHAMPIONSE New England Patriots Green Bay Packers Pittsburgh Steelers Indianapolis Colts/Kansas LAYOFF VICTORIES SII New England Patriots Green Bay Packers Pittsburgh Steelers Pittsburgh Steelers Baltimore/San Francisco	ONSHIPS HIPS SINCE City Chiefs NCE 1994	SINCE 1	994	1111
Pittsburgh Steelers	City Chiefs NCE 1994 L. TIME (1933-pres	SINCE 1	994	1111
Pittsburgh Steelers N.Y. Giants	City Chiefs NCE 1994 L. TIME (1933-present)	SINCE 1	994	
Pittsburgh Steelers N.Y. Giants	City Chiefs NCE 1994 L. TIME (1933-present)	SINCE 1	994	
Pittsburgh Steelers N.Y. Giants	City Chiefs CHIEfy CHIEFY CHIEFY CHIEFY CHIEFY CHIEFY CHIEFY C	SINCE 1	994 	
Pittsburgh Steelers N.Y. Giants	City Chiefs NCE 1994 L. TIME (1933-pres present)d Patriots	SINCE 1 CE 1994 ent)	994 	111
Pittsburgh Steelers N.Y. Giants	City Chiefs NCE 1994 LITIME (1933-pres present)d Patriots	SINCE 1	994 	
Pittsburgh Steelers N.Y. Giants	City Chiefs NCE 1994 L TIME (1933-pres present)	SINCE 1	994 	
Pittsburgh Steelers N.Y. Giants	City Chiefs NCE 1994 L TIME (1933-pres present)	SINCE 1	994 	
Pittsburgh Steelers N.Y. Giants	City Chiefs City Chiefs NCE 1994 L TIME (1933-pres present) d Patriots ED SINCE	SINCE 1	994 sent)	111
Pittsburgh Steelers N.Y. Giants Tampa Bay Buccaneers ONFERENCE CHAMPION New England Patriots Pittsburgh Steelers Denver Broncos Los Angeles Rams Green Bay Packers N.Y. Giants San Francisco 49ers Seattle Seahawks IVISION CHAMPIONSE New England Patriots Green Bay Packers Pittsburgh Steelers Indianapolis Colts/Kansas LAYOFF VICTORIES SI New England Patriots Green Bay Packers Baltimore/San Francisco LAYOFF VICTORIES AL Rooney Family, Pittsburgh Green Bay Packers (1919-F Robert Kraft, New Englan LAYOFF GAMES PLAYE New England Patriots Green Bay Packers Pittsburgh Steelers LAYOFF GAMES PLAYE New England Patriots Green Bay Packers Pittsburgh Steelers Pittsburgh Steelers	City Chiefs City Chiefs NCE 1994 L TIME (1933-pres present) d Patriots ED SINCE	SINCE 1	994 	1

DYNASTY VS. DYNASTY

Of all the great teams throughout the Super Bowl era, the New England Patriots and the San Francisco 49ers have set a standard of extended excellence above all of the others.

49ERS (1981-98)		PATRIOTS (2001-2019
5	Super Bowl Appearances	9
5	Super Bowl Titles	6
10 in 18 years	Conference Title Games	13 in 19 years
22-11 (.667)	Playoff Record	30-11 (.732)
13	Division Titles	17
16	Playoff Seasons	17
207-72-1 (.741)	Regular Season Record .	232-72 (.763)
108	Pro Bowl Selections	94
21 in 18 years	Home Playoff Games	24 in 19 years
13 in 18 years	First-Round Byes	13 in 19 years
4 in 18 years	Playoff One-and-Dones .	3 in 19 years
122 (1990-99)	Most Wins in a Decade	141 (2010-19)

Pre-Kraft	Pre-Kraft	Kraft Era
1960-93	1989-93	1994-21
225-276-9	19-61	341-158
.450	.238	.683
0	0	6
1	0	10
3	0	19
6	0	22
4-6		33-16
1	0	27
0-1		23-4
	1960-93 225-276-9 .450 0 1 3 6 4-6	1960-93 1989-93 225-276-9 19-61 .450 .238 0 0 1 0 3 0 6 0 4-6 1 0

WHAT TO KNOW

Robert Kraft has 33 career postseason wins as an owner, third most in NFL history behind the Rooney Family in Pittsburgh (36) and the Green Bay Packers (36). Kraft needs three postseason wins to match the Rooney family and the Green Bay Packers for the most postseason wins in NFL history

This week's game at Pittsburgh will be Kraft's 500th game overall as owner of the New England Patriots.





TEN CONFERENCE TITLES

The 2018 AFC Championship marked the 10th conference championship for Robert Kraft as Patriots owner. His 10 conference crowns are more than any other owner in the Super Bowl Era (since 1966).

MOST CONFERENCE CHAMPIONSHIPS BY AN OWNER IN SUPER BOWL ERA

Owner Robert Kraft	<i>TEAM</i> New England	# 10	SEASONS 1996, 2001, 2003, 2004, 2007	SUPER BOWL APPEARANCES XXXI, XXXVI, XXXVIII, XXXIX,
	3 · ·		2011, 2014, 2016, 2017, 2018	XLII, XLVI, XLIX, LI, LII, LIII
Pat Bowlen	Denver	7	1986, 1987, 1989, 1997, 1998,	XXI, XXII, XXIV, XXXII,
			2013, 2015	XXXIII, XLVIII, 50
Jack Kent Cooke	Washington	5	1972, 1982, 1983, 1987, 1991	VII, XVII, XVIII, XXII, XXVI
Al Davis	Oakland/L.A. Raiders	5	1967, 1976, 1980, 1983, 2002	II, XI, XV, XVIII, XXXVII
Eddie DeBartolo	San Francisco	5	1981, 1984, 1988, 1989, 1994	XVI, XIX, XXIII, XXIV, XXIX
Clint Murchison	Dallas	5	1970, 1971, 1975, 1977, 1978	V, VI, X, XII, XIII
Packers Stockholders	Green Bay	5	1966, 1967, 1996, 1997, 2010	I, II, XXXI, XXXII, XLV
Joe Robbie	Miami	5	1971, 1972, 1973, 1982, 1984	VI, VII, VIII, XVII, XIX

A WINNING TRADITION I

Robert Kraft won his 300th game overall as owner of the New England Patriots against Miami on Sept. 30, 2018. Kraft reached the milestone in his 25th NFL season and in his 432nd game, the fastest an owner has reached the milestone. Al Davis of the Raiders accomplished the feat in 495 games (31 seasons) while Pat Bowlen of Denver reached 300 career wins in 501 games (30 seasons).

A WINNING TRADITION II

Kraft's winning percentage with the Patriots (.683) since taking over the team in 1994 is the highest among all owners/ownership groups with at least 200 wins (regular and postseason) with one team. He is one of just four owners with at least 200 wins and a winning percentage over .600.

Owner	Team	Years	Winning Pct.
Robert Kraft	Patriots	1994-present	.683
Eddie DeBartolo, Jr.	49ers	1977-1999	.636
Clint Murchison, Jr.	Cowboys	1960-1983	.634
Joe Robbie	Dolphins	1966-1989	.609
Pat Bowlen	Broncos	1984-2018	.596

ALL-TIME POSTSEASON WINS

Robert Kraft has 33 career postseason wins, which are the third-most in NFL history.

OWNERSHIP	YEARS	WINS
The Rooney Family, Pittsburgh (1933-present)	89	36
Green Bay Packers (1919-present)	103	36
Robert Kraft, New England (1994-present)	28	33
The Mara Family, N.Y. Giants (1925-present)	97	24
Eddie DeBartolo, Jr., San Francisco (1977-1999).	23	22
Al Davis, Oakland/Los Angeles (1972-2011)	40	21
Pat Bowlen, Denver (1984-2018)	35	21

KRAFT PASSES OTHER OWNERS

The Patriots have 341 wins overall under Robert Kraft. He has produced more victories than every other Patriots owner combined. Under Kraft, the Patriots are 341-158 overall since he purchased the team in 1994. Kraft's predecessors in the owner's office went 225-276-9 in the 34 years prior to his purchase of the team.

CONTINUITY BREEDS SUCCESS

New England is the first team in NFL history to win six Super Bowls with the same owner (Robert Kraft), head coach (Bill Belichick) and quarterback (Tom Brady).

PATRIOTS IN THE PLAYOFFS

The Patriots have qualified for the playoffs 28 times in their 62-year history. Twenty-two of those playoff berths have come in the 28 seasons since Robert Kraft purchased the team in 1994, a dramatic contrast to the six total playoff berths the team earned in its first 34 years of existence. The Patriots have won 22 division crowns.

PATRIOTS PLAYOFF SEASONS (28)

Year	How Qualified	Seed	Rec.	Result
2021	Wild Card	6	0-1	Wild Card Round
2019	Division Champions	3	0-1	Wild Card Round
2018	Division Champions	2	3-0	Super Bowl Champions
2017	Division Champions	1	2-1	AFC Champions
2016	Division Champions	1	3-0	Super Bowl Champions
2015	Division Champions	2	1-1	AFC Championship Game
2014	Division Champions	1	3-0	Super Bowl Champions
2013	Division Champions	2	1-1	AFC Championship Game
2012	Division Champions	2	1-1	AFC Championship Game
2011	Division Champions	1	2-1	AFC Champions
2010	Division Champions	1	0-1	AFC Divisional Round
2009	Division Champions	3	0-1	Wild Card Round
2007	Division Champions	1	2-1	AFC Champions
2006	Division Champions	4	2-1	AFC Championship Game
2005	Division Champions	4	1-1	AFC Divisional Round
2004	Division Champions	2	3-0	Super Bowl Champions
2003	Division Champions	1	3-0	Super Bowl Champions
2001	Division Champions	2	3-0	Super Bowl Champions
1998	Wild Card	6	0-1	Wild Card Round
1997	Division Champions	3	1-1	AFC Divisional Round
1996	Division Champions	2	2-1	AFC Champions
1994	Wild Card	5	0-1	Wild Card Round
1986	Division Champions	3	0-1	AFC Divisional Round
1985	Wild Card	5	3-1	AFC Champions
1982*	16-Team Format	7	0-1	First Round
1978	Division Champions	2	0-1	AFC Divisional Round
1976	Wild Card	4	0-1	AFC Divisional Round
1963	Division Champions		1-1	AFL Championship Game

*-Strike Year | Bold indicates Kraft era

37-22 Record

Now England

A MODEL OF CONSISTENCY

Since Kraft took ownership of the team in 1994, the Patriots have had just three head coaches - Bill Parcells (1994-96), Pete Carroll (1997-99) and current head coach Bill Belichick (2000-present). The only team with fewer head coaches since 1994 is the Pittsburgh Steelers, who have had two: Bill Cowher (1992-2006) and Mike Tomlin (2007-present).

FEWEST HEAD COACHES SINCE 1994

Pittsburgh	2
New England	3
Baltimore Ravens*	3
NFL average	8.3

AFC EAST HEAD COACHES SINCE 1994

New Eligialiu	, J
N.Y. Jets	10
Buffalo	10
Miami	13

*Since 1996



TEAM			
CATEGORY	STAT	LEAGUE/YEAR	RANK
Point Differential	+159	NFL in 2021	3rd
Turnover Differential	+7	NFL in 2021	T-8th

TEAM OFFENSE					
CATEGORY	STAT	LEAGUE/YEAR	RANK		
Completion Percentage	68.0	NFL in 2021	5th		
Completion Percentage	68.0	Team History	2nd		
Fourth Down Percentage	64.7	NFL in 2021	T-3rd		
Points	462	NFL in 2021	6th		
Points per Game	27.2	NFL in 2021	6th		
Rushing First Downs	139	NFL in 2021	4th		
Rushing Yards	2,151	NFL in 2021	8th		
Rushing Touchdowns	24	NFL in 2021	2nd		
Sacks Allowed	28	NFL in 2021	T-3rd		

TEAM DEFENSE					
CATEGORY	STAT	LEAGUE/YEAR	RANK		
Completion % Allowed	59.3	NFL in 2021	2nd		
First Downs Allowed	308	NFL in 2021	3rd		
Interceptions	23	NFL in 2021	2nd		
Passer Rating	73.3	NFL in 2021	2nd		
Passing Touchdowns Allow	ed 21	NFL in 2021	4th		
Passing Yards Allowed	3,181	NFL in 2021	2nd		
Points Allowed	303	NFL in 2021	2nd		
Points per Game	17.8	NFL in 2021	2nd		
Rushing TDs Allowed`	9	NFL in 2021	T-1st		
Takeaways	30	NFL in 2021	T-3rd		
Total Yards Allowed	5,284	NFL in 2021	4th		
Touchdowns Allowed	35	NFL in 2021	T-2nd		
Yards Per Game	310.8	NFL in 2021	4th		

5	PECIAL	TEAMS	
CATEGORY	STAT	LEAGUE/YEAR	RANK
FG Made	36	NFL in 2021	T-2nd
FG Made	36	Team History	4th
FG Percentage	92.0	NFL in 2021	5th

KENDR	RICK	BOURNE	
CATEGORY	STAT	LEAGUE/YEAR	RANK
Catch Percentage	78.6 V	Vide Receivers in 2021	3rd
Passer Rating when Targeted	132.1	NFL in 2021	5th

CATEGORY	STAT	LEAGUE/YEAR	RANK
FG Made	36	NFL in 2021	T-2nd
FG Made	36	Team History	4th
FG Percentage	92.0	NFL in 2021	5th
Total Points	150	NFL in 2021	T-1st

DAMIEN HARRIS			
CATEGORY	STAT	LEAGUE/YEAR	RANK
Rushing Touchdowns	15	NFL in 2021	T-2nd
Rushing Yards	929	NFL in 2021	10th
Scrimmage Touchdowns	15	NFL in 2021	4th
Yards After Contact	441	NFL in 2021	8th

HUNTER HENRY			
CATEGORY	STAT	LEAGUE/YEAR	RANK
Receiving Touchdowns	9	Tight Ends in 2021	T-1st
Receiving Touchdowns	9	NFL in 2021	7th
Red Zone Targets	17	Tight Ends in 2021	3rd

MAC JONES			
CATEGORY	STAT	LEAGUE/YEAR	RANK
Completion Percentage	67.6	Quarterbacks in 2021	8th
Completion Percentage	67.6	Rookie Quarterbacks All Time	2nd
Completion Percentage	67.6	Team History	2nd
Passing Touchdowns	22	Rookie Quarterbacks in 2021	1st
Passing Touchdowns	22	Team Rookie History	1st
Passing Yards	3,801	Rookie Quarterbacks in 2021	1st
Passing Yards	3,801	Team Rookie History	1st
Wins	10	Team Rookie History	1st

MATTHEW JUDON			
CATEGORY	STAT	LEAGUE/YEAR	RANK
Sacks	12.5	NFL in 2021	T-7th
Sacks	12.5	Team History	T-3rd
Tackles For Loss	13	NFL in 2021	T-10th
Quarterback Hits	25	NFL in 2021	6th
Quarterback Hurries	18	NFL in 2021	T-4th
Quarterback Pressures	42	NFL in 2021	7th

DEVIN MCCOURTY			
CATEGORY	STAT	LEAGUE/YEAR	RANK
Completion Percentage Allo	wed 32	NFL in 2021	1st
Passer Rating Allowed	14	NFL in 2021	1st

RHAMONDRE STEVENSON			
CATEGORY	STAT LEAGUE/YEAR	RANK	
Rushing Touchdowns	5 Rookie Running Backs	in 2021 T-2nd	
Rushing Yards	606 Rookie Running Backs	in 2021 6th	
Rushing Yards Per Game	50.5 Rookie Running Backs	in 2021 4th	



- The New England Patriots are tied with the Pittsburgh Steelers for the most Super Bowl wins in the NFL with six.
- The Patriots have played in 11 Super Bowls, the most by any team in NFL history. Dallas, Denver and Pittsburgh have played in eight.
- The Patriots are third in NFL history with 15 Conference Championship Game appearances, one behind the 16 by Pittsburgh and San Francisco.
- The New England Patriots have 37 postseason victories, the most in NFL history. Pittsburgh and Green Bay are second with 36 playoff wins all-time.
- The New England Patriots have earned seven No. 1 seeds, behind San Francisco (9) and Denver (8) since playoff seeding began in
- The Patriots have earned a first-round playoff bye an NFL-best 14 times since 1990. Pittsburgh and San Francisco are second with nine byes since 1990. New England is the only team in NFL history with nine straight first-round byes (2010-18).
- The Patriots have played in 59 postseason games, fourth-most in NFL history behind Dallas (64), Pittsburgh (63) and Green Bay (61). The Patriots need to play in one more postseason game in 2022 to become the fourth NFL team to play in 60 postseason games.
- The Patriots are second with 13 seasons of 12 wins since 1970, behind San Francisco's 14 seasons with 12 victories
- New England has won 13 games in a single season seven times in franchise history. Only San Francisco has more 13-win seasons
- The New England Patriots have won 14 or more games in a season five times, most in NFL history. San Francisco is second with four
- New England has 28 undefeated months since 2000, most in the NFL over that span. Green Bay is second with 20 undefeated months during that time.
- The Patriots have 35 winning seasons since 1970, second all-time behind Pittsburgh's 38



- The Patriots have 566 total victories, the fourth-most wins since 1960, behind the 578 wins by Pittsburgh, the 573 wins by Dallas and the 567 wins by Green Bay.
- New England (1,009) played their 1,000th game in franchise history (regular season and playoffs combined) against Cleveland on Nov. 14, 2021 and became the first original AFL team to play in 1,000 games.
- With rookie free agents DL DaMarcus Mitchell and DB Brenden Schooler making the initial 53-man roster in 2022, the Patriots have now had a rookie free agent make the opening day roster for 19 straight seasons, tied with Denver for the longest streak in the NFL
- The Patriots have finished in the top 10 for fewest points allowed in each of the last 10 seasons (2012-2021) to tie Tampa Bay, who became the last team to reach 10 straight seasons (1996-2005) for the fewest points allowed. The 2021 Patriots finished second in the NFL with 17.8 points allowed per game. Buffalo finished first with 17.0 points allowed per game.





The Patriots announced the return of the red throwback uniforms late in the spring. The team will wear the uniform vs. Detroit on Oct. 9 and vs. Buffalo on Dec. 1. The uniform's design, a red jersey with timeless blue and white stripes across the sleeves and white numbers outlined in blue, is based on the uniform worn from 1984-1992 and sporadically worn from 1994-2012 as an alternate uniform. In 2013, the NFL announced a rule mandating every club stick to one helmet all season. Unfortunately for the Patriots, this meant sidelining the throwback uniforms as the silver helmet with the modern-day logo did not feel right to blend with the classic throwback threads. In June of 2021, a memo was sent to teams announcing the approval of a second helmet for the following season. The rule change allowed the Patriots to complete the throwback uniforms with a white helmet, white face mask and the Pat the Patriot logo to officially revive the red throwback uniforms for the upcoming season. The announcement of the long-awaited revival included the original Delorean from the Back to the Future movie franchise and players repping the throwback threads. The social media posts instantly generated national attention as fans and media alike welcomed back the beloved red jerseys.



2022 TEAM NOTES

DAVID ANDREWS 60 JA'WHAUN BENTLEY 8 MAC JONES 10 DEVIN MCCOURTY 32 MATTHEW SLATER 18 DEATRICH WISE JR. 91

2022 TEAM CAPTAINS WERE ELECTED BY TEAMMATES

OFFENSE

· C David Andrews and QB Mac Jones

DEFENSE

DB Devin McCourty, LB Ja'Whaun Bentley and DL Deatrich Wise Jr.

SPECIAL TEAMS

WR Matthew Slater

DIFFERENT POSITIONS

The Patriots have nine players on the roster that have played different positions in during their career.

CHASEN HINES - Began his college career as a defensive lineman before be switched to the offensive line.

MARCUS JONES - Played defensive back and wide receiver in college.

JAKOBI MEYERS – Moved from a quarterback during his first year at North Carolina State to a wide receiver.

MIKE ONWENU – Onwenu began his collegiate career at Michigan as a defensive lineman before switching to offensive line following his freshman season.

DAMARCUS MITCHELL – Played linebacker and defensive end during his college career.

TY MONTGOMERY – Has played both running back and wide receiver in college and the NFL.

JABRILL PEPPERS – Played wide receiver, running back and defensive back in college.

RONNIE PERKINS – Perkins moved from a defensive lineman at Oklahoma to an NFL linebacker.

BRENDEN SCHOOLER - Played defensive back and wide receiver in college.

GONE AND BACK

26 players have had at least two stints with New England since 2000 (on the active roster with the Patriots for at least one game in each stint; on the active roster with another team for at least one game in between). The Patriots current roster has two such players returning for at least a second stint: Trent Brown and Brian Hoyer (3 stints).

PLAYERS WITH MULTIPLE STINTS IN NEW ENGLAND

Player	Years
Tully Banta-Cain	2003-06, 2009-10
Caleb Benenoch	2019, 2020
Martelllus Bennett	2016, 2017
LeGarrette Blount	2013, 2014-16
Brandon Bolden	2012-17, 2019-21
Deion Branch	2002-05, 2010-12
Chad Brown	2005, 2007
Trent Brown	2018, 2021-22
Andre Carter	
Patrick Chung	2009-12, 2014-19
Thomas Clayton	2010, 2010
Michael Cloud	2003, 2005
Jamie Collins	2013-16, 2019, 2021
Jonathan Freeny	2015-16, 2017
Brian Hoyer2	2009-11, 2017-18, 2020-22
Ted Karras	2016-19, 2021
Harvey Langi	2017, 2021
Steve Maneri	2010, 2014
Jordan Richards	2015-17, 2019
Mike Rivera	2012, 2012
Guss Scott	2005, 2006
Donté Stallworth	2007, 2012
Maugaula Tuitele	2000-01, 2002
Kyle Van Noy	2016-19, 2021
Ken Walter	2001-03, 2006
Ben Watson	2004-09, 2019

COLLEGE TEAMMATES REUNITING

The Patriots drafted two players from Alabama (QB Mac Jones and DL Christian Barmore) with their first two picks and drafted two players from Oklahoma with their next two picks (LB Ronnie Perkins and RB Rhamondre Stevenson) in the 2021 NFL Draft. Since 1970, the only other team to have two picks from one school followed by their next two picks from one school was the 1992 Los Angeles Rams who drafted DE Sean Gilbert (Pittsburgh) in the first round followed by DB Steve Israel (Pittsburgh) in the second round and then used two third-round picks for DL Marc Boutte (LSU) and WR Todd Kinchen (LSU).

KEEPING UP WITH THE JONES'

The Patriots have four players with the last name Jones with QB Mac Jones, DB Jonathan Jones, DB Jack Jones and DB Marcus Jones.

It is the second time in team history that the team has had four players with the same last name. In 2000, the Patriots had four players with the last name Johnson with LB Ted Johnson, LB Olrick Johnson, P Lee Johnson and NT Garrett Johnson.



PATRIOTS CLAIM 12 STRAIGHT WINS OVER THE JETS

The Patriots secured a 54-13 victory over the Jets in Week 7 of the 2021 regular season to mark their 12th straight win over the New York Jets.

PATRIOTS LONGEST WINNING STREAKS

Win Streak	Opponent	Date Begun	Date Ended
15	Buffalo Bills	12/27/03	12/26/10
12	New York Jets	11/27/16	current
11	Buffalo Bills	01/02/83	12/20/87
10	San Diego Chargers	12/02/73	10/14/01

LONGEST CURRENT NFL WINNING STREAKS

Team	Opponent	Win Streak
Kansas City Chiefs	Denver Broncos	13
New England Patriots	New York Jets	12
Philadelphia Eagles	New York Jets	12

LONGEST NFL WINNING STREAKS

Team	Opponent	Win Streak (Dates)
Miami Dolphins	Buffalo Bills	20 (1970-79)
San Francisco 49ers	St. Louis Rams	17 (1990-98)
Washington	Detroit Lions	16 (1968-97)
New England Patriots	Buffalo Bills	15 (2003-10)
San Francisco 49ers	Arizona Cardinals	15 (1990-98)

PATRIOTS DEFENSE PRODUCES FOUR INTERCEPTIONS; END FIRST TWO JETS DRIVES WITH INTERCEPTIONS

The Patriots had four interceptions against the Jets (9/19/21), the most picks in a single game since they had four at Cincinnati on Dec. 15, 2019. The Patriots ended the first two Jets drives with interceptions from CB J.C. Jackson and DB Adrian Phillips, leading to 10 points. Jackson added a second interception in the second quarter, and Devin McCourty had a pick in the third quarter. The Patriots had their second game in 2021 with four picks in the 25-0 shutout win at Atlanta on Nov. 18.

PATRIOTS SCORE 50

The Patriots finished with 54 points against the New York Jets on Oct. 24, 2021 and 50 points against Jacksonville on Jan. 2. The Patriots have scored 50 points 10 times under Bill Belichick The 54 points are the 7th most points scored in team history. It is the third time in team history that the Patriots have had a season with two games scoring at least 50 points. They also scored 50 points in two games in 2007 and 2012.

PATRIOTS SCORE 50 AGAINST THE JETS FOR THE THIRD TIME IN TEAM HISTORY

The 50-point output marks the third 50-point game the Patriots have produced against the Jets. The Patriots scored a 56-3 win vs. the Jets on Sept. 9, 1979 and a 55-21 victory vs. the Jets on Oct. 29, 1978.

PATRIOTS EXPLODE FOR 31 POINTS IN THE FIRST HALF

The Patriots scored 31 points in the first half against the Jets (10/24). It is the 12th time in team history that they have had a 30-point first half, the 10th time under Bill Belichick and the first since a 30-13 halftime lead in a 36-20 win at New Orleans on Sept. 17, 2017.

PATRIOTS TIE TEAM RECORD WITH FOUR RUSHING TDS

The Patriots tied a team record with four rushing touchdowns in the wins vs. N.Y. Jets (10/24) and vs. Jacksonville (01/02). The Patriots have had four rushing touchdowns in a game 11 times overall. They have accomplished the mark four times against the Jets – Sept. 8, 1963, Oct. 18, 1976, Oct. 29, 1978 and Oct. 24, 2021.

PATRIOTS OFFENSE PRODUCES 32 FIRST DOWNS

The Patriots offense produced 32 first downs in the win against the New York Jets (10/24) and in the win vs. Jacksonville (01/02), the 13th time in team history that they have had at least 32 first downs. It is the most since tying a team record with 35 first downs in the win vs. Jacksonville on Sept. 27, 2015.

PATRIOTS OFFENSE GAINS 551 TOTAL YARDS

The Patriots offense generated 551 total yards against the New York Jets (10/24), the 7th highest total in team history and the most since 555 total yards at New Orleans on Sept. 17, 2017.

MOST TOTAL NET YARDS/GAME

551	vs. N.Y. Jets. Oct. 24, 2021
555	at New Orleans, Sept. 17, 2017
580	at Buffalo, Sept. 30, 2012
597	vs. N.Y. Jets, Sept. 9, 1979
610	vs. Pittsburgh, Nov. 3, 2013
619	vs. Tennessee, Oct. 18, 2009
622	at Miami, Sept. 12, 2011

RECEIVERS COMPLETED THREE PASSES IN 2021

Kendrick Bourne's 25-yard touchdown pass to Nelson Agholor against the Jets on Oct. 24 was the third pass completion by a Patriots wide receiver in 2021. Jakobi Meyers completed two passes vs. Tampa Bay on Oct. 3. The 2020 Patriots had four completions by wide receivers. The most passes completed by a New England team by non-quarterbacks was seven in 1981

PATRIOTS 2ND IN THE NFL WITH 23 INTERCEPTIONS

The Patriots finished second to Dallas (26) in 2021 with 23 interceptions. In 2020, the Patriots tied for the NFL lead with Miami, New Orleans and Pittsburgh with 18 interceptions. The 2019 New England team led the NFL with 25 interceptions. Two teams have led the NFL in interceptions in three or more straight seasons: Kansas City (5 straight – 1966-70) and the New York Giants (3 straight – 1937-39). Overall, the Patriots have led the NFL in interceptions four times (2003, 2010, 2019 and 2020).

LOCKDOWN DEFENSE

The 2021 Patriots defense finished 4th in the NFL. Under Bill Belichick, the Patriots have had a defense finish in the top 10 nine times, including the 2019 defense that finished first in the NFL.

PATRIOTS PLAY 1,000 GAME

New England (1,009) played their 1,000th game in franchise history against Cleveland on Nov. 14, 2021 to become the first original AFL team to play in 1,000 games.

THIRD HIGHEST COMPLETION PERCENTAGE

QB Mac Jones (19-of-23) and QB Brian Hoyer (3-for-3) combined to go 22-for-26 for an 84.6 completion percentage in the 45-7 win against the Cleveland Browns on Nov. 14. Jones was 22-of-26 in the Atlanta game for an 84.6 completion percentage to tie for the third-best completion percentage games in team history.

HIGHEST COMPLETION PERCENTAGE IN TEAM HISTORY/GAME

Date	Completion Percentage
Dec. 27, 2009 vs. Jacksonville	88.5 (23-of-26)
Oct. 26, 2014 vs. Chicago	86.8 (33-of-38)
Nov. 14, 2021 vs. Cleveland	84.6 (22-of-26)
Nov. 18, 2021 at Atlanta	84.6 (22-of-26)
Nov. 3, 2002 at Buffalo	84.6 (22-of-26)



SCORING OUTPUT

The Patriots scored 54 points vs. the New York Jets (10/24) and then in their next home game scored 45 points against Cleveland (11/14) for a total of 99 points. It is the second highest output in back-to-back home games in team history to the 101 points following 59 points in the win vs. Indianapolis on Nov. 18, 2012 followed by 42 points in the win vs. Houston on Dec. 10, 2012.

PATRIOTS SCORE ON A 99-YARD DRIVE IN SECOND QUAR-TER; THIRD DRIVE OF 99 YARDS SINCE 2000

The Patriots capped an 11-play 99-yard drive with a 23-yard touch-down pass from QB Mac Jones to WR Kendrick Bourne against Cleveland on Nov. 14, 2021. It was the first 99-yard drive for New England since a 10-play, 99-yard drive that was culminated by a 10-yard touchdown pass from Tom Brady to Rob Gronkowski vs. San Diego on Sept. 18, 2011. Since 2000, the Patriots have now had three drives of 99 yards. Brady completed a 99-yard touchdown pass to WR Wes Welker at Miami on Sept. 12, 2011. Those are the only 99-yard drive for the Patriots since 1980.

SUNDAY DRIVES

The Patriots offense had three 90-yard drives that resulted in touchdowns against Cleveland on Nov. 14, 2021. The Patriots had an 11-play, 99-yard drive in the second quarter that resulted in a touchdown, an 8-play, 92-yard scoring drive and a 6-play, 95-yard scoring drive. It is the only time in the Bill Belichick era that the team has had three 90-play drives in a game.

THE PATRIOTS SCORED ON EIGHT OF THEIR NINE DRIVES

The Patriots scored on eight of their first nine offensive drives vs. Jacksonville (01/02) - (the 10th possession was a victory formation kneel down). The Patriots also scored on all but one drive (9-of-10) vs. the New York Jets on Oct. 24 and vs. Cleveland on Nov. 14 (7-of-8).

THURSDAY NIGHT DOMINATION

PATRIOTS RETURN THIRD PICK FOR A TOUCHDOWN OF THE 2021 SEASON

LB Kyle Van Noy's 35-yard interception return for a touchdown in the fourth quarter at Atlanta on Thursday Night Football (11/18) was the third touchdown return off an interception in 2021.

PATRIOTS PICK OFF ALL THREE FALCONS QUARTERBACKS

The Patriots picked off all three Falcons quarterbacks (Matt Ryan, Josh Rosen and Feleipe Franks) vs. Atlanta (11/18). It was the first time three quarterbacks threw picks in the same game since Jim Harbaugh, Ryan Leaf and Moses Moreno did it for the Chargers in a 17-7 loss to the Dolphins on Nov. 12, 2000.

PATRIOTS INTERCEPT THREE DIFFERENT QBS IN THE SAME QUARTER

The Patriots intercepted three different Atlanta quarterbacks in the fourth quarter. They are the first team to intercept three different quarterbacks in the same quarter since Chicago picked off Tampa Bay's Craig Erickson, Steve DeBerg and Casey Weldon in the fourth quarter on Sept. 26, 1993.

PATRIOTS DEFENSE HOLDS ATLANTA TO 40 YARDS RUSHING

The Patriots defense held the Falcons to just 40 yards rushing. It is the lowest since holding the New York Jets to just 36 yards rushing on Sept. 22, 2019. Overall, it is the 15th time under Bill Belichick that the Patriots held a team to 40 yards rushing or less.

PATRIOTS EARN 30TH SHUTOUT IN TEAM HISTORY, 13TH UNDER BELICHICK

The Patriots earned their 30th shutout in franchise history and 13th under Bill Belichick with the 25-0 victory over the Atlanta Falcons (11/18). It was the Patriots' first shutout since a 45-0 win at Los Angeles Chargers on Dec. 6, 2020.

PATRIOTS HAVE 15 WINNING STREAKS OF 6 OR MORE GAMES SINCE 2001

The Patriots won their seventh game in a row at Buffalo (12/6) and now have 15 winning streaks of six or more games in a season since 2001, the most in the NFL.

Team	Winning Streaks of at least 6 games
New England	15
Green Bay	8
Indianapolis	7
New Orleans	7
Philadelphia	6
Pittsburgh	6

GETTING DEFENSIVE

The 2021 Patriots finished second in the NFL, allowing 17.8 points per game. Since 2001, the Patriots have recorded 14 seasons of 20.0 points allowed or fewer, tied with Baltimore for the most in the NFL.

SEASONS ALLOWING 20 POINTS PER GAME OR FEWER SINCE 2001

Team	Seasons	Years
New England	14	2001, 03-04, 06-10, 14-17, 19, 21
Baltimore	14	2001, 03-06, 08-11, 14, 17-20
Pittsburgh	13	2001, 04-08, 10-12, 15, 17, 20
Denver	9	2003-06, 12, 15-16, 19, 21
Miami	8	2001-03, 05-06, 08, 11-12
Chicago	8	2001, 2005-06, 10, 12, 17-19
Seattle	8	2005, 07, 11-16
Jacksonville	8	2001-02, 04-07, 17-18

PATRIOTS RUSH FOR 200 YARDS FOR 17TH TIME UNDER BELICHICK

The Patriots rushed for over 200 yards for the first time in 2021 and for the 17th time in a single game under Bill Belichick. The Patriots rushed 46 times for 222 yards against the Bills (12/6/21). The Patriots have rushed for over 200 yards seven times against Buffalo under Belichick.

2021 HONORS

AFC SPECIAL TEAMS PLAYER OF THE WEEK

K Nick Folk in Week 5 at Houston

AFC DEFENSIVE PLAYER OF THE WEEK

DB Adrian Phillips in Week 8 at LA Chargers

AFC DEFENSIVE PLAYER OF THE MONTH

CB J.C. Jackson for the month of November

OFFENSIVE ROOKIE OF THE MONTH

QB Mac Jones for the month of November

ARCHIVED TEAM NOTES

TWO DECADES OF DOMINANCE

The Patriots finished the 2010s with 125 regular season and 16 postseason wins (141 total), the most ever in a single decade.

TEAMS OF THE DECADES

Team	Years	Reg. Season	Postseaso	n Total
New England	2010-19	125-35 (.781)	16-7 (.696)	141-42 (.770)
New England	2000-09	112-48 (.700)	14-4 (.778)	126-52 (.708)
Indianapolis	2000-09	115-45 (.719)	9-8 (.529)	124-53 (.701)
San Francisco	1990-99	113-47 (.706)	9-7 (.563)	122-54 (.693)

TRIUMPH IN THE 2000S

The Patriots record of 284-112 (.717) since Bill Belichick became head coach in 2000 is the best in the NFL over that span.

BEST RECORDS SINCE 2000 (INCLUDING POSTSEASON)

Team	W	L	T	Pct.
New England	284	112	0	.717
Pittsburgh	242	136	3	.639
Green Bay	237	144	2	.621
Indianapolis	230	150	1	.605
Baltimore	226	155	0	.593

AFC EAST SUPREMACY

The New England Patriots own a 97-32 (.752) record in regular season AFC East games since the beginning of the 2001 season, compiling the best intra-division record of any team in the NFL.

NFL'S TOP DIVISIONAL RECORDS SINCE 2001

Team	W	L	T	Pct.
New England	97	32	0	.752
Pittsburgh	91	39	1	.698
Green Bay	87	40	2	.682
Indianapolis	86	42	1	.671

AFC EAST DIVISIONAL RECORDS SINCE 2001

Team	W	L	T	Pct.	Div. Titles	Years
New England	97	32	0	.752	17	2001, 03-07, 09-19
Miami	57	72	0	.442	1	2008
Buffalo	54	74	0	.422	2	2020-21
N.Y. Jets	50	78	0	.391	1	2002

The New England Patriots have won 16 division titles and have 17 playoff berths since realignment in 2002, most in the NFL.

MOST DIVISION TITLES SINCE 2002 REALIGNMENT

	Division Titles	
•	12	
Indianapolis	9	14
	9	
Pittsburgh	9	13
Philadelphia	8	12
Kansas Čitv	8	11

MOST DIVISION TITLES IN A DECADE

The New England Patriots won 10 division titles in the 2010s, the most ever by a team in a single decade. The Patriots also won 11 straight division crowns overall from 2009-19, an NFL record.

MOST DIVISION TITLES IN A DECADE

Team	Decade	Division Titles
New England	2010-19	10
Minnesota	1970-79	8
New England	2000-09	7
San Francisco	1980-89	7
Dallas	1970-79	7
L.A. Rams	1970-79	7
Pittsburgh	1970-79	7
Cleveland	1950-58	7

ALL-TIME WINNING SEASONS

The Patriots have 35 seasons since the 1970 merger in which the team has finished above .500, second only to the Pittsburgh Steelers (38). New England also had 19 consecutive winning seasons from 2001-19, the second longest streak in NFL history.

MOST WINNING SEASONS SINCE THE 1970 MERGER

Team	Seasons
Pittsburgh	38
New England	35
Dallas	34
Miami	32
Minnesota	31
Denver	29

MOST WINNING SEASONS SINCE 2001

Team	Seasons
New England	20
Green Bay	16
Pittsburgh	16
Indianapolis	15
Seattle	15
Baltimore	14
Philadelphia	14

MOST CONSECUTIVE SEASONS AT .500

MOST CONSECUTIVE SEASONS WITH A .500 RECORD OR BETTER

Team	Seasons	Consecutive Seasons
Dallas	1965-85	21
New England	2001-19	19
Pittsburgh	2004-present	18
Cleveland	1957-73	17

17 STRAIGHT 10-WIN SEASONS

New England reached at least 10 regular season wins for 17 consecutive seasons (2003-19), most in the NFL since the 1970 merger.

MOST CONSECUTIVE 10-WIN SEASONS

Team	Years	Consec. Seasons w/10+ Wins
New England	2003-19	17
San Francisco	1983-18	16
Indianapolis	2002-10	9
Kansas City	2015-21	7
Dallas	1975-81	7

MOST 11-WIN SEASONS

The Patriots have won 11 games 21 times in team history, including an NFL record 10 consecutive seasons from 2010-19. The Patriots have had 11 or more wins 17 times in Robert Kraft's 28 seasons of ownership after having only four 11-win seasons prior to Kraft purchasing the team (1976, '78, '85 & '86).

MOST 11-WIN SEASONS SINCE 1970 MERGER

Team	11+ Win Seasons
New Engla	and 21
Pittsburgh	18
Dallas	18
San Franci	sco16
Denver	15

TEN STRAIGHT 11-WIN SEASONS

MOST CONSECUTIVE 11-WIN SEASONS

Team	Years	Consec. Seasons w/11+ Wins
New England	. 2010-19 .	10
Indianapolis	.2003-09	7
Dallas	1976-81	6
San Francisco	. 1994-98	5

SEASONS WITH A DOZEN W'S

The Patriots have 13 seasons of 12 or more wins since 1970, including an NFL-record of eight straight 12-win seasons from 2010-17.

MOST 12-WIN SEASONS SINCE 1970 MERGER

Team	12+ Win Seasons
San Francisco	14
New England	13
Dallas	13
Denver	11
Pittsburgh	11

FLOATING ABOVE .500

Since 2001, the New England Patriots have held a record below .500 for only 30 weeks, fewest in the NFL over that span.

FEWEST WEEKS UNDER .500 SINCE 2001

Team	Weeks Under .500
New England	30
Pittsburgh	66
Baltimore	69
Green Bay	72
Denver	94

MOST WINS AMONG ORIGINAL AFL TEAMS

The Patriots have the most overall wins among the original eight AFL teams.

OVERALL VICTORY TOTAL OF ORIGINAL AFL TEAMS (INCLUDING PLAYOFFS)

Team	W	L	T
New England	566	434	9
Kansas City	525	451	12
Denver	518	464	10
Las Vegas	516	468	11
L.A. Chargers	481	488	11
Tennessee	480	504	6
Buffalo	467	511	8
N.Y. Jets	426	541	8

TOP 4 IN WINS SINCE 1960

Since the Patriots franchise began play in 1960, they have the fourth-most wins

MOST WINS IN PRO FOOTBALL SINCE 1960 (INCLUDING PLAYOFFS)

Team	W	L	T
Pittsburgh Steelers	578	421	11
Dallas Cowboys	573	433	6
Green Bay Packers	567	422	15
New England Patriots	566	434	9

NFL'S BEST AT HOME

Since Gillette Stadium opened in 2002, the Patriots own the NFL's best home record. The Patriots hold a 130-31 (.807) record at home in regular season games and a 149-35 (.810) record including playoffs. The Patriots are an NFL-best 193-59 at home since 1994, the year Robert Kraft purchased the team.

BEST HOME RECORDS SINCE 2002

(INCLUDING PLAYOFFS)

Team	W	L	T	Pct
New England	149	35	0	.810
Green Bay	123	49	2	.713
Pittsburgh	122	49	2	.711
Seattle	120	53	0	.694

ROAD WARRIORS

Since the start of the 1994 season when Robert Kraft purchased the team, the Patriots have the best regular season road record in the NFL. New England has finished undefeated on the road twice (2007 and 2016).

BEST ROAD RECORDS SINCE 1994

Team	W	L	T	Pct
New England	138	87	0	.613
Pittsburgh	124	100	1	.553
Green Bay	117	109	0	.518
New Orleans	116	110	0	.513
Indianapolis	115	109	1	.513

WINNING THE CLOSE ONES

Since 2001, New England owns the NFL's best record (including postseason) in games decided by three points or fewer. New England is 7-2 in those close games in the playoffs.

BEST RECORD IN GAMES DECIDED BY 3 POINTS OR FEWER SINCE 2001 (INCLUDING PLAYOFFS)

Team	W	L	T	Win Pct
New England	46	22	0	.676
Indianapolis	50	31	1	.613
Las Vegas	45	35	0	.563
Pittsburgh	49	38	3	.561
Tennessee	52	41	0	.559
N.Y. Jets	38	30	0	.559
Seattle	47	39	1	.546

INTER-CONFERENCE RECORD

The New England Patriots own a 61-20 (.753) record vs. NFC teams since realignment in 2002, the best inter-conference record in the NFL during that time.

NFL'S BEST INTER-CONFERENCE RECORD SINCE 2002

Team	W	L	T	Pct.
New England	61	20	0	.753
Pittsburgh	53	26	2	.667
Indianapolis	51	30	0	.630
Baltimore	50	31	0	.617

MODEL OF CONSISTENCY

The New England Patriots have had only one head coach since 2000, showing a level of stability unparalleled in the AFC East.

HEAD COACHES IN AFC EAST SINCE 2000

Team	Head Coaches
New England	1
N.Y. Jets	
Buffalo	10
Miami	11

DECADES OF VICTORY

The Patriots own nine of the ten highest winning percentages in any 10 consecutive seasons since 1970.

HIGHEST WINNING PERCENTAGE IN 10 CONSECUTIVE SEASONS (SINCE 1970)

Winning Percentage	Team	Years
.788	Patriots	2003-12
.788	Patriots	2007-16
.781	Patriots	2010-19
.775	Patriots	2004-13
.775	Patriots	2006-15
.769	Patriots	2002-11
.769	Patriots	2008-17
.769	Patriots	2009-18
.769	49ers	1989-98
.763	Patriots	2005-14

OFFENSE

PUT A RUSH ON THAT

The Patriots have had a strong running game in two consecutive seasons. The Patriots finished fourth in the NFL with 2,346 rushing yards in 2020, the fourth-highest single-season rushing total in team history. The 2021 Patriots finished 8th in rushing with 2,151 yards.

MOST RUSHING YARDS IN A SEASON IN PATRIOTS HISTORY

Season	Attempts	Yards	Average/Gm
1978	671	3,165	197.8
1976	591	2,948	184.3
1983	538	2,605	162.8
2020	502	2,346	146.6
1985	565	2,331	145.7
1977	603	2.303	164.5



20 AND 20

The Patriots scored 20 touchdowns in back-to-back seasons for the first time in team history with 20 in 2020 and 24 in 2021. The 24 rushing touchdowns were second in 2021 to the 25 by Philadelphia.

MOST RUSHING TDS IN A SEASON IN TEAM HISTORY

Season	Rush TDs
1978	30
2012	25
2021	24
1976	24
1981	23
2008	21
1974	21
2020	20
2006	20

PENALTY-FREE FOOTBALL

The Patriots committed an NFL-low 62 penalties in 2020, tied for sixth-fewest in a 16-game season.

FEWEST PENALTIES IN A 16-GAME SEASON

Season	Team	Penalties
2012	Atlanta Falcons	55
2008	New England Patriots	57
2010	Atlanta Falcons	58
2007	Seattle Seahawks	59
1992	New Orleans Saints	60
2020	New England Patriots	62
2001	New York Jets	62
1991	Miami Dolphins	62

400-POINT SEASONS

The Patriots set an NFL record with 13 straight seasons of at least 400 total points (2007-19). The Chargers previously held the record by scoring at least 400 points in eight consecutive seasons from 2004-11.

PROTECTING THE BALL

Since 2008, the Patriots are second to Green Bay with 89 regular season games without turning the ball over. The Patriots are 78-11 in those games.

ZERO TURNOVER GAMES (SINCE 2008)

Green Bay	90
New England	89
Kansas City	75
Seattle	72
Indianapolis	67
San Francisco	64

BALL SECURITY PAYS OFF

Since 2001, the Patriots are an NFL-best 153-28 when not throwing an interception.

ZERO INT GAMES

Team	Games with No Ints	W-L-T	Win Pct.
New England	181	153-28-0	845
Green Bay	170	139-29-2.	824
Kansas City	167	. 116-51-0	695
Seattle	162	. 115-46-1	713
Jacksonville	154	85-69-0	552

RUSH TO VICTORY

Since 2000, New England is 57-6 in the regular season when a Patriot reaches 100 yards rushing. The only losses during the Bill Belichick era came in a 29-28 loss at Miami (12/20/04) when Corey Dillon rushed for 121 yards, at Kansas City (10/05/20) when Damien Harris had 100 yards rushing in a 26-10 loss, a 24-21 defeat at Buffalo (11/01/20) when Harris had 102 yards rushing vs. Miami (9/12/21) when Harris had 100 yards, vs. Dallas (10/17/21) when Harris had 101 yards, and vs. Buffalo (12/26) when Harris had 103 yards.

2 PLAYERS WITH 2

The Patriots have had three games in their history where two different running backs scored two rushing touchdowns each in a single game with two players doing so in 2021.

Patriots vs. Jaguars on Jan. 2, 2022

Damien Harris with two rushing touchdowns Rhamondre Stevenson with two rushing touchdowns

Patriots vs. Jets on Oct. 24, 2021

Damien Harris with two rushing touchdowns J.J. Taylor with two rushing touchdowns

Patriots vs. Jets on Oct. 29, 1978

Horace Ivory with two rushing touchdowns James McAlister with two rushing touchdowns

DEFENSE

FORCING THE ISSUE

The Patriots lead the NFL with a plus-232 turnover margin since 1994.

NFL TURNOVER MARGIN SINCE 1994

New England	+232
Kansas City	
Green Bay	+128

LIMITING OFFENSES

The 2021 New England Patriots finished 2nd in the NFL for fewest points allowed with 17.8 points allowed per game. The Patriots have finished in the top 10 in fewest points allowed in each of the last 10 seasons, which is the longest current streak. The last team to do that in 10 consecutive seasons was Tampa Bay (10 straight from 1996 to 2005).

SPECIAL TEAMS

BLOCKED KICKS SINCE 2014

The Patriots are second to Philadelphia for the NFL lead with 20 blocked kicks since 2014.

Philadelphia	21
New England	20 (9 FGs, 3 XPs & 8 Punts)
Denver	19
Miami	17
Baltimore	16





REGULAR SEASON HOME RECORD SINCE 2002

Team	W	L	T	Pct.
New England	130	31	0	.807
Green Bay	116	42	2	.731
Baltimore	116	45	0	.720
Pittsburgh	115	44	2	.720
Indianapolis	110	51	0	.683

HOME PLAYOFF RECORD SINCE 2002

Team	W	L	Pct.
Seattle	10	2	.833
San Francisco	5	1	.833
New England	19	4	.826
Indianapolis	8	3	.727
New Orleans	7	3	.700

HOME RECORD SINCE 2002 (INCLUDING PLAYOFFS)

Team	W	L	T	Pct.
New England	149	35	0	.810
Green Bay	123	49	2	.713
Pittsburgh	122	49	2	.711
Baltimore	118	49	0	.707
Seattle	119	53	0	.692
Indianapolis	118	54	0	.686

HOME RECORD AFTER HALLOWEEN SINCE 2002 (INCLUDING PLAYOFFS)

Team	W	L	T	Pct.
New England	86	21	0	.804
Pittsburgh	72	28	2	.716
Baltimore	72	29	0	.713
Indianapolis	72	30	0	.706
Spattle	73	32	Ω	695

HOME RECORD VS. NFC SINCE 2002

Team	W	L	T	Pct.
Pittsburgh	31	8	2	.780
Baltimore	31	10	0	.756
New England	30	11	0	.732
Kansas City	30	11	0	.732

HOME RECORD VS. DIVISIONAL OPPONENTS SINCE 2002

Team	W	L	T	Pct.
New England	49	11	0	.817
Indianapolis	46	14	0	.767
Pittsburgh	45	15	0	.750
Green Bay	43	15	2	.733
Seattle	41	19	0	.683
Baltimore	40	20	0	.667

POINT DIFFERENTIAL AT HOME SINCE 2002 (INCLUDING PLAYOFFS)

Team	Point Differential
New England	1,953
Green Bay	1,320
Baltimore	1,227
Pittsburgh	1,137
Seattle	1.134

POINTS ALLOWED PER GAME AT HOME SINCE 2002 (INCLUDING PLAYOFFS)

Team	Point Average
Baltimore	17.4
New England	17.7
Seattle	19.2
Pittsburgh	19.2
Green Bay	19.4
Philadelphia	19.9

POINTS SCORED PER GAME AT HOME SINCE 2002 (INCLUDING PLAYOFFS)

Team	Point Average
New England	27.5
New Orleans	26.4
Green Bay	25.8
Indianapolis	24.8
Los Angeles Chargers	24.6



TEAM

2

The Patriots have two Cliff Harris Award winners on the roster with DB Kyle Dugger (2019) and DL Sam Roberts (2021). The award is given to the best defensive player from a small school and is named after Dallas Pro Football Hall of Famer Cliff Harris. The Patriots are the third team to have at least two Cliff Harris Award winners on the same team since the award was first handed out in 2013, joining the 2021 Chicago Bears with DB Marqui Christian (2015) and DB Michael Joseph (2017) and the 2020 New York Jets with DB Marqui Christian (2015), DB Corey Ballentine (2018) and DB Pierre Desir (2013).

2

The Patriots play two opponents in 2022 whose head coaches were drafted by New England - Kliff Kingsbury (6th round pick in 2002) at Arizona on Dec. 12 and Kevin O'Connell (3rd round pick in 2008) at Minnesota on Nov. 24. The last team to face two drafted players as a head coach was Chicago in 2014 (Jim Harbaugh and Ron Rivera).

4

The 2022 Patriots have a stretch of four straight primetime games for the first time in team history. In 2007, the Patriots had three straight primetime games. New England will be just the third team since 2000 to play four consecutive primetime games, joining the 2017 Pittsburgh Steelers and the 2016 Dallas Cowboys.

6

The Patriots will play on Thanksgiving for the sixth time in team history when they travel to play at Minnesota on Nov. 24.

10

The Patriots have finished in the top 10 in fewest points allowed in each of the last 10 seasons, which is the longest current streak in the NFL. The last team to do that in 10 consecutive seasons was Tampa Bay (10 straight from 1996 to 2005).

19

The Patriots have had a rookie free agent make the team for 19 straight seasons with DL DaMarcus Mitchell and DB Brenden Schooler making the initial 53-man roster in 2022.

19

Mac Jones completed 19 straight passes vs. Tampa Bay on Oct. 3, 2021, tying Tom Brady for the longest streak in Patriots history.

19

The Patriots went 19 straight seasons (2001-19) without being swept in a series by a division opponent, the longest such streak since the 1970 NFL merger.

36

K Nick Folk finished tied for second in the NFL with 36 field goals in 2021 and set a single-season personal high. He had 33 field goals in 2013 with the NY Jets.

36

Folk set a franchise-record with 36 straight field goals, tied for the sixth longest in NFL history.

51

Folk's 51-yard field goal at N.Y. Jets (11/09/20) and his 50-yarder vs. Arizona (11/29/20) are the longest game-winning field goals as time expired in Patriots history. The previous long was 48 yards by Adam Vinatieri in Super Bowl XXXVI vs. the Rams.

70

Mac Jones became the first NFL quarterback to start his career with two straight 70-plus completion percentage games (74.4) and (73.3).

106-3

The Patriots are 106-3 all-time at Gillette Stadium in the regular season when leading at halftime.

2,505

The Patriots have 2,504 total touchdowns since 1960, the fourthmost in the NFL since 1960, behind the L.A. Chargers (2,511), Green Bay (2,514) and Dallas (2,541).

ROBERT KRAFT

6

The number of Super Bowl championships the Patriots have won since Robert Kraft purchased the team in 1994, twice as many as any other team. In the 56-year history of the Super Bowl, no franchise has won more than six.

10

The number of conference championships the Patriots have won since Robert Kraft purchased the team in 1994, the NFL record for most conference championships as an owner.

19

The number of division championships won by the Patriots since Kraft purchased the team in 1994.

22

The number of playoff berths earned by the Patriots in the 28 seasons since Robert Kraft purchased the team.

49

The number of playoff games the Patriots have appeared in since 1994, the most in the NFL. Green Bay is second with 41.

341

The number of games the Patriots have won, including playoffs, since Robert Kraft purchased the franchise in 1994. Prior to Kraft's ownership, the team had won 225 total games in its entire 34-year history from 1960-93.

BILL BELICHICK

3

Bill Belichick's 321 wins (regular season and playoffs combined) rank third among all-time NFL head coaches, behind Don Shula (347) and George Halas (324).

4

Belichick is the first head coach to lead his team to four 500-point seasons (2007, 10-12).

6

Belichick has won six Super Bowls as a head coach, the most Super Bowl wins by a head coach in NFL history.

7

The number of 13-win seasons by Bill Belichick, the most among all NFL coaches.

9

Belichick has the most conference championships by a head coach with nine

12

Super Bowl LIII was Belichick's 12th Super Bowl overall, including nine as a head coach and three as an assistant coach.

19

Bill Belichick led the Patriots to 19-straight seasons with a winning record (2001-19), second all-time behind Tom Landry, whose Dallas Cowboys accomplished the feat 20 straight seasons from 1966-85.

31


Bill Belichick has the most postseason victories by an NFL coach with 31. Tom Landry is second with 20 postseason wins.

50

Bill Belichick has won at least one game in 50 different stadiums, including the postseason. The only two current stadiums where he hasn't recorded a win are Allegiant Stadium and U.S. Bank Stadium, which are both on the 2022 schedule.



BILL BELICHICK NEWS 8 NOTES



BELICHICK BY THE NUMBERS

48TH COACHING SEASON 48TH NFL SEASON
23RD SEASON AS PATRIOTS HEAD COACH
28TH HEAD COACHING SEASON

SUPER BOWL WINS (8):

'86 | '90 | '01 | '03 | '04 | '14 | '16 | '18

CONFERENCE TITLES (12):

'86 | '90 | '96 | '01 | '03 | '04 | '07 | '11 | '14 | '16 | '17 | '18

DIVISION TITLES (24):

'75 | '78 | '86 | '89 | '90 | '96 | '98 | '01 | '03 | '04 | '05 | '06 | '07 | '09 | '10 | '11 | '12 | '13 | '14 | '15 | '16 | '17 | '18 | '19

CAREER RECORD: **321-157** (.**672**)
REGULAR SEASON: **290-144** (.**668**)
POSTSEASON: **31-13** (.**705**)
PATRIOTS RECORD: **284-112** (.**717**)

Bill Belichick is the only head coach in NFL history to win six Super Bowl titles. He won more games overall (141) during a 10-year stretch (2010-19) than any other coach in NFL history. In 2007, Belichick led the Patriots to the fourth undefeated and untied regular season in NFL history and the first since the NFL established a 16-game schedule in 1978. His 48 consecutive years as an NFL coach are most in NFL history. The only other NFL coaches with at least 40 consecutive NFL coaching seasons are Dick LeBeau (45) and Tom Moore (41).



- Bill Belichick has an NFL-best six Super Bowl championships as a head coach, joining George Halas and Curly Lambeau as the only NFL coaches with six championships since the league began postseason play in 1933.
- Belichick is third all-time with 290 career regular season wins, behind Don Shula (328) and George Halas (318).
- Belichick has 321 total victories (regular season and playoffs combined), third all-time behind Don Shula (347) and George Halas (324).
- Belichick's 17 division titles are the most by a head coach in NFL history. Don Shula and Tom Landry are tied for second with 13.
- Belichick owns the NFL record with 17 seasons of 11 wins in the regular season. Don Shula and Andy Reid are second with 13.
- Belichick has the NFL record with 13 seasons with 12 regular season victories. Don Shula is second with eight.
- Belichick is in his 23rd season as the head coach of the New England Patriots to tie Chuck Noll (23 with Pittsburgh) and Steve Owen (23 with N.Y. Giants) for the fourth-longest tenure with one team as a head coach

BELICHICK POINTS OF INTEREST

- Belichick is the only head coach in NFL history with seven seasons of 13-plus wins. George Seifert is second with four 13-win seasons.
- Belichick has five 14-win seasons. George Seifert is second with three 14-win seasons.
- Belichick has led his teams to 19 postseason berths as a head coach, tied with Don Shula for the most among NFL head coaches all-time.
 He needs to lead his team to a postseason berth in 2022 to break the tie for the most postseason berths by a head coach in NFL history.
- The 2022 season is Belichick's 48th consecutive NFL season as a coach, the most consecutive coaching seasons in NFL history.
- Belichick has 254 regular season wins with the Patriots and moved past Tom Landry (250), behind Don Shula (257) and George Halas (318). He is the fourth coach with at least 250 career regular season wins with one team.
- Belichick has coached teams that have won in 50 different stadiums, the only coach to reach that mark. The only two stadiums where he hasn't recorded a win are Allegiant Stadium in Las Vegas and U.S. Bank Stadium in Minnesota - both of which are on the 2022 schedule.

ACCOMPLISHMENTS

- Belichick (478 games) coached in his 455th game at the L.A. Chargers (12/06/20), moving past Tom Landry for the third-most games coached, behind the 526 by Don Shula and the 506 by George Halas.
- Belichick has 21 winning seasons, behind George Halas (34) and Don Shula (27) and Curly Lambeau (27).
- Belichick is in his 28th season as a head coach in 2022, the fifth-most seasons as a head coach, behind George Halas (40), Don Shula (33), Curly Lambeau (33) and Tom Landry (29).

THE SECOND HIGHEST WINNING PCT.

Bill Belichick's 321 career wins as a head coach are third-most in NFL history and his career winning percentage of .672 is second in NFL history.

TOP WINNING PERCENTAGE AMONG HEAD COACHES WITH AT LEAST 160 WINS (INCL. POSTSEASON)

Team(s)	Years	W	L	T	Pct.
Chicago	1920-29, 33-41,	324	151	31	.682
	46-55, 58-67				
CLE/NE	1991-95, 2000-22	321	157	0	.672
BLT/MIA	1963-95	347	173	6	.666
GB/CHI/WAS	1921-53	229	134	22	.630
	Chicago CLE/NE BLT/MIA	Chicago 1920-29, 33-41, 46-55, 58-67 CLE/NE 1991-95, 2000-22 BLT/MIA 1963-95	Chicago 1920-29, 33-41, 46-55, 58-67 324 CLE/NE 1991-95, 2000-22 321 BLT/MIA 1963-95 347	Chicago 1920-29, 33-41, 46-55, 58-67 324 151 CLE/NE 1991-95, 2000-22 321 157 BLT/MIA 1963-95 347 173	Chicago 1920-29, 33-41, 46-55, 58-67 324 151 31 CLE/NE 1991-95, 2000-22 321 157 0 BLT/MIA 1963-95 347 173 6

NOTE: Winning percentage calculated using current NFL rules, counting a tie as a half-win, half-loss.

MOVING ON UP

Bill Belichick ranks third all-time in NFL history with 321 career wins.

MOST WINS BY NFL COACHES (INCL. POSTSEASON)

Head Coach	Team(s)	Years	W	L	T
Don Shula	BLT/MIA	1963-95	347	173	6
George Halas	Chicago	1920-29, 33-41,	324	151	31
		46-55, 58-67			
Bill Belichick	CLE/NE	1991-95, 2000-22	321	157	0
Tom Landry	Dallas	1960-88	270	178	6
Andy Reid	PHI/KC	1999-2022	253	151	1
Curly Lambeau	GB/CHI/WAS	1921-53	229	134	22

SUPER SUCCESS

Bill Belichick has won six Super Bowls, the most by a head coach.

MOST SUPER BOWL VICTORIES

, 14, 16, 18
79
•

NOTE: Sorted by most recent championship. Super Bowls have determined the NFL champion since 1966.

ELITE COMPANY

Bill Belichick joined George Halas and Curly Lambeau as the only coaches with six NFL championships.

HEAD COACHES WITH FOUR OR MORE NFL TITLES

Coach	NFL Titles	Championship Teams	
Bill Belichick	6	New England (SB XXXVI, XXXVIII,	
		XXXIX, XLIX, LI and LIII)	
George Halas	6	Chicago (1921, 33, 40, 41, 46 & 63)	
Curly Lambeau	6	Green Bay (1929, 30, 31, 36, 39 & 44)	
Vince Lombardi	5	Green Bay (1961, 62, 65, SB I & II)	
Chuck Noll	4	Pittsburgh (SB IX, X, XII, XIV)	

12 SUPER BOWL APPEARANCES

Super Bowl LIII was Bill Belichick's 12th career Super Bowl appearance, the most appearances by a coach who eventually became a head coach.

MOST SUPER BOWL APPEARANCES AS A HEAD COACH (INCLUDING YEARS AS AN ASSISTANT)

Bill Belichick	12 (nine as a head coach)
Dan Reeves	7 (four as a head coach)
Don Shula	6 (six as head coach)
Tom Landry	5 (five as a head coach)
Chuck Noll	5 (four as a head coach)
Marv Levy	5 (four as a head coach)
Andy Reid	5 (three as a head coach)

NINE CONFERENCE TITLES ARE THE MOST IN SUPER BOWL ERA

The 2018 AFC Championship was Bill Belichick's ninth conference championship, the most in NFL history during the Super Bowl era (since 1966).

MOST CONFERENCE CHAMPIONSHIPS BY A HEAD COACH IN SUPER BOWL ERA

HEAD COACH	TEAM	#	SEASONS	SUPER BOWL APPEARANCES
Bill Belichick	New England	9	2001, 2003, 2004, 2007, 2011, 2014, 2016, 2017, 2018	XXXVI, XXXVIII, XXXIX, XLII, XLVI, XLIX, LI, LII, LIII
Don Shula	Baltimore/Miami	6	1968, 1971, 1972, 1973, 1982, 1984	III, VI, VII, VIII, XVII, XIX
Tom Landry	Dallas	5	1970, 1971, 1975, 1977, 1978	V, VI, X, XII, XIII
Joe Gibbs	Washington	4	1982, 1983, 1987, 1991	XVII, XVIII, XXII, XXVI
Bud Grant	Minnesota	4	1969, 1973, 1974, 1976	IV, VII, IX, XI
Marv Levy	Buffalo	4	1990, 1991, 1992, 1993	XXV, XXVI, XXVII, XXVIII
Chuck Noll	Pittsburgh	4	1974, 1975, 1978, 1979	IX, X, XIII, XIV
Dan Reeves	Denver/Atlanta	4	1986, 1987, 1989, 1998	XXI, XXII, XXIV, XXIII

POSTSEASON COACHING MARK

Bill Belichick coached in his NFL-record 37th postseason game in the 2017 AFC Divisional Playoff against Tennessee, moving past Tom Landry and Don Shula for the most in NFL history. He has now coached in 44 postseason games.

MOST POSTSEASON GAMES AS A HEAD COACH

Head Coach	Team(s)	Games
Bill Belichick	Cleveland/New England	44
Tom Landry	Dallas	36
Don Shula	Baltimore/Miami	36
Andy Reid	Philadelphia/Kansas City	35
Chuck Noll	Pittsburgh	24
Mike Holmgren	Green Bay/Seattle	24
Joe Gibbs	Washington	24

13 CONFERENCE CHAMPIONSHIP GAME APPEARANCES

Coach Belichick reached his 13th conference championship game as a head coach in 2018, extending his record for the most since the 1970 merger.

MOST CONFERENCE CHAMPIONSHIP GAMES AS A HEAD COACH

Head Coach	Conference Championship Games
Bill Belichick	13
Tom Landry	10
Andy Reid	9
Don Shula	7
Chuck Noll	7
John Madden	6
Bill Cowher	6

MOST POSTSEASON WINS

Coach Belichick earned his NFL-record 21st postseason victory after the Patriots defeated the Indianapolis Colts in the 2014 AFC Championship Game. He now has 31 career postseason victories.

MOST PLAYOFF WINS BY AN NFL HEAD COACH

COACH	TEAM(s)	WINS
Bill Belichick	CLE/NE	31
Tom Landry	Dallas	20
Andy Reid	KC/PHIL	19
Don Shula	BLT/MIA	19
Joe Gibbs	Washington	17
Chuck Noll	Pittsburgh	16

BEST NFL POSTSEASON WIN PERCENTAGE (MINIMUM 10 GAMES)

HEAD COACH	TEAM	W	L	PCT.
Vince Lombardi	GB/WAS	9	1	.900
Tom Flores	Oakland	8	3	.727
Bill Walsh	San Francisco	10	4	.714
Joe Gibbs	Washington	17	7	.708
Bill Belichick	CLE/NE	31	13	.705
Sean McVay	L.A. Rams	7	3	.700
Jimmy Johnson	DAL/MIA	9	4	.6

POSTSEASON BERTHS

Bill Belichick has led his teams to 19 postseason berths, tied for first all-time among NFL head coaches.

NFL HEAD COACHES WITH THE MOST POSTSEASON BERTHS

Head Coach	Postseason Appearances
Bill Belichick	19
Don Shula	19
Tom Landry	18
Andy Reid	17

DIVISION TITLES RECORD

Coach Belichick 17 division titles are the most by a head coach in NFL history. Don Shula and Tom Landry are second with 13 titles.

MOST CONSECUTIVE DIVISION TITLES

Coach Belichick is the first NFL coach to lead his team to 11 consecutive division titles, after claiming the AFC East crown in 2019. Andy Reid (2016-21), Paul Brown (1950-55), Tom Landry (1966-71), Bud Grant (1973-78) and Chuck Noll (1974-79) led their teams to six straight titles.

NFL COACHES WITH THE MOST CONSECUTIVE DIVISION TITLES

Head Coach	Team .	Consec. Div. Titles
Bill Belichick	New England	11 (2009-19)
Andy Reid	Kansas City	6 (2016-21)
Paul Brown	Cleveland	6 (1950-55)
Tom Landry	Dallas	6 (1966-71)
Bud Grant	Minnesota	6 (1973-78)
Chuck Noll	Pittsburgh	6 (1974-79)

CAREER MILESTONE

Coach Belichick is the fourth NFL head coach to reach 250 career regular season victories. His 290 regular season wins are third-most all-time.

MOST REGULAR SEASON WINS, NFL HEAD COACHES

Head Coach	Team(s)	W	L	T
Don Shula	BLT/MIA	328	156	6
George Halas	Chicago	318	148	31
Bill Belichick	CLE/NE	290	144	0
Tom Landry	Dallas	250	162	6
Andy Reid	PH/KC	234	135	1
Curly Lambeau	GB/CHI/WAS	226	132	22

CLIMBING THE WINS LADDER

Belichick has 254 career regular season wins with the Patriots and moved past Tom Landry (250) for the third-most regular season wins with one team among head coaches.

NFL HEAD COACHES WITH THE MOST REGULAR SEASON WINS WITH ONE TEAM

REGULAR SEASON WINS WITH ONE TEAM					
Coach	Team	W	L	T	
George Halas	Chicago	318	148	31	
Don Shula	Miami	257	133	2	
Bill Belichick	New England	254	100	0	
Tom Landry	Dallas	250	162	6	
Curly Lambeau	Green Bay	209	104	21	



PATRIOTS RENAISSANCE

Once head coach Bill Belichick implemented his coaching design on the Patriots, his approach has given him the best record of any NFL head coach since 2001 (including the postseason).

NFL COACHES RECORDS SINCE 2001 (MINIMUM 60 GAMES)

Coach	Team(s)	W	L	T	Pct.
Bill Belichick	New England	279	101	0	.736
Tony Dungy	TB/IND	101	41	0	.711
Jim Harbaugh	San Francisco	49	22	1	.688
Sean McVay	L.A. Rams	62	30	0	.681
Bill Cowher	Pittsburah	70	35	1	.665

3X COACH OF THE YEAR

The Associated Press named Bill Belichick the NFL's Coach of the Year in 2003, 2007 and 2010. He joined Don Shula (four-time winner) and Chuck Knox as the only three-time winners.

ABOVE THE CENTURY MARK

Bill Belichick has an overall record of 321-157, 164 games above the .500 mark. Belichick, Don Shula and George Halas are the only coaches with 100 more wins than losses.

COACHES WITH 100 OR MORE WINS THAN LOSSES

Head Coach	Team(s)	W	L	T	Wins above .500
Don Shula	BLT/MIA	347	173	6	174
George Halas	Chicago	324	151	31	173
Bill Belichick	CLE/NE	321	157	0	164

500+ FOR 3 STRAIGHT YEARS

Coach Belichick became the first head coach in NFL history to lead his team to three straight 500-point seasons (2010-12) and four overall (2007-589, 2010-518, 2011-513 and 2012-557). St. Louis was the only other team to have done it three times (1999-526, 2000-540, 2001-503).

BILL BELICHICK'S 500-POINT SEASONS

Season	Points Scored
2007	589
2010	518
2011	513
2012	557

TWO DECADES WITH THE PATRIOTS

The 2022 season is Bill Belichick's 23rd year as head coach of the New England Patriots. He is one of seven to coach one team for at least 20 years.

20 YEAR HEAD COACHES WITH ONE TEAM

Head Coach	Years with Team
George Halas	40 with Chicago
Curly Lambeau	29 with Green Bay
Tom Landry	29 with Dallas
Don Shula	26 with Miami
Bill Belichick	23 with New England
Chuck Noll	23 with Pittsburgh
Steve Owen	

BETTER THAN AVERAGE

Coach Belichick led the Patriots to 19 straight seasons with a winning record (2001-19), second all-time behind Tom Landry, whose Dallas Cowboys accomplished the feat 20 straight seasons.

MOST CONSECUTIVE SEASONS WITH A WINNING RECORD

Head Coach	Team	Years
Tom Landry	Dallas	20 – 1966-85
Bill Belichick	New England	19 – 2001-19
Curly Lambeau	Green Bay	14 – 1934-47
Curly Lambeau	Green Bay	12 – 1921-32
George Halas	Chicago	10 – 1933-42
John Madden	Oakland	10 – 1969-78

DOUBLE-DIGIT WINS

Coach Belichick led New England to 17 consecutive seasons with at least 10 wins, an NFL record.

MOST CONSECUTIVE 10-WIN SEASONS

Team	Years	Consec. Seasons w/10+ Wins
New England	. 2003-19	17
San Francisco	. 1993-98	16
Indianapolis	.2002-10	9
Dallas	1975-81	7
Kansas City	2015-21	7

DIVISIONAL SUCCESS

HIGHEST WIN PCT. VS. DIVISION OPPONENTS (SINCE 1970 - MINIMUM 60 GAMES)

Head Coach	Team(s)	W	L	T	Win Pct.
George Allen	LAR/WAS	42	18	2	.700
Mike Tomlin	Pittsburgh	62	27	1	.694
Bud Grant	Minnesota	69	31	1	.688
Tom Landry	Dallas	101	46	0	.687
Bill Belichick	CLE/NE	114	55	0	.674

MOST WINS VS. DIVISION OPPONENTS SINCE 1970

Head Coach	Team(s)	Wins vs. Div. Opponents
Don Shula	Miami	132
Bill Belichick	CLE/NE	114
Tom Landry	Dallas	101
Dan Reeves	DEN/NYG/	ATL95
Marty Schottenheimer	CLE/KC/SE)/WAS95

BELICHICK HAS 21 WINNING SEASON AS A HEAD COACH

Bill Belichick secured his 21st winning season as a head coach in 2021, including his 20th winning season as the head coach of the Patriots.

Head coach	Winning Seasons
George Halas	34
Don Shula	27
Curly Lambeau	27
Bill Belichick	21
Tom Landry	20





A DEEP THREAT

 WR Nelson Agholor finished second in the NFL in 2020 by averaging a career-high 18.7 yards per reception.

2020 NFL YARDS PER RECEPTION LEADERS (MINIMUM 30 RECEPTIONS)

Player	Team	Rec.	Yds.	Avg.
1. M. Valdes-Scantling	Green Bay	33	690	20.9
2. Nelson Agholor	Las Vegas	48	896	18.7
3. DJ Moore	Carolina	66	1,193	18.1
4. Gabriel Davis	Buffalo	35	599	17.1
5. Breshad Perriman	N.Y. Jets	30	505	16.8



WR KENDRICK BOURNE COMPLETES FIRST NFL PASS FOR A TOUCHDOWN

 WR Kendrick Bourne completed his first NFL pass attempt for a 25yard touchdown pass to WR Nelson Agholor in the first quarter vs. New York Jets on Oct. 24, 2021, giving him a perfect passer rating of 158.3.

BOURNE 10-YARD RUNS

 Prior to the 2021 season, Bourne never had a rushing attempt in his NFL career. He had six 10-yard runs in 2021, including a 16-yard run on his first ever rushing attempt at the New York Jets on Sept. 19. He had three 10-yard runs vs. Cleveland on Nov. 14, 2021 with a 15-yard run in the first quarter, an 11-yard run in the second quarter and a 17yard run in the third quarter.

BOURNE FINISHES WITH 43 YARDS RUSHING

 Bourne finished the game against Cleveland (11/14) with 43 yards rushing on three carries. His 43 yards rushing are the fifth-best rushing total by a Patriots wide receiver in a game.

MOST RUSHING YARDS BY A PATRIOTS WIDE RECEIVER IN A GAME

Date	Player	Yards	Орр.
12/23/2018	Cordarrelle Patterson	66	Buffalo
11/04/2018	Cordarrelle Patterson	61	Green Bay
10/03/1976	Darryl Stingley	48	vs. Oakland
11/18/2012	Julian Edelman	47	vs. Indianapolis
11/14/2021	Kendrick Bourne	43	vs. Cleveland
10/29/2019	Cordarrelle Patterson	38	vs. Buffalo

BOURNE HAS CAREER-HIGH IN RECEIVING YARDS

 Bourne caught 4 passes for a career-high 98 yards against Cleveland (11/14). His previous best was 96 yards vs. New Orleans on Sept. 26, 2021.

BOURNE HAS SECOND CAREER TWO-TD GAME

 Bourne scored on a 4-yard touchdown pass in the first quarter and a 41-yard touchdown pass in the third quarter vs. Tennessee (11/28/21). It is his second career two-touchdown game. He had two touchdowns at New Orleans on Dec. 8, 2019 when he played for San Francisco.

BOURNE TIES HIS CAREER HIGH FOR RECEIVING TOUCH-DOWNS IN A SEASON

 Bourne increased his 2021 totals to five receiving touchdowns with his two against Tennessee (11/28) to match his career high. He had five receiving touchdowns in 2019 with San Francisco.

BOURNE SETS SINGLE-SEASON HIGH IN RECEPTIONS AND YARDS

Bourne set a single-season high with 800 receiving yards and 55 receptions in 2021. His previous high was 667 yards on 47 receptions in 2020 with San Francisco.



BACK TO NEW ENGLAND

 When the Patriots acquired OL Trent Brown in 2021 via trade for the second time, he became the fourth NFL player since 1980 to be traded to the same team multiple times.

PLAYERS TRADED MULTIPLE TIMES TO SAME TEAM (SINCE 1980)

PLAYER	TEAM	TRADE #1	TRADE #2
Walter White	Arizona	1980	1980
Mark Hermann	Indianapolis	1983	1988
Jerome Harrison	Philadelphia	2010	2011
Trent Brown	New England	2018	2021



WHAT TO LOOK FOR IN 2022

- RB Damien Harris enters the 2022 season with 17 rushing touchdowns and needs three more to become the 14th Patriots player to reach 20 career rushing touchdowns and six to move into the Top-10 in team history.
- Harris has 1,680 career rushing yards and needs 1,237 rushing yard to move into the all-time Top-10 in team history.



- Harris had a team-leading 15 rushing touchdowns in 2021 and looks to become the fourth Patriots player to have consecutive seasons with 10 or more touchdowns, joining Curtis Martin (14 in 1995 and 14 in 1996), Corey Dillon (12 in 2004, 12 in 2005 and 13 in 2006) and BenJarvus Green-Ellis (13 in 2010 and 11 in 2011)
- Harris had 15 rushing touchdowns in 2022 and will look to set the team record for most rushing touchdowns in consecutive seasons set by Curtis Martin with 28 (14-1995 and 14-1996).
- Harris enters the 2022 season with eight career 100-yard rushing games and needs two more to become the fifth New England running back to reach at least 10 career 100-yard rushing games, joining Jim Nance (17), Curtis Martin (14), Corey Dillon (11) and Sam Cunningham (11).

BACK-TO-BACK RUSHING AVERAGE

 Harris averaged 5.04 yards per carry in 2020 and 4.6 yards per carry in 2021 for a two-year total of 4.8 yards per carry. That total matches Craig James' mark of 4.8 from 1984-1985 for the best backto-back average in team history.

BETTER THAN AVERAGE

Harris averaged 5.04-yards per carry (137 rushing attempts for 691 yards) in 2020. Four other Patriots have finished with at least a 5.0-yard average (minimum 100 attempts) in a single season. Harris finished 2020 with the fourth-highest single-season rushing average in team history.

HIGHEST RUSH AVERAGE IN A SEASON/PATRIOTS HISTORY (MINIMUM 100 ATTEMPTS)

Player	Season	Attempts	Yards	Average
Don Calhoun	1976	129	721	5.59
Mosi Tatupu	1983	106	578	5.45
LeGarrette Blount	2013	153	772	5.05
Damien Harris	2020	137	691	5.04
Carl Garrett	1969	137	691	5.04

HARRIS SETS CAREER HIGH

 Harris had 929 yards rushing with 15 TDs in 2021, moving past the 641 yards and 5 TDs he had in 2020. He tied for second in the NFL with the 15 touchdowns in 2021.

HARRIS SCORES ON A CAREER-LONG TOUCHDOWN RUN

 Harris scored on a career-long 64-yard touchdown run in the first quarter at Buffalo (12/6/21). Harris's previous long was a 41-yard run on Oct. 5, 2020 at Kansas City. It is the longest run and longest touchdown run by the Patriots in the regular season since a 70-yard touchdown run by Curtis Martin on Sept. 21, 1997 vs. Chicago. LeGarrette Blount had a 73yard touchdown run vs. Indianapolis on Jan. 11, 2014 in an AFC Divisional Playoff Game.

FOURTH-HIGHEST RUSHING AVERAGE IN A SINGLE GAME

Harris finished with 111 yards on 10 carries for an 11.1-yard average at Buffalo (12/6/21). Harris' 11.1 average is the fourth-highest among all Patriots running backs in a single game with at least 10 rushing attempts.

HARRIS REACHES DOUBLE-DIGIT RUSHING TOUCHDOWNS

Harris had 15 rushing touchdowns in 2021 to become the 12th New England player to reach double-digit rushing touchdowns in a season. He joined LeGarrette Blount, Curtis Martin, Corey Dillon, BenJarvus Green-Ellis, Steve Grogan, Cam Newton, Stevan Ridley, Antowain Smith, Horace Ivory, Jim Nance and Tony Collins. It was the first time a Patriots running back reached double-digit rushing touchdowns since LaGarrette Blount with 18 in 2016.

MOST RUSHING TDS/SEASON IN PATRIOTS HISTORY

TD.	s Player, Year
18	LeGarrette Blount , 2016
15	Damien Harris, 2021
14	Curtis Martin, 1996
14	Curtis Martin, 1995

MOST RUSHING TDS IN 2021

Player	Tds
Jonathan Taylor	
Damien Harris	15
James Conner	15



BACK-TO-BACK RUSHING AVERAGE

 Hunter Henry set a single season career-high mark with 9 receiving touchdowns in 2021. He tied for the NFL lead among tight ends.

MOST RECEIVING TOUCHDOWNS BY TIGHT ENDS IN 2021

Player	TeamReceiving TDs	
Hunter Henry	New England	9
Mark Andrews	Baltimore	9
Travis Kelce	Kansas City	9
Dawson Knox	Buffalo	9



WHAT TO LOOK FOR IN 2022

- QB Mac Jones passed for 213 yards in the season-opener at Miami to move into 8th place on the Patriots all-time passing list with 4,014 passing yards and needs 263 passing yards to move past Hugh Millen (4,276) into 7th place.
- Jones has highest completion percentage in team history at 67.7.
- Jones needs eight games with a passer rating of 100-or-higher to become the fifth quarterback all-time to have 15 such games in his first two seasons, joining Russell Wilson (17), Dak Prescott (16), Justin Herbert (15), and Dan Marino (15). Jones had seven games with a passer rating of 100-or-higher as a rookie in 2021.
- Jones also needs 327 completions to become the third quarterback with at least 700 completions in his first two career seasons all-time, joining Justin Herbert (839 completions) and Kyler Murray (724). Jones has 352 career completions.



JONES BECOMES 12TH ROOKIE QUARTERBACK TO LEAD TEAM TO WINNING RECORD

Jones is the 12th rookie quarterback to lead his team to a winning record and the eighth to lead his team to 10 or more wins during his rookie season.

MOST WINS BY A ROOKIE QUARTERBACK (SINCE 1970)

PLAYER	YEAR	WINS
Dak Prescott	2016	13
Ben Roethlisberger	2004	13
Andrew Luck	2012	11
Russell Wilson	2012	11
Matt Ryan	2008	11
Joe Flacco	2008	11
Mac Jones	2021	10
Kyle Orton	2005	10
Robert Griffin III	2012	9
Andy Dalton	2011	9
Chris Chandler	1988	9
Joe Ferguson	1973	9

JONES HAS MOST WINS BY A PATRIOTS ROOKIE QB

 Jones' 10 wins are the most in a season by a Patriots rookie quarterback, surpassing the six wins by Jim Plunkett in 1971 and the five by Drew Bledsoe in 1993. Jones notched 10 wins while the rest of the 2021 rookie quarterback class won a combined 10 games.

JONES FINISHED ROOKIE NFL SEASON LEADING ROOKIE QBS IN PASSING YARDS

 Jones led all rookie quarterbacks with 3,801 passing yards in 2021, the fifth-highest total by a rookie quarterback

MOST PASSING YARDS BY ROOKIE QUARTERBACKS IN 2021

Player	Passing Yards
Mac Jones	3,801
Trevor Lawrence	3,641
Davis Mills	2 664

MOST PASSING YARDS IN A SEASON BY A ROOKIE QB

Passing Yds	Player – Team	<u>Year</u>
4,374	Andrew Luck – Indianapolis	2012
4,336	Justin Herbert – LA Chargers	2020
4,051	Cam Newton – Carolina	2011
4,042	Jameis Winston – Tampa Bay	2015
3,801	Mac Jones – New England	2021
3,782	Carson Wentz – Philadelphia	2016
3,739	Peyton Manning – Indianapolis	1998
3,725	Baker Mayfield – Cleveland	2018
3,722	Kyler Murray – Arizona	2019
3,667	Dak Prescott – Dallas	2016
3,641	Trevor Lawrence - Jacksonville	2021

JONES FINISHES SEASON WITH 22 TOUCHDOWNS

 Jones finished with 22 touchdowns in 2021, the eighth-highest ever for a rookie quarterback.

MOST TOUCHDOWNS BY ROOKIE QUARTERBACKS IN 2021

<u>Player</u>	TDs
Mac Jones	22
Davis Mills	16
Trevor Lawrence	12

MOST PASSING TOUCHDOWNS BY A ROOKIE QB IN NFL HISTORY

Player (Team)	Tds	Year
Justin Herbert (Chargers)	31	2020
Baker Mayfield (Browns)	27	2018
Peyton Manning (Colts)	26	1988
Russell Wilson (Seahawks)	26	2012
Daniel Jones (Giants)	24	2019
Dak Prescott (Cowboys)	23	2016
Andrew Luck (Colts)	23	2012
Mac Jones (Patriots)	22	2021
Jameis Winston (Buccaneers)	22	2015

PASS COMPLETIONS AMONG ROOKIE QUARTERBACK

Jones completed 352 passes in 2021, the fifth-best for a rookie quarter-

MOST COMPLETIONS IN A SEASON BY A ROOKIE QUAR-TERBACK

Player	Completions
Justin Herbert (Chargers in 2020)	396
Carson Wentz (Eagles in 2016)	379
Trevor Lawrence (Jaguars in 2021)	359
Sam Bradford (Rams in 2010)	354
Mac Jones (Patriots in 2021)	352
Kyler Murray (Cardinals in 2019)	349
Derek Carr (Raiders in 2014)	348

JONES RECORDS SECOND BEST COMPLETION PERCENTAGE FOR A ROOKIE IN THE NFL

Jones' completion percentage of 67.6 in 2021 was the second-best for a rookie quarterback. The best completion percentage for a season by a rookie quarterback belongs to Dak Prescott at 67.7 percent in 2016. It was also second best in team history to the Tom Brady (68.7 in 2007).

HIGHEST PASS COMPLETION PERCENTAGE BY A ROOKIE QB

	Comp. Pct	Player, Team, Year
67.7	Dak Prescott, D	allas 2016
67.6	Mac Jones, Ne	w England 2021
66.6	Justin Herbert I	LA Chargers 2020
66.4	Ben Roethlisbe	rger Pittsburgh 2004

JONES WINS FIRST SIX ROAD GAMES

 Jones won his first six road games, joining Dak Prescott (6 in 2016) and Ben Roethlisberger (6 in 2004) as the only rookie quarterbacks to win each of their first six road games in league annals.

JONES IS FOURTH ROOKIE QB TO LEAD HIS TEAM TO A 7-GAME WINNING STREAK OR MORE

Jones helped lead the Patriots to seven straight wins in 2021. He is the fourth rookie quarterback in the Super Bowl era to lead his team to win at least seven consecutive games.

ROOKIE QBS TO WIN 6+ CONSECUTIVE GAMES / SB ERA

PLAYER	YEAR	WINNING STREAK
Ben Roethlisberger (Pittsburgh)	2004	13
Dak Prescott (Dallas)	2016	11
Kyle Orton (Chicago)	2005	8
Mac Jones (New England)	2021	7
Mike Kruczek (Pittsburgh)	1976	6
Vince Young (Tennessee)	2006	6
Robert Griffin III (Washington)	2012	6

HIGH COMPLETION PCT.

Jones made his first NFL start in the season-opener vs. Miami on Sept. 12, 2021 and completed 29-of-39 passes for 281 yards with one touchdown for a completion percentage of 74.4. That is the fourth-highest completion percentage by a rookie in Week 1 since 1970 (min. 10 attempts).

Date	Player	Att.	Comp.	PCT.
09/08/2019	Gardner Minshew (Jacksonville)	25	22	.880
09/13/2015	Marcus Mariota (Tennessee)	15	13	.867
09/10/2018	Sam Darnold (New York Jets)	21	16	.762
09/12/2021	Mac Jones (New England)	39	29	.744
09/05/1993	Rick Mirer (Seattle)	27	20	.741

JONES - FIRST NFL QB WITH 70-PLUS COMPLETION PER-CENTAGE IN FIRST TWO GAMES

Jones followed a 74.4 completion percentage in the opener against Miami by completing 73.3 percent of his passes (22-of-30 passes) for 186 yards at the N.Y. Jets (9/19). He is the first quarterback with a 70-plus completion percentage in each of his first two games (min. 10 attempts in each game). He has now completed over 70 percent of his passes in nine of his first 16 NFL games. He tied Dak Prescott for the most such games by a rookie quarterback in a season.

JONES COMPLETES 19 CONSECUTIVE PASSES TO TIE TEAM MARK

 Jones completed 19 straight passes during a stretch from the second quarter to the fourth quarter vs. Tampa Bay on Oct. 3, tied for the longest streak in team history. Tom Brady had a streak of 19 consecutive completions in Week 1 of the 2015 season vs. Pittsburgh. The streak of 19 consecutive completions is the most by a rookie in at least the last 40 years.

JONES BECOMES 13TH ROOKIE QUARTERBACK TO REACH 300 COMPLETIONS

 Jones became the 13th rookie quarterback to reach 300 completions in a season and finished with 352 completions

JONES TIES RECORD FOR MOST COMPLETIONS BY A ROOK-IE IN FIRST FIVE STARTS

Jones tied Joe Burrow (135 completions in 2020) for the most completions by a rookie quarterback in his first five starts in NFL history.

ROOKIE QUARTERBACKS WITH THE MOST COMPLE-TIONS IN THEIR FIRST FIVE STARTS

Player	Team	Season	Completions
Mac Jones	New England	2021	135
Joe Burrow	Cincinnati	2020	135
Kyler Murray	Arizona	2019	126
Justin Herbert	L.A. Chargers	2020	124

JONES FINISHES WITH AN 80 PERCENT PASS COMPLETION FOR SECOND STRAIGHT WEEK

Jones completed 22-of-26 passes for an .846 pass completion percentage at Atlanta (11/18/21). It is tied for the fourth-best in team history. Jones was 19-of-23 for an .826 completion percentage vs. Cleveland on Nov. 14, the sixth-highest in team history. Jones is the first rookie quarterback in NFL history and the first New England player to ever complete at least 80 percent of his passes in back-to-back games (min. 20 attempts). The NFL record for most 80 percent completion games (min. 20 attempts) in a season is four by Drew Brees in 2018 and Kirk Cousins in 2019.

3-TOUCHDOWN PERFORMANCE

Jones had his first career three-touchdown performance against Cleveland on Nov. 14 and also had three touchdowns vs. Jacksonville (01/02). He had seven games in 2021 with at least two touchdowns. The NFL record for most games with at least two touchdown passes by a rookie quarterback is Justin Herbert of the Los Angeles Chargers with 10 games in 2020.

JONES BECOMES 15TH ROOKIE QUARTERBACK TO REACH 3.000 PASSING YARDS AND 20 TDS

Jones is the 15th rookie quarterback to reach 3,000 passing yards and 20 touchdown passes and now has 3,801 passing yards with 22 touchdowns.

OFFENSIVE ROOKIE OF THE MONTH

Jones was named Offensive Rookie of the Month for November by the National Football League. Jones is the first Patriots rookie to receive a rookie of the month honor since DL Chandler Jones in September of the 2012 season. Jones led the Patriots to a perfect record in November, completing 76-of-99 passes for 854 yards and seven touchdown passes. He completed 76.8 percent of his passes and had a quarterback rating of 117.2.



WHAT TO LOOK FOR IN 2022

- WR Jakobi Meyers has scored on three two-point plays and needs one more two-point score to tie Julian Edelman and Gino Cappelletti with four for the most in team history.
- Meyers (172 receptions for 2,009 yards) has the most career receptions and receiving yards by any undrafted Patriots receiver that began his career with the team. His 59 receptions for 729 yards in 2020 were also the most in a single season by a rookie free agent that was originally signed by the team. He surpassed that number with 83 receptions and 866 receiving yards in 2021 for the best statistical receiving season for an undrafted Patriots receiver.

A SPECIAL BIRTHDAY PERFORMANCE

Meyers set career highs on his 24th birthday (11/09/20) with 12 receptions for 169 yards in a win over the New York Jets. The 12 receptions were the most by a Patriot since Julian Edelman caught 13 passes at Miami on Dec. 15, 2013.

MEYERS MAKES HIS MARK

Meyers has the most receptions and receiving yards of any undrafted player who signed with the Patriots as an undrafted free agent.

MOST RECEPTIONS & YARDS BY AN UNDRAFTED PATRIOT (SINCE 1970)

Player	Seasons	Rec.	Yds	Avg.	TDs
Jakobi Meyers	2019-22	172	2,009	11.7	2
Brandon Bolden	2012-17, 19	56	484	8.6	3
Will Moore	1995-96	46	539	11.7	1
Ray Crittenden	1993-94	44	672	15.3	4
Kenbrell Thompkins	2013-14	38	519	13.7	4

MOST RECEPTIONS & YARDS BY AN UNDRAFTED PATRIOT (SINGLE SEASON SINCE 1970)

Player	Season	Rec.	Yds	Avg.	TDs
Jakobi Meyers	2021	83	866	10.4	2
Jakobi Meyers	2020	59	729	12.4	0
Will Moore	1995	43	502	11.7	1
Kenbrell Thompkins	2013	32	466	14.6	4
Ray Crittenden	1994	28	379	13.5	3
Jakobi Mevers	2019	26	359	13.8	0

MEYERS JOINS ELITE CLUB

 Meyers, who threw touchdown passes in Weeks 10 and 17 in 2020, became the fourth wide receiver with two touchdown passes in a single season in the Super Bowl era, joining Rod Gardner (2003), Antwaan Randle El (2010) and Odell Beckham Jr. (2018).

MEYERS COMPLETES TWO PASSES IN ONE GAME

• Meyers completed two passes vs. Tampa Bay on Oct. 3, 2021. He caught a backwards pass from QB Mac Jones and then threw across the field to RB Brandon Bolden, who managed a 15-yard gain in the second quarter. He completed a 30-yard pass to WR Nelson Agholor in the fourth quarter on a flea flicker. The only other wide receiver to complete two passes in single game for New England was Julian Edelman vs. Denver on Oct. 18, 2020. The only other non-quarterbacks to complete two passes in a game for New England were running backs – Dick Christy on Nov. 18, 1960 vs. Dallas Texans and Andy Johnson on Sept. 6, 1981 vs. Baltimore Colts.

PERFECT PASSER RATING

 Meyers has completed 4-of-4 passes for 88 yards with two touchdown passes for a perfect 158.3 passer rating in his career.

MEYERS PASSES = REGULAR SEASON

- Nov. 15, 2020 vs. Baltimore 1-for-1 for a 24-yard touchdown to RB Rex Burkhead (second quarter)
- Jan. 3, 2021 vs. N.Y. Jets 1-for-1 for a 19-yard touchdown to QB Cam Newton (third quarter)
- Oct. 3, 2021 vs. Tampa Bay 2-for-2 for 45 yards (15 yards to RB Brandon Bolden (second quarter) and 30-yards to WR Nelson Agholor (fourth quarter).

POSITIONAL SWITCH AND A CHANCE MEETING

• Meyers and Cam Newton were teammates in 2020, but the wide receiver and former quarterback looked up to Newton and had a chance meeting with him while at an impressionable age. "When I was younger in high school, I made [Newton's] 7-on-7 team – his all-star team – and we traveled to Florida to play in a league," Meyers said. "We ended up losing, but it was still a great experience. It was a good experience to meet Cam when I was very young. A lot of guys where I come from look up to him, so that was definitely a once-in-a lifetime opportunity for me."

MEYERS SCORES FIRST NFL RECEIVING TOUCHDOWN

 Meyers has thrown for two touchdown passes but scored his first NFL receiving touchdown on an 11-yard pass from QB Brian Hoyer in the fourth guarter against Cleveland (11/14/21).

MEYERS USING HIS ARM

• Meyers threw two touchdown passes in 2020. He completed a 24-yard touchdown pass to RB Rex Burkhead vs. Baltimore (11/15) and a 19-yard touchdown pass to QB Cam Newton vs. N.Y. Jets (1/3). Overall, Patriots wide receivers completed four passes in 2020. WR Julian Edelman also completed two passes. The four pass completions by wide receivers are the most in team history. They had three in 2021.

MULTIPLE TDS FROM JAKOBI

Meyers (two touchdown passes) became the third Patriots wide receiver to throw a touchdown pass under head coach Bill Belichick. David Patten threw a 60-yard touchdown pass on Oct. 21, 2001, at Indianapolis and WR Julian Edelman threw a 15-yard touchdown pass to WR Phillip Dorsett at Philadelphia on Nov. 17, 2019. Kendrick Bourne became the fourth to do so with a 25-yard touchdown pass to WR Nelson Agholor vs. N.Y. Jets on Oct. 24, 2021.





NEWLY ENSHRINED PRO FOOTBALL HALL OF FAMER RICHARD SEYMOUR SEES GREATNESS AHEAD FOR CHRISTIAN BARMORE

- For a defensive lineman, if Richard Seymour's is in your corner, there
 are few better compliments or endorsements.
- "I think he has a ton of ability, natural ability, and he plays hard," Seymour told the Herald recently. "I think he's going to be a problem for (opposing teams) for a long time to come. Hopefully he stays healthy and continues on the path he's on. I think he has a really bright future."

SECOND-MOST QUARTERBACK PRESSURES

 Barmore posted the second-most quarterback pressures for a first-year defensive tackle since 2006, according to Pro Football Focus. His 48 pressures were two more than Aaron Donald had during his rookie season



2021 ACCOMPLISHMENTS

 LB Ja'Whaun Bentley set single-season career-highs with 91 tackles and 1½ sacks in 2020. He surpassed that total with 108 total tackles in 2021.



Ja'Whaun and his family were homeless starting his freshman year of high school, living with one set of grandparents, then the other, then an aunt. Ja'Whaun and his brother slept on couches and floors at times over the course of several years. Once Ja'Whaun entered the NFL, he was able to secure permanent housing for his family.



WHAT TO LOOK FOR IN 2022

LB Matthew Judon led the team with a career-high 12 1/2 sacks in 2021 and can become the fourth Patriots player with back-to-back 10-plus sack totals, joining Garin Veris (10 in 1985 and 11 in 1986), Andre Tippett (18 1/2 in 1984 and 16 1/2 in 1985) and Tony McGee (12 in 1977, 11 1/2 in 1978 and 10 1/2 in 1979). Judon can join Tippett (3), McGee (3), Veris (2) and Jones (2) as the only Patriots to register more than one double-digit sack total.

JUDON HITS THE QB

 Judon is one of five NFL players with at least 90 quarterback hits since 2018

MOST QUARTERBACK HITS SINCE 2018

<u>Player</u>	Team	QB Hits
T.J. Watt	Pittsburgh	138
Aaron Donald	LA Rams	119
Matthew Judon	Patriots	103
Myles Garrett	Cleveland	100
Chris Jones	Kansas City	94

REPRESENTING FAMILY

- Judon wore jersey #99 during his five seasons with the Baltimore Ravens but chose jersey #9 upon joining New England in 2021.
- Said Judon, "I'm one of 10 children, so I got nine siblings. Every time
 I go out there, I represent them. I like nine. That's one of the reasons
 I rock it. Ninety-nine was taken, so I chose to use the new rule and
 getting on it."

JUDON HAS EIGHTH TWO-SACK GAME; SECOND OF THE 2021 SEASON

Judon had two sacks in a three-play sequence in the second quarter at Houston (10/10/21). It is the 8th time in his career that he has had a multi-sack game and second time in 2021. He had 2 ½ sacks vs. New Orleans on Sept. 26. His career-best is 3 sacks vs. Oakland on Nov. 25, 2018, when he played for Baltimore.

JUDON SETS TEAM RECORD FOR MOST SACKS IN FIRST FIVE GAMES

Judon set a team record with 6 ½ sacks through the first five games. The previous record was 5 ½ sacks by Chandler Jones in 2015 and Andre Tippett in 1984.

JUDON SETS CAREER-HIGH BY REACHING DOUBLE-DIGIT SACKS

• Judon reached double-digit sacks for the first time in his career after a 9-yard sack of QB Matt Ryan in the second quarter at Atlanta (11/18/21) pushed his season total to 10 ½ sacks. It is the 17th time that the Patriots have had a player reach 10 or more sacks in a season. Judon's previous best was 9 ½ in 2019 with Baltimore. He finished the year with 12 ½ sacks and is tied with Chandler Jones (2015) and Mike Vrabel (2007) for the most sacks in a season by a Patriots player under Bill Belichick.

PATRIOTS 10-PLUS SACK SEASONS

Sacks	Player	Year
12.0	Tony McGee	1977
10.0	Bobby Hamilton	1977
11.5	Tony McGee	1978
10.5	Tony McGee	1979
18.5	Andre Tippett	1984
16.5	Andre Tippett	1985
10.0	Garin Veris	1985
11.0	Garin Veris	1986
12.5	Andre Tippett	1987
11.0	Willie McGinest	1995
12.5	Mike Vrabel	2007
10.0	Tully Banta-Cain	2009
10.0	Mark Anderson	2011
10.0	Andre Carter	2011
11.5	Chandler Jones	2013
12.5	Chandler Jones	2015
12.5	Matthew Judon	2021



WHAT TO LOOK FOR IN 2022

- Devin McCourty enters the 2022 season tied with Ty Law for the second-most Pro Bowl invitations as a Patriots defensive back with four.
 Only CB Mike Haynes (6) had more Pro Bowl nods as a Patriots defensive back.
- McCourty (31) became the third Patriots player to reach 30 interceptions with his pick at Atlanta on Nov. 18, 2021. He is third on the all-time interception, behind Ty Law (36) and Raymond Clayborn (36).
- McCourty has played in 189 career regular season games, the 10thmost games in New England history. If he plays in all 17 games in 2022 he will have played in the 5th-most games in New England history with 205.
- McCourty has 515 interception return yards in his regular season career and became the third Patriot with 500 return yards at the NY Jets (9/19 behind Ty Law (583) and Raymond Clayborn (555).
- McCourty tied Brett Favre and Gene Upshaw for the fourth-most postseason starts in NFL history with 24 after starting in the 2022 Wild Card game at Buffalo.

MOST POSTSEASON STARTS IN NFL HISTORY

Player	Team/s	Starts
Tom Brady		47
Jerry Rice	SF/OAK/SEA	29
Peyton Manning	IND/DEN	27
Devin McCourty	. New England	24
Brett Favre	GB/MIN	24
Gene Upshaw	Oakland	24
Joe Montana	SF/KC	23
Larry Cole	Dallas	23

 McCourty has 189 starts, third in team history to the 283 by Tom Brady and 212 by Bruce Armstrong. With 11 more starts, he will become the third Patriots player to start in 200 career games. Entering 2022, only 86 players in NFL history have 200 starts.

INCHING CLOSER

- Devin McCourty is fourth all-time in New England history with 37 total takeaways. He needs three total takeaways to join Raymond Clayborn (44), Fred Marion (42) and Ty Law (40) as the only players in team history with 40 total takeaways.
- McCourty tied for fourth in the NFL with five interceptions in 2019, his third career season with five-plus interceptions. That mark tied Marcus Peters and Earl Thomas for most seasons with five-plus interception seasons since 2010. Additionally, McCourty's 31 regular season interceptions since he entered the league in 2010 are tied for the second-most in the NFL over that span.

NFL INTERCEPTION LEADERS SINCE 2010

Player	Team(s)	Interceptions
Richard Sherman	SEA/SF/TB	37
Devin McCourty	New England	31
Reggie Nelson	CIN/OAK	31
Marcus Peters	KC/LAR/BAL	31
Harrison Smith	Minnesota	30
Earl Thomas III	SEA/BAL	30
Joe Haden	CLE/PIT	29
Patrick Peterson	Arizona/Minnesota	29

MOST TAKEAWAYS IN PATRIOTS HISTORY

Player	Total Takeaways
Raymond Clayborn	44 (36 INT, 8 opp rec)
Fred Marion	42 (29 INT, 13 opp rec)
Ty Law	40 (36 INT, 4 opp rec)
Devin McCourty	37 (31 INT, 6 opp rec)
Roland James	36 (29 INT, 7 opp rec)
Mike Haynes	35 (28 INT, 7 opp rec)

THE MOST IMPORTANT ABILITY IS AVAILABILITY

 McCourty has played in the most defensive snaps since he entered the NFL in 2010 with 11,505 defensive snaps. Malcolm Jenkins (New Orleans and Philadelphia) is second with 11,407 defensive snaps.

McCOUR-TD

 McCourty has four career touchdowns following a return of a blocked field goal for a touchdown at L.A. Chargers (12/6/20) and his 43-yard interception return for a touchdown at Seattle (9/20/20). McCourty also had an 84-yard interception return for a touchdown at Buffalo in 2018 and a 104-yard kickoff return vs. N.Y. Jets in 2012.

IN GOOD COMPANY

 McCourty earned Associated Press All-Pro Second Team honors at safety in 2013 and 2016. He also earned Second Team All-Pro Honors as a rookie in 2010 when he played cornerback. McCourty joined Pro Football Hall of Famers Rod Woodson and Ronnie Lott as the only NFL players to earn All-Pro honors at both safety and cornerback.





THE RISE OF THE GREEN GOBLIN

- DB Jalen Mills has embraced his nickname "The Green Goblin." The
 origins of the nickname started out as a joke during his rookie season
 with Philadelphia when he dyed his hair green. Mills is not sure whether it was a coach or the media but the spiderman villain nickname was
 inspired and took off with the fans.
- Said Mills, "It just kind of came from my rookie year and then just throughout my years playing for the Eagles, my style of play. That's what I get it from. It's kind of something that I stuck with."

A NUMBER CHANGE WITH A STORY

Late in the Eagles' eventual Super Bowl-winning season, Jalen's Uncle Uhkoto lost his battle with cancer. The once-close relatives had long since drifted apart and fallen out of touch. As a result, only in the wake of Uhkoto's death did Jalen learn that his uncle – a man who otherwise shunned sports – could quote his nephew's NFL statistics chapter and verse: every pass breakup, every interception, every tackle, every game, Uhkoto was keeping track of Jalen. The discovery left him with a heavy heart.

"It kind of broke me down," Jalen revealed, "because we had grown apart. We were close at one point in time. It took that moment for me to realize, this is a man I looked up to as a younger kid, and now he was looking up to me, keeping up with sports that he didn't even care about. So, I wanted to honor him in my own quiet way."

In 2021, Mills would get that opportunity. After signing his free-agent contract with New England this past spring, Jalen learned that the NFL would relax its jersey number restrictions, allowing certain positions beyond kicker, punter, and quarterback to wear single-digits on their uniforms

Mills, who wore 31 and 21 at times as an Eagle, chose No. 2 here in New England. You see, almost no one ever called Uhkoto – pronounced uh-COO-too– by his full name. They preferred his shortened nickname: Two.



VERSATILITY

- "I'm one of the guys that when you ask me what position I play, I say 'defense.' I want to be able to line up everywhere, and most importantly, I want to be able to produce everywhere."
- Began his career in 2014 in San Diego focusing on special teams and was selected to his first Pro Bowl in 2018 as a special teamer. His 2018 Pro Bowl berth was the only one that Matthew Slater did not get voted to since 2011.
- Started all 16 games at safety in 2020 for the Patriots and led the team in tackles with a career-high 107.

ADRIAN PHILLIPS HAS FIRST CAREER PICK SIX

 Phillips picked off a fourth quarter pass from QB Justin Herbert and returned it 26 yards for a touchdown at the L.A. Chargers on Oct. 31, 2021. It was Phillips' first career touchdown. It is the Patriots first interception returned for a touchdown since DB Devin McCourty returned a pick 43 yards for a touchdown at Seattle on Sept. 20, 2020. He was named AFC Defensive Player of the Week for his performance.

PHILLIPS HAS FIRST CAREER TWO-INTERCEPTION GAME

 Phillips finished with two interceptions against the Chargers. He also picked off Herbert in the second quarter. He earned AFC Defensive Player of the Week honors for his effort.



PATRIOTS SPECIAL TEAMS NOTES



BAILEY SETS TEAM RECORD

P Jake Bailey finished first in the NFL with 45.6 net yards per punt in 2020, a new single-season team record. The previous record was 41.5 by Zoltan Mesko in 2011. His gross punt average of 48.7 is also a team record, besting the 46.5 gross average by Mesko in 2011. His 45.6 net yards per punt is second all-time in NFL history in a single season to the 46.0 net average by Johnny Hekker in 2016 with the Rams.

DIMINISHING [PUNT] RETURNS

 Bailey's punting in 2020 allowed a total of just 71 punt return yards on 12 returns. It is the fewest punt return yards allowed by the Patriots in team history and the seventh-fewest punt return yards allowed in a season in NFL history. The 12 punt returns allowed are third in NFL history and second in team history to the 11 by New England in 2008.

FEWEST PUNT RETURN YARDS (SEASON)

Season	Team	PR Yards Allowed
2020	New Orleans	46
2008	Atlanta	49
1991	Buffalo	53
1997	Atlanta	55
2021	L.A. Rams	60
2018	New Orleans	60
2020	New England	71

FEWEST PUNT RETURN YARDS (TEAM HISTORY)

Season	PR Yards Allowed
2020	71
2007	75
2017	105
2001	124
2016	134
1973	152

FEWEST PUNT RETURNS ALLOWED (SEASON)

rewest Point Returns ALLOWED (SEASON)			
Season	Team	Punt Returns Allowed	
2021	L.A. Rams	9	
2008	New England	11	
2020	New England	12	
2018	New Orleans	12	
2018	L.A. Rams	12	
2007	New England	14	



DAVIS IN DOUBLE-DIGIT SPECIAL TEAMS TACKLES

Cody Davis had a single-season personal high with a team-leading 15 special teams tackles, tied for the third-most in 2021. It is the third time in his career that he has reached double-digit special teams tackles. Davis had 10 special teams tackles in 2015 with St. Louis and 10 special teams tackles in 2018 with Jacksonville.



WHAT TO LOOK FOR IN 2022

- K Nick Folk enters the 2022 season tied for eighth place on the New England all-time scoring list with 312 total points and needs 107 total points to move past Stanley Morgan (408) into seventh place. Folk is also in sixth place on the New England all-time field goal list with 76 field goals and needs 18 field goals to move past Tony Franklin (93) into fifth place.
- Folk enters the 2022 season with 55 consecutive regular season field goals made under 50 yards and needs one more to tie the NFL record of 56 straight field goals made under 50 yards set by K Ryan Succop of Tennessee (2014-17). Folk's last miss from inside the 50-yard line was a 45-yard field goal in the 2020 season-opener vs. Miami on Sept. 13.
- Folk finished tied for first in the NFL in 2021 with Daniel Carlson of the Raiders with 150 points, and tied for second in the NFL with Chris Boswell of Pittsburgh with 36 field goals, behind the 40 by Carlson
- Folk is one of 12 NFL players to have at least four seasons with 30 field goals.

MOST SEASONS WITH 30 FIELD GOALS

Player	Seasons
Justin Tucker	7
Stephen Gostkowski	5
Robbie Gould	5
John Carney	5
David Akers	5
Nick Folk	4
Graham Gano	4
Adam Vinatieri	4
Matt Prater	4
Jay Feely	4
Matt Stover	4
Matt Bryant	4

LOCAL LINEAGE

 Folk's mother is a direct descendant of William Bradford, a founder, settler and longtime governor of the Plymouth Colony settlement. Bradford was also a passenger on the Mayflower's original voyage to America.



FOLK HERO

Folk kicked his second game-winning field goal as time expired in 2020, connecting on a 50-yard field goal against Arizona (11/29/20) to give the Patriots a 20-17 win. He had a 51-yard game-winning field goal as time expired at the New York Jets on Nov. 9, 2020 to give the Patriots a 30-27 victory. He is the first NFL kicker with two game-winning field goals as time expired in a single season. Overall, he has three game-winning field goals as time expired. He also kicked a 53-yard game-winning field goal as time expired at Buffalo on Oct. 8, 2007, when he was a rookie with the Dallas Cowboys.

FOLK DIGS THE LONG BALL

 Folk owns the record for the two longest field goals as time expired in franchise history with a 50-yard game-winning field goal vs. Arizona (11/29/20) and a 51-yarder he hit at N.Y. Jets (11/9). The previous long was 48 yards by Adam Vinatieri in Super Bowl XXXVI vs. the St. Louis Rams.

FOLK SETS TEAM RECORD FOR CONSECUTIVE FIELD GOALS

Folk set the team record with 33 consecutive field goals after connecting on field goals of 46, 49, 32 and 26 yards at the New York (9/19/21) and extended that mark to 36 straight field with a 27-yarder vs. Tampa Bay before missing a 56-yarder in the fourth quarter. He passed Stephen Gostkowski, who connected on 31 straight field goals. After missing his first two field goals of the 2020 season, he kicked 36 straight field goals. Folk's previous longest streak was 23 straight field goals in 2013 when he played for the New York Jets. The NFL record is 44 straight field goals by Adam Vinatieri.

MOST CONSECUTIVE FIELD GOALS/PATRIOTS HISTORY

LCO IIVE I ILLD GOALS/I A		
36	Nick Folk	
31	Stephen Gostkowski	
25	Adam Vinatieri	
23	Adam Vinatieri	
21	Stephen Gostkowski	

MOST CONSECUTIVE FIELD GOALS/NFL HISTORY

Field Goals	Player	Team	Year
44	Adam Vinatieri	Indianapolis	2015-16
42	Mike Vaderjagt	Indianapolis	2002-04
40	Gary Anderson	SF/MIN	1997-98
37	Graham Gano	New York Giants	2020-2021
37	Jason Myers	Seattle	2019-2021
36	Nick Folk	Patriots	2020-2021
36	Matt Stover	Baltimore	2005-2006
35	Justin Tucker	Baltimore	2015-16
35	Adam Vinatieri	Indianapolis	2013-14
33	Robbie Gould	San Francisco	2017-18
33	Justin Tucker	Baltimore	2013

FOLK DRILLS TWO 52-YARD FIELD GOALS LONGEST FIELD GOALS AS A MEMBER OF THE PATRIOTS

Folk drilled a 52-yard field goal in the second quarter and 52-yard field goal in the third quarter at Houston (10/10/21), his longest field goals as a member of the Patriots. His longest to that point as a Patriots was a 51-yard field goal on Dec. 21, 2019 vs. Buffalo and a 51-yard field goal at the New York Jets on Nov. 9, 2020. His career-long is a 56-yard field goal on Oct. 17, 2010 at Denver when he played for the New York Jets

FOLK HAS SECOND NFL GAME WITH TWO 50-YARD FIELD GOALS

 Folk had his second NFL game with two 50-yard field goals at Houston (10/10/21). He had two 51-yard field goals on Nov. 18, 2012 at St. Louis as a member of the New York Jets.

FOLK BECOMES SECOND PATS PLAYER TO CONNECT ON TWO 50-YARD FIELD GOALS IN ONE GAME

 Folk is the second Patriots player to have two 50-yard field goals in one game after he drilled two 52-yard field goals at Houston on Oct. 10, 2021.
 K Stephen Gostkowski accomplished the feat three times, with the most recent happening against Oakland on Nov. 19, 2017 in Mexico City.

FOLK 4-FOR-4 ON FIELD GOALS IN FOUR 2021 ROAD GAME

Folk connected on all four field goals (52, 52, 32 and 21) at Houston on Oct. 10, 2021 and was named AFC Special Teams Player of the Week. He connected on four field goals in four of the eight 2021 road games - at the N.Y. Jets (9/19), at LA Chargers (10/31) and at Atlanta (11/18). Overall he has had at least four field goals in a game 14 times and six times as a member of the Patriots. He has connected on five field goals in a game three times, including making five field goals vs. Tennessee (11/28/21)

FOLK CONNECTS ON HIS 300TH CAREER FIELD GOAL

Folk (321) became the 35th NFL player to reach 300 career field goals following his 39-yard field goal in the second quarter at the New York Jets on Oct. 24, 2021. He became the fifth active kicker to reach 300 career field goals, joining Robbie Gould (420), Mason Crosby (370), Matt Prater (351) and Justin Tucker (326).

FOLK MAKES 5TH 50-YARD FIELD GOAL OF THE 2021 SEASON

 Folk connected on a 52-yard field goal vs. Tennessee on Nov. 28, 2021 in the fourth quarter. It was his fifth 50-yard field goal of the 2021 season to tie the team record for most 50-yard field goals in one season. Stephen Gostkowski had five 50-yard field goals in 2013.

HISTORICALLY ACCURATE

 Folk posted the third-best field goal percentage in New England history in 2020. He was 36-of-39 (92.3) in 2021.

HIGHEST FIELD GOAL PERCENTAGE IN SEASON/PATRIOTS

Player	Field Goal Percentage
Stephen Gostkowski	94.6 (35-of-37) in 2014
Adam Vinatieri	93.9 (31-of-33) in 2004
Nick Folk	92.9 (26-of-28) in 2020
Stephen Gostkowski	92.7 (38-of-41) in 2013

FOLK HITS 30 FIELD GOAL MARK

Folk had a career high with 36 field goals in 2021, tied for the third-most in
a single season in team history. Folk reached 30 field goals in season for
the fourth time in his career (30 in 2010, 33 in 2013), (32 in 2014 and 36 n
2021). The Patriots have now had a player reach 30 field goals in a season
nine times.

PATRIOTS RECORD FOR MOST FIELD GOALS IN A SEASON

Player	Field Goals
Stephen Gostkowski	38 in 2013
Stephen Gostkowski	37 in 2017
Nick Folk	36 in 2021
Stephen Gostkowski	36 in 2008
Stephen Gostkowski	35 in 2014
Stephen Gostkowski	33 in 2015
Tony Franklin	32 in 1986
Adam Vinatieri	31 in 1998
Adam Vinatieri	31 in 2004





WHAT TO LOOK FOR IN 2022

- Matthew Slater earned his 10th Pro Bowl invitation in 2021, extending
 his NFL record for most Pro Bowl selections as a special teamer. Slater has the second-most Pro Bowl selections as a Patriot with 10. Tom
 Brady holds the franchise record with 14. He is one of three active players to be selected to 10 Pro Bowls, joining Tom Brady (15) and Aaron
 Rodgers (10).
- Slater is in his 15th season with the Patriots in 2022, tied with Troy Brown and Julius Adams, behind only the 20 by Tom Brady and the 16 by Steve Grogan.
- Slater has played in 207 regular season games, behind the 285 by Tom Brady and the 212 by Bruce Armstrong. If he plays in all 17 games in 2022 he will move into second place with 223 games played in a Patriots uniform
- Slater (102) needs to play in one more game at Gillette Stadium to break a tie with Stephen Gostkowski for the second-most games played at Gillette, behind Tom Brady (134).
- Slater enters the 2022 season having played in 25 postseason games, tied for the eighth-most postseason games played in NFL history.

REGARDED HIGHLY BY HEAD COACH BILL BELICHICK

ESPN Patriots beat writer Mike Reiss reported Bill Belichick complimenting Slater on being one of the best in special teams. [He] will go up there, in the kicking game, with [Tom] Brady on offense and [Lawrence] Taylor on defense. So I feel very, very fortunate to have the opportunity to coach all the players, but I'd say those three in particular."

SLATER REACHES 200 GAMES

 Slater played in his 200th career regular season game against the Atlanta Falcons (11/18/21). He is the fifth Patriots player to reach 200 regular season games.

MOST REGULAR SEASON GAMES PLAYED

285 Tom Brady
212 Bruce Armstrong
207 Matthew Slater
206 Julius Adams
204 Stephen Gostkowski

 Slater became the third Patriots player to play in 100 career regular season games at Gillette Stadium in the game vs. Tennessee on Nov. 28, 2021.

MOST REGULAR SEASON GILLETTE STADIUM GAMES PLAYED FOR THE PATRIOTS

134 Tom Brady102 Matthew Slater102 Stephen Gostkowski

LIKE FATHER LIKE SON

 Slater is one of 10 sons of Hall of Fame members to be drafted in NFL history.

HALL OF FAME FATHERS WITH SONS DRAFTED IN THE NFL

Jackie Slater (class of 2001) - son, Matthew Slater (NE)

Bobby Bell (class of 1983) — son, Bobby Bell (NYJ)
Tony Dorsett (class of 1994) — son, Anthony Dorsett (HOU)
Bob Griese (class of 1990) — son, Brian Griese (DEN)
Russ Grimm (class of 2010) — son, Cody Grimm (TB)

Howie Long (class of 2000) – sons Chris Long (STL) and Kyle Long (CHI) Bruce Matthews (class of 2007) – son, Jake Matthews (ATL) Don Shula (class of 1997) – son, Mike Shula (TB)

Kellen Winslow (class of 1995) – son, Kellen Winslow (CLE)

ELECTED TEAM LEADER

- Slater has been named to 10 Pro Bowls for his special teams work, but perhaps more revealing of his value to New England is the fact that he was elected a captain by his teammates for the 12th straight season in 2022
- He shared what it means to be a captain in a story published by The Boston Globe. "You have to be able to put others before yourself. Being a captain and leadership is about serving, and to me, that means a great deal of sacrifice putting aside personal agendas for the greater common goal. Leadership is equated with sacrifice. I think you have to be willing to do whatever it takes for the unit to succeed. I think you need to lead by example. A lot of times, it's about what you do, not what you say."

PRO BOWL RECORD



Slater has earned 10 Pro Bowl invitations (2011-17, 19-21) as a special teams player. Steve Tasker (1987, 90-95) has the second-most with seven Pro Bowl selections. Slater is also the only special teams player to earn seven consecutive Pro Bowls, which he did from 2011-17.

ALL-STAR COMBINATION

Slater was voted to the Pro Bowl for seven straight seasons from 2011-17 and three more from 2019-21. Those 10 selections are three more than the seven that his father earned with the L.A. Rams. The Slater family's 17 combined Pro Bowls are the second-most among father-son contingents to have been voted to at least one Pro Bowl each.

MOST FATHER AND SON PRO BOWL SELECTIONS

Players	Pro Bowls
Archie (2), Peyton (14) and Eli Manning (4)	20
Jackie (7) and Matthew Slater (10)	17

SLATER'S EMERGENCE WAS SPECIAL

• Bill Belichick acknowledged Matthew Slater's role as a gunner on special teams: "Matt is one of the best in the league," Belichick said. "Any time the punt return team has to double somebody, that makes it one less guy they can use somewhere else in the return. He almost always draws two guys out there unless they're in an eight-man rush. Most of the time, there's two guys out there — fourth-and-short, where they're trying to protect the box — but he draws a lot of double teams, and deservedly so. He does an outstanding job of covering punts."



SLATER'S SCORE

During a 2007 game against Arizona State, UCLA's Matthew Slater returned a kickoff 89 yards for the final touchdown of his collegiate career. In the Patriots 16-10 win over Buffalo on Sept. 29, 2019, DB J.C. Jackson blocked a punt, which Slater returned 11 yards for his first NFL touchdown, 12 seasons after his last touchdown.

SLATER IS THE PATRIOTS ALL-TIME SPECIAL TEAMS LEADER

Slater is the team's all-time leader in special teams tackles with 159.
 Since 1994, Slater is third among all NFL players, behind only Larry Izzo (205) and Keith Burns (197).

MOST REGULAR SEASON SPECIAL TEAMS TACKLES

159	Matthew Sla	
143	Larry Izzo	
91	Nate Ebner	

SLATER EXTENDS HIS SPECIAL TEAMS LEAD

 Slater added two special teams tackles in the 2021 postseason and now has 23 total postseason special teams tackles, the most postseason special teams tackles since the statistic was tracked beginning in 1994.

PATRIOTS ALL-TIME LEADING POSTSEASON SPECIAL TEAMS TACKLES

<u>Player</u>	Special Teams Tackles
Matthew Slater	23
Larry Izzo	17
Eric Alexander	13
Matt Chatham	13
Je'Rod Cherry	12

MOST POSTSEASON SPECIAL TEAMS TACKLES IN NFL HISTORY (SINCE 1994)

<u>Player</u>	Special Teams Tackles
Matthew Slater	23
Larry Izzo	21
Brendon Ayanbadejo	16
Mark Pike	16





PATRIOTS PLAYER FOUNDATION WORK



- The Josh Uche Foundation was created to empower and provide at-risk youth with educational advancement, resource programming, mentorship, and mental health empowerment.
- Josh plans to start an annual football camp that incorporates yoga and athletic mobility to show young athletes that there's more to physical fitness than just lifting weights and running fast.
- On top of the introduction of the football camps, Josh Uche is currently in the process of developing a mental health app for athletes.



- Wise Up & Co. is a foundation started by Patriots defensive lineman Deatrich Wise Jr. and his brothers, Daniel and Solomon Wise. The brothers started the foundation to leverage their name off the field with the aim to have a positive impact on the community.
- Deatrich has been a community pillar by supporting organizations that share the same mission, to assist youth, fight hunger, and celebrate individuality. He has been involved with Big Brothers, Big Sisters and on a yearly basis, runs a Thanksgiving and Christmas drive to support those in the local Massachusetts community.
- To support the Wise Up & Co. Foundation or to find out more, scan the QR code.



The Chauxdown Foundation empowers at-risk youth through fitness, literacy and educational programming. The foundation has helped serve and impact over 2,000 youth in the Miami, Florida and Plaquemine, Louisiana communities. Chauxdown has impacted the community in a variety of ways, from giving children toys to play with, to making sure they have the proper school supplies to receive proper education at school.



- The Lawrence Guy Family Foundation is a 501c(3) organization that provides resources and opportunities for financially disadvantaged families. Lawrence and his wife, Andrea Guy, established the foundation in 2019 with the goal to inspire and help families to achieve their full potential
- The Guy family hosted their 11th annual "Guy Family Thanksgiving Giveaway" event at Orchard Gardens Boys & Girls Club of Boston on Tuesday, November 16, 2021. The foundation partnered with Roche Bros. Supermarkets to provide 150 families in need with groceries for their Thanksgiving meals. Each family received a turkey, fresh vegetables, sides, and fixings.
- On Tuesday, November 23, 2021 Lawrence & Andrea Guy donated 400 turkeys and Thanksgiving dinners to the students and families of the Martin Luther King School in Dorchester, MA.





- Founded by Carl Davis of the New England Patriots, Trenchwork Foundation, Inc. focuses on revitalizing Carl's hometown of Detroit, Michigan through construction of new and renovation of existing homes. The Trenchwork Foundation will help create opportunities for the children of our future.
- To support the Trenchwork Foundation or to find out more, scan the QR code.
- On top of the Trenchwork Foundation, Carl partnered up with his aunt, Pazzella Colston Bonner, to fight homelessness among military veterans through the creation of a non-profit organization Homes for Heroic Forgotten Veterans.



The mission of the Jonathan Jones Next Step Foundation, Inc. is to educate youth on practical life application, to encourage professional development and to empower them through education and mentorship. Established in 2019, the idea was born from Jones' love and recognition for developing youth; whether it is by way of football camps, meal distributions or fundraisers, and to pour back into them. However, he was no stranger to volunteerism; growing up, he would volunteer in the community at a local soup kitchen and became a change agent at a young age. He knew that when he became a professional football player, he would then have the vehicle and platform to give back on a larger scale.



- The Children's Tumor Foundation has a special place in Patriots kicker Nick Folk's heart. His cousin, Blake, has neurofibromatosis (NF), a genetic disorder that causes tumors to grow on nerves throughout the body. The term NF represents three distinct disorders: NF1, NF2 and schwannomatosis. For Blake, his NF impacts him most where his optic nerves cross in his brain. He currently has 5 brain tumors.
- Though NF affects over 2.5 million people worldwide, it is still relatively unknown in the general public. The Children's Tumor Foundation's MAKE NF VISIBLE campaign brings awareness and inclusion to all NF patients. Those with visible signs of NF struggle to be seen as more than just their NF, while patients whose NF is invisible struggle to make others understand. MAKE NF VISIBLE is about seeing NF, and seeing the person living with it. Learn more at makenfvisible.org.



- The Slater Family Foundation was established in 2020 by Matthew Slater and his wife Dr. Shahrzad Slater. The Foundation aims at empowering individuals, churches, schools, and community groups in all aspects of health and well-being including: spiritual, relational, medical, educational, economical, environmental and to the Glory of God.
- In addition to the Foundation, Matthew and Shahrzad have over the years supported a range of non-profit organizations including; International Justice Mission, Compassion International, Ron Burton Training Village, World Vision, the ELISHA Project, Barnabas Fund, Voice of the Martyrs, and Open Doors.
- Despite building a Foundation of their own, the Slaters hope to continue to work alongside non-profits, bringing attention to multiple causes and organizations.

ALL-TIME PLAYOFF RESULTS

The Patriots have compiled a 37-22 record in their 59 playoff games and their .627 playoff winning percentage is the best in NFL history among teams that have played at least 15 postseason games.

PATRIOTS PLAYOFF RECORD BY ROUND

Round	Record
First Round*	0-1
Wild Card Round	4-5
Divisional Round	16-6
AFC Championship	11-4
AFL Championship	0-1
Super Bowl	6-5
Total	

*1982 Strike Season

ALL-TIME BEST NFL PLAYOFF RECORDS (MINIMUM 15 POSTSEASON GAMES)

Team	Wins	Losses	Win Pct.
New England	37	22	.627
San Francisco	34	22	.607
Baltimore	16	11	.593
Green Bay	36	25	.590
Pittsburgh	36	27	.571
Las Vegas	25	20	.556
Denver	23	19	.548

MOST POSTSEASON WINS ALL-TIME

Team	Wins
New England Patriots	37
Green Bay Packers	36
Pittsburgh Steelers	36
Dallas Cowboys	35
San Francisco 49ers	34
Los Angeles Rams	26

PATRIOTS IN THE PLAYOFFS

The Patriots have qualified for the playoffs 28 times in their 62-year history. Twenty-two of those playoff berths have come in the 28 seasons since Robert Kraft purchased the team in 1994, a dramatic contrast to the six total playoff berths the team earned in its first 34 years of existence. The Patriots have won 22 division crowns - 19 since Robert Kraft's purchase in 1994 and 17 in the last 21 seasons.

PATRIOTS PLAYOFF SEASONS (28)

	PAIRIOISPLA	AIOF	JEA	30N3 (20)
Year	How Qualified	Seed	Rec.	Result
2021	Wild Card	6	0-1	Wild Card Round
2019	Division Champions	3	0-1	Wild Card Round
2018	Division Champions	2	3-0	Super Bowl Champions
2017	Division Champions	1	2-1	AFC Champions
2016	Division Champions	1	3-0	Super Bowl Champions
2015	Division Champions	2	1-1	AFC Championship Game
2014	Division Champions	1	3-0	Super Bowl Champions
2013	Division Champions	2	1-1	AFC Championship Game
2012	Division Champions	2	1-1	AFC Championship Game
2011	Division Champions	1	2-1	AFC Champions
2010	Division Champions	1	0-1	AFC Divisional Round
2009	Division Champions	3	0-1	Wild Card Round
2007	Division Champions	1	2-1	AFC Champions
2006	Division Champions	4	2-1	AFC Championship Game
2005	Division Champions	4	1-1	AFC Divisional Round
2004	Division Champions	2	3-0	Super Bowl Champions
2003	Division Champions	1	3-0	Super Bowl Champions
2001	Division Champions	2	3-0	Super Bowl Champions
1998	Wild Card	6	0-1	Wild Card Round
1997	Division Champions	3	1-1	AFC Divisional Round
1996	Division Champions	2	2-1	AFC Champions
1994	Wild Card	5	0-1	Wild Card Round
1986	Division Champions	3	0-1	AFC Divisional Round
1985	Wild Card	5	3-1	AFC Champions
1982*	16-Team Format	7	0-1	First Round
1978	Division Champions	2	0-1	AFC Divisional Round
1976	Wild Card	4	0-1	AFC Divisional Round
1963	Division Champions		1-1	AFL Championship Game

*-Strike Year | Bold indicates Kraft era

37-22 Record

PLAYOFF BERTHS UNDER KRAFT

New England has qualified for the playoffs 28 times in the team's 62-year history. The Patriots have earned 22 of those playoff berths in the 28 seasons since Rob-

ert Kraft purchased the team in 1994. New England has won 22 division crowns overall (21 AFC East crowns) and has qualified as a Wild Card team on five occasions (1976, '85, '94, '98 and 2021). The Patriots also qualified for the playoffs in 1982 as part of a 16-team tournament following a players' strike.



ANNUAL ACHIEVEMENT

The Patriots are also the only team to win more than half of their games in 19 straight seasons since the 1970 AFL-NFL merger, more than the 49ers (16 straight from 1983-98) and the Cowboys (16 straight from 1970-85).

The Patriots have now won nine or more games in 24 of the 28 seasons Robert Kraft has owned the team.

MOST CONSECUTIVE WINNING SEASONS (SINCE 1970 NFL MERGER)

Team	Years	Winning Seasons
New England	2001-19	19
San Francisco	1983-98	16
Dallas	1970-85	16
Oakland	1970-80	11

MOST CONSECUTIVE WINNING SEASONS ALL-TIME

Team	Years	Winning Seasons
Dallas	1966-85	20
New England	2001-19	19
San Francisco	1983-98	16
Oakland	1965-80	16
Chicago	1930-44	15
Green Bay	1934-47	14
Cleveland	1957-69	13

CONTINUED ADVANCEMENT

TEAMS TO WIN AT LEAST ONE PLAYOFF GAME IN CONSECUTIVE SEASONS

Team	Years	Consec. Seasons	Wins
New England	2011-18	8	16
Dallas	1991-96	6	12
Seattle	2012-16	5	8
New England	2003-07	5	11
Baltimore	2008-12	5	9
Philadelphia	2000-04	5	7
Green Bay	1993-97	5	9
Oakland	1973-77	5	7

AFC EAST CHAMPIONS

The New England Patriots claimed the AFC East Division title for the 11th consecutive season and for the 19th time under Robert Kraft in 2019. New England joined the Atlanta Braves as the only franchises from the NFL, NBA, MLB or NHL to win at least 10 straight division titles. Atlanta won 14 consecutive division championships from 1991-2005.

DIVISION CHAMPIONSHIPS SINCE 1994

New England	19
Green Bay	
Pittsburgh	14
Indianapolis	10

WWW.PATRIOTS.COM 58 @PATRIOTS

PLAYOFF TRENDS SINCE 1970

PATRIOTS PLAYOFF TRENDS (SINCE 1970 NFL MERGER)

All-Time (36-21)	Record
vs. AFC	30-16
vs. NFC	6-5
Home	23-5
Away	7-11
Neutral	6-5
Leading at Halftime	27-4
Trailing at Halftime	6-15
Tied at Halftime	3-2
Leading After 3 Quarters	26-4
Tied After 3 Quarters	
Trailing After 3 Quarters	6-17
Decided by 7 Points or Fewer	15-10
Decided by 3 Points or Fewer	7-4
When Scoring First	27-8
When Not Scoring First	
Positive Turnover Ratio	
Even Turnover Ratio	
Negative Turnover Ratio	
Winning or Even Penalty Ratio	27-5
Losing Penalty Ratio	
With a 100-Yard Rusher	
Without a 100-Yard Rusher	
With a 100-Yard Receiver	
Without a 100-Yard Receiver	
When Allowing a 100-Yard Rusher	
When Not Allowing a 100-Yard Rusher	
When Allowing a 100-Yard Receiver	
When Not Allowing a 100-Yard Receiver	
With a 300-Yard Passer	
Without a 300-Yard Passer	
Allowing a 300-Yard Passer	
Not Allowing a 300-Yard Passer	28-17

RECORD PLAYOFF PARTICIPATION

The Patriots played at least one postseason game for 11 straight seasons from 2009-19, the most consecutive seasons participating in a postseason game in NFL history.

MOST CONSECUTIVE SEASONS PARTICIPATING IN A PLAYOFF GAME

Team	Consec. Seasons (Yrs)		
New England	11 (2009-19)		
Dallas	9 (1975-83)		
Indianapolis	9 (2002-10)		
Dallas	8 (1966-73)		
Green Bay	8 (2009-16)		
L.A. Rams	8 (1973-80)		
Pittsburgh	8 (1972-79)		
San Francisco	8 (1983-90)		

MOST PLAYOFF WINS IN A DECADE

The Patriots won 16 playoff games in the 2010's, a new record for the most playoff victories by any NFL team in a decade.

MOST PLAYOFF VICTORIES IN A DECADE

Team	Decade	Playoff Wins	Championships
New England	2010s	16	2014, 16, 18
New England	2000s	14	2001, 03, 04
Dallas	1970s	14	1971, 77
Pittsburgh	1970s	14	1974-75, 1978-79
San Francisco	1980s	13	1981, 84, 1988-89
Dallas	1990s	12	1992-93, 95
Washington	1980s	11	1982, 87
Buffalo	1990s	10	
Philadelphia	2000s	10	-
Pittsburgh	2000s	10	2005, 08

SUSTAINED PLAYOFF SUCCESS

The Patriots won 12 playoff games from 2014-18, the NFL's highest playoff victory total over a five-season span.

MOST PLAYOFF VICTORIES IN A FIVE-YEAR SPAN

Team	5-Year Span	Playoff Wins	SB Wins
New England	2014-18	12	3
New England	2003-07	11	2
Dallas	1991-95	11	3
Dallas	1992-96	11	3
New England	2013-17	10	2
New England	2001-05	10	3
Pittsburgh	1974-78	10	3
Pittsburgh	1975-79	10	3

PATS REACH 50 PLAYOFF GAMES

The Patriots are one of six NFL teams with 50 or more postseason games played in their franchise's history.

MOST POSTSEASON GAMES PLAYED

Team	Games Played
Dallas	64
Pittsburgh	63
Green Bay	61
New England	59
San Francisco	56
L.A. Rams	52
Minnesota	51

PATRIOTS AT HOME IN THE PLAYOFFS

The Patriots are 23-5 (.821) at home in the playoffs in their history. Twenty-seven of the franchise's 28 home playoff games have taken place since Robert Kraft purchased the team in 1994. After Kraft bought the team, the Patriots won 11 consecutive home playoff games before experiencing a home loss.

PATRIOTS AT HOME IN THE PLAYOFFS (23-5)

Date	Round	Opponent	W/L	Score
01/04/20	AFC Wild Card	Tennessee	L	13-20
01/13/19	AFC Divisional	L.A. Chargers	W	41-28
01/21/18	AFC Championship	Jacksonville	W	24-20
01/13/18	AFC Divisional	Tennessee	W	35-14
01/22/17	AFC Championship	Pittsburgh	W	36-17
01/14/17	AFC Divisional	Houston	W	34-16
01/16/16	AFC Divisional	Kansas City	W	27-20
01/18/15	AFC Championship	Indianapolis	W	45-7
01/10/15	AFC Divisional	Baltimore	W	35-31
01/11/14	AFC Divisional	Indianapolis	W	43-22
01/20/13	AFC Championship	Baltimore	L	13-28
01/13/13	AFC Divisional	Houston	W	41-28
01/22/12	AFC Championship	Baltimore	W	23-20
01/14/12	AFC Divisional	Denver	W	45-10
01/16/11	AFC Divisional	N.Y. Jets	L	21-28
01/10/10	AFC Wild Card	Baltimore	L	14-33
01/20/08	AFC Championship	San Diego	W	21-12
01/12/08	AFC Divisional	Jacksonville	W	31-20
01/07/07	AFC Wild Card	N.Y. Jets	W	37-16
01/07/06	AFC Wild Card	Jacksonville	W	28-3
01/16/05	AFC Divisional	Indianapolis	W	20-3
01/18/04	AFC Championship	Indianapolis	W	24-14
01/10/04	AFC Divisional	Tennessee	W	17-14
01/19/02	AFC Divisional	Oakland	W	16-13 (OT)
12/28/97	AFC Wild Card	Miami	W	17-3
01/12/97	AFC Championship	Jacksonville	W	20-6
01/05/97	AFC Divisional	Pittsburgh	W	28-3
12/31/78	AFC Divisional	Houston	L	14-31

CONSECUTIVE SEASONS AT .500

The Patriots have 35 seasons in which the team has finished above .500 since the 1970 merger. New England also led the NFL with 19 consecutive winning seasons (2001-19).

MOST CONSECUTIVE SEASONS AT .500 OR BETTER

Team	Seasons	Consecutive Seasons
Dallas	1965-85	21
New England	2001-19	19
Pittsburgh	2004-21	18
Cleveland	1957-73	17

STRONG IN THE SECOND HALF

Since 2001, the Patriots have done a remarkable job of finishing the season strong, compiling an NFL-best 120-42 (.741) record in games on or after Thanksgiving.

PATRIOTS BEFORE AND AFTER THANKSGIVING SINCE 2001

	511101		
Season	Pre-Thanksgiving	Post-Thanksgiving	Overall
2001	5-5 (.500)	9-0 (1.000)	14-5*
2002	6-5 (.545)	3-2 (.600)^	9-7
2003	9-2 (.818)	8-0 (1.000)	17-2*
2004	9-1 (.900)	8-1 (.889)	17-2*
2005	6-4 (.600)	5-3 (.625)	11-7*
2006	7-3 (.700)	7-2 (.778)	14-5*
2007	10-0 (1.000)	8-1 (.889)	18-1*
2008	7-4 (.636)	4-1 (.800)	11-5
2009	7-3 (.700)	3-4 (.429)	10-7*
2010	8-2 (.800)	6-1 (.857)^	14-3*
2011	7-3 (.700)	8-1 (.889)	15-4*
2012	7-3 (.700)	6-2 (.750)^	13-5*
2013	8-3 (.727)	5-2 (.714)	13-5*
2014	9-2 (.818)	6-2 (.750)	15-4*
2015	10-0 (1.000)	3-5 (.375)	13-5*
2016	8-2 (.800)	9-0 (1.000)	17-2*
2017	8-2 (.800)	7-2 (.778)	15-4*
2018	7-3 (.700)	7-2 (.778)	14-5*
2019	10-1 (.909)	2-4 (.333)	12-5*
2020	4-6 (.400)	3-3 (.500)	7-9
2021	7-4 (.636)	3-4 (.429)	10-8
Totals	159-58 (.733)	120-42 (.741)	279-100

^{*-}Includes playoffs ^Includes games played on Thanksgiving

BEST RECORDS ON OR AFTER THANKSGIVING SINCE 2001 (INCLUDING PLAYOFFS)

Team	W	L	T	Pct.
New England	120	42	0	.741
Green Bay	96	54	0	.640
Pittsburgh	95	54	0	.638
Philadelphia	87	60	0	.592
Baltimore	84	60	0	.583

FORCING THE ISSUE

The Patriots lead the NFL with a plus-232 turnover margin since 1994.

NFL TURNOVER MARGIN SINCE 1994

New England	+232
Kansas City	+164
Green Bay	+138

SHARP AT GILLETTE

The Patriots not only have the second-best home record at their home stadium in the NFL since 1970, but the club also owns three 20-plus home win streaks in Gillette Stadium history: a 20-game regular season win streak from 2008-11 and two 21-game win streaks that includes the playoffs.

Gillette STADIUM

HIGHEST HOME WINNING PERCENTAGE SINCE 1970 (MINIMUM 25 GAMES)

Team	Stadium	W-L-T	Win Pct.
Miami	Orange Bowl	101-22-1	.819
New England	Gillette Stadium	130-31-0	.807
Minnesota	Metropolitan Stadium	64-23-1	.733
Pittsburgh	Acrisure Stadium	122-45-2	.728
Pittsburgh	Three Rivers Stadium	169-67-0	.716
Denver	Mile High Stadium	167-66-4	.715
Baltimore	MT&T Bank Stadium	136-57-0	.705
Seattle	Lumen Field	110-51-0	.683

LONGEST HOME WINNING STREAK/PATRIOTS HISTORY (REGULAR SEASON ONLY)

Streak	First Win	Last Win
20	Dec. 21, 2008	Oct. 16, 2011
18	Oct. 22, 2017	Nov. 24, 2019
18	Dec. 29, 2002	Sept. 8, 2005
16	Dec. 30, 2012	Dec. 28, 2014
12	Nov. 26, 2006	Sept. 7, 2008
10	Sept. 18, 1976	Oct. 30, 1977

LONGEST HOME WINNING STREAK/NFL HISTORY (REGULAR SEASON)

Streak	Ieam
27	Miami (1971-74)
25	Green Bay (1995-98)
24	Denver (1996-98)
20	New England (2008-11)
20	Green Bay (1928-32)

LONGEST HOME WINNING STREAK/PATRIOTS HISTORY (REGULAR SEASON AND POSTSEASON)

Streak	First Win	Last Win
21	Oct. 22, 2017	Nov. 24, 2019
21	Dec 29 2002	Sent 8 2005

LONGEST HOME WINNING STREAK/NFL HISTORY (REGULAR SEASON AND POSTSEASON)

Streak	Team
31	Miami (1971-74)
29	Green Bay (1995-98)
21	New England (2017-19)
21	New England (2002-05)
20	Green Bay (1929-32)

TOP OFFENSE

The Patriots finished in the top-10 in offense for seven straight seasons (2007-13), third behind the San Francisco 49ers with 15 (1982-96) and the 11 straight by New Orleans (2006-16).

TOP-10 OFFENSE

Since the 1970 merger, the Patriots offense has finished with a top-10 ranking 23 times, including 13 times under Bill Belichick.

TOP-10 OFFENSE UNDER BILL BELICHICK

Year	Rank	Yards per Game
2018	5	393.4
2017	1	394.2
2016	4	386.3
2015	6	374.4
2013	7	384.5
2012	1	427.9
2011	2	428.0
2010	8	363.8
2009	3	397.3
2008	5	365.4
2007	1	411.3
2005	7	352.0
2004	7	411.3

BEND DON'T BREAK

The Patriots finished first in the NFL in total defense for the first time in team history in 2019 and first in points allowed for the third time in team history.

PATRIOTS DEFENSIVE RANKINGS SINCE 2000

Year	Avg. Points Allowed	Avg. Yds Allowed
2021	17.8 (2)	
2020	22.1 (7)	353.8 (15)
2019	14.0 (1)	275.9 (1)
	20.3 (7)	
2017	18.5 (5)	366.0 (29)
2016	15.6 (1)	326.4 (8)
2015	19.7 (10)	339.4 (9)
2014	19.5 (8)	344.1 (13)
2013	21.1 (10)	373.1 (26)
2012	20.7 (9t)	373.3 (25)
2011	21.4 (15)	411.1 (31)
2010	19.6 (8)	365.5 (25)
2009	17.8 (5)	320.2 (11)
2008	19.3 (8)	309.0 (10)
2007	17.1 (4)	288.3 (4)
2006	14.8 (2)	294.4 (6)
2005	21.1 (17)	330.2 (26)
2004	16.3 (2t)	310.6 (9)
2003	14.9 (1)	291.6 (7)
2002	21.6 (17)	336.1 (23)
2001	17.0 (6)	334.5 (24)
2000	21.1 (17)	334.6 (20)

IN A RUSH FOR THE END ZONE

Since 2003, the Patriots and Saints are the only teams to average at least one rushing touchdown per game. The Patriots have 339 rushing touchdowns in 306 games.

MOST RUSHING TOUCHDOWNS SINCE 2003 (REGULAR SEASON ONLY)

_ *	
Team	Rush TDs since 2003
New England	339
New Orleans	306

HISTORIC SCORING CLIP

The Patriots had a historic scoring output over a three-game span in October and November 2014. New England tied a team record by scoring 40 or more points in three consecutive games from Oct. 26 to Nov. 16. The Patriots also scored 40 or more in three straight games in 2007. The Patriots have scored 40 or more points 71 times in team history, including 44 times since Bill Belichick became head coach in 2000. and 28 times since 2010.

MOST CONSECUTIVE GAMES WITH 40+ POINTS IN PATRIOTS HISTORY

Gm	Year	Game 1	Game 2	Game 3
3	2014	10/26/14 (51-23 v. CHI)	11/02/14 (43-21 v. DEN)	11/16/14 (42-20 @ IND)
3	2007	10/14/07 (48-27 @ DAL)	10/21/07 (49-28 @ MIA)	10/28/07 (52-7 v. WAS)
2	1962	09/21/62 (41-16 v. DEN)	10/06/62 (43-14 @ NYT)	
2	2002	09/15/02 (44-7 @ NYJ)	09/22/02 (41-38 v. KC)	
2	2008	12/14/08 (49-26 @ OAK)	12/21/08 (47-7 v. ARZ)	
2	2010	11/25/10 (45-24 @ DET)	12/06/10 (45-3 v. NYJ)	
2	2012	11/18/12 (59-24 v. IND)	11/22/12 (49-19 @ NYJ)	
2	2015	09/20/15 (40-32 @ BUF)	09/27/15 (51-17 vs. JACK)	

SCORING FLURRY

The Patriots scored three touchdowns in a 57-second span during the final two minutes of the first half against Chicago on Oct. 26, 2014, turning a 17-7 lead into a 38-7 cushion. It was the fastest three-touchdown flurry in the NFL since the Patriots had three touchdowns in 52 seconds against the New York Jets on Nov. 22, 2012. The Patriots are one of three teams to score three touchdowns in under a minute since the 1970 merger, and are the only team to have achieved the feat twice.

NFL TEAMS TO SCORE THREE TDS IN LESS THAN ONE MINUTE

Team	Opponent	Date
New England	Chicago	10/26/14
New England	N.Y. Jets	11/22/12
Seattle	Minnesota	09/29/02
Atlanta	Carolina	10/04/98

COMEBACKS FOR THE AGES

The Patriots have staged two historic come-from-behind victories over the past several seasons:

Bill Belichick coached the Patriots back from a 25-point deficit to win Super Bowl LI. A comeback of that magnitude is extremely rare. There had been 2,656 games in which a team led by 25 points or more in NFL history, including the postseason. Teams leading by 25 had recorded 2,647 wins, seven losses and two ties, a winning percentage of .997.

New England came back from a 24-point deficit to defeat the Broncos, 34-31, in overtime in a Sunday Night Football matchup on Nov. 24, 2013, marking the largest regular season comeback win in team history, after trailing 24-0 at halftime.

New England's previous best comeback win was from a 23-0 deficit to win, 38-23, vs. Seattle (09/16/84). The Patriots also came back from 22 points down to win at the New York Giants, 23-22 (12/21/96). The Patriots have come from 21 points down to win four times, most recently vs. Buffalo (01/01/12).

The Patriots Football Network (PFN) is the full portfolio of media offerings from the six-time Super Bowl Champion New England Patriots. PFN provides Patriots content produced both in-house and with media partners spanning print, television, radio and the Internet.

PATRIOTS ALL ACCESS

The Emmy Award-winning "Patriots All-Access" airs weekly throughout the season on WBZ-TV Channel 4 in Boston and regional affiliates throughout New England. "Patriots All-Access" features exclusive behind-the-scenes access and in-depth weekly features on Patriots players and personnel. Hosted by WBZ's Steve Burton, the show features weekly sit-downs with Bill Belichick, including the popular "Belestrator" segment where the coach breaks down upcoming opponents with Scott Zolak. T "Patriots All-Access" airs Fridays from 7-8 p.m. on WBZ-TV and Sunday from 9-10 a.m. on myTV38 in Boston. Check local listings for airtime.

PATRIOTS THIS WEEK

Insider information. Passionate debate. Timely analysis. That's what "Patriots This Week" delivers. The show is hosted by Bob Socci and features former Patriots QB Scott Zolak and Levin Reid for this fast-paced, half-hour of football talk. The show airs on Friday at 8:00 p.m. on TV-38.

PATRIOTS.COM

NEWS

Patriots.com features daily updates and exclusive content offering everything from breaking news to player features and the popular "Unfiltered Mailbaq" postings.

VIDEO

The Patriots offer video ready for any device with a screen. Live video includes every Bill Belichick and Mac Jones press conference, the Dunkin Pregame Show and the Postgame Show presented by Cyberseason, along with other events such as special episodes of Patriots All Access and the Patriots Hall of Fame induction ceremony. On demand video ranges from daily news updates, special features, player interviews, game highlights and Patriots Cheerleaders. Video offerings also include exclusive content such as postgame locker room celebrations and the "Belichick Breakdown" where Coach gives his unique insight into opponents and plays.

AUDIO

Live, original radio shows and on demand podcasts produced from the studios at Gillette Stadium are available on Patriots.com, the Patriots app, iTunes, Spotify and other podcast platforms. The line-up includes "Patriots Unfiltered," the team's flagship show featuring the content producers from Patriots.com and "Patriots Playbook" with John Rooke. New for 2022: Find Patriots radio programming on SiriusXM's Patriots channel! Also, Patriots Senior Editor, Paul Perillo and Executive Producer Matt Smith, team up to host "Pats From the Past,", sitting down for extended conversations with former Patriots. Perillo and Smith's combined 40 years of experience with the team makes for great interviews with fan favorites over the decades. Additional audio content includes video conferences and conference calls, player interviews, Training Camp-cast, Patriots Prospect Reports and special live NFL Draft shows. Patriots audio ... anytime, anywhere. Check Patriots.com for in-season and offseason schedules.

PHOTOS

The Patriots in-house photographers produce the largest selection of Patriots game action and behind-the-scenes photos in the world. Hundreds of player and cheerleader galleries will keep you clicking!

PATRIOTS SOCIAL MEDIA

The Patriots social media accounts bring the fans closer to the team with unmatched behind-the-scenes access. From press releases and roster transactions to action photos and exclusive videos, Patriots social media is a must follow for all Patriots fans. The Patriots are active on multiple platforms, providing on-field statistics and milestones, off-the-field lifestyle content as well as information, news and updates. Follow the team's official accounts: Facebook (NewEnglandPatriots), Twitter (@patriots), Instagram (@patriots), Snapchat ('patriots), YouTube (patriots), TikTok (@patriots) and Pinterest (patriots).

PATRIOTS MONDAY ON WEEK

WEEI Sports Radio broadcasts Patriots Monday each week, offering fans unique insight and analysis from Bill Belichick and Patriots players. WEEI will broadcast Patriots Monday each Monday, kicking off with The Greg Hill Morning Show at 6 a.m., followed by Andy Gresh and Rich Keefe at 10 a.m. and Lou Merloni, Christian Fauria and Meghan Ottolini from 2 to 6 p.m.

PATRIOTS FRIDAY ON WEEL

WEEI also broadcasts Patriots Friday each week, offering fans a look ahead at the weekend's game, match ups and rivalries. Various Patriots players will be featured on air. WEEI will broadcast Patriots Fridays each week throughout the season with.

98.5 THE SPORTS HUB PATRIOTS RADIO NETWORK





FLAGSHIP STATION OF THE NEW ENGLAND PATRIOTS

98.5 The Sports Hub is the Patriots flagship station, broadcasting every Patriots game across its radio network and featuring broadcasting duo Bob Socci and Scott Zolak. Three hours prior to kickoff, during halftime and after the game, Marc Bertrand and Chris Gasper will be serving up all the timely news and notes, while Jim Murray will join Joe Murray for the postgame news, including live sound from the postgame press conferences.

FLAGSHIP STATION

WBZ-FM	Boston	98.5 FM	NEW I	HAMP:
			WFNQ	Nashua
MASSAC	CHUSETTS		WPKQ	North C
WBZ-FM	Boston	98.5 FM	WSAK	Hampte
WAQY	Springfield	102.1 FM	WSHK	Portsmo
WBEC	Pittsfield	1420 AM	WNNH	Concor
WPKZ	Fitchburg 1280	AM/105.3 FM	WLNH	Laconia
WNAW	North Adams	1230 AM	WINQ	Keene
WBSM	New Bedford	1420 AM	WTSV	Clarem
WPVQ	Greenfield	95.3 FM		

1480 AM

95.1 FM

MAINE

WSAR

WXTK

WMRC

WTAG

WBLM	Portland	102.9 FM
WEBB	Augusta	98.5 FM
WWMJ	Bangor	92.9 FM
WOZI	Presque Isle	101.9 FM

Fall River

Hvannis

Milford 103.1 FM/1490 AM

Worcester 94.9 FM/580 AM

CONNECTICUT

WTIC	Hartford	1080 AM
WINY	Putnam	1350 AM
WGCH	Greenwich14	90AM/105 5FM

NEW HAMPSHIRE

WFNQ	Nashua		106.3	ΗM
WPKQ	North Conv	vay	103.7	FM
WSAK	Hampton		102.1	FΜ
WSHK	Portsmouth/I	Dover	105.3	FM
WNNH	Concord		99.1	FM
WLNH	Laconia		98.3	FΜ
WINQ	Keene		98.7	FM
WTSV	Claremont	94.3	, 94.5	FM/
			1230	ΑM

VERMONT

WCPV	Burlington	101.3 FM
WDEV	Waterbury550	AM/96.1 FM
WDVT	Rutland	94.5 FM
WINQ	Brattleboro	1490 AM

RHODE ISLAND

WPRO	Providence	630, 790 AM
WPRO	Providence	99.7 FM

NEW YORK

WHTK	Rochester	1280 AN



WINNINGEST MEN'S PRO SPORTS TEAMS SINCE 1994

PATRIOTS ARE WINNINGEST MEN'S PRO SPORTS FRANCHISE SINCE 1994

Since the 1994 season, the Patriots have won 68.4 percent of their regular season games (308-142), which is the highest winning percentage in men's major American professional sports over that period. Since 1994, there have been 148 franchises that have fielded teams in the five major American sports leagues (NFL, MLB, NBA, NHL and MLS) and completed more than two full seasons of competition. On the women's side the Toronto Six (20-4-1) and the Boston Pride (81-27-9) of the PHF hold the two highest winning percentages of all women's professional sports teams.

HIGHEST WINNING PERCENTAGE IN MEN'S MAJOR AMERICAN PROFESSIONAL SPORTS, 1994-PRESENT

(Regular Season - Includes National Football League, Major League Baseball, National Basketball Association, National Hockey League and Major League Soccer)

Records updated through games completed on September 12, 2022

Rk.	Records since 1994	Lg.	W	L	T/OTL	PCT.
1	New England Patriots	NFL	308	142	0	0.684
2	San Antonio Spurs	NBA	1469	759	0	0.659
3	Green Bay Packers	NFL	288	160	2	0.642
4	Pittsburgh Steelers	NFL	284	163	3	0.634
6	Vegas Golden Knights	NHL	216	125	32	0.622
5	Los Angeles FC	MLS	77	42	35	0.614
7	Detroit Red Wings	NHL	1126	689	294	0.604
8	New York Yankees	MLB	2645	1859	0	0.587
9	Utah Jazz	NBA	1309	925	0	0.586
11	Boston Bruins	NHL	1082	729	304	0.583
12	Dallas Stars	NHL	1091	742	281	0.583
10	Indianapolis Colts	NFL	262	188	0	0.582
13	St. Louis Blues	NHL	1091	744	287	0.582
14	Colorado Avalanche/Quebec Nordiques	NHL	1109	763	256	0.581
15	Pittsburgh Penguins	NHL	1103	761	249	0.581
16	Seattle Sounders FC	MLS	211	139	102	0.580
17	Washington Capitals	NHL	1083	755	270	0.578
19	Philadelphia Flyers	NHL	1037	744	313	0.570
20	Los Angeles Lakers	NBA	1269	958	0	0.570
21	Miami Heat	NBA	1269	968	0	0.567
23	New Jersey Devils	NHL	1049	773	285	0.565
22	Denver Broncos	NFL	254	196	0	0.564
24	Kansas City Chiefs	NFL	253	197	0	0.562
18	New York City FC	MLS	114	82	62	0.562
26	Baltimore Ravens	NFL	234	183	1	0.561
25	Nashville Predators	NHL	897	679	231	0.560
27	San Jose Sharks	NHL	1041	793	278	0.559
29	Minnesota Wild	NHL	814	625	216	0.557
31	Atlanta Braves	MLB	2509	1995	0	0.557
30	Oklahoma City/Seattle Thunder	NBA	1241	987	0	0.557
32	Los Angeles Dodgers	MLB	2500	2007	0	0.555
33	Houston Rockets	NBA	1233	995	0	0.553
28	Atlanta United FC	MLS	82	62	45	0.553
35	Seattle Seahawks	NFL	248	201	1	0.552
34	Dallas Mavericks	NBA	1241	1008	0	0.552
37	Philadelphia Eagles	NFL	245	202	2	0.548
36	Boston Red Sox	MLB	2466	2043	0	0.547
38	Los Angeles Galaxy	MLS	374	296	179	0.546
39	Indiana Pacers	NBA	1215	1013	0	0.545
43	St. Louis Cardinals	MLB	2449	2055	0	0.544
40	New York Rangers	NHL	1030	845	253	0.543
42	Toronto Maple Leafs	NHL	1013	831	271	0.543
41	Dallas Cowboys	NFL	244	206	0	0.542
44	Vancouver Canucks	NHL	994	826	280	0.540
46	Minnesota Vikings	NFL	242	206	14	0.539
45	Anaheim Ducks	NHL	988	824	296	0.539
47	Montreal Canadiens	NHL	976	821	286	0.537
48	Portland Trail Blazers	NBA	1197	1033	0	0.537
49	Chicago Blackhawks	NHL	974	828	292	0.535
50	Phoenix Suns	NBA	1196	1046	0	0.533

NOTES: This analysis uses NFL rules when calculating winning percentage, counting ties as a half-win and a half-loss. For NHL teams, overtime losses (OTL) and ties from 2001-2004 (the NHL abolished ties in 2005-2006 and instituted a shootout system) are counted as ties when calculating winning percentage.

HIGHEST WINNING PERCENTAGE AMONG BOSTON-AREA MAJOR PROFESSIONAL SPORTS TEAMS, 1994-PRESENT

(Rankings listed below are each team's overall ranking among the 148 men's major American pro sports teams that have completed more than two full seasons of competition)

Records updated through games completed on January 9, 2022

Rank	Team	Lg.	W	L	T/OTL	Pct.
1	New England Patriots	NFL	308	142	0	0.684
11	Boston Bruins	NHL	1082	729	304	0.583
36	Boston Red Sox	MLB	2466	2043	0	0.547
59	Boston Celtics	NBA	1173	1078	0	0.521
96	New England Revolution	MLS	322	340	186	0.489