



NEW ENGLAND PATRIOTS GAME RELEASE





NEW ENGLAND PATRIOTS VS. INDIANAPOLIS COLTS
REGULAR SEASON WEEK 10



NEW ENGLAND PATRIOTS



REGULAR SEASON WEEK 10 NEW ENGLAND PATRIOTS VS. INDIANAPOLIS COLTS

TABLE OF CONTENTS

TEAM INFORMATION

	Season Summary	3
	Broadcast Information	3
	2023 Schedule Results	3
	2023 AFC East Standings	3
	2023 Season Statistics	4
	2023 Participation and Game-by-Game Starters	6
	Rosters & Depth Chart	8
	Matchup Notes	15
	Projected Contributors	18
	What to Look For This Week	20
	Last Week's Game	22
N	DIVIDUAL AND TEAM NOTES	
	Robert Kraft	24
	Patriots Team Notes	29
	Home Dominance	36
	Inside the Numbers	37
	Bill Belichick	38
	Patriots Offensive Notes	42
	Patriots Defensive Notes	46
	Special Teams Notes	51
	Patriots Reference Notes	57
	Patriots Football Network	59



GAMERAELEASE

with a 26-3 victory.





ALL TIMES ARE APPROXIMATE WEDNESDAY, NOVEMBER 8

9:15 Bill Belichick press conference
11:15-12:00 2-3 players before practice
1:10 Media access at practice
3:00 Open locker room

THURSDAY, NOVEMBER 9

TBD Open locker room Media access at practe

FRIDAY, NOVEMBER 10

TBD in Frankfurt, Germany

SATURDAY, NOVEMBER 11

No Media Availability

SUNDAY, NOVEMBER 12

Patriots vs. Colts - 9:30 a.m. ET

2023 PATRIOTS SCHEDULE

REGULAR SEASON (2-7)

Sun., Sept. 10		Philadelphia	20-25	L
Sun, Sept. 17		Miami	17-24	L
Sun., Sept. 24	at	N.Y. Jets	15-10	W
Sun., Oct. 1	at	Dallas	3-38	L
Sun., Oct. 8		New Orleans	0-34	L
Sun., Oct. 15	at	Las Vegas	17-21	L
Sun., Oct. 22		Buffalo	29-25	W
Sun., Oct. 29	at	Miami	17-31	L
Sun. Nov. 5		Washington	17-20	L
#Sun. Nov. 12		Indianapolis	9:30 a.m.	NFLN/
		·		CBS
Sun., Nov. 19		BYE WEEK		
Sun., Nov. 26	at	N.Y. Giants	1:00 p.m.	FOX
Sun., Dec. 3		L.A. Chargers	1:00 p.m.	CBS
Thurs., Dec. 7	at	Pittsburgh	8:15 p.m.	Prime Video
Mon., Dec. 18		Kansas City	8:15 p.m.	ESPN
Sun., Dec. 24	at	Denver	8:15 p.m.	NFLN
Sun. Dec. 31	at	Buffalo	1:00 p.m.	CBS
TBD		N.Y. Jets	TBD .	TBD

*Kickoff times for all Sunday games after Week 5 are subject to flex scheduling #Frankfurt, Germany

2023 AFC EAST STANDINGS

TEAM	W	L	Т	PCT.	PF	PA
Miami Dolphins	6	3	0	.667	285	225
Buffalo Bills	5	4	0	.556	240	160
New York Jets	4	4	0	.500	132	156
NEW ENGLAND	2	7	0	.222	135	228

GAME SUMMARY

NEW ENGLAND PATRIOTS (2-7) VS. INDIANAPOLIS COLTS (4-5)
Sunday, November 12, 2023 • Frankfurt Stadium (48,000) • 9:30 a.m. ET

The New England Patriots will face the Indianapolis Colts this week at Frankfurt Stadium with a 9:30 a.m. ET kickoff. It will be the Patriots fourth time playing internationally after two games in London and one in Mexico City. The Patriots hosted Indianapolis last season at Gillette Stadium on Nov. 6 and prevailed

BROADCAST INFORMATION

TELEVISION: This week's game will be broadcast by **NFL Network** and can be seen locally on **WCVB-TV** Channel 5. **Rich Eisen** will handle play-by-play duties with **Jason McCourty** as the color analyst. **Stacey Dales and Sara Walsh** will provide analysis from the sidelines. The game will be produced by **Jonathan Segal** and directed by **Chris Svendensen**.

NATIONAL RADIO: This week's game will be broadcast to a national audience by **Westwood One Sports. Bill Rosinski** will call the game with **Mike Mayock** providing analysis.

LOCAL RADIO: 98.5 The Sports Hub is the flagship station for the Patriots Radio Network. A complete listing of the network's 33 stations can be found in this press release on page 59. Play-by-play broadcaster **Bob Socci** will call the action along with former Patriots quarterback **Scott Zolak**, who will provide color analysis. The games are produced by **Marc Cappello**.

NFL INTERNATIONAL SERIES

The Patriots will play an international game for the fourth time after playing in London in 2009 and 2012 at Wembley Stadium and in Mexico City in 2017 at Estadio Azteca. The Patriots beat the Tampa Bay Buccaneers 35-7 on Oct. 25, 2009 and the St. Louis Rams, 45-7, on Oct. 28, 2012 at Wembley Stadium and then the Oakland Raiders, 33-8, on Nov. 19, 2017 in Mexico City in Estadio Azteca.

This week's game will be the NFL's third game played in Germany. In 2022, Tampa Bay beat Seattle, 22-16, in Munich, Germany. Last week, Kansas City hosted Miami at Frankfurt Stadium.

The Patriots have traveled internationally for four preseason games in addition to their 2009, 2012 and 2017 regular season games in London and Mexico City.

- The Patriots lost to Detroit, 22-9, in Montreal in 1969
- The Patriots lost to Pittsburgh, 30-14, in Montreal in 1990
- The Patriots lost to Cleveland, 12-9, in Toronto in 1993
- The Patriots defeated Dallas, 21-3, in Mexico City in 1998

GLOBAL MARKETS PROGRAM

As part of the National Football League's Global Markets Program, the New England Patriots submitted a proposal and were awarded Germany as their international home market. The program allows the Patriots opportunities for in-person and digital marketing, corporate sponsorship sales, fan events, activations, merchandise sales and co-marketing relationships with other sports and entertainment properties in Germany. The Patriots were the first NFL team to provide German language content to fans in the region, launching Twitter and Instagram accounts and a landing page on Patriots.com in 2017. In the years since, the team has brought German fans to regular season and playoff games at Gillette Stadium via sweepstakes, streamed preseason games live to Germany with Sebastian Vollmer and Markus Kuhn, and collaborated with German broadcasters on the first regular season live broadcast from the United States to Germany.

WEEK 10 HIGHLIGHTS

PAGE 15: New England Patriots vs. Indianapolis Colts matchup notes

PAGE 20: What To Look For This Week

PAGE 22: Last Week's Notes

MEDIA CONTACTS

Stacey James, Vice President of Communications, staceyj@patriots.com, 508-326-6868

Aaron Salkin, Director of Communications, aarons@patriots.com, 508-326-6870

Stephanie Burnham, Football Communications Strategist, stephanieb@patriots.com, 508-431-7773



2023 Offensive Statistics

C			+ 577677776	12 11 1 2 E E
WON 2, LOST 7	D1 1 1 1 1 1	64 600	* RUSHING	No. Yds Avg Long TD
09/10 L 20-25	Philadelphia	64,628	Stevenson	106 394 3.7 64t 3
09/17 L 17-24	Miami	64,628	Elliott	73 277 3.8 17 2
09/24 W 15-10	at N.Y. Jets	80,878	Mac Jones	23 71 3.1 18 0
10/01 L 3-38	at Dallas	93,719	Taylor LG	11 31 2.8 10 0
10/08 L 0-34	New Orleans	64,628	Douglas	4 29 7.3 20 0
10/15 L 17-21	at Las Vegas	61,985	Montgomery	2 7 3.5 7 0
10/22 W 29-25	Buffalo	64,628	Bourne	1 4 4.0 4 0
10/29 L 17-31	at Miami	65,836	TEAM	209 782 3.7 64t 5
11/05 L 17-20	Washington	64,628	OPPONENTS	261 907 3.5 46 8
11/12	Indianapolis		* RECEIVING	No. Yds Avg Long TD
11/26	at N.Y. Giants		Bourne	37 406 11.0 36 4
12/03	L.A. Chargers		Stevenson	29 215 7.4 34 0
12/07	at Pittsburgh		Henry	27 277 10.3 21 3
12/18	Kansas City		Douglas	24 277 11.5 42 0
12/24	at Denver		Smith-Schuster	21 140 6.7 20 1
12/31	at Buffalo		Gesicki	19 160 8.4 18 1
01/07	N.Y. Jets		Elliott	16 74 4.6 15 0
	N.E.	Opp.	Parker	15 158 10.5 22 0
TOTAL FIRST DOWN	NS 151	180	P. Brown	7 170 24.3 58t 1
Rushing	50	53	Taylor LG	5 28 5.6 12 0
Passing	89	112	Montgomery	4 23 5.8 11 0
Penalty	12	15	Thornton	3 15 5.0 7 0
3rd Down: Made	e/Att 39/118	50/126	Reagor	2 22 11.0 11 0
3rd Down Pct.	33.1	39.7	Strange	0 3 3 0
4th Down: Made	e/Att 4/14	6/10	TEAM	204 1940 9.5 58t 10
4th Down Pct.	28.6	60.0	OPPONENTS	215 2218 10.3 48 12
POSSESSION AVG.	26:30	33:30	* INTERCEPTIONS	No. Yds Avg Long TD
TOTAL NET YARDS	2605	3001	Dugger	2 35 17.5 20 0
Avg. Per Game	289.4	333.4	Jackson LG	1 9 9.0 9 0
Total Plays	549	603	Peppers	1 1 1.0 1 0
Avg. Per Play	4.7	5.0	Gonzalez	1 0 0.0 0 0
NET YARDS RUSHIN		907	Ja. Tavai	1 0 0.0 0 0
Avg. Per Game	86.9	100.8	TEAM	5 36 7.2 20 0
Total Rushes	209	261	OPPONENTS	9 235 26.1 70t 3
NET YARDS PASSIN		2094	* PUNTING	No. Yds Avg Net TB In Lg B
	202.6	232.7		3
Avg. Per Game Sacked/Yards I		18/124	Baringer TEAM	46 2158 46.9 41.3 3 22 65 0 46 2158 46.9 41.3 3 22 65 0
		2218		
Gross Yards	1940		OPPONENTS	35 1713 48.9 43.0 5 13 64 0
711 /0 7 1 1				D 1 TO 11 T T TD
Att./Completio		324/215	* PUNT RETURNS	Ret FC Yds Avg Long TD
Completion Pct	63.4	66.4	Douglas	8 6 47 5.9 25 0
Completion Pct Had Intercepte	63.4 ed 9	66.4 5	Douglas Peppers	8 6 47 5.9 25 0 4 3 26 6.5 18 0
Completion Pct Had Intercepte PUNTS/AVERAGE	63.4 ed 9 46/46.9	66.4 5 35/48.9	Douglas Peppers Mar. Jones	8 6 47 5.9 25 0 4 3 26 6.5 18 0 3 1 21 7.0 21 0
Completion Pct Had Intercepte PUNTS/AVERAGE NET PUNTING AVG.	63.4 ed 9 46/46.9 46/41.3	66.4 5 35/48.9 35/43.0	Douglas Peppers Mar. Jones Bryant	8 6 47 5.9 25 0 4 3 26 6.5 18 0 3 1 21 7.0 21 0 1 2 14 14.0 14 0
Completion Pct Had Intercepte PUNTS/AVERAGE NET PUNTING AVG. PENALTIES/YARDS	63.4 ed 9 46/46.9 . 46/41.3 58/431	66.4 5 35/48.9 35/43.0 53/371	Douglas Peppers Mar. Jones Bryant TEAM	8 6 47 5.9 25 0 4 3 26 6.5 18 0 3 1 21 7.0 21 0 1 2 14 14.0 14 0 16 12 108 6.8 25 0
Completion Pct Had Intercepte PUNTS/AVERAGE NET PUNTING AVG. PENALTIES/YARDS FUMBLES/BALL LOS	63.4 9 46/46.9 . 46/41.3 58/431 7/5	66.4 5 35/48.9 35/43.0 53/371 9/4	Douglas Peppers Mar. Jones Bryant	8 6 47 5.9 25 0 4 3 26 6.5 18 0 3 1 21 7.0 21 0 1 2 14 14.0 14 0 16 12 108 6.8 25 0 22 11 200 9.1 25 0
Completion Pct Had Intercepts PUNTS/AVERAGE NET PUNTING AVG. PENALTIES/YARDS	63.4 ed 9 46/46.9 . 46/41.3 58/431	66.4 5 35/48.9 35/43.0 53/371	Douglas Peppers Mar. Jones Bryant TEAM	8 6 47 5.9 25 0 4 3 26 6.5 18 0 3 1 21 7.0 21 0 1 2 14 14.0 14 0 16 12 108 6.8 25 0 22 11 200 9.1 25 0 No. Yds Avg Long TD
Completion Pct Had Intercepte PUNTS/AVERAGE NET PUNTING AVG. PENALTIES/YARDS FUMBLES/BALL LOS	63.4 9 46/46.9 . 46/41.3 58/431 7/5	66.4 5 35/48.9 35/43.0 53/371 9/4	Douglas Peppers Mar. Jones Bryant TEAM OPPONENTS	8 6 47 5.9 25 0 4 3 26 6.5 18 0 3 1 21 7.0 21 0 1 2 14 14.0 14 0 16 12 108 6.8 25 0 22 11 200 9.1 25 0
Completion Pct Had Intercepte PUNTS/AVERAGE NET PUNTING AVG. PENALTIES/YARDS FUMBLES/BALL LOS TOUCHDOWNS	63.4 ed 9 46/46.9 . 46/41.3 58/431 7/5 15	66.4 5 35/48.9 35/43.0 53/371 9/4 24	Douglas Peppers Mar. Jones Bryant TEAM OPPONENTS * KICKOFF RETURNS	8 6 47 5.9 25 0 4 3 26 6.5 18 0 3 1 21 7.0 21 0 1 2 14 14.0 14 0 16 12 108 6.8 25 0 22 11 200 9.1 25 0 No. Yds Avg Long TD
Completion Pct Had Intercepte PUNTS/AVERAGE NET PUNTING AVG PENALTIES/YARDS FUMBLES/BALL LOS TOUCHDOWNS Rushing	63.4 9 46/46.9 . 46/41.3 58/431 7/5 15	66.4 5 35/48.9 35/43.0 53/371 9/4 24 8	Douglas Peppers Mar. Jones Bryant TEAM OPPONENTS * KICKOFF RETURNS Montgomery	8 6 47 5.9 25 0 4 3 26 6.5 18 0 3 1 21 7.0 21 0 1 2 14 14.0 14 0 16 12 108 6.8 25 0 22 11 200 9.1 25 0 No. Yds Avg Long TD 6 151 25.2 43 0 1 11 11.0 11 0 7 162 23.1 43 0
Completion Pct Had Intercepte PUNTS/AVERAGE NET PUNTING AVG. PENALTIES/YARDS FUMBLES/BALL LOS TOUCHDOWNS Rushing Passing	63.4 9 46/46.9 . 46/41.3 58/431 7/5 15 5 10	66.4 5 35/48.9 35/43.0 53/371 9/4 24 8 12 4	Douglas Peppers Mar. Jones Bryant TEAM OPPONENTS * KICKOFF RETURNS Montgomery Bryant	8 6 47 5.9 25 0 4 3 26 6.5 18 0 3 1 21 7.0 21 0 1 2 14 14.0 14 0 16 12 108 6.8 25 0 22 11 200 9.1 25 0 No. Yds Avg Long TD 6 151 25.2 43 0 1 11 11.0 11 0
Completion Pct Had Intercepte PUNTS/AVERAGE NET PUNTING AVG. PENALTIES/YARDS FUMBLES/BALL LOS TOUCHDOWNS Rushing Passing Returns * SCORE BY PERIO	63.4 9 46/46.9 . 46/41.3 58/431 7/5 15 5 10 0 DDS Q1 Q2 Q2	66.4 5 35/48.9 35/43.0 53/371 9/4 24 8 12 4 3 Q4 OT PTS	Douglas Peppers Mar. Jones Bryant TEAM OPPONENTS * KICKOFF RETURNS Montgomery Bryant TEAM OPPONENTS	8 6 47 5.9 25 0 4 3 26 6.5 18 0 3 1 21 7.0 21 0 1 2 14 14.0 14 0 16 12 108 6.8 25 0 22 11 200 9.1 25 0 No. Yds Avg Long TD 6 151 25.2 43 0 1 11 11.0 11 0 7 162 23.1 43 0 11 239 21.7 37 0
Completion Pct Had Intercepte PUNTS/AVERAGE NET PUNTING AVG. PENALTIES/YARDS FUMBLES/BALL LOS TOUCHDOWNS Rushing Passing Returns * SCORE BY PERIO	63.4 9 46/46.9 46/41.3 58/431 7/5 15 5 10 0 DDS Q1 Q2 Q2 23 44 19	66.4 5 35/48.9 35/43.0 53/371 9/4 24 8 12 4 3 Q4 OT PTS 9 49 0 135	Douglas Peppers Mar. Jones Bryant TEAM OPPONENTS * KICKOFF RETURNS Montgomery Bryant TEAM OPPONENTS * FIELD GOALS	8 6 47 5.9 25 0 4 3 26 6.5 18 0 3 1 21 7.0 21 0 1 2 14 14.0 14 0 16 12 108 6.8 25 0 22 11 200 9.1 25 0 No. Yds Avg Long TD 6 151 25.2 43 0 1 11 11.0 11 0 7 162 23.1 43 0 11 239 21.7 37 0 1-19 20-29 30-39 40-49 50+
Completion Pct Had Intercepte PUNTS/AVERAGE NET PUNTING AVG. PENALTIES/YARDS FUMBLES/BALL LOS TOUCHDOWNS Rushing Passing Returns * SCORE BY PERIO TEAM OPPONENTS	63.4 9 46/46.9 . 46/41.3 58/431 7/5 15 5 10 0 DDS Q1 Q2 Q3 49 79 36	66.4 5 35/48.9 35/43.0 53/371 9/4 24 8 12 4 3 Q4 OT PTS 9 49 0 135 5 64 0 228	Douglas Peppers Mar. Jones Bryant TEAM OPPONENTS * KICKOFF RETURNS Montgomery Bryant TEAM OPPONENTS * FIELD GOALS Ryland	8 6 47 5.9 25 0 4 3 26 6.5 18 0 3 1 21 7.0 21 0 1 2 14 14.0 14 0 16 12 108 6.8 25 0 22 11 200 9.1 25 0 No. Yds Avg Long TD 6 151 25.2 43 0 1 11 11.0 11 0 7 162 23.1 43 0 11 239 21.7 37 0 1-19 20-29 30-39 40-49 50+ 0/ 0 2/ 2 2/ 2 5/ 7 1/ 3
Completion Pct Had Intercepte PUNTS/AVERAGE NET PUNTING AVG. PENALTIES/YARDS FUMBLES/BALL LOS TOUCHDOWNS Rushing Passing Returns * SCORE BY PERIO TEAM OPPONENTS * SCORING	63.4 ed 9 46/46.9 46/41.3 58/431 7/5 15 5 10 0 DDS Q1 Q2 Q2 23 44 19 49 79 36	66.4 5 35/48.9 35/43.0 53/371 9/4 24 8 12 4 3 Q4 OT PTS 9 49 0 135 6 64 0 228 FG S PTS	Douglas Peppers Mar. Jones Bryant TEAM OPPONENTS * KICKOFF RETURNS Montgomery Bryant TEAM OPPONENTS * FIELD GOALS Ryland TEAM	8 6 47 5.9 25 0 4 3 26 6.5 18 0 3 1 21 7.0 21 0 1 2 14 14.0 14 0 16 12 108 6.8 25 0 22 11 200 9.1 25 0 No. Yds Avg Long TD 6 151 25.2 43 0 1 11 11.0 11 0 7 162 23.1 43 0 11 239 21.7 37 0 1-19 20-29 30-39 40-49 50+ 0/ 0 2/ 2 2/ 2 5/ 7 1/ 3 0/ 0 2/ 2 2/ 2 5/ 7 1/ 3
Completion Pct Had Intercepte PUNTS/AVERAGE NET PUNTING AVG. PENALTIES/YARDS FUMBLES/BALL LOS TOUCHDOWNS Rushing Passing Returns * SCORE BY PERIO TEAM OPPONENTS * SCORING Ryland	63.4 9 46/46.9 46/41.3 58/431 7/5 15 5 10 0 0 0 0 0 0 0 0 0 0 0 0 0 0 0	66.4 5 35/48.9 35/43.0 53/371 9/4 24 8 12 4 3 Q4 OT PTS 9 49 0 135 6 64 0 228 F G S PTS 10/14 0 43	Douglas Peppers Mar. Jones Bryant TEAM OPPONENTS * KICKOFF RETURNS Montgomery Bryant TEAM OPPONENTS * FIELD GOALS Ryland TEAM OPPONENTS	8 6 47 5.9 25 0 4 3 26 6.5 18 0 3 1 21 7.0 21 0 1 2 14 14.0 14 0 16 12 108 6.8 25 0 22 11 200 9.1 25 0 No. Yds Avg Long TD 6 151 25.2 43 0 1 11 11.0 11 0 7 162 23.1 43 0 11 239 21.7 37 0 1-19 20-29 30-39 40-49 50+ 0/ 0 2/ 2 2/ 2 5/ 7 1/ 3 0/ 0 5/ 5 8/ 8 1/ 3 5/ 6
Completion Pct Had Intercepte PUNTS/AVERAGE NET PUNTING AVG. PENALTIES/YARDS FUMBLES/BALL LOS TOUCHDOWNS Rushing Passing Returns * SCORE BY PERIO TEAM OPPONENTS * SCORING Ryland Bourne	63.4 9 46/46.9 . 46/41.3 58/431 T 7/5 15 5 10 0 DDS Q1 Q2 Q3 49 79 36 49 79 36 FD-Ru-Pa-Rt K-PM 0 0 0 0 13/13	66.4 5 35/48.9 35/43.0 53/371 9/4 24 8 12 4 8 12 4 9 49 0 135 6 64 0 228 FFG S PTS 3 10/14 0 43 0 24	Douglas Peppers Mar. Jones Bryant TEAM OPPONENTS * KICKOFF RETURNS Montgomery Bryant TEAM OPPONENTS * FIELD GOALS Ryland TEAM OPPONENTS Ryland: ()(49G)(48	8 6 47 5.9 25 0 4 3 26 6.5 18 0 3 1 21 7.0 21 0 1 2 14 14.0 14 0 16 12 108 6.8 25 0 22 11 200 9.1 25 0 No. Yds Avg Long TD 6 151 25.2 43 0 1 11 11.0 11 0 7 162 23.1 43 0 11 239 21.7 37 0 1-19 20-29 30-39 40-49 50+ 0/0 2/2 2/2 5/7 1/3 0/0 5/5 8/8 1/3 5/6 8G,48N,57N,51G) (29G,52N) (48N)
Completion Pct Had Intercepte PUNTS/AVERAGE NET PUNTING AVG PENALTIES/YARDS FUMBLES/BALL LOS TOUCHDOWNS Rushing Passing Returns * SCORE BY PERIO TEAM OPPONENTS * SCORING Ryland Bourne Henry	63.4 9 46/46.9 46/41.3 58/431 7/5 15 5 10 0 0 0 0 0 0 0 0 0 0 0 0 0 0 0	66.4 5 35/48.9 35/43.0 53/371 9/4 24 8 12 4 8 12 4 0 135 64 0 228 7 FG S PTS 10/14 0 43 0 24 0 18	Douglas Peppers Mar. Jones Bryant TEAM OPPONENTS * KICKOFF RETURNS Montgomery Bryant TEAM OPPONENTS * FIELD GOALS Ryland TEAM OPPONENTS Ryland: ()(49G)(48G)(43G)(30G,24G,49G)	8 6 47 5.9 25 0 4 3 26 6.5 18 0 3 1 21 7.0 21 0 1 2 14 14.0 14 0 16 12 108 6.8 25 0 22 11 200 9.1 25 0 No. Yds Avg Long TD 6 151 25.2 43 0 1 11 11.0 11 0 7 162 23.1 43 0 11 239 21.7 37 0 1-19 20-29 30-39 40-49 50+ 0/0 2/2 2/2 5/7 1/3 0/0 5/5 8/8 1/3 5/6 8G,48N,57N,51G) (29G,52N) (48N)) (38G) (43G)
Completion Pct Had Intercepte PUNTS/AVERAGE NET PUNTING AVG. PENALTIES/YARDS FUMBLES/BALL LOS TOUCHDOWNS Rushing Passing Returns * SCORE BY PERIO TEAM OPPONENTS * SCORING Ryland Bourne Henry Stevenson	63.4 9 46/46.9 46/41.3 58/431 7/5 15 5 10 0 0 0 0 0 0 0 0 0 0 0 0 0 0 0	66.4 5 35/48.9 35/43.0 53/371 9/4 24 8 12 4 8 12 4 0 135 6 49 0 135 6 64 0 228 FG S PTS 10/14 0 43 0 24 0 18 0 18	Douglas Peppers Mar. Jones Bryant TEAM OPPONENTS * KICKOFF RETURNS Montgomery Bryant TEAM OPPONENTS * FIELD GOALS Ryland TEAM OPPONENTS Ryland: ()(49G)(48G)(43G)(30G,24G,49G) OPP: (32G,56G,48G,	8 6 47 5.9 25 0 4 3 26 6.5 18 0 3 1 21 7.0 21 0 1 2 14 14.0 14 0 16 12 108 6.8 25 0 22 11 200 9.1 25 0 No. Yds Avg Long TD 6 151 25.2 43 0 1 11 11.0 11 0 7 162 23.1 43 0 11 239 21.7 37 0 1-19 20-29 30-39 40-49 50+ 0/0 2/2 2/2 5/7 1/3 0/0 0 2/2 2/2 5/7 1/3 0/0 0 5/5 8/8 1/3 5/6 8G,48N,57N,51G) (29G,52N) (48N)) (38G) (43G) ,51G) (23G,49B,55N) (52G) (23G,
Completion Pct Had Intercepte PUNTS/AVERAGE NET PUNTING AVG. PENALTIES/YARDS FUMBLES/BALL LOS TOUCHDOWNS Rushing Passing Returns * SCORE BY PERIO TEAM OPPONENTS * SCORING Ryland Bourne Henry Stevenson Elliott	63.4 9 46/46.9 46/41.3 58/431 7/5 15 5 10 0 DDS Q1 Q2 Q2 23 44 19 49 79 36 FD-Ru-Pa-Rt K-PM 0 0 0 13/13 4 0 4 0 3 0 3 0 3 3 0 0 2 2 0 0	66.4 5 35/48.9 35/43.0 53/371 9/4 24 8 12 4 3 Q4 OT PTS 9 49 0 135 6 64 0 228 F FG S PTS 8 10/14 0 43 0 24 0 18 0 18 0 12	Douglas Peppers Mar. Jones Bryant TEAM OPPONENTS * KICKOFF RETURNS Montgomery Bryant TEAM OPPONENTS * FIELD GOALS Ryland TEAM OPPONENTS Ryland: () (49G) (48G, 43G) (30G, 24G, 49G; OPP: (32G, 56G, 48G, 23G, 33G) (54G, 53G)	8 6 47 5.9 25 0 4 3 26 6.5 18 0 3 1 21 7.0 21 0 1 2 14 14.0 14 0 16 12 108 6.8 25 0 22 11 200 9.1 25 0 No. Yds Avg Long TD 6 151 25.2 43 0 1 11 11.0 11 0 7 162 23.1 43 0 11 239 21.7 37 0 1-19 20-29 30-39 40-49 50+ 0/0 2/2 2/2 5/7 1/3 0/0 5/5 8/8 1/3 5/6 8G,48N,57N,51G) (29G,52N) (48N)) (38G) (43G)
Completion Pct Had Intercepte PUNTS/AVERAGE NET PUNTING AVG PENALTIES/YARDS FUMBLES/BALL LOS TOUCHDOWNS Rushing Passing Returns * SCORE BY PERIO TEAM OPPONENTS * SCORING Ryland Bourne Henry Stevenson Elliott P. Brown	E. 63.4 9 46/46.9 . 46/41.3 58/431 T 7/5 15 5 10 0 DDS Q1 Q2 Q2 23 44 19 49 79 36 TD-Ru-Pa-Rt K-PA 0 0 0 0 13/13 4 0 4 0 3 0 3 0 3 3 0 0 2 2 0 0 1 0 1 0	66.4 5 35/48.9 35/43.0 53/371 9/4 24 8 12 4 3 Q4 OT PTS 9 49 0 135 6 64 0 228 7 FG S PTS 8 10/14 0 43 0 18 0 18 0 18 0 12 0 6	Douglas Peppers Mar. Jones Bryant TEAM OPPONENTS * KICKOFF RETURNS Montgomery Bryant TEAM OPPONENTS * FIELD GOALS Ryland TEAM OPPONENTS Ryland: ()(49G)(48G)(43G)(30G,24G,49G) OPP: (32G,56G,48G,	8 6 47 5.9 25 0 4 3 26 6.5 18 0 3 1 21 7.0 21 0 1 2 14 14.0 14 0 16 12 108 6.8 25 0 22 11 200 9.1 25 0 No. Yds Avg Long TD 6 151 25.2 43 0 1 11 11.0 11 0 7 162 23.1 43 0 11 239 21.7 37 0 1-19 20-29 30-39 40-49 50+ 0/0 2/2 2/2 5/7 1/3 0/0 0 2/2 2/2 5/7 1/3 0/0 0 5/5 8/8 1/3 5/6 8G,48N,57N,51G) (29G,52N) (48N)) (38G) (43G) ,51G) (23G,49B,55N) (52G) (23G,
Completion Pct Had Intercepte PUNTS/AVERAGE NET PUNTING AVG. PENALTIES/YARDS FUMBLES/BALL LOS TOUCHDOWNS Rushing Passing Returns * SCORE BY PERIO TEAM OPPONENTS * SCORING Ryland Bourne Henry Stevenson Elliott P. Brown Gesicki	E. 63.4 9 46/46.9 . 46/41.3 58/431 T 7/5 15 5 10 0 DDS Q1 Q2 Q3 49 79 36 49 79 36 49 79 36 40 4 0 3 0 0 0 13/13 4 0 4 0 3 0 3 0 3 3 0 0 2 2 0 0 1 0 1 0 1 0 1 0	66.4 5 35/48.9 35/43.0 53/371 9/4 24 8 12 4 8 12 4 9 4 9 135 6 64 0 228 7 FG S PTS 3 10/14 0 43 0 24 0 18 0 18 0 12 0 6 0 6	Douglas Peppers Mar. Jones Bryant TEAM OPPONENTS * KICKOFF RETURNS Montgomery Bryant TEAM OPPONENTS * FIELD GOALS Ryland TEAM OPPONENTS Ryland: () (49G) (48G, 43G) (30G, 24G, 49G; OPP: (32G, 56G, 48G, 23G, 33G) (54G, 53G)	8 6 47 5.9 25 0 4 3 26 6.5 18 0 3 1 21 7.0 21 0 1 2 14 14.0 14 0 16 12 108 6.8 25 0 22 11 200 9.1 25 0 No. Yds Avg Long TD 6 151 25.2 43 0 1 11 11.0 11 0 7 162 23.1 43 0 11 239 21.7 37 0 1-19 20-29 30-39 40-49 50+ 0/0 2/2 2/2 5/7 1/3 0/0 0 2/2 2/2 5/7 1/3 0/0 0 5/5 8/8 1/3 5/6 8G,48N,57N,51G) (29G,52N) (48N)) (38G) (43G) ,51G) (23G,49B,55N) (52G) (23G,
Completion Pct Had Intercepte PUNTS/AVERAGE NET PUNTING AVG. PENALTIES/YARDS FUMBLES/BALL LOS TOUCHDOWNS Rushing Passing Returns * SCORE BY PERIO TEAM OPPONENTS * SCORING Ryland Bourne Henry Stevenson Elliott P. Brown Gesicki Smith-Schuster	2. 63.4 9 46/46.9 46/41.3 58/431 7/5 15 5 10 0 DDS Q1 Q2 Q3 49 79 33 49 79 33 4 0 4 0 3 0 3 0 3 3 0 0 2 2 0 0 1 0 1 0 1 0 1 0 1 0 1 0	66.4 5 35/48.9 35/43.0 53/371 9/4 24 8 12 4 8 12 4 0 135 6 64 0 228 7 FG S PTS 3 10/14 0 43 0 24 0 18 0 12 0 6 0 6	Douglas Peppers Mar. Jones Bryant TEAM OPPONENTS * KICKOFF RETURNS Montgomery Bryant TEAM OPPONENTS * FIELD GOALS Ryland TEAM OPPONENTS Ryland: () (49G) (48G, 43G) (30G, 24G, 49G; OPP: (32G, 56G, 48G, 23G, 33G) (54G, 53G)	8 6 47 5.9 25 0 4 3 26 6.5 18 0 3 1 21 7.0 21 0 1 2 14 14.0 14 0 16 12 108 6.8 25 0 22 11 200 9.1 25 0 No. Yds Avg Long TD 6 151 25.2 43 0 1 11 11.0 11 0 7 162 23.1 43 0 11 239 21.7 37 0 1-19 20-29 30-39 40-49 50+ 0/0 2/2 2/2 5/7 1/3 0/0 0 2/2 2/2 5/7 1/3 0/0 0 5/5 8/8 1/3 5/6 8G,48N,57N,51G) (29G,52N) (48N)) (38G) (43G) ,51G) (23G,49B,55N) (52G) (23G,
Completion Pct Had Intercepte PUNTS/AVERAGE NET PUNTING AVG. PENALTIES/YARDS FUMBLES/BALL LOS TOUCHDOWNS Rushing Passing Returns * SCORE BY PERIO TEAM OPPONENTS * SCORING Ryland Bourne Henry Stevenson Elliott P. Brown Gesicki Smith-Schuster Judon	63.4 9 46/46.9 . 46/41.3 58/431 7/5 15 5 10 0 DDS Q1 Q2 Q1 49 79 36 49 79 36 TD-Ru-Pa-Rt K-PA 0 0 0 0 13/13 4 0 4 0 3 0 3 0 3 3 0 0 2 2 0 0 1 0 1 0 1 0 1 0 0 0 0 0 0	66.4 5 35/48.9 35/43.0 53/371 9/4 24 8 12 4 8 12 4 9 0 135 6 49 0 135 6 64 0 228 10/14 0 43 0 18 0 18 0 18 0 12 0 6 0 6 0 6 1 2	Douglas Peppers Mar. Jones Bryant TEAM OPPONENTS * KICKOFF RETURNS Montgomery Bryant TEAM OPPONENTS * FIELD GOALS Ryland TEAM OPPONENTS Ryland: () (49G) (48G, 43G) (30G, 24G, 49G; OPP: (32G, 56G, 48G, 23G, 33G) (54G, 53G)	8 6 47 5.9 25 0 4 3 26 6.5 18 0 3 1 21 7.0 21 0 1 2 14 14.0 14 0 16 12 108 6.8 25 0 22 11 200 9.1 25 0 No. Yds Avg Long TD 6 151 25.2 43 0 1 11 11.0 11 0 7 162 23.1 43 0 11 239 21.7 37 0 1-19 20-29 30-39 40-49 50+ 0/0 2/2 2/2 5/7 1/3 0/0 0 2/2 2/2 5/7 1/3 0/0 0 5/5 8/8 1/3 5/6 8G,48N,57N,51G) (29G,52N) (48N)) (38G) (43G) ,51G) (23G,49B,55N) (52G) (23G,
Completion Pct Had Intercepte PUNTS/AVERAGE NET PUNTING AVG. PENALTIES/YARDS FUMBLES/BALL LOS TOUCHDOWNS Rushing Passing Returns * SCORE BY PERIO TEAM OPPONENTS * SCORING Ryland Bourne Henry Stevenson Elliott P. Brown Gesicki Smith-Schuster Judon TEAM	63.4 9 46/46.9 46/41.3 58/431 7/5 15 5 10 0 DDS Q1 Q2 Q2 23 44 19 49 79 36 49 79 36 FD-Ru-Pa-Rt K-PA 4 0 4 0 3 0 3 0 3 3 0 0 2 2 0 0 1	66.4 5 35/48.9 35/43.0 53/371 9/4 24 8 12 4 8 12 4 8 12 6 10 135 6 10 14 0 18 0 18 0 18 0 18 0 18 0 18 0 1	Douglas Peppers Mar. Jones Bryant TEAM OPPONENTS * KICKOFF RETURNS Montgomery Bryant TEAM OPPONENTS * FIELD GOALS Ryland TEAM OPPONENTS Ryland: () (49G) (48G, 43G) (30G, 24G, 49G; OPP: (32G, 56G, 48G, 23G, 33G) (54G, 53G)	8 6 47 5.9 25 0 4 3 26 6.5 18 0 3 1 21 7.0 21 0 1 2 14 14.0 14 0 16 12 108 6.8 25 0 22 11 200 9.1 25 0 No. Yds Avg Long TD 6 151 25.2 43 0 1 11 11.0 11 0 7 162 23.1 43 0 11 239 21.7 37 0 1-19 20-29 30-39 40-49 50+ 0/0 2/2 2/2 5/7 1/3 0/0 0 2/2 2/2 5/7 1/3 0/0 0 5/5 8/8 1/3 5/6 8G,48N,57N,51G) (29G,52N) (48N)) (38G) (43G) ,51G) (23G,49B,55N) (52G) (23G,
Completion Pct Had Intercepte PUNTS/AVERAGE NET PUNTING AVG. PENALTIES/YARDS FUMBLES/BALL LOS TOUCHDOWNS Rushing Passing Returns * SCORE BY PERIO TEAM OPPONENTS * SCORING Ryland Bourne Henry Stevenson Elliott P. Brown Gesicki Smith-Schuster Judon TEAM OPPONENTS 2	63.4 9 46/46.9 46/41.3 58/431 7/5 15 5 10 0 DDS Q1 Q2 Q2 23 44 19 49 79 36 FD-Ru-Pa-Rt K-PA 0 0 0 0 13/13 4 0 0 3 0 3 0 3 0 0 2 2 0 0 1	66.4 5 35/48.9 35/43.0 53/371 9/4 24 8 12 4 8 12 4 9 0 135 6 49 0 135 6 64 0 228 10/14 0 43 0 18 0 18 0 18 0 12 0 6 0 6 0 6 1 2	Douglas Peppers Mar. Jones Bryant TEAM OPPONENTS * KICKOFF RETURNS Montgomery Bryant TEAM OPPONENTS * FIELD GOALS Ryland TEAM OPPONENTS Ryland: () (49G) (48G, 43G) (30G, 24G, 49G; OPP: (32G, 56G, 48G, 23G, 33G) (54G, 53G)	8 6 47 5.9 25 0 4 3 26 6.5 18 0 3 1 21 7.0 21 0 1 2 14 14.0 14 0 16 12 108 6.8 25 0 22 11 200 9.1 25 0 No. Yds Avg Long TD 6 151 25.2 43 0 1 11 11.0 11 0 7 162 23.1 43 0 11 239 21.7 37 0 1-19 20-29 30-39 40-49 50+ 0/0 2/2 2/2 5/7 1/3 0/0 0 2/2 2/2 5/7 1/3 0/0 0 5/5 8/8 1/3 5/6 8G,48N,57N,51G) (29G,52N) (48N)) (38G) (43G) ,51G) (23G,49B,55N) (52G) (23G,
Completion Pct Had Intercepte PUNTS/AVERAGE NET PUNTING AVG PENALTIES/YARDS FUMBLES/BALL LOS TOUCHDOWNS Rushing Passing Returns * SCORE BY PERIO TEAM OPPONENTS * SCORING Ryland Bourne Henry Stevenson Elliott P. Brown Gesicki Smith-Schuster Judon TEAM OPPONENTS 2-Pt Conv: TM 0-	E. 63.4 9 46/46.9 . 46/41.3 58/431 T 7/5 15 5 10 0 DDS Q1 Q2 Q2 23 44 19 49 79 36 49 79 36 FD-Ru-Pa-Rt K-PA 0 0 0 0 13/13 4 0 4 0 3 0 3 0 3 3 0 0 2 2 0 0 1 0	66.4 5 35/48.9 35/43.0 53/371 9/4 24 8 12 4 3 Q4 OT PTS 9 49 0 135 6 64 0 228 7 FG S PTS 8 10/14 0 43 0 18 0 18 0 18 0 18 0 18 0 18 0 18 0 18	Douglas Peppers Mar. Jones Bryant TEAM OPPONENTS * KICKOFF RETURNS Montgomery Bryant TEAM OPPONENTS * FIELD GOALS Ryland TEAM OPPONENTS Ryland: () (49G) (48G, 43G) (30G, 24G, 49G; OPP: (32G, 56G, 48G, 23G, 33G) (54G, 53G) (37G, 30G)	8 6 47 5.9 25 0 4 3 26 6.5 18 0 3 1 21 7.0 21 0 1 2 14 14.0 14 0 16 12 108 6.8 25 0 22 11 200 9.1 25 0 No. Yds Avg Long TD 6 151 25.2 43 0 1 11 11.0 11 0 7 162 23.1 43 0 11 239 21.7 37 0 1-19 20-29 30-39 40-49 50+ 0/ 0 2/ 2 2/ 2 5/ 7 1/ 3 0/ 0 5/ 5 8/ 8 1/ 3 5/ 6 86,48N,57N,51G) (29G,52N) (48N)) (38G) (43G) ,51G) (23G,49B,55N) (52G) (23G, (25G,37G,30G,24G) (36G,42N) (30G)
Completion Pct Had Intercepte PUNTS/AVERAGE NET PUNTING AVG. PENALTIES/YARDS FUMBLES/BALL LOS TOUCHDOWNS Rushing Passing Returns * SCORE BY PERIO TEAM OPPONENTS * SCORING Ryland Bourne Henry Stevenson Elliott P. Brown Gesicki Smith-Schuster Judon TEAM OPPONENTS 2-Pt Conv: TM O- SACKS: Judon 4,	E. 63.4 9 46/46.9 . 46/41.3 58/431 T 7/5 15 5 10 0 DDS Q1 Q2 Q3 49 79 38 49 79 38 40 4 0 3 0 3 0 3 3 0 0 3 3 0 0 1 0 1 0 1 0 1 0 1 0 1 0 1 0 1 0 1 0 1 0 1 0 1 0 1 0 1 0 1 0 1 0 1 0 1 0 1 0 1 0 24 8 12 4 21/22 25 Barmore 3, Bent1	66.4 5 35/48.9 35/43.0 53/371 9/4 24 8 12 4 8 12 4 9 49 0 135 6 64 0 228 7 FG S PTS 8 10/14 0 43 0 24 0 18 0 12 0 6 0 6 0 6 1 2 1 0/14 1 135 2 19/22 1 228 Ley 3, Uche 2,	Douglas Peppers Mar. Jones Bryant TEAM OPPONENTS * KICKOFF RETURNS Montgomery Bryant TEAM OPPONENTS * FIELD GOALS Ryland TEAM OPPONENTS Ryland: () (49G) (48 (43G) (30G, 24G, 49G) OPP: (32G, 56G, 48G, 23G, 33G) (54G, 53G) (37G, 30G) Wise 2, Bryant 1, I	8 6 47 5.9 25 0 4 3 26 6.5 18 0 3 1 21 7.0 21 0 1 2 14 14.0 14 0 16 12 108 6.8 25 0 22 11 200 9.1 25 0 No. Yds Avg Long TD 6 151 25.2 43 0 1 11 11.0 11 0 7 162 23.1 43 0 11 239 21.7 37 0 1-19 20-29 30-39 40-49 50+ 0/0 2/2 2/2 5/7 1/3 0/0 5/5 8/8 1/3 5/6 8G,48N,57N,51G) (29G,52N) (48N)) (38G) (43G) ,51G) (23G,49B,55N) (52G) (23G, (25G,37G,30G,24G) (36G,42N) (30G)
Completion Pct Had Intercepte PUNTS/AVERAGE NET PUNTING AVG. PENALTIES/YARDS FUMBLES/BALL LOS TOUCHDOWNS Rushing Passing Returns * SCORE BY PERIO TEAM OPPONENTS * SCORING Ryland Bourne Henry Stevenson Elliott P. Brown Gesicki Smith-Schuster Judon TEAM OPPONENTS 2 2-Pt Conv: TM O- SACKS: Judon 4, * PASSING	Att Cr	66.4 5 35/48.9 35/43.0 53/371 9/4 24 8 12 4 8 12 4 0 135 64 0 228 0 18 0 12 0 6 0 6 0 6 0 6 0 6 0 6 0 6 0 6 0 6 0 6	Douglas Peppers Mar. Jones Bryant TEAM OPPONENTS * KICKOFF RETURNS Montgomery Bryant TEAM OPPONENTS * FIELD GOALS Ryland TEAM OPPONENTS Ryland: () (49G) (48G) (30G, 24G, 49G) (32G, 56G, 48G, 23G, 33G) (54G, 53G) (37G, 30G) Wise 2, Bryant 1, I Yds/Att TD TD% I	8 6 47 5.9 25 0 4 3 26 6.5 18 0 3 1 21 7.0 21 0 1 2 14 14.0 14 0 16 12 108 6.8 25 0 22 11 200 9.1 25 0 No. Yds Avg Long TD 6 151 25.2 43 0 1 11 11.0 11 0 7 162 23.1 43 0 11 239 21.7 37 0 1-19 20-29 30-39 40-49 50+ 0/0 2/2 2/2 5/7 1/3 0/0 5/5 8/8 1/3 5/6 8G,48N,57N,51G) (29G,52N) (48N)) (38G) (43G) ,51G) (23G,49B,55N) (52G) (23G, (25G,37G,30G,24G) (36G,42N) (30G) Dugger 1, Gonzalez 1, Ja. Tavai 1 nt Int% Long Sack/Lost Rating
Completion Pct Had Intercepte PUNTS/AVERAGE NET PUNTING AVG. PENALTIES/YARDS FUMBLES/BALL LOS TOUCHDOWNS Rushing Passing Returns * SCORE BY PERIO TEAM OPPONENTS * SCORING Ryland Bourne Henry Stevenson Elliott P. Brown Gesicki Smith-Schuster Judon TEAM OPPONENTS 2-Pt Conv: TM O- SACKS: Judon 4, * PASSING Mac Jones	63.4 9 46/46.9 46/41.3 58/431 6T 7/5 15 5 10 0 6 6 6 6 7 7 7 6 7 7 7 7 7 7 7 7 7 7	66.4 5 35/48.9 35/43.0 53/371 9/4 24 8 12 4 8 12 4 0 135 640 0 228 10/14 0 43 0 18 0 18 0 18 0 12 0 6 0 6 0 6 1 2 3 10/14 1 135 2 19/22 1 228 Ley 3, Uche 2, Typ Yds Cmp% 197 1861 64.8	Douglas Peppers Mar. Jones Bryant TEAM OPPONENTS * KICKOFF RETURNS Montgomery Bryant TEAM OPPONENTS * FIELD GOALS Ryland TEAM OPPONENTS Ryland: () (49G) (48G) (30G, 24G, 49G) (30G, 24G, 49G) (37G, 33G) (54G, 53G) (37G, 30G) Wise 2, Bryant 1, II Yds/Att TD TD% II 8 6.12 10 3.3 55	8 6 47 5.9 25 0 4 3 26 6.5 18 0 3 1 21 7.0 21 0 1 2 14 14.0 14 0 16 12 108 6.8 25 0 22 11 200 9.1 25 0 No. Yds Avg Long TD 6 151 25.2 43 0 1 11 11.0 11 0 7 162 23.1 43 0 11 239 21.7 37 0 1-19 20-29 30-39 40-49 50+ 0/0 2/2 2/2 5/7 1/3 0/0 5/5 8/8 1/3 5/6 8G,48N,57N,51G) (29G,52N) (48N)) (38G) (43G) ,51G) (23G,49B,55N) (52G) (23G, (25G,37G,30G,24G) (36G,42N) (30G) Dugger 1, Gonzalez 1, Ja. Tavai 1 nt Int% Long Sack/Lost Rating 9 3.0 58t 16/105 80.2
Completion Pct Had Intercepte PUNTS/AVERAGE NET PUNTING AVG PENALTIES/YARDS FUMBLES/BALL LOS TOUCHDOWNS Rushing Passing Returns * SCORE BY PERIO TEAM OPPONENTS * SCORING Ryland Bourne Henry Stevenson Elliott P. Brown Gesicki Smith-Schuster Judon TEAM OPPONENTS 2 -Pt Conv: TM O- SACKS: Judon 4, * PASSING Mac Jones Zappe	63.4 9 46/46.9 . 46/41.3 58/431 T 7/5 15 5 10 0 DDS Q1 Q2 Q1 49 79 36 49 79 36 40 4 0 3 0 3 0 3 3 0 0 2 2 0 0 1 0 24 8 12 4 21/22 22, OPP 2-2 Barmore 3, Bentl Att Cr 304 18	66.4 5 35/48.9 35/43.0 53/371 9/4 24 8 12 4 8 12 4 8 12 6 10 10 10 10 10 10 10 10 10 10 10 10 10	Douglas Peppers Mar. Jones Bryant TEAM OPPONENTS * KICKOFF RETURNS Montgomery Bryant TEAM OPPONENTS * FIELD GOALS Ryland TEAM OPPONENTS Ryland: () (49G) (48G, 43G) (30G, 24G, 49G; OPP: (32G, 56G, 48G, 23G, 33G) (54G, 53G) (37G, 30G) Wise 2, Bryant 1, II Yds/Att TD TD% II 8 6.12 10 3.3 3 9 4.39 0 0.0 0	8 6 47 5.9 25 0 4 3 26 6.5 18 0 3 1 21 7.0 21 0 1 2 14 14.0 14 0 16 12 108 6.8 25 0 22 11 200 9.1 25 0 No. Yds Avg Long TD 6 151 25.2 43 0 1 11 11.0 11 0 7 162 23.1 43 0 11 239 21.7 37 0 1-19 20-29 30-39 40-49 50+ 0/0 2/2 2/2 5/7 1/3 0/0 2/2 2/2 5/7 1/3 0/0 5/5 8/8 1/3 5/6 8G,48N,57N,51G) (29G,52N) (48N)) (38G) (43G) ,51G) (23G,49B,55N) (52G) (23G,(25G,37G,30G,24G) (36G,42N) (30G) Dugger 1, Gonzalez 1, Ja. Tavai 1 nt Int% Long Sack/Lost Rating 9 3.0 58t 16/105 80.2 0 0.0 22 1/7 52.8
Completion Pct Had Intercepte PUNTS/AVERAGE NET PUNTING AVG PENALTIES/YARDS FUMBLES/BALL LOS TOUCHDOWNS Rushing Passing Returns * SCORE BY PERIO TEAM OPPONENTS * SCORING Ryland Bourne Henry Stevenson Elliott P. Brown Gesicki Smith-Schuster Judon TEAM OPPONENTS 2 -Pt Conv: TM O- SACKS: Judon 4, * PASSING Mac Jones Zappe Cunningham	E. 63.4 Ped 9 46/46.9 46/41.3 58/431 T 7/5 15 5 10 0 DDS Q1 Q2 Q2 23 44 19 49 79 36 40 4 0 3 0 3 0 3 3 0 0 2 2 0 0 0 1 0 24 8 12 4 21/22 22, OPP 2-2 Barmore 3, Bentl 304 1 18 0	66.4 5 35/48.9 35/43.0 53/371 9/4 24 8 12 4 8 12 4 8 12 6 10 10 10 10 10 10 10 10 10 10 10 10 10	Douglas Peppers Mar. Jones Bryant TEAM OPPONENTS * KICKOFF RETURNS Montgomery Bryant TEAM OPPONENTS * FIELD GOALS Ryland TEAM OPPONENTS Ryland: ()(49G)(48G,43G)(30G,24G,49G; OPP: (32G,56G,48G,23G,33G)(54G,53G)(37G,30G) Wise 2, Bryant 1, II Yds/Att TD TD% II 8 6.12 10 3.3 9 9 4.39 0 0.0 0	8 6 47 5.9 25 0 4 3 26 6.5 18 0 3 1 21 7.0 21 0 1 2 14 14.0 14 0 16 12 108 6.8 25 0 22 11 200 9.1 25 0 No. Yds Avg Long TD 6 151 25.2 43 0 1 11 11.0 11 0 7 162 23.1 43 0 11 239 21.7 37 0 1-19 20-29 30-39 40-49 50+ 0/0 2/2 2/2 5/7 1/3 0/0 0 2/2 2/2 5/7 1/3 0/0 5/5 8/8 1/3 5/6 8G,48N,57N,51G) (29G,52N) (48N) 0) (38G) (43G) ,51G) (23G,49B,55N) (52G) (23G,(25G,37G,30G,24G) (36G,42N) (30G) Dugger 1, Gonzalez 1, Ja. Tavai 1 nt Int% Long Sack/Lost Rating 9 3.0 58t 16/105 80.2 0 0.0 22 1/7 52.8 0 1/5
Completion Pct Had Intercepte PUNTS/AVERAGE NET PUNTING AVG PENALTIES/YARDS FUMBLES/BALL LOS TOUCHDOWNS Rushing Passing Returns * SCORE BY PERIO TEAM OPPONENTS * SCORING Ryland Bourne Henry Stevenson Elliott P. Brown Gesicki Smith-Schuster Judon TEAM OPPONENTS 2-Pt Conv: TM O- SACKS: Judon 4, * PASSING Mac Jones Zappe Cunningham TEAM	E. 63.4 9 46/46.9 . 46/41.3 58/431 ET 7/5 15 5 10 0 DDS Q1 Q2 Q2 23 44 19 49 79 36 40 4 0 3 0 0 0 13/13 4 0 4 0 3 0 3 0 2 2 0 0 1 0 1 0 1 0 1 0 1 0 1 0 1 0 1 0 1 0 1 0 1 0 1 0 1 0 1 0 24 8 12 4 21/22 -2, OPP 2-2 Barmore 3, Bentil 18 0 322 2	66.4 5 35/48.9 35/43.0 53/371 9/4 24 8 12 4 3 Q4 OT PTS 9 49 0 135 6 64 0 228 7 FG S PTS 8 10/14 0 43 0 18 0 18 0 18 0 12 0 6 0 6 0 6 0 6 1 2 1 2 1 9/22 1 228 2 1 9/22 1 228 2 1 9/22 1 228 2 1 9/22 1 228 3 10/14 1 135 2 19/22 1 228 3 10/14 1 135 3 19/24 1 135 4 19/20 63.4	Douglas Peppers Mar. Jones Bryant TEAM OPPONENTS * KICKOFF RETURNS Montgomery Bryant TEAM OPPONENTS * FIELD GOALS Ryland TEAM OPPONENTS Ryland: () (49G) (48G, 43G) (30G, 24G, 49G) OPP: (32G, 56G, 48G, 23G, 33G) (54G, 53G) (37G, 30G) Wise 2, Bryant 1, I Yds/Att TD TD% II 6 6.12 10 3.3 9 4.39 0 0.0 0 6.02 10 3.1 9	8 6 47 5.9 25 0 4 3 26 6.5 18 0 3 1 21 7.0 21 0 1 2 14 14.0 14 0 16 12 108 6.8 25 0 22 11 200 9.1 25 0 No. Yds Avg Long TD 6 151 25.2 43 0 1 11 11.0 11 0 7 162 23.1 43 0 11 239 21.7 37 0 1-19 20-29 30-39 40-49 50+ 0/ 0 2/ 2 2/ 2 5/ 7 1/ 3 0/ 0 2/ 2 2/ 2 5/ 7 1/ 3 0/ 0 5/ 5 8/ 8 1/ 3 5/ 6 86,48N,57N,51G) (29G,52N) (48N)) (38G) (43G) ,51G) (23G,49B,55N) (52G) (23G,(25G,37G,30G,24G) (36G,42N) (30G) Dugger 1, Gonzalez 1,Ja. Tavai 1 nt Int% Long Sack/Lost Rating 9 3.0 58t 16/ 105 80.2 0 0.0 22 1/ 7 52.8 0 1/ 5 9 2.8 58t 18/ 117 78.7
Completion Pct Had Intercepte PUNTS/AVERAGE NET PUNTING AVG PENALTIES/YARDS FUMBLES/BALL LOS TOUCHDOWNS Rushing Passing Returns * SCORE BY PERIO TEAM OPPONENTS * SCORING Ryland Bourne Henry Stevenson Elliott P. Brown Gesicki Smith-Schuster Judon TEAM OPPONENTS 2 -Pt Conv: TM O- SACKS: Judon 4, * PASSING Mac Jones Zappe Cunningham	E. 63.4 9 46/46.9 . 46/41.3 58/431 ET 7/5 15 5 10 0 DDS Q1 Q2 Q2 23 44 19 49 79 36 40 4 0 3 0 0 0 13/13 4 0 4 0 3 0 3 0 2 2 0 0 1 0 1 0 1 0 1 0 1 0 1 0 1 0 1 0 1 0 1 0 1 0 1 0 1 0 1 0 24 8 12 4 21/22 -2, OPP 2-2 Barmore 3, Bentil 18 0 322 2	66.4 5 35/48.9 35/43.0 53/371 9/4 24 8 12 4 8 12 4 8 12 6 10 10 10 10 10 10 10 10 10 10 10 10 10	Douglas Peppers Mar. Jones Bryant TEAM OPPONENTS * KICKOFF RETURNS Montgomery Bryant TEAM OPPONENTS * FIELD GOALS Ryland TEAM OPPONENTS Ryland: () (49G) (48G, 43G) (30G, 24G, 49G) OPP: (32G, 56G, 48G, 23G, 33G) (54G, 53G) (37G, 30G) Wise 2, Bryant 1, I Yds/Att TD TD% II 6 6.12 10 3.3 9 4.39 0 0.0 0 6.02 10 3.1 9	8 6 47 5.9 25 0 4 3 26 6.5 18 0 3 1 21 7.0 21 0 1 2 14 14.0 14 0 16 12 108 6.8 25 0 22 11 200 9.1 25 0 No. Yds Avg Long TD 6 151 25.2 43 0 1 11 11.0 11 0 7 162 23.1 43 0 11 239 21.7 37 0 1-19 20-29 30-39 40-49 50+ 0/0 2/2 2/2 5/7 1/3 0/0 0 2/2 2/2 5/7 1/3 0/0 5/5 8/8 1/3 5/6 8G,48N,57N,51G) (29G,52N) (48N) 0) (38G) (43G) ,51G) (23G,49B,55N) (52G) (23G,(25G,37G,30G,24G) (36G,42N) (30G) Dugger 1, Gonzalez 1, Ja. Tavai 1 nt Int% Long Sack/Lost Rating 9 3.0 58t 16/105 80.2 0 0.0 22 1/7 52.8 0 1/5



2023 Defensive Statistics

PLAYER	T	ACKLE	S		SACKS		IN	TERCE	PTIO	NS		FUM	BLES			SP	. TEA	MS	
Name	π	UT	Α	S	Yds	QH	Int	Yds	TD	PD	FF	FR	Yds	TD	π	UT	Α	FF	FR
Ja'Whaun Bentley	68	35	33	3.0	13.0	7	0	0	0	3	0	0	0	0	0	0	0	0	0
Kyle Dugger	61	41	20	1.0	6.0	2	2	35	0	4	0	0	0	0	2	1	1	0	0
Jahlani Tavai	53	30	23	1.0	9.0	3	1	0	0	3	1	0	0	0	1	1	0	0	0
Jabrill Peppers	51	35	16	0.0	0.0	1	1	1	0	6	1	0	0	0	3	2	1	0	0
Myles Bryant	48	40	8	1.0	6.0	1	0	0	0	2	2	0	0	0	0	0	0	0	0
Deatrich Wise Jr.	34	14	20	2.0	22.0	3	0	0	0	0	0	0	0	0	0	0	0	0	0
Davon Godchaux	32	13	19	0.0	0.0	1	0	0	0	0	0	1	0	0	0	0	0	0	0
Anfernee Jennings	28	21	7	0.0	0.0	1	0	0	0	0	0	1	0	0	0	0	0	0	0
Christian Barmore	23	15	8	3.0	25.0	5	0	0	0	5	0	0	0	0	0	0	0	0	0
Lawrence Guy Sr.	19	9	10	0.0	0.0	0	0	0	0	0	0	0	0	0	0	0	0	0	0
Jonathan Jones	19	15	4	0.0	0.0	0	0	0	0	3	0	0	0	0	0	0	0	0	0
Christian Gonzalez	17	14	3	1.0	8.0	1	1	0	0	3	0	0	0	0	0	0	0	0	0
Mack Wilson Sr.	16	9	7	0.0	0.0	0	0	0	0	0	1	0	0	0	2	1	1	0	0
Jalen Mills	15	9	6	0.0	0.0	0	0	0	0	0	0	0	0	0	0	0	0	0	0
J.C. Jackson	14	12	2	0.0	0.0	0	0	0	0	3	0	0	0	0	0	0	0	0	0
Adrian Phillips	14	8	6	0.0	0.0	0	0	0	0	0	0	0	0	0	4	2	2	0	0
Matthew Judon	13	10	3	4.0	25.0	9	0	0	0	0	0	0	0	0	0	0	0	0	0
Shaun Wade	13	12	1	0.0	0.0	0	0	0	0	1	0	0	0	0	0	0	0	0	0
Marte Mapu	11	7	4	0.0	0.0	0	0	0	0	0	0	0	0	0	2	1	1	0	0
Jack Jones	10	6	4	0.0	0.0	1	0	0	0	1	0	0	0	0	0	0	0	0	0
Keion White	7	3	4	0.0	0.0	0	0	0	0	1	0	0	0	0	0	0	0	0	0
Josh Uche	6	5	1	2.0	10.0	4	0	0	0	0	0	0	0	0	0	0	0	0	0
Marcus Jones	5	4	1	0.0	0.0	0	0	0	0	0	0	1	0	0	0	0	0	0	0
Sam Roberts	4	2	2	0.0	0.0	0	0	0	0	0	0	0	0	0	0	0	0	0	0
Daniel Ekuale	3	2	1	0.0	0.0	0	0	0	0	0	1	0	0	0	0	0	0	0	0
Ameer Speed	2	2	0	0.0	0.0	0	0	0	0	0	0	0	0	0	1	1	0	0	0
Jeremiah Pharms Jr.	2	1	1	0.0	0.0	0	0	0	0	0	0	0	0	0	0	0	0	0	0
Chris Board	0	0	0	0.0	0.0	0	0	0	0	0	0	0	0	0	5	4	1	0	0
Ty Montgomery II	0	0	0	0.0	0.0	0	0	0	0	0	0	0	0	0	4	3	1	0	0
Matthew Slater	0	0	0	0.0	0.0	0	0	0	0	0	0	0	0	0	2	2	0	0	0
Joe Cardona	0	0	0	0.0	0.0	0	0	0	0	0	0	0	0	0	1	1	0	0	0
Pharaoh Brown	0	0	0	0.0	0.0	0	0	0	0	0	0	0	0	0	1	0	1	0	0
Brenden Schooler	0	0	0	0.0	0.0	0	0	0	0	0	0	1	0	0	11	9	2	0	0
	588	374	214	18.0	124.0	39	5	36	0	35	6	4	0	0	39	28	11	0	0

FUMBLES - LOST (7-5)										
	Own									
	No.	Lost	Rec	O.B.						
Ezekiel Elliott	1	1	0	0						
Demario Douglas	1	1	0	0						
Kendrick Bourne	1	1	0	0						
Mac Jones	2	2	0	0						
Jabrill Peppers	1	0	0	1						
Marcus Jones	1	0	0	1						
	7	5	0	2						

	KEY
TT-Total Tackles	Int/Yds-Interceptions/Yards Returned
UT-Unassisted Tackles	PD-Passes Defensed
A-Assisted Tackles	FF-Forced Fumbles

BLOCKED KICKS											
	ΧP	FG	Р								
Brenden Schooler	0	1	0								
Totals	0	1	0								

NEW ENGLAND PATRIOTS 2023 STATS PACK PATRIOTS PARTICIPATION

3		Re	gular	Sea	son			Ois														
Player	POS	ВP	GS	DNP	INA	PHI	MIA	at NYJ	at DAL	NO	at LV	BUF	at MIA	WAS	# IND	at NYG	LAC	at PIT	KC	at DEN	at BUF	CYN
Anderson, Calvin	OL	5	2	0	2	RT	RT	sub	sub	Х	sub	Х	Х	IR								
Andrews, David Andrews, Jake	C	9	9	0	0	C	C sub	C	C	C sub	C sub	C	C sub	C sub								
Austin, Alex	СВ	0	0	0	1	Sub	Sub	Sub	Sub	Sub	Sub	Sub	Sub	X								
Baringer, Bryce	P	9	0	0	0	sub	sub	sub	sub	sub	sub	sub	sub	sub								
Barmore, Christian	DL	9	3	0	0	DL	DL	sub	sub	sub	DL	sub	sub	sub								
Bentley, Ja'Whaun	LB	9	9	0	0	LB	LB	LB	LB	LB	LB	LB	LB	LB								<u> </u>
Board, Chris	LB	9	0	0	0	sub	sub	sub	sub	sub	sub	sub	sub	sub								<u> </u>
Bourne, Kendrick	WR WR	8	5	0	8	WR	sub	sub	sub	WR	WR	WR	WR	IR								<u> </u>
Boutte, Kayshon Brown, Pharaoh	TE	9	4	0	0	sub	X TE	x sub	X TE	X TE	x sub	x sub	x sub	X TE								
Brown, Trent	OL	7	7	0	2	LT	X	LT	LT	LT	LT	LT	LT	X								
Bryant, Myles	DB	9	4	0	0	DB	sub	LCB	LCB	RCB	sub	sub	sub	sub								
Cardona, Joe	LS	9	0	0	0	sub	sub	sub	sub	sub	sub	sub	sub	sub								
Cunningham, Malik	QB	1	0	0	1	ps	ps	ps	ps	ps	sub	Х	ps	ps								
Davis, Cody	DB	3	0	0	0			st-PUF				sub	sub	sub								<u> </u>
Douglas, Demario	WR	8	3	0	0	sub	sub	sub	sub	sub	Х	WR	WR	WR								<u> </u>
Dugger, Kyle Ekuale, Daniel	DB DL	9	0	0	0	Sub	S sub	Sub	S IR	S IR	S IR	S	S IR	S IR								<u> </u>
Elliott, Ezekiel	RB	9	0	0	0	sub	sub	sub	sub	sub	sub	sub	sub	sub								
Gesicki, Mike	TE	9	5	0	0	TE	TE	TE	TE	sub	sub	sub	sub	TE								
Godchaux, Davon	DL	9	9	0	0	DL	DL	DL	DL	DL	DL	DL	DL	DL								i
Gonzalez, Christian	СВ	4	4	0	0	RCB	RCB	RCB	RCB	IR	IR	IR	IR	IR								
Grier, Will	QB	0	0	0	7		9/23	3rd	3rd	3rd	х	3rd	3rd	3rd								<u> </u>
Guy Sr., Lawrence	DL	9	7	0	0	sub	sub	DL	DL	DL	DL	DL	DL	DL								<u> </u>
Henry, Hunter	TE	9	7	0	0	TE	TE	TE	TE	sub	TE	TE	TE	sub								<u> </u>
Hill, Trysten Jackson, J.C.	DL CB	5	3	0	0			to PS trade		ps sub	ps RCB	sub RCB	ps RCB	ps sub								
Jennings, Anfernee	LB	7	6	0	2	X	X	LB	sub	LB	LB	LB	LB	LB								
Jones, Jack	CB	3	0	0	0	IR	IR	IR	IR	IR	IR	sub	sub	sub								
Jones, Jonathan	DB	6	6	0	3	LCB	Х	х	х	LCB	LCB	LCB	LCB	LCB								
Jones, Mac	QB	9	9	0	0	QB	QB	QB	QB	QB	QB	QB	QB	QB								
Jones, Marcus	DB	2	1	0	0	sub	LCB	IR	IR	IR	IR	IR	IR	IR								<u> </u>
Judon, Matthew Lowe, Vederian	LB	4	2 5	2	1	LB	sub	sub	LB	X	IR	IR	IR	IR								<u> </u>
Mafi, Atonio	OL	9	4	0	0	dnp LG	LT	RT sub	RT LG	RT LG	RT LG	sub	x sub	dnp sub								
Mapu, Marte	LB	9	1	0	0	sub	DB	sub	sub	sub	sub	sub	sub	sub								_
McDermott, Conor	OL	1	1	1	0								dnp	LT								
Mills, Jalen	DB	9	3	0	0	sub	sub	sub	sub	sub	sub	DB	DB	DB								
Montgomery II, Ty	RB	9	0	0	0	sub	sub	sub	sub	sub	sub	sub	sub	sub								
Munson, Calvin	LB	2	0	0	0	sub	sub	ps	ps	ps	ps	ps	ps	ps								Ь—
Onwenu, Mike	OL	7	7	0	2	X	RG	RG	RG	RG	dnp	RT	RT	RT								
Parker, DeVante Peppers, Jabrill	WR DB	9	9	0	0	S	WR S	WR S	WR S	WR S	WR S	WR S	WR S	X S								<u> </u>
Pharms, Jeremiah	DL	3	0	0	0	ps	ps	ps	sub	sub	sub	ps	ps	ps								
Phillips, Adrian	DB	9	1	0	0	sub	sub	sub	sub	DB	sub		sub	sub								
Reagor, Jalen	WR	4	1	1	0	ps	dnp	ps	ps	ps	sub	sub	sub	WR								$\overline{}$
Reiff, Riley	OL	1	0	0	1	IR	IR	IR	IR	sub	х	IR	IR	IR								
Roberts, Sam	DL	6	1	0	3	X	X	DL	sub	sub	sub	 	sub	X.								<u> </u>
Ryland, Chad	K	9	0	0	0	sub	sub	sub		sub	sub		sub									<u> </u>
Schooler, Brenden Slater, Matthew	DB WR	9	0	0	0	sub sub	sub sub	sub			sub		sub sub	sub sub								
Smith-Schuster, JuJu	WR	7	3	0	2	WR	sub	WR			X	X	sub	sub								
Sow, Sidy	OL	7	5	0	2	RG	Х	x	sub	sub	RG	RG	RG	RG								
Speed, Ameer	DB	5	0	0	1	sub	х	sub	sub	sub	sub	relea	sed									ſ
Stevenson, Rhamondre	RB	9	9	0	0	RB	RB	RB	RB	RB	RB	RB	RB	RB								
Strange, Cole	OL	5	5	0	4	Х	LG	LG	Х	X	Х	LG	LG	LG								<u> </u>
Tavai, Jahlani	LB	9	8	0	0	LB	LB	LB	LB	sub	LB	LB	LB	LB								
Thornton, Tyquan Uche, Josh	WR LB	7	2	0	2	IR	IR	IR	IR	IR	WR		X	sub								
Wade, Shaun	CB	8	2	0	1	sub x	LB sub	sub	sub DB	LB sub	sub	x sub	x sub	sub RCB								
Wheatley Jr., Tyrone	OL	2	0	0	3	sub	sub	X	Х	X	IR	IR	IR	IR								
White, Keion	DE	8	3	0	1	sub	sub	DE	sub	sub	DE	X	DE	sub								
Wilson Sr., Mack	LB	9	0	0	0	sub	sub	sub		sub	sub		sub	sub								
Wise Jr., Deatrich	DL	9	6	0	0	DE	DE	sub	DE	DE	sub	DE	sub	DE								
Zappe, Bailey	QB	2	0	6	1	dnp	dnp	dnp	sub	sub	3rd	dnp	dnp	dnp								
Totals		420	198	11	54																	

x - inactive / CAPS - starters / sub - played / dnp - did not play / ps - Practice Squad / JF - Jumbo Formation

KEY:

Not on active roster



NEW ENGLAND PATRIOTS 2023 STATS PACK

GAME-BY-GAME STARTERS

					20	23 OFFE	NSIVE STA	RTERS BY GAM	1E			
Date	Opponent	WR	LT	LG	С	RG	RT	TE	TE	WR	QB	RB
09/10	Philadelphia	Bourne	T. Brown	Mafi	D. Andrews	Sow	Anderson	Henry	Gesicki	Smith-Schuster	Mac Jones	Stevenson
09/17	Miami	Parker	Lowe	Strange	D. Andrews	Onwenu	Anderson	Henry	Gesicki	P. Brown (TE)	Mac Jones	Stevenson
09/24	at NY Jets	Parker	T. Brown	Strange	D. Andrews	Onwenu	Lowe	Henry	Gesicki	Smith-Schuster	Mac Jones	Stevenson
10/01	at Dallas	Parker	T. Brown	Mafi	D. Andrews	Onwenu	Lowe	Henry	Gesicki	P. Brown (TE)	Mac Jones	Stevenson
10/08	New Orleans	Parker	T. Brown	Mafi	D. Andrews	Onwenu	Lowe	Brown	Bourne (WR)	Smith-Schuster	Mac Jones	Stevenson
10/15	at Las Vegas	Parker	T. Brown	Mafi	D. Andrews	Sow	Lowe	Henry	Bourne (WR)	Thornton	Mac Jones	Stevenson
10/22	Buffalo	Parker	T. Brown	Strange	D. Andrews	Sow	Onwenu	Henry	Bourne (WR)	Douglas	Mac Jones	Stevenson
10/29	at Miami	Parker	T. Brown	Strange	D. Andrews	Sow	Onwenu	Henry	Bourne (WR)	Douglas	Mac Jones	Stevenson
11/05	Washington	Reagor	McDermott	Strange	D. Andrews	Sow	Onwenu	P. Brown	Gesicki	Douglas	Mac Jones	Stevenson
11/12	# Indianapolis											
11/26	at NY Giants											
12/03	LA Chargers											
12/07	at Pittsburgh											
12/18	Kansas City											
12/24	at Denver											
12/31	at Buffalo											
TBD	NY Jets											
					20	23 DEFE	NSIVE STA	RTERS BY GAM	1E			
Date	Opponent	DL	DL	DL	LB	LB	LB	DB	LCB	RCB	S	S
09/10	Philadelphia	Wise	Godchaux	Barmore	Judon	Bentley	Tavai	Bryant	Jo. Jones	Gonzalez	Dugger	Peppers
09/17	Miami		Godchaux	Barmore Barmore	Uche	Bentley	Tavai Tavai	Mapu		Gonzalez Gonzalez		
,	Miami at NY Jets	Wise				/		,	Jo. Jones	Gonzalez	Dugger	Peppers
09/17 09/24 10/01	Miami at NY Jets at Dallas	Wise Wise	Godchaux	Barmore	Uche	Bentley	Tavai	Mapu	Jo. Jones Marcus Jones	Gonzalez Gonzalez	Dugger Dugger	Peppers Peppers
09/17 09/24 10/01 10/08	Miami at NY Jets at Dallas New Orleans	Wise Wise White	Godchaux Godchaux	Barmore Guy	Uche Roberts (DL)	Bentley Bentley	Tavai Tavai	Mapu Jennings (LB)	Jo. Jones Marcus Jones Bryant	Gonzalez Gonzalez Gonzalez	Dugger Dugger Dugger	Peppers Peppers Peppers
09/17 09/24 10/01 10/08 10/15	Miami at NY Jets at Dallas New Orleans at Las Vegas	Wise Wise White Wise	Godchaux Godchaux Godchaux	Barmore Guy Guy	Uche Roberts (DL) Judon	Bentley Bentley Bentley	Tavai Tavai Tavai	Mapu Jennings (LB) Wade	Jo. Jones Marcus Jones Bryant Bryant	Gonzalez Gonzalez Gonzalez Gonzalez	Dugger Dugger Dugger Dugger	Peppers Peppers Peppers Peppers
09/17 09/24 10/01 10/08 10/15 10/22	Miami at NY Jets at Dallas New Orleans at Las Vegas Buffalo	Wise Wise White Wise Wise	Godchaux Godchaux Godchaux Godchaux	Barmore Guy Guy Guy	Uche Roberts (DL) Judon Uche	Bentley Bentley Bentley Bentley	Tavai Tavai Tavai Jennings	Mapu Jennings (LB) Wade Phillips	Jo. Jones Marcus Jones Bryant Bryant Jo. Jones	Gonzalez Gonzalez Gonzalez Gonzalez Bryant	Dugger Dugger Dugger Dugger Dugger	Peppers Peppers Peppers Peppers Peppers
09/17 09/24 10/01 10/08 10/15 10/22 10/29	Miami at NY Jets at Dallas New Orleans at Las Vegas Buffalo at Miami	Wise Wise White Wise Wise Barmore	Godchaux Godchaux Godchaux Godchaux Godchaux	Barmore Guy Guy Guy Guy	Uche Roberts (DL) Judon Uche White (DE)	Bentley Bentley Bentley Bentley Bentley Bentley	Tavai Tavai Tavai Jennings Tavai	Mapu Jennings (LB) Wade Phillips Jennings (LB)	Jo. Jones Marcus Jones Bryant Bryant Jo. Jones Jo. Jones	Gonzalez Gonzalez Gonzalez Gonzalez Bryant Jackson	Dugger Dugger Dugger Dugger Dugger Dugger Dugger	Peppers Peppers Peppers Peppers Peppers Peppers Peppers
09/17 09/24 10/01 10/08 10/15 10/22 10/29 11/05	Miami at NY Jets at Dallas New Orleans at Las Vegas Buffalo at Miami Washington	Wise Wise White Wise Wise Wise Barmore Wise	Godchaux Godchaux Godchaux Godchaux Godchaux Godchaux	Barmore Guy Guy Guy Guy Guy Guy	Uche Roberts (DL) Judon Uche White (DE) Jennings	Bentley Bentley Bentley Bentley Bentley Bentley Bentley	Tavai Tavai Tavai Jennings Tavai Tavai	Mapu Jennings (LB) Wade Phillips Jennings (LB) Mills	Jo. Jones Marcus Jones Bryant Bryant Jo. Jones Jo. Jones Jo. Jones	Gonzalez Gonzalez Gonzalez Gonzalez Bryant Jackson Jackson	Dugger Dugger Dugger Dugger Dugger Dugger Dugger Dugger	Peppers Peppers Peppers Peppers Peppers Peppers Peppers Peppers
09/17 09/24 10/01 10/08 10/15 10/22 10/29 11/05 11/12	Miami at NY Jets at Dallas New Orleans at Las Vegas Buffalo at Miami Washington # Indianapolis	Wise Wise White Wise Wise Wise Barmore Wise Wise White	Godchaux Godchaux Godchaux Godchaux Godchaux Godchaux Godchaux	Barmore Guy Guy Guy Guy Guy Guy Guy	Uche Roberts (DL) Judon Uche White (DE) Jennings Jennings	Bentley Bentley Bentley Bentley Bentley Bentley Bentley Bentley Bentley	Tavai Tavai Tavai Jennings Tavai Tavai Tavai Tavai	Mapu Jennings (LB) Wade Phillips Jennings (LB) Mills Mills	Jo. Jones Marcus Jones Bryant Bryant Jo. Jones Jo. Jones Jo. Jones Jo. Jones	Gonzalez Gonzalez Gonzalez Gonzalez Bryant Jackson Jackson Jackson	Dugger Dugger Dugger Dugger Dugger Dugger Dugger Dugger Dugger	Peppers Peppers Peppers Peppers Peppers Peppers Peppers Peppers Peppers
09/17 09/24 10/01 10/08 10/15 10/22 10/29 11/05 11/12 11/26	Miami at NY Jets at Dallas New Orleans at Las Vegas Buffalo at Miami Washington # Indianapolis at NY Giants	Wise Wise White Wise Wise Wise Barmore Wise Wise White	Godchaux Godchaux Godchaux Godchaux Godchaux Godchaux Godchaux	Barmore Guy Guy Guy Guy Guy Guy Guy	Uche Roberts (DL) Judon Uche White (DE) Jennings Jennings	Bentley Bentley Bentley Bentley Bentley Bentley Bentley Bentley Bentley	Tavai Tavai Tavai Jennings Tavai Tavai Tavai Tavai	Mapu Jennings (LB) Wade Phillips Jennings (LB) Mills Mills	Jo. Jones Marcus Jones Bryant Bryant Jo. Jones Jo. Jones Jo. Jones Jo. Jones	Gonzalez Gonzalez Gonzalez Gonzalez Bryant Jackson Jackson Jackson	Dugger Dugger Dugger Dugger Dugger Dugger Dugger Dugger Dugger	Peppers Peppers Peppers Peppers Peppers Peppers Peppers Peppers Peppers
09/17 09/24 10/01 10/08 10/15 10/22 10/29 11/05 11/12 11/26 12/03	Miami at NY Jets at Dallas New Orleans at Las Vegas Buffalo at Miami Washington # Indianapolis at NY Giants LA Chargers	Wise Wise White Wise Wise Wise Barmore Wise Wise White	Godchaux Godchaux Godchaux Godchaux Godchaux Godchaux Godchaux	Barmore Guy Guy Guy Guy Guy Guy Guy	Uche Roberts (DL) Judon Uche White (DE) Jennings Jennings	Bentley Bentley Bentley Bentley Bentley Bentley Bentley Bentley Bentley	Tavai Tavai Tavai Jennings Tavai Tavai Tavai Tavai	Mapu Jennings (LB) Wade Phillips Jennings (LB) Mills Mills	Jo. Jones Marcus Jones Bryant Bryant Jo. Jones Jo. Jones Jo. Jones Jo. Jones	Gonzalez Gonzalez Gonzalez Gonzalez Bryant Jackson Jackson Jackson	Dugger Dugger Dugger Dugger Dugger Dugger Dugger Dugger Dugger	Peppers Peppers Peppers Peppers Peppers Peppers Peppers Peppers Peppers
09/17 09/24 10/01 10/08 10/15 10/22 10/29 11/05 11/12 11/26 12/03 12/07	Miami at NY Jets at Dallas New Orleans at Las Vegas Buffalo at Miami Washington # Indianapolis at NY Giants LA Chargers at Pittsburgh	Wise Wise White Wise Wise Wise Barmore Wise Wise Wite	Godchaux Godchaux Godchaux Godchaux Godchaux Godchaux Godchaux	Barmore Guy Guy Guy Guy Guy Guy Guy	Uche Roberts (DL) Judon Uche White (DE) Jennings Jennings	Bentley Bentley Bentley Bentley Bentley Bentley Bentley Bentley Bentley	Tavai Tavai Tavai Jennings Tavai Tavai Tavai Tavai	Mapu Jennings (LB) Wade Phillips Jennings (LB) Mills Mills	Jo. Jones Marcus Jones Bryant Bryant Jo. Jones Jo. Jones Jo. Jones Jo. Jones	Gonzalez Gonzalez Gonzalez Gonzalez Bryant Jackson Jackson Jackson	Dugger Dugger Dugger Dugger Dugger Dugger Dugger Dugger Dugger	Peppers Peppers Peppers Peppers Peppers Peppers Peppers Peppers Peppers
09/17 09/24 10/01 10/08 10/15 10/22 10/29 11/05 11/12 11/26 12/03 12/07	Miami at NY Jets at Dallas New Orleans at Las Vegas Buffalo at Miami Washington # Indianapolis at NY Giants LA Chargers at Pittsburgh Kansas City	Wise Wise White Wise Wise Wise Barmore Wise Wise Wite	Godchaux Godchaux Godchaux Godchaux Godchaux Godchaux Godchaux	Barmore Guy Guy Guy Guy Guy Guy Guy	Uche Roberts (DL) Judon Uche White (DE) Jennings Jennings	Bentley Bentley Bentley Bentley Bentley Bentley Bentley Bentley Bentley	Tavai Tavai Tavai Jennings Tavai Tavai Tavai Tavai	Mapu Jennings (LB) Wade Phillips Jennings (LB) Mills Mills	Jo. Jones Marcus Jones Bryant Bryant Jo. Jones Jo. Jones Jo. Jones Jo. Jones	Gonzalez Gonzalez Gonzalez Gonzalez Bryant Jackson Jackson Jackson	Dugger Dugger Dugger Dugger Dugger Dugger Dugger Dugger Dugger	Peppers Peppers Peppers Peppers Peppers Peppers Peppers Peppers Peppers
09/17 09/24 10/01 10/08 10/15 10/22 10/29 11/05 11/12 11/26 12/03 12/07 12/18	Miami at NY Jets at Dallas New Orleans at Las Vegas Buffalo at Miami Washington # Indianapolis at NY Giants LA Chargers at Pittsburgh Kansas City at Denver	Wise Wise White Wise Wise Wise Barmore Wise Wise Wite	Godchaux Godchaux Godchaux Godchaux Godchaux Godchaux Godchaux	Barmore Guy Guy Guy Guy Guy Guy Guy	Uche Roberts (DL) Judon Uche White (DE) Jennings Jennings	Bentley Bentley Bentley Bentley Bentley Bentley Bentley Bentley Bentley	Tavai Tavai Tavai Jennings Tavai Tavai Tavai Tavai	Mapu Jennings (LB) Wade Phillips Jennings (LB) Mills Mills	Jo. Jones Marcus Jones Bryant Bryant Jo. Jones Jo. Jones Jo. Jones Jo. Jones	Gonzalez Gonzalez Gonzalez Gonzalez Bryant Jackson Jackson Jackson	Dugger Dugger Dugger Dugger Dugger Dugger Dugger Dugger Dugger	Peppers Peppers Peppers Peppers Peppers Peppers Peppers Peppers Peppers
09/17 09/24 10/01 10/08 10/15 10/22 10/29 11/05 11/12 11/26 12/03 12/07 12/18 12/24	Miami at NY Jets at Dallas New Orleans at Las Vegas Buffalo at Miami Washington # Indianapolis at NY Giants LA Chargers at Pittsburgh Kansas City at Denver at Buffalo	Wise Wise White Wise Wise Wise Barmore Wise Wise Wite	Godchaux Godchaux Godchaux Godchaux Godchaux Godchaux Godchaux	Barmore Guy Guy Guy Guy Guy Guy Guy	Uche Roberts (DL) Judon Uche White (DE) Jennings Jennings	Bentley Bentley Bentley Bentley Bentley Bentley Bentley Bentley Bentley	Tavai Tavai Tavai Jennings Tavai Tavai Tavai Tavai	Mapu Jennings (LB) Wade Phillips Jennings (LB) Mills Mills	Jo. Jones Marcus Jones Bryant Bryant Jo. Jones Jo. Jones Jo. Jones Jo. Jones	Gonzalez Gonzalez Gonzalez Gonzalez Bryant Jackson Jackson Jackson	Dugger Dugger Dugger Dugger Dugger Dugger Dugger Dugger Dugger	Peppers Peppers Peppers Peppers Peppers Peppers Peppers Peppers Peppers
09/17 09/24 10/01 10/08 10/15 10/22 10/29 11/05 11/12 11/26 12/03 12/07 12/18	Miami at NY Jets at Dallas New Orleans at Las Vegas Buffalo at Miami Washington # Indianapolis at NY Giants LA Chargers at Pittsburgh Kansas City at Denver	Wise Wise White Wise Wise Wise Barmore Wise Wise Wite	Godchaux Godchaux Godchaux Godchaux Godchaux Godchaux Godchaux	Barmore Guy Guy Guy Guy Guy Guy Guy Guy Guy	Uche Roberts (DL) Judon Uche White (DE) Jennings Jennings	Bentley Bentley Bentley Bentley Bentley Bentley Bentley Bentley	Tavai Tavai Tavai Jennings Tavai Tavai Tavai	Mapu Jennings (LB) Wade Phillips Jennings (LB) Mills Mills	Jo. Jones Marcus Jones Bryant Bryant Jo. Jones Jo. Jones Jo. Jones Jo. Jones	Gonzalez Gonzalez Gonzalez Gonzalez Bryant Jackson Jackson Jackson	Dugger Dugger Dugger Dugger Dugger Dugger Dugger Dugger Dugger	Peppers Peppers Peppers Peppers Peppers Peppers Peppers Peppers Peppers

				202	3 GAME-BY	-GAME IN	NACTVES		
Date	Opponent								
09/10	Philadelphia	Parker	Wade	Jennings	Strange	Onwenu	Roberts		
09/17	Miami	Speed	Jo. Jones	Jennings	Sow	Brown	Boutte	Roberts	
09/24	at NY Jets	Grier (3rd QB)	Jo. Jones	Sow	Wheatley	Boutte			
10/01	at Dallas	Grier (3rd QB)	Jo. Jones	Strange	Wheatley	Boutte			
10/08	New Orleans	Grier (3rd QB)	Judon	Strange	Wheatley	Boutte	Anderson		
10/15	at Las Vegas	Zappe (3rd QB)	Smith-Schuster	Strange	Grier	Boutte	Reiff	Douglas	
10/22	Buffalo	Grier (3rd QB)	Smith-Schuster	Uche	Cunningham	Boutte	White	Anderson	
10/29	at Miami	Grier (3rd QB)	Thornton	Uche	Lowe	Boutte	Anderson		
11/05	Washington	Grier (3rd QB)	Parker	Austin	T. Brown	Boutte	Roberts		
11/12	# Indianapolis								
11/26	at NY Giants								
12/03	LA Chargers								
12/07	at Pittsburgh								
12/18	Kansas City								
12/24	at Denver								
12/31	at Buffalo								
TBD	NY Jets								



2023 NEW ENGLAND PATRIOTS ROSTER AS OF NOVEMBER 7, 2023

ALPHABETICAL ROSTER											
#	NAME	POS	HT	WT	BORN	YR	COLLEGE	H.S. HOMETOWN			
60	Andrews, David	С	6-3	300	7/10/1992	9	Georgia	Johns Creek, Ga.			
67	Andrews, Jake	С	6-3	308	11/11/1999	R	Troy	Millbrook, Ala,			
28	Austin, Alex	DB	6-1	191	5/22/2001	R	Oregon State	Long Beach, Calif.			
17	Baringer, Bryce	Р	6-3	215	4/26/1999	R	Michigan State	Pontiac, Mich.			
90	Barmore, Christian	DL	6-5	315	7/28/1999	3	Alabama	Philadelphia, Pa.			
8	Bentley, Ja'Whaun	LB	6-2	250	8/24/1996	6	Purdue	Glenarden, Md.			
45	Board, Chris	LB	6-2	244	7/23/1995	6	North Dakota State	Orlando, Fla.			
80	Boutte, Kayshon	WR	6-0	197	5/7/2002	R	Louisiana State	New Iberia, La.			
86	Brown, Pharaoh	TE	6-5	246	5/4/1994	6	Oregon	Lyndhurst, Ohio			
77	Brown, Trent	OL	6-8	370	4/13/1993	9	Florida	Albany, Ga.			
27	Bryant, Myles	DB	5-9	192	1/2/1998	4	Washington	Pasadena, Calif.			
49	Cardona, Joe	LS	6-3	245	4/16/1992	9	Navy	El Cajon, Calif.			
22	Davis, Cody	DB	6-2	205	6/6/1989	11	Texas Tech	Stephenville, Texas			
81	Douglas, Demario	WR	5-8	192	12/8/2000	R	Liberty	Jacksonville, Fla.			
23	Dugger, Kyle	DB	6-2	222	3/22/1996	4	Lenoir-Rhyne	Decatur, Ga.			
15	Elliott, Ezekiel	RB	6-0	228	7/22/1995	8	Ohio State	St. Louis, Mo.			
88	Gesicki, Mike	TE	6-6	245	10/3/1995	6	Penn State	Stafford, N.J.			
92	Godchaux, Davon	DL	6-3	330	11/11/1994	7	Louisiana State	Plaquemine, La.			
19	Grier, Will	QB	6-1	215	4/3/1995	5	West Virginia	Davidson, N.C.			
93	Guy Sr., Lawrence	DL	6-4	315	3/17/1990		Arizona State	Las Vegas, Nev.			
85	Henry, Hunter	TE	6-5	258	12/7/1994	8	Arkansas	Little Rock, Ark.			
29	Jackson, J.C.	СВ	6-1	198	11/17/1995	6	Maryland	Immokalee, Fla.			
33	Jennings, Anfernee	LB	6-3	255	5/1/1997	4	Alabama	Dadeville, Ala.			
13	Jones, Jack	DB	5-11	180	12/20/1997	2	Arizona State	Long Beach, Calif.			
31	Jones, Jonathan	DB	5-10	185	9/20/1993	8	Auburn	Carrollton, Ga.			
10	Jones, Mac	QB	6-3	220	9/5/1998	3	Alabama	Jacksonville, Fla.			
59	Lowe, Vederian	OL	6-6	320	4/17/1999	2	Illinois	Rockford, III.			
68	Mafi, Atonio	OL	6-3	330	10/20/2000	R	UCLA	Shoreview, Calif.			
30	Mapu, Marte	LB	6-3	230	11/8/1999	R	Sacramento State	Hawthorne, Ca.			
2	Mills, Jalen	DB	6-0	200	4/6/1994	8	Louisiana State	Dallas, Texas			
14	Montgomery II, Ty	RB	6-0	220	1/22/1993	9	Stanford	Dallas, Texas			
71	Onwenu, Mike	OL	6-3	350	12/10/1997	4	Michigan	Detroit, Mich.			
1	Parker, DeVante	WR	6-3	215	1/20/1993	9	Louisville	Louisville, Ky.			
5	Peppers, Jabrill	DB	5-11	217	10/4/1995	7	Michigan	Paramus, N.J.			
70	Pharms Jr., Jeremiah	DL	6-3	300	10/16/1996	1	Friends	Stockton, Calif.			
21	Phillips, Adrian	DB	5-11	208	3/28/1992		Texas	Garland, Texas			
83	Reagor, Jalen	WR	5-11	197	1/2/1999	4	TCU	Waxahachie, Texas			
96	Roberts, Sam	DL	6-5	300	4/14/1998	2	Northwest Missouri St.				
37	Ryland, Chad	K	6-0	195	10/15/1999	R	Maryland	Lebanon, Pa.			
41	Schooler, Brenden	DB	6-1	210	5/30/1997	2	Texas	Dana Point, Calif.			
18	Slater, Matthew	WR	6-0	205	9/9/1985	16	UCLA	Anaheim, Calif.			
7	Smith-Schuster, JuJu	WR	6-1	215	11/22/1996	7	Southern California	Long Beach, Calif.			
62	Sow, Sidy	OL	6-5	318	6/10/1998	R	Eastern Michigan	Bromont, Quebec			
38	Stevenson, Rhamondre	RB	6-0	227	2/23/1998	3	Oklahoma	Las Vegas, Nev.			
69	Strange, Cole	OL	6-5	310	7/31/1998	2	Chattanooga	Knoxville, Tenn.			
48	Tavai, Jahlani	LB	6-2	255	9/28/1996	5	Hawaii	Inglewood, Calif.			
11	Thornton, Tyquan	WR	6-2	185	8/7/2000	2	Baylor	Miami, Fla.			
55	Uche, Josh	LB	6-3	240	9/18/1998	4	Michigan	Miami, Fla.			
26	Wade, Shaun	СВ	6-1	195	9/16/1998	3	Ohio State	Jacksonville, Fla.			
99	White, Keion	DE	6-5	290	1/20/1999	R	Georgia Tech	Garner, N.C.			
3	Wilson Sr., Mack	LB	6-1	246	2/14/1998	5	Alabama	Montgomery, Ala.			
91	Wise Jr., Deatrich	DL	6-6	280	7/26/1994	7	Arkansas	Carrollton, Texas			
4	Zappe, Bailey	QB	6-1	215	4/26/1999	2	Western Kentucky	Victoria, Texas			

#	NAME	POS
1	DeVante Parker	WR
2	Jalen Mills	DB
3	Mack Wilson Sr.	LB
4	Bailey Zappe	QB
5	Jabrill Peppers	DB
7	JuJu Smith-Schuster	WR
8	Ja'Whaun Bentley	LB
10	Mac Jones	QB
11	Tyquan Thornton	WR
13	Jack Jones	DB
14	Ty Montgomery II	RB
15	Ezekiel Elliott	RB
17	Bryce Baringer	P
18	Matthew Slater	WR
19	Will Grier	QB
21	Adrian Phillips	DB
22	Cody Davis	DB
23	Kyle Dugger	DB
26	Shaun Wade	СВ
27	Myles Bryant	DB
28	Alex Austin	DB
29	J.C. Jackson	СВ
30	Marte Mapu	LB
31	Jonathan Jones	DB
33	Anfernee Jennings	LB
37	Chad Ryland	K
38	Rhamondre Stevenson	RB
41	Brenden Schooler	DB
45	Chris Board	LB
48	Jahlani Tavai	LB
49	Joe Cardona	LS
55 59	Josh Uche Vederian Lowe	LB OL
60	David Andrews	C
62	Sidy Sow	OL
67 68	Jake Andrews	C OL
69	Atonio Mafi Cole Strange	OL
70	Jeremiah Pharms Jr.	DL
70	Jeremian Pharms Jr. Mike Onwenu	OL
77	Trent Brown	OL
80	Kayshon Boutte	WR
81	Demario Douglas	WR
83	Jalen Reagor	WR
85	Hunter Henry	TE
86	Pharaoh Brown	TE
88	Mike Gesicki	TE
90	Christian Barmore	DL
91	Deatrich Wise Jr.	DL
92	Davon Godchaux	DL
93	Lawrence Guy Sr.	DL
96	Sam Roberts	DL
99	Keion White	DE
99	IZGIOII WIIILE	DL

NUMERICAL ROSTER

PRACTIC	E SOLIAD

#	NAME	POS	HT	WT	BORN	YR	COLLEGE	H.S. HOMETOWN
24	Bledsoe, Joshuah	S	5-11	207	12/30/1998	3	Missouri	Houston, Texas
35	Borders, Breon		6-0	189	7/22/1995	6	Duke	Statesville, N.C.
52	Bradley-King, William	DL	6-4	248	12/22/1997	3	Baylor	Kansas Citry, Mo.
16	Cunningham, Malik	QB	6-1	198	10/6/1998	R	Louisville	Montgomery, Ala.
65	Ferentz, James	OL	6-2	290	6/5/1998	8	Iowa	Iowa City, Iowa
44	Giles-Harris, Joe	LB	6-2	234	4/1/1997	3	Duke	Montvale, N.J.
36	Harris, Kevin	RB	5-10	225	11/17/2000	2	South Carolina	Hinesville, Ga.
42	Hearn, Azizi	СВ	6-1	204	6/5/1999	R	UCLA	Oceanside, Calif.
97	Hill, Trysten	DL	6-3	310	3/25/1998	5	Central Florida	Live Oak, Fla.
75	McDermott, Conor	OL	6-8	310	10/19/1992	7	UCLA	Nashville, Tenn.
43	Munson, Calvin	LB	6-0	240	12/27/1994	5	San Diego State	St. Charles, Mo.
66	Russey, Kody	OL	6-2	295	5/14/1998	2	Houston	Burleson, Texas
87	Sokol, Matt	TE	6-5	258	11/9/1995	1	Michigan State	Rochester Hills, Mich.
64	Stueber, Andrew	OL	6-6	318	7/1/1999	2	Michigan	Darien, Conn.
34	Taylor, Patrick	RB	6-1	217	4/29/1998	3	Memphis	Humble, Texas

PRACTICE	SOUAD

PRACTICE SQUAD						
#	NAME	POS				
16	Malik Cunningham	QB				
24	Joshuah Bledsoe	S				
34	Patrick Taylor	RB				
35	Breon Borders	CB				
36	Kevin Harris	RB				
42	Azizi Hearn	СВ				
43	Calvin Munson	LB				
44	Joe Giles-Harris	LB				
52	William Bradley-King	DL				
64	Andrew Stueber	OL				
65	James Ferentz	OL				
66	Kody Russey	OL				
75	Conor McDermott	OL				
87	Matt Sokol	TE				
97	Trysten Hill	DL				

RESERVE/INJURED

KLJL	.KVL/INJUKLD							
#	NAME	POS	HT	WT	BORN	YR	COLLEGE	H.S. HOMETOWN
76	Anderson, Calvin	OL	6-5	305	3/25/1996	5	Texas	Austin, Texas
29	Bolden, Isaiah	СВ	6-2	205	12/16/1999	R	Jackson State	Tampa, Fla.
84	Bourne, Kendrick	WR	6-1	205	8/4/1995	7	Eastern Washington	Portland, Ore.
95	Ekuale, Daniel	DL	6-3	310	1/13/1994	5	Washington State	Pago Pago, Amer. Samoa
6	Gonzalez, Christian	CB	6-2	205	6/28/2002	R	Oregon	The Colony, Texas
25	Jones, Marcus	DB	5-8	188	10/22/1998	2	Houston	Enterprise, Ala.
9	Judon, Matthew	LB	6-3	270	8/15/1992	8	Grand Valley State	West Bloomfield, Mich.
50	McMillan, Raekwon	LB	6-2	250	11/17/1995	7	Ohio State	Hinesville, Ga.
82	Nixon, Tre	WR	6-2	190	1/26/1998	1	Central Florida	Viera, Fla.
74	Reiff, Riley	OL	6-6	310	12/1/1988	12	lowa	Parkston, S.D.
72	Wheatley Jr., Tyrone	OL	6-6	320	2/4/1997	1	Stony Brook	Buffalo, N.Y.

RESERVE/INJURED

	IKVE/ INSUKED	
#	NAME	POS
6	Christian Gonzalez	СВ
9	Matthew Judon	LB
25	Marcus Jones	DB
29	Isaiah Bolden	CB
50	Raekwon McMillan	LB
72	Tyrone Wheatley Jr.	OL
74	Riley Reiff	OL
76	Calvin Anderson	OL
82	Tre Nixon	WR
84	Kendrick Bourne	WR
95	Daniel Ekuale	DL

HEAD COACH: BILL BELICHICK

ASSISTANTS: Cam Achord, Special Teams Coordinator; Brian Belichick, Safeties; Steve Belichick, Linebackers; V'Angelo Bentley, NFL Coaching Fellowship/Defense; Troy Brown, Wide Receivers/Kickoff Returners; Moses Cabrera, Head Strength and Conditioning; DeMarcus Covington, Defensive Line; Ross Douglas, Wide Receivers; Joe Houston, Special Teams Assistant; Keith Jones, NFL Coaching Fellowship/Defense; Joe Judge, Assistant Head Coach; Adrian Klemm, Offensive Line; Will Lawing, Tight Ends; Deron Mayo, Strength and Conditioning Assistant; Jerod Mayo, Linebackers; Bill O'Brien, Offensive Coordinator/Quarterbacks; Mike Pellegrino, Cornerbacks; Evan Rothstein, Assistant Quarterbacks; Vinnie Sunseri, Running Backs; Billy Yates, Assistant Offensive Line.



2023 NUMERICAL ROSTER

NAME POS HT WT AGE YR COLLEGE HOW ACQ. 1 DeVante Parker WR 6-3 215 30 9 Louisville TR (MIA)-22 2 Jalen Mills DB 6-0 200 29 8 Louissiana State UFA (PHI)-21 3 Mack Wilson Sr. LB 6-1 246 25 5 Alabama TR (CLE)-22 4 Bailey Zappe QB 6-1 215 24 2 Western Kentucky D4-22 5 Jabrill Peppers DB 5-11 217 28 7 Michigan UFA (NYG)-22 7 JuJu Smith-Schuster WR 6-1 215 26 7 Southern California UFA (KC)-23 8 Ja'Whaun Bentley LB 6-2 250 27 6 Purdue D5-18 10 Mac Jones QB 6-3 220 25 3 Alabama D1-21 11 Tyquan Thornton WR 6-2 185 23 2 Baylor D2-22 13 Jack Jones DB 5-11 180 25 2 Arizona State D4a-22 14 Ty Montgomery II RB 6-0 220 30 9 Stanford UFA (NO)-22 15 Ezekiel Elliott RB 6-0 228 28 8 Ohio State FA-23 17 Bryce Baringer P 6-3 215 24 R Michigan State D6b-23 18 Matthew Slater WR 6-0 205 38 16 UCLA D5-08 19 Will Grier QB 6-1 215 28 5 West Virginia FA-23 21 Adrian Phillips DB 5-11 208 31 10 Texas UFA (LAC)-20 22 Cody Davis DB 6-2 222 27 4 Lenoir-Rhyne D2a-20 23 Kyle Dugger DB 6-2 222 27 4 Lenoir-Rhyne D2a-20 24 Alex Austin DB 6-1 191 22 R Oregon State TR (BAL)-21 27 Myles Bryant DB 5-10 185 30 8 Auburn FA-23 30 Marte Mapu LB 6-3 255 26 4 Alabama D3-23 31 Jonathan Jones DB 5-10 185 30 8 Auburn FA-16 33 Anfernee Jennings LB 6-0 227 25 3 Oklahoma D4-21
1 DeVante Parker WR 6-3 215 30 9 Louisville TR (MIA)-22 2 Jalen Mills DB 6-0 200 29 8 Louisiana State UFA (PHI)-21 3 Mack Wilson Sr. LB 6-1 246 25 5 Alabama TR (CLE)-22 4 Bailey Zappe QB 6-1 215 24 2 Western Kentucky D4-22 5 Jabrill Peppers DB 5-11 217 28 7 Michigan UFA (NYG)-22 7 JuJu Smith-Schuster WR 6-1 215 26 7 Southern California UFA (KC)-23 8 Ja'Whaun Bentley LB 6-2 250 27 6 Purdue D5-18 10 Mac Jones QB 6-3 220 25 3 Alabama D1-21 11 Tyquan Thornton WR 6-2 185 23 2 Baylor D2-22 13 Jack Jones DB 5-11 180 25 2 Arizona State D4a-22 14 Ty Montgomery II RB 6-0 220 30 9 Stanford UFA (NO)-22 15 Ezekiel Elliott RB 6-0 220 30 9 Stanford UFA (NO)-22 16 Ezekiel Elliott RB 6-0 228 8 Ohio State FA-23 17 Bryce Baringer P 6-3 215 24 R Michigan State D6b-23 18 Matthew Slater WR 6-0 205 38 16 UCLA D5-08 19 Will Grier QB 6-1 215 28 5 West Virginia FA-23 21 Adrian Phillips DB 5-11 208 31 10 Texas UFA (LAC)-20 22 Cody Davis DB 6-2 202 27 4 Lenoir-Rhyne D2a-20 23 Kyle Dugger DB 6-2 222 27 4 Lenoir-Rhyne D2a-20 26 Shaun Wade CB 6-1 195 25 3 Ohio State TR (BAL)-21 27 Myles Bryant DB 5-9 192 25 4 Washington FA-23 30 Marte Mapu LB 6-3 230 23 R Sacramento State D3-23 31 Jonathan Jones DB 5-10 185 30 8 Auburn FA-16 33 Anfernee Jennings LB 6-3 255 26 4 Alabama D3a-20 37 Chad Ryland K 6-0 195 24 R Maryland D4-21
2 Jalen Mills DB 6-0 200 29 8 Louisiana State UFA (PHI)-21 3 Mack Wilson Sr. LB 6-1 246 25 5 Alabama TR (CLE)-22 4 Bailey Zappe QB 6-1 215 24 2 Western Kentucky D4-22 5 Jabrill Peppers DB 5-11 217 28 7 Michigan UFA (NYG)-22 7 JuJu Smith-Schuster WR 6-1 215 26 7 Southern California UFA (KC)-23 8 Ja'Whaun Bentley LB 6-2 250 27 6 Purdue D5-18 10 Mac Jones QB 6-3 220 25 3 Alabama D1-21 11 Tyquan Thornton WR 6-2 185 23 2 Baylor D2-22 13 Jack Jones DB 5-11 180 25 2 Arizona State D4a-22 14 Ty Montgomery II RB 6-0 220 30 9 Stanford UFA (NO)-22 15 Ezekiel Elliott RB 6-0 228 28 8 Ohio State FA-23 17 Bryce Baringer P 6-3 215 24 R Michigan State D6b-23 18 Matthew Slater WR 6-0 205 38 16 UCLA D5-08 19 Will Grier QB 6-1 215 28 5 West Virginia FA-23 21 Adrian Phillips DB 5-11 208 31 10 Texas UFA (LAC)-20 22 Cody Davis DB 6-2 222 27 4 Lenoir-Rhyne D2a-20 23 Kyle Dugger DB 6-2 222 27 4 Lenoir-Rhyne D2a-20 24 Alex Austin DB 6-1 195 25 3 Ohio State TR (BAL)-21 25 Myles Bryant DB 5-9 192 25 4 Washington FA-23 30 Marte Mapu LB 6-3 230 23 R Sacramento State D3-23 31 Jonathan Jones DB 5-10 185 30 8 Auburn FA-16 33 Anfernee Jennings LB 6-3 255 26 4 Alabama D3-20 37 Chad Ryland K 6-0 195 24 R Maryland D4-21
3 Mack Wilson Sr. LB 6-1 246 25 5 Alabama TR (CLE)-22 4 Bailey Zappe QB 6-1 215 24 2 Western Kentucky D4-22 5 Jabrill Peppers DB 5-11 217 28 7 Michigan UFA (NYG)-22 7 JuJu Smith-Schuster WR 6-1 215 26 7 Southern California UFA (KC)-23 8 Ja'Whaun Bentley LB 6-2 250 27 6 Purdue D5-18 10 Mac Jones QB 6-3 220 25 3 Alabama D1-21 11 Tyquan Thornton WR 6-2 185 23 2 Baylor D2-22 13 Jack Jones DB 5-11 180 25 2 Arizona State D4-22 14 Ty Montgomery II RB 6-0 228 28 8 Ohio State FA-23 <
4 Bailey Zappe QB 6-1 215 24 2 Western Kentucky D4-22 5 Jabrill Peppers DB 5-11 217 28 7 Michigan UFA (NYG)-22 7 JuJu Smith-Schuster WR 6-1 215 26 7 Southern California UFA (NC)-23 8 Ja'Whaun Bentley LB 6-2 250 27 6 Purdue D5-18 10 Mac Jones QB 6-3 220 25 3 Alabama D1-21 11 Tyquan Thornton WR 6-2 185 23 2 Baylor D2-22 13 Jack Jones DB 5-11 180 25 2 Arizona State D4a-22 14 Ty Montgomery II RB 6-0 220 30 9 Stanford UFA (NO)-22 15 Ezekiel Elliott RB 6-0 228 28 8 Ohio State FA-23
5 Jabrill Peppers DB 5-11 217 28 7 Michigan UFA (NYG)-22 7 JuJu Smith-Schuster WR 6-1 215 26 7 Southern California UFA (KC)-23 8 Ja'Whaun Bentley LB 6-2 250 27 6 Purdue D5-18 10 Mac Jones QB 6-3 220 25 3 Alabama D1-21 11 Tyquan Thornton WR 6-2 185 23 2 Baylor D2-22 13 Jack Jones DB 5-11 180 25 2 Arizona State D4a-22 14 Ty Montgomery II RB 6-0 220 30 9 Stanford UFA (NO)-22 15 Ezekiel Elliott RB 6-0 228 28 8 Ohio State FA-23 17 Bryce Baringer P 6-3 215 24 R Michigan State D60-23
7 JuJu Smith-Schuster WR 6-1 215 26 7 Southern California UFA (KC)-23 8 Ja'Whaun Bentley LB 6-2 250 27 6 Purdue D5-18 10 Mac Jones QB 6-3 220 25 3 Alabama D1-21 11 Tyguan Thornton WR 6-2 185 23 2 Baylor D2-22 13 Jack Jones DB 5-11 180 25 2 Arizona State D4a-22 14 Ty Montgomery II RB 6-0 220 30 9 Stanford UFA (NO)-22 15 Ezekiel Elliott RB 6-0 228 28 8 Ohio State FA-23 17 Bryce Baringer P 6-3 215 24 R Michigan State D6b-23 18 Matthew Slater WR 6-0 205 38 16 UCLA D5-08 19 </td
8 Ja'Whaun Bentley LB 6-2 250 27 6 Purdue D5-18 10 Mac Jones QB 6-3 220 25 3 Alabama D1-21 11 Tyquan Thornton WR 6-2 185 23 2 Baylor D2-22 13 Jack Jones DB 5-11 180 25 2 Arizona State D4a-22 14 Ty Montgomery II RB 6-0 220 30 9 Stanford UFA (NO)-22 15 Ezekiel Elliott RB 6-0 228 28 8 Ohio State FA-23 17 Bryce Baringer P 6-3 215 24 R Michigan State D6b-23 18 Matthew Slater WR 6-0 205 38 16 UCLA D5-08 19 Will Grier QB 6-1 215 28 5 West Virginia FA-23 21 Adri
10 Mac Jones QB 6-3 220 25 3 Alabama D1-21 11 Tyquan Thornton WR 6-2 185 23 2 Baylor D2-22 13 Jack Jones DB 5-11 180 25 2 Arizona State D4a-22 14 Ty Montgomery II RB 6-0 220 30 9 Stanford UFA (NO)-22 15 Ezekiel Elliott RB 6-0 228 28 8 Ohio State FA-23 17 Bryce Baringer P 6-3 215 24 R Michigan State D6b-23 18 Matthew Slater WR 6-0 205 38 16 UCLA D5-08 19 Will Grier QB 6-1 215 28 5 West Virginia FA-23 21 Adrian Phillips DB 5-511 208 31 1 Texas UFA (LAC)-20 22
11 Tyquan Thornton WR 6-2 185 23 2 Baylor D2-22 13 Jack Jones DB 5-11 180 25 2 Arizona State D4a-22 14 Ty Montgomery II RB 6-0 220 30 9 Stanford UFA (NO)-22 15 Ezekiel Elliott RB 6-0 228 28 8 Ohio State FA-23 17 Bryce Baringer P 6-3 215 24 R Michigan State D6b-23 18 Matthew Slater WR 6-0 205 38 16 UCLA D5-08 19 Will Grier QB 6-1 215 28 5 West Virginia FA-23 21 Adrian Phillips DB 5-11 208 31 10 Texas UFA (LAC)-20 22 Cody Davis DB 6-2 205 34 11 Texas Tech UFA (LAC)-20 23 </td
13 Jack Jones DB 5-11 180 25 2 Arizona State D4a-22 14 Ty Montgomery II RB 6-0 220 30 9 Stanford UFA (NO)-22 15 Ezekiel Elliott RB 6-0 228 28 8 Ohio State FA-23 17 Bryce Baringer P 6-3 215 24 R Michigan State D6b-23 18 Matthew Slater WR 6-0 205 38 16 UCLA D5-08 19 Will Grier QB 6-1 215 28 5 West Virginia FA-23 21 Adrian Phillips DB 5-11 208 31 10 Texas UFA (LAC)-20 22 Cody Davis DB 6-2 205 34 11 Texas UFA (LAC)-20 23 Kyle Dugger DB 6-2 222 27 4 Lenoir-Rhyne D2a-20 26
14 Ty Montgomery II RB 6-0 220 30 9 Stanford UFA (NO)-22 15 Ezekiel Elliott RB 6-0 228 28 8 Ohio State FA-23 17 Bryce Baringer P 6-3 215 24 R Michigan State D60-23 18 Matthew Slater WR 6-0 205 38 16 UCLA D5-08 19 Will Grier QB 6-1 215 28 5 West Virginia FA-23 21 Adrian Phillips DB 5-11 208 31 10 Texas UFA (LAC)-20 22 Cody Davis DB 6-2 205 34 11 Texas UFA (LAC)-20 23 Kyle Dugger DB 6-2 222 27 4 Lenoir-Rhyne D2a-20 26 Shaun Wade CB 6-1 195 25 3 Ohio State TR (BAL)-21 27
15 Ezekiel Elliott RB 6-0 228 28 8 Ohio State FA-23 17 Bryce Baringer P 6-3 215 24 R Michigan State D6b-23 18 Matthew Slater WR 6-0 205 38 16 UCLA D5-08 19 Will Grier QB 6-1 215 28 5 West Virginia FA-23 21 Adrian Phillips DB 5-11 208 31 10 Texas UFA (LAC)-20 22 Cody Davis DB 6-2 205 34 11 Texas Tech UFA (LAC)-20 23 Kyle Dugger DB 6-2 222 27 4 Lenoir-Rhyne D2a-20 26 Shaun Wade CB 6-1 195 25 3 Ohio State TR (BAL)-21 27 Myles Bryant DB 5-9 192 25 4 Washington FA-20 28
17 Bryce Baringer P 6-3 215 24 R Michigan State D6b-23 18 Matthew Slater WR 6-0 205 38 16 UCLA D5-08 19 Will Grier QB 6-1 215 28 5 West Virginia FA-23 21 Adrian Phillips DB 5-11 208 31 10 Texas UFA (LAC)-20 22 Cody Davis DB 6-2 205 34 11 Texas Tech UFA (JAX)-20 23 Kyle Dugger DB 6-2 222 27 4 Lenoir-Rhyne D2a-20 26 Shaun Wade CB 6-1 195 25 3 Ohio State TR (BAL)-21 27 Myles Bryant DB 5-9 192 25 4 Washington FA-20 28 Alex Austin DB 6-1 191 22 R Oregon State FA-23 29
18 Matthew Slater WR 6-0 205 38 16 UCLA D5-08 19 Will Grier QB 6-1 215 28 5 West Virginia FA-23 21 Adrian Phillips DB 5-11 208 31 10 Texas UFA (LAC)-20 22 Cody Davis DB 6-2 205 34 11 Texas Tech UFA (LAC)-20 23 Kyle Dugger DB 6-2 222 27 4 Lenoir-Rhyne D2a-20 26 Shaun Wade CB 6-1 195 25 3 Ohio State TR (BAL)-21 27 Myles Bryant DB 5-9 192 25 4 Washington FA-20 28 Alex Austin DB 6-1 191 22 R Orgon State FA-20 29 J.C. Jackson CB 6-1 198 27 6 Maryland TR (LAC)-23 30
19 Will Grier QB 6-1 215 28 5 West Virginia FA-23 21 Adrian Phillips DB 5-11 208 31 10 Texas UFA (LAC)-20 22 Cody Davis DB 6-2 205 34 11 Texas Tech UFA (JAX)-20 23 Kyle Dugger DB 6-2 222 27 4 Lenoir-Rhyne D2a-20 26 Shaun Wade CB 6-1 195 25 3 Ohio State TR (BAL)-21 27 Myles Bryant DB 5-9 192 25 4 Washington FA-20 28 Alex Austin DB 6-1 191 22 R Oregon State FA-23 29 J.C. Jackson CB 6-1 198 27 6 Maryland TR (LAC)-23 30 Marte Mapu LB 6-3 230 23 R Sacramento State D3-23 31
21 Adrian Phillips DB 5-11 208 31 10 Texas UFA (LAC)-20 22 Cody Davis DB 6-2 205 34 11 Texas Tech UFA (JAX)-20 23 Kyle Dugger DB 6-2 222 27 4 Lenoir-Rhyne D2a-20 26 Shaun Wade CB 6-1 195 25 3 Ohio State TR (BAL)-21 27 Myles Bryant DB 5-9 192 25 4 Washington FA-20 28 Alex Austin DB 6-1 191 22 R Oregon State FA-23 29 J.C. Jackson CB 6-1 198 27 6 Maryland TR (LAC)-23 30 Marte Mapu LB 6-3 230 23 R Sacramento State D3-23 31 Jonathan Jones DB 5-10 185 30 8 Auburn FA-16 33
22 Cody Davis DB 6-2 205 34 11 Texas Tech UFA (JAX)-20 23 Kyle Dugger DB 6-2 222 27 4 Lenoir-Rhyne D2a-20 26 Shaun Wade CB 6-1 195 25 3 Ohio State TR (BAL)-21 27 Myles Bryant DB 5-9 192 25 4 Washington FA-20 28 Alex Austin DB 6-1 191 22 R Oregon State FA-23 29 J.C. Jackson CB 6-1 198 27 6 Maryland TR (LAC)-23 30 Marte Mapu LB 6-3 230 23 R Sacramento State D3-23 31 Jonathan Jones DB 5-10 185 30 8 Auburn FA-16 33 Anfernee Jennings LB 6-3 255 26 4 Alabama D3-20 37
23 Kyle Dugger DB 6-2 222 27 4 Lenoir-Rhyne D2a-20 26 Shaun Wade CB 6-1 195 25 3 Ohio State TR (BAL)-21 27 Myles Bryant DB 5-9 192 25 4 Washington FA-20 28 Alex Austin DB 6-1 191 22 R Oregon State FA-23 29 J.C. Jackson CB 6-1 198 27 6 Maryland TR (LAC)-23 30 Marte Mapu LB 6-3 230 23 R Sacramento State D3-23 31 Jonathan Jones DB 5-10 185 30 8 Auburn FA-16 33 Anfernee Jennings LB 6-3 255 26 4 Alabama D3a-20 37 Chad Ryland K 6-0 195 24 R Maryland D4b-23 38
26 Shaun Wade CB 6-1 195 25 3 Ohio State TR (BAL)-21 27 Myles Bryant DB 5-9 192 25 4 Washington FA-20 28 Alex Austin DB 6-1 191 22 R Oregon State FA-23 29 J.C. Jackson CB 6-1 198 27 6 Maryland TR (LAC)-23 30 Marte Mapu LB 6-3 230 23 R Sacramento State D3-23 31 Jonathan Jones DB 5-10 185 30 8 Auburn FA-16 33 Anfernee Jennings LB 6-3 255 26 4 Alabama D3a-20 37 Chad Ryland K 6-0 195 24 R Maryland D4b-23 38 Rhamondre Stevenson RB 6-0 227 25 3 Oklahoma D4-21
27 Myles Bryant DB 5-9 192 25 4 Washington FA-20 28 Alex Austin DB 6-1 191 22 R Oregon State FA-23 29 J.C. Jackson CB 6-1 198 27 6 Maryland TR (LAC)-23 30 Marte Mapu LB 6-3 230 23 R Sacramento State D3-23 31 Jonathan Jones DB 5-10 185 30 8 Auburn FA-16 33 Anfernee Jennings LB 6-3 255 26 4 Alabama D3a-20 37 Chad Ryland K 6-0 195 24 R Maryland D4b-23 38 Rhamondre Stevenson RB 6-0 227 25 3 Oklahoma D4-21
28 Alex Austin DB 6-1 191 22 R Oregon State FA-23 29 J.C. Jackson CB 6-1 198 27 6 Maryland TR (LAC)-23 30 Marte Mapu LB 6-3 230 23 R Sacramento State D3-23 31 Jonathan Jones DB 5-10 185 30 8 Auburn FA-16 33 Anfernee Jennings LB 6-3 255 26 4 Alabama D3a-20 37 Chad Ryland K 6-0 195 24 R Maryland D4b-23 38 Rhamondre Stevenson RB 6-0 227 25 3 Oklahoma D4-21
29 J.C. Jackson CB 6-1 198 27 6 Maryland TR (LAC)-23 30 Marte Mapu LB 6-3 230 23 R Sacramento State D3-23 31 Jonathan Jones DB 5-10 185 30 8 Auburn FA-16 33 Anfernee Jennings LB 6-3 255 26 4 Alabama D3a-20 37 Chad Ryland K 6-0 195 24 R Maryland D4b-23 38 Rhamondre Stevenson RB 6-0 227 25 3 Oklahoma D4-21
30 Marte Mapu LB 6-3 230 23 R Sacramento State D3-23 31 Jonathan Jones DB 5-10 185 30 8 Auburn FA-16 33 Anfernee Jennings LB 6-3 255 26 4 Alabama D3a-20 37 Chad Ryland K 6-0 195 24 R Maryland D4b-23 38 Rhamondre Stevenson RB 6-0 227 25 3 Oklahoma D4-21
31 Jonathan Jones DB 5-10 185 30 8 Auburn FA-16 33 Anfernee Jennings LB 6-3 255 26 4 Alabama D3a-20 37 Chad Ryland K 6-0 195 24 R Maryland D4b-23 38 Rhamondre Stevenson RB 6-0 227 25 3 Oklahoma D4-21
33 Anfernee Jennings LB 6-3 255 26 4 Alabama D3a-20 37 Chad Ryland K 6-0 195 24 R Maryland D4b-23 38 Rhamondre Stevenson RB 6-0 227 25 3 Oklahoma D4-21
37 Chad Ryland K 6-0 195 24 R Maryland D4b-23 38 Rhamondre Stevenson RB 6-0 227 25 3 Oklahoma D4-21
38 Rhamondre Stevenson RB 6-0 227 25 3 Oklahoma D4-21
44 Dunaday Cabasian DD C4 240 2C 2 Tarra
41 Brenden Schooler DB 6-1 210 26 2 Texas FA-22
45 Chris Board LB 6-2 244 28 6 North Dakota State UFA (DET)-23
48 Jahlani Tavai LB 6-2 255 27 5 Hawaii FA-21
49 Joe Cardona LS 6-3 245 31 9 Navy D5-15
55 Josh Uche LB 6-3 240 25 4 Michigan D2b-20
59 Vederian Lowe OL 6-6 320 24 2 Illinois TR (MIN)-23
60 David Andrews C 6-3 300 31 9 Georgia FA-15
62 Sidy Sow OL 6-5 318 25 R Eastern Michigan D4c-23
67 Jake Andrews C 6-3 308 23 R Troy D4a-23
68 Atonio Mafi OL 6-3 330 23 R UCLA D5-23
69 Cole Strange OL 6-5 310 25 2 Chattanooga D1-22
70 Jeremiah Pharms Jr. DL 6-3 300 27 1 Friends FA-23
71 Mike Onwenu OL 6-3 350 25 4 Michigan D6a-20
77 Trent Brown OL 6-8 370 30 9 Florida TR (LV)-21
80 Kayshon Boutte WR 6-0 197 21 R Louisiana State D6a-23
81 Demario Douglas WR 5-8 192 22 R Liberty D6c-23
83 Jalen Reagor WR 5-11 197 24 4 TCU FA-23
85 Hunter Henry TE 6-5 258 28 8 Arkansas UFA (LAC)-21
86 Pharaoh Brown TE 6-5 246 29 6 Oregon FA-23
88 Mike Gesicki TE 6-6 245 28 6 Penn State UFA (MIA)-23
90 Christian Barmore DL 6-5 315 24 3 Alabama D2-21
91 Deatrich Wise Jr. DL 6-6 280 29 7 Arkansas D4-17
92 Davon Godchaux DL 6-3 330 28 7 Louisiana State UFA (MIA)-21
,
93 Lawrence Guy Sr. DL 6-4 315 33 13 Arizona State UFA (BAL)-17
93 Lawrence Guy Sr. DL 6-4 315 33 13 Arizona State UFA (BAL)-17 96 Sam Roberts DL 6-5 300 25 2 Northwest Missouri St. D6b-22

	NAME
16	Malik Cunningham

#	NAME	POS	HT	WT	AGE	YR	COLLEGE	HOW ACQ.	
16	Malik Cunningham	QB	6-1	198	25	R	Louisville	FA-23	
24	Joshuah Bledsoe	S	5-11	207	24	3	Missouri	D6-21	
34	Patrick Taylor	RB	6-1	217	25	3	Memphis	FA-23	
35	Breon Borders	СВ	6-0	189	28	6	Duke	FA-23	
36	Kevin Harris	RB	5-10	225	22	2	South Carolina	D6-22	
42	Azizi Hearn	СВ	6-1	204	24	R	UCLA	FA-23	
43	Calvin Munson	LB	6-0	240	28	5	San Diego State	FA-22	
44	Joe Giles-Harris	LB	6-2	234	26	3	Duke	FA-23	
52	William Bradley-King	DE	6-4	248	25	3	Baylor	FA-23	
64	Andrew Stueber	OL	6-6	318	24	2	Michigan	D7-22	
65	James Ferentz	OL	6-2	290	34	8	Iowa	FA-17	
66	Kody Russey	OL	6-2	295	25	2	Houston	FA-22	
75	Conor McDermott	OL	6-8	310	31	7	UCLA	FA-22	
87	Matt Sokol	TE	6-5	258	27	1	Michigan State	CW (DET)-22	
97	Trysten Hill	DL	6-3	310	25	5	Central Florida	FA-23	

#	NAME	POS	HT	WT	AGE	YR	COLLEGE	DATE
6	Christian Gonzalez	СВ	6-2	205	21	R	Oregon	(10/7/23)
9	Matthew Judon	LB	6-3	270	31	8	Grand Valley State	(10/14/23)
25	Marcus Jones	DB	5-8	188	25	2	Houston	(9/22/23)
29	Isaiah Bolden	СВ	6-2	205	23	R	Jackson State	(8/29/23)
50	Raekwon McMillan	LB	6-2	250	27	7	Ohio State	(5/25/23)
72	Tyrone Wheatley Jr.	OL	6-6	320	26	1	Stony Brook	(10/14/23)
74	Riley Reiff	OL	6-6	310	34	12	Iowa	(10/21/23)
76	Calvin Anderson	OL	6-5	305	27	5	Texas	(11/3/23)
82	Tre Nixon	WR	6-2	190	25	1	Central Florida	(8/23/23)
84	Kendrick Bourne	WR	6-1	205	28	7	Eastern Washington	(10/31/23)
95	Daniel Ekuale	DL	6-3	310	29	5	Washington State	(9/26/23)



2023 Positional Roster

	13				November 7, 2	023		
					DEFENSE (2			
#	NAME	POS	HT	WT	BORN	YR	COLLEGE	H.S. HOMETOWN
	ISIVE LINE (7)							
90	Barmore, Christian	DL	6-5	315	7/28/1999	3	Alabama	Philadelphia, Pa.
92 93	Godchaux, Davon	DL	6-3	330	11/11/1994	7	Louisiana State	Plaquemine, La.
70	Guy Sr., Lawrence Pharms Jr., Jeremiah	DL DL	6-4 6-3	315 300	3/17/1990 10/16/1996	13 1	Arizona State Friends	Las Vegas, Nev. Stockton, Calif.
96	Roberts, Sam	DL	6-5	300	4/14/1998	2	Northwest Missouri St.	Waynesville, Mo.
99	White, Keion	DE	6-5	290	1/20/1999	R	Georgia Tech	Garner, N.C.
91	Wise Jr., Deatrich	DL	6-6	280	7/26/1994	7	Arkansas	Carrollton, Texas
LINEB	ACKER (7)							
8	Bentley, Ja'Whaun	LB	6-2	250	8/24/1996	6	Purdue	Glenarden, Md.
45	Board, Chris	LB	6-2	244	7/23/1995	6	North Dakota State	Orlando, Fla.
33	Jennings, Anfernee	LB	6-3	255	5/1/1997	4	Alabama	Dadeville, Ala.
30	Mapu, Marte	LB	6-3	230	11/8/1999	R	Sacramento State	Hawthorne, Calif.
48 55	Tavai, Jahlani Uche, Josh	LB LB	6-2 6-3	255 240	9/28/1996 9/18/1998	5 4	Hawaii Michigan	Inglewood, Calif. Miami, Fla.
3	Wilson Sr., Mack	LB	6-1	246	2/141998	5	Alabama	Montgomery, Ala.
	ISIVE BACK (12)	LD	01	210	2/111330	3	riabarria	Tonegomery, 7 ad.
28	Austin, Alex	DB	6-1	191	5/22/2001	R	Oregon State	Long Beach, Calif.
27	Bryant, Myles	DB	5-9	192	1/2/1998	4	Washington	Pasadena, Calif
22	Davis, Cody	DB	6-2	205	6/6/1989	11	Texas Tech	Stephenville, Texas
23	Dugger, Kyle	DB	6-2	222	3/22/1996	4	Lenoir-Rhyne	Decatur, Ga.
29	Jackson, J.C.	CB	6-1	198	11/17/1995	6	Maryland	Immokalee, Fla.
13	Jones, Jack	DB	5-11	180	12/20/1997	2	Arizona State	Long Beach, Calif.
31	Jones, Jonathan	DB	5-10	185	9/20/1993	8	Auburn	Carrollton, Ga.
2 5	Mills, Jalen Peppers, Jabrill	DB DB	6-0 5-11	200 217	4/6/1994 10/4/1995	8 7	Louisiana State Michigan	Dallas, Texas Paramus, N.J.
21	Phillips, Adrian	DB DB	5-11	208	3/28/1992	10	Texas	Garland, Texas
41	Schooler, Brenden	DB	6-1	210	5/30/1997	2	Texas	Dana Point, Calif.
26	Wade, Shaun	CB	6-1	195	9/16/1998	3	Ohio State	Jacksonville, Fla.
20	rrade/ Siladii	0.5	0 1	195	OFFENSE (2		onio state	Sacroson mey in an
#	NAME	POS	HT	WT	BORN	YR	COLLEGE	H.S. HOMETOWN
OFFEN	ISIVE LINE (8)							
76	Anderson, Calvin	OL	6-5	305	3/25/1996	5	Texas	Austin, Texas
60	Andrews, David	С	6-3	300	7/10/1992	9	Georgia	Johns Creek, Ga.
67	Andrews, Jake	C	6-3	308	11/11/1999	R	Troy	Millbrook, Ala.
77 59	Brown, Trent Lowe, Vederian	OL OL	6-8 6-6	370 320	4/13/1993 4/17/1999	9 2	Florida Illinois	Albany, Ga. Rockford, III.
68	Mafi, Atonio	OL	6-3	330	10/20/2000	R	UCLA	Shoreview, Calif.
71	Onwenu, Mike	OL	6-3	350	12/10/1997	4	Michigan	Detroit, Mich.
62	Sow, Sidy	OL	6-5	318	6/10/1998	R	Eastern Michigan	Bromont, Quebec
69	Strange, Cole	OL	6-5	310	7/31/1998	2	Chattanooga	Knoxville, Tenn.
QUAR	TERBACK (3)							
19	Grier, Will	QB	6-1	215	4/3/1995	5	West Virginia	Davidson, N.C.
10	Jones, Mac	QB	6-3	220	9/5/1998	3	Alabama	Jacksonville, Fla.
4	Zappe, Bailey	QB	6-1	215	4/26/1999	2	Western Kentucky	Victoria, Texas
	RECEIVER (7)	WD	6.0	107	E/7/2002		Laudalana Chaha	New There's 1-
80 81	Boutte, Kayshon	WR WR	6-0 5-8	197 192	5/7/2002	R R	Louisiana State	New Iberia, La. Jacksonville, Fla.
1	Douglas, Demario Parker, DeVante	WR	6-3	215	12/8/2000 1/20/1993	9	Liberty Louisville	Louisville, Ky.
83	Reagor, Jalen	WR	5-11	197	1/2/1999	4	TCU	Waxahachie, Texas
18	Slater, Matthew	WR	6-0	205	9/9/1985	16	UCLA	Anaheim, Calif.
7	Smith-Schuster, JuJu	WR	6-1	215	11/22/1996	7	Southern California	Long Beach, Calif.
11	Thornton, Tyquan	WR	6-2	185	8/7/2000	2	Baylor	Miami, Fla.
	ING BACK (3)							
15	Elliott, Ezekiel	RB	6-0	228	7/22/1995	8	Ohio State	St. Louis, Mo.
14	Montgomery II, Ty	RB PB	6-0	220	1/22/1993	9	Stanford	Dallas, Texas
38 TTGHT	Stevenson, Rhamondre FIND (3)	RB	6-0	227	2/23/1998	3	Oklahoma	Las Vegas, Nev.
86	Brown, Pharaoh	TE	6-5	246	5/4/1994	6	Oregon	Lyndhurst, Ohio
88	Gesicki, Mike	TE	6-6	245	10/3/1995	6	Penn State	Stafford, N.J.
85	Henry, Hunter	TE	6-5	258	12/7/1994	8	Arkansas	Little Rock, Ark.
					SPECIALISTS			
#	NAME	POS	HT	WT	BORN	YR	COLLEGE	H.S. HOMETOWN
	ALISTS (3)	_				_		5
17	Baringer, Bryce	P	6-3	215	4/26/1999	R	Michigan State	Pontiac, Mich.
49 37	Cardona, Joe	LS K	6-3 6-0	245 195	4/16/1992	9 R	Navy Maryland	El Cajon, Calif. Lebanon, Pa.
3/	Ryland, Chad	N.	0-0		10/15/1999 SERVE/INJUR			ьсраноп, га.
#	NAME	POS	HT	WT	BORN	YR	COLLEGE	H.S. HOMETOWN
	RVE/INJURED (11)							
76	Anderson, Calvin	OL	6-5	305	3/25/1996	5	Texas	Austin, Texas
29	Bolden, Isaiah	CB	6-2	205	12/16/1999	R	Jackson State	Tampa, Fla.
84	Bourne, Kendrick	WR	6-1	205	8/4/1995	7	Eastern Washington	Portland, Ore.
95	Ekuale, Daniel	DL	6-3	310	1/13/1994	5	Washington State	Pago Pago, American Samoa
6	Gonzalez, Christian	CB	6-2	205	6/28/2002	R	Oregon	The Colony, Texas
25	Jones, Marcus	DB	5-8	188	10/22/1998	2	Houston	Enterprise, Ala.
9	Judon, Matthew	LB	6-3	270	8/15/1992	8	Grand Valley State	West Bloomfield, Mich.
50 82	McMillan, Raekwon Nixon, Tre	LB WR	6-2 6-2	250 190	11/17/1995	7 1	Ohio State Central Florida	Hinesville, Ga. Viera, Ela
74	Reiff, Riley	OL	6-2 6-6	310	1/26/1998 12/1/1988	1 12	Iowa	Viera, Fla. Parkston, S.D.
72	Wheatley Jr., Tyrone	OL	6-6	320	2/4/1997	1	Stony Brook	Buffalo, N.Y.
12	wineaucy Jr., Tyrone	UL	0-0	320	4/1/179/	1	JULIY DI UUK	Junaio, N.T.



How The Patriots Were Built

UPDATED:	November	7, 2023
-----------------	----------	---------

<u>YEAR</u> 2008	DRAFTEES (25) Matthew Slater (5)	VETERAN FREE AGENTS (16)	WAIVERS (0) / TRADES (6)	ROOKIE AND FIRST-YEAR <u>FREE AGENTS (6)</u>
2015	Joe Cardona (5)			David Andrews (fa)
2016				Jonathan Jones (fa)
2017	Deatrich Wise Jr. (4)	Lawrence Guy Sr. (7) (GB)		
2018	Ja'Whaun Bentley (5)			
2020	Kyle Dugger (2a) Josh Uche (2b) Anfernee Jennings (3a) Mike Onwenu (6a)	Cody Davis (fa) (STL) Adrian Phillips (fa) (SD)		Myles Bryant (fa)
2021	Mac Jones (1) Christian Barmore (2) Rhamondre Stevenson (4)	Davon Godchaux (5) (MIA) Hunter Henry (2) (LAC) Jalen Mills (7) (PHI) Jahlani Tavai (2) (DET)	Trent Brown (7) (tr-LV) Shaun Wade (5) (tr-BAL)	
2022	Cole Strange (1) Tyquan Thornton (2) Jack Jones (4a) Bailey Zappe (4c) Sam Roberts (6b)	Ty Montgomery (3) (GB) Jabrill Peppers (1) (CLE)	DeVante Parker (1) (tr-MIA) Mack Wilson Sr. (5) (tr-CLE)	Jeremiah Pharms Jr. (fa) Brenden Schooler (fa)
2023	Keion White (2) Marte Mapu (3) Jake Andrews (4a) Chad Ryland (4b) Sidy Sow (4c) Atonio Mafi (5) Kayshon Boutte (6a) Bryce Baringer (6b) Demario Douglas (6c)	Chris Board (fa) (BAL) Pharaoh Brown (fa) (OAK) Ezekiel Elliott (1) (DAL) Mike Gesicki (2) (MIA) Will Grier (3) (CAR) Jalen Reagor (1) (PHI) JuJu Smith-Schuster (2) (PIT)	J.C. Jackson (fa) (tr-LAC) Vederian Lowe (6) (tr-MIN)	Alex Austin (7) (BUF)

NOTE: Team in parenthesis is the player's original team

(#) – indicates round drafted

(fa) – indicates non-drafted free agents

RESERVE/INJURED

Calvin Anderson (fa) (NE)
Isaiah Bolden (7)
Kendrick Bourne (fa) (SF)
Daniel Ekuale (fa) (CLE)
Christian Gonzalez (1)
Marcus Jones (3)
Matthew Judon (5) (BAL)
Raekwon McMillan (2) (MIA)
Riley Reiff (1) (DET)
Tre Nixon (7)
Tyrone Wheatley (fa) (tr-CLE)



Unofficial depth chart compiled by Patriots Media Relations

n		N		_
		IN.	N	

WR:	1 DeVante Parker	83 Jalen Reagor	80 Kayshon Boutte
			18 Matthew Slater

LT: 77 Trent Brown 59 Vederian Lowe

LG: 69 Cole Strange <u>68 Atonio Mafi</u>

C: 60 David Andrews 67 Jake Andrews

RG: 62 Sidy Sow 68 Atonio Mafi

RT: 71 Mike Onwenu 59 Vederian Lowe

TE: 85 Hunter Henry 88 Mike Gesicki 86 Pharaoh Brown

WR: 7 JuJu Smith-Schuster 11 Tyquan Thornton 81 Demario Douglas

QB: 10 Mac Jones 4 Bailey Zappe 19 Will Grier

RB: 15 Ezekiel Elliott 14 Ty Montgomery II

RB: 38 Rhamondre Stevenson

DEFENSE

LE: 91 Deatrich Wise Jr. 96 Sam Roberts

DL: 92 Davon Godchaux 70 Jeremiah Pharms Jr.

DL: 90 Christian Barmore <u>99</u> <u>Keion White</u>

RE: 93 Lawrence Guy Sr. 99 Keion White

LB: 33 Anfernee Jennings 55 Josh Uche 45 Chris Board

LB: 8 Ja'Whaun Bentley 3 Mack Wilson Sr.

LB: 48 Jahlani Tavai 30 Marte Mapu

LCB:31 Jonathan Jones13 Jack Jones26 Shaun WadeRCB:29 J.C. Jackson27 Myles Bryant28 Alex Austin

S: 23 Kyle Dugger 21 Adrian Phillips 41 Brenden Schooler

S: 5 Jabrill Peppers 2 Jalen Mills 22 Cody Davis

SPECIAL TEAMS

K: 37 Chad Ryland

P: <u>17 Bryce Baringer</u>

H: 17 Bryce Baringer

PR: 81 Demario Douglas 5 Jabrill Peppers

KR: 14 Ty Montgomery II 27 Myles Bryant

LS: 49 Joe Cardona

PRONUNICATION GUIDE

juh-BRILL Bryce Baringer **BEAR-ringer** Jabrill Peppers Ja'Whaun Bentley ja-WHAN Jalen Reagor RAY-gur Kayshon Boutte KAY-shawn BOO-tee Chad Ryland RYE-lind Joe Cardona car-DOAN-a Sidy Sow sih-TEE sew Mike Gesicki guh-SICK-ee Rhamondre Stevenson ruh-MON-dray Davon Godchaux duh-VAHN GOD-chaw Jahlani Tavai ja-LAN-EE TAH-vie Atonio Mafi MA-fee Tyquan Thornton tie-QUAN mar-TAY mah-PU Marte Mapu Josh Uche OO-chay Jalen Mills JAY-lin Deatrich Wise Jr. DEE-tritch Mike Onwenu oh-WHEN-new ZAPP-ee Bailey Zappe



2023 TRANSACTIONS

UPDATED: NOVEMBER	7, 2023		AUGUST 2023 8/12/2023	(Continued) Vanterpool, Micah	Signed
JANUARY 2023			8/12/2023	Fatukasi, Olakunle	Released
1/10/2023	Hall, Terez	Signed to a future contract	8/12/2023	Heilig, Jourdan	Released
1/10/2023	Hawkins, Brad	Signed to a future contract	8/15/2023	Wells, Carson	Signed
1/10/2023	Howerton, Hayden	Signed to a future contract	8/15/2023	Addington, Tucker	Released
1/10/2023	Mosely, Quandre	Signed to a future contract	8/15/2023	Mitchell, DaMarcus	Released
1/10/2023	Munson, Calvin	Signed to a future contract	8/16/2023	Elliott, Ezekiel	Signed
1/10/2023	Nixon, Tre	Signed to a future contract	8/22/2023	McCall, Marquan	Claimed off Waivers (Carolina)
1/10/2023	Pharms Jr., Jeremiah	Signed to a future contract	8/22/2023	Nixon, Tre	Released
1/10/2023	Ray, LaBryan	Signed to a future contract	8/23/2023	McCall, Marquan	Released
1/10/2023 1/10/2023	Sokol, Matt Taylor, J.J.	Signed to a future contract Signed to a future contract	8/23/2023 8/27/2023	Nixon, Tre Wheatley Jr., Tyrone	Placed on Reseve/Injured Acquired Via Trade (Cleveland)
1/10/2023	Washington, Scotty	Signed to a future contract	8/27/2023	Strong Jr., Pierre	Traded to Cleveland
1/12/2023	Randle Jr., Rodney	Signed to a future contract	8/27/2023	Davis Jr., Carl	Released
1/18/2023	Fatukasi, Olakunle	Signed to a future contract	8/27/2023	Fagot, Diego	Released
1/24/2023	Murray, Bill	Signed to a future contract	8/27/2023	Hawkins, Brad	Released
1/30/2023	Bowden Jr., Lynn	Signed to a future contract	8/27/2023	Lumpkin, Johnny	Released
			8/27/2023	Marable, C.J.	Released
FEBRUARY 2023		8.1	8/27/2023	Mosely, Quandre	Released
2/15/2023	Hayes, Tae Nordin, Quinn	Released Released	8/27/2023 8/27/2023	Randle Jr., Rodney Tavai, Justus	Released Released
2/15/2023 2/15/2023	Wilkerson, Kristian	Released	8/27/2023	Vanterpool, Micah	Released
2/17/2023	Ray, LaBryan	Released	8/27/2023	Washington, Scotty	Released
_, _, _,	,,,		8/27/2023	Wells, Carson	Released
MARCH 2023			8/28/2023	Lowe, Vederian	Acquired Via Trade (Minnesota)
3/3/2023	Howerton, Hayden	Released	8/28/2023	McSorley	Released
3/10/2023	McCourty, Devin	Reserve/Retired	8/28/2023	Waitman, Corliss	Released
3/10/2023	Bailey, Jake Smith, Jonnu	Released	8/29/2023	Folk, Nick	Traded to Tennessee Placed on Reserve/Injured
3/15/2023 3/16/2023	Anderson, Calvin	Traded to Atlanta Signed	8/29/2023 8/29/2023	Bolden, Isaiah McDermott, Conor	Placed on Reserve/Injured Placed on Reserve/Injured
3/16/2023	Hoyer, Brian	Released	8/29/2023	Davis, Cody	Placed on Reserve/PUP List
3/17/2023	Peppers, Jabrill	Re-signed	8/29/2023	Flowers, Trey	Placed on Reserve/PUP List
3/17/2023	Robinson, James	Signed	8/29/2023	Bledsoe, Joshuah	Released
3/17/2023	Smith-Schuster, JuJu	Signed	8/29/2023	Cunningham, Malik	Released
3/20/2023		Signed	8/29/2023	Ferentz, James	Released
3/20/2023	Reiff, Riley	Signed	8/29/2023	Firkser, Anthony	Released
3/20/2023		Re-signed	8/29/2023	Giles-Harris, Joe Harris, Kevin	Released Released
3/21/2023 3/21/2023	Cardona, Joe Davis, Cody	Re-signed Re-signed	8/29/2023 8/29/2023	Hines Chasen	Released
3/22/2023		Signed	8/29/2023	Montgomery II, Ty	Released
3/23/2023	Ekuale, Daniel	Re-signed	8/29/2023	Munson, Calvin	Released
3/23/2023	Waitman, Corliss	Signed	8/29/2023	Murray, Bill	Released
			8/29/2023	Perkins, Ronnie	Released
APRIL 2023	Catalan Vadan	Da airead	8/29/2023	Pharms Jr. Jeremiah	Released
4/5/2023	Cajuste, Yodny McSorley, Trace	Re-signed Signed	8/29/2023 8/29/2023	Pitts, Thyrick Russey, Kody	Released Released
4/13/2023 4/17/2023	Bryant, Myles	Re-signed	8/29/2023	Sokol, Matt	Released
4/27/2023		Drafted	8/29/2023	Stueber, Andrew	Released
4/28/2023	White, Keion	Drafted	8/29/2023	Taylor, J.J.	Released
4/28/2023	Mapu, Marte	Drafted	8/29/2023	Webb, Raleigh	Released
4/29/2023	Andrews, Jake	Drafted	8/29/2023	Zappe, Bailey	Released
4/29/2023	Ryland, Chad	Drafted	8/30/2023	Bledsoe, Joshuah	Signed to the practice squad
4/29/2023 4/29/2023	Sow, Sidy Mafi, Atonio	Drafted Drafted	8/30/2023 8/30/2023	Brown, Pharaoh Cunningham, Malik	Signed to the practice squad Signed to the practice squad
4/29/2023	Boutte, Kayshon	Drafted	8/30/2023	Ferentz, James	Signed to the practice squad
4/29/2023	Baringer, Bryce	Drafted	8/30/2023	Giles-Harris, Joe	Signed to the practice squad
4/29/2023	Douglas, Demario	Drafted	8/30/2023	Harris, Kevin	Signed to the practice squad
4/29/2023	Speed, Ameer	Drafted	8/30/2023	Montgomery II, Ty	Signed to the practice squad
4/29/2023	Bolden, Isaiah	Drafted	8/30/2023	Munson, Calvin	Signed to the practice squad
MAY 2022			8/30/2023	Perkins, Ronnie	Signed to the practice squad
MAY 2023 5/9/2023	Hayes, Tae	Signed	8/30/2023 8/30/2023	Pitts, Thyrick Russey, Kody	Signed to the practice squad Signed to the practice squad
5/10/2023	Bowden Jr., Lvnn	Released	8/30/2023	Sokol, Matt	Signed to the practice squad
5/12/2023	Ryland, Chad	Signed/Draft Choice	8/30/2023	Stueber, Andrew	Signed to the practice squad
5/12/2023	Sow, Sidy	Signed/Draft Choice	8/30/2023	Waitman, Corliss	Signed to the practice squad
5/12/2023		Signed/Draft Choice	8/30/2023	Zappe, Bailey	Signed to the practice squad
5/12/2023		Signed/Draft Choice	8/31/2023	Corral, Matt	Claimed off Waivers (Carolina)
5/12/2023	Baringer, Bryce Douglas, Demario	Signed/Draft Choice Signed/Draft Choice	8/31/2023	Thornton, Tyquan	Placed on Reserve/Injured
5/12/2023 5/12/2023		Signed/Draft Choice	SEPTEMBER 2023		
5/12/2023		Signed/Draft Choice	9/1/2023	Luther, T.J.	Signed to the practice squad
5/12/2023	Cunningham, Malik	Signed	9/1/2023	Reagor, Jalen	Signed to the practice squad
5/12/2023	Heilig, Jourdan	Signed	9/1/2023	Pitts, Thyrick	Released from the practice squad
5/12/2023	Lumpkin, Johnny	Signed	9/4/2023	Brown, Pharaoh	Signed from the practice squad
5/18/2023		Released	9/4/2023	Pharms Jr. Jeremiah	Signed to the practice squad
5/19/2023		Signed	9/4/2023	Reiff, Riley	Placed on Reserve/Injured
5/24/2023 5/25/2023	Andrews, Jake Firkser, Anthony	Signed/Draft Choice Signed	9/8/2023 9/9/2023	McDermott, Conor Montgomery II, Ty	Released from Reserve/Injured Signed from the practice squad
5/25/2023		Placed on Reserve/Injured	9/9/2023	Zappe, Bailey	Signed from the practice squad
-,,	, , , , , , , , , , , , , , , , , , , ,		9/9/2023	Corral, Matt	Placed on Exempt/Left Squad
JUNE 2023			9/9/2023	Jones, Jack	Placed on Reserve/Injured
6/2/2023		Released	9/9/2023	Munson, Calvin	Elevated to the active roster
6/5/2023		Signed	9/12/2023	Munson, Calvin	Reverted back to the practice squad
6/12/2023	Tavia, Justus	Signed	9/13/2023	Book, Ian	Signed to the practice squad
6/12/2023 6/12/2023	Hayes, Tae Robinson, James	Released Released	9/13/2023 9/16/2023	Hooper, William Munson, Calvin	Signed to the practice squad Elevated to the active roster
6/12/2023	Mapu, Marte	Signed/Draft Choice	9/16/2023	Reagor, Jalen	Elevated to the active roster
0,12,2023		- g, =	9/18/2023	Munson, Calvin	Reverted back to the practice squad
JULY 2023			9/18/2023	Reagor, Jalen	Reverted back to the practice squad
7/21/2023		Signed/Draft Choice	9/18/2023	Book, Ian	Released from the practice squad
7/21/2023	White, Keion	Signed/Draft Choice	9/18/2023	Corral, Matt	Released
7/24/2023	Fagot, Diego	Signed	9/21/2023	Borders, Breon	Signed to the practice squad
7/25/2023	Hurd, Jalen	Signed	9/21/2023	Hearn, Azizi Grier, Will	Signed to the practice squad Signed from Cincinati practice squad
AUGUST 2023			9/23/2023 9/23/2023	Jones, Marcus	Placed on Reserve/Injured
8/1/2023	Pitts, Thyrick	Claimed off Waivers (Chicago)	9/26/2023	Ekuale, Daniel	Placed on Reserve/Injured
8/1/2023	Hurd, Jalen	Reserve/Retired	9/26/2023	Hooper, William	Released from the practice squad
8/2/2023	Lee, Ed	Released	9/27/2023	Jones, Manny	Signed to the practice squad
8/3/2023	Hall, Terez	Released	9/30/2023	Pharms Jr. Jeremiah	Elevated to the active roster
8/8/2023 8/10/2023	Flowers, Trey Giles-Harris, Joe	Signed Signed	OCTOBER 2023		
8/12/2023	Marable, C.J.	Signed	10/2/2023	Pharms Jr. Jeremiah	Reverted back to the practice squad
					•



2023 TRANSACTIONS

OCTOBER 2023 (Continued)

10/4/2023	Hill, Trysten	Signed to the practice squad
10/4/2023	Waitman, Corliss	Released from the practice squad
10/5/2023	Jackson, J.C.	Acquired Via Trade (LA Chargers)
10/7/2023	Reiff, Riley	Activated to the 53-man roster
10/7/2023	Pharms Jr., Jeremiah	Elevated to the active roster
10/7/2023	Gonzalez, Christian	Placed on Reserve/Injured
10/9/2023	Pharms Jr., Jeremiah	Reverted back to the practice squad
10/14/2023	Judon, Matthew	Placed on Reserve/Injured
10/14/2023	Wheatley Jr., Tyrone	Placed on Reserve/Injured
10/14/2023	Thornton, Tyquan	Activated to the 53-man roster
10/14/2023	Cunningham, Malik	Signed from the practice squad
10/14/2023	Pharms Jr., Jeremiah	Elevated to the active roster
10/14/2023	Reagor, Jalen	Elevated to the active roster
10/16/2023	Pharms Jr., Jeremiah	Reverted back to the practice squad
10/16/2023	Reagor, Jalen	Reverted back to the practice squad
10/17/2023	McDermott, Conor	Signed to the practice squad
10/18/2023	Bradley-King, William	Signed to the practice squad
10/18/2023	Taylor, Patrick	Signed to the practice squad
10/18/2023	Jones, Manny	Released from the practice squad
10/18/2023	Luther, T.J.	Released from the practice squad
10/19/2023	Speed, Ameer	Released
10/21/2023	Davis, Cody	Activated to the 53-man roster
10/21/2023	Jones, Jack	Activated to the 53-man roster
10/21/2023	Reiff, Riley	Placed on Reserve/Injured
10/21/2023	Hill, Trysten	Elevated to the active roster
10/21/2023	Reagor, Jalen	Elevated to the active roster
10/23/2023	Hill, Trysten	Reverted back to the practice squad
10/23/2023	Reagor, Jalen	Reverted back to the practice squad
10/24/2023	Cunningham, Malik	Released
10/24/2023	Flowers, Trey	Released
10/26/2023	Reagor, Jalen	Signed from the practice squad
10/26/2023	Cunningham, Malik	Signed to the practice squad
10/28/2023	McDermott, Conor	Elevated to the active roster
10/30/2023	McDermott, Conor	Reverted back to the practice squad
10/31/2023	Bourne, Kendrick	Placed on Reserve/Injured

NOVEMBER 2023

11/2/2023	Austin, Alex
11/3/2023	Anderson, Calvin
11/4/2023	Pharms Jr., Jeremia
11/4/2023	McDermott, Conor
11/6/2027	McDermott, Conor

Signed
Placed on Reserve/Injured
Signed from the practice squad
Elevated to the active roster
Reverted back to the practice squad

SERIES HISTORY





The New England Patriots and Indianapolis Colts will meet for the third straight season. The Patriots traveled to Indianapolis on Dec. 18, 2021, and lost 27-17. The loss snapped a seven-game win streak for the Patriots that season, as well as ending an eight-game win streak against the Colts and a streak of nine straight games scoring 30 points against the Colts. Last season, the Patriots hosted the Colts at Gillette Stadium and prevailed with a 26-3 victory on Nov. 6, 2022.

The two teams share a long rivalry, as the Patriots and the Baltimore/ Indianapolis Colts played twice each year from 1970 to 2001 as members of the AFC East, with the exception of the 1982 strike season.

Since realignment in 2002 when the Colts moved to the AFC South, the teams played in the regular season every year for 10 straight seasons from 2003 through 2012, with New England holding a 6-4 edge in those games. While they did not play in the 2013 regular season, they did face each other in the postseason with the Patriots claiming a 43-22 Divisional Playoff win at Gillette Stadium on Jan. 11, 2014. The rivalry was rekindled with two meetings in 2014, a regular season game at Indianapolis and the AFC Championship Game at Gillette Stadium, both of which were won by New England. Then the clubs met again in 2015 with New England taking a Sunday Night Football victory at Indianapolis.

Overall, this week's game will be the 84th meeting between the two teams. The Patriots lead the series with a 49-29 record in the regular season and a 4-1 record in the postseason.

New England holds a 31-12 overall record against Indianapolis at home, including 10-2 at Gillette Stadium.

The Patriots own a 4-1 record overall against Indianapolis in the post-season, including a 4-0 record in playoff games played in New England. Three of the five postseason contests were in the AFC Championship Game. The Patriots are 2-1 in those contests.

The clubs have clashed in the playoffs following the 2003, '04, '06, '13 and '14 seasons. The Patriots beat the Colts in the 2003 AFC Championship Game, 24-14, at Gillette Stadium, won 20-3 at Gillette Stadium in a 2004 AFC Divisional Playoff, lost in the 2006 AFC Championship Game, 38-34, at Indianapolis, won in the AFC Divisional meeting 43-22 at Gillette Stadium and took a 45-7 decision in the 2014 AFC Championship Game.

TALE OF THE TAPE

2023 Regular Season	New England	Indianapolis
Record	2-7	4-5
Divisional Standings	4th	3rd
Total Yards Gained	2,605	3,097
Total Offense (Rank)	289.4 (27)	344.1 (12)
Rush Offense	86.9 (28)	123.3 (10)
Pass Offense	202.6 (21)	220.8 (16)
Points Per Game	15.0 (31)	25.8 (7)
Total Yards Allowed	3,001	3,245
Total Defense (Rank)	333.4 (16)	360.6 (26)
Rush Defense	100.8 (11)	125.6 (24)
Pass Defense	232.7 (21)	235.0 (23)
Points Allowed/Game	25.3 (26)	26.9 (28T)
Possession Avg.	26:30	28:51
Sacks Allowed/Yards Lost	18/117	22/117
Sacks Made/Yards	18/124	25/186
Total Touchdowns Scored	15	26
Penalties Against/Yards	58/431	59/411
Punts/Avg.	46/46.9	40/47.5
Turnover Differential	-5 (28T)	0 (12T)

SERIES BREAKDOWN

NEW ENGLAND 53, INDIANAPOLIS 30

Record in New England
Record in Foxborough
Record in Boston

31-12 (Incl. 4-0 in playoffs) 31-11 (4-0) 0-1

Road Record

22-18 (Incl. 0-1 in playoffs) 16-10 (0-1)

Record in Indianapolis Record in Baltimore Largest Margin of Victory Largest Margin of Defeat Longest Winning Streak Longest Losing Streak

6-8 39 points (10/06/74) 31 points (11/26/72) 8 (2010-2018) 3 (1970-71, 2005-06)

PATRIOTS-COLTS QUICK HITS

- The Patriots and Colts both passed the 1990s San Francisco 49ers for the all-time best wins mark for a decade in NFL history. New England had 126 wins from 2000-09, while Indianapolis had 124 wins over that span. San Francisco had 122 wins in the 1990s. The Patriots surpassed that mark by finishing the 2010s with 141 total victories.
- Patriots head coach Bill Belichick is 17-7 against the Colts as head coach of the Patriots and 19-9 against Indianapolis as a head coach overall.

NEW ENGLAND 26, INDIANAPOLIS 3

NOVEMBER 6, 2022 • GILLETTE STADIUM

	1	2	3	4	Score
Indianapolis	0	0	3	0	3
New England	0	13	3	10	26

SCORING SUMMARY

Second Quarter:

NE: N.Folk 49 yd. Field Goal (6-42, 2:46)

NE: N.Folk 43 yd. Field Goal (7-19, 3:00)

NE: R.Stevenson 3 yd. pass from M.Jones (N.Folk kick) (2-2, 0:46)

Third Quarter

IND: C.McLaughlin 40 yd. Field Goal (8-18, 4:40) NE: N.Folk 43 yd. Field Goal (9-42, 3:43)

Fourth Quarter

Attendance: 65,878

NE: N.Folk 28 yd. Field Goal (10-35, 4:45)

NE: Jo.Jones 17 yd. interception return (N.Folk kick)

TEAM STATISTICS	IND	NE
First Downs	8	11
Rushes-Yds (Net)	22-78	28-70
Passing Yds (Net)	43	133
Passes Comp-Att-Int	29-15-1	30-20-0
Total Offense Plays-Yds	60-121	62-203
Fumble Returns-Yards	1-0	0-0
Punt Returns-Yards	4-30	3-34
Kickoff Returns-Yards	2-46	1-32
Interception Returns-Yards	0-0	1-17
Punts (Number-Avg)	9-38.7	7-38.7
Fumbles-Lost	0-0	2-1
Penalties-Yards	2-15	4-35
Possession Time	28:54	31:06
Third-Down Conversions	0-14	6-17
Fourth-Down Conversions	0-2	0-0
Red-Zone Scores-Chances	0-2	1-2
Sacks By: Number-Yards	4-14	9-40

RUSHING: IND- S.Ehlinger 5-39, D.Jackson 11-23, J.Wilkins 3-13, P.Lindsay 1-2, P.Campbell 1-1. **NE** - R.Stevenson 15-60, J.Taylor 10-9, J.Meyers 1-2, K.Bourne 1-1, M.Jones 1-(-2).

PASSING: IND - S.Ehlinger 29-15-103 0 TDs/1 INT. **NE** - M.Jones 30-20-147 1 TD/0 INTs.

RECEIVING: IND - J.Wilkins 4-15, M.Pittman 3-22, P.Campbell 2-15, D. Jackson 2-13, M.Alie-Cox 2-13, A.Pierce 1-23, J.Woods 1-2. **NE** - J.Meyers 5-42, H.Henry 4-50, J.Smith 3-21, K.Bourne 3-11, R.Stevenson 3-10, J.Taylor 1-8, T.Thornton 1-5.



PATRIOTS VS. INDIANAPOLIS COLTS

CONNECTIONS **FORMER COLLEGE CONNECTIONS**

			FORMER COLL
A	NE	LB Anfernee Jennings	2015-19*
	NE	LB Mack Wilson Sr.	2016-2018
	IND	DB Tony Brown	2014-17
	IND	DB Ronnie Harrison	2015-17
10	NE	DL Deatrich Wise Jr.	2012-16
	IND	DL McTelvin Agim	2016-19
	NE	DB Jonathan Jones	2012-15
	IND	OL Braden Smith	2014-17
	NE	WR Kendrick Bourne	2013-16
	IND	DL Samson Ebukam	2013-16
E	NE	OL Sidy Sow	2017-22
	IND	Def. Assist. Payton McCollum	2022
6	NE	C David Andrews	2011-14
	IND	WR Isaiah McKenzie	2014-16
	NE	LB Jahlani Tavai	2014-18
	IND	P Rigoberto Sanchez	2015-16
Щ	NE	DB Marcus Jones	2019-21
	NE	OL Kody Russey	2021
	IND	LB Grant Stuard	2017-20
STATE	NE	ST Asst. Joe Houston	2016-18
	IND	TE Coach Tom Manning	2016-17
I	NE	OT Vederian Lowe	2018-21
	IND	Def. QC Brent Jackson	2019-20
M	NE NE NE NE NE IND IND	OL Mike Onwenu DB Jabrill Peppers OL Andrew Stueber LB Josh Uche OT Tyrone Wheatley Jr. WRC Ross Douglas LB Cameron McGrone DL Kwity Paye Asst. ST Joe Hastings	2016-19 2014-16 2017-21 2016-19 2015-17 2013-2015 2018-20 2017-20 2015-17
	NE	P Bryce Baringer	2019-22
	IND	DB Ameer Speed	2022
pieste la constant de	NE NE NE IND IND	LB Raekwon McMillan CB Shaun Wade RB Ezekiel Elliott DL Tyquan Lewis RB Trey Sermon ST Coord. Brian Mason	2014-16 2017-20 2013-15 2014-17 2020 2015-16
Q	NE	RB Rhamondre Stevenson	2019-20
	IND	RB Trey Sermon	2017-19
O	NE	TE Pharaoh Brown	2012-16
	IND	DL DeForest Buckner	2012-15

	NE	Off. Coord. Bill O'Brien	2012-13
	NE	TE Coach Will Lawing	2013
	NE	TE Mike Gesicki	2014-17
	NE	Coaching Asst/Def. V'Angelo Be	entley 2019-21
	IND	WR KJ Hamler	2017-19
57	NE	LB Ja'Whaun Bentley	2014-17
	IND	RB Coach DeAndre Smith	2016
ş	NE	WR JuJu Smith-Schuster	2014-16
	NE	DB Jack Jones	2016-17
	IND	WR Michael Pittman	2016-19
~	NE	DB Brenden Schooler	2020-21
	NE	OL Calvin Anderson	2018
	IND	QB Sam Ehlinger	2017-20
ĀM	NE	Asst. OL Billy Yates	[player] 1999-02
	IND	GM Shane Steichen	1994-99
TOTEDO	NE	ST Asst. Joe Houston	2015
	IND	TE Coach Tom Manning	2009-10,12-15





PATRIOTS VS. INDIANAPOLIS COLTS

CONNECTIONS

FORMER NFL CONNECTIONS

RIZONA CARDINALS

CB Breon Borders 2021 DL Trysten Hill 2022



QB Coach Cam Turner 2018-22 WR Coach Reggie Wayne 2021

OL Conor McDermott 2017-19 WR Isaiah McKenzie 2018-22 OL Ike Boettger 2018-22

OL Riley Reiff 2022 **CB Breon Borders** 2022



2022 OL Taven Bryan DL Al-Quadin Muhammad 2022

CINCINNATI BENGALS

OL Riley Reiff 2021 QB Will Grier 2023

DB Tony Brown 2020-21 **DB Chris Lammons** 2023

TE Pharaoh Brown 2019, 22 DL Daniel Ekuale 2018-19 DL Trysten Hill 2023 OL Tyrone Wheatley Jr. 2022 LB Mack Wilson Sr. 2019-22



DB Ronnie Harrison 2020-22 QB Kellen Mond 2022-23 WR D.J. Montgomery 2019

DALLAS COWBOYS 2016-22

RB Fzekiel Flliott DL Tysten Hill 2019-22 QB Will Grier 2021-22



DB Isaac Taylor-Stuart 2022

OL Calvin Anderson 2019-22 S&C Asst. Deron Mayo 2011'^



DL Jake Martin 2022 WR Juwann Winfree 2019 DL McTelvin Agim 2020-22 WR Tyrie Cleveland 2020-22 2020-22 WR KJ Hamler DBs coach Ron Milus 2011 LB/Run Game Coord. Richard Smith 2017-20

DETROIT LIONS

2012-16 OL Riley Reiff Asst. OL Billy Yates 2018-20 Asst. QB Coach Evan Rothstein 2012-20



Off. Coord. Jim Bob Cooter 2014-18 Def. Assist. Payton McCollum2016-17 Assist. DL Matt Raich 2014-17

HOUST FXANS

TE Pharaoh Brown 2020-21 TE Coach Will Lawing 2017-20 Off. Coord. Bill O'Brien 2014-20



DL Jake Martin 2019-21

KSONVILLE JAGUARS

DB Cody Davis 2018-19 DL Daniel Ekuale 2020 TE Matt Sokol 2019, '21 LB loe Giles-Harris 2019-20 **CB Breon Borders** 2018-19



2018-21 OL Taven Bryan QB Garner Minshew 2019-20 **DB Ronnie Harrison** 2018-19 OL Coach Tony Sparano Jr. 2017-20

WR JuJu Smith-Schuster 2022 **DB Chris Lammons** 2019-22

CHARGERS

2013-14 DL Lawrence Guy Sr. 2016-20 TF Hunter Henry **DB Adrian Phillips** 2014-19 TE Matt Sokol 2019



DB Tony Brown 2018 HC Shane Steichen 2014-20 Def. coord. Gus Bradley 2017-20 DBs coach Ron Milus 2013-20 LB/Run Game Coord. Richard Smith 2017-20

LOS ANGELES RAMS

DB Cody Davis 2013-17 DI Samson Fhukam

2017-20

2018-19

DB Chris Lammons

TE Mike Gesicki 2018-22 2017-20 DI Davon Godchaux LB Raekwon McMillan 2017-19 2019-21 *I B Calvin Munson WR DeVante Parker 2015-21

VIKINGS

OL Riley Reiff 2017-20 WR Jalen Reagor 2022 2022 OT Vederian Lowe

2021-22 QB Kellen Mond

YORK JETS

*WR Ty Montgomery II 2019



Off. Coord. Jim Bob Cooter2019-20

EAGLES

ILADEI

DB Jalen Mills 2016-20 WR Jalen Reagor 2020-22



OL Jack Anderson 2021-22 **OB Gardner Minshew** 2021-22 RB Trey Sermon 2022-23 OL Josh Sills 2022 WR Tyrie Cleveland 2022-23 HC Shane Steichen 2021-22 Off, Coord, Jim Bob Cooter 2021 DL Coach Nathan Ollie 2019-20

WR JuJu Smith-Schuster 2017-21 OL Coach Adrian Klemm 2019-21



Assist, DBs Mike Mitchell 2014-17

2016-19

AN FRANCISCO 49ERS DL DeForest Buckner

WR Kendrick Bourne 2017-20 OL Trent Brown 2015-17 RB Coach Vinnie Sunseri 2016'



ş

GREEN BAY PACKERS

WR Ty Montgomery II 2015-18 **RB Patrick Taylor** 2021-23

2018-19 **DB Tony Brown** WR Juwann Winfree 2020-22 **RB Tyler Goodson** 2022

COLTS TIES TO NEW ENGLAND

LB Liam Anderson **RB Zavier Scott** OL Coach Tony Sparano Jr.

College Holy Cross College: U Maine Hometown: Boston, Ma.



FORMER COLTS

DL Lawrence Guy Sr. 2012-13 HC Bill Belichick 1975

FORMER PATRIOTS

OL Arlington Hambright 2022 LB Cameron McGrone 2021-22 CB Kenny Moore II 2017 **CB** Ameer Speed 2023 WR Coach Weggie Wayne 2015



ATRIOTS PROJECTED CONTRIBUTORS: OFFENSE

RB 15



MAC JONES | 6-3 | 220 | ALABAMA

- Was the Patriots first-round draft pick in the 2021 NFL Draft out of Alabama.
- Jones led all rookie quarterbacks with 3,801 passing yards in 2021, the fifth-highest total by a rookie quarterback.
- Jones' 10 wins are the most in a season by a Patriots rookie quar-
- Jones was named an offensive team captain in 2022 and 2023.
- Jones was named to the PFWA All-Rookie Team as well as his first Pro Bowl

EZEKIEL ELLIOTT | 6-0 | 228 | OHIO STATE

- Selected by the Cowboys in the first round of the 2016 NFL Draft.
- The three-time Pro Bowler (2016, 2018 and 2019) has four 1,000yard seasons, including a career-high and NFL-leading 1,631 rushing yards as a rookie in 2016.
- Overall, he has played in 112 regular season games with 102 starts and has rushed for 8,539 yards and 70 touchdowns.
- Was the NFL's leading rusher in 2016 (1,631 yards) and 2018 (1,434



RHAMONDRE STEVENSON | 6-0 | 227 | OKLAHOMA

- Reached 1,000 yards rushing for the first time in his career in 2022, finishing the season with 1,040 yards, marking the first 1,000-yard season for New England since LeGarrette Blount in 2016.
- Concluded the 2022 season with a team-leading 69 receptions, the fourth-most by a running back in team history
- Earned his third 100-yard rushing game in 2022 with 172 yards at Las Vegas (12/18), the most rushing yards by a Patriots running back in a game since Jonas Gray at Indianapolis on 11/16/14.



MIKE ONWENU | 6-3 | 350 | MICHIGAN

- Selected in the sixth round in 2020 and started in 10 games at right tackle, 3 at right guard, 1 at left guard and 2 at tight end.
- Earned a spot on the PFWA All-Rookie Team and Pro Football Focus ranked him as the eighth-best tackle in the NFL in 2020.
- Started all 17 regular season games last season at right guard.

G



SIDY SOW | 6-5 | 318 | EASTERN MICHIGAN

- Selected in the fourth round (117th overall) of the 2023 NFL Draft. Graduated as Eastern Michigan's all-time leader in games played
- (57) and games started (55) in school history.
- Ended his college career with 49 consecutive starts.



DAVID ANDREWS | 6-3 | 300 | GEORGIA

- Signed as a rookie free agent in 2015 and has played in 112 games and started 109 at center.
- Two-time Super Bowl winner with the Patriots.
- Has been named team captain the last seven seasons (2017-23).
- Was named to the Patriots All-Decade 2010's team at center.



COLE STRANGE | 6-5 | 310 | CHATTANOOGA

- Was the Patriots first-round draft pick in 2022 NFL Draft out of
- Started all 17 games in his rookie season at left guard.
- 2021 All-America First Team: Stats Perform, AFCA, Walter Camp, HFRO Sports & Phil Steele
- The first Patriots player drafted out of Chattanooga since 1996, as well as the highest drafted player from Chattanooga.



TRENT BROWN | 6-8 | 370 | FLORIDA

- Has 92 total career starts 51 at right tackle and 41 at left tackle.
- Won Super Bowl LIIII with the Patriots as the team's starting left tackle.
- Traded to New England prior to the 2022 season for the second time in his career and is the starting left tackle.

JUJU SMITH-SCHUSTER | 6-1 | 215

WR

Spent five seasons in Pittsburgh after being selected by



the Steelers in the second round of the 2017 NFL Draft.

- Signed with Kansas City in 2022 and recorded 53 receiving yards on seven catches in the Chiefs' Super Bowl LVII victory over Philadelphia.
- Overall, he has played in 86 regular season games with 68 starts.
- Earned Pro Bowl honors in 2018 after finishing with 111 receptions for 1,426 yards and seven touch-

DEVANTE PARKER | 6-3 | 215

1st-round pick (14th overall) by Miami in



- the 2015 NFL Draft. Acquired by New England in a trade with the Dolphins on April 5,
- His best statistical season was in 2019 when he finished with 72 receptions for 1,202 yards and nine touchdowns.
- In 2022, Parker started 11 of the 13 games that he played and finished with 31 receptions for 539 yards and three touchdowns.

MIKE GESICKI | 6-6 | 245

Drafted by Miami in the second round of the 2018 NFL Draft. spending five seasons with the



Dolphins. Has played in 90 regular season games with 36 starts.

In 2022, Gesicki played in 17 games with one start and finished with 32 receptions for 362 yards and five touchdowns.

HUNTER HENRY | 6-5 | 258

85

Set a single season career-high mark with nine receiving



touchdowns in 2021. He tied for the NFL lead among tight ends.

- Coach Belichick has been following Henry's career since the tight end was in high school at Pulaski Academy in Little Rock, Ark., from 2009 to 2013. Belichick has a relationship with Henry's former high school coach, Kevin Kelley.
- Henry wears No. 85, which is a tribute to his former teammate and legendary tight end, Antonio Gates.



PATRIOTS PROJECTED CONTRIBUTORS: DEFENSE



DEATRICH WISE JR. | 6-0 | 280 | ARKANSAS

- Named a defensive team captain in 2022 and 2023.
- Named the 2022 Ron Burton Award winner for his community service.
- Selected in the fourth round of the 2017 NFL Draft by the Patriots and re-signed with New England in 2021.
- Has two brothers who played college football. Daniel and Solomon.



LAWRENCE GUY SR. | 6-4 | 315 | ARIZONA STATE

- Three-time honorable mention All-Pac-10 selection at Arizona State.
- Was named to the Patriots All-Decade team for the 2010's.
- Was named the 2021 Ron Burton Award winner



DAVON GODCHAUX | 6-3 | 330 | LSU

- Fifth-round pick by the Dolphins out of LSU in the 2017 NFL draft.
- Started all 17 games last season.
- Calls former Patriots nose tackle Vince Wilfork a "mentor" after training with him in the offseason in South Florida.
- His hometown of Plaquemine, Louisiana honored him in 2017 by making May 9th "Davon Godchaux Dav'"
- Started his own clothing brand called, Chauxdown, built around fitness and street



CHRISTIAN BARMORE | 6-5 | 315 | ALABAMA

- Drafted by the Patriots in the second round (38th overall) of the 2021 NFL Draft out of Alabama.
- Earned PFWA All-Rookie Team honors in his rookie season.
- Integral part of the 2020 BCS National Champion Crimson Tide, earning Defensive Most Valuable Player in the CFP National Championship win over Ohio State.



JONATHAN JONES | 5-10 | 185 | AUBURN

- Has emerged as a top cornerback after originally signing in New England as a rookie free agent in 2016 out of Auburn.
- Played 71% of defensive snaps and 42% of special teams snaps in 2020.
- Played in all 19 games of the 2016 and 2018 Super Bowl Championship sea-
- Established the Jonathan Jones Next Step Foundation Inc. which aims to empower the youth.



<u>JA'WHAUN BENTLEY | 6-2 | 250 | PURDUE</u>

- Drafted by the Patriots in the fifth round of the 2018 NFL draft and was re-signed in the 2022 offseason.
- Set new single-season personnel career-high in total tackles (115) tackles in 2022 He had 108 tackles in 2021.
- Was the first three-time captain in Purdue history. Named a defensive team captain for the third time in 2023 time (2020, 2022-23).



JAHLANI TAVAI | 6-2 | 255 | HAWAII

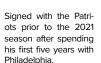
- Originally drafted by Detroit in the second round of the 2019 NFL draft out of Hawaii.
- Was signed to the New England Patriots 53-man roster in October of the 2021 season after spending time on the practice squad.
- Comes from an athletic family: older brother J.R. is a former Tennessee Titans linebacker and younger brothers, Justis and Jonah, played along the defensive line for San Diego State. Also has multiple cousins playing professional rugby.



ADRIAN PHILLIPS | 5-11 | 208 | TEXAS

- Led the team in tackles in 2021 (107), his first season with the Patriots.
- An extremely versatile defensive player, Phillips made the Pro Bowl as a special teamer in 2018 with the Chargers.
- Scored his first career touchdown in 2021 after returning an interception 26 yards against the Los Angeles Chargers.
- Phillips' wife, Camille, is a pediatrician, joining Shahrzad Slater, wife of Matthew Slater, as two Patriots wives in the medical field.

JALEN MILLS | 6-0 | 200





- Totaled nine tackles and two passes defended in Super Bowl LII against the Patri-
- Nicknamed the Green Goblin.
- Wears No. 2 to honor his late uncle Uhkoto. who preferred his nickname Two.

JOSH UCHE | 6-3 | 240





Played in 15 games at linebacker and recorded career highs with 27 total tackles (23 solo, 4 assists), 11½ sacks for a loss of 49.5 yards and two forced fumbles in

MYLES BRYANT | 5-9 | 192



- Originally signed by the Patriots as a rookie free agent in 2020.
- Played in all 17 games with six starts in the 2022 season.
- Walked on at Washington but quickly found a role on the team, playing in 11 games his true freshman season.



WHAT TO LOOK FOR

NOVEMBER 12, 2023 • FRANKFURT STADIUM



NEW ENGLAND PATRIOTS VS. INDIANAPOLIS COLTS



PATRIOT TO WATCH

RHAMONDRE STEVENSON



RB Rhamondre Stevenson had a 64-yard touchdown run in the second quarter vs. Washington last week. Since 1970, Laurence Maroney (2007), Sedrick Shaw (1998), Robert Edwards (1998) and Craig James (1985) are the only Patriots players with multiple 50-yard runs in a season. Stevenson will look to join them with a 50-yard run this week against Indianapolis.

Stevenson finished the game last week with nine carries for 87 yards for a 9.7-yard average, the highest average of his career and the third time he has had an average of at least nine yards. The highest two-game total in New England history was RB Larry Garron in 1962 with a 9.55 yards-per-carry average. Garron had 13 carries for 140 yards for a 10.8-yard average vs. Oakland on Oct. 26 followed by seven carries for 51 yards for a 7.3-yard average at Buffalo on Nov. 3.

PATRIOT PLAYERS WITH MULTIPLE 50-YARD RUNS IN A SEASON SINCE 1970

Craig James in 1985

65-yard TD run vs. Green Bay (09/8); 57-yard run at N.Y. Jets (11/24)

Robert Edwards in 1998

53-yard run vs. Tennessee (09/20); 53-yard run at St. Louis (12/13)

Sedrick Shaw in 1998

51-yard run vs. Indianapolis (09/13); 71-yard run at N.Y. Jets (10/27)

Lawrence Maroney in 2007

59-yard TD run vs. Miami (12/23); 51-yard run vs. Miami (12/23)

 If Stevenson has a 50-yard run this week against Indianapolis, he will be the first Patriots player with a 50-yard run in back-to-back games since Jim Nance in 1966 with a 65-yard touchdown run on Dec. 4 vs. Buffalo and a 57-yard touchdown run on Dec. 11 at Houston.



NFL INTERNATIONAL SERIES

The Patriots are 3-0 in the NFL's International Series. The Patriots have let up only one touchdown in each of the games and have scored over 30 points in all three.

PATRIOTS IN THE NFL'S INTERNATIONAL SERIES

- Patriots 35-7 over Tampa Bay Oct. 25, 2009 in London
 - Patriots 45-7 over St. Louis Oct. 28, 2012 in London
- Patriots 33-8 over Oakland Nov. 19, 2017 in Mexico City



BRYCE BARINGER #17, P

Rookie P Bryce Baringer is leading the NFL with 22 punts inside the 20-yard line. He is on pace to finish the year with 42 punts inside the 20yard line. The Patriots record for most punts inside the 20-yard line in a season is 36 by Jake Bailey in 2019.

MOST PUNTS INSIDE THE 20-YARD LINE IN A SEASON

Punts	Player	Team	Season
51	Johnny Hekker	L.A. Rams	2016
46	Dave Zastudil	Arizona	2012
45	Dustin Colquitt	Kansas City	2012

J.C. JACKSON'S INTERCEPTION TOTAL

- **DB J.C. Jackson** leads the NFL in interceptions since entering the NFL in 2018 as a rookie free agent with New England out of Maryland.
- Jackson enters this week 9th on New England's all-time interception list with 25. He needs two interceptions to move into a tie with Maruice Hurst with 27 interceptions. Jackson has four two-interception games.

MOST INTERCEPTIONS SINCE 2018

PLAYER	INTERCEPTIONS
J.C. Jackson	26
Xavien Howard	25
Justin Simmons	25
Quandre Diggs	21

MOST INTERCEPTIONS IN PATRIOTS HISTORY PLAYER INTERCEPTIONS

PLAYER	INTERCEPTION
Raymond Clayborn	36
Ty Law	36
Devin McCourty	35
Ron Hall	29
Roland James	29
Fred Marion	29
Mike Haynes	28
Maurice Hurst	27
J.C. Jackson	25



WHAT TO LOOK FOR

NOVEMBER 12, 2023 • FRANKFURT STADIUM

SEASON-HIGH IN SACKS

The Patriots defense generated a season-high nine sacks the last time the Patriots and Colts played, which was on Nov. 6, 2022 at Gullette Stadium. The nine sacks are tied for the most under Bill Belichick. It is also tied for the second-most sacks in team history. The most sacks the Patriots have had in back-to-back games against an opponent is 15 when they had seven sacks on Dec. 18, 1963 vs. Denver followed by eight sacks on Oct. 4, 1964 at Denver.

MOST PATRIOTS SACKS IN BELICHICK ERA

Date	Opponent	Sacks
11/06/22	vs. Indianapolis	9
11/04/01	at Atlanta	9
09/14/03	at Philadelphia	8
09/20/15	at Buffalo	8
12/17/05	vs. Tampa Bay	7
09/15/19	at Miami	7
11/26/17	vs. Miami	7
12/30/12	vs. Miami	7
12/23/07	vs. Miami	7

MOST SACKS IN TEAM HISTORY

Date	Opponent	Sacks			
09/22/63	at Oakland	11			
11/06/22	vs. Indianapolis	9			
12/08/63	at Houston	9			
11/28/76	vs. Denver	9			
09/09/79	vs. N.Y. Jets	9			
10/17/99	vs. Miami	9			
11/04/01	at Atlanta	9			



BRENDEN SCHOOLER #41, DB

• DB Brenden Schooler, who leads the NFL with 11 special teams tackles, had his third straight game with at least two special teams tackles and his fifth game overall with at least two special teams tackles after registering three total special teams tackles last week against Washington. Schooler can become the first Patriots player with at least two special teams tackles in four straight games since CB Kyle Arrington put together a fourgame stretch in 2009 – two special teams tackles at Miami (Dec. 6), three special teams tackles vs. Carolina (Dec. 13), two special teams tackles at Buffalo (Dec. 20) and five special teams tackles vs. Jacksonville (Dec. 27).

STADIUM WINS


Bill Belichick has won at least one game in 50 different stadiums, including the postseason. He can increase that total to 51 with a win this week at Frankfurt Stadium. The only two current NFL stadiums where he hasn't recorded a win are Allegiant Stadium and U.S. Bank Stadium. Andy Reid is second with wins in 44 different stadiums.



PHARAOH BROWN #86, TE

TE Pharaoh Brown has seven receptions for 170 yards for the year and is averaging 24.3 yards per reception. He has five receptions in 2023 of at least 20 yards. The highest average in a season for a Patriots player was Stanley Morgan with a 23.4-yard average in 1981 (44 receptions for 1,029 yards). The Patriots have had a player finish with an average of at least 20 yards per reception 11 times. The last Patriots player to accomplish the feat was Shawn Jefferson in 1998 when he had a 22.7-yard average on 34 receptions for 771 yards. Over the last 40 seasons, the most 20-yard reception in a season by a Patriots player is 28 by Stanley Morgan in 1986 and the most by a tight end is 22 by Rob Gronkowski in 2011 and 2015

DEFENSIVE DOMINANCE



JA'WHAUN BENTLEY, #8, LB

- LB Ja'Whaun Bentley had his 12th career game with 10 or more tackles after finishing with a team-leading 13 total tackles last week against Washington. It is his second game in 2023 with at least 10 tackles. He had 11 total tackles vs. New Orleans on Oct. 8. Bentley had five 10-plus tackle games in 2022. He will look to have back-to-back 10-plus tackle games for the first time since he had three-straight 10-plus tackle games in 2022 with 10 tackles at Arizona on Dec. 12, 10 tackles at Las Vegas on Dec. 18 and 11 tackles vs. Cincinnati on Dec. 24.
- Bentley had his first career two-sack game with two fourth quarter sacks last week against Washington. He will look to become the first Patriots player with back-to-back games with at least two sacks since LB Josh Uche had a 2-sack game vs. Buffalo on Dec. 1, 2022 followed by a 3-sack game at Arizona on Dec. 12, 2022.
- Bentley is leading the team with 68 total tackles and is on pace to finish the season with 128 total tackles. Last season, he set a career-high with 122 total tackles to become the 13th player to reach at least 120 total tackles in a season and the first since Jerod Mayo had 147 total tackles in 2012. Bentley is on pace to become the first Patriots player with back-to-back 120 tackle seasons since Rodney Harrison with 124 total tackles in 2003 and 129 total tackles in 2004.

COMMANDERS 20, NEW ENGLAND 17

 Mashington Commanders
 3
 7
 10
 0
 20

 New England Patriots
 0
 14
 3
 0
 17

TEAM NOTES

- RB Rhamondre Stevenson has career-long 64-yard touchdown run.
- Stevenson has third touchdown of 30 yards or more for his career.
- · LB Ja'Whaun Bentley has first career two-sack game.
- Bentley led the team with 13 total tackles.

INDIVIDUAL NOTES

STEVENSON HAS CAREER-LONG RUN

RB Rhamondre Stevenson had a career-long 64-yard touchdown run in the second quarter. His previous long was a 49-yard run vs. Detroit on Oct. 9, 2022 and his previous longest touchdown run was a 34-yard touchdown run at Las Vegas on Dec. 18, 2022. It is the longest touchdown run for a Patriots player since RB Damien Harris had a 64-yard touchdown run at Buffalo on Dec. 6, 2022. It is tied with Harris for the longest touchdown run by a Patriot player in the regular seasons since a 70-yard run by Curtis Martin on Sept. 21, 1997 vs. Chicago. LeGarrette Blount had a 73-yard touchdown run vs. Indianapolis on Jan. 11, 2014 in an AFC Divisional Playoff Game.

THREE TOUCHDOWN RUNS OF AT LEAST 30 YARDS

Stevenson now has three touchdown runs of at least 30 yards. In addition to the 64-yard touchdown run in the second quarter, he had a 31-yard touchdown run at Cleveland on Oct. 16, 2022 and a 34-yard touchdown run at Las Vegas on Dec. 18, 2022.

STEVENSON HAS CAREER HIGH WITH A 9.7-YARD AVERAGE

Stevenson finished the game with 9 carries for 87 yards for a 9.7-yard average, the highest average of his career and the third time he has at least a 9.0-yard average.

HIGHEST RUSHING AVERAGE IN STEVENSON'S CAREER

<u>Average</u>	Game
9.7	vs. Washington – Nov. 5, 2023 (9 rushes for 87 yards)
9.1	at Las Vegas – Dec. 18, 2022 (19 rushes for 172 yards)
9.0	at Buffalo – Jan. 8, 2023 (6 rushes for 54 yards)

BENTLEY HAS FIRST CAREER TWO-SACK GAME

LB Ja'Whaun Bentley had his first career two-sack game with two fourth quarter sacks. He had a 1-yard sack and a 3-yard sack. His second sack was on a 3rd-and-6 situation to stop a Washington drive.

BENTLEY RECORDS TEAM-LEADING 13 TOTAL TACKLES

Bentley had his 12th career game with 10 or more tackles after finishing with a team-leading 13 total tackles. It is his second game in 2023 with at least 10 tackles. He had 11 total tackles vs. New Orleans on Oct. 8

HIGHEST TACKLE TOTAL IN BENTLEY'S CAREER

To	tal Tackles	Game
17		at Miami - January 9, 2022
14		vs. Arizona - Nov. 29, 2020
13	vs.	Washington - Nov. 5, 2023
13		vs. Dallas - Oct. 17, 2021

THIRD STRAIGHT GAME WITH 2 SPECIAL TEAMS TACKLES

DB Brenden Schooler had his third straight game with at least two special teams tackles and his fifth game overall with at least two special teams tackles after registering three total special teams tackles. Schooler is the first Patriots player since 2014 with three straight games with at least two special teams tackles. Special teams captain Matthew Slater had three straight games with three special teams tackles that season – Sept. 21 vs. Oakland, Sept. 29 at Kansas City and Oct. 5 vs. Cincinnati.

SCHOOLER REACHES DOUBLE DIGITS

Schooler added three special teams tackles to push his 2023 season totals to 11. It is the second straight year he has reached double-digit special teams tackles. As a rookie in 2022, he had a team-leading 14 special teams tackles, including 11 solo special teams tackles. He is the first NFL player to begin his career with two straight 10-plus special teams tackle seasons since LB Grant Stuard with 11 special teams tackles in 2021 when he played with Tampa Bay and 11 special teams tackles in 2022 when he played for Indianapolis.

TAVAI HAS FIRST FORCED FUMBLE WITH PATRIOTS

LB Jahlani Tavai recorded his first forced fumble as a member of the Patriots when he forced a fumble after a short gain by RB Brian Robinson Jr. that was recovered by DL Davon Godchaux at the Washington 25-yard line. The turnover helped setup the Patriots first touchdown on a 14-yard pass from QB Mac Jones to TE Hunter Henry three plays later. He had one forced fumble in 2019 and two in 2020 when he played with Detroit.

DUGGER PICKS OFF WASHINGTON IN END ZONE

S Kyle Dugger picked off Washington QB Sam Howell in the end zone on a pass from the 5-yard line with 23 seconds to play to prevent a score and allow the Patriots a 14-10 halftime advantage. It was his second straight week with a pick. He recorded his first interception of the 2023 season at Miami on Oct. 29.

BARINGER HAS FOURTH 60-YARD PUNT

P Bryce Baringer had a 60-yard punt in the fourth quarter, his fourth punt of 60 yards or more this season. He had a 65-yard punt in the season opener vs. Philadelphia on Sept. 10, a 64-yard punt vs. Buffalo on Oct. 22 and a 63-yard punt at Miami on Oct. 29.

LINEUP NOTES

- LB Josh Uche returned to action after missing two games due to injury.
- OL Conor McDermott was elevated to the active roster for the second straight week and made his 2023 season debut with a start at left tackle in place of an injured T Trent Brown. It was his third career starting assignment at left tackle. He started two times at left tackle in 2021 when he played for the New York Jets, at Miami (10/19/21) and at Buffalo on (1/9/22). McDermott made six starts in 2022 for New England, all at right tackle.
- DB Shaun Wade made his second career NFL start and his first at cornerback. He started as an extra defensive back in the nickel defense at Dallas on Oct. 1.
- WR Jalen Reagor made his first start as a member of New England when the Patriots opened in a three-wide receiver set.



INDIVIDUAL AND TEAMNOTES



ROBERT KRAFT CHAIRMAN 8 CEO

6

10

SUPER BOWL WINS

CONFERENCE TITLES

THE MOST BY ANY SINGLE OWNER IN PRO FOOTBALL HISTORY

FASTEST OWNER IN NFL HISTORY TO REACH

300 WINS

23-YEAR

SEASON TICKET HOLDER
BEFORE BUYING THE TEAM IN 1994

Under Kraft's leadership since he purchased the team in 1994, the Patriots have experienced one of the most dramatic turnarounds in the history of sports.

Kraft has led the two most dominant decades in NFL history in terms of overall wins – 141 (2010-19) and 126 (2000-09).

Kraft is the most successful owner since he purchased the team in 1994 in terms of wins (351), division titles (19), winning percentage (.670), playoff wins (33) and playoff seasons (22).



Since Robert Kraft purchased the team in 1994, the Patriots have experienced one of the most dramatic turnarounds in the history of sports. Now in his 30th season of ownership, he is credited with transforming one of the league's least successful clubs into one of the most valuable. In the five seasons immediately preceding his purchase (1989-93), the Patriots were a moribund team, winning just 19 of 80 games (.238 pct.), the worst record in the NFL over that span. When he bought the franchise on Jan. 21, 1994, Kraft announced his intention to bring a champi-



onship to New England, a tall order considering the team's previous success rate. But under Kraft's leadership, the Patriots have won more division titles (19), conference crowns (10) and Super Bowl championships (6) than any other NFL team. Additionally, the Patriots have achieved the most winning seasons (24) since Kraft assumed ownership beginning in 1994. Super Bowl LIII was the 10th Super Bowl appearance since Kraft purchased the team, a period during which no other team has appeared in more than four Super Bowls. In Kraft's first 29 seasons, the Patriots qualified for the playoffs 22 times, more than doubling the franchise's accomplishments during its first 34 seasons.

SINCE ROBERT KRAFT PURCHASED THE TEAM IN 1994

THE	TEAM	N 199	4	
OTAL VICTORIES SINC	CE 1994 (R	REGULAR	SEASO	N)
New England Patriots				31
Green Bay Packers				
Pittsburgh Steelers				29
OTAL VICTORIES SING	CE 1994 (II	NCL. PO	STSEAS	ON)
New England Patriots				
Green Bay Packers				
Pittsburgh Steelers				
Indianapolis Colts				28
Kansas City Chiefs				28
OST HOME VICTORIE	S SINCE 4	99 <i>/</i> /IN/	~! PAS1	reeaso
New England Patriots Green Bay Packers				
Pittsburgh Steelers				
Kansas City Chiefs				
Minnesota Vikings				
· ·				
VINNING PERCENTAGE				
TEAM	W	L	T	Pct.
New England Patriots	351	173	0	.670
Green Bay Packers	321	192	2	.625
Pittsburgh Steelers	317	190	3	.625
Kansas City Chiefs	285	215	0	.570
LAYOFF WINNING PE	RCENTAG	E SINCE	1994	
TEAM	W	L	T	Pct.
New England Patriots	33	16	0	.673
Los Angeles Rams	13	7	0	.650
Denver Broncos	14	9	0	.609
San Francisco 49ers	18	12	0	.600
UPER BOWL CHAMPI	ONCHIDE	CINCE 40	20/	
	yngi iirg	SHILL IS	737	
New England Patriots				
New England Patriots Denver Broncos				
New England Patriots Denver Broncos Baltimore Ravens				
New England Patriots Denver Broncos Baltimore Ravens Green Bay Packers				
New England Patriots Denver Broncos Baltimore Ravens Green Bay Packers Kansas City Chiefs				
New England Patriots Denver Broncos Baltimore Ravens Green Bay Packers Kansas City Chiefs Los Angeles Rams				
New England Patriots Denver Broncos Baltimore Ravens Green Bay Packers Kansas City Chiefs				
New England Patriots Denver Broncos Baltimore Ravens Green Bay Packers Kansas City Chiefs Los Angeles Rams Pittsburgh Steelers				
New England Patriots Denver Broncos Baltimore Ravens Green Bay Packers Kansas City Chiefs Los Angeles Rams Pittsburgh Steelers N.Y. Giants Tampa Bay Buccaneers				
New England Patriots Denver Broncos Baltimore Ravens Green Bay Packers Kansas City Chiefs Los Angeles Rams Pittsburgh Steelers N.Y. Giants Tampa Bay Buccaneers	IONSHIPS	SINCE 1	994	
New England Patriots Denver Broncos Baltimore Ravens Green Bay Packers Kansas City Chiefs Los Angeles Rams Pittsburgh Steelers N.Y. Giants Tampa Bay Buccaneers CONFERENCE CHAMPI New England Patriots	IONSHIPS	SINCE 1	994	1
New England Patriots Denver Broncos Baltimore Ravens Green Bay Packers Kansas City Chiefs Los Angeles Rams Pittsburgh Steelers Tampa Bay Buccaneers CONFERENCE CHAMPI New England Patriots Pittsburgh Steelers	IONSHIPS	SINCE 1	994	1
New England Patriots Denver Broncos Baltimore Ravens Green Bay Packers Kansas City Chiefs Los Angeles Rams Pittsburgh Steelers N.Y. Giants Tampa Bay Buccaneers CONFERENCE CHAMPI New England Patriots Pittsburgh Steelers Denver Broncos	IONSHIPS	SINCE 1	994	1
New England Patriots Denver Broncos Baltimore Ravens Green Bay Packers Kansas City Chiefs Los Angeles Rams Pittsburgh Steelers Tampa Bay Buccaneers CONFERENCE CHAMPI New England Patriots Pittsburgh Steelers	IONSHIPS	SINCE 1	994	1
New England Patriots Denver Broncos Baltimore Ravens Green Bay Packers Kansas City Chiefs Los Angeles Rams Pittsburgh Steelers N.Y. Giants Tampa Bay Buccaneers CONFERENCE CHAMP! New England Patriots Pittsburgh Steelers Denver Broncos Los Angeles Rams	ONSHIPS	SINCE 1	994	1
New England Patriots Denver Broncos Baltimore Ravens Green Bay Packers Kansas City Chiefs Los Angeles Rams Pittsburgh Steelers N.Y. Giants Tampa Bay Buccaneers ONFERENCE CHAMPI New England Patriots Pittsburgh Steelers Denver Broncos	ONSHIPS HIPS SING	SINCE 1	994	
New England Patriots Denver Broncos Baltimore Ravens Green Bay Packers Kansas City Chiefs Los Angeles Rams Pittsburgh Steelers N.Y. Giants Tampa Bay Buccaneers CONFERENCE CHAMPI New England Patriots Pittsburgh Steelers Denver Broncos Los Angeles Rams	ONSHIPS	SINCE 1	994	
New England Patriots Denver Broncos	ONSHIPS HIPS SINC	SINCE 1	994	1
New England Patriots Denver Broncos	ONSHIPS HIPS SINC	SINCE 1	994	
New England Patriots Denver Broncos	ONSHIPS HIPS SINC	SINCE 1	994	
New England Patriots Denver Broncos	IONSHIPS THIPS SINC	SINCE 1	994	
New England Patriots Denver Broncos	IONSHIPS HIPS SINC	SINCE 1	994	
New England Patriots Denver Broncos	ONSHIPS HIPS SINC	SINCE 1	994	1
New England Patriots Denver Broncos	IONSHIPS THIPS SINC	SINCE 1	994	
New England Patriots Denver Broncos	IONSHIPS THIPS SINC	SINCE 1	994	
New England Patriots Denver Broncos	IONSHIPS THIPS SINCE	SINCE 1	994	3 2 2 2
New England Patriots Denver Broncos Baltimore Ravens Green Bay Packers Kansas City Chiefs Los Angeles Rams Pittsburgh Steelers N.Y. Giants Tampa Bay Buccaneers CONFERENCE CHAMPI New England Patriots Pittsburgh Steelers Denver Broncos Los Angeles Rams IVISION CHAMPIONS New England Patriots Green Bay Packers Pittsburgh Steelers Kansas City Chiefs LAYOFF VICTORIES S New England Patriots Green Bay Packers Pittsburgh Steelers San Francisco LAYOFF VICTORIES A Rooney Family, Pittsburgl	IONSHIPS SINCE 1994 LL TIME n (1933-pres	SINCE 1 CE 1994 ent)	994	3 2 2 2 2 2 2 2 2 2 2 2 2 2 2 2 2 2 2 2
New England Patriots Denver Broncos	INCE 1994 LL TIME In (1933-pres	SINCE 1	994	
New England Patriots Denver Broncos Baltimore Ravens Green Bay Packers Kansas City Chiefs Los Angeles Rams Pittsburgh Steelers N.Y. Giants Tampa Bay Buccaneers CONFERENCE CHAMPI New England Patriots Pittsburgh Steelers Denver Broncos Los Angeles Rams IVISION CHAMPIONS New England Patriots Green Bay Packers Pittsburgh Steelers Kansas City Chiefs LAYOFF VICTORIES S New England Patriots Green Bay Packers Pittsburgh Steelers San Francisco LAYOFF VICTORIES A Rooney Family, Pittsburgl	INCE 1994 LL TIME In (1933-pres	SINCE 1	994	3 2 2 2 3 3 3 3 3 3
New England Patriots Denver Broncos	INCE 1994 LL TIME In (1933-pres present) INCE 194	SINCE 1 EE 1994 ent)	994	3 2 2 2 3 3 3 3 3 3
New England Patriots Denver Broncos	INCE 1994 LL TIME In (1933-pres present) INCE SINCE	SINCE 1 CE 1994 ent) (1994-pre	994 sent)	1
New England Patriots Denver Broncos	INCE 1994 LL TIME In (1933-pres present) INCE SINCE	SINCE 1 EE 1994 ent)	994 sent)	
New England Patriots Denver Broncos	INCE 1994 LL TIME In (1933-pres present)nd Patriots	SINCE 1 CE 1994 ent)	994 sent)	
New England Patriots Denver Broncos Baltimore Ravens Green Bay Packers Kansas City Chiefs Los Angeles Rams Pittsburgh Steelers N.Y. Giants Tampa Bay Buccaneers PONFERENCE CHAMPI New England Patriots Denver Broncos Los Angeles Rams Pittsburgh Steelers Pittsburgh Steelers Pittsburgh Steelers New England Patriots Green Bay Packers Pittsburgh Steelers LAYOFF VICTORIES S. New England Patriots Green Bay Packers Pittsburgh Steelers LAYOFF VICTORIES A. Rooney Family, Pittsburgh Green Bay Packers (1919- Robert Kraft, New England Patriots LAYOFF GAMES PLAY New England Patriots Green Bay Packers Pittsburgh Steelers LAYOFF GAMES PLAY New England Patriots Green Bay Packers Green Bay Packers	INCE 1994 LL TIME n (1933-pres present) nd Patriots	SINCE 1 CE 1994 ent)	994 	
New England Patriots Denver Broncos Baltimore Ravens Green Bay Packers Kansas City Chiefs Los Angeles Rams Pittsburgh Steelers Tampa Bay Buccaneers CONFERENCE CHAMPI New England Patriots Denver Broncos Los Angeles Rams Pittsburgh Steelers Denver Broncos Los Angeles Rams IVISION CHAMPIONS New England Patriots Green Bay Packers LAYOFF VICTORIES S. New England Patriots San Francisco LAYOFF VICTORIES A. Rooney Family, Pittsburgh Green Bay Packers (1919-Robert Kraft, New England Patriots LAYOFF GAMES PLAY New England Patriots LAYOFF GAMES PLAY New England Patriots LAYOFF GAMES PLAY New England Patriots Green Bay Packers	INCE 1994 LL TIME n (1933-pres present) nd Patriots	SINCE 1 CE 1994 ent)	994 	
New England Patriots Denver Broncos Baltimore Ravens Green Bay Packers Kansas City Chiefs Los Angeles Rams Pittsburgh Steelers N.Y. Giants Tampa Bay Buccaneers PONFERENCE CHAMPI New England Patriots Denver Broncos Los Angeles Rams Pittsburgh Steelers Pittsburgh Steelers Pittsburgh Steelers New England Patriots Green Bay Packers Pittsburgh Steelers LAYOFF VICTORIES S. New England Patriots Green Bay Packers Pittsburgh Steelers LAYOFF VICTORIES A. Rooney Family, Pittsburgh Green Bay Packers (1919- Robert Kraft, New England Patriots LAYOFF GAMES PLAY New England Patriots Green Bay Packers Pittsburgh Steelers LAYOFF GAMES PLAY New England Patriots Green Bay Packers Green Bay Packers	INCE 1994 LL TIME In (1933-pres present) INCE SINCE	SINCE 1 CE 1994 ent)	994 	
New England Patriots Denver Broncos	INCE 1994 LL TIME In (1933-pres present) INCE SINCE	ent)(1994-pre	994 sent)	
New England Patriots Denver Broncos	INCE 1994 LL TIME In (1933-pres IPPRESENT) INCE 1994	SINCE 1 EE 1994 ent) (1994-pre	994 sent)	
New England Patriots Denver Broncos	INCE 1994 LL TIME In (1933-pres present) INCE 1994	SINCE 1 EE 1994 ent)	994 sent)	

DYNASTY VS. DYNASTY

Of all the great teams throughout the Super Bowl era, the New England Patriots and the San Francisco 49ers have set a standard of extended excellence above all of the others.

49ERS (1981-98)		PATRIOTS (2001-2019)
5	Super Bowl Appearances	9
5	Super Bowl Titles	6
10 in 18 years	Conference Title Games .	13 in 19 years
22-11 (.667)	Playoff Record	30-11 (.732)
13	Division Titles	17
16	Playoff Seasons	17
207-72-1 (.741)	Regular Season Record	232-72 (.763)
108	Pro Bowl Selections	94
21 in 18 years	Home Playoff Games	24 in 19 years
13 in 18 years	First-Round Byes	13 in 19 years
4 in 18 years	Playoff One-and-Dones	3 in 19 years
122 (1990-99)	Most Wins in a Decade	141 (2010-19)

	Pre-Kraft	Pre-Kraft	Kraft Era
	1960-93	1989-93	1994-23
Overall Record	225-276-9	19-61	351-173
Winning Pct.	.450	.238	.670
Super Bowl Titles	0	0	6
Conference Titles	1	0	10
Division Titles	3	0	19
Playoff Seasons	6	0	22
Playoff Record	4-6		33-16
Home Playoff Games	1	0	27
Home Playoff Record	O-1		23-4

WHAT TO KNOW

Robert Kraft has 33 career postseason wins as an owner, third most in NFL history behind the Rooney Family in Pittsburgh (36) and the Green Bay Packers (36). Kraft needs three postseason wins to match the Rooney family and the Green Bay Packers for the most postseason wins in NFL history.

500TH GAME FOR KRAFT

The game at Pittsburgh (9/18/22) was the 500th game of the Robert Kraft era. Kraft is the most successful owner since he purchased the team in 1994 in terms of Super Bowl wins (6), overall wins (351), division titles (19), winning percentage (.670), playoff wins (33) and playoff seasons (22).





TEN CONFERENCE TITLES

Robert Kraft's 10 conference crowns are more than any other owner in the Super Bowl Era (since 1966).

MOST CONFERENCE CHAMPIONSHIPS BY AN OWNER IN SUPER BOWL ERA

Owner Robert Kraft	<i>TEAM</i> New England	# 10	SEASONS 1996, 2001, 2003, 2004, 2007	SUPER BOWL APPEARANCES XXXI, XXXVI, XXXVIII, XXXIX,
Det Decide :	D		2011, 2014, 2016, 2017, 2018	XLII, XLVI, XLIX, LI, LII, LIII
Pat Bowlen	Denver	/	1986, 1987, 1989, 1997, 1998,	XXI, XXII, XXIV, XXXII,
			2013, 2015	XXXIII, XLVIII, 50
Jack Kent Cooke	Washington	5	1972, 1982, 1983, 1987, 1991	VII, XVII, XVIII, XXII, XXVI
Al Davis	Oakland/L.A. Raiders	5	1967, 1976, 1980, 1983, 2002	II, XI, XV, XVIII, XXXVII
Eddie DeBartolo	San Francisco	5	1981, 1984, 1988, 1989, 1994	XVI, XIX, XXIII, XXIV, XXIX
Clint Murchison	Dallas	5	1970, 1971, 1975, 1977, 1978	V, VI, X, XII, XIII
Packers Stockholders	Green Bay	5	1966, 1967, 1996, 1997, 2010	I, II, XXXI, XXXII, XLV
Joe Robbie	Miami	5	1971, 1972, 1973, 1982, 1984	VI, VII, VIII, XVII, XIX

A WINNING TRADITION I

Robert Kraft won his 300th game overall as owner of the New England Patriots against Miami on Sept. 30, 2018. Kraft reached the milestone in his 25th NFL season and in his 432nd game, the fastest an owner has reached the mark. Al Davis of the Raiders accomplished the feat in 495 games (31 seasons) while Pat Bowlen of Denver reached 300 career wins in 501 games (30 seasons).

A WINNING TRADITION II

Kraft's winning percentage with the Patriots (.670) since taking over the team in 1994 is the highest among all owners/ownership groups with at least 200 wins (regular and postseason) with one team. He is one of just four owners with at least 200 wins and a winning percentage over .600.

Owner	Team	Years	Winning Pct.
Robert Kraft	Patriots	1994-present	.670
Eddie DeBartolo, Jr.	49ers	1977-1999	.636
Clint Murchison, Jr.	Cowboys	1960-1983	.634
Joe Robbie	Dolphins	1966-1989	.609
Pat Bowlen	Broncos	1984-2018	.596

ALL-TIME POSTSEASON WINS

Robert Kraft has 33 career postseason wins, which are the third-most in NFL history.

OWNERSHIP	YEARS	WINS
The Rooney Family, Pittsburgh (1933-present)	90	36
Green Bay Packers (1919-present)	104	36
Robert Kraft, New England (1994-present)	29	33
The Mara Family, N.Y. Giants (1925-present)	98	25
Eddie DeBartolo, Jr., San Francisco (1977-1999).	23	22
Al Davis, Oakland/Los Angeles (1972-2011)	40	21
Pat Bowlen, Denver (1984-2018)	35	21

KRAFT PASSES OTHER OWNERS

The Patriots have 351 wins overall under Robert Kraft. He has produced more victories than every other Patriots owner combined. Under Kraft, the Patriots are 351-173 overall since he purchased the team in 1994. Kraft's predecessors in the owner's office went 225-276-9 in the 34 years prior to his purchase of the team.

CONTINUITY BREEDS SUCCESS

New England is the first team in NFL history to win six Super Bowls with the same owner (Robert Kraft), head coach (Bill Belichick) and quarterback (Tom Brady).

PATRIOTS IN THE PLAYOFFS

The Patriots have qualified for the playoffs 28 times in their 63-year history. Twenty-two of those playoff berths have come in the 29 seasons since Robert Kraft purchased the team in 1994, a dramatic contrast to the six total playoff berths the team earned in its first 34 years of existence. The Patriots have won 22 division crowns.

PATRIOTS PLAYOFF SEASONS (28)

Year	How Qualified	Seed	Rec.	Result
2021	Wild Card	6	0-1	Wild Card Round
2019	Division Champions	3	0-1	Wild Card Round
2018	Division Champions	2	3-0	Super Bowl Champions
2017	Division Champions	1	2-1	AFC Champions
2016	Division Champions	1	3-0	Super Bowl Champions
2015	Division Champions	2	1-1	AFC Championship Game
2014	Division Champions	1	3-0	Super Bowl Champions
2013	Division Champions	2	1-1	AFC Championship Game
2012	Division Champions	2	1-1	AFC Championship Game
2011	Division Champions	1	2-1	AFC Champions
2010	Division Champions	1	0-1	AFC Divisional Round
2009	Division Champions	3	0-1	Wild Card Round
2007	Division Champions	1	2-1	AFC Champions
2006	Division Champions	4	2-1	AFC Championship Game
2005	Division Champions	4	1-1	AFC Divisional Round
2004	Division Champions	2	3-0	Super Bowl Champions
2003	Division Champions	1	3-0	Super Bowl Champions
2001	Division Champions	2	3-0	Super Bowl Champions
1998	Wild Card	6	0-1	Wild Card Round
1997	Division Champions	3	1-1	AFC Divisional Round
1996	Division Champions	2	2-1	AFC Champions
1994	Wild Card	5	0-1	Wild Card Round
1986	Division Champions	3	0-1	AFC Divisional Round
1985	Wild Card	5	3-1	AFC Champions
1982*	16-Team Format	7	0-1	First Round
1978	Division Champions	2	0-1	AFC Divisional Round
1976	Wild Card	4	0-1	AFC Divisional Round
1963	Division Champions		1-1	AFL Championship Game

*-Strike Year | **Bold indicates Kraft era**

37-22 Record

Now England

A MODEL OF CONSISTENCY

Since Kraft took ownership of the team in 1994, the Patriots have had just three head coaches - Bill Parcells (1994-96), Pete Carroll (1997-99) and current head coach Bill Belichick (2000-present). The only team with fewer head coaches since 1994 is the Pittsburgh Steelers, who have had two: Bill Cowher (1992-2006) and Mike Tomlin (2007-present).

FEWEST HEAD COACHES SINCE 1994

Pittsburgh	2
New England	3
Baltimore Ravens*	3
NFL average	8.3

AFC EAST HEAD COACHES SINCE 1994

New England	
Buffalo	11
N.Y. Jets	10
Miami	13

*Since 1996



WINNINGEST MEN'S PRO SPORTS TEAMS SINCE 1994

PATRIOTS ARE WINNINGEST MEN'S PRO SPORTS FRANCHISE SINCE 1994

Since the 1994 season, the Patriots have won 66.9 percent of their regular season games (318-157), which is the highest winning percentage in men's major American professional sports over that period. Since 1994, there have been 148 franchises that have fielded teams in the five major American sports leagues (NFL, MLB, NBA, NHL and MLS) and completed more than two full seasons of competition. On the women's side the Toronto Six (29-5-3) and the Boston Pride (90-29-10) of the PHF hold the two highest winning percentages of all women's professional sports teams.

HIGHEST WINNING PERCENTAGE IN MEN'S MAJOR AMERICAN PROFESSIONAL SPORTS, 1994-PRESENT

(Regular Season - Includes National Football League, Major League Baseball, National Basketball Association, National Hockey League and Major League Soccer)

Records updated through games completed on November 6, 2023

Rk	Records since 1994		w	L	T/OTL	PCT.
1	New England Patriots	NFL	318	157	0	0.669
2	San Antonio Spurs	NBA	1494	823	0	0.645
3	Vegas Golden Knights	NHL	307	169	2	0.644
4	Pittsburgh Steelers	NFL	297	174	3	0.630
5	Green Bay Packers	NFL	270	152	41	0.627
6	Los Angeles FC	MLS	93	53	46	0.604
7	Detroit Red Wings	NHL	1168	730	305	0.599
8	Boston Bruins	NHL	1157	742	310	0.594
9	Colorado Avalanche/Quebec Nordiques	NHL	2666	1869	0	0.588
10	Dallas Stars	NHL	1145	766	296	0.586
11	Utah Jazz	NBA	1242	867	263	0.579
12	Pittsburgh Penguins	NHL	1348	976	0	0.580
13	New York Yankees	MLB	1147	798	260	0.579
14	St. Louis Blues	NHL	1133	786	295	0.578
15	Seattle Sounders FC	MLS	225	150	115	0.577
16	Kansas City Chiefs	NFL	1125	794	280	0.575
17	New Jersey Devils	NHL	273	202	2	0.574
18	Washington Capitals	NHL	271	204	1	0.570
19	Indianapolis Colts	NFL	121	85	62	0.567
20	Los Angeles Lakers	NBA	1105	800	293	0.569
21	Atlanta Braves	MLB	1315	1001	0	0.568
22	Oklahoma City/Seattle Thunder	NBA	1167	939	266	0.548
23	Miami Heat	NBA	1316	1010	0	0.566
24	Baltimore Ravens	NFL	1073	788	327	0.565
25	Philadelphia Flyers	NHL	250	192	1	0.565
26	Philadelphia Eagles	NFL	266	206	2	0.563
27	Nashville Predators	NHL	46	32	47	0.556
28	Los Angeles Dodgers	MLB	964	708	228	0.567
29	Minnesota Wild	NHL	944	717	239	0.560
30	Dallas Cowboys	NFL	264	210	0	0.557
31	Nashville FC	MLS	2615	2077	0	0.557
32	New York City FC	MLS	2527	2008	2	0.557
33	Seattle Seahawks	NFL	1290	1040	14	0.553
34	Atlanta United FC	MLS	1068	840	294	0.552
35	Dallas Mavericks	NBA	269	219	12	0.550
36	Toronto Maple Leafs	NHL	1285	1053	0	0.550
37	New York Rangers	NHL	1069	856	284	0.548
38	Denver Broncos	NFL	259	214	1	0.547
39	Minnesota Vikings	NFL	382	301	180	0.547
40	Houston Rockets	NBA	83	74	47	0.522
41	Boston Red Sox	MLB	2553	2139	0	0.544
42	Los Angeles Galaxy	MLS	257	213	14	0.545
43	Indiana Pacers	NBA	1263	1069	12	0.541
44	Vancouver Canucks	NHL	1254	1063	0	0.541
45	St. Louis Cardinals	MLB	2530	2157	0	0.540
46	Carolina Hurricanes/Hartford Whalers	NHL	1041	865	288	0.540
47	Anaheim Ducks	NHL	1032	880	297	0.534
48	Phoenix Suns	NBA	1244	1087	0	0.534
49	Montreal Canadiens	NHL	2422	2114	0	0.534
50	San Jose Sharks	NHL	1012	870	294	0.533
	· · · · · · · · · · · · · · · · · · ·					

NOTES: This analysis uses NFL rules when calculating winning percentage, counting ties as a half-win and a half-loss. For NHL teams, overtime losses (OTL) and ties from 2001-2004 (the NHL abolished ties in 2005-2006 and instituted a shootout system) are counted as ties when calculating winning percentage.

HIGHEST WINNING PERCENTAGE AMONG BOSTON-AREA MAJOR PROFESSIONAL SPORTS TEAMS, 1994-PRESENT

(Rankings listed below are each team's overall ranking among the 148 men's major American pro sports teams that have completed more than two full seasons of competition)

Records updated through games completed on November 6, 2023

Rank	Team	Lg.	w	L	T/OTL	Pct.
1	New England Patriots	NFL	318	156	0	0.669
8	Boston Bruins	NHL	1157	742	309	0.594
40	Boston Red Sox	MLB	2553	2139	0	0.544
57	Boston Celtics	NBA	1235	1104	0	0.528
92	New England Revolution	MLS	339	353	198	0.492



PATRIOTS POINTS OF INTEREST 2023

PATRIOTS

- The New England Patriots are tied with the Pittsburgh Steelers for the most Super Bowl wins in NFL history with six.
- The Patriots have played in 11 Super Bowls, the most by any team in NFL history. Dallas, Denver and Pittsburgh have played in eight.
- The New England Patriots have 37 postseason victories, the most in NFL history. Dallas, Pittsburgh, Green Bay and San Francisco are second with 36 playoff wins all-time.
- The Patriots are third in NFL history with 15 Conference Championship Game appearances, behind San Francisco (18) and the Pittsburgh (16).
- The New England Patriots have earned seven No. 1 seeds, trailing only San Francisco (9) and Denver (8) since playoff seeding began in 1975.
- The Patriots have earned a first-round playoff bye an NFL-best 14 times since 1990. Pittsburgh and San Francisco are second with nine byes since 1990. New England is the only team in NFL history with nine straight first-round byes (2010-18).
- The Patriots have played in 59 postseason games, tied with San Francisco for the fourth-most in NFL history behind Dallas (66), Pittsburgh (63) and Green Bay (61).
- The Patriots are second with 13 seasons of 12 wins since 1970, behind San Francisco's 14 seasons with 12 victories.
- New England has won 13 games in a single season seven times in franchise history. Only San Francisco has more 13-win seasons with 10
- The New England Patriots have won 14 or more games in a season five times, most in NFL history. San Francisco is second with four 14-win seasons.
- New England has 28 undefeated months since 2000, most in the NFL over that span. Green Bay is second with 21 undefeated months during that time.
- The Patriots have 35 winning seasons since 1970, second all-time behind Pittsburgh's 39.



- The Patriots have 576 total victories, the fourth-most wins since their inception in 1960, behind the 591 wins by Dallas and Pittsburgh and the 578 by Green Bay.
- New England (1,034) played their 1,000th game in franchise history (regular season and playoffs combined) against Cleveland on Nov. 14, 2021, and became the first original AFL team to play in 1,000 games.
- The Patriots ended a 10-year streak of finishing in the top 10 for fewest points allowed (2012-2021) after finishing 11th in 2022 with 20.4 points allowed. The Patriots and Tampa Bay (1996-2005) are the last two teams to reach 10 straight seasons in the top 10 for fewest points allowed.
- The Patriots have finished with a positive turnover ratio for 17 straight seasons (2006-22), the longest streak since the 1970 merger. Seattle is second with 12 straight seasons with a positive turnover ratio.



PATRIOTS 2023 TEAM NOTES

2023 TEAM NOTES



2023 TEAM CAPTAINS WERE ELECTED BY TEAMMATES

C David Andrews, TE Hunter Henry and QB Mac Jones

LB Ja'Whaun Bentley and DL Deatrich Wise Jr.

SPECIAL TEAMS

WR Matthew Slater

Slater was chosen as a captain for the 13th consecutive season. Andrews is a captain for the seventh straight year. Bentley is a captain for the third time overall and second straight year after also serving as a captain in 2020. Jones and Wise are captains for the second straight year and Henry is a captain for the first time.

DIFFERENT POSITIONS

The Patriots have 10 players on the roster that have played different positions in during their career.

CHRIS BOARD - Began his college career as a safety before moving to linebacker as a junior.

MARCUS JONES - Played defensive back and wide receiver in col-

MIKE ONWENU – Began his collegiate career as a defensive lineman before switching to offensive line following his freshman season.

ATONIO MAFI - Played defensive tackle in college before moving to the offensive line during his junior year.

MARTE MAPU - Played both linebacker and safety in college.

TY MONTGOMERY II - Played both wide receiver and running back during his college career at Stanford.

JABRILL PEPPERS - Played wide receiver, running back and defensive back in college.

BRENDEN SCHOOLER - Played defensive back and wide receiver in college.

TYRONE WHEATLEY JR. - Played tight end during his collegiate years and did not switch to the offensive line until the spring of 2021 during his stint in the Spring League.

KEION WHITE - Played tight end as a redshirt at Old Dominion in 2018 before moving to defensive end in 2019.

GONE AND BACK

29 players have had at least two stints with New England since 2000 (on the active roster with the Patriots for at least one game in each stint; on the active roster with another team for at least one game in between). The Patriots current roster has two such players returning for at least a second stint on the 53-man roster: OL Trent Brown and CB J.C. Jackson. LB Calvin Munson is on the practice squad but was elevated to the active roster for the first two games of the 2023 season. In addition, the Patriots have one current player that originally signed with New England but went to other teams before playing in their first game. OL Calvin Anderson signed with the Patriots as a rookie agent in 2019 but did not go to camp with the Patriots that summer. OL Conor McDermott, who is on the practice squad, was originally drafted by New England but was released at the end of training camp and spent time with the Jets and Bills before returning last season.

PLAYERS WITH MULTIPLE STINTS IN NEW ENGLAND

Player	Years
Tully Banta-Cain	2003-06, 2009-10
Caleb Benenoch	2019, 2020
Martelllus Bennett	2016, 2017
LeGarrette Blount	2013, 2014-16
Brandon Bolden	2012-17, 2019-21
Deion Branch	2002-05, 2010-12
Chad Brown	2005, 2007
Trent Brown	2018, 2021-23
Marcus Cannon	2011-19, 2022
Andre Carter	
Patrick Chung	2009-12, 2014-19
Thomas Clayton	2010, 2010
Michael Cloud	
Jamie Collins Sr	2013-16, 2019, 2021-22
Jonathan Freeny	
Brian Hoyer	2009-11, 2017-18, 2020-22
J.C. Jackson	2018-21, 2023
Ted Karras	2016-19, 2021
Harvey Langi	2017, 2021-22
Steve Maneri	2010, 2014
Calvin Munson	2021, 2022-23
Jordan Richards	2015-17, 2019
Mike Rivera	2012, 2012
Guss Scott	2005, 2006
Donté Stallworth	
Maugaula Tuitele	2000-01, 2002
Kyle Van Noy	2016-19, 2021
Ken Walter	2001-03, 2006
Ben Watson	2004-09, 2019



KEEPING UP WITH THE JONES'

The Patriots have four players with the last name Jones, with QB Mac Jones, DB Jonathan Jones, DB Jack Jones and DB Marcus Jones. It is the second time in team history that the team has had four players with the same last name. In 2000, the Patriots had four players with the last name Johnson, with LB Ted Johnson, LB Olrick Johnson, P Lee Johnson and NT Garrett Johnson.

28 ROOKIES IN STARTING LINEUP

Three 2023 draft picks were in the starting lineup on opening day in 2023 with first-round pick CB Christian Gonzalez starting at corner-back, fourth-round pick OL Sidy Sow starting at right guard and fifth-round pick OL Atonio Mafi starting at left guard. Twenty-eight rookies have now started on opening day under Bill Belichick. Gonzalez, Sow and Mafi join five current Patriots to start as a rookie on opening day - Cole Strange (2022), Mac Jones (2021), Mike Onwenu (2020), Ja'Whaun Bentley (2018), David Andrews (2015).

ROOKIES IN THE OPENING DAY STARTING LINEUP UNDER BILL BELICHICK WITH THE PATRIOTS

2023 - CB Christian Gonzalez (first-round), OL Sidy Sow (fourth-round) and OL Atonio Mafi (fifth-round)

2022 - OL Cole Strange (first-round)

2021 - QB Mac Jones (first-round)

2020 - OL Mike Onwenu (sixth-round)

2018 – LB Ja'Whaun Bentley (fifth-round)

2016 – OL Joe Thuney (third-round), WR Malcolm Mitchell (fourth-round) and OL Ted Karras (sixth-round)

2015 – DL Malcom Brown (first-round), OL Tre Jackson (fourth-round) and OL David Andrews (rookie free agent)

2013 - WR Kenbrell Thompkins (rookie free agent)

2012 – DL Chandler Jones (first-round) and LB Dont'a Hightower (first-round)

2011 – OL Nate Solder (first-round) and DB Ras-I Dowling (second-round)

2010 - DB Devin McCourty (first-round), TE Rob Gronkowski (second-round)

and TE Aaron Hernandez (fourth-round)

2008 – LB Jerod Mayo (first-round)

2006 – OL Ryan O'Callaghan (fifth-round)

2005 – OL Logan Mankins (first-round)

2004 - DL Vince Wilfork (first-round) and TE Ben Watson (first-round)

2002-TE Daniel Graham (first-round)

2001 - DL Jace Sayler (rookie free agent)

ROOKIES MAKE IMPACT

The Patriots had 11 rookies on the opening day roster. It is the sixth time during Patriots head coach Bill Belichick's 24-year tenure that he has had at least 10 rookies on the opening day roster. CB Christian Gonzalez (first round), DL Keion White (second round), LB Marte Mapu (third round), OL Jake Andrews (fourth round), K Chad Ryland (fourth round), OL Sidy Sow (fourth round), OL Atonio Mafi (fifth round), WR Kayshon Boutte (sixth round), P Bryce Baringer (sixth round), WR Demario Douglas (sixth round) and DB Ameer Speed (sixth round) were all on the opening day roster. DB Isaiah Bolden (seventh round) was on injured reserve prior to the start of the regular season.

THIRD GO-AHEAD TD IN FINAL 15 SECONDS

TE Mike Gesicki's go-ahead touchdown from QB Mac Jones against the Buffalo Bills on Oct. 22, 2023 with 12 seconds to play was the Patriots third go-ahead touchdown in the final 15 seconds in the last 30 seasons. The others were Tom Brady to Kenbrell Thompkins with five seconds to play in a 30-27 win vs. New Orleans on Oct. 13, 2013, and Drew Bledsoe's 1-yard touchdown pass to TE Ben Coates as time expired in a 25-21 win vs. Buffalo on Nov. 29, 1998.

ROOKIE KICKER AND ROOKIE PUNTER

The Patriots have a rookie kicker and a rookie punter in 2023 after drafting K Chad Ryland in the fourth round and P Bryce Baringer in the sixth round. Since 2000, eight other NFL teams have had a rookie kicker and a rookie punter on the active roster for the season opening game: 2019 – Cleveland Browns, 2015 – Miami Dolphins, 2012 – St. Louis Rams, 2011 – Philadelphia Eagles, 2005 – New York Jets, 2002 – Baltimore Ravens, 2000 – Dallas Cowboys and 2000 – Oakland Raiders. The Patriots are the first team since the 2000 Oakland Raiders to begin the year with a rookie kicker and punter that were selected in the same draft.

ARCHIVED TEAM NOTES

Year	Kicker	Punter
2023 (Patriots)	Chad Ryland (Rd. 5)	Bryce Baringer (Rd. 6)
2019 (Browns)	Austin Selbert (FA)	Jamie Gillian (FA)
2015 (Dolphins)	Andrew Franks (FA)	Matt Darr (FA)
2012 (Rams)	Greg Zuerlein (Rd. 6)	Johnny Hekker (FA)
2011 (Eagles)	Alex Henery (FA)	Chas Henry (FA)
2005 (Jets)	Mike Nugent (Rd. 2)	Ben Graham (FA)
2002 (Ravens)	J.R. Jenkins (FA)	Dave Zastudi (Rd. 4)
2000 (Cowboys)	Tim Seder (FA)	Micah Knorr (FA)
2000 (Oakland)	Sebastian Janikowski (Rd. 1)	Shane Lechler (Rd. 5)

TWO DECADES OF DOMINANCE

The Patriots finished the 2010s with 125 regular season and 16 postseason wins (141 total), the most ever in a single decade.

TEAMS OF THE DECADES

Team	Years	Reg. Season	Postseason	n Total
New England	2010-19	125-35 (.781)	16-7 (.696)	141-42 (.770)
New England	2000-09	112-48 (.700)	14-4 (.778)	126-52 (.708)
Indianapolis	2000-09	115-45 (.719)	9-8 (.529)	124-53 (.701)
San Francisco	1990-99	113-47 (.706)	9-7 (.563)	122-54 (.693)

TRIUMPH IN THE 2000S

The Patriots record of 294-127 (.698) since Bill Belichick became head coach in 2000 is the best in the NFL over that span.

BEST RECORDS SINCE 2000 (INCLUDING POSTSEASON)

(IIIOEODIIIO I OSISEASOII)							
Team	W	L	T	Pct.			
New England	294	127	0	.698			
Pittsburgh	255	147	3	.633			
Green Bay	248	157	2	.612			
Baltimore	242	165	0	.595			
Philadelphia	241	166	2	.592			
Indianapolis	238	167	1	.587			



AFC EAST SUPREMACY

The New England Patriots own a 102-36 (.739) record in regular season AFC East games since the beginning of the 2001 season, compiling the best intra-division record of any team in the NFL.

NFL'S TOP DIVISIONAL RECORDS SINCE 2001

Team	W	L	T	Pct.
New England	102	36	0	.739
Pittsburgh	95	42	1	.692
Green Bay	91	44	2	.672
Indianapolis	89	48	1	.653

AFC EAST DIVISIONAL RECORDS SINCE 2001

Team	W	L	T	Pct.	Div. Titl	es Years
New England	102	36	0	.739	17	2001, 03-07, 09-19
Miami	61	76	0	.445	1	2008
Buffalo	59	78	0	.431	3	2020-22
N.Y. Jets	53	83	0	.390	1	2002

The New England Patriots have won 16 division titles and have 17 playoff berths since realignment in 2002, most in the NFL.

MOST DIVISION TITLES SINCE 2002 REALIGNMENT

	Division Titles	
New England	16	17
Green Bay	12	15
Indianapolis	9	14
Seattle	9	15
Pittsburgh	9	13
Kansas City	9	12
Philadelphia		

54 SACKS IN 2022 TIED FOR THIRD

The Patriots finished tied with Dallas for third in the NFL in 2022 with 54 sacks, behind Philadelphia (70) and Kansas City (55). The 54 sacks are the most under Bill Belichick, besting the 49 sacks by the 2015 team. It is the fifth-most sacks in a season in team history.

MOST SACKS IN NEW ENGLAND HISTORY

<u>Sacks</u>	<u>Year</u>
66	1963
58	1977
57	1979
55	1984
54	2022
51	1985

JUDON AND UCHE EACH RECORD 3 SACKS

LB Matthew Judon and LB Josh Uche each recorded three sacks vs. Indianapolis (11/6/22). It is the second time in team history that the Patriots had two players reach three sacks in a game. Don Blackmon and Andre Tippett each had a three-sack game on Sept. 9, 1985 vs. Green Bay. It was the first game in the NFL with a pair of teammates with at least three sacks since Aaron Donald and Troy Reeder in Week 5 of the 2020 season with the Los Angeles Rams.

MOST DIVISION TITLES IN A DECADE

The New England Patriots won 10 division titles in the 2010s, the most ever by a team in a single decade. The Patriots also won 11 straight division crowns overall from 2009-19, an NFL record.

MOST DIVISION TITLES IN A DECADE

Team	Decade	Division Titles
New England	2010-19	10
Minnesota	1970-79	8
New England	2000-09	7
San Francisco	1980-89	7
Dallas	1970-79	7
L.A. Rams	1970-79	7
Pittsburgh	1970-79	7
3		7

ALL-TIME WINNING SEASONS

The Patriots have 35 seasons since the 1970 merger in which the team has finished above .500, second only to the Pittsburgh Steelers (39). New England also had 19 consecutive winning seasons from 2001-19, the second longest streak in NFL history.

MOST WINNING SEASONS SINCE THE 1970 MERGER

Team	Seasons
Pittsburgh	39
New England	35
Dallas	35
Miami	33
Minnesota	32
Kansas City	30
Denver	29
San Francisco	29
	Pittsburgh

MOST WINNING SEASONS SINCE 2001

Team	Seasons
New England	20
Pittsburgh	17
Green Bay	16
Seattle	16
Indianapolis	15
Philadelphia	15
Baltimore	15
Kansas City	14

MOST CONSECUTIVE SEASONS AT .500

MOST CONSECUTIVE SEASONS WITH A .500 RECORD OR BETTER

Team	Seasons	Consecutive Seasons
Dallas	1965-85	21
New England	2001-19	19
Pittsburgh	2004-present	19
Cleveland	1957-73	17

SEVEN DEFENSIVE TDS; A TEAM RECORD

The Patriots scored on defense seven times in 2022, the most in the NFL and the most in team history. The Patriots eight non-offensive touchdowns led the NFL in 2022 (including DB Marcus Jones' punt return for a TD).

PATRIOTS DEFENSIVE TOUCHDOWNS IN 2022

- DB Jack Jones returned an interception 40 yards for a touchdown at Green Bay on Oct. 2.
- S Kyle Dugger returned a fumble 59 yards for a touchdown vs. Detroit on Oct 9
- CB Jonathan Jones returned an interception 17 yards for a touchdown vs. Indianapolis on Nov. 6.
- LB Raekwon McMillan returned a fumble 23 yards for a touchdown at Arizona on Dec. 12.
- S Kyle Dugger returned and interception 13-yard yards for a touchdown at Las Vegas on Dec. 18.
- DB Marcus Jones returned an interception 69 yards for a touchdown vs. Cincinnati on Dec. 24.
- S Kyle Dugger returned an interception 39 yards for a touchdown vs. Miami on Jan. 1.

PATRIOTS CORRAL COLTS WITH 9 SACKS

The Patriots defense generated a season-high nine sacks vs. Indianapolis on Nov. 6, 2022, tied for the most under Bill Belichick. It is also tied for the second-most sacks in team history.

MOST PATRIOTS SACKS IN BELICHICK ERA

<u>Date</u>	Opponent	Sacks
11/06/22	vs. Indianapolis	9
11/04/01	at Atlanta	9
09/14/03	at Philadelphia	8
09/20/15	at Buffalo	8
12/17/05	vs. Tampa Bay	7
09/15/19	at Miami	7
11/26/17	vs. Miami	7
12/30/12	vs. Miami	7
12/23/07	vs. Miami	7

MOST SACKS IN TEAM HISTORY

ß

17 STRAIGHT 10-WIN SEASONS

New England reached at least 10 regular season wins for 17 consecutive seasons (2003-19), most in the NFL since the 1970 merger.

MOST CONSECUTIVE 10-WIN SEASONS

MOST SCHOLOSTIVE IS WIN SEASONS			
Team	Years	Consec. Seasons w/10+ Wins	
New England	2003-19	17	
San Francisco	1983-18	16	
Indianapolis	2002-10	9	
Kansas City	2015-22	8	
Dallas	1975-81	7	

15 WINNING STREAKS OF 6 OR MORE

The Patriots won their seventh game in a row at Buffalo (12/6/21) and now have 15 winning streaks of six or more games in a season since 2001, the most in the NFL.

Team	Winning Streaks of at least 6 games
New England	15
Green Bay	8
Indianapolis	7
New Orleans	7
Philadelphia	7
Kansas City	6
Pittsburgh	6

MOST 11-WIN SEASONS

The Patriots have won 11 games 21 times in team history, including an NFL record 10 consecutive seasons from 2010-19.

MOST 11-WIN SEASONS SINCE 1970 MERGER

Team	11+ Win Seasons
New Englan	d21
Dallas	19
Pittsburgh	18
San Francisc	:o17
Denver	15

TEN STRAIGHT 11-WIN SEASONS

MOST CONSECUTIVE 11-WIN SEASONS

Team	Years	Consec. Seasons w/11+ Wins
New England	2010-19 .	10
Indianapolis	2003-09	7
Dallas	1976-81.	6
Kansas City	2018-22.	5
San Francisco	1994-98.	5
Dallas	1991-95.	5
Philadelphia	2000-04	5

SEASONS WITH A DOZEN W'S

The Patriots have 13 seasons of 12 or more wins since 1970, including an NFL-record of eight straight 12-win seasons from 2010-17.

MOST 12-WIN SEASONS SINCE 1970 MERGER

E WIII OLAGOING C	MITOL 1570 IVIL
Team	12+ Win Seasons
San Francisco	15
Dallas	14
New England	13
Denver	11
Pittsburgh	11



FLOATING ABOVE .500

Since 2001, the New England Patriots have held a record below .500 for only 45 weeks, fewest in the NFL over that span.

FEWEST WEEKS UNDER .500 SINCE 2001

Team	Weeks Under .500
New England	45
Baltimore	69
Pittsburgh	80
Green Bay	87
-	102

MOST WINS AMONG ORIGINAL AFL TEAMS

The Patriots have the most overall wins among the original eight AFL teams.

OVERALL VICTORY TOTAL OF ORIGINAL AFL TEAMS (INCLUDING PLAYOFFS)

Team	W	L	T
New England	576	449	9
Kansas City	548	456	12
Denver	526	480	10
Las Vegas	526	483	11
L.A. Chargers	494	500	11
Tennessee	490	518	6
Buffalo	485	519	8
N.Y. Jets	437	554	8

FOURTH IN WINS SINCE 1960

Since the Patriots franchise began play in 1960, they have the fourth-most wins overall with 576 total wins.

MOST WINS IN PRO FOOTBALL SINCE 1960 (INCLUDING PLAYOFFS)

Team	W	L	T
Dallas Cowboys	591	441	6
Pittsburgh Steelers	591	432	11
Green Bay Packers	578	435	15
New England Patriots	576	449	9

NFL'S BEST AT HOME

Since Gillette Stadium opened in 2002, the Patriots own the NFL's best home record. The Patriots hold a 135-39 (.776) record at home in regular season games and a 154-43 (.782) record including playoffs. The Patriots are an NFL-best 198-67 at home since 1994, the year Robert Kraft purchased the team.

BEST HOME RECORDS SINCE 2002

(INCLUDING PLAYOFFS)

Team	W	L	T	Pct
New England	154	43	0	.782
Green Bay	130	55	2	.701
Pittsburgh	129	55	2	.699
Seattle	127	58	0	.686
Baltimore	126	53	0	.704

PATRIOTS EARN 15TH STRAIGHT VICTORY OVER JETS

The Patriots secured their 15th straight win over the New York Jets with a 15-10 victory on Sept. 24, 2023. It is tied for the longest winning streak over an opponent in team history.

PATRIOTS LONGEST WINNING STREAKS

Win Streak	Opponent	Date Begun	Date Ended
15	New York Jets	11/27/16	current
15	Buffalo Bills	12/27/03	12/26/10
11	Buffalo Bills	01/02/83	12/20/87
10	San Diego Charge	rs 12/02/73	10/14/01

LONGEST CURRENT NFL WINNING STREAKS

<u>Team</u>	Opponent	Win Streak
New England Patriots	New York Jets	15
Green Bay Packers	Chicago Bears	9
San Francisco 49ers	L.A. Rams	9

LONGEST NFL WINNING STREAKS OVER A SINGLE OPPONENT

<u>Team</u>	Opponent	Win Streak (Dates)
Miami Dolphins	Buffalo Bills	20 (1970-79)
San Francisco 49ers	St. Louis Rams	17 (1990-98)
Kansas City Chiefs	Denver Broncos	16 (2015-23))
Washington	Detroit Lions	16 (1968-97)
New England Patriots	New York Jets	15 (2016-current)
New England Patriots	Buffalo Bills	15 (2003-10)
Green Bay Packers	Chicago Cardinals	15 (1937-46)
Oakland Raiders	Denver Broncos	14 (1965-71)
Miami Dolphins	Indianapolis Colts	14 (1980-87)

SEVEN STRAIGHT SERIES SWEEPS

The Patriots have 23 series sweeps over the New York Jets after a series sweep in 2022, second most in team history to the 27 series sweeps over Buffalo. The Patriots seven straight series sweeps over the Jets are tied for the third-most consecutive series sweeps in NFL history and tied for the most consecutive sweeps by New England over an opponent.

MOST CONSECUTIVE SERIES SWEEPS IN NFL HISTORY

Seasons	Teams	<u>Years</u>
10	Miami over Buffalo	1970-1979
8	San Francisco over the Rams	1991-1998
7	New England over New York Jets	2016-present
7	Kansas City over Denver	2016-2022
7	New England over Buffalo	2004-2010
7	Oakland over Denver	1965-1971

MOST CONSECUTIVE SERIES SWEEPS IN NEW ENGLAND HISTORY

Seasons	Teams	Years
7	New England over New York Jets	2016-present
7	New England over Buffalo	2004-10

MOST SEASON SERIES SWEEPS SINCE 2000

Swe	eps Team
15	New England over Buffalo
14	New England over New York Jets
14	Pittsburgh over Cleveland
13	Minnesota over Detroit
13	Green Bay over Chicago

ROAD WARRIORS

Since the start of the 1994 season when Robert Kraft purchased the team, the Patriots have the best regular season road record in the NFL. New England has finished undefeated on the road twice (2007 and 2016).

BEST ROAD RECORDS SINCE 1994

Team	W	L	T	Pct
New England	143	94	0	.603
Pittsburgh	130	105	1	.553
Philadelphia	123	113	2	.521
Green Bay	121	116	0	.511
New Orleans	121	117	0	.508
Indianapolis	120	116	1	.508

WINNING THE CLOSE ONES

Since 2001, New England owns the NFL's best record (including postseason) in games decided by three points or fewer. New England is 7-2 in those close games in the playoffs.

BEST RECORD IN GAMES DECIDED BY 3 POINTS OR FEWER SINCE 2001 (INCLUDING PLAYOFFS)

Team	W	L	T	Win Pct
New England	48	24	0	.667
Indianapolis	53	36	1	.594
Pittsburgh	53	40	3	.568
Seattle	50	39	1	.561
N.Y. Jets	41	32	0	.562
Tennessee	54	44	0	.551

INTER-CONFERENCE RECORD

The New England Patriots own a 63-27 (.700) record vs. NFC teams since realignment in 2002, the best inter-conference record in the NFL during that time.

NFL'S BEST INTER-CONFERENCE RECORD SINCE 2002

Team	W	L	T	Pct.
New England	63	27	0	.700
Pittsburgh	58	28	2	.670
Baltimore	57	32	0	.640
Kansas Citv	55	34	0	.618

MODEL OF CONSISTENCY

The New England Patriots have had only one head coach since 2000, showing an unparalleled level of stability in the AFC East.

HEAD COACHES IN AFC EAST SINCE 2000

Team	Head Coach		
New England	1		
N.Y. Jets	7		
Buffalo	10		
Miami	11		

DECADES OF VICTORY

The Patriots own nine of the 10 highest winning percentages in any 10 consecutive seasons since 1970.

HIGHEST WINNING PERCENTAGE IN 10 CONSECUTIVE SEASONS (SINCE 1970)

Winning Percentage	Team	Years
.788	Patriots	2003-12
.788	Patriots	2007-16
.781	Patriots	2010-19
.775	Patriots	2004-13
.775	Patriots	2006-15
.769	Patriots	2002-11
.769	Patriots	2008-17
.769	Patriots	2009-18
.769	49ers	1989-98
.763	Patriots	2005-14

OFFENSE

PROTECTING THE BALL

Since 2008, the Patriots have totaled 94 regular season games without a turnover, second in the NFL to Green Bay.

ZERO TURNOVER GAMES (SINCE 2008)

Green Bay	96
New England	94
Kansas City	80
Seattle	76
San Francisco	74

BALL SECURITY PAYS OFF

Since 2001, the Patriots are an NFL-best 159-33 when not throwing an interception.

ZERO INTERCEPTION GAMES

	WO HAIFWOLL HO	II OAIIIL	-
Team	Games with No Int.	W-L-T	Win Pct.
New England	192	. 159-33-0	828
Green Bay	181	145-34-2 .	
Kansas City	176	. 124-52-0 .	705
Seattle	173	122-50-1	708
lacksonville	169	95-74-0	562

DEFENSE

FORCING THE ISSUE

The Patriots lead the NFL with a plus-236 turnover margin since 1994. The Patriots have gone 17 straight seasons with a positive turnover ratio (2006-22), the longest streak since the merger. Seattle is second with 12 straight (2011-22).

NFL TURNOVER MARGIN SINCE 1994

New England	+237
Kansas City	+158
Green Bav	+130

LIMITING OFFENSES

The 2021 New England Patriots finished 2nd in the NFL for fewest points allowed with 17.8 points allowed per game. The Patriots finished in the top 10 in fewest points allowed for 10 seasons from 2012 to 2021. The last team to do that in 10 consecutive seasons was Tampa Bay (10 straight from 1996 to 2005).

GETTING DEFENSIVE

The 2021 Patriots allowed 17.8 points per game, second in the NFL. Since 2001, the Patriots have recorded 14 seasons of 20.0 points allowed or fewer, second to the 15 seasons by Baltimore.

SEASONS ALLOWING 20 POINTS PER GAME OR FEWER SINCE 2001

Team	Seasons	Years
Baltimore	15	2001, 03-06, 08-11, 14, 17-20, 22
New England	14	2001, 03-04, 06-10, 14-17, 19, 21
Pittsburgh	13	2001, 04-08, 10-12, 15, 17, 20
Denver	9	2003-06, 12, 15-16, 19, 21
Miami	8	2001-03, 05-06, 08, 11-12
Chicago	8	2001, 2005-06, 10, 12, 17-19
Seattle	8	2005, 07, 11-16
Jacksonville	8	2001-02, 04-07, 17-18
N.Y. Jets	8	2001, 03-04, 06, 09, 10, 15, 22

SPECIAL TEAMS

BLOCKED KICKS SINCE 2014

The Patriots lead the NFL with 22 blocked kicks since 2014.

New England	22 (10 FGs, 3 XPs & 9 Punts)
Philadelphia	21
Denver	20
Miami	19





REGULAR SEASON HOME RECORD SINCE 2002

Team	W	L	T	Pct.
New England	135	39	0	.776
Green Bay	123	48	2	.717
Baltimore	124	49	0	.717
Pittsburgh	122	50	2	707

HOME PLAYOFF RECORD SINCE 2002

Team	W	L	Pct.
New England	19	4	.826
Seattle	10	2	.833
Kansas City	9	6	.600
Philadelphia	9	5	.643
Indianapolis	8	3	.727
San Francisco	7	1	.875

HOME RECORD SINCE 2002 (INCLUDING PLAYOFFS)

Team	W	L	T	Pct.
New England	154	43	0	.782
Green Bay	130	55	2	.701
Pittsburgh	129	55	2	.699
Seattle	127	58	0	.686
Baltimore	126	53	0	.704
Indianapolis	121	64	0	.654

HOME RECORD VS. NFC SINCE 2002

Team	W	L	T	Pct.
Baltimore	35	10	0	.778
Pittsburgh	33	9	2	.773
Kansas City	33	12	0	.733
New England	31	15	0	674

HOME RECORD VS. DIVISIONAL OPPONENTS SINCE 2002

W	L	T	Pct.
52	13	0	.800
48	17	0	.738
48	17	0	.738
45	18	2	.708
44	21	0	.677
	52 48 48 45	52 13 48 17 48 17 45 18	52 13 0 48 17 0 48 17 0 45 18 2

POINT DIFFERENTIAL AT HOME SINCE 2002 (INCLUDING PLAYOFFS)

Team	Point Differential		
New England	1,921		
Green Bay	1,333		
Baltimore	1,320		
Seattle	1,162		
Pittsburgh	1,132		

POINTS ALLOWED PER GAME AT HOME SINCE 2002 (INCLUDING PLAYOFFS)

Team	Point Average
Baltimore	17.2
New England	17.9
Pittsburgh	19.2
Seattle	19.3
Green Bay	19.5
Philadelphia	19.8

POINTS SCORED PER GAME AT HOME SINCE 2002 (INCLUDING PLAYOFFS)

Team	Point Average
New England	27.7
New Orleans	27.2
Green Bay	26.6
Dallas	26.1
Seattle	25.5
Indianapolis	25.4
L.A. Chargers	25.4



TEAM

1

The Patriots are the first team since the 2000 Raiders to take a kicker and a punter in the same draft after selecting K Chad Ryland in the fourth round and P Bryce Baringer in the sixth round in 2023. The 2000 Raiders took K Sebastian Janikowski in the first round and P Shane Lechler in the fifth round. Those are the only times that has happened since the draft moved to seven rounds in 1994.

2

The Patriots have two sets of twins on the team with Kyle Dugger (Kaelyn) and Davon Godchaux (Devin).

2

The Patriots have two Cliff Harris Award winners on the roster with DB Kyle Dugger (2019) and DL Sam Roberts (2021). The award is given to the best defensive player from a small school and is named after Dallas Pro Football Hall of Famer Cliff Harris. The Patriots are the third team to have at least two Cliff Harris Award winners on the same team since the award was first handed out in 2013, joining the 2021 Chicago Bears with DB Marqui Christian (2015) and DB Michael Joseph (2017) and the 2020 New York Jets with DB Marqui Christian (2015), DB Corey Ballentine (2018) and DB Pierre Desir (2013).

2

The Patriots have two Paul Hornung Award winners as the nation's most versatile player with DB Jabrill Peppers (2016) and DB Marcus Jones (2021).

2

The Patriots had two players with three sacks in the win vs. Indianapolis (11/6/22 - Matthew Judon and Josh Uche). It is the second time in team history that has happened. Andre Tippett and Don Blackmon each had three sacks vs. Green Bay on Sept. 8, 1985.

3

DB Kyle Dugger scored three touchdowns in 2022 with two interceptions and a fumble returned for touchdowns. He needs one more defensive touchdown to tie Willie McGinest and Tedy Bruschi for the second-most defensive touchdowns in team history with four to the six by Ty Law.

4

DB Marcus Jones scored on a 48-yard TD pass from QB Mac Jones vs. Buffalo on Dec. 1, 2022. He joins LB Mike Vrabel, LB Elandon Roberts and LB/DE John Tanner as the only New England defensive players to catch touchdowns.

6

Bill Belichick has had 10 or more rookies on his opening day roster six times since 2000. 2000 (10), 2009 (10), 2010 (11), 2013 (13), 2015 (10) and 2023 (11 draft picks).

10

The Patriots finished in the top 10 in fewest points allowed in ten straight seasons from 2012 through 2021. The last team to do that in 10 consecutive seasons was Tampa Bay (10 straight from 1996 to 2005).

17

The Patriots have finished with a positive turnover ratio for 17 straight seasons (2006-22), the longest streak since the 1970 merger. Seattle is second with 12 straight seasons with a positive turnover ratio (2011-22).

19

The Patriots went 19 straight seasons (2001-19) without being swept in a series by a division opponent, the longest such streak since the 1970 NFL merger.

109-4

The Patriots are 109-4 all-time at Gillette Stadium in the regular season when leading at halftime.

ROBERT KRAFT

6

The number of Super Bowl championships the Patriots have won since Robert Kraft purchased the team in 1994, twice as many as any other team during that time. In the 57-year history of the Super Bowl, no franchise has won more than six.

10

The number of conference championships the Patriots have won since Robert Kraft purchased the team in 1994, the NFL record for most conference championships as an owner.

19

The number of division championships won by the Patriots since Kraft purchased the team in 1994.

22

The number of playoff berths earned by the Patriots in the 29 seasons since Robert Kraft purchased the team.

49

The number of playoff games the Patriots have appeared in since 1994, the most in the NFL. Green Bay is second with 41.

351

The number of games the Patriots have won, including playoffs, since Robert Kraft purchased the franchise in 1994. Prior to Kraft's ownership, the team had won 225 total games in its entire 34-year history from 1960-93.

BILL BELICHICK

2

Bill Belichick's 331 wins (regular season and playoffs combined) are second among all-time NFL head coaches, and he needs just 17 wins to pass Don Shula (347).

4

Belichick is the first head coach to lead his team to four 500-point seasons (2007, 10-12).

6

Belichick has won six Super Bowls as a head coach, the most Super Bowl wins by a head coach in NFL history.

7

The number of 13-win seasons by Bill Belichick, the most among all NFL coaches.

9

Belichick has the most conference championships by a head coach with nine.

12

Super Bowl LIII was Belichick's 12th Super Bowl overall, including nine as a head coach and three as an assistant coach.

19

Bill Belichick led the Patriots to 19-straight seasons with a winning record (2001-19), second all-time behind Tom Landry, whose Dallas Cowboys accomplished the feat 20 straight seasons from 1966-85.

31


Bill Belichick has the most postseason victories by an NFL coach with 31. Tom Landry is second with 20 postseason wins.

50

Bill Belichick has won at least one game in 50 different stadiums, including the postseason. The only two current NFL stadiums where he hasn't recorded a win are Allegiant Stadium and U.S. Bank Stadium. Andy Reid is second with wins in 44 different stadiums.



BILL BELICHICK NEWS 8 NOTES



BELICHICK BY THE NUMBERS

49TH COACHING SEASON 49TH NFL SEASON 24TH SEASON AS PATRIOTS HEAD COACH 29TH HEAD COACHING SEASON

SUPER BOWL WINS (8):

'86 | '90 | '01 | '03 | '04 | '14 | '16 | '18

CONFERENCE TITLES (12):

'86 | '90 | '96 | '01 | '03 | '04 | '07 | '11 | '14 | '16 | '17 | '18

DIVISION TITLES (24):

'75 | '78 | '86 | '89 | '90 | '96 | '98 | '01 | '03 | '04 | '05 | '06 | '07 | '09 | '10 | '11 | '12 | '13 | '14 | '15 | '16 | '17 | '18 | '19

CAREER RECORD: **331-172** (.**658**)
REGULAR SEASON: **300-159** (.**654**)
POSTSEASON: **31-13** (.**705**)
PATRIOTS RECORD: **294-127** (.**698**)

Bill Belichick is the only head coach in NFL history to win six Super Bowl titles. He won more games overall (141) during a 10-year stretch (2010-19) than any other coach in NFL history. In 2007, Belichick led the Patriots to the fourth undefeated and untied regular season in NFL history and the only one since the NFL established a 16-game schedule in 1978. His 49 consecutive years as an NFL coach are most in NFL history. The only other NFL coaches with at least 40 consecutive NFL coaching seasons are Dick LeBeau (45) and Tom Moore (41).



- Bill Belichick has an NFL-best six Super Bowl championships as a head coach, joining George Halas and Curly Lambeau as the only NFL coaches with six championships since the league began postseason play in 1933.
- Belichick has 331 total victories (regular season and playoffs combined), second all-time behind Don Shula (347).
- Belichick (300) is third NFL coach with 300 career regular season wins, joining Don Shula (328) and George Halas (318).
- Belichick's 17 division titles are the most by a head coach in NFL history. Andy Reid, Don Shula and Tom Landry are tied for second with 13.
- Belichick owns the NFL record with 17 seasons of 11 wins in the regular season. Andy Reid is second with 14.
- Belichick has the NFL record with 13 seasons with 12 regular season victories. Andy Reid is second with nine.

BELICHICK POINTS OF INTEREST

- Belichick is in his 24th season as the head coach of the New England Patriots the fifth-longest tenure with one team as a head coach.
- Belichick is the only head coach in NFL history with seven seasons of 13-plus wins. George Seifert is second with four 13-win seasons.
- Belichick has five 14-win seasons. George Seifert is second with three.
- Belichick has led his teams to 19 postseason berths as a head coach, tied with Don Shula for the most among NFL head coaches all-time.
- The 2023 season is Belichick's 49th consecutive NFL season as a coach, the most consecutive coaching seasons in NFL history.
- Belichick is second with 264 regular season wins with one team (Patriots), behind George Halas (318). He is the fourth coach with at least 250 career regular season wins with one team.

ACCOMPLISHMENTS

- Belichick (503) coached in his 500th game at Las Vegas on Oct. 15, 2023 and joins Don Shula (526) and George Halas (506) as the third to coach in 500 total games as a head coach.
- Belichick has 21 winning seasons as a head coach, behind George Halas (34) and Don Shula (27) and Curly Lambeau (27).
- Belichick is in his 29th season as a head coach, tied or the fourth-most seasons as a head coach, behind George Halas (40), Don Shula (33), Curly Lambeau (33) and Tom Landry (29).

THE THIRD HIGHEST WINNING PCT.

Bill Belichick's 331 career wins are the second-most and his .658 career winning percentage as a head coach is the third-most in NFL history.

TOP WINNING PERCENTAGE AMONG HEAD COACHES WITH AT LEAST 160 WINS (INCL. POSTSEASON)

Head Coach	Team(s)	Years	W	L	T	Pct.
George Halas	Chicago	1920-29, 33-41,	324	151	31	.682
		46-55, 58-67				
Don Shula	BLT/MIA	1963-95	347	173	6	.666
Bill Belichick	CLE/NE	1991-95, 2000-23	331	172	0	.658
Andy Reid	PHI/KC	1999-23	276	156	1	.639

NOTE: Winning percentage calculated using current NFL rules, counting a tie as a half-win, half-loss.

MOVING ON UP

Bill Belichick is second with 331 career wins, 16 games behind Don Shula (347).

MOST WINS BY NFL COACHES (INCL. POSTSEASON)

• •		_	•
/IA 1963-95	347	173	6
NE 1991-95, 2	2000-23 331	172	0
igo 1920-29, 3	33-41, 324	151	31
46-55, 58	-67		
C 1999-202	3 276	156	1
s 1960-88	270	178	6
HI/WAS 1921-53	229	134	2
֡	MIA 1963-95 NE 1991-95, 2 ngo 1920-29, 3 46-55, 58 C 1999-202 s 1960-88	NE 1991-95, 2000-23 331 ago 1920-29, 33-41, 324 46-55, 58-67 CC 1999-2023 276 s 1960-88 270	MIA 1963-95 347 173 NE 1991-95, 2000-23 331 172 1990 1920-29, 33-41, 324 151 46-55, 58-67 CC 1999-2023 276 156 1960-88 270 178

SUPER SUCCESS

Bill Belichick has won six Super Bowls, the most by a head coach.

MOST SUPER BOWL VICTORIES

Head Coach	Team	Titles	Seasons
Bill Belichick	New England	6	2001, 03-04, 14, 16, 18
Chuck Noll	Pittsburgh	4	1974-75, 78-79
Joe Gibbs	Washington	3	1982, 87, 91
Bill Walsh	San Francisco	3	1981, 84, 88

NOTE: Sorted by most recent championship. Super Bowls have determined the NFL champion since 1966.

ELITE COMPANY

Bill Belichick joined George Halas and Curly Lambeau as the only coaches with six NFL championships.

HEAD COACHES WITH FOUR OR MORE NFL TITLES

Coach	NFL Titles	Championship Teams
Bill Belichick	6	New England (SB XXXVI, XXXVIII,
		XXXIX, XLIX, LI and LIII)
George Halas	6	Chicago (1921, 33, 40, 41, 46 & 63)
Curly Lambeau	6	Green Bay (1929, 30, 31, 36, 39 & 44)
Vince Lombardi	5	Green Bay (1961, 62, 65, SB I & II)
Chuck Noll	4	Pittsburgh (SB IX, X, XII, XIV)

12 SUPER BOWL APPEARANCES

Super Bowl LIII was Bill Belichick's 12th career Super Bowl appearance, the most appearances by a coach who eventually became a head coach.

MOST SUPER BOWL APPEARANCES AS A HEAD COACH (INCLUDING YEARS AS AN ASSISTANT)

Bill Belichick	12 (nine as a head coach)
Dan Reeves	7 (four as a head coach)
Andy Reid	6 (four as a head coach)
Don Shula	6 (six as a head coach)
Tom Landry	5 (five as a head coach)
Chuck Noll	5 (four as a head coach)
Marv Levy	5 (four as a head coach)

NINE CONFERENCE TITLES ARE THE MOST IN SUPER BOWL ERA

MOST CONFERENCE CHAMPIONSHIPS BY A HEAD COACH IN SUPER BOWL ERA

Bill Belichick New England 9 2001, 2003, 2004, 2007, 2018 XXXVI, XXXVIII, XXXIX, XLI 2011, 2014, 2016, 2017, 2018 Don Shula Baltimore/Miami 6 1968, 1971, 1972, 1973, 1982, 1984 III, VI, VIII, VIII, XVII, XIX	CES
Don Shula Baltimoro/Miami 6 1968 1971 1972 1973 1992 1994 III VI VII VIII VIII VIII VIII VIII	l, —
Doll Stidia Baltimore/Mathi 0 1908, 1971, 1972, 1962, 1964 III, VI, VIII, XVII, XIX	
Tom Landry Dallas 5 1970, 1971, 1975, 1977, 1978 V, VI, X, XII, XIII	
Joe Gibbs Washington 4 1982, 1983, 1987, 1991 XVII, XVIII, XXII, XXVI	
Bud Grant Minnesota 4 1969, 1973, 1974, 1976 IV, VII, IX, XI	
Marv Levy Buffalo 4 1990, 1991, 1992, 1993 XXV, XXVI, XXVII, XXVIII, XXVIII	
Chuck Noll Pittsburgh 4 1974, 1975, 1978, 1979 IX, X, XIII, XIV	
Dan Reeves Denver/Atlanta 4 1986, 1987, 1989, 1998 XXI, XXII, XXIV, XXIII	
Andy Reid Philadelphia/Kansas City 4 2004, 2019, 2020, 2022 XXXIX, LIV, LV, LVII	

POSTSEASON COACHING MARK

Bill Belichick coached in his NFL-record 37th postseason game in the 2017 AFC Divisional Playoff against Tennessee, moving past Tom Landry and Don Shula for the most in NFL history. He has now coached in 44 postseason games.

MOST POSTSEASON GAMES AS A HEAD COACH

Head Coach	Team(s)	Games
Bill Belichick	Cleveland/New England	44
Andy Reid	Philadelphia/Kansas City	38
Tom Landry	Dallas	36
Don Shula	Baltimore/Miami	36
Chuck Noll	Pittsburgh	24
Mike Holmgren	Green Bay/Seattle	24
Joe Gibbs	Washington	24

13 CONFERENCE CHAMPIONSHIP GAME APPEARANCES

Coach Belichick reached his 13th conference championship game as a head coach in 2018, extending his record for the most since the 1970 merger.

MOST CONFERENCE CHAMPIONSHIP GAMES AS A HEAD COACH

Head Coach Conference Championship G	
Bill Belichick	13
Tom Landry	10
Andy Reid	10
Don Shula	7
Chuck Noll	7
John Madden	6
Bill Cowher	6

MOST POSTSEASON WINS

Coach Belichick earned his NFL-record 21st postseason victory after the Patriots defeated the Indianapolis Colts in the 2014 AFC Championship Game. He now has 31 career postseason victories.

MOST PLAYOFF WINS BY AN NFL HEAD COACH

Coach	Team(s)	Wins
Bill Belichick	CLE/NE	31
Andy Reid	KC/PHI	22
Tom Landry	Dallas	20
Don Shula	BLT/MIA	19
Joe Gibbs	Washington	17
Chuck Noll	Pittsburgh	16

BEST NFL POSTSEASON WIN PERCENTAGE (MINIMUM 10 GAMES)

Head Coach	Team	W	L	PCT.
Vince Lombardi	GB/WAS	9	1	.900
Tom Flores	Oakland	8	3	.727
Bill Walsh	San Francisco	10	4	.714
Joe Gibbs	Washington	17	7	.708
Bill Belichick	CLE/NE	31	13	.705
Sean McVay	L.A. Rams	7	3	.700
Jimmy Johnson	DAL/MIA	9	4	.692

DIVISION TITLES RECORD

Coach Belichick 17 division titles are the most by a head coach in NFL history. Andy Reid, Don Shula and Tom Landry are second with 13 titles.

POSTSEASON BERTHS

Bill Belichick has led his teams to 19 postseason berths, tied for first all-time among NFL head coaches.

NFL HEAD COACHES WITH THE MOST POSTSEASON BERTHS

Head Coach	Postseason Appearances
Bill Belichick	19
Don Shula	19
Tom Landry	18
	18

MOST CONSECUTIVE DIVISION TITLES

Coach Belichick is the first NFL coach to lead his team to 11 consecutive division titles, after claiming the AFC East crown in 2019. Andy Reid (2016-22) has led his team to seven straight titles.

NFL COACHES WITH THE MOST CONSECUTIVE DIVISION TITLES

Head Coach	Team .	Consec. Div. Titles
Bill Belichick	New England	11 (2009-19)
Andy Reid	Kansas Čity	7 (2016-22)
Paul Brown	Cleveland	6 (1950-55)
Tom Landry	Dallas	6 (1966-71)
Bud Grant	Minnesota	6 (1973-78)
Chuck Noll	Pittsburgh	6 (1974-79)

CAREER MILESTONE - 300 REGULAR SEASON WINS

Coach Belichick is the third NFL head coach to reach 300 regular season victories.

MOST REGULAR SEASON WINS, NFL HEAD COACHES

Head Coach	Team(s)	W	L	T
Don Shula	BLT/MIA	328	156	6
George Halas	Chicago	318	148	31
Bill Belichick	CLE/NE	300	159	0
Andy Reid	PHI/KC	254	140	1
Tom Landry	Dallas	250	162	6
Curly Lambeau	GB/CHI/WAS	226	132	22

CLIMBING THE WINS LADDER

Belichick has 264 career regular season wins with the Patriots, the second-most regular season wins with one team among head coaches.

NFL HEAD COACHES WITH THE MOST REGULAR SEASON WINS WITH ONE TEAM

Coach	Team	W	L	T
George Halas	Chicago	318	148	31
Bill Belichick	New England	264	115	0
Don Shula	Miami	257	133	2
Tom Landry	Dallas	250	162	6
Curly Lambeau	Green Bay	209	104	21

3X COACH OF THE YEAR

The Associated Press named Bill Belichick the NFL's Coach of the Year in 2003, 2007 and 2010. He joined Don Shula (four-time winner) and Chuck Knox as the only three-time winners.



PATRIOTS RENAISSANCE

Once head coach Bill Belichick implemented his coaching design on the Patriots, his approach has given him the best record of any NFL head coach since 2001 (including the postseason).

NFL COACHES RECORDS SINCE 2001 (MINIMUM 70 GAMES)

Coach	Team(s)	W	L	T	Pct.
Bill Belichick	New England	289	116	0	.714
Tony Dungy	TB/IND	101	41	0	.711
Jim Harbaugh	San Francisco	49	22	1	.688
Bill Cowher	Pittsburgh	70	35	1	.665
Matt LaFleur	Green Bav	52	27	0	.658

ABOVE THE CENTURY MARK

Bill Belichick has an overall record of 331-172, 159 games above the .500 mark. Belichick, Don Shula, George Halas and Andy Reid are the only coaches with 100 more wins than losses.

COACHES WITH 100 OR MORE WINS THAN LOSSES

Head Coach	Team(s)	W	L	T	Wins above .500
Don Shula	BLT/MIA	347	173	6	174
George Halas	Chicago	324	151	31	173
Bill Belichick	CLE/NE	331	172	0	160
Andy Reid	PHI/KC	276	156	1	120

500+ FOR 3 STRAIGHT YEARS

Coach Belichick became the first head coach in NFL history to lead his team to three straight 500-point seasons (2010-12) and four overall (2007-589, 2010-518, 2011-513 and 2012-557). St. Louis was the only other team to have done it three consecutive times (1999-526, 2000-540, 2001-503).

BILL BELICHICK'S 500-POINT SEASONS

Season	Points Scored
2007	589
2010	518
2011	513
2012	557

TWO DECADES WITH THE PATRIOTS

The 2023 season is Bill Belichick's 24th season as head coach of the New England Patriots. He is one of seven coaches to coach one team for at least 20 years.

20 YEAR HEAD COACHES WITH ONE TEAM

Head Coach	Years with Team
George Halas	40 with Chicago
Curly Lambeau	29 with Green Bay
Tom Landry	29 with Dallas
Don Shula	26 with Miami
Bill Belichick	24 with New England
Chuck Noll	23 with Pittsburgh
Steve Owen	23 with N.Y. Giants

BELICHICK HAS 21 WINNING SEASON AS A HEAD COACH

Bill Belichick secured his 21st winning season as a head coach in 2021, including his 20th winning season as the head coach of the Patriots.

WINNING SEASONS AS A HEAD COACH

Head coach	Winning Seasons
George Halas	34
Don Shula	27
Curly Lambeau	27
Bill Belichick	21
Tom Landry	20

BETTER THAN AVERAGE

Coach Belichick led the Patriots to 19 straight seasons with a winning record (2001-19), second all-time behind Tom Landry, whose Dallas Cowboys accomplished the feat 20 straight seasons.

MOST CONSECUTIVE SEASONS WITH A WINNING RECORD

Head Coach	Team	Years
Tom Landry	Dallas	20 – 1966-85
Bill Belichick	New England	19 – 2001-19
Curly Lambeau	Green Bay	14 – 1934-47
Curly Lambeau	Green Bay	12 – 1921-32
Andy Reid	Kansas City	10 - 2013-22
George Halas	Chicago	10 – 1933-42
John Madden	Oakland	10 – 1969-78

DOUBLE-DIGIT WINS

Coach Belichick led New England to 17 consecutive seasons with at least 10 wins, an NFL record.

MOST CONSECUTIVE 10-WIN SEASONS

Team	Years	Consec. Seasons w/10+ Wins
New England	2003-19	17
		16
Indianapolis	2002-10	9
Kansas City	2015-22	8
Dallas	1975-81	7

DIVISIONAL SUCCESS

HIGHEST WIN PCT. VS. DIVISION OPPONENTS (SINCE 1970 - MINIMUM 60 GAMES)

Head Coach	Team(s)	W	,	7	Win Pct.
	• •	••	_	•	Will PCL.
George Allen	LAR/WAS	42	18	2	.700
Bud Grant	Minnesota	69	31	1	.688
Tom Landry	Dallas	101	46	0	.687
Mike Tomlin	Pittsburgh	66	29	1	.693
Mike McCarthy	GB/DAL	64	29	2	.684
Bill Belichick	CLE/NE	119	59	0	.669

MOST WINS VS. DIVISION OPPONENTS SINCE 1970

Head Coach	Team(s)	Wins vs. Div. Opponents
Don Shula	Miami	132
Bill Belichick	CLE/NE	119
Tom Landry	Dallas	101
Andy Reid	PHI/KC	100
Dan Reeves	DEN/NYG/	ATL95
Marty Schottenheimer	CLE/KC/SI	D/WAS95

BELICHICK COACHES IN 400TH GAME OVERALL AS HEAD COACH OF THE PATRIOTS

Belichick is the fourth NFL head coach to reach 400 games coached with one team, joining George Halas (506 with Chicago), Tom Landry (454 with Dallas) and Don Shula (422 with Miami).

MOST GAMES COACHING WITH ONE TEAM (INCLUDING POSTSEASON)

Coach	Total Games	<u>Team</u>
George Halas	506	Chicago
Tom Landry	454	Dallas
Don Shula	422	Miami
Bill Belichick	421	New England

PATRIOTS OFFENSIVE NOTES



BACK TO NEW ENGLAND

 When the Patriots acquired OL Trent Brown in 2021 via trade for the second time, he became the fourth NFL player since 1980 to be traded to the same team multiple times.

PLAYERS TRADED MULTIPLE TIMES TO SAME TEAM (SINCE 1980)

<u>Player</u>	Team	Trade #1	Trade #2
Walter White	Arizona	1980	1980
Mark Hermann	Indianapolis	1983	1988
Jerome Harrison	Philadelphia	2010	2011
Trent Brown	New England	2018	2021



THE MEANING BEHIND THE NICKNAME

Demario Douglas is more commonly referred to by his nickname, "Pop". Although the nickname is fitting for his quickness on the field, the name actually comes from family ties. Douglas' granddad passed away on his first birthday. The wide receiver was commonly referred to as 'Poppa' from his granddad — a nickname that was quickly shortened to just 'Pop'.



1,000 YARD SEASONS

The three-time Pro Bowler (2016, 2018 and 2019) has four 1,000-yard seasons, including a career-high and NFL-leading 1,631 rushing yards as a rookie in 2016. He became the fifth rookie since the merger to lead the NFL in rushing, joining Earl Campbell, George Rogers, Eric Dickerson and Edgerrin James. In addition, he rushed for 10 or more touchdowns four times, including 15 rushing touchdowns as a rookie in 2016. In addition, he has 30 100-yard rushing games.

MOST CONSECUTIVE SEASONS W/8+ SCRIMMAGE TDS TO START NFL CAREER - ALL-TIME

9 (2001 - 2009)

9 (1957 - 1965)

LaDainian Tomlinson Jim Brown **Ezekiel Elliott**

 Ezekiel Elliott
 7 (2016 – present)

 Adrian Peterson
 7 (2007 – 2013)

 Emmitt Smith
 7 (1990 – 1996)



MULTI-SPORT ATHLETE

• The Penn State record holder for most receptions by a tight end in the school's history, believe it or not, did not receive his first recruiting letter from the Penn State football staff, but instead from the men's volleyball head coach Mark Pavlik. Gesicki, a four-year varsity starter on his high school volleyball team, credits the sport as a reason for his incredible 38 ½ inch vertical. "The entire sport, especially the position I was playing, is jumping. Every day, I was jumping up and hitting 50 to 100 balls." he shared with ESPN.



HENRY SCORES TWO LONGEST TD PASSES OF HIS CAREER

• TE Hunter Henry scored on a 31-yard touchdown pass from QB Bailey Zappe in the third quarter at Cleveland on Oct. 16, 2022, and had a 37-yard touchdown from Mac Jones at Minnesota in the third quarter on Nov. 24, 2022, the longest touchdown receptions of his career. His previous best was a 30-yard touchdown pass at Jacksonville on Dec. 8, 2019, when he played for the Chargers in 2021.







WHAT TO LOOK FOR IN 2023

- QB Mac Jones is in seventh place on New England's all-time passing list with 8,659 career passing yards and needs 1,273 passing yards to move past Jim Plunkett (9,932) for sixth place on the list.
- Jones has the highest completion percentage in team history at 66.1.
- In 2022, Jones finished with a 65.2 completion percentage for his second season with a completion percentage of at least 65%. He finished his rookie season with a 67.6 completion percentage. Jones joins Justin Herbert and Joe Burrow as the only quarterbacks to have completed at least 65% of their passes in their first two seasons. Herbert and Burrow are the only quarterbacks to accomplish this feat in their first three seasons. He has completed 64.8 of his passes so far in 2023.

SECOND-BEST COMPLETION PERCENTAGE

 QB Mac Jones had a 66.5 completion percentage through his first two seasons, the second-highest in a quarterback's first two NFL seasons, behind the 68.2 completion percentage that Joe Burrow recorded in 2020 and 2021.

HIGHEST PASS COMPLETION IN FIRST TWO SEASONS

 Player
 Completions Percentage

 Joe Burrow
 68.2

 Mac Jones
 66.5

 Deshaun Watson
 66.4

JONES SETS CAREER-HIGH WITH 382 YARDS PASSING

 Jones set a career-high with 382 yards passing at Minnesota on Nov. 24, 2022, for his second 300-yard game of the 2022 season. Jones' previous best was 321 yards vs. Baltimore on Sept. 25, 2022. Jones finished 28-of-39 (.718) for 382 yards with two touchdowns for a passer rating of 119.8 against the Vikings.

JONES HAD TWO TOUCHDOWNS OF 30 YARDS OR MORE

Jones had two touchdown passes of more than 30 yards vs. Minnesota (11/24/22), completing a 34-yard touchdown pass to WR Nelson Agholor and a 37-yard touchdown pass to TE Hunter Henry. Overall, he had four passes of 30 or more yards against Minnesota, the most he has had in one game, besting the three he had vs. Baltimore on Sept. 25, 2022 and at Miami on Jan. 9, 2022.

CAREER-HIGH WITH .852 COMPLETION PERCENTAGE

 Jones set a career-high with a .852 completion percentage after completing 23-of-27 passes for 246 yards vs. the New York Jets (11/20/22). It is fourth highest in team history. Jones' previous best was .846 at Atlanta (23-of-26) on Nov. 18, 2021.

HIGHEST COMPLETION PERCENTAGE IN A GAME/PATRIOTS HISTORY (MINIMUM 20 ATTEMPTS)

.885 Tom Brady vs. Jacksonville, Dec. 27, 2009 (26-23)
.857 Tom Brady vs. Chicago, Oct. 26, 2014 (35-30)
.853 Tom Brady vs. Tennessee, Oct. 18, 2009 (34-29)
.852 Mac Jones vs. N.Y. Jets, Nov. 20, 2022 (27-23)
.846 Mac Jones at Atlanta, Nov. 18, 2021 (26-22)

JONES HAS FOURTH GAME ABOVE 80 PERCENT

QB Mac Jones had his fourth career game with a completion percentage of 80 percent against the Buffalo Bills on Oct. 22, 2023, finishing 25-of-30 for 272 yards and two touchdowns for a completion percentage of 83.3.

HIGHEST COMPLETION PERCENTAGE IN A GAME/MAC JONES (MINIMUM 20 ATTEMPTS)

.852	Mac Jones vs. N.Y. Jets, Nov. 20, 2022 (27-23)
.846	Mac Jones at Atlanta, Nov. 18, 2021 (26-22)
.833	Mac Jones vs. Buffalo, Oct. 22, 2023 (30-25)
826	Mac Jones vs. Cleveland, Nov. 14, 2021 (23-19)



MAKING A DIFFERENCE

Ty Montgomery II is making an impact on current individuals aging out of the foster care system, a cause that is close to his heart. "Those who have been in the foster care system will always hold a special place in my heart," Montgomery said. "I know the love they need. I saw it firsthand as my mom raised 17 foster youth alongside me." Montgomery sent 11 young adults aging out of the foster care system to Israel to be a part of a 10-day Jerusalem Encounter tour in the spring. His own charity, My 10 Percent, that Montgomery established in 2018, raised funds to help cover the expenses of the trip. He hopes to continue this initiative in the future and make this an annual event.



THE STORY BEHIND THE NUMBER

JuJu Smith-Schuster wears No. 7 for more than just luck. "It kind of represents a lot of things, my mom's favorite number is seven," Smith-Schuster said. "She had seven kids, lucky No. 7, one of my favorite football players in soccer wears No. 7, Vinicius Jr., year seven [in the NFL]. So, it was kind of a number that I picked that represented a lot of things." The number has additional meaning in the 2023 season for the wide receiver with it being his seventh year in the league.



WHAT TO LOOK FOR IN 2023

- RB Rhamondre Stevenson recorded his first 1,000-yard rushing season with a career-high 1,040 rushing yards in 2022. He can become
 the third New England player with back-to-back 1,000-yard rushing
 seasons in 2023, joining Curtis Martin (1,487 in 1995, 1,152 in 1996 and
 1,160 in 1997) and Jim Nance (1,458 in 1966 and 1,216 in 1967).
- Stevenson became the ninth New England running back to lead the team in receptions after finishing with 69 in 2022. He can become the first New England running back to lead the team in two consecutive seasons in 2023.

RHAMONDRE REACHES 1,000 YARDS RUSHING

 Stevenson finished the 2022 season with 1,040 rushing yards, his first career 1,000-yard season and the 17th 1,000-yard season in New England history.

PATRIOTS WITH 1,000 YARDS RUSHING IN A SEASON (LISTED CHRONOLOGICALLY)

Player	Yards	Year
Rhamondre Stevenson	1,040	2022
LeGarrette Blount	1,161	2016
Stevan Ridley	1,263	2012
BenJarvus Green-Ellis	1,008	2010
Corey Dillon	1,635	2004
Antowain Smith	1,157	2001
Robert Edwards	1,115	1998
Curtis Martin	1,160	1997
Curtis Martin	1,152	1996
Curtis Martin	1,487	1995
Leonard Russell	1,088	1993
John Stephens	1,168	1988
Craig James	1,227	1985
Tony Collins	1,049	1983
Sam Cunningham	1,015	1977
Jim Nance	1,216	1967
Jim Nance	1,458	1966

Stevenson finished the 2022 season with a team-leading 69 receptions, the fourth-most by a running back in team history. It is the ninth time in team history that a running back has led the team in receptions in a season.

MOST RECEPTIONS IN A SEASON BY A PATRIOTS RUNNING BACK

<u>Player</u>	Year	Receptions
James White	2018	87
Tony Collins	1986	77
James White	2019	72
Rhamondre Stevenson	2022	69
Leroy Thompson	1994	65

PATRIOTS RUNNING BACKS WHO LED THE TEAM IN RECEPTIONS

2022 - Rhamondre Stevenson with 69 receptions

2018 - James White with 87 receptions

1988 - Reggie Dupard with 34 receptions

1987 – Tony Collins with 44 receptions 1985 – Tony Collins with 52 receptions

1977 - Sam Cunningham with 42 receptions

1976 – Andy Johnson with 29 receptions

1974 – Mack Herron with 38 receptions

1969 – Carl Garrett with 29 receptions

MOST RECEPTIONS BY AN NFL RUNNING BACK IN 2022

<u>Player</u>	Receptions
Austin Ekeler	107
Christian McCaffrey	85
Leonard Fournette	73
Rhamondre Steven	son 69

MOST RECEIVING YARDS BY A RUNNING BACK IN 2022

<u>Player</u>	Receiving Yards
Christian McCaffre	ey 741
Austin Ekeler	722
Leonard Fournette	e 523
Jerick McKinnon	512
Alvin Kamara	490
Joe Mixon	441
Rhamondre Steve	enson 421
Josh Jacobs	400

DEDICATION TO HIS GOALS

• While in high school, Stevenson started gaining attention for the impressive stats he posted as a junior. Unfortunately, due to his grades, Stevenson was academically ineligible to receive a football scholarship despite being recruited. Following his senior year of high school, Stevenson took a year off from football and worked part-time jobs at Wal-Mart and Jimmy John's. But after a year away, he decided to follow a group of his friends and enroll in Cerritos Community College. During his time at Cerritos, he shared a two-bedroom apartment with up to six other guys at times and rode his bicycle 20 minutes to and from practice every day. After putting up monster stats in his second season at Cerriots, he committed to Oklahoma. Oklahoma led him to the 2021 NFL Draft where in the fourth round on the third day the Patriots selected Stevenson. In addition, he worked on his academics and made the Dean's List while at Oklahoma.

STEVENSON RECORDS FIRST RECEIVING TOUCHDOWN

Stevenson had his first career touchdown reception on a 3-yard pass from QB Mac Jones in the second quarter vs. Indianapolis on Nov. 6 2022.

CAREER HIGHS IN RECEPTIONS AND RECEIVING YARDS

Stevenson set career highs in receptions and receiving yards after finishing with nine receptions for 76 yards at Minnesota on Nov. 24, 2022. His previous high in receptions was eight vs. Chicago on Oct. 24, 2022, and his previous high in receiving yards was 72 yards on Oct. 30, 2022, at the New York Jets.

STEVENSON HAS CAREER LONG RUN

• Stevenson had a career-long 64-yard touchdown run in the second quarter vs. Washington on Nov. 5,2023. His previous long was a 49-yard run vs. Detroit on Oct. 9, 2022 and his previous longest touchdown run was a 34-yard touchdown run at Las Vegas on Dec. 18, 2022. It is the longest touchdown run for a Patriots player since RB Damien Harris had a 64-yard touchdown run at Buffalo on Dec. 6, 2022. It is tied with Harris for the longest touchdown run by a Patriot player in the regular seasons since a 70-yard run by Curtis Martin on Sept. 21, 1997 vs. Chicago.

STEVENSON HAS FOURTH CAREER 100-YARD GAME

Stevenson had a career-high 172 yards rushing at Las Vegas on Dec. 18, 2022. It was his second 100-yard game of the year and fourth overall. He had 161 yards rushing vs. Detroit on Oct. 9, 2022. It is the 14th time in franchise history that a Patriots player has rushed for 160 vards or more.

STEVENSON HAS THIRD GAME WITH 9.0 AVERAGE

Stevenson finished 9 carries for 87 yards for a9.7-yard average vs. Washington on Nov. 5, 2023, the highest average of his career and the third time he had at least a 9.0-yard average. He had a 9.1-yard average at Las Vegas on Dec. 18, 022 and a 9.0-yard average at Buffalo on Jan. 8, 2023.

MOST TOUCHES

Stevenson had 27 overall offensive touches with 25 rushing attempts and two receptions vs. Detroit (Oct. 9, 2022). It is the most offensive touches since RB Dion Lewis had 32 offensive touches with 26 rushing attempts and six receptions on Dec. 31, 2017, vs. the New York Jets.



STRANGE FACEMASK

2022 first-round draft pick OL Cole Strange started wearing the vertical bar facemask his senior season at Chattanooga. The idea started when the veteran offensive line group, who had been together for four years, wanted to do something different to finish out their final season playing alongside each other. They decided to all wear the same facemask and landed on the vertical bar. Strange brought the bar with him to the NFL and is one of only three NFL regulars to sport the vertical bar in their facemask.



THORNTON SCORES FIRST NFL TOUCHDOWN

WR Tyguan Thornton scored his first NFL touchdown on a 2-vard pass from QB Bailey Zappe in the third quarter at Cleveland on Oct. 16, 2022.

SCORES SECOND TD OF THE DAY ON A 19-YARD RUN

Thornton scored his second touchdown of the day on a 19-yard touchdown run in the fourth guarter at Cleveland on Oct. 16. He is the sixth Patriots wide receiver to score on a touchdown run and first since Cordarrelle Patterson in 2018. Thornton is the first Patriots wide receiver with a rushing touchdown and a receiving touchdown in the same game since David Patten at Indianapolis on Oct. 21, 2001.

RUSHING TOUCHDOWNS BY A PATRIOTS RECEIVER (REGULAR SEASON)

Tyquan Thornton

19-yard run at Cleveland on Oct. 16, 2022

Cordarrelle Patterson

5-yard touchdown run vs. Green Bay on Nov. 4, 2018

David Patten

29-yard touchdown run at Indianapolis on Oct. 21, 2001 Irving Fryar

8-yard touchdown run at Seattle on Nov. 17, 1985 **Darryl Stingley**

34-yard touchdown run vs. Kansas City on Sept. 18, 1977 Darryl Stingley

23-yard touchdown run vs. Baltimore on Oct. 6, 1974

(Postseason)

Deion Branch

23-yard touchdown run in AFC Championship at Pittsburgh Jan. 23, 2005



FROM HOUSTON BAPTIST, TO WESTERN KENTUCKY, TO NEW ENGLAND

QB Bailey Zappe played his first four college seasons at Houston Baptist before playing at Western Kentucky in 2021. While at Western Kentucky, Zappe set new all-time single season FBS records with 5,987 yards and 62 touchdown passes, breaking the record held by Texas Tech's B.J. Symons (5,833 in 2013) and Joe Burrow (60 touchdown passes in 2019).

BAILEY ZAPPE THROWS FOR OVER 300 YARDS

Zappe made his second straight start of the season at Cleveland on Oct. 16, 2022, and finished 24-of-34 for 309 yards with two touchdown passes en route to a 38-15 victory. He became the first Patriots rookie quarterback to win in his first home and first road game after starting in the 29-0 victory at home against Detroit on Oct. 9. Zappe had a passer rating of 118.4 against the Browns. He is the first rookie quarterback to win and record a 100-plus passer rating in his first two starts since Sonny Jurgensen in 1957. Zappe had a passer rating of 100 in his first start against the Lions.





PRO FOOTBALL HALL OF FAMER RICHARD SEYMOUR SEES GREATNESS AHEAD FOR CHRISTIAN BARMORE

- For a defensive lineman, if Patriots and Pro Football Hall of Famer Richard Seymour is in your corner, there are few better compliments or endorsements.
- "I think he has a ton of ability, natural ability, and he plays hard," Seymour told the Boston Herald. "I think he's going to be a problem for (opposing teams) for a long time to come. Hopefully he stays healthy and continues on the path he's on. I think he has a really bright future."



SECOND-MOST QUARTERBACK PRESSURES

 Barmore posted the second-most quarterback pressures for a first-year defensive tackle since 2006, according to Pro Football Focus. His 48 pressures in 2021 were two more than Aaron Donald had during his rookie season.



2022 ACCOMPLISHMENTS

 LB Ja'Whaun Bentley set a single-season career-high with 122 tackles in 2022. He surpassed his previous best of 108 total tackles in 2021. He became the 13th New England player to reach at least 120 total tackles in a season and the first Patriots player to do so since Jerod Mayo had 147 total tackles in 2012.



Ja'Whaun and his family were homeless starting his freshman year of high school, living with one set of grandparents, then the other, then an aunt. Ja'Whaun and his brother slept on couches and floors at times over the course of several years. Once Ja'Whaun entered the NFL, he was able to secure permanent housing for his family.



WHAT TO LOOK FOR IN 2023

DB Kyle Dugger scored three touchdowns in 2022 with two interceptions and a fumble returned for touchdowns. He needs one more defensive touchdown to tie Willie McGinest and Tedy Bruschi for the second-most defensive touchdowns in team history with four. Ty Law has the most defensive touchdowns with six.

MOST DEFENSIVE TOUCHDOWNS IN A CAREER FOR THE PATRIOTS

Player Touchdo	wns
Ty Law	6
Willie McGinest	4
Tedy Bruschi	4
Kyle Dugger	3
Ty Law	3
Asanti Samuel	3

PATRIOTS PLAYERS WITH AT LEAST TWO DEFENSIVE TOUCHDOWNS IN A SEASON

<u>Year</u>	Player Touchdo	own:
2022	Kyle Dugger	3
2019	Stephon Gilmore	2
2010	Gary Guyton	2
2003	Tedy Bruschi	2
2002	Tedy Bruschi	2
2001	Ty Law	2
2001	Otis Smith	2
1996	Willie McGinest	2
1994	Ricky Reynolds	2
1992	Vincent Brown	2
1987	Ronnie Lippett	2
1976	Prentice McCray	2
1963	Bob Suci	2
1961	Don Webb	2

DUGGER PLAYS ROLE IN FOUR OF THE 7 DEFENSIVE TDS

 Dugger played a major role in four of the NFL-best seven defensive touchdowns in 2022. In addition to his pick-6 against Miami, he returned an interception 16 yards for a touchdown at Las Vegas, returned a fumble 59 yards for a touchdown vs. Detroit and forced a fumble that LB Raekwon McMillan returned 23 yards for a touchdown in the third quarter at Arizona (12/12).

DUGGER EARNS HIS DEGREE

- Dugger helped put Lenoir-Rhyne University on the map, becoming the highest-drafted athlete in the Division II football program's history.
- Three years after being selected in the second round of the 2020 NFL Draft, a diligent Dugger has worked hard to finish his degree, earning a Bachelor's degree in psychology with the Class of 2023.

DUGGER SCORES ON A 59-YARD FUMBLE RETURN

 Dugger recovered a fumble vs. Detroit (10/9/22) that was forced on a 13-yard sack by LB Matthew Judon, and returned the ball 59 yards for a touchdown in the second quarter. It is the fourth-longest fumble return in team history. It was Dugger's first career touchdown.

LONGEST FUMBLE RETURNS IN TEAM HISTORY

<u>Player</u>	Game	Fumble Return
Shea McClellin	at Miami (Jan. 1, 2017)	69-yard return
Richard Seymou	r at Buffalo (Oct. 3, 2004)	68-yard TD return
Rob Ninkovich	at San Diego (Oct. 24, 2010)	63-yard return
Kyle Dugger	vs Detroit (Oct 9 2022)	59-vard TD return



GONZALEZ RECORDS HIS FIRST CAREER INTERCEPTION

CB Christian Gonzalez recorded his first NFL interception in the fourth quarter vs. Miami on Sept. 17, 2023 when he picked off a deep pass by Miami QB Tua Tagovailoa intended for Tyreek Hill.

GONZALEZ RECORDS HIS FIRST CAREER INTERCEPTION

Gonzalez was named the Defensive Rookie of the Month for September by the National Football League, becoming the fifth Patriots player to win a rookie of the month honor and the third defensive player to earn the award. Gonzalez joins QB Mac Jones (November of 2021), DE Chandler Jones (September of 2012), LB Jerod Mayo (October of 2008) and WR Deion Branch (September of 2002).



A PICK-6 AND A FORCED FUMBLE IN NFL STARTING DEBUT

Patriots 2022 fourth-round pick Jack Jones was in the starting lineup at cornerback at Green Bay on Oct. 2, 2021, in place of the injured Jalen Mills. It was Jones' first NFL start. He forced and recovered a fumble on WR Romeo Doubs in the first quarter to give the Patriots a first down at the 50-yard line. Later in the second quarter, he intercepted QB Aaron Rodgers pass and returned it 40 yards for a touchdown. It was only the second time that Rodgers has had an interception returned for a touchdown at Lambeau Field (3,511 pass attempts). Jones is the first rookie in NFL history with a forced fumble, a fumble recovered and an interception returned for a touchdown in a single game.

JONES HAD SECOND STRAIGHT GAME WITH A PICK

Jones intercepted a QB Jared Goff pass at the New England 3-yard line
in the first quarter vs. Detroit (10/9/22) for his second straight game with a
pick. At Green Bay, he intercepted QB Aaron Rodgers and returned it 40
yards for a touchdown. Jones is the first New England rookie with a pick
in back-to-back games since 2013, when Logan Ryan and Duron Harmon
each had games with back-to-back interceptions.



CAREER-HIGH WITH FOURTH INTERCEPTION

 DB Jonathan Jones intercepted Miami QB Skylar Thompson (01/01/22) in the fourth quarter for his fourth interception of the season, a new single-season career-high. He had three interceptions in 2018.

JONES SCORES FIRST NFL TOUCHDOWN

 Jones picked off a pass from Indianapolis QB Sam Ehlinger (11/6/22) in the fourth quarter and returned it 17 yards for his first career touchdown.

JONES BLOCK PARTY

Jones returned an interception for a touchdown and blocked a punt vs. Indianapolis on Nov. 6, 2022. He is the fifth player to have a pick-6 and a blocked kick in the same game since 2000 and the first to have a blocked punt and a pick-6 in the same game since Patrick Chung in 2010 with the Patriots at Miami on Oct. 4, 2010.

PLAYERS WITH A PICK-6 AND A BLOCKED KICK IN THE SAME GAME (SINCE 2000)

Player	Team	Opponent
Jonathan Jones	Patriots	vs Indianapolis (Nov. 6, 2022) – Blocked Punt
Minkah Fitzpatrick	Steelers	at Cincinnati (Sept. 11, 2022) – Blocked Extra Point
Patrick Chung	Patriots	at Miami (Oct. 4, 2010) – Blocked punt and Field Goal
Julius Peppers	Panthers	at Tampa Bay (Nov. 28, 2004) – Blocked Field Goal
Chad Williams	Baltimore	at Cincinnati (Dec. 1, 2002) – Blocked Punt



WHAT TO LOOK FOR IN 2023

- LB Matthew Judon led the team with a career-high 15½ sacks in 2022 following a team-leading 12½ sacks in 2021. He can join Tony McGee (12 in 1977, 11½ in 1978 and 10½ in 1979) as the only Patriots player with three straight double-digit sack seasons.
- Judon has registered double-digit sack totals in each of his first two seasons in New England and can join Andre Tippett (3) and Tony Mc-Gee (3) as the only Patriots players with three double-digit sack totals.
- Judon registered 28 total sacks in the last two seasons (15½ in 2022 and 12½ in 2021). He needs 16½ sacks in 2023 to match the best three-year total in New England history with 44½ sacks by Andre Tippett (18½ in 1984, 16½ in 1985 and 9½ in 1986).

2022 ACCOMPLISHMENTS

- Judon was selected to represent the New England Patriots in the 2023 NFL Pro Bowl. Judon has earned four consecutive Pro Bowl berths, including two straight with the Patriots.
- PRO BOWL
- Judon led the team with 12½ sacks in 2021 and reached a career-high 15½ sacks in 2022 to become the fourth Patriots player with back-to-back 10-plus sack totals, joining Garin Veris (10 in 1985 and 11 in 1986), Andre Tippett (18½ in 1984 and 16½ in 1985) and Tony McGee (12 in 1977, 11½ in 1978 and 10½ in 1979). Judon also joined Tippett (3), McGee (3), Veris (2) and Chandler Jones (2) as the only Patriots to register more than one double-digit sack total.
- Judon registered a sack in each of the first five games of the 2022 season. He is the first New England player to start a season with at least one sack in each of the first five games to start a season. Patriots and Pro Football Hall of Famer Andre Tippett began the 1986 season with one sack in each of the first four games.
- Pro Football Hall of Famer Andre Tippett is the only Patriots player to record more sacks in a season than Judon's 15½ in 2022, with Tippett recording 18½ in 1984 and 16½ in 1985.

WEEK 5 AFC DEFENSIVE PLAYER OF THE WEEK

- Judon was named AFC Defensive Player of the Week by the National Football League for his performance in the Patriots 29-0 shutout victory over the Detroit Lions on Oct. 9, 2022. Detroit entered the game with the top-ranked offense and was averaging 35 points per game. Judon had a 9-yard sack of QB Jared Goff in the second quarter and then forced a fumble on a 13-yard sack later in the second quarter that was returned for a 59-yard touchdown by DB Kyle Dugger.
- It is the second Player of the Week Award for Judon in his career. He earned AFC Defensive Player of the Week honors following a Week 11 performance in 2017 while with Baltimore.

12TH MULTI-SACK GAME: SIX WITH PATS

 Judon had two sacks at the New York Jets on Sept. 24, 2023, his 12th multi-sack game, including his sixth with the Patriots.

JUDON'S TWO-SACK GAMES

Sacks	Opponent	<u>Date</u>
3	Indianapolis	11/06/2022
3	Oakland	11/25/2018
21/2	Chicago	10/24/2022
21/2	New Orleans	9/26/2021
2	at N.Y. Jets	9/24/2023
2	Detroit	10/9/2022
2	at Houston	10/10/2021
2	at Washington	10/04/2020
2	Houston	11/17/2019
2	at Green Bay	11/19/2017
2	Chicago	10/15/2017
2	at N.Y. Jets	10/23/2016

SEVEN ACTIVE LBS WITH 60 CAREER SACKS

 Judon is one of seven active linebackers with 60 career sacks. He is also fourth in the NFL in sacks since 2021.

MOST SACKS AMONG ACTIVE LINEBACKERS

Player	Sacks
Von Miller	123.5
Justin Houston	112.0
Khalil Mack	91.5
T.J. Watt	87.0
Danielle Hunter	81.0
Matthew Judon	66.5
Joey Bosa	64.5

MOST SACKS IN THE NFL SINCE 2021

<u>Player</u>	Team
Myles Garrett	41.5
T.J. Watt	37.5
Nick Bosa	37.0
Haason Reddick	34.5
Micah Parsons	34.0
Matthew Judon	32

JUDON HITS THE QB

 Judon ranks fourth in the NFL with 136 quarterback hits since 2018. He was tied for fourth in 2022 with 28 quarterback hits.

MOST QUARTERBACK HITS SINCE 2018

Team	QB Hits
Pittsburgh	167
Cleveland	142
LA Rams	142
Patriots	136
Kansas City	136
San Francisco	125
BAL/GB/MIN/CLE.	119
Indianapolis	109
	Team Pittsburgh

REPRESENTING FAMILY

Judon wore jersey #99 during his five seasons with the Baltimore Ravens, but chose jersey #9 upon joining New England in 2021. Said Judon, "I'm one of 10 children, so I got nine siblings. Every time I go out there, I represent them. I like nine. That's one of the reasons I rock it. Ninety-nine was taken, so I chose to use the new rule and getting on it."

TEAM RECORD FOR MOST SACKS IN FIRST FIVE GAMES

Judon set a team record with 6½ sacks through the first five games in 2021. He had six sacks in the first five games of the 2022 season. The previous record was 5½ sacks by Chandler Jones in 2015 and Andre Tippett in 1984.

JUDON SETS CAREER-HIGH WITH 151/2 SACKS IN 2022

PATRIOTS 10-PLUS SACK SEASONS

AIRIOIS	IU-PLUS SACK	SEASON
Sacks	Player	Year
12	Tony McGee	1977
10	Ray Hamilton	1977
111/2	Tony McGee	1978
101/2	Tony McGee	1979
181/2	Andre Tippett	1984
161/2	Andre Tippett	1985
10	Garin Veris	1985
11	Garin Veris	1986
12 ½	Andre Tippett	1987
11	Willie McGinest	1995
12 ½	Mike Vrabel	2007
10	Tully Banta-Cain	2009
10	Mark Anderson	2011
10	Andre Carter	2011
111/2	Chandler Jones	2013
12 ½	Chandler Jones	2015
12 ½	Matthew Judon	2021
151/2	Matthew Judon	2022
111/2	Josh Uche	2022



THE RISE OF THE GREEN GOBLIN

- DB Jalen Mills has embraced his nickname "The Green Goblin." The
 origins of the nickname started out as a joke during his rookie season
 with Philadelphia when he dyed his hair green. Mills is not sure whether it was a coach or the media, but the spiderman villain nickname
 stuck
- Said Mills, "It just kind of came from my rookie year and then just throughout my years playing for the Eagles, my style of play. That's what I get it from. It's kind of something that I stuck with."

A NUMBER CHANGE WITH A STORY

Late in the Eagles' eventual Super Bowl-winning season, Jalen's Uncle Uhkoto lost his battle with cancer. The once-close relatives had long since drifted apart and fallen out of touch. As a result, only in the wake of Uhkoto's death did Jalen learn that his uncle — a man who otherwise shunned sports — could quote his nephew's NFL statistics chapter and verse: every pass breakup, every interception, every tackle, every game, Uhkoto was keeping track of Jalen. The discovery left him with a heavy heart.

"It kind of broke me down," Jalen revealed, "because we had grown apart. We were close at one point in time. It took that moment for me to realize, this is a man I looked up to as a younger kid, and now he was looking up to me, keeping up with sports that he didn't even care about. So, I wanted to honor him in my own quiet way."

In 2021, Mills got that opportunity. After signing his free-agent contract with New England, Jalen learned that the NFL would relax its jersey number restrictions, allowing certain positions beyond kickers, punters and quarterbacks to wear single-digits on their uniforms.

Mills, who wore 31 and 21 at times as an Eagle, chose No. 2 in New England. Almost no one ever called Uhkoto – pronounced uh-COO-too – by his full name. They preferred his shortened nickname: Two.



VERSATILITY

- "I'm one of the guys that when you ask me what position I play, I say 'defense.' I want to be able to line up everywhere, and most importantly, I want to be able to produce everywhere."
- Began his career in 2014 in San Diego focusing on special teams and was selected to his first Pro Bowl in 2018 as a special teamer. His 2018 Pro Bowl berth was the only one that Matthew Slater did not get voted to from 2011-2021.
- Started all 16 games at safety in 2020 for the Patriots and led the team in tackles with a career-high 107.



ASK AND JAHLANI RECEIVED

LB Jahlani Tavai starred in high school as a nose guard. He was undersized and did not attract the attention of many colleges. But after finding out one of the English teachers at his high school was the son of then-Hawaii coach Norm Chow, he reached out to the teacher, Cameron Chow, and asked if Cameron could tell his dad to scout his tape. Cameron followed up and passed along Jahlani's tape to his dad, and the very next day Jahlani had a scholarship offer. According to Jahlani, his football career would have been over after high school if it wasn't for this connection.



WHAT TO LOOK FOR IN 2023

• LB Josh Uche had a career-high 11½ sacks in 2022 and can become the fifth Patriots player with back-to-back 10-plus sack totals, joining Matthew Judon (15½ in 2022 and 12½ in 2021), Garin Veris (10 in 1985 and 11 in 1986), Andre Tippett (18½ in 1984 and 16½ in 1985) and Tony McGee (12 in 1977, 11½ in 1978 and 10½ in 1979). Uche can join Tippett (3), Tony McGee (3), Garin Veris (2), Chandler Jones (2) and Judon (2) as the only Patriots to register more than one double-digit sack total.

LB JOSH UCHE WITH CAREER-HIGH 11 1/2 SACKS

Uche finished with a career-high 11½ sacks in 2022.

MOST SACKS UNDER BELICHICK WITH THE PATRIOTS

<u>Player</u>	Sacks
Matthew Judon (2022)	151/2
Matthew Judon (2021)	121/2
Chandler Jones (2015)	121/2
Mike Vrabel (2007)	121/2
Josh Uche (2022)	111/2
Chandler Jones (2013)	111/2

CAREER-HIGH THREE SACKS

Uche registered a career-high three sacks after dropping Indianapolis QB Sam Ehlinger (11/6/22) for a 2-yard loss and an 8-yard loss in the second quarter and a 1-yard sack in the third quarter. He has three career games with at least two sacks. He had his first two-sack game after registering two fourth quarter sacks at the New York Jets on Sept. 19, 2021, and also had two sacks vs. Buffalo on Dec. 1, 2022.

UCHE HAD TWO 3-SACK GAMES IN 2022

 Uche had his second 3-sack game of the 2022 season at Arizona on Dec. 12. He was named AFC Defensive Player of the Week for his efforts. Uche also had three sacks at the New York Jets on Oct. 30. Andre Tippett (3 in 1985 and 3 in 1987) and Mike Vrabel (2 in 2007) are the only Patriots players with multiple 3-sack games in a season.

UCHE FOLLOWED A 2-SACK GAME WITH 3 SACKS

 Uche had two sacks vs. Buffalo on Dec. 1, 2022, and followed that game with three sacks against Arizona (12/12/22). He is the first Patriots player since Trey Flowers in 2016 to have back-to-back games with at least two sacks. Flowers had two sacks at Buffalo (10/30) followed by two sacks vs. Seattle (11/13).



SECOND TIME TEAM CAPTAIN


 Deatrich Wise Jr. has been named a team captain for the last two seasons.

DEATRICH WISE JR. RECORDS THREE SACKS VS. BALTIMORE

- Wise had his first career three-sack game after a 3-yard sack in the first quarter, an 8-yard sack and a 1-yard sack in the second quarter vs. Baltimore on Sept. 25, 2022. His previous best was 1½ sacks, which he accomplished three times vs. Buffalo (12/24/17), vs. Houston (9/9/18) and vs. Cleveland (11/14/21).
- Wise is the fifth Patriots player to register three sacks in a half. DL Henry Thomas had three sacks in the first half at St. Louis on Dec. 13, 1998. LB Tully Banta-Cain had three sacks in the second half at Buffalo on Dec. 20, 2009, DL Jarvis Green had three sacks in the second half at Cincinnati on Oct. 1, 2006, and Josh Uche at Arizona on Dec. 12, 2022.

2022 RON BURTON COMMUNITY SERVICE AWARD WINNER

• Wise was honored with the 2022 Ron Burton Community Service Award at the Patriots Premiere last September for his dedication to serving his community. After receiving the award, Wise said, "You don't go out in the community for the gratification. You just do it because it's in your heart to do. It's an honor to win an award of this prestige and to be in the same group as everybody who's won that before and have my name with the Burton family."







FROM WALK-ON TO ALL-AMERICAN

Bryce Baringer had an unconventional path to the NFL. He began his collegiate career by earning a walk-on spot at Illinois in 2018 as a true freshman, but due to being buried on the depth chart and the cost of out-of-state tuition, he transferred home to Michigan State as a reqular student. Outside of a four-game stint on the Michigan State team due to injuries on the roster, Baringer did not have a walk-on spot available to him in 2019. After a year serving as the team's photographer to maintain access to the facilities to train, Baringer attended an open tryout with a new coaching staff at the Spartans and made the team, establishing himself as the Spartans top punter in 2020 and going on to have record-breaking seasons in 2021 and 2022. In 2022, he was named the Big 10 Punter of the Year and a consensus All-American by all five major associations.



WHAT TO LOOK FOR IN 2023

- DB Marcus Jones scored on a 48-yard touchdown reception vs. Buffalo on Dec. 1, 2022. If he scores on offense in 2023, he will join LB Mike Vrabel (8 touchdown receptions) as the only defensive player with more than one touchdown on offense in team history. Vrabel also has the most offensive touchdowns by an NFL defensive player with 10 in the regular season.
- Jones returned a punt 84 yards for a touchdown vs. the New York Jets on Nov. 20, 2022. If he returns a kickoff for a touchdown in 2023, he will become the first New England player to return a punt and a kickoff for a touchdown. He returned 27 kickoffs for 645 yards as a rookie.
- If Jones returns a punt for a touchdown in 2023, he will join Julian Edelman (4), Troy Brown (3), Irving Fryar (3) and Mike Haynes (2) as the only Patriots players with more than one punt returned for a touchdown.
- Jones handled kickoff and punt return duties as a rookie in 2022. He will look to become the first Patriots player to ever return a kickoff for a touchdown and punt for a touchdown in the same season and the first NFL player to accomplish the feat since 2019 when Jamal Agnew
- Jones scored on offense, defense and special teams in 2022. He is the only player to score in all three phases in a single season since 1970. He is one of ten players to score on offense, defense and special teams during their NFL career.

TEN NFL PLAYERS TO SCORE ON OFFENSE, DEFENSE AND SPECIAL TEAMS IN THEIR CAREER

PLAYERS

Deion Sanders George Martin Nolan Cromwell Terence Newman **Bobby Humphery** William White Mike Fuller

Marcus Jones

Chris Moore Dale Carter

JONES NAMED FIRST-TEAM ALL-PRO

Jones, who won the 2021 Paul Hornung Award as the nation's most versatile player after returning two punts and two kickoff returns for a touchdown in college in 2021, finished second in the NFL with a 12.5yard punt return average, second in total return yards with 1,007 and seventh in kickoff return average with a 23.9 average. He was named to the Associated Press All-Pro First Team as a punt returner, the first Patriots rookie to be named All-Pro First Team

HIGHEST PUNT RETURN AVERAGE (MINIMUM OF 20 RETURNS)

Player Punt Return Average Kalif Raymond Marcus Jones DeAndre Carter

MOST TOTAL RETURN YARDS IN THE NFL

Player	Total Return	Yards
Keisean Nixon		1,149
Marcus Jones		1,007
Ray-Ray McClo	ud III	955

HIGHEST KICKOFF RETURN AVERAGE (MINIMUM OF 23 RETURNS)

KICKOT	<u>t Keturr</u>	<u>ı Average</u>
vers		31.1
xon		28.8
es Jr.		27.6
cson		26.7
ngwu		26.3
rd		24.1
nes		23.9
	vers ixon es Jr. kson ngwu ord nes	xon es Jr. kson ngwu ird

JONES SCORES ON OFFENSE. DEFENSE AND SPECIAL TEAMS

Jones returned a third quarter interception 69 yards for a touchdown vs. Cincinnati on Dec. 24, 2022. He scored on a punt return for a touchdown, a touchdown reception and an interception returned for a touchdown to become the fourth player in NFL history to do so in a season, joining Frank Bacon (1920), Bill Dudley (1947) and Tommy Harmon (1947). Jones returned a punt 84 yards for a touchdown vs. the New York Jets on Nov. 20 and scored on a 48-yard touchdown pass vs. Buffalo on Dec. 1 in addition to the pick-6 against the Bengals. The only other player in the Super Bowl era to score a 40-plus touchdown in each of those ways in their entire career is Deion Sand-



FIRST DB TO CATCH A TD ON OFFENSE SINCE 2000

Jones, who made his first career start on defense vs. Buffalo on Dec. 1, 2022, also lined up on offense and scored on a 48-yard touchdown pass from QB Mac Jones on his first play from scrimmage in the first quarter. Jones became the first defensive back to record a touchdown reception on offense since 2000 when S Marcus Coleman of the New York Jets caught a 45-yard touchdown pass from QB Vinny Testaverde against Buffalo on Sept. 17, 2000. Jones caught 15 passes for 137 yards with one receiving touchdown during his college career. He scored on a 47-yard touchdown pass vs. Navy on Sept. 25, 2021. Jones joins LB Mike Vrabel (six 1-yard touchdowns and four 2-yard touchdowns from Tom Brady), LB Elandon Roberts (38-yard touchdown pass from Brady vs. Miami on Dec. 29, 2019) and LB/DE John Tanner (2-yard as the only pass from QB Jim Plunkett on Nov. 24, 1974 at Baltimore) as the only New England defensive players to catch touchdowns.

FIRST PAT TO CATCH A TD ON FIRST RECEPTION SINCE 2019

Jones is the first Patriots player to catch a touchdown on his first reception since LB Elandon Roberts caught a 38-yard touchdown pass in the third quarter vs Miami on Dec. 29, 2019. Jones's 48-yard touchdown on his first offensive play is the longest by a Patriots player on his first play since WR Stephen Starring caught a 73-yard touchdown pass from Steve Grogan on his first offensive play vs. Baltimore on Sept. 4, 1983.

9TH PATRIOT TO SCORE ON FIRST CAREER RECEPTION

 Since 1990, DB Marcus Jones is the ninth Patriots player with a touchdown reception on his first NFL reception.

DB Marcus Jones, vs. Buffalo, Dec. 1, 2022 – 48-yd TD reception LB Elandon Roberts, vs. Miami, Dec. 29, 2019 – 38-yd TD reception TE Matt Lengel, vs. NY Jets, Dec. 24, 2016 – 18-yd TD reception WR Aaron Dobson, vs. NY Jets, Sept. 12, 2013 – 39-yd TD reception TE Rob Gronkowski, vs. Cincinnati, Sept. 12 2010 – 1-yd TD reception OL Tom Ashworth, vs. Tampa Bay, Dec. 17, 2005 – 1-yd TD reception LB Mike Vrabel, at San Diego, Sept. 29, 2002 – 1-yd TD reception TE Lovett Purnell, vs. N.Y. Jets, Sept. 14, 1997 – 10-yd TD reception TE Mike Bartrum, at Baltimore, Oct. 6, 1996 – 1-yd reception

JONES MAKES FIRST NFL START

Jones made his first NFL start as a defensive back in a nickel defensive alignment vs. Buffalo on Dec. 1, 2022. He finished the game with one pass defensed. He also had one special teams tackle.

JONES RETURNS PUNT 84 YARDS FOR A TOUCHDOWN

Jones returned a fourth quarter punt 84 yards for a touchdown vs. the New York Jets on Nov. 20, 2022 with five seconds to play. It is tied with Julian Edelman (84-yard touchdown return vs. Denver on Nov. 2, 2014) for the fifth-longest punt return in team history. Jones was the first player with a punt return for a touchdown in 2022. Jones' punt return for a touchdown is the first for the Patriots since Gunner Olszewski's 70-yard return at the LA Chargers on Dec. 6, 2020.

LAST MINUTE GAME WINNER

Jones is the sixth player in the NFL to record a game-winning punt-return for a touchdown in the final two minutes of regulation or in overtime since 1970, joining Patrick Peterson (Nov. 6, 2011), DeSean Jackson (Dec. 19, 2010), Brian Westbrook (Oct. 19, 2003), Tamarick Vanover (Oct 9, 1995) and Walter Stanley (Nov. 27, 1986).

 Jones' punt return for a touchdown with five seconds remaining vs. the New York Jets (11/20) marked the second-latest game-winning punt return for a touchdown in regulation since 1970, trailing only DeSean Jackson (no time remaining on Dec. 19, 2010) who returned a punt 65-yards for a touchdown in Philadelphia's win at the New York Giants.

JONES' 84-YARD PUNT RETURN IS SECOND LONGEST GO-AHEAD TD IN 4TH QUARTER IN TEAM HISTORY

 Jones' 84-yard punt return for a touchdown is the second longest goahead 4th quarter touchdown in team history. The only longer return was the 91-yard missed field goal return for a touchdown by Ron Burton at Denver on Nov. 11. 1962.

WEEK 11 AFC SPECIAL TEAMS PLAYER OF THE WEEK

Jones was named AFC Special Teams Player of the Week by the National Football League for his performance in the Patriots 10-3 victory over the New York Jets in Week 11.

JONES JOINS DEION SANDERS AS TRIPLE-THREAT

 Jones registered his first career interception in the third quarter at Arizona on Dec. 12, 2022. He had a 48-yard touchdown reception vs. Buffalo (12/1/22) and returned a punt 84 yards for a touchdown vs. the New York Jets (11/20/22). The only other NFL player with a receiving touchdown, a punt or kick returned for a touchdown and an interception in the same season is Deion Sanders in 1992.



SCHOOLER - SPECIAL TEAMS ACE

 Brenden Schooler recovered his second fumble on the punt return team when he recovered a muffed punt return by WR Chester Rogers in the fourth quarter at Cleveland (10/16/22). Schooler also recovered a muffed punt at Pittsburgh (9/18/22). Schooler had a team-leading 14 special teams tackles in 2022, including 11 solo special teams tackles.

SCHOOLER RECORDS 1ST CAREER BLOCKED FIELD GOAL

Schooler blocked a 49-yard field goal attempt in the third quarter vs. Miami on Sept. 17, 2023 for his first career field goal block. It was the Patriots first blocked field goal attempt since DB Cody Davis blocked a 58-yard attempt at the LA Chargers on Dec. 6, 2020 that was returned 44 yards for a touchdown by S Devin McCourty. In 2022, the Patriots had one blocked kick when DB Jonathan Jones blocked a punt vs. Indianapolis on Nov. 6, 2022.

LEADER WITH 11 SPECIAL TEAMS TACKLES

Schooler added three special teams tackles vs. Washington on Nov. 5, 2023 to push his 2023 season totals to an NFL-leading 11. It is the second straight year he has reached double-digit special teams tackles. As a rookie in 2022, he had a team-leading 14 special teams tackles. He is the first NFL player to begin his career with two straight 10-plus special teams tackle seasons since LB Grant Stuard with 11 special teams tackles in 2021 when he played with Tampa Bay and 11 special teams tackles in 2022 when he played for Indianapolis.





WHAT TO LOOK FOR IN 2023

- Matthew Slater has earned an NFL record 10 special teams Pro Bowl invitations and will look to add to that in 2023. His 10 Pro Bowl berths with the Patriots are second to the 14 by Tom Brady.
- Slater entered his 16th consecutive season with the Patriots in 2023, tied with Steve Grogan, behind only the 20 by Tom Brady.
- Slater has played in 232 regular season games, behind the 285 by Tom Brady.
- Slater enters the 2023 season having played in 25 postseason games, tied for the ninth-most postseason games played in NFL history.
- Slater has recorded 10 or more special tackles in an NFL-leading 11 seasons since 2000.

2022 ACCOMPLISHMENTS

 Slater recorded 13 special teams tackles in 2022 for his 11th season with double-digit special teams tackles.

MOST SEASONS WITH 10 OR MORE SPECIAL TEAMS TACKLES SINCE 2000

	IACKEES SIITEE 2	-000
Player	Seasons with 10 Specia	I Teams Tackles
Matthew	Slater	11
Larry Izzo		9
Nick Bello	re	8
Justin Bet	hel	8
Gary Stills		8

NOTEWORTHY

- Slater earned his 10th Pro Bowl invitation in 2021, extending his NFL record for most Pro Bowl selections as a special teamer. Slater has the second-most Pro Bowl selections as a Patriot with 10. Tom Brady holds the franchise record with 14. Slater is one of two active players to be selected to 10 Pro Bowls, joining Aaron Rodgers (10).
- Slater is in his 16th consecutive season in 2023, tied with Steve Grogan for second, behind only the 20 by Tom Brady.
- Slater has played in 115 games at Gillette Stadium, the second-most games played at Gillette as a member of the Patriots, behind Tom Brady (134).
- Slater has played in 25 postseason games, tied for the ninth-most postseason games played in NFL history.

REGARDED HIGHLY BY HEAD COACH BILL BELICHICK

• ESPN Patriots beat writer Mike Reiss reported Bill Belichick complimenting Slater on being one of the best on special teams. "[He] will go up there, in the kicking game, with [Tom] Brady on offense and [Lawrence] Taylor on defense. So I feel very, very fortunate to have the opportunity to coach all the players, but I'd say those three in particular."

SLATER RANKS SECOND IN GAMES PLAYED

 Slater has played in 232 games with New England). He is one of six Patriots players to reach 200 regular season games.

MOST REGULAR SEASON GAMES PLAYED

285	Tom Brady
232	Matthew Slater
212	Bruce Armstrong
206	Julius Adams
205	Devin McCourty
204	Stephen Gostkowski

Slater is one of four Patriots players to play in 100 career regular season games at Gillette Stadium.

MOST REGULAR SEASON GILLETTE STADIUM GAMES PLAYED FOR THE PATRIOTS

134	Tom Brady
115	Matthew Slater
102	Devin McCourty
102	Stephen Gostkowski

LIKE FATHER LIKE SON

Slater is one of 10 sons of Hall of Fame members to be drafted in NFL history.

HALL OF FAME FATHERS WITH SONS DRAFTED IN THE NFL

Jackie Slater (class of 2001) - son, Matthew Slater (NE)

Bobby Bell (class of 1983) — son, Bobby Bell (NYJ)
Tony Dorsett (class of 1994) — son, Anthony Dorsett (HOU)
Bob Griese (class of 1990) — son, Brian Griese (DEN)
Russ Grimm (class of 2010) — son, Cody Grimm (TB)
Howie Long (class of 2000) — sons Chris Long (STL) and Kyle Long (CHI)
Bruce Matthews (class of 2007) — son, Jake Matthews (ATL)

Don Shula (class of 1997) – son, Mike Shula (TB)
Kellen Winslow (class of 1995) – son, Kellen Winslow (CLE)

ELECTED TEAM LEADER

- Slater has been named to 10 Pro Bowls for his special teams work, but perhaps more revealing of his value to New England is the fact that he was elected a captain by his teammates for the 13th straight season in 2023.
- He shared what it means to be a captain in a story published by The Boston Globe. "You have to be able to put others before yourself. Being a captain and leadership is about serving, and to me, that means a great deal of sacrifice putting aside personal agendas for the greater common goal. Leadership is equated with sacrifice. I think you have to be willing to do whatever it takes for the unit to succeed. I think you need to lead by example. A lot of times, it's about what you do, not what you say."

PRO BOWL RECORD

Slater has earned 10 Pro Bowl invitations (2011-17, 19-21) as a special teams player. Steve Tasker (1987, 90-95) has the second-most with seven Pro Bowl selections. Slater is also the only special teams player to earn seven consecutive Pro Bowls, which he did from 2011-17.



ALL-STAR COMBINATION

 Slater was voted to the Pro Bowl for seven straight seasons from 2011-17 and three more from 2019-21. Those 10 selections are three more than the seven that his father earned with the L.A. Rams. The Slater family's 17 combined Pro Bowls are the second-most among father-son contingents to have been voted to at least one Pro Bowl each.

MOST FATHER AND SON PRO BOWL SELECTIONS

Players	Pro Bowls
Archie (2), Peyton (14) and Eli Manning (4)	20
Jackie (7) and Matthew Slater (10)	17

SLATER'S EMERGENCE WAS SPECIAL

Bill Belichick acknowledged Matthew Slater's role as a gunner on special teams: "Matt is one of the best in the league," Belichick said. "Any time the punt return team has to double somebody, that makes it one less guy they can use somewhere else in the return. He almost always draws two guys out there unless they're in an eight-man rush. Most of the time, there's two guys out there — fourth-and-short, where they're trying to protect the box — but he draws a lot of double teams, and deservedly so. He does an outstanding job of covering punts."

SLATER'S SCORE

 During a 2007 game against Arizona State, UCLA's Matthew Slater returned a kickoff 89 yards for the final touchdown of his collegiate career. In the Patriots 16-10 win over Buffalo on Sept. 29, 2019, DB J.C. Jackson blocked a punt, which Slater returned 11 yards for his first NFL touchdown, 12 seasons after his last touchdown.

SLATER IS THE PATRIOTS ALL-TIME SPECIAL TEAMS LEADER

Slater is the team's all-time leader in special teams tackles with 174.
 Since 1994, Slater is third among all NFL players, behind only Larry Izzo (205) and Keith Burns (197).

MOST REGULAR SEASON SPECIAL TEAMS TACKLES

LAIL SEASSI	OI LOIAL I LAINI
174	Matthew Slate
143	Larry Izzo
91	Nate Ebner

SLATER EXTENDS HIS SPECIAL TEAMS LEAD

Slater added two special teams tackles in the 2021 postseason and now has 23 total postseason special teams tackles, the most postseason special teams tackles since the statistic was tracked beginning in 1994.

PATRIOTS ALL-TIME LEADING POSTSEASON SPECIAL TEAMS TACKLES

Player	Special Teams Tackles
Matthew Slater	23
Larry Izzo	17
Eric Alexander	13
Matt Chatham	13
Je'Rod Cherry	12

MOST POSTSEASON SPECIAL TEAMS TACKLES IN NFL HISTORY (SINCE 1994)

Player	Special Teams Tackles
Matthew Slater	23
Larry Izzo	21
Brendon Ayanbadejo	16
	16





PATRIOTS PLAYER FOUNDATION WORK



- The Josh Uche Foundation was created to empower and provide at-risk youth with educational advancement, resource programming, mentorship and mental health empowerment.
- Josh plans to start an annual football camp that incorporates yoga and athletic mobility to show young athletes that there's more to physical fitness than just lifting weights and running fast.
- On top of the introduction of the football camps, Josh Uche is currently in the process of developing a mental health app for athletes.



- Wise Up & Co. is a foundation started by Patriots defensive lineman Deatrich Wise Jr. and his brothers, Daniel and Solomon Wise. The brothers started the foundation to leverage their name off the field with the aim to have a positive impact on the community.
- Deatrich has been a community pillar by supporting organizations that share the same mission, to assist youth, fight hunger, and celebrate individuality. He has been involved with Big Brothers, Big Sisters and on a yearly basis, runs a Thanksgiving and Christmas drive to support those in the local Massachusetts community.
- To support the Wise Up & Co. Foundation or to find out more, scan the QR code.



The Chauxdown Foundation empowers at-risk youth through fitness, literacy and educational programming. The foundation has helped serve and impact over 2,000 youth in the Miami, Fla. and Plaquemine, Louisiana communities. Chauxdown has impacted the community in a variety of ways, from giving children toys to play with, to making sure they have the proper school supplies to receive proper education at school.



- The Lawrence Guy Family Foundation is a 501c(3) organization that provides resources and opportunities for financially disadvantaged families. Lawrence and his wife, Andrea Guy, established the foundation in 2019 with the goal to inspire and help families to achieve their full potential.
- The Guy family hosted their 11th annual "Guy Family Thanksgiving Giveaway" event at Orchard Gardens Boys & Girls Club of Boston on Tuesday, November 16, 2021. The foundation partnered with Roche Bros. Supermarkets to provide 150 families in need with groceries for their Thanksgiving meals. Each family received a turkey, fresh vegetables, sides, and fixings.
- On Tuesday, November 23, 2021, Lawrence & Andrea Guy donated 400 turkeys and Thanksgiving dinners to the students and families of the Martin Luther King School in Dorchester, Mass.

PATRIOTS PLAYER FOUNDATION WORK



The mission of the Jonathan Jones Next Step Foundation, Inc. is to educate youth on practical life application, to encourage professional development and to empower them through education and mentorship. Established in 2019, the idea was born from Jones' love and recognition for developing youth; whether it is by way of football camps, meal distributions or fundraisers, and to pour back into them. However, he was no stranger to volunteerism; growing up, he would volunteer in the community at a local soup kitchen and became a change agent at a young age. He knew that when he became a professional football player, he would then have the vehicle and platform to give back on a larger scale.



- The Slater Family Foundation was established in 2020 by Matthew Slater and his wife Dr. Shahrzad Slater. The Foundation aims at empowering individuals, churches, schools, and community groups in all aspects of health and well-being including: spiritual, relational, medical, educational, economical, environmental and to the Glory of God.
- In addition to the Foundation, Matthew and Shahrzad have over the years supported a range of non-profit organizations including; International Justice Mission, Compassion International, Ron Burton Training Village, World Vision, the ELISHA Project, Barnabas Fund, Voice of the Martyrs and Open Doors.
- In addition to building a foundation of their own, the Slaters hope to continue to work alongside non-profits, bringing attention to multiple causes and organizations.



- The mission of TB77 Cares is To change lives of under privileged youth by providing effective means and tools that will advance their opportunities and inspire hope.
- During the offseason, Trent visited the Old Colony YMCA for their final Digital Design Class put on in partnership with Ticker and Create. TB77 Cares sponsored the event where students learned how to use the game development platform, The Unreal Engine, to design their own 2D and 3D games.
- Over 450 kids in the Auburn City Schools District face food insecurity
 in the summer months. Trent was asked by his former professor at
 Florida if he wanted to be part of the event run by the Auburn College
 of Human Sciences. Trent agreed to match dollar for dollar of all donations to the Summer Sustenance Project that helped kids get their
 proper nutrition. Kids were able to pick up a week's worth of food and
 snacks each week throughout the summer.

CONSECUTIVE SEASONS AT .500

The Patriots have 35 seasons in which the team has finished above .500 since the 1970 merger. New England also led the NFL with 19 consecutive winning seasons (2001-19).

MOST CONSECUTIVE SEASONS AT .500 OR BETTER

Team	Seasons	Consecutive Seasons
Dallas	1965-85	21
New England	2001-19	19
Pittsburgh	2004-22	19
Cleveland	1957-73	17

STRONG IN THE SECOND HALF

Since 2001, the Patriots have done a remarkable job of finishing the season strong, compiling an NFL-best 122-47 (.722) record in games on or after Thanksgiving.

PATRIOTS BEFORE AND AFTER THANKSGIVING SINCE 2001

	511101		
Season	Pre-Thanksgiving	Post-Thanksgiving	Overall
2001	5-5 (.500)	9-0 (1.000)	14-5*
2002	6-5 (.545)	3-2 (.600)^	9-7
2003	9-2 (.818)	8-0 (1.000)	17-2*
2004	9-1 (.900)	8-1 (.889)	17-2*
2005	6-4 (.600)	5-3 (.625)	11-7*
2006	7-3 (.700)	7-2 (.778)	14-5*
2007	10-0 (1.000)	8-1 (.889)	18-1*
2008	7-4 (.636)	4-1 (.800)	11-5
2009	7-3 (.700)	3-4 (.429)	10-7*
2010	8-2 (.800)	6-1 (.857)^	14-3*
2011	7-3 (.700)	8-1 (.889)	15-4*
2012	7-3 (.700)	6-2 (.750)^	13-5*
2013	8-3 (.727)	5-2 (.714)	13-5*
2014	9-2 (.818)	6-2 (.750)	15-4*
2015	10-0 (1.000)	3-5 (.375)	13-5*
2016	8-2 (.800)	9-0 (1.000)	17-2*
2017	8-2 (.800)	7-2 (.778)	15-4*
2018	7-3 (.700)	7-2 (.778)	14-5*
2019	10-1 (.909)	2-4 (.333)	12-5*
2020	4-6 (.400)	3-3 (.500)	7-9
2021	7-4 (.636)	3-4 (.429)	10-8
2022	6-4 (.600)	2-5 (.286)^	8-9
Totals	165-62 (.727)	122-47 (.722)	287-109

^{*-}Includes playoffs ^Includes games played on Thanksgiving

BEST RECORDS ON OR AFTER THANKSGIVING SINCE 2001 (INCLUDING PLAYOFFS)

Team	W	L	T	Pct.
New England	122	47	0	.722
Pittsburgh	101	55	0	.647
Green Bay	100	56	0	.641
Philadelphia	94	63	0	.599
Seattle	91	66	0	.580

FORCING THE ISSUE

The Patriots lead the NFL with a plus-237 turnover margin since 1994.

NFL TURNOVER MARGIN SINCE 1994

New England	+237
Kansas City	+158
Green Bay	+130

SHARP AT GILLETTE

The Patriots not only have the second-best home record at their home stadium in the NFL since 1970, but the club also owns three 20-plus home win streaks in Gillette Stadium history: a 20-game regular season win streak from 2008-11 and two 21-game win streaks that includes the playoffs.

Gillette STADIUM

HIGHEST HOME WINNING PERCENTAGE SINCE 1970 (MINIMUM 25 GAMES)

Team	Stadium	W-L-T	Win Pct.
Miami	Orange Bowl	101-22-1	.819
New England	Gillette Stadium	135-39-0	.776
Minnesota	Metropolitan Stadium	64-23-1	.733
Pittsburgh	Three Rivers Stadium	169-67-0	.716
Denver	Mile High Stadium	167-66-4	.715

LONGEST HOME WINNING STREAK/PATRIOTS HISTORY (REGULAR SEASON ONLY)

Streak	First Win	Last Win
20	Dec. 21, 2008	Oct. 16, 2011
18	Oct. 22, 2017	Nov. 24, 2019
18	Dec. 29, 2002	Sept. 8, 2005
16	Dec. 30, 2012	Dec. 28, 2014
12	Nov. 26, 2006	Sept. 7, 2008
10	Sept. 18, 1976	Oct. 30. 1977

LONGEST HOME WINNING STREAK/NFL HISTORY (REGULAR SEASON)

Streak	Team
27	Miami (1971-74)
25	Green Bay (1995-98)
24	Denver (1996-98)
20	New England (2008-11)
20	Green Bay (1928-32)

LONGEST HOME WINNING STREAK/PATRIOTS HISTORY (REGULAR SEASON AND POSTSEASON)

Streak	First Win	Last Win
21	Oct. 22, 2017	Nov. 24, 2019
21	Dec. 29, 2002	Sept. 8, 2005

LONGEST HOME WINNING STREAK/NFL HISTORY (REGULAR SEASON AND POSTSEASON)

Streak	Team
31	Miami (1971-74)
29	Green Bay (1995-98)
21	New England (2017-19)
21	New England (2002-05)
20	Green Bay (1929-32)

TOP OFFENSE

The Patriots finished in the top-10 in offense for seven straight seasons (2007-13), third behind the San Francisco 49ers with 15 (1982-96) and the 11 straight by New Orleans (2006-16).

TOP-10 OFFENSE

Since the 1970 merger, the Patriots offense has finished with a top-10 ranking 23 times, including 13 times under Bill Belichick.

TOP-10 OFFENSE UNDER BILL BELICHICK

2018 5 393.4 2017 1 394.2 2016 4 386.3 2015 6 374.4 2013 7 384.5	16
2016	
20156	
2013	
2012427.9	
2011428.0	
2010	
200933 97.3	
2008 365.4	
2007411.3	
2005	
2004411.3	

BEND DON'T BREAK

The Patriots finished first in the NFL in total defense for the first time in team history in 2019 and first in points allowed for the third time in team history.

PATRIOTS DEFENSIVE RANKINGS SINCE 2000

Year	Avg. Points Allowed	Avg. Yds Allowed
2022	20.4.(11)	322.0(8)
2021	17.8 (2)	310.8 (4)
2020	22.1 (7)	353.8 (15)
2019	14.0 (1)	275.9 (1)
2018	20.3 (7)	359.1 (21)
2017	18.5 (5)	366.0 (29)
2016	15.6 (1)	326.4 (8)
2015	19.7 (10)	339.4 (9)
2014	19.5 (8)	344.1 (13)
2013	21.1 (10)	373.1 (26)
2012	20.7 (9t)	373.3 (25)
2011	21.4 (15)	411.1 (31)
2010	19.6 (8)	365.5 (25)
2009	17.8 (5)	320.2 (11)
	19.3 (8)	
2007	17.1 (4)	288.3 (4)
2006	14.8 (2)	294.4 (6)
2005	21.1 (17)	330.2 (26)
2004	16.3 (2t)	310.6 (9)
2003	14.9 (1)	291.6 (7)
2002	21.6 (17)	336.1 (23)
2001	17.0 (6)	334.5 (24)
	21.1 (17)	

HISTORIC SCORING CLIP

The Patriots had a historic scoring output over a three-game span in October and November 2014. New England tied a team record by scoring 40 or more points in three consecutive games from Oct. 26 to Nov. 16. The Patriots also scored 40 or more in three straight games in 2007. The Patriots have scored 40 or more points 71 times in team history, including 44 times since Bill Belichick became head coach in 2000, and 28 times since 2010.

MOST CONSECUTIVE GAMES WITH 40+ POINTS IN PATRIOTS HISTORY

Gm	Year	Game 1	Game 2	Game 3
3	2014	10/26/14 (51-23 v. CHI)	11/02/14 (43-21 v. DEN)	11/16/14 (42-20 @ IND)
3	2007	10/14/07 (48-27 @ DAL)	10/21/07 (49-28 @ MIA)	10/28/07 (52-7 v. WAS)
2	1962	09/21/62 (41-16 v. DEN)	10/06/62 (43-14 @ NYT)	
2	2002	09/15/02 (44-7 @ NYJ)	09/22/02 (41-38 v. KC)	
2	2008	12/14/08 (49-26 @ OAK)	12/21/08 (47-7 v. ARZ)	
2	2010	11/25/10 (45-24 @ DET)	12/06/10 (45-3 v. NYJ)	
2	2012	11/18/12 (59-24 v. IND)	11/22/12 (49-19 @ NYJ)	
2	2015	09/20/15 (40-32 @ BUF)	09/27/15 (51-17 vs. JACK)	

SCORING FLURRY

The Patriots scored three touchdowns in a 57-second span during the final two minutes of the first half against Chicago on Oct. 26, 2014, turning a 17-7 lead into a 38-7 cushion. It was the fastest three-touchdown flurry in the NFL since the Patriots had three touchdowns in 52 seconds against the New York Jets on Nov. 22, 2012. The Patriots are one of three teams to score three touchdowns in under a minute since the 1970 merger, and are the only team to have achieved the feat twice.

NFL TEAMS TO SCORE THREE TDS IN LESS THAN ONE MINUTE

Team	Opponent	Date
New England	Chicago	10/26/14
New England	N.Y. Jets	11/22/12
Seattle	Minnesota	09/29/02
Atlanta	Carolina	10/04/98

COMEBACKS FOR THE AGES

The Patriots have staged two historic come-from-behind victories over the past several seasons:

Bill Belichick coached the Patriots back from a 25-point deficit to win Super Bowl LI. A comeback of that magnitude is extremely rare. There had been 2,656 games in which a team led by 25 points or more in NFL history, including the postseason. Teams leading by 25 had recorded 2,647 wins, seven losses and two ties, a winning percentage of .997.

New England came back from a 24-point deficit to defeat the Broncos, 34-31, in overtime in a Sunday Night Football matchup on Nov. 24, 2013, marking the largest regular season comeback win in team history, after trailing 24-0 at halftime.

New England's previous best comeback win was from a 23-0 deficit to win, 38-23, vs. Seattle (09/16/84). The Patriots also came back from 22 points down to win at the New York Giants, 23-22 (12/21/96). The Patriots have come from 21 points down to win four times, most recently vs. Buffalo (01/01/12).

The Patriots Football Network (PFN) is the full portfolio of media offerings from the six-time Super Bowl Champion New England Patriots. PFN provides Patriots content produced both in-house and with media partners spanning print, television, radio and the Internet.

PATRIOTS ALL ACCESS

The Emmy Award-winning "Patriots All-Access" airs weekly throughout the season on WBZ-TV Channel 4 in Boston and regional affiliates throughout New England. "Patriots All-Access" features exclusive behind-the-scenes access and in-depth weekly features on Patriots players and personnel. Hosted by WBZ's Steve Burton, the show features weekly sit-downs with Bill Belichick, including the popular "Belestrator" segment where the coach breaks down upcoming opponents with Scott Zolak. T "Patriots All-Access" airs Fridays from 7-8 p.m. on WBZ-TV and Sunday from 9-10 a.m. on myTV38 in Boston. Check local listings for airtime.

PATRIOTS THIS WEEK

Insider information. Passionate debate. Timely analysis. That's what "Patriots This Week" delivers. The show is hosted by Bob Socci and features former Patriots QB Scott Zolak and Levin Reid for this fast-paced, half-hour of football talk.

PATRIOTS.COM

NEWS

The team's official website offers all the Patriots news and transactions as well as exclusive video, audio, photos and features.

VIDEO

The Patriots offer video ready for any device with a screen. Live video includes every Bill Belichick and Mac Jones press conference, the Dunkin Pregame Show and the Postgame Show presented by Cyberseason, along with other events such as special episodes of Patriots All Access and the Patriots Hall of Fame induction ceremony. On demand video ranges from daily news updates, special features, player interviews, game highlights, podcasts and Patriots Cheerleaders. Video offerings also include exclusive content such as postgame locker room celebrations and the "Belichick Breakdown" where Coach gives his unique insight into opponents and plays.

AUDIO

Live, original radio shows and on demand podcasts produced from the studios at Gillette Stadium are available on Patriots.com, the Patriots app, and most of the popular podcast platforms. The lineup includes "Patriots Unfiltered," the team's flagship show featuring the content producers from Patriots.com. Other live shows include "Catch-22" with Evan Lazar and Alex Barth and "Patriots Playbook" with John Rooke. The Patriots podcast offerings include the above shows as well as "Pats From the Past", where Patriots Senior Editor, Paul Perillo and Senior Executive Producer Matt Smith, sit down for extended conversations with former Patriots. The show's long format and Perillo and Smith's combined 40-plus years of experience with the team make for great interviews with fan favorites over the decades. Additional audio and podcast content includes video conferences and conference calls, player interviews, Training Campcast, Patriots Prospect Reports and special live NFL Draft shows. Check Patriots.com for in-season and offseason schedules.

PHOTOS

The Patriots in-house photographers produce the largest selection of Patriots game action and behind-the-scenes photos in the world. Hundreds of player and cheerleader galleries will keep you clicking!

PATRIOTS SOCIAL MEDIA

Over 17 million people follow the Patriots on their various social media accounts where content is generated on a daily basis for each platform. The Patriots are active on multiple platforms including Facebook (NewEnglandPatriots), Twitter (@patriots), Instagram (@patriots), Snapchat ('patriots'), YouTube (patriots), TikTok (@patriots), LinkedIn and Pinterest (patriots).

PATRIOTS MONDAY ON WEEK

WEEI Sports Radio broadcasts Patriots Monday each week, offering fans unique insight and analysis from Bill Belichick and Patriots players. WEEI will broadcast Patriots Monday each Monday, kicking off with The Greg Hill Morning Show at 6 a.m., followed by Andy Gresh and Christian Fauria at 10 a.m. and Adam Jones and Meghan Ottolini from 2 to 6 p.m.

PATRIOTS FRIDAY ON WEEL

WEEI broadcasts Patriots Friday each week, offering fans a look ahead at the weekend's game, match ups and rivalries. Various Patriots players will be featured on air. WEEI will broadcast Patriots Fridays each week throughout the season.

98.5 THE SPORTS HUB PATRIOTS RADIO NETWORK





FLAGSHIP STATION OF THE NEW ENGLAND PATRIOTS

98.5 FM

98.5 The Sports Hub is the Patriots flagship station, broadcasting every Patriots game across its FM radio network and featuring broadcasting duo Bob Socci and Scott Zolak. Three hours prior to kickoff, during halftime and after the game, Marc Bertrand, Jim Murray and Chris Gasper will be serving up all the pregame news and notes, while Leroy Irvin joins Joe Murray for the postgame show, which includes live sound from the postgame press conferences.

FLAGSHIP STATION

Boston

WBZ-FM

MASSAC	HUSETTS		WPK
WBZ-FM	Boston	98.5 FM	WSA
WAQY	Springfield	102.1 FM	WSH
WBEC	Pittsfield	1420 AM	WNN
WPKZ	Fitchburg 1280	AM/105.3 FM	WLN
WNAW	North Adams	1230 AM	WINC
WBSM	New Bedford	1420 AM	WTS
WPVQ	Greenfield	95.3 FM	
WSAR	Fall River	1480 AM	\ <i>/</i> ==
WXTK	Hyannis	95.1 FM	VER
WMRC	Milford 103.1 F	M/1490 AM	WCP
			WDE

Worcester 94.9 FM/580 AM

MAINE

WTAG

Portland	102.9 FM
Augusta	98.5 FM
Bangor	92.9 FM
Presque Isle	101.9 FM
	Augusta Bangor

CONNECTICUT

WTIC	Hartford	1080 AM
WINY	Putnam	1350 AM
WGCH	Greenwich149	90ΔM/105 5EN

NEW HAMPSHIRE

			1230	ΑM
WTSV	Claremont	94.3	, 94.5	FM/
WINQ	Keene		98.7	FM
WLNH	Laconia		98.3	FM
WNNH	Concord		99.1	FΜ
WSHK	Portsmouth/I	Dover	105.3	FM
WSAK	Hampton		102.1	FΜ
WPKQ	North Conv	vay	103.7	FΜ
WFNQ	Nashua		106.3	FM

VERMONT

WCPV	Burlington	101.3 FM
WDEV	Waterbury550	AM/96.1 FM
WDVT	Rutland	94.5 FM
WINQ	Brattleboro	1490 AM

RHODE ISLAND

WPRO	Providence	630, 790 AM
WPRO	Providence	99.7 FM

NEW YORK

WHTK	Rochester	1280 AN