

NEW ENGLAND PATRIOTS GAME RELEASE





NEW ENGLAND PATRIOTS VS. MIAMI DOLPHINS REGULAR SEASON WEEK 2







TABLE OF CONTENTS

TEAM INFORMATION

Season Summary	3
Broadcast Information	
2023 Schedule Results	3
2023 AFC East Standings	3
2023 Season Statistics	4
Rosters & Depth Chart	6
Matchup Notes	14
What to Look For This Week	18
Last Week's Game	19

INDIVIDUAL AND TEAM NOTES

. 21
26
28
.34
35
36
40
.44
49
55
.57



GAMERELEASE



MEDIA SCHEDULE

ALL TIMES ARE APPROXIMATE

WEDNESDAY, SEPTEMBER 13

9:15	Bill Belichick press conference
11:30-12:15	2-3 players before practice
1:05	Media access at practice
TBD	Open locker room

THURSDAY, SEPTEMBER 14

	2-3 player before practice
1:05	Media access at practice
TBD	Open locker room

FRIDAY, SEPTEMBER 15

10:45	Bill Belichick press conference
11:35	Media access at practice
1:15	Patriots player availability

SATURDAY, SEPTEMBER 16

No Media Availability

SUNDAY, SEPTEMBER 17

Patriots vs. Dolphins - 8:20 p.m. ET

2023 PATRIOTS SCHEDULE

REGULAR SEASON (0-1)

NEODEAN DEAD	011 (0	·/		
Sun., Sept. 10		Philadelphia	20-25	L
Sun., Sept. 17		Miami	8:20 p.m.	NBC
Sun., Sept. 24	at	N.Y. Jets	1:00 p.m.	CBS
Sun., Oct. 1	at	Dallas	4:25 p.m.	FOX
Sun., Oct. 8		New Orleans	1:00 p.m.	CBS
Sun., Oct. 15	at	Las Vegas	4:05 p.m.	CBS
Sun., Oct. 22		Buffalo	1:00 p.m.	CBS
Sun., Oct. 29	at	Miami	1:00 p.m.	CBS
Sun. Nov. 5		Washington	1:00 p.m.	FOX
#Sun. Nov. 12		Indianapolis	9:30 a.m.	NFLN/
				CBS
Sun., Nov. 19		BYE WEEK		
Sun., Nov. 26	at	N.Y. Giants	1:00 p.m.	FOX
Sun., Dec. 3		L.A. Chargers	1:00 p.m.	CBS
Thurs., Dec. 7	at	Pittsburgh	8:15 p.m.	Prime Video
Mon., Dec. 18		Kansas City	8:15 p.m.	ESPN
Sun., Dec. 24	at	Denver	8:15 p.m.	NFLN
Sun. Dec. 31	at	Buffalo	1:00 p.m.	CBS
TBD		N.Y. Jets	TBD	TBD

*Kickoff times for all Sunday games after Week 5 are subject to flex scheduling #Frankfurt, Germany

2023 AFC EAST STANDINGS

TEAM	W	L	т	PCT.	PF	PA
New York Jets	1	0	0	1.000	22	16
Miami Dolphins	1	0	0	1.000	36	34
Buffalo Bills	0	1	0	.000	16	22
NEW ENGLAND	0	1	0	.000	20	25

GAME SUMMARY

NEW ENGLAND PATRIOTS (0-1) VS. MIAMI DOLPHINS (1-0) Sunday, September 17, 2023 • Gillette Stadium (64,628) • 8:20 p.m. ET

The New England Patriots will play their first AFC East Division game this week when they host the Miami Dolphins on national television in a Sunday Night Football game. The Patriots begin the 2023 season with two home games for the first time since the 1995 season. New England is one of four teams to begin the year with back-to-back home games, joining Atlanta, Denver and Pittsburgh.

BROADCAST INFORMATION

TELEVISION: This week's game will be broadcast by **NBC** and can be seen in the Boston area on **NBC 10 Boston. Mike Tirco** will handle play-by-play duties with **Cris Collinsworth** and as the color analyst. **Melissa Stark** will work from the sidelines. The game will be produced by **Robert Hyland** and directed by **Drew Esocoff**.

NATIONAL RADIO: Thursday's game will be broadcast to a national audience on Westwood One. Ryan Radtke will call the game with Ross Tucker providing analysis.

LOCAL RADIO: 98.5 The Sports Hub is the flagship station for the Patriots Radio Network. A complete listing of the network's 33 stations can be found in this press release on page 57. Play-by-play broadcaster **Bob Socci** will call the action along with former Patriots quarterback **Scott Zolak**, who will provide color analysis. The games are produced by **Marc Cappello**.

PATRIOTS IN THROWBACKS AT HOME



The Patriots will wear throwback uniforms this week and again on Dec.3 against the L.A. Chargers. The uniforms are based on the ones worn from 1984-1992 and then sporadically from 1994-2012 as an alternate uniform. The Patriots will wear red jerseys with white pants and a white helmet featuring the "Pat Patriot" logo with white facemasks. The Patriots are 7-1 when wearing throwback uniforms at home. New England has worn uniforms featuring the old "Pat Patriot" logo at home eight times since switching to the current logo in 1993. Last season, the Patriots wore their throwback uniforms vs. Detroit and vs. Buffalo.

PATRIOTS AT HOME IN THROWBACK JERSEYS (7-1)

Date	Opponent	W/L	Score
10/02/94	Green Bay	W	17-16
09/14/09	Buffalo	W	25-24
10/18/09	Tennessee	W	59-0
10/31/10	Minnesota	W	28-14
10/09/11	N.Y. Jets	W	30-21
10/21/12	N.Y. Jets	W	29-26 (OT)
10/09/22	Detroit	W	29-0
12/01/22	Buffalo	L	10-24

WEEK 2 HIGHLIGHTS

PAGE 14: New England Patriots vs. Miami Dolphins matchup notes

PAGE 18: What To Look For This Week

PAGE 19: Notes from Last Game

MEDIA CONTACTS

Stacey James, Vice President of Communications, staceyj@patriots.com, 508-326-6868 Aaron Salkin, Director of Communications, aarons@patriots.com, 508-326-6870 Stephanie Burnham, Football Communications Strategist, stephanieb@patriots.com, 508-431-7773



2023 OFFENSIVE STATISTICS

WON 0, LOST 1		
09/10 L 20-25	Philadelphia	64,628
09/17	Miami	
09/24	at N.Y. Jets	
10/01	at Dallas	
10/08	New Orleans	
10/15	at Las Vegas	
10/22	Buffalo	
10/29	at Miami	
11/05 11/12	Washington Indianapolis	
11/12	at N.Y. Giants	
12/03	L.A. Chargers	
12/07	at Pittsburgh	
12/18	Kansas City	
12/24	at Denver	
12/31	at Buffalo	
01/07	N.Y. Jets	
	N.E.	Opp.
TOTAL FIRST DOWN		17
Rushing	5	6
Passing	18	8
Penalty	1	3
3rd Down: Made 3rd Down Pct.		4/13
	33.3	
4th Down: Made 4th Down Pct.		0/1 0.0
POSSESSION AVG.	25.0 29:12	30:48
TOTAL NET YARDS	382	251
Avg. Per Game	382.0	
Total Plays	78	61
Avg. Per Play	4.9	4.1
Avg. Per Play NET YARDS RUSHIN		4.1 97
		97
NET YARDS RUSHIN	IG 76	97
NET YARDS RUSHIN Avg. Per Game	IG 76 76.0 22	97 97.0
NET YARDS RUSHIN Avg. Per Game Total Rushes NET YARDS PASSIN Avg. Per Game	IG 76 76.0 22 IG 306 306.0	97 97.0 25 154 154.0
NET YARDS RUSHIN Avg. Per Game Total Rushes NET YARDS PASSIN Avg. Per Game Sacked/Yards I	IG 76 76.0 22 IG 306 306.0 Jost 2/10	97 97.0 25 154 154.0 3/16
NET YARDS RUSHIN Avg. Per Game Total Rushes NET YARDS PASSIN Avg. Per Game Sacked/Yards I Gross Yards	IG 76 76.0 22 IG 306 306.0 .ost 2/10 316	97 97.0 25 154 154.0 3/16 170
NET YARDS RUSHIN Avg. Per Game Total Rushes NET YARDS PASSIN Avg. Per Game Sacked/Yards I Gross Yards Att./Completic	IG 76 76.0 22 IG 306 306.0 ost 2/10 316 ons 54/35	97 97.0 25 154 154.0 3/16 170 33/22
NET YARDS RUSHIN Avg. Per Game Total Rushes NET YARDS PASSIN Avg. Per Game Sacked/Yards I Gross Yards Att./Completic Completion Pct	IG 76 76.0 22 IG 306 0.0st 2/10 316 ons 54/35 5. 64.8	97 97.0 25 154 154.0 3/16 170 33/22 66.7
NET YARDS RUSHIN Avg. Per Game Total Rushes NET YARDS PASSIN Avg. Per Game Sacked/Yards I Gross Yards Att./Completic Completion Pct Had Intercepte	IG 76 76.0 22 IG 306 306.0 Jost 2/10 316 54/35 5. 64.8 cd 1	97 97.0 25 154 154.0 3/16 170 33/22 66.7 0
NET YARDS RUSHIN Avg. Per Game Total Rushes NET YARDS PASSIN Avg. Per Game Sacked/Yards I Gross Yards Att./Completic Completion Pct Had Intercepte PUNTS/AVERAGE	IG 76 76.0 22 IG 306 306.0 25 IG 306.0 306.0 316 54/35 54/35 54.35 54.35 54.35 54.35	97 97.0 25 154 154.0 3/16 170 33/22 66.7 0 4/49.3
NET YARDS RUSHIN Avg. Per Game Total Rushes NET YARDS PASSIN Avg. Per Game Sacked/Yards I Gross Yards Att./Completic Completion Pct Had Intercepte	IG 76 76.0 22 IG 306 306.0 Jost 2/10 316 ons 54/35 2. 64.8 sd 1 5/45.2 5/35.2	97 97.0 25 154 154.0 3/16 170 33/22 66.7 0 4/49.3
NET YARDS RUSHIN Avg. Per Game Total Rushes NET YARDS PASSIN Avg. Per Game Sacked/Yards I Gross Yards Att./Completio Completion Pct Had Intercepte PUNTS/AVERAGE NET PUNTING AVG.	IG 76 76.0 22 IG 306 306.0 Jost 2/10 316 ons 54/35 2. 64.8 sd 1 5/45.2 5/35.2 7/50	97 97.0 25 154 154.0 3/16 170 33/22 66.7 0 4/49.3 4/44.0
NET YARDS RUSHIN Avg. Per Game Total Rushes NET YARDS PASSIN Avg. Per Game Sacked/Yards I Gross Yards Att./Completic Completion Pct Had Intercepte PUNTS/AVERAGE NET PUNTING AVG. PENALTIES/YARDS	IG 76 76.0 22 IG 306 306.0 00st 2/10 316 0ns 54/35 3. 64.8 3. 64.8 3. 5/45.2 5/35.2 7/50	9797.025154154.0 $3/1617033/2266.704/49.34/44.05/49$
NET YARDS RUSHIN Avg. Per Game Total Rushes NET YARDS PASSIN Avg. Per Game Sacked/Yards I Gross Yards Att./Completic Completion Pct Had Intercepte PUNTS/AVERAGE NET PUNTING AVG. PENALTIES/YARDS FUMBLES/BALL LOS TOUCHDOWNS Rushing	IG 76 76.0 22 IG 306 306.0 306.0 306.0 316 54/35 5. 64.8 30 1 5/45.2 5/35.2 7/50 5T 2/1 3 0	97 97.0 25 154 154.0 3/16 170 33/22 66.7 0 4/49.3 4/44.0 5/49 1/1 2 0
NET YARDS RUSHIN Avg. Per Game Total Rushes NET YARDS PASSIN Avg. Per Game Sacked/Yards I Gross Yards Att./Completic Completion Pct Had Intercepte PUNTS/AVERAGE NET PUNTING AVG. PENALTIES/YARDS FUMBLES/BALL LOS TOUCHDOWNS Rushing Passing	IG 76 76.0 22 IG 306 306.0 306.0 316 54/35 64.8 cd 1 5/45.2 5/35.2 7/50 5T 2/1 3 0 3	97 97.0 25 154 154.0 3/16 170 33/22 66.7 0 4/49.3 4/44.0 5/49 1/1 2 0 1
NET YARDS RUSHIN Avg. Per Game Total Rushes NET YARDS PASSIN Avg. Per Game Sacked/Yards I Gross Yards Att./Completic Completion Pct Had Intercepte PUNTS/AVERAGE NET PUNTING AVG. PENALTIES/YARDS FUMBLES/BALL LOS TOUCHDOWNS Rushing Passing Returns	IG 76 76.0 22 IG 306 306.0 306.0 316 54/35 5 64.8 30 1 5/45.2 5/35.2 7/50 ST 2/1 3 0 3 0	97 97.0 25 154 154.0 3/16 170 33/22 66.7 0 4/49.3 4/44.0 5/49 1/1 2 0 1 1
NET YARDS RUSHIN Avg. Per Game Total Rushes NET YARDS PASSIN Avg. Per Game Sacked/Yards I Gross Yards Att./Completic Completion Pct Had Intercepte PUNTS/AVERAGE NET PUNTING AVG. PENALTIES/YARDS FUMBLES/BALL LOS TOUCHDOWNS Rushing Passing Returns * SCORE BY PERIC	IG 76 76.0 22 IG 306 306.0 306.0 306.0 316 54/35 54/35 54/35.2 7/50 ST 2/1 3 0 3 0 0 0 0 0 0 0 0 0 0 0 0 0 0 0 0	97 97.0 25 154 154.0 3/16 170 33/22 66.7 0 4/49.3 4/44.0 5/49 1/1 2 0 1 1 1 3 Q4 OT PTS
NET YARDS RUSHIN Avg. Per Game Total Rushes NET YARDS PASSIN Avg. Per Game Sacked/Yards I Gross Yards Att./Completic Completion Pct Had Intercepte PUNTS/AVERAGE NET PUNTING AVG. PENALTIES/YARDS FUMBLES/BALL LOS TOUCHDOWNS Rushing Passing Returns * SCORE BY PERIO	IG 76 76.0 22 IG 306 0.0st 2/10 316 0.0st 2/10 316 0.0st 5/4/35 5:. 64.8 vd 1 5/45.2 5/35.2 7/50 ST 2/1 3 0 3 0 0 0 0 0 14	97 97.0 25 154 154.0 3/16 170 33/22 66.7 0 4/49.3 4/44.0 5/49 1/1 2 0 1 1 1 3 Q4 OT PTS 0 6 0 20
NET YARDS RUSHIN Avg. Per Game Total Rushes NET YARDS PASSIN Avg. Per Game Sacked/Yards I Gross Yards Att./Completic Completion Pct Had Intercepte PUNTS/AVERAGE NET PUNTING AVG. PENALTIES/YARDS FUMBLES/BALL LOS TOUCHDOWNS Rushing Passing Returns * SCORE BY PERIO TEAM OPPONENTS	IG 76 76.0 22 IG 306 0.0st 2/10 316 0.ns 54/35 54/35 54/35 54/35 54/35 5/45.2 5/35.2 7/50 37 2/1 3 0 3 0 0 3 0 0 0 14 16 0	97 97.0 25 154 154.0 3/16 170 33/22 66.7 0 4/49.3 4/44.0 5/49 1/1 2 0 1 1 1 3 Q4 OT PTS 0 6 0 20 3 6 0 25
NET YARDS RUSHIN Avg. Per Game Total Rushes NET YARDS PASSIN Avg. Per Game Sacked/Yards I Gross Yards Att./Completic Completion Pct Had Intercepte PUNTS/AVERAGE NET PUNTING AVG. PENALTIES/YARDS FUMBLES/BALL LOS TOUCHDOWNS Rushing Passing Returns * SCORE BY PERIO TEAM OPPONENTS	IG 76 76.0 22 IG 306 0.0st 2/10 316 0.0st 2/10 316 0.0st 5/435 5: 64.8 vd 1 5/45.2 5/35.2 7/50 ST 2/1 3 0 3 0 0 0 20 9 0 14 16 0	97 97.0 25 154 154.0 3/16 170 33/22 66.7 0 4/49.3 4/44.0 5/49 1/1 2 0 1 1 1 3 Q4 OT PTS 0 6 0 20 3 6 0 25
NET YARDS RUSHIN Avg. Per Game Total Rushes NET YARDS PASSIN Avg. Per Game Sacked/Yards I Gross Yards Att./Completic Completion Pct Had Intercepte PUNTS/AVERAGE NET PUNTING AVG. PENALTIES/YARDS FUMBLES/BALL LOS TOUCHDOWNS Rushing Passing Returns * SCORE BY PERIO TEAM OPPONENTS	IG 76 76.0 22 IG 306 0.00st 2/10 316 0.0st 2/10 316 5/4/35 5/4/35 5/4/35 5/4/35 5/4/5.2 7/50 37 2/1 3 0 3 0 0 205 <u>Q1 Q2 Q</u> 0 14 16 0 20-Ru-Pa-Rt K-PA	97 97.0 25 154 154.0 3/16 170 33/22 66.7 0 4/49.3 4/44.0 5/49 1/1 2 0 1 1 1 3 Q4 OT PTS 0 6 0 20 3 6 0 25 T FG S PTS
NET YARDS RUSHIN Avg. Per Game Total Rushes NET YARDS PASSIN Avg. Per Game Sacked/Yards I Gross Yards Att./Completic Completion Pct Had Intercepte PUNTS/AVERAGE NET PUNTING AVG. PENALTIES/YARDS FUMBLES/BALL LOS TOUCHDOWNS Rushing Passing Returns * SCORE BY PERIC TEAM OPPONENTS * SCORING	IG 76 76.0 22 IG 306 306.0 306.0 316 54/35 64.8 316 5/45.2 5/35.2 7/50 5T 2/1 3 0 20 57 2/1 3 0 0 20 57 2/1 3 0 0 3 0 0 20 20 20 20 20 20 20 20 20 20 20 20	97 97.0 25 154 154.0 3/16 170 33/22 66.7 0 4/49.3 4/44.0 5/49 1/1 2 0 1 1 1 3 Q4 OT PTS 0 6 0 20 1 1 1 S Q4 OT PTS 0 6 0 25 T FG S PTS 0 12 0 6 2 0/ 0 0 2
NET YARDS RUSHIN Avg. Per Game Total Rushes NET YARDS PASSIN Avg. Per Game Sacked/Yards I Gross Yards Att./Completic Completion Pct Had Intercepte PUNTS/AVERAGE NET PUNTING AVG. PENALTIES/YARDS FUMBLES/BALL LOS TOUCHDOWNS Rushing Passing Returns * SCORE BY PERIO TEAM OPPONENTS * SCORING 1 Bourne Henry Ryland TEAM	IG 76 76.0 22 IG 306 ost 2/10 316 54/35 64.8 36 1 5/45.2 5/35.2 7/50 5T 2/1 3 0 3 0 0 DS <u>Q1 Q2 Q</u> 0 14 16 0 10 2D-Ru-Pa-Rt K-PA 2 0 2 0 1 0 1 0 0 0 0 0 2/ 3 0 3 0 2/	97 97.0 25 154 154.0 3/16 170 33/22 66.7 0 4/49.3 4/44.0 5/49 1/1 2 0 1 1 3 Q4 OT PTS 0 6 0 20 3 6 0 25 T FG S PTS 0 12 0 12 0 12 0 0 20 2 0/ 0 0 20
NET YARDS RUSHIN Avg. Per Game Total Rushes NET YARDS PASSIN Avg. Per Game Sacked/Yards I Gross Yards Att./Completic Completion Pct Had Intercepte PUNTS/AVERAGE NET PUNTING AVG. PENALTIES/YARDS FUMBLES/BALL LOS TOUCHDOWNS Rushing Passing Returns * SCORE BY PERIO TEAM OPPONENTS * SCORING 1 Bourne Henry Ryland TEAM OPPONENTS	$\begin{array}{cccccccccccccccccccccccccccccccccccc$	97 97.0 25 154 154.0 3/16 170 33/22 66.7 0 4/49.3 4/44.0 5/49 1/1 2 0 1 1 3 Q4 OT PTS 0 6 0 20 3 6 0 25 T FG S PTS 0 12 0 12 0 12 0 0 20 2 0/ 0 0 20
NET YARDS RUSHIN Avg. Per Game Total Rushes NET YARDS PASSIN Avg. Per Game Sacked/Yards I Gross Yards Att./Completic Completion Pct Had Intercepte PUNTS/AVERAGE NET PUNTING AVG. PENALTIES/YARDS FUMBLES/BALL LOS TOUCHDOWNS Rushing Passing Returns * SCORE BY PERIO TEAM OPPONENTS * SCORING 1 Bourne Henry Ryland TEAM OPPONENTS 2-Pt Conv: TM 0-	IG 76 76.0 22 IG 306 0.00st 2/10 316 0.00st 2/10 316 0.00st 2/10 316 5/45.2 5/35.2 7/50 ST 2/1 3 0 0 0 5/45.2 5/35.2 7/50 ST 2/1 3 0 0 0 0 14 16 0 0 0 0 14 16 0 0 0 2 0 2 0 2 0 2 0 1 0 1 0 1 0 1 0 1	$\begin{array}{c} 97\\ 97.0\\ 25\\ 154\\ 154.0\\ 3/16\\ 170\\ 3/22\\ 66.7\\ 0\\ 4/49.3\\ 4/44.0\\ 5/49\\ 1/1\\ 2\\ 0\\ 1\\ 1\\ \hline \\ 3 \ \ \ \ \ \ \ \ \ \ \ \ \ \ \ \ \ \$
NET YARDS RUSHIN Avg. Per Game Total Rushes NET YARDS PASSIN Avg. Per Game Sacked/Yards I Gross Yards Att./Completic Completion Pct Had Intercepte PUNTS/AVERAGE NET PUNTING AVG. PENALTIES/YARDS FUMBLES/BALL LOS TOUCHDOWNS Rushing Passing Returns * SCORE BY PERIO TEAM OPPONENTS * SCORING T Bourne Henry Ryland TEAM OPPONENTS 2-Pt Conv: TM 0- SACKS: Gonzalez	IG 76 76.0 22 IG 306 0.00st 2/10 316 0.00st 2/10 316 0.00st 2/10 316 5/45.2 5/35.2 7/50 ST 2/1 3 0 0 0 5/45.2 5/35.2 7/50 ST 2/1 3 0 0 0 0 14 16 0 0 0 0 14 16 0 0 0 2 0 2 0 2 0 2 0 1 0 1 0 1 0 1 0 1	97 97.0 25 154 154.0 3/16 170 33/22 66.7 0 4/49.3 4/44.0 5/49 1/1 2 0 1 1 3 Q4 OT PTS 0 6 0 20 3 6 0 25 T FG S PTS 0 12 0 12 0 12 0 0 20 2 0/ 0 0 20
NET YARDS RUSHIN Avg. Per Game Total Rushes NET YARDS PASSIN Avg. Per Game Sacked/Yards I Gross Yards Att./Completic Completion Pct Had Intercepte PUNTS/AVERAGE NET PUNTING AVG. PENALTIES/YARDS FUMBLES/BALL LOS TOUCHDOWNS Rushing Passing Returns * SCORE BY PERIO TEAM OPPONENTS * SCORING 1 Bourne Henry Ryland TEAM OPPONENTS 2-Pt Conv: TM 0-	IG 76 76.0 22 IG 306 0.00st 2/10 316 0.00st 2/10 316 0.00st 54/35 3.6 64.8 3.6 0 5/45.2 5/35.2 7/50 3.7 0 0 14 16 0 0 0 14 16 0 0 0 0 14 16 0 0 0 0 2/ 2 0 2 0 1 0 1 0 0 0 0 0 2/ 3 0 3 0 2/ 2 0 1 1 1/ 1, OPP 0-0 1, Judon 1, Uch	97 97.0 25 154 154.0 3/16 170 33/22 66.7 0 4/49.3 4/44.0 5/49 1/1 2 0 1 1 3 Q4 OT PTS 0 6 0 20 3 6 0 25 T FG S PTS 0 12 0 6 2 0/ 0 0 2 2 0/ 0 0 20 2 4/ 4 0 25 e 1, TM 3,

	* RUSHING		No	o. Yd	s Avg	Long	TD
628	Elliott		7	29	9 4.1	11	0
	Stevenson		12	25	5 2.1	5	0
	Mac Jones		2	15	5 7.5	8	0
	Montgomery		1	-	7 7.0	7	0
	TEAM		22	76	5 3.5	11	0
	OPPONENTS		25	97	7 3.9	16	0
	* RECEIVING		No	. Yds	s Avg	Long	TD
	Bourne		6	64	1 10.7	19t	2
	Stevenson		6	-		32	0
	Henry		5		5 11.2	13	1
	Elliott		5			6	0
	Douglas		4			23	0
	Smith-Schuster		4			15	0
	Gesicki		3	-		17	0
	Montgomery		2		9 4.5	11	0
	TEAM		35			32	3
	OPPONENTS		22	170) 7.7	23	1
	* INTERCEPTIONS		No.		Avg	Long	TD
	TEAM		0	0			0
	OPPONENTS		1	70	70.0	 70t	1
	OPPONENTS * PUNTING	No.	1 Yds	70 Avg	70.0 Net TB	In Lo	1 3 B
	OPPONENTS * PUNTING Baringer	5	1 Yds 226 4	70 Avg 5.2 3	70.0 Net TB 35.2 1	In L o 3 65	1 5 0
0	OPPONENTS * PUNTING Baringer TEAM	5 5	1 Yds 226 4 226 4	70 Avg 5.2 3 5.2 3	70.0 Net TB 35.2 1 35.2 1	In Lo 3 65 3 65	1 5 0 5 0
8	OPPONENTS * PUNTING Baringer TEAM OPPONENTS	5	1 Yds 226 4 226 4 197 4	70 Avg 5.2 3 5.2 3 9.3 4	70.0 Net TB 35.2 1 35.2 1 44.0 0	In L 3 65 3 65 0 54	1 7 B 5 0 5 0 1 0
	OPPONENTS * PUNTING Baringer TEAM OPPONENTS * PUNT RETURNS	5 5	1 Yds 226 4 226 4 197 4 Ret F	70 Avg 5.2 3 5.2 3 9.3 4 C Y	70.0 Net TB 35.2 1 35.2 1 44.0 0 ds Avg	In Long	1 5 0 5 0 1 0 TD
8	OPPONENTS * PUNTING Baringer TEAM OPPONENTS * PUNT RETURNS Mar. Jones	5 5	1 Yds 226 4 226 4 197 4 Ret F 3	70 Avg 5.2 3 5.2 3 9.3 4 C Y 1 2	70.0 Net TB 35.2 1 35.2 1 44.0 0 ds Avg 21 7.0	In Lo 3 65 3 65 0 54 Long) 21	1 5 0 5 0 1 0 TD 0
	OPPONENTS * PUNTING Baringer TEAM OPPONENTS * PUNT RETURNS Mar. Jones TEAM	5 5	1 Yds 226 4 226 4 197 4 Ret F 3 3 3	70 Avg 5.2 3 5.2 3 9.3 4 C Yc 1 2 1 2	70.0 Net TB 35.2 1 35.2 1 44.0 0 ds Avg 21 7.0 21 7.0	In Lo 3 65 3 65 0 54 Long) 21) 21	1 5 0 5 0 1 0 TD 0
0	OPPONENTS * PUNTING Baringer TEAM OPPONENTS * PUNT RETURNS Mar. Jones TEAM OPPONENTS	5 5	1 Yds 226 4 226 4 197 4 Ret F 3 3 2	70 Avg 5.2 3 5.2 3 9.3 4 C Yc 1 2 1 2 1 3	70.0 Net TB 35.2 1 35.2 1 44.0 0 ds Avg 21 7.0 30 15.0	In Lo 3 65 3 65 0 54 Long) 21) 21) 25	1 5 0 5 0 1 0 TD 0 0 0
	OPPONENTS	5 5	1 Yds 226 4 226 4 197 4 Ret F 3 3 2 No.	70 Avg 5.2 3 5.2 3 9.3 4 C Yc 1 2 1 2 1 3 Yds	70.0 Net TB 35.2 1 35.2 1 44.0 0 ds Avg 21 7.0 30 15.0 Avg 1	In Long 3 65 0 54 Long 0 21 0 21 0 25 Long	1 3 B 5 0 5 0 1 0 TD 0 0 0 TD 0 TD
0	OPPONENTS	5 5	1 Yds 226 4 226 4 197 4 Ret F 3 3 2 No. 2	70 Avg 5.2 3 5.2 3 9.3 4 'C Yc 1 2 1 2 1 3 Yds 62	70.0 Net TB 35.2 1 35.2 1 44.0 0 ds Avg 21 7.0 30 15.0 Avg 1 31.0 31.0	In L 3 65 3 65 0 54 Long 0 21 0 21 0 21 0 25 Long 43	1 5 0 5 0 1 0 TD 0 0 TD 0 0 0 TD 0
0	OPPONENTS PUNTING Baringer TEAM OPPONENTS PUNT RETURNS Mar. Jones TEAM OPPONENTS KICKOFF RETURNS Montgomery TEAM	5 5	1 Yds 226 4 226 4 197 4 Ret F 3 2 No. 2 2 2	70 Avg 5.2 3 5.2 3 9.3 4 'C Yc 1 2 1 2 1 3 Yds 62 62 62	70.0 Net TB 35.2 1 35.2 1 44.0 0 ds Avg 21 7.0 30 15.0 31.0 31.0	In L 3 65 3 65 0 54 Long 0 21 0 21 0 25 Long 43 43	1 3 B 5 0 5 0 4 0 TD 0 0 0 TD 0 0 0 0 0 0 0 0 0 0 0 0 0
0 0 1	OPPONENTS	5 5 4	1 Yds 226 4 226 4 197 4 Ret F 3 3 2 No. 2 2 1	70 Avg 5.2 5.2 9.3 C Yc 1 2 1 2 1 2 1 2 62 62 11	70.0 Net TB 35.2 1 35.2 1 44.0 0 dis Avg 2 21 7.0 30 15.0 31.0 31.0 11.0	In L 3 65 3 65 0 54 Long) 21) 21) 25 Long 43 43 11	1 3 B 5 0 5 0 1 0 TD 0 0 0 TD 0 0 0 0 0 0 0 0 0 0 0 0 0
0	OPPONENTS * PUNTING Baringer TEAM OPPONENTS * PUNT RETURNS Mar. Jones TEAM OPPONENTS * KICKOFF RETURNS Montgomery TEAM OPPONENTS * FIELD GOALS	5 5 4 1-1	1 Yds 226 4 226 4 197 4 Ret F 3 3 2 No. 2 2 1 9 20-2	70 Avg 5.2 5.2 9.3 C Yc Yds 62 62 11 2 12 2 3 4 5 2 5 2 5 2 5 2 5 2 5 2 5 2 5 2 5 2 5 2 5 2 5 2 5 2 5 2 5 2 5 2 5 2 5 2 5 2 5 2 5 2 5 2 5 2 5 2 5 2 5 2 5 2 5 2 5 2 5 2 5 2 5 2 5 2 5 2 5 2 5 2 5 2 5 2 5 2 5 2 5 2 5 2 5 2 5 2 5 5 2 5 5 5 5 5 5 5 5	70.0 Net TB 35.2 1 35.2 1 44.0 0 dis Avg 2 21 7.0 30 15.0 31.0 31.0 11.0 -39	In Long 3 65 0 54 Long 0 21 0 21 0 25 Long 43 43 11 49 56	1 5 0 5 0 1 0 1 0 1 0 1 0 0 0 1 0 0 0 0 0 0 0 0 0 0 0 0 0 0
0 0 1	OPPONENTS	5 5 4 1-1 0/	1 Yds 226 4 226 4 197 4 Ret F 3 3 2 No. 2 2 1 9 20-2 0 0/	70 Avg 5.2 5.2 9.3 C Yc 1 2 1 2 1 2 1 2 62 62 11	70.0 Net TB 35.2 1 35.2 1 44.0 0 dis Avg 2 21 7.0 30 15.0 31.0 31.0 11.0 -39 40-4 0 0	In L 3 65 3 65 0 54 Long) 21) 21) 25 Long 43 43 11	1 3 B 5 0 5 0 1 0

OPP: (32G,56G,48G,51G)

* PASSING	Att	Cmp	Yds	Cmp% Y	ds/Att	TD	TD%	Int	Int%	Long	Sack/	Lost	Rating
Mac Jones	54	35	316	64.8	5.85	3	5.6	1	1.9	32	2/	10	91.3
TEAM	54	35	316	64.8	5.85	3	5.6	1	1.9	32	2/	10	91.3
OPPONENTS	33	22	170	66.7	5.15	1	3.0	0	0.0	23	3/	16	89.2



2023 DEFENSIVE STATISTICS

PLAYER	T	ACKLE	S		SACKS		IN	INTERCEPTIONS FUMBLES						SP. TEAMS					
Name	Π	UT	Α	S	Yds	QH	Int	Yds	TD	PD	FF	FR	Yds	TD	Π	UT	Α	FF	FR
Ja'Whaun Bentley	9	3	6	0.0	0.0	0	0	0	0	0	0	0	0	0	0	0	0	0	0
Christian Gonzalez	7	5	2	1.0	8.0	1	0	0	0	1	0	0	0	0	0	0	0	0	0
Myles Bryant	6	5	1	0.0	0.0	0	0	0	0	0	0	0	0	0	0	0	0	0	0
Jabrill Peppers	6	3	3	0.0	0.0	0	0	0	0	1	1	0	0	0	0	0	0	0	0
Kyle Dugger	4	2	2	0.0	0.0	0	0	0	0	0	0	0	0	0	1	0	1	0	0
Deatrich Wise Jr.	4	2	2	0.0	0.0	0	0	0	0	0	0	0	0	0	0	0	0	0	0
Jahlani Tavai	4	1	3	0.0	0.0	1	0	0	0	0	0	0	0	0	0	0	0	0	0
Matthew Judon	3	3	0	1.0	8.0	2	0	0	0	0	0	0	0	0	0	0	0	0	0
Adrian Phillips	3	2	1	0.0	0.0	0	0	0	0	0	0	0	0	0	1	1	0	0	0
Marte Mapu	3	2	1	0.0	0.0	0	0	0	0	0	0	0	0	0	0	0	0	0	0
Lawrence Guy Sr.	3	2	1	0.0	0.0	0	0	0	0	0	0	0	0	0	0	0	0	0	0
Daniel Ekuale	2	1	1	0.0	0.0	0	0	0	0	0	0	0	0	0	0	0	0	0	0
Christian Barmore	2	1	1	0.0	0.0	0	0	0	0	0	0	0	0	0	0	0	0	0	0
Josh Uche	1	1	0	1.0	0.0	1	0	0	0	0	0	0	0	0	0	0	0	0	0
Jonathan Jones	1	1	0	0.0	0.0	0	0	0	0	1	0	0	0	0	0	0	0	0	0
Jalen Mills	1	1	0	0.0	0.0	0	0	0	0	0	0	0	0	0	0	0	0	0	0
Marcus Jones	1	0	1	0.0	0.0	0	0	0	0	0	0	1	0	0	0	0	0	0	0
Mack Wilson Sr.	1	0	1	0.0	0.0	0	0	0	0	0	0	0	0	0	1	1	0	0	0
Davon Godchaux	1	0	1	0.0	0.0	0	0	0	0	0	0	0	0	0	0	0	0	0	0
Keion White	0	0	0	0.0	0.0	0	0	0	0	1	0	0	0	0	0	0	0	0	0
Brenden Schooler	0	0	0	0.0	0.0	0	0	0	0	0	0	0	0	0	1	0	1	0	0
	62	35	27	3.0	16.0	5	0	0	0	4	1	1	0	0	4	2	2	0	0

FUMBLES - LOST (2-1)										
			Own							
	No.	Lost	Rec	O.B .						
Ezekiel Elliott	1	1	0	0						
Marcus Jones	1	0	0	1						
	2	1	0	1						

TT-Total Tackles UT-Unassisted Tackles

UT-Unassisted Tackles A-Assisted Tackles KEY Int/Yds-Interceptions/Yards Returned

PD-Passes Defensed FF-Forced Fumbles

BLOCKED KICKS								
		ХР	FG	Ρ				
Totals								



2023 NEW ENGLAND PATRIOTS ROSTER AS OF SEPTEMBER 12, 2023

					PHABETICAL RO				_		NUMERICAL ROSTE
#	NAME	POS	HT	WT	BORN		COLLEGE	H.S. HOMETOWN		#	NAME
76	Anderson, Calvin	OL	6-5	305	3/25/1996	5	Texas	Austin, Texas		1	DeVante Parker
60	Andrews, David	c	6-3	300	7/10/1992	9	Georgia	Johns Creek, Ga.		2	Jalen Mills
67 17	Andrews, Jake Baringer, Bryce	C P	6-3 6-3	308 215	11/11/1999 4/26/1999	R	Troy Michigan State	Millbrook, Ala, Pontiac, Mich.		3 4	Mack Wilson Sr.
90	Barmore, Christian	DL	6-5	315	7/28/1999	R 3	Alabama	Philadelphia, Pa.			Bailey Zappe
8	Bentley, Ja'Whaun	LB	6-2	250	8/24/1996	6	Purdue	Glenarden, Md.		5 6	Jabrill Peppers Christian Gonzalez
45	Board, Chris	LB	6-2	230	7/23/1995	6	North Dakota State	Orlando, Fla.		7	JuJu Smith-Schuster
84	Bourne, Kendrick	WR	6-1	205	8/4/1995	7	Eastern Washington	Portland, Ore.		8	Ja'Whaun Bentley
80	Boutte, Kayshon	WR	6-0	197	5/7/2002	Ŕ	Louisiana State	New Iberia, La.		9	Matthew Judon
86	Brown, Pharaoh	TE	6-5	246	5/4/1994	6	Oregon	Lyndhurst, Ohio		10	Mac Jones
77	Brown, Trent	OL	6-8	370	4/13/1993	9	Florida	Albany, Ga.		14	Ty Montgomery II
27	Bryant, Myles	DB	5-9	192	1/2/1998	4	Washington	Pasadena, Calif.		15	Ezekiel Elliott
49	Cardona, Joe	LS	6-3	245	4/16/1992	9	Navy	El Cajon, Calif.		17	Brvce Baringer
81	Douglas, Demario	WR	5-8	192	12/8/2000	R	Liberty	Jacksonville, Fla.		18	Matthew Slater
23	Dugger, Kyle	DB	6-2	222	3/22/1996	4	Lenoir-Rhyne	Decatur, Ga.		21	Adrian Phillips
95	Ekuale, Daniel	DL	6-3	310	1/13/1994	5	Washington State	Pago Pago, Amer. Samoa		23	Kyle Dugger
15	Elliott, Ezekiel	RB	6-0	228	7/22/1995	8	Ohio State	St. Louis, Mo.		25	Marcus Jones
88	Gesicki, Mike	TE	6-6	245	10/3/1995	6	Penn State	Stafford, N.J.		26	Shaun Wade
92	Godchaux, Davon	DL	6-3	330	11/11/1994	7	Louisiana State	Plaquemine, La.		27	Myles Bryant
6	Gonzalez, Christian	СВ	6-2	205	6/28/2002	R	Oregon	The Colony, Texas		28	Ameer Speed
93	Guy Sr., Lawrence	DL	6-4	315	3/17/1990	13	Arizona State	Las Vegas, Nev.		30	Marte Mapu
85	Henry, Hunter	TE	6-5	258	12/7/1994	8	Arkansas	Little Rock, Ark.		31	Jonathan Jones
33	Jennings, Anfernee	LB	6-3	255	5/1/1997	4	Alabama	Dadeville, Ala.		33	Anfernee Jennings
31	Jones, Jonathan	DB	5-10	185	9/20/1993	8	Auburn	Carrollton, Ga.		37	Chad Ryland
10	Jones, Mac	QB	6-3	220	9/5/1998	3	Alabama	Jacksonville, Fla.		38	Rhamondre Stevenson
25	Jones, Marcus	DB	5-8	188	10/22/1998	2	Houston	Enterprise, Ala.		41	Brenden Schooler
9	Judon, Matthew	LB	6-3	270	8/15/1992	8	Grand Valley State	West Bloomfield, Mich.		45	Chris Board
59	Lowe, Vederian	OL	6-6	320	4/17/1999	2	Illinois	Rockford, III.		48	Jahlani Tavai
68	Mafi, Atonio	OL	6-3	330	10/20/2000	R	UCLA	Shoreview, Calif.		49	Joe Cardona
30 2	Mapu, Marte	LB DB	6-3 6-0	230 200	11/8/1999	R 8	Sacramento State	Hawthorne, Ca.		55 59	Josh Uche
14	Mills, Jalen Montgomery II, Ty	RB	6-0	200	4/6/1994 1/22/1993	9 9	Louisiana State Stanford	Dallas, Texas Dallas, Texas		59 60	Vederian Lowe David Andrews
71	Onwenu, Mike	OL	6-3	350	12/10/1997	4	Michigan	Detroit, Mich.		62	Sidy Sow
1	Parker, DeVante	WR	6-3	215	1/20/1993	9	Louisville	Louisville, Ky.		67	Jake Andrews
5	Peppers, Jabrill	DB	5-11	217	3/4/1995	7	Michigan	Paramus, N.J.		68	Atonio Mafi
21	Phillips, Adrian	DB	5-11	208	3/28/1992	10	Texas	Garland, Texas		69	Cole Strange
96	Roberts, Sam	DL	6-5	300	4/14/1998	2	Northwest Missouri St.			71	Mike Onwenu
37	Ryland, Chad	к	6-0	195	10/15/1999	R	Maryland	Lebanon, Pa.		72	Tyrone Wheatley Jr.
41	Schooler, Brenden	DB	6-1	210	5/30/1997	2	Texas	Dana Point, Calif.		76	Calvin Anderson
18	Slater, Matthew	WR	6-0	205	9/9/1985	16	UCLA	Anaheim, Calif.		77	Trent Brown
7	Smith-Schuster, JuJu	WR	6-1	215	11/22/1996	7	Southern California	Long Beach, Calif.		B0	Kayshon Boutte
62	Sow, Sidy	OL	6-5	318	6/10/1998	R	Eastern Michigan	Bromont, Quebec		B1	Demario Douglas
28	Speed, Ameer	DB	6-3	215	10/13/1999	R	Michigan State	Jacksonville, Fla.		84	Kendrick Bourne
38	Stevenson, Rhamondre	RB	6-0	227	2/23/1998	3	Oklahoma	Las Vegas, Nev.		85	Hunter Henry
69	Strange, Cole	OL	6-5	310	7/31/1998	2	Chattanooga	Knoxville, Tenn.		B6	Pharaoh Brown
48	Tavai, Jahlani	LB	6-2	255	9/28/1996	5	Hawaii	Inglewood, Calif.		88	Mike Gesicki
55	Uche, Josh	LB	6-3	240	9/18/1998	4	Michigan	Miami, Fla.		90	Christian Barmore
26	Wade, Shaun	CB	6-1	195	9/16/1998	3	Ohio State	Jacksonville, Fla.		91	Deatrich Wise Jr.
72	Wheatley Jr., Tyrone	OL	6-6	320	2/4/1997	1	Stony Brook	Buffalo, N.Y.		92	Davon Godchaux
99	White, Keion	DE	6-5	290	1/20/1999	R	Georgia Tech	Garner, N.C.		93	Lawrence Guy Sr.
3	Wilson Sr., Mack	LB	6-1	246	2/14/1998	5	Alabama	Montgomery, Ala.		95	Daniel Ekuale
91 4	Wise Jr., Deatrich	DL QB	6-6 6-1	280 215	7/26/1994 4/26/1999	7 2	Arkansas Western Kentusku	Carrollton, Texas		96 99	Sam Roberts Keion White
4	Zappe, Bailey	QD	0-1	215	4/20/1999	2	Western Kentucky	Victoria, Texas		55	Reion winte
PRAC	TICE SQUAD								Р	RAC	TICE SQUAD
#	NAME	POS	HT	wт	BORN	YR	COLLEGE	H.S. HOMETOWN		#	NAME
24	Bledsoe, Joshuah	S	5-11	207	12/30/1998	3	Missouri	Houston, Texas	1 🗖	16	Malik Cunningham
16	Cunningham, Malik	QB	6-1	198	10/6/1998	R	Louisville	Montgomery, Ala.		24	Joshuah Bledsoe
65	Ferentz, James	OL	6-2	290	6/5/1998	8	lowa	lowa City, Iowa		36	Kevin Harris
44	Giles-Harris, Joe	LB	6-2	234	4/1/1997	3	Duke	Montvale, N.J.		39	Corliss Waitman
36	Harris, Kevin	RB	5-10	225	11/17/2000	2	South Carolina	Hinesville, Ga.	4	43	Calvin Munson
82	Luther, T.J.	WR	6-1	180	5/13/2000	R	Gardner-Webb	Port Charlotte, Fla.		44	Joe Giles-Harris
43	Munson, Calvin	LB	6-0	240	12/27/1994	5	San Diego State	St. Charles, Mo.		51	Ronnie Perkins
51	Perkins, Ronnie	LB	6-3	250	9/29/1999	3	Oklahoma	St. Louis, Mo.		64	Andrew Stueber
70	Pharms Jr., Jeremiah	DL	6-3	300	10/16/1996	1	Friends	Stockton, Calif.		65	James Ferentz
83	Reagor, Jalen	WR	5-11	197	1/2/1999	4	TCU	Waxahacjie, Texas		66	Kody Russey
66	Russey, Kody	OL	6-2	295	5/14/1998	2	Houston	Burleson, Texas		70	Jeremiah Pharms Jr.
87	Sokol, Matt	TE	6-5	258	11/9/1995	1	Michigan State	Rochester Hills, Mich.		82	T.J. Luther
64	Stueber Andrew	01	6-6	318	7/1/1999	2	Michigan	Darien Conn	1 1 2	83	Jalon Reagor

	NUMERICAL ROSTER	
#	NAME	POS
1	DeVante Parker	WR
2	Jalen Mills	DB
3	Mack Wilson Sr.	LB
4	Bailey Zappe	QB
5	Jabrill Peppers	DB
6	Christian Gonzalez	СВ
7	JuJu Smith-Schuster	WR
8	Ja'Whaun Bentley	LB
9	Matthew Judon	LB
10	Mac Jones	QB
14	Ty Montgomery II	RB
15	Ezekiel Elliott	RB
17	Bryce Baringer	Р
18	Matthew Slater	WR
21	Adrian Phillips	DB
23	Kyle Dugger	DB
25	Marcus Jones	DB
26	Shaun Wade	СВ
27	Myles Bryant	DB
28	Ameer Speed	DB
30	Marte Mapu	LB
31	Jonathan Jones	DB
33	Anfernee Jennings	LB
37	Chad Ryland	К
38	Rhamondre Stevenson	RB
41	Brenden Schooler	DB
45	Chris Board	LB
48	Jahlani Tavai	LB
49	Joe Cardona	LS
55	Josh Uche	LB
59	Vederian Lowe	OL
60	David Andrews	С
62	Sidy Sow	OL
67	Jake Andrews	С
68	Atonio Mafi	OL
69	Cole Strange	OL
71	Mike Onwenu	OL
72	Tyrone Wheatley Jr.	OL
76	Calvin Anderson	OL
77	Trent Brown	OL
80	Kayshon Boutte	WR
81	Demario Douglas	WR
84	Kendrick Bourne Hunter Henry	WR TE
85		
86	Pharaoh Brown	TE
88 90	Mike Gesicki Christian Barmore	TE DL
90 91	Deatrich Wise Jr.	
91 92	Deatrich Wise Jr. Davon Godchaux	
92 93		DL DL
	Lawrence Guy Sr.	
95	Daniel Ekuale	DL
96 99	Sam Roberts Keion White	DL DE
55	Nelon White	DE.

F NA	LICE SQUAD								
#	NAME	POS	HT	WT	BORN	YR	COLLEGE	H.S. HOMETOWN	#
24	Bledsoe, Joshuah	S	5-11	207	12/30/1998	3	Missouri	Houston, Texas	16
16	Cunningham, Malik	QB	6-1	198	10/6/1998	R	Louisville	Montgomery, Ala.	24
65	Ferentz, James	OL	6-2	290	6/5/1998	8	lowa	lowa City, lowa	36
44	Giles-Harris, Joe	LB	6-2	234	4/1/1997	3	Duke	Montvale, N.J.	39
36	Harris, Kevin	RB	5-10	225	11/17/2000	2	South Carolina	Hinesville, Ga.	43
82	Luther, T.J.	WR	6-1	180	5/13/2000	R	Gardner-Webb	Port Charlotte, Fla.	44
43	Munson, Calvin	LB	6-0	240	12/27/1994	5	San Diego State	St. Charles, Mo.	51
51	Perkins, Ronnie	LB	6-3	250	9/29/1999	3	Oklahoma	St. Louis, Mo.	64
70	Pharms Jr., Jeremiah	DL	6-3	300	10/16/1996	1	Friends	Stockton, Calif.	65
83	Reagor, Jalen	WR	5-11	197	1/2/1999	4	TCU	Waxahacjie, Texas	66
66	Russey, Kody	OL	6-2	295	5/14/1998	2	Houston	Burleson, Texas	70
87	Sokol, Matt	TE	6-5	258	11/9/1995	1	Michigan State	Rochester Hills, Mich.	82
64	Stueber, Andrew	OL	6-6	318	7/1/1999	2	Michigan	Darien, Conn.	83
39	Waitman, Corliss	Р	6-2	215	7/21/1995	2	South Alabama	Milton, Ga.	87

RESE	RVE/INJURED								RESE	RVE/INJURED
#	NAME	POS	HT	wт	BORN	YR	COLLEGE	H.S. HOMETOWN	#	NAME
29	Bolden, Isaiah	CB	6-2	205	12/16/1999	R	Jackson State	Tampa, Fla.	11	Tyquan Thornton
13	Jones, Jack	DB	5-11	180	12/20/1997	2	Arizona State	Long Beach, Calif.	13	Jack Jones
50	McMillan, Raekwon	LB	6-2	250	11/17/1995	7	Ohio State	Hinesville, Ga.	29	Isaiah Bolden
82	Nixon, Tre	WR	6-2	190	1/26/1998	1	Central Florida	Viera, Fla.	50	Raekwon McMilla
74	Reiff, Riley	OL	6-6	310	12/1/1988	12	lowa	Parkston, S.D.	74	Riley Reiff
11	Thornton, Tyquan	WR	6-2	185	8/7/2000	2	Baylor	Miami, Fla.	82	Tre Nixon

RESE	RVE/PUP LIST								RES	ERVE/PUP LIST	
#	NAME	POS	нт	wт	BORN	YR	COLLEGE	H.S. HOMETOWN	#	NAME	POS
22	Davis, Cody	DB	6-2	205	6/6/1989	11	Texas Tech	Stephenville, Texas	22	Cody Davis	DB
98	Flowers, Trey	DE	6-2	265	8/16/1993	9	Arkansas	Huntsville, Ala.	98	Trey Flowers	DE
EXEN	1PT/LEFT SQUAD								EXE	MPT/LEFT SQUAD	
#	NAME	POS	HT	wт	BORN	YR	COLLEGE	H.S. HOMETOWN	#	NAME	POS
10	Corral Matt	OB	6-2	205	1/31/1000	2	Mississinni	Long Beach, Calif	10	Matt Corral	OB

HEAD COACH: BILL BELICHICK

ASSISTANTS: Cam Achord, Special Teams Coordinator; Brian Belichick, Safeties; Steve Belichick, Linebackers; V'Angelo Bentley, NFL Coaching Fellowship/Defense; Troy Brown, Wide Receivers/Kickoff Returners; Moses Cabrera, Head Strength and Conditioning; DeMarcus Covington, Defensive Line; Ross Douglas, Wide Receivers; Joe Houston, Special Teams Assistant; Keith Jones, NFL Coaching Fellowship/Defense; Joe Judge, Assistant Head Coach; Adrian Klemm, Offensive Line; Will Lawing, Tight Ends; Deron Mayo, Strength and Conditioning Assistant; Jerod Mayo, Linebackers; Bill O'Brien, Offensive Coordinator/Quarterbacks; Mike Pellegrino, Cornerbacks; Evan Rothstein, Assistant Quarterbacks; Vinnie Sunseri, Running Backs; Billy Yates, Assistant Offensive Line.

POS QB

S

RB

Р

LB

LB LB OL

OL

OL DL

WR

WR

TE

POS WR

DB

СВ

LB

OL

WR

Jalen Reagor

Matt Sokol

2023 NUMERICAL ROSTER

	September 12, 2023												
#	NAME	POS	HT	WT	AGE	YR	COLLEGE	HOW ACQ.					
1	DeVante Parker	WR	6-3	215	30	9	Louisville	TR (MIA)-22					
2	Jalen Mills	DB	6-0	200	29	8	Louisiana State	UFA (PHI)-21					
3	Mack Wilson Sr.	LB	6-1	246	25	5	Alabama	TR (CLE)-22					
4	Bailey Zappe	QB	6-1	215	24	2	Western Kentucky	D4-22					
5	Jabrill Peppers	DB	5-11	217	28	7	Michigan	UFA (NYG)-22					
6	Christian Gonzalez	СВ	6-2	205	21	R	Oregon	D1-23					
7	JuJu Smith-Schuster	WR	6-1	215	26	7	Southern California	UFA (KC)-23					
8	Ja'Whaun Bentley	LB	6-2	250	27	6	Purdue	D5-18					
9	Matthew Judon	LB	6-3	270	31	8	Grand Valley State	UFA (BAL)-21					
10	Mac Jones	QB	6-3	220	25	3	Alabama	D1-21					
14	Ty Montgomery II	RB	6-0	220	30	9	Stanford	UFA (NO)-22					
15	Ezekiel Elliott	RB	6-0	228	28	8	Ohio State	FA-23					
17	Bryce Baringer	Р	6-3	215	24	R	Michigan State	D6b-23					
18	Matthew Slater	WR	6-0	205	38	16	UCLA	D5-08					
21	Adrian Phillips	DB	5-11	208	31	10	Texas	UFA (LAC)-20					
23	Kyle Dugger	DB	6-2	222	27	4	Lenoir-Rhyne	D2a-20					
25	Marcus Jones	DB	5-8	188	24	2	Houston	D3-22					
26	Shaun Wade	CB	6-1	195	24	3	Ohio State	TR (BAL)-21					
27	Myles Bryant	DB	5-9	192	25	4	Washington	FA-20					
28	Ameer Speed	DB	6-3	215	23	R	Michigan State	D6d-23					
30	Marte Mapu	LB	6-3	230	23	R	Sacramento State	D3-23					
31	Jonathan Jones	DB	5-10	185	29	8	Auburn	FA-16					
33	Anfernee Jennings	LB	6-3	255	26	4	Alabama	D3a-20					
37	Chad Ryland	к	6-0	195	23	R	Maryland	D4b-23					
38	Rhamondre Stevenson	RB	6-0	227	25	3	Oklahoma	D4-21					
41	Brenden Schooler	DB	6-1	210	26	2	Texas	FA-22					
45	Chris Board	LB	6-2	244	28	6	North Dakota State	UFA (DET)-23					
48	Jahlani Tavai	LB	6-2	255	26	5	Hawaii	FA-21					
49	Joe Cardona	LS	6-3	245	31	9	Navy	D5-15					
55	Josh Uche	LB	6-3	240	24	4	Michigan	D2b-20					
59	Vederian Lowe	OL	6-6	320	24	2	Illinois	TR (MIN)-23					
60	David Andrews	С	6-3	300	31	9	Georgia	FA-15					
62	Sidy Sow	OL	6-5	318	25	R	Eastern Michigan	D4c-23					
67	Jake Andrews	С	6-3	308	23	R	Troy	D4a-23					
68	Atonio Mafi	OL	6-3	330	22	R	UCLA	D5-23					
69	Cole Strange	OL	6-5	310	25	2	Chattanooga	D1-22					
71	Mike Onwenu	OL	6-3	350	25	4	Michigan	D6a-20					
72	Tyrone Wheatley Jr.	OL	6-6	320	26	1	Stony Brook	TR (CLE)-23					
76	Calvin Anderson	OL	6-5	305	27	5	Texas	UFA (DEN)-23					
77	Trent Brown	OL	6-8	370	30	9	Florida	TR (LV)-21					
80	Kayshon Boutte	WR	6-0	197	21	R	Louisiana State	D6a-23					
81	Demario Douglas	WR	5-8	192	22	R	Liberty	D6c-23					
84	Kendrick Bourne	WR	6-1	205	28	7	Eastern Washington	UFA (SF)-21					
85	Hunter Henry	TE	6-5	258	28	8	Arkansas	UFA (LAC)-21					
86	Pharaoh Brown	TE	6-5	246	29	6	Oregon	FA-23					
88	Mike Gesicki	TE	6-6	245	27	6	Penn State	UFA (MIA)-23					
90	Christian Barmore	DL	6-5	315	24	3	Alabama	D2-21					
91	Deatrich Wise Jr.	DL	6-6	280	29	7	Arkansas	D4-17					
92	Davon Godchaux	DL	6-3	330	28	7	Louisiana State	UFA (MIA)-21					
93	Lawrence Guy Sr.	DL	6-4	315	33	13	Arizona State	UFA (BAL)-17					
95	Daniel Ekuale	DL	6-3	310	29	5	Washington State	FA-22					
96	Sam Roberts	DL	6-5	300	25	2	Northwest Missouri St.	D6b-22					
99	Keion White	DE	6-5	290	24	R	Georgia Tech	D2-23					

PRACTICE SQUAD

#	NAME	POS	HT	WT	AGE	YR	COLLEGE	HOW ACQ.
16	Malik Cunningham	QB	6-1	198	24	R	Louisville	FA-23
24	Joshuah Bledsoe	S	5-11	207	24	3	Missouri	D6-21
36	Kevin Harris	RB	5-10	225	22	2	South Carolina	D6-22
39	Corliss Waitman	Р	6-2	215	28	2	South Alabama	FA-23
43	Calvin Munson	LB	6-0	240	28	5	San Diego State	FA-22
44	Joe Giles-Harris	LB	6-2	234	26	3	Duke	FA-23
51	Ronnie Perkins	LB	6-3	250	23	3	Oklahoma	D3-21
64	Andrew Stueber	OL	6-6	318	24	2	Michigan	D7-22
65	James Ferentz	OL	6-2	290	34	8	Iowa	FA-17
66	Kody Russey	OL	6-2	295	25	2	Houston	FA-22
70	Jeremiah Pharms Jr.	DL	6-3	300	26	1	Friends	FA-23
82	T.J. Luther	WR	5-11	189	23	R	Gardner-Webb	FA-23
83	Jalen Reagor	WR	5-11	197	24	4	TCU	FA-23
87	Matt Sokol	TE	6-5	258	27	1	Michigan State	CW (DET)-22

RESERVE/INJURED

#	NAME	POS	HT	wт	AGE	YR	COLLEGE	DATE
11	Tyquan Thornton	WR	6-2	185	23	2	Baylor	(8/31/23)
13	Jack Jones	DB	5-11	180	25	2	Arizona State	(9/9/23)
29	Isaiah Bolden	CB	6-2	205	23	R	Jackson State	(8/29/23)
50	Raekwon McMillan	LB	6-2	250	27	7	Ohio State	(5/25/23)
74	Riley Reiff	OL	6-6	310	34	12	Iowa	(9/4/23)
82	Tre Nixon	WR	6-2	190	25	1	Central Florida	(8/23/23)

RES	ERVE/PUP LIST							
#	NAME	POS	HT	WT	AGE	YR	COLLEGE	HOW ACQ.
22	Cody Davis	DB	6-2	205	34	11	Texas Tech	UFA (JAX)-20
98	Trey Flowers	DE	6-2	265	30	9	Arkansas	FA-23
-								

E	XEM	IPT/LEFT SQUAD							
	#	NAME	POS	HT	wт	AGE	YR	COLLEGE	HOW ACQ.
	19	Matt Corral	QB	6-2	205	24	2	Mississippi	CW (CAR)-23

2023 POSITIONAL ROSTER

	V				September 12,	2023		
					DEFENSE (2	6)		
#	NAME	POS	нт	wт	BORN	YR	COLLEGE	H.S. HOMETOWN
	SIVE LINE (7)							
90	Barmore, Christian	DL	6-5	315	7/28/1999	3	Alabama	Philadelphia, Pa.
95	Ekuale, Daniel	DL	6-3	310	1/13/1994	5	Washington State	Pago Pago, American Samoa
92 93	Godchaux, Davon	DL DL	6-3 6-4	330	11/11/1994	7 13	Louisiana State Arizona State	Plaquemine, La.
95 96	Guy Sr., Lawrence Roberts, Sam	DL	6-5	315 300	3/17/1990	2	Northwest Missouri St.	Las Vegas, Nev. Waynesville, Mo.
90 99	White, Keion	DE	6-5	290	4/14/1998 1/20/1999	R	Georgia Tech	Garner, N.C.
91	Wise Jr., Deatrich	DL	6-6	290	7/26/1999	7	Arkansas	Carrollton, Texas
	ACKER (8)	DL	0.0	200	7/20/1554	,	Airansas	Carronton, rexas
8	Bentley, Ja'Whaun	LB	6-2	250	8/24/1996	6	Purdue	Glenarden, Md.
45	Board, Chris	LB	6-2	244	7/23/1995	6	North Dakota State	Orlando, Fla.
33	Jennings, Anfernee	LB	6-3	255	5/1/1997	4	Alabama	Dadeville, Ala.
9	Judon, Matthew	LB	6-3	270	8/15/1992	8	Grand Valley State	West Bloomfield, Mich.
30	Mapu, Marte	LB	6-3	230	11/8/1999	R	Sacramento State	Hawthorne, Calif.
48	Tavai, Jahlani	LB	6-2	255	9/28/1996	5	Hawaii	Inglewood, Calif.
55	Uche, Josh	LB	6-3	240	9/18/1998	4	Michigan	Miami, Fla.
3	Wilson Sr., Mack	LB	6-1	246	2/141998	5	Alabama	Montgomery, Ala.
DEFEN	SIVE BACK (11)							
27	Bryant, Myles	DB	5-9	192	1/2/1998	4	Washington	Pasadena, Calif
23	Dugger, Kyle	DB	6-2	222	3/22/1996	4	Lenoir-Rhyne	Decatur, Ga.
6	Gonzalez, Christian	CB	6-2	205	6/28/2002	R	Oregon	The Colony, Texas
31	Jones, Jonathan	DB	5-10	185	9/20/1993	8	Auburn	Carrollton, Ga.
25	Jones, Marcus	DB	5-8	188	10/22/1998	2	Houston	Enterprise, Ala.
2	Mills, Jalen	DB	6-0	200	4/6/1994	8	Louisiana State	Dallas, Texas
5	Peppers, Jabrill	DB	5-11	217	3/4/1995	7	Michigan 	Paramus, N.J.
21	Phillips, Adrian	DB	5-11	208	3/28/1992	10	Texas	Garland, Texas
41	Schooler, Brenden	DB	6-1	210	5/30/1997	2	Texas Minhinga Chata	Dana Point, Calif.
28	Speed, Ameer	DB	6-3	215	10/13/1999	R	Michigan State	Jacksonville, Fla.
26	Wade, Shaun	CB	6-1	195	9/16/1998	3	Ohio State	Jacksonville, Fla.
#	NAME	POS	нт	wт	OFFENSE (2 BORN	(4) YR	COLLEGE	H.S. HOMETOWN
	SIVE LINE (10)	P05	nı	WV I	BORN	IK	COLLEGE	H.S. HOMETOWN
76	Anderson, Calvin	OL	6-5	305	3/25/1996	5	Texas	Austin, Texas
60	Andrews, David	C	6-3	300	7/10/1992	9	Georgia	Johns Creek, Ga.
67	Andrews, Jake	C	6-3	308	11/11/1999	R	Troy	Millbrook, Ala.
77	Brown, Trent	OL	6-8	370	4/13/1993	9	Florida	Albany, Ga.
59	Lowe, Vederian	OL	6-6	320	4/17/1999	2	Illinois	Rockford, III.
68	Mafi, Atonio	OL	6-3	330	10/20/2000	R	UCLA	Shoreview, Calif.
71	Onwenu, Mike	OL	6-3	350	12/10/1997	4	Michigan	Detroit, Mich.
62	Sow, Sidy	OL	6-5	318	6/10/1998	R	Eastern Michigan	Bromont, Quebec
69	Strange, Cole	OL	6-5	310	7/31/1998	2	Chattanooga	Knoxville, Tenn.
72	Wheatley Jr., Tyrone	OL	6-6	320	2/4/1997	1	Stony Brook	Buffalo, N.Y.
QUAR	ERBACK (2)							
10	Jones, Mac	QB	6-3	220	9/5/1998	3	Alabama	Jacksonville, Fla.
4	Zappe, Bailey	QB	6-1	215	4/26/1999	2	Western Kentucky	Victoria, Texas
	RECEIVER (6)							
84	Bourne, Kendrick	WR	6-1	205	8/4/1995	7	Eastern Washington	Portland, Ore.
80	Boutte, Kayshon	WR	6-0	197	5/7/2002	R	Louisiana State	New Iberia, La.
81	Douglas, Demario	WR	5-8	192	12/8/2000	R	Liberty	Jacksonville, Fla.
1 18	Parker, DeVante Slater, Matthew	WR WR	6-3 6-0	215 205	1/20/1993	9 16	Louisville UCLA	Louisville, Ky.
18	Snater, Matthew Smith-Schuster, JuJu	WR	6-0 6-1	205	9/9/1985	7	Southern California	Anaheim, Calif. Long Beach, Calif.
		WIN	0-1	215	11/22/1996	/	Southern California	Long Beach, Call.
15	Elliott, Ezekiel	RB	6-0	228	7/22/1995	8	Ohio State	St. Louis, Mo.
14	Montgomery II, Ty	RB	6-0	220	1/22/1993	9	Stanford	Dallas, Texas
38	Stevenson, Rhamondre	RB	6-0	227	2/23/1998	3	Oklahoma	Las Vegas, Nev.
	END (3)	-		-				<u> </u>
86	Brown, Pharaoh	TE	6-5	246	5/4/1994	6	Oregon	Lyndhurst, Ohio
88	Gesicki, Mike	TE	6-6	245	10/3/1995	6	Penn State	Stafford, N.J.
85	Henry, Hunter	TE	6-5	258	12/7/1994	8	Arkansas	Little Rock, Ark.
					SPECIALISTS			
#	NAME	POS	НТ	WТ	BORN	YR	COLLEGE	H.S. HOMETOWN
	ALISTS (3)	-		2.5	4/26/2000	-	Million Chai	Deather Mich
17	Baringer, Bryce	P	6-3	215	4/26/1999	R	Michigan State	Pontiac, Mich.
49	Cardona, Joe	LS	6-3	245	4/16/1992	9 P	Navy	El Cajon, Calif.
37	Ryland, Chad	K	6-0	195	10/15/1999 ESERVE/TN1UE	R PED (6)	Maryland	Lebanon, Pa.
#	NAME	POS	нт	WT	ESERVE/INJUE BORN	(ED (6) YR	COLLEGE	H.S. HOMETOWN
	VE/INJURED (6)	105			BORN	TK	COLLEGE	HIST HOME TOWN
29	Bolden, Isaiah	СВ	6-2	205	12/16/1999	R	Jackson State	Tampa, Fla.
13	Jones, Jack	DB	5-11	180	12/20/1997	2	Arizona State	Long Beach, Calif.
50	McMillan, Raekwon	LB	6-2	250	11/17/1995	7	Ohio State	Hinesville, Ga.
82	Nixon, Tre	WR	6-2	190	1/26/1998	1	Central Florida	Viera, Fla.
74	Reiff, Riley	OL	6-6	310	12/1/1988	12	Iowa	Parkston, S.D.
11	Thornton, Tyquan	WR	6-2	185	8/7/2000	2	Baylor	Miami, Fla.
	· · · · ·				ESERVE/PUP L			
#	NAME	POS	HT	WT	BORN	YR	COLLEGE	H.S. HOMETOWN
-	VE/PUP LIST (2)							
22	Davis, Cody	DB	6-2	205	6/6/1989	11	Texas Tech	Stephenville, Texas
98	Flowers, Trey	DE	6-2	265	8/16/1993	9	Arkansas	Huntsville, Ala.
				EX	EMPT/LEFT SQ	UAD (1		
#	NAME	POS	HT	wт	BORN	YR	COLLEGE	H.S. HOMETOWN
EXEMF	T/LEFT SQUAD (1)							
19	Corral, Matt	QB	6-2	205	1/31/1999	2	Mississippi	Long Beach, Calif.

8



How The Patriots Were Built

UPDATED: September 12, 2023

<u>YEAR</u> 2008	DRAFTEES (26) Matthew Slater (5)	<u>VETERAN FREE AGENTS (17)</u>	WAIVERS (0) / <u>TRADES (6)</u>	ROOKIE AND FIRST-YEAR <u>FREE AGENTS (4)</u>
2015	Joe Cardona (5)			David Andrews (fa)
2016				Jonathan Jones (fa)
2017	Deatrich Wise Jr. (4)	Lawrence Guy Sr. (7) (GB)		
2018	Ja'Whaun Bentley (5)			
2020	Kyle Dugger (2a) Josh Uche (2b) Anfernee Jennings (3a) Mike Onwenu (6a)	Adrian Phillips (fa) (SD)		Myles Bryant (fa)
2021	Mac Jones (1) Christian Barmore (2) Rhamondre Stevenson (4)	Kendrick Bourne (fa) (SF) Davon Godchaux (5) (MIA) Hunter Henry (2) (LAC) Matthew Judon (5) (BAL) Jalen Mills (7) (PHI) Jahlani Tavai (2) (DET)	Trent Brown (7) (tr-LV) Shaun Wade (5) (tr-BAL)	
2022	Cole Strange (1) Marcus Jones (3) Bailey Zappe (4) Sam Roberts (6b)	Daniel Ekuale (fa) (CLE) Ty Montgomery (3) (GB) Jabrill Peppers (1) (CLE)	DeVante Parker (1) (tr-MIA) Mack Wilson Sr. (5) (tr-CLE)	Brenden Schooler (fa)
2023	Christian Gonzalez (1) Keion White (2) Marte Mapu (3) Jake Andrews (4a) Chad Ryland (4b) Sidy Sow (4c) Atonio Mafi (5) Kayshon Boutte (6a) Bryce Baringer (6b) Demario Douglas (6c) Ameer Speed (6d)	Calvin Anderson (fa) (NE) Chris Board (fa) (BAL) Pharaoh Brown (fa) (OAK) Ezekiel Elliott (1) (DAL) Mike Gesicki (2) (MIA) JuJu Smith-Schuster (2) (PIT)	Vederian Lowe (6) (tr-MIN) Tyrone Wheatley (fa) (tr-CLE)	
(#) – indica	m in parenthesis is the playe ates round drafted ates non-drafted free agents	-	RESERVE/INJURED Isaiah Bolden (7) Jack Jones (4a) Raekwon McMillan (2) (MIA) Tre Nixon (7) Riley Reiff (1) (DET) Tyquan Thornton (2)	RESERVE/PUP LIST Cody Davis (fa) (STL) Trey Flowers (4) (NE) EXEMPT/LEFT SQUAD Matt Corral (3) CW (CAR)



Unofficial depth chart compiled by Patriots Media Relations

	•			
WR:	1 DeVante Parker	OFFENSE 84 Kendrick Bourne	80 Kayshon Boutte 18 Matthew Slater	
LT:	77 Trent Brown	59 Vederian Lowe	72 Tyrone Wheatley Jr.	
LG:	69 Cole Strange	<u>68</u> <u>Atonio Mafi</u>		
C:	60 David Andrews	67 Jake Andrews		
RG:	71 Mike Onwenu	<u>68</u> <u>Atonio Mafi</u>		
RT:	76 Calvin Anderson	62 Sidy Sow		
TE:	85 Hunter Henry	88 Mike Gesicki		
WR:	7 JuJu Smith-Schuster	81 Demario Douglas		
QB:	10 Mac Jones	4 Bailey Zappe		
RB:	15 Ezekiel Elliott	14 Ty Montgomery II		
RB:	38 Rhamondre Stevenso	n		
		DEFENSE		
LE:	91 Deatrich Wise Jr.	96 Sam Roberts		
DL:	92 Davon Godchaux	95 Daniel Ekuale		
DL:	90 Christian Barmore	95 Daniel Ekuale		
RE	93 Lawrence Guy Sr.	99 Keion White		
LB	9 Matthew Judon	55 Josh Uche	45 Chris Board	
LB:	8 Ja'Whaun Bentley	3 Mack Wilson Sr.		
LB:	48 Jahlani Tavai	33 Anfernee Jennings	<u>30</u> <u>Marte Mapu</u>	
LCB	31 Jonathan Jones	25 Marcus Jones		
RCB	6 <u>Christian Gonzalez</u>	27 Myles Bryant	26 Shaun Wade	
S:	23 Kyle Dugger	21 Adrian Phillips	41 Brenden Schooler	
S:	5 Jabrill Peppers	2 Jalen Mills SPECIAL TEAMS	28 Ameer Speed	
К:	37 Chad Ryland			
P:	17 Bryce Baringer			
H:	17 Bryce Baringer			
PR:	25 Marcus Jones	27 Myles Bryant		
KR:	25 Marcus Jones	14 Ty Montgomery II		
LS:	49 Joe Cardona			
		PRONUNICATION G		
	Baringer	BEAR-ringer	Jalen Mills Mike Onwenu	JAY-lin
	naun Bentley non Boutte	ja-WHAN KAY-shawn BOO-tee	Jabrill Peppers	oh-WHEN-new juh-BRILL
-	Cardona	car-DOAN-a	Chad Ryland	RYE-lind
	el Ekuale	ee-QWALL-lay	Sidy Sow	sih-TEE sew
	Gesicki	guh-SICK-ee	Rhamondre Stevenson	ruh-MON-dray
	n Godchaux	duh-VAHN GOD-chaw	Jahlani Tavai	ja-LAN-EE TAH-vie
	ew Judon o Mafi	JOO-don MA-fee	Josh Uche Deatrich Wise Jr.	OO-chay DEE-tritch
	Mapu	mar-TAY mah-PU	Bailey Zappe	ZAPP-ee
		······································	2FF -	



2023 TRANSACTIONS

(Continued)

UPDATED: SEPTEMBER 12, 2023

JANUARY	2023
---------	------

DATED. SEPTEMBER	(12, 2025	
JANUARY 2023		
1/10/2023	Hall, Terez	Signed to a future contract
	Hawkins, Brad	Signed to a future contract
	Howerton, Hayden	Signed to a future contract
1/10/2023	Mosely, Quandre Munson, Calvin	Signed to a future contract Signed to a future contract
1/10/2023	Nixon, Tre	Signed to a future contract
1/10/2023	Pharms Jr., Jeremiah	Signed to a future contract
1/10/2023	Ray, LaBryan	Signed to a future contract
1/10/2023 1/10/2023	Sokol, Matt Taylor, J.J.	Signed to a future contract Signed to a future contract
1/10/2023	Washington, Scotty	Signed to a future contract
1/12/2023	Randle Jr., Rodney	Signed to a future contract
1/18/2023		Signed to a future contract Signed to a future contract
1/24/2023	Murray, Bill Bowden Jr., Lynn	Signed to a future contract
_, ,		
FEBRUARY 2023		
	Hayes, Tae Nordin, Quinn	Released Released
2/15/2023		Released
2/17/2023	Ray, LaBryan	Released
MADGU 2022		
MARCH 2023 3/3/2023	Howerton, Hayden	Released
3/10/2023		Reserve/Retired
	Bailey, Jake	Released
3/15/2023	Smith, Jonnu	Traded to Atlanta
3/16/2023 3/16/2023	Anderson, Calvin Hoyer, Brian	Signed Released
	Peppers, Jabrill	Re-signed
3/17/2023	Robinson, James	Signed
3/17/2023	Smith-Schuster, JuJu	Signed
3/20/2023 3/20/2023	Gesicki, Mike Reiff, Riley	Signed Signed
	Wilson Sr., Mack	Re-signed
	Cardona, Joe	Re-signed
	Davis, Cody Board Chric	Re-signed Signed
3/22/2023 3/23/2023	Board, Chris Ekuale, Daniel	Re-signed
3/23/2023	Waitman, Corliss	Signed
APRIL 2023	Cajuste, Yodny	Re-signed
	McSorley, Trace	Signed
	Bryant, Myles	Re-signed
	Gonzalez, Christian	Drafted
	White, Keion Mapu, Marte	Drafted Drafted
	Andrews, Jake	Drafted
4/29/2023	Ryland, Chad	Drafted
4/29/2023	Sow, Sidy	Drafted
4/29/2023 4/29/2023	Mafi, Atonio Boutte, Kayshon	Drafted Drafted
4/29/2023	Baringer, Bryce	Drafted
4/29/2023	Douglas, Demario	Drafted
4/29/2023 4/29/2023	Speed, Ameer Bolden, Isaiah	Drafted Drafted
1/25/2025	bolderi, ibulari	Dialica
MAY 2023		
5/9/2023	Hayes, Tae	Signed
5/10/2023 5/12/2023	Bowden Jr., Lynn Ryland, Chad	Released Signed/Draft Choice
5/12/2023	Sow, Sidy	Signed/Draft Choice
5/12/2023	Mafi, Atonio	Signed/Draft Choice
5/12/2023 5/12/2023	Boutte, Kayshon Baringer, Bryce	Signed/Draft Choice Signed/Draft Choice
5/12/2023		Signed/Draft Choice
5/12/2023	Speed, Ameer	Signed/Draft Choice
	Bolden, Isaiah	Signed/Draft Choice
	Cunningham, Malik Heilig, Jourdan	Signed Signed
	Lumpkin, Johnny	Signed
5/18/2023	Cajuste, Yodny	Released
5/19/2023 5/24/2023	Tavai, Justus Andrews, Jake	Signed Signed/Draft Choice
5/25/2023	Firkser, Anthony	Signed
5/25/2023	McMillan, Raekwon	Placed on Reserve/Injured
JUNE 2023 6/2/2023	Tavai, Justus	Released
6/5/2023		Signed
	Tavia, Justus	Signed
	Hayes, Tae	Released
6/12/2023 6/12/2023	Robinson, James Mapu, Marte	Released Signed/Draft Choice
0,12,2020	hapa, harce	Signed, State Choice
JULY 2023		
	Gonzalez, Christian	Signed/Draft Choice
7/21/2023 7/24/2023	White, Keion Fagot, Diego	Signed/Draft Choice Signed
7/25/2023	Hurd, Jalen	Signed
A110100		
AUGUST 2023 8/1/2023	Pitte Thurick	Claimed off Waivors (Chicaga)
8/1/2023 8/1/2023	Pitts, Thyrick Hurd, Jalen	Claimed off Waivers (Chicago) Reserve/Retired
8/2/2023	Lee Ed	Released
8/3/2023	Hall, Terez	Released
8/8/2023 8/10/2023	Flowers, Trey Giles-Harris Toe	Signed

	AUGUST 2023
	8/12/2023
	8/12/2023
contract	8/12/2023
contract	8/15/2023
contract	8/15/2023
contract	8/15/2023
contract	8/16/2023
contract	8/22/2023
contract	8/22/2023
contract	8/23/2023
contract	8/23/2023
contract	8/27/2023
	8/27/2023
	8/27/2023
	8/27/2023
	8/27/2023
	8/27/2023
	8/27/2023
	8/27/2023
	8/28/2023
	8/28/2023
	8/28/2023
	8/29/2023
	8/29/2023
	8/29/2023
	8/29/2023
	8/29/2023
	8/29/2023
	8/29/2023
	8/29/2023 8/29/2023
	8/29/2023
	8/29/2023
	8/29/2023
	8/29/2023
	8/29/2023
	8/29/2023
	8/29/2023
	8/29/2023
	8/29/2023
	8/29/2023
	8/29/2023
	8/29/2023
	8/29/2023
	8/29/2023
	8/29/2023
	8/30/2023
	8/30/2023 8/30/2023
	8/30/2023 8/30/2023 8/30/2023
	8/30/2023 8/30/2023 8/30/2023 8/30/2023
	8/30/2023 8/30/2023 8/30/2023 8/30/2023 8/30/2023
	8/30/2023 8/30/2023 8/30/2023 8/30/2023 8/30/2023 8/30/2023
	8/30/2023 8/30/2023 8/30/2023 8/30/2023 8/30/2023 8/30/2023 8/30/2023
	8/30/2023 8/30/2023 8/30/2023 8/30/2023 8/30/2023 8/30/2023 8/30/2023 8/30/2023
	8/30/2023 8/30/2023 8/30/2023 8/30/2023 8/30/2023 8/30/2023 8/30/2023 8/30/2023 8/30/2023
	8/30/2023 8/30/2023 8/30/2023 8/30/2023 8/30/2023 8/30/2023 8/30/2023 8/30/2023 8/30/2023 8/30/2023
	8/30/2023 8/30/2023 8/30/2023 8/30/2023 8/30/2023 8/30/2023 8/30/2023 8/30/2023 8/30/2023 8/30/2023 8/30/2023
	8/30/2023 8/30/2023 8/30/2023 8/30/2023 8/30/2023 8/30/2023 8/30/2023 8/30/2023 8/30/2023 8/30/2023 8/30/2023 8/30/2023
ce	8/30/2023 8/30/2023 8/30/2023 8/30/2023 8/30/2023 8/30/2023 8/30/2023 8/30/2023 8/30/2023 8/30/2023 8/30/2023 8/30/2023 8/30/2023
ce	8/30/2023 8/30/2023 8/30/2023 8/30/2023 8/30/2023 8/30/2023 8/30/2023 8/30/2023 8/30/2023 8/30/2023 8/30/2023 8/30/2023 8/30/2023 8/30/2023 8/30/2023
	8/30/2023 8/30/2023 8/30/2023 8/30/2023 8/30/2023 8/30/2023 8/30/2023 8/30/2023 8/30/2023 8/30/2023 8/30/2023 8/30/2023 8/30/2023 8/30/2023 8/30/2023
ce ce ce	8/30/2023 8/30/2023 8/30/2023 8/30/2023 8/30/2023 8/30/2023 8/30/2023 8/30/2023 8/30/2023 8/30/2023 8/30/2023 8/30/2023 8/30/2023 8/30/2023 8/30/2023 8/31/2023 8/31/2023
ce ce	8/30/2023 8/30/2023 8/30/2023 8/30/2023 8/30/2023 8/30/2023 8/30/2023 8/30/2023 8/30/2023 8/30/2023 8/30/2023 8/30/2023 8/30/2023 8/30/2023 8/30/2023
ce ce ce ce ce	8/30/2023 8/30/2023 8/30/2023 8/30/2023 8/30/2023 8/30/2023 8/30/2023 8/30/2023 8/30/2023 8/30/2023 8/30/2023 8/30/2023 8/30/2023 8/30/2023 8/30/2023 8/30/2023 8/30/2023 8/31/2023
ce ce ce ce ce	8/30/2023 8/30/2023 8/30/2023 8/30/2023 8/30/2023 8/30/2023 8/30/2023 8/30/2023 8/30/2023 8/30/2023 8/30/2023 8/30/2023 8/30/2023 8/30/2023 8/30/2023 8/30/2023 8/30/2023 8/31/2023 8/31/2023
ce ce ce ce ce	8/30/2023 8/30/2023 8/30/2023 8/30/2023 8/30/2023 8/30/2023 8/30/2023 8/30/2023 8/30/2023 8/30/2023 8/30/2023 8/30/2023 8/30/2023 8/30/2023 8/30/2023 8/30/2023 8/30/2023 8/31/2023 8/30/2023 8/31/2
ce ce ce ce ce	8/30/2023 8/30/2023 8/30/2023 8/30/2023 8/30/2023 8/30/2023 8/30/2023 8/30/2023 8/30/2023 8/30/2023 8/30/2023 8/30/2023 8/30/2023 8/30/2023 8/30/2023 8/30/2023 8/30/2023 8/31/2023 8/31/2023
ce ce ce ce ce	8/30/2023 8/30/2023 8/30/2023 8/30/2023 8/30/2023 8/30/2023 8/30/2023 8/30/2023 8/30/2023 8/30/2023 8/30/2023 8/30/2023 8/30/2023 8/30/2023 8/30/2023 8/30/2023 8/30/2023 8/31/2023 8/30/2023 8/31/2
ce ce ce ce ce	8/30/2023 8/30/2023 8/30/2023 8/30/2023 8/30/2023 8/30/2023 8/30/2023 8/30/2023 8/30/2023 8/30/2023 8/30/2023 8/30/2023 8/30/2023 8/30/2023 8/31/2023 8/31/2023 8/31/2023 8/31/2023 8/31/2023
ce ce ce ce ce	8/30/2023 8/30/2023 8/30/2023 8/30/2023 8/30/2023 8/30/2023 8/30/2023 8/30/2023 8/30/2023 8/30/2023 8/30/2023 8/30/2023 8/30/2023 8/30/2023 8/30/2023 8/30/2023 8/31/2023 8/31/2023 8/31/2023 9/1/2023 9/1/2023 9/1/2023
ce ce ce ce ce	8/30/2023 8/30/2023 8/30/2023 8/30/2023 8/30/2023 8/30/2023 8/30/2023 8/30/2023 8/30/2023 8/30/2023 8/30/2023 8/30/2023 8/30/2023 8/30/2023 8/30/2023 8/30/2023 8/31/2023 8/31/2023 8/31/2023 8/31/2023 9/1/2023 9/1/2023 9/1/2023 9/1/2023
76 76 76 76 76 76 76 76	8/30/2023 8/30/2023 8/30/2023 8/30/2023 8/30/2023 8/30/2023 8/30/2023 8/30/2023 8/30/2023 8/30/2023 8/30/2023 8/30/2023 8/30/2023 8/30/2023 8/30/2023 8/31/2023 8/31/2023 8/31/2023 8/31/2023 9/1/2023 9/1/2023 9/4/2023
ce ce ce ce ce	8/30/2023 8/30/2023 8/30/2023 8/30/2023 8/30/2023 8/30/2023 8/30/2023 8/30/2023 8/30/2023 8/30/2023 8/30/2023 8/30/2023 8/30/2023 8/30/2023 8/30/2023 8/30/2023 8/30/2023 8/31/2023 8/31/2023 9/1/2023 9/1/2023 9/4/2023 9/4/2023
re ce ce ce ce ce ce	8/30/2023 8/30/2023 8/30/2023 8/30/2023 8/30/2023 8/30/2023 8/30/2023 8/30/2023 8/30/2023 8/30/2023 8/30/2023 8/30/2023 8/30/2023 8/30/2023 8/30/2023 8/31/2023 8/31/2023 8/31/2023 9/1/2023 9/1/2023 9/1/2023 9/4/2023 9/4/2023 9/4/2023
76 76 76 76 76 76 76 76	8/30/2023 8/30/2023 8/30/2023 8/30/2023 8/30/2023 8/30/2023 8/30/2023 8/30/2023 8/30/2023 8/30/2023 8/30/2023 8/30/2023 8/30/2023 8/30/2023 8/30/2023 8/30/2023 8/31/2023 8/31/2023 9/1/2023 9/1/2023 9/1/2023 9/4/2023 9/4/2023 9/8/2023 9/8/2023
re ce ce ce ce ce ce	8/30/2023 8/30/2023 8/30/2023 8/30/2023 8/30/2023 8/30/2023 8/30/2023 8/30/2023 8/30/2023 8/30/2023 8/30/2023 8/30/2023 8/30/2023 8/30/2023 8/30/2023 8/31/2023 8/31/2023 8/31/2023 9/1/2023 9/1/2023 9/1/2023 9/4/2023 9/4/2023 9/9/2023 9/9/2023
re ce ce ce ce ce ce	8/30/2023 8/30/2023 8/30/2023 8/30/2023 8/30/2023 8/30/2023 8/30/2023 8/30/2023 8/30/2023 8/30/2023 8/30/2023 8/30/2023 8/30/2023 8/30/2023 8/30/2023 8/30/2023 8/31/2023 8/31/2023 9/1/2023 9/1/2023 9/1/2023 9/4/2023 9/4/2023 9/4/2023 9/9/2023 9/9/2023 9/9/2023
re ce ce ce ce ce ce	8/30/2023 8/30/2023 8/30/2023 8/30/2023 8/30/2023 8/30/2023 8/30/2023 8/30/2023 8/30/2023 8/30/2023 8/30/2023 8/30/2023 8/30/2023 8/30/2023 8/30/2023 8/31/2023 8/31/2023 9/1/2023 9/1/2023 9/4/2023 9/4/2023 9/4/2023 9/4/2023 9/4/2023 9/9/2023 9/9/2023 9/9/2023 9/9/2023
re ce ce ce ce ce ce	8/30/2023 8/30/2023 8/30/2023 8/30/2023 8/30/2023 8/30/2023 8/30/2023 8/30/2023 8/30/2023 8/30/2023 8/30/2023 8/30/2023 8/30/2023 8/30/2023 8/30/2023 8/30/2023 8/31/2023 8/31/2023 9/1/2023 9/1/2023 9/1/2023 9/4/2023 9/4/2023 9/4/2023 9/9/2023 9/9/2023 9/9/2023
re ce ce ce ce ce ce	8/30/2023 8/30/2023 8/30/2023 8/30/2023 8/30/2023 8/30/2023 8/30/2023 8/30/2023 8/30/2023 8/30/2023 8/30/2023 8/30/2023 8/30/2023 8/30/2023 8/30/2023 8/31/2023 8/31/2023 9/1/2023 9/1/2023 9/4/2023 9/4/2023 9/4/2023 9/4/2023 9/4/2023 9/9/2023 9/9/2023 9/9/2023 9/9/2023

JST 2023	(Continued)	
8/12/2023	Vanterpool, Micah	Signe
8/12/2023	Fatukasi, Olakunle	Releas
8/12/2023	Heilig, Jourdan Wells, Carson	Releas
8/15/2023	Wells, Carson	Signe
8/15/2023	Addington, Tucker	Release
8/15/2023	Mitchell, DaMarcus Elliott, Ezekiel McCall, Marquan Nixon, Tre McCall, Marquan Nixon, Tre	Relea
8/16/2023 8/22/2023	Elliott, Ezekiel	Signe
8/22/2023	McCall, Marquan	Claim
8/22/2023 8/23/2023	McCall Marguan	Relea: Relea:
8/23/2023	Nixon Tre	Placed
8/27/2023	Wheatley Jr., Tyrone	Acqui
8/27/2023	Strong Jr., Pierre	Trade
8/27/2023	Davis Jr., Carl	Relea
8/27/2023	Fagot, Diego	Releas
8/27/2023 8/27/2023	Hawkins, Brad	Releas
8/27/2023	Lumpkin, Johnny	Releas
8/27/2023 8/27/2023	Lumpkin, Johnny Marable, C.J.	Releas
8/27/2023	Mosely, Quandre Randle Jr., Rodney	Releas
8/27/2023	Randle Jr., Rodney	Relea
8/27/2023	Tavai, Justus	Relea
8/27/2023	Vanterpool, Micah	Release
8/27/2023	Washington, Scotty	Release
8/27/2023 8/28/2023	Wells, Carson Lowe, Vederian	Release
8/28/2023	McSorley	Acquii Relea:
8/28/2023	Waitman, Corliss	Relea
8/29/2023	Folk, Nick	Trade
8/29/2023	Bolden, Isaiah	Placed
8/29/2023	McDermott, Conor	Placed
8/29/2023	Davis, Cody	Placed
8/29/2023	Flowers, Trey	Placed
8/29/2023	Flowers, Trey Bledsoe, Joshuah	Releas
8/29/2023	Cunningham, Malik	Releas
8/29/2023	Ferentz, James	Relea
8/29/2023	Firkser, Anthony	Relea
8/29/2023	Giles-Harris, Joe	Release
8/29/2023 8/29/2023	Harris, Kevin Hines Chasen	Relea: Relea:
8/29/2023 8/29/2023	Montgomery II, Ty	Relea
8/29/2023	Munson, Calvin	Relea
8/29/2023	Murray, Bill	Relea
8/29/2023	Perkins, Ronnie	Releas
8/29/2023	Perkins, Ronnie Pharms Jr. Jeremiah	Releas
8/29/2023	Pitts I hyrick	Releas
8/29/2023	Russey, Kody Sokol, Matt	Releas
8/29/2023	Sokol, Matt	Releas
8/29/2023	Stueber, Andrew Taylor, J.J. Webb, Raleigh	Relea
8/29/2023	Taylor, J.J.	Relea
8/29/2023 8/29/2023	Vvebb, Kaleign Zanno, Bailou	Release
0/29/2023 0/20/2022	Zappe, Bailey	Relea: Signe
8/30/2023 8/30/2023	Bledsoe, Joshuah Brown, Pharaoh	Signe
8/30/2023	Cunningham, Malik	Signe
8/30/2023	Ferentz, James	Signe
8/30/2023	Giles-Harris, Joe	Signe
8/30/2023	Harris, Kevin	Signe
8/30/2023	Montgomery II, Ty	Signe
8/30/2023	Munson, Calvin Perkins, Ronnie	Signe
8/30/2023	Perkins, Ronnie	Signe
8/30/2023	Pitts, Thyrick	Signe
8/30/2023 8/30/2023	Russey, Kody Sokol, Matt	Signe
	SUKUI, MIdLL	Signe
8/30/2023 8/30/2023	Stueber, Andrew Waitman, Corliss	Signe Signe
8/30/2023	Zappe, Bailey	Signe
8/31/2023	Corral, Matt	Claim
8/31/2023	Thornton, Tyquan	Placed
ER 2023		
9/1/2023	Luther, T.J.	Signe
9/1/2023	Luther, T.J. Reagor, Jalen Pitts, Thyrick	Signe
9/1/2023	Pitts, Thyrick	Relea
9/4/2023	Brown, Pharaoh	Signe
9/4/2023	Pharms Jr. Jeremiah	Signe
9/4/2023	Reiff, Riley	Placed
9/8/2023 9/9/2023	McDermott, Conor	Relea
J/J/2023	Montgomery II, Ty	Signe

Montgomery II, Ty Zappe, Bailey Corral, Matt

Jones, Jack Munson, Calvin

Munson, Calvin

ed ised ised ed Ised ised d ed off Waivers (Carolina) ised d on Reseve/Injured ired Via Trade (Cleveland) ed to Cleveland ised ired Via Trade (Minnesota) ised ed to Tennessee d on Reserve/Iniured d on Reserve/Injured d on Reserve/PUP List d on Reserve/PUP List ised ised ised ised ised ised ised ised ised sed ised ased ed to the practice squad d to the practice squad ed off Waivers (Carolina) d on Reserve/Injured ed to the practice squad

ed to the practice squad used from the practice squad d from the practice squad d to the practice squad Placed on Reserve/Injured Released from Reserve/Injured Signed from the practice squad Signed from the practice squad Placed on Exempt/Left Squad Placed on Reserve/Injured Elevated to the active roster Reverted back to the practice squad

8/10/2023 Giles-Harris, Joe

8/12/2023 Marable, C.J.

Signed

Signed

1

PATRIOTS VS. MIAMI DOLPHINS

SERIES HISTORY

The New England Patriots and Miami Dolphins will square off for the first of two meetings in 2023 when they play in a nationally-televised game at Gillette Stadium this Sunday night. The second game of the annual series will be played at Miami on Oct. 29. The two teams split the series in 2022, with the Patriots losing on opening day at Miami, 20-7, on Sept. 11 and then getting revenge with a 23-21 win at Gillette Stadium on Jan. 1.

The Patriots have had the upper hand at home against Miami, holding a 37-19 record in games played in New England in the regular season, including a 17-4 record at Gillette Stadium. Miami beat New England at Gillette Stadium for the first time in the final game of the 2005 season.

The Dolphins and Patriots met for the first time in 1966 and began playing twice a year during the 1967 regular season, except in 1982 during a players' strike.

The two have played three times in the postseason, with New England holding a 2-1 advantage.

SERIES HISTORY

MIAMI 60, NEW ENGLAND 55 (Including New England 2, Miami 1 in Playoffs)

Record in New England	38-19 (Incl. 1-0 in playoffs)
Record in Foxborough	36-17 (1-0)
Record in Boston	2-2
Record in Miami	17-41 (Incl. 1-1 in playoffs)
Record at Dolphins / Hard Rock	13-23
Record at Orange Bowl	3-18 (1-1)
Record in Tampa*	1-0

 Season Sweeps
 Patriots 10, Dolphins 14

 Season Splits
 31 (Most recent 2022)

 Bill Belichick vs. Miami
 27-21 (27-19 with New England)

 *A Miami home game was played in Tampa in 1969.

SUNDAY NIGHT MEETINGS

This week's game will be the fourth meeting between the teams on Sunday night and the first Sunday night game played in New England. Overall, the Patriots and Dolphins have played in 18 prime time games, with 12 on Monday Night Football, three on Thursday Night Football and three on Sunday Night Football. Miami holds a 10-8 advantage. The Monday night series is tied at 6-6, but Miami leads 2-1 in both Thursday and Sunday night contests.

SUNDAY NIGHT FOOTBALL MEETINGS


DATE	RESULT	SCORE	H/A	STADIUM
11/20/88	W	6-3	Α	Joe Robbie Stadium
12/10/89	L	10-31	А	Joe Robbie Stadium
11/10/91	L	20-30	А	Joe Robbie Stadium

TALE OF THE TAPE

2023 Regular Season	New England	Miami
Record	0-1	1-0
Divisional Standings	2nd	3rd
Total Yards Gained	382	536
Total Offense (Rank)	382.0 (5)	536.0 (1)
Rush Offense	76.0 (23)	70.0 (27)
Pass Offense	306.0 (4)	466.0 (1)
Points Per Game	20.0 (15t)	36.0 (3)
Total Yards Allowed	251	433
Total Defense (Rank)	251.0 (9)	433.0 (31)
Rush Defense	97.0 (18t)	234.0 (32)
Pass Defense	154.0 (10)	199.0 (19)
Points Allowed/Game	25.0 (24t)	34.0 (29)
Possession Avg.	29:12	27:19
Sacks Allowed/Yards Lost	2/10	0/0
Sacks Made/Yards	3/16	3/29
Total Touchdowns Scored	3	4
Penalties Against/Yards	7/50	6/38
Punts/Avg.	5/45.2	1/38.0
Turnover Differential	-1 (19t)	-2 (26t)

QUICK HITS

- Since Bill Belichick became Patriots head coach in 2000, New England is 27-19 (.587) against Miami.
- Since 2000, the Patriots are 102-40 (.718) against AFC East opponents. New England is 27-19 against the Dolphins over that span, 36-10 against the New York Jets and 36-10 against the Buffalo Bills. The Patriots were 3-1 against Indianapolis from 2000 through 2001 when they were in the AFC East.





FIRST 2022 MEETING:

DOLPHINS 20, PATRIOTS 7 SEPT. 11, 2022 - HARD ROCK STADIUM

	1	2	3	4	Score
New England	0	0	7	0	7
Miami	3	14	3	0	20

SCORING SUMMARY

First Quarter:

MIA: J.Sanders 43 yd. Field Goal (11-47, 5:47)

Second Quarter:

MIA: M.Ingram 2 yd. fumble return (J.Sanders kick) MIA: J.Waddle 42 yd. pass from T.Tagovailoa (J.Sanders kick) (10-92, 3:47)

Third Quarter:

NE: T.Montgomery 6 yd. pass from M.Jones (N.Folk kick) (15-92, 8:21)

Fourth Quarter:

MIA: J.Sanders 49 yd. Field Goal (8-50, 4:25)

Passing Yds (Net) 193 242 Passes Comp-Att-Int 30-21-1 33-23-0 Total Offense Plays-Yds 54-271 59-307 Fumble Returns-Yards 0-0 2-2 Punt Returns-Yards 0-0 2-28 Interception Returns-Yards 0-0 1-31 Punts (Number-Avg) 3-39.3 4-45.8 Fumbles-Lost 2-2 2-0 Possession Time 27:30 32:30 Third-Down Conversions 4-9 6-14 Fourth-Down Conversions 0-1 1-1 Red-Zone Scores-Chances 1-1 0-2	
Red-Zone Scores-Chances 1-1 0-2 Sacks By: Number-Yards 3-28 2-20 Attendance: 65,786 2-20	

RUSHING: NE- D.Harris 9-48, R.Stevenson 8-25, J.Meyers 1-7, M.Jones 2-0, T.Montgomery 2-(-2). MIA - C.Edmonds 12-25, R.Mosterrt 5-16, C.Wilson 1-8, J.Waddle 1-8, T.Hill 1-6, A.Ingold 1-2, T.Tagovailoa 2-0.

PASSING: NE - M.Jones 30-21-213 1 TD/1 INT. **MIA -** T.Tagovailoa 33-23-270 1 TD/0 INT.

RECEIVING: NE - J.Meyers 4-55, J.Smith 3-33, N.Agholor 3-28, T.Montgomery 3-15-1 TD, H.Henry 2-20, D.Harris 2-10, R.Stevenson 2-2, K.Bourne 1-41, D.Parker 1-9. **MIA** - T.Hill 8-94, J.Waddle 4-69-1 TD, C.Edmonds 4-40, C.Wilson 2-20, R.Mostert 1-16, D.Smythe 1-14, A.Ingold 1-8, T.Sherfield 1-8, M.Gesicki 1-1.

SECOND 2022 MEETING:

PATRIOTS 23, DOLPHINS 21 OCT. 29, 2022 - GILLETTE STADIUM

	1	2	3	4	Score
Miami	0	7	7	7	21
New England	7	0	9	7	23

SCORING SUMMARY

First Quarter:

NE: T.Thornton 7 yd. pass from M.Jones (N.Folk kick) (10-81, 4:18)

Second Quarter

MIA: T.Hill 2 yd. run (J.Sanders kick) (13-75, 7:20)

Third Quarter

NE: N.Folk 49 yd. Field Goal (9-51, 5:14) NE: K.Dugger 39 yd. interception return (kick failed, hru)

Fourth Quarter

NE: J.Meyers 1 yd. pass from M.Jones (N.Folk kick) (11-89, 5:06) MIA: M.Gesicki 4 yd. pass from S.Thompson (J.Sanders kick) (9-61, 1:28)

TEAM STATISTICS	MIA	NE
First Downs	21	14
Rushes-Yds (Net)	27-86	21-76
Passing Yds (Net)	247	173
Passes Comp-Att-Int	40-24-2	33-20-0
Total Offense Plays-Yds	333	249
Fumble Returns-Yards	0-0	0-0
Punt Returns-Yards	3-13	2-10
Kickoff Returns-Yards	3-79	1-21
Interception Returns-Yards	0-0	2-41
Punts (Number-Avg)	4-47.3	5-42.4
Fumbles-Lost	0-0	0-0
Penalties-Yards	9-71	6-39
Possession Time	33:48	26:12
Third-Down Conversions	4-14	5-13
Fourth-Down Conversions	2-3	0-1
Red-Zone Scores-Chances	3-3	2-2
Sacks By: Number-Yards	3-31	2-18
Attendance: 65,878		

RUSHING: MIA- J.Wilson 15-45, R.Mostert 9-29, T.Bridgewater 1-6, S.Thompson 1-4, T.Hill 1-2-1 TD. NE - R.Stevenson 8-42, D.Harris 9-31, K. Bourne 1-2, M.Jones 3-1.

PASSING: MIA - S.Thompson 21-12-104 1 TD/1 INT., T.Bridgewater 19-12-161 1 TD/1 INT. NE - M.Jones 33-20-203 2 TDs/0 INTs.

RECEIVING: MIA - R.Mostert 8-62-1 TD, T.Hill 4-55, J.Waddle 3-52, J.Wilson 3-31, T.Sherfield 2-30, M.Gesicki 2-18-1 TD, D.Smythe 1-9, S.Ahmed 1-8. **NE** - J.Meyers 6-49-1 TD, H.Henry 5-52, T.Thornton 3-60-1 TD, D.Harris 3-18, R.Stevenson 2-9, K.Bourne 1-16.

PATRIOTS VS. MIAMI DOLPHINS

CONNECTIONS FORMER COLLEGE CONNECTIONS

			FORMER COLL
A	NE NE NE NE MIA MIA MIA MIA MIA	DT Christian Barmore LB Anfernee Jennings QB Mac Jones LB Mack Wilson Sr. ST Asst. Joe Houston RB Coach Vinnie Sunseri G Lester Cotton Sr DT Raekwon Davis QB Tua Tagovailoa WR Jaylen Waddle DT Da'Shawn Hand Asst. ST Coach Brendan Farrel	2018-20* 2015-19* 2018-20* 2016-2018 2019 2011-13 *, 2019 2015-18 2016-19 2017-19* 2018-20* 2014-17 2013-18
	NE	DL Deatrich Wise Jr.	2012-16
	MIA	OFF. Asst. Kolby Smith	2012
C	NE	OL Cole Strange	2016-21
	MIA	Asst. DL Coach Kenny Baker	2019
	MIA	Def. Asst. Steve Donatell	2018
	NE	CB Isaiah Bolden	2018-19
	MIA	QB James Blackmon	2017-20
G	NE	C David Andrews	2011-14
	NE	DB Ameer Speed	2017-21*
	MIA	LB Channing Tindall	2018-21*
	MIA	T Isaiah Wynn	2014-17
Gr	NE	Off. Coord. Bill O'Brien	1995-02
	MIA	ST Coord. Danny Crossman	1999-01
Jsu	NE	OT Vederian Lowe	2018-21
	MIA	S Sydney Brown	2018-22
LSU	NE NE MIA MIA MIA MIA	DL Davon Godchaux WR Kayshon Boutte DB Jalen Mills LS Blake Ferguson LB Duke Riley OL Chasen Hines DT Rashard Lawrence	2014-16 2020-22 2012-15 2015-19* 2013-16 2018-21* 2016-19*
	NE	QB Malik Cunningham	2017-22
	NE	Devante Parker	2011-14
	MIA	T Geron Christian	2015-17
	MIA	Off. Asst. Kolby Smith	2014-18
DHOSTATE	NE	CB Shaun Wade	2017-20
	NE	LB Raekwon McMillan	2014-16*
	MIA	LB Jerome Bake	2015-17
Ole Miss	NE	QB Matt Corral	2018-21
	NE	WR Tre Nixon	2016-17
	MIA	WR Braylon Sanders	2017-21

	٢	NE MIA	TE Mike Gesicki TE Nick Bowers	2014-17 2015-19
	<u>7</u>	NE	LB Ja'Whaun Bentley RB Raheem Mostert	2014-17 2011-14
2	M	NE NE NE NE MIA MIA	OL Mike Onwenu DB Jabrill Peppers OL Andrew Stueber LB Josh Uche OT Tyrone Wheatley Jr. ST QC Coach Tyler Brown DE Chase Winovich	2016-19 2014-16 2017-21 2016-19 2015-17 2019 2014-18
	R	NE MIA	LB Coach Steve Belichick Lacrosse; TE Tyler Kroft	2008-11 2011-14
		NE MIA	RB Kevin Harris DB Cam Smith	2019-21 2019-22
	¥	NE MIA	OL Calvin Anderson DB Brandon Jones	2018 2016-19
	<u>}}</u>	NE MIA	OL Atonio Mafi LB Jaelan Phillips	2018-22 2017-18
	ş	NE NE MIA MIA MIA	DB Jack Jones WR Juju Smith-Schuster OL Austin Jackson DL Coach Austin Clark DT Brandon Pili	2016-17 2014-16 2017-19 2016-17 2017-22
	W	NE MIA	DB Myles Bryant RB Salvon Ahmed	2016-19 2017-19
	A.C.	NE MIA	DL Daniel Ekuale WR River Cracraft	2013-17 2013-16
		NE MIA	QB Bailey Zappe Asst. DL Coach Kenny Baker	2021 2020-22

PATRIOTS vs. miami dolphins

FORMER NFL CONNECTIONS

		~	
LB Matthew Judon WR Ty Montgomery II DL Lawrence Guy	2016-20 2018 2014-16	ORE	R A V E N S S DeShon Elliott 2019-21 RB Raheem Mostert 2015 DT Zach Sieler 2018-19
LB Chris Board	2018-21		CB Justin Bethel 2019
C A	ROLIN	NA P	ANTHERS
QB Matt Corral	2022	<u> A</u>	WR Robbie Chosen 2022
		A G O	BEARS
OL Riley Reiff	2022	C	RB Darrynton Evans 2022
CI	NCINN	ATI	BENGALS
OL Riley Reiff	2021		ST Asst. Ricardo Allen 2021- as a player CB Eli Apple 2021-22
CI	LEVELA	AND	BROWNS
TE Pharaoh Brown DB Jabrill Peppers OL Tyrone Wheatley Jr. LB Mack Wilson Sr.	2019, 22 2017-18 2022 2019-22		DE Chase Winovich 2022 T Kendall Lamm 2019-20 DE Emmanuel Ogbah 2016-18
		S CO	WBOYS
RB Ezekiel Elliott	2016-22		CB Kelvin Joseph 2021-22 OL Connor Williams 2018-21 WR Cedrick Wilson Jr. 2019-22
S&C Asst. Deron Mayo OL Calvin Anderson P Corliss Waitman	2011'^ 2019-22 2022	R BR	ONCOS LB Bradley Chubb 2018-22 WR River Cracraft 2018-19 TE Eric Saubert (2021-22 LB Alexander Johnson 2018-21 Def. Coord. Vic Fangio 2019-21 Senior Asst. Wade Herman 2019-21 DBs Coach Renaldo Hill 2019-20 Assoc. HC/RBs Eric Studesville 2010-17*
G	REEN B	BAY F	PACKERS
WR Ty Montgomery II	2015-18		QB/Pass game Coord. Darrell Bevel
OL Coach Adrian Klemm	olayer-2005	C	2000-05 Off. Asst. Max McCaffrey 2016-17-player
	HOUST	ON T	EXANS
OL James Ferentz TE Coach Will Lawing OC/QBs Bill O'Brien TE Pharaoh Brown	2014-15 2017-20 2014-20 2020-21	5	DB Keion Crossen 2019-20 T Kendall Lamm 2015-18 WRs Coach Wes Welker 2017-18 Asst. DBs Coach Mathieu Araujo 2020
J A C	KSONV	ILLE	JAGUARS
DB Cody Davis DL Daniel Ekuale TE Matt Sokol LB Joe Giles-Harris	2018-19 2020 2019, `21 2019-20	E	CB Jalen Ramsey 2016-19 TE Eric Saubert 2020
	S VEG	AS R	
OL Trent Brown TE Pharaoh Brown LB Raekwon McMillan P Corliss Waitman	2019-20 2017 2020 2021	NAME OF THE STREET	G Lester Cotton 2019-22 FB Alex Ingold 2019-21 Asst. OL Coach Lemuel Jeanpiere 2018-19 OC Frank Smith 2018-20 TE Nick Bowers 2021
	0 S A N	GELE	S RAMS
DB Cody Davis	2013-17	Ø	WRs Coach Wes Welker 2015
NE	WORL	EAN	S SAINTS
WR Ty Montgomery II RB Coach Vinnie Sunseri	2020-21 2014-15'	- 	T Teron Armstead 2013-21 DT Josiah Bronson 2021 CB Bryce Thompson 2021-22 OC Frank Smith 2010-14

	NEW YOR	K GIANTS
LB Calvin Munson	2017-18	DB Keion Crossen 2021
DB Jabrill Peppers	2019-21	CB Eli Apple 2016-18
Off. Asst./QB Joe Judg	je 2020-21	
	NEW YO	RK JETS
OL Conor McDermott	2019-22	WR Braxton Berrios 2019-22
WR Ty Montgomery II	2019	DB Elijah Campbell 2020
	JE	WR Robbie Chosen 2016-19
		QB Mike White 2021-22
		TE Tyler Kroft 2021
	ILADELP	
DB Jalen Mills WR Jalen Reagor	2016-20* 2020-22	LB Duke Riley 2019-20
5		
S A WR Kendrick Bourne	N FRANC. 2017-20	ISCO 49ERS WR River Cracraft 2020-21
OL Trent Brown	2017-20	RB Raheem Mostert 2016-21
RB Coach Vinnie Sunse		RB Jeff Wilson Jr. 2018-22
		HC Mike McDaniel 2017-21
		AHC/TE Coach Jon Embree 2017-21
		Off. Asst. Max McCaffrey
		2017-19-player
		WR Coach Wes Welker 2019-21
PAT	RIOT TIES	TO FLORIDA
QB Mac Jones	Hometown: Jac	cksonville, Fla.
DB Shaun Wade	Hometown: Jac	cksonville, Fla.
WR T.J. Luther	Hometown: Por	rt Charlotte, Fla.
LB Josh Uche	Hometown: Mia	
LB Chris Board	Hometown: Or	
LB Chris Board WR Demario Douglas	Hometown: Or Hometown: Jac	
		cksonville, Fla.
WR Demario Douglas	Hometown: Jac College: Florida	cksonville, Fla.
WR Demario Douglas T Trent Brown CB Isaiah Bolden	Hometown: Jac College: Florida College / Home	cksonville, Fla.
WR Demario Douglas T Trent Brown CB Isaiah Bolden	Hometown: Jac College: Florida College / Home	cksonville, Fla. a etown: Jackson State / Tampa, Fla.
WR Demario Douglas T Trent Brown CB Isaiah Bolden DOLPHII	Hometown: Jac College: Florida College / Home	cksonville, Fla. a etown: Jackson State / Tampa, Fla. O NEW ENGLAND ringfield, Mass.
WR Demario Douglas T Trent Brown CB Isaiah Bolden DOLPHII Wilkins, Christian	Hometown: Jac College: Florida College / Home NS TIES T Hometown: Spr	cksonville, Fla. a etown: Jackson State / Tampa, Fla. O NEW ENGLAND ringfield, Mass.
WR Demario Douglas T Trent Brown CB Isaiah Bolden DOLPHII Wilkins, Christian T/G Jack Driscoll	Hometown: Jac College: Florida College / Home NS TIES T Hometown: Spr Hometown: Ma	cksonville, Fla. a etown: Jackson State / Tampa, Fla. O NEW ENGLAND ringfield, Mass.
WR Demario Douglas T Trent Brown CB Isaiah Bolden DOLPHII Wilkins, Christian T/G Jack Driscoll	Hometown: Jac College: Florida College / Home NS TIES T Hometown: Spr Hometown: Ma	cksonville, Fla. a etown: Jackson State / Tampa, Fla. O NEW ENGLAND ringfield, Mass. ridison, Conn.
WR Demario Douglas T Trent Brown CB Isaiah Bolden DOLPHII Wilkins, Christian T/G Jack Driscoll T/G Jack Driscoll	Hometown: Jac College: Florida College / Home NS TIES T Hometown: Spr Hometown: Ma	cksonville, Fla. etown: Jackson State / Tampa, Fla. O NEW ENGLAND ringfield, Mass. idison, Conn. ODLPHINS WR Devante Parker (2015-22)
WR Demario Douglas T Trent Brown CB Isaiah Bolden DOLPHII Wilkins, Christian T/G Jack Driscoll F TE Mike Gesicki (2018 DL Davon Godchaux (2018)	Hometown: Jac College: Florida College / Home NS TIES T Hometown: Spr Hometown: Ma	cksonville, Fla. a etown: Jackson State / Tampa, Fla. O NEW ENGLAND ringfield, Mass. idison, Conn. DOLPHINS
WR Demario Douglas T Trent Brown CB Isaiah Bolden DOLPHII Wilkins, Christian T/G Jack Driscoll T/G Jack Driscoll	Hometown: Jac College: Florida College / Home NS TIES T Hometown: Spr Hometown: Ma	cksonville, Fla. etown: Jackson State / Tampa, Fla. O NEW ENGLAND ringfield, Mass. idison, Conn. ODLPHINS WR Devante Parker (2015-22)
WR Demario Douglas T Trent Brown CB Isaiah Bolden DOLPHII Wilkins, Christian T/G Jack Driscoll F TE Mike Gesicki (2018 DL Davon Godchaux (2018)	Hometown: Jac College: Florida College / Home NS TIES T Hometown: Spr Hometown: Ma	cksonville, Fla. etown: Jackson State / Tampa, Fla. O NEW ENGLAND ringfield, Mass. idison, Conn. ODLPHINS WR Devante Parker (2015-22)
WR Demario Douglas T Trent Brown CB Isaiah Bolden DOLPHII Wilkins, Christian T/G Jack Driscoll FTE Mike Gesicki (2018 DL Davon Godchaux (2019) LB Calvin Munson (2011)	Hometown: Jac College: Florida College / Home NS TIES T Hometown: Spr Hometown: Ma	cksonville, Fla. etown: Jackson State / Tampa, Fla. O NEW ENGLAND ringfield, Mass. idison, Conn. OOLPHINS WR Devante Parker (2015-22) LB Raekwon McMillan (2017-20)
WR Demario Douglas T Trent Brown CB Isaiah Bolden DOLPHII Wilkins, Christian T/G Jack Driscoll ETE Mike Gesicki (2018 DL Davon Godchaux (2018) LB Calvin Munson (2013)	Hometown: Jac College: Florida College / Home NS TIES T Hometown: Spr Hometown: Ma FORMER D -22) 2017-20) 19-21, 2022)	cksonville, Fla. a etown: Jackson State / Tampa, Fla. D NEW ENGLAND ringfield, Mass. idison, Conn. DOLPHINS WR Devante Parker (2015-22) LB Raekwon McMillan (2017-20) DATRIOTS
WR Demario Douglas T Trent Brown CB Isaiah Bolden DOLPHII Wilkins, Christian T/G Jack Driscoll TE Mike Gesicki (2018 DL Davon Godchaux (2019) LB Calvin Munson (2019) P Jake Bailey (2019-22)	Hometown: Jac College: Florida College / Home NS TIES T Hometown: Spr Hometown: Ma FORMER D -22) 2017-20) 19-21, 2022)	cksonville, Fla. etown: Jackson State / Tampa, Fla. O NEW ENGLAND ringfield, Mass. idison, Conn. OOLPHINS WR Devante Parker (2015-22) LB Raekwon McMillan (2017-20) PATRIOTS WR Coach Wes Walker (2007-12)
WR Demario Douglas T Trent Brown CB Isaiah Bolden DOLPHII Wilkins, Christian T/G Jack Driscoll F TE Mike Gesicki (2018 DL Davon Godchaux (2019) LB Calvin Munson (2019) P Jake Bailey (2019-22 CB Justin Bethel (2019)	Hometown: Jac College: Florida College / Home NS TIES T Hometown: Spr Hometown: Ma ORMER D -22) 2017-20) 19-21, 2022) FORMER F 2) 9-21)	cksonville, Fla. a etown: Jackson State / Tampa, Fla. O NEW ENGLAND ringfield, Mass. idison, Conn. OOLPHINS WR Devante Parker (2015-22) LB Raekwon McMillan (2017-20) PATRIOTS WR Coach Wes Walker (2007-12) WR Raleigh Webb (2022)
WR Demario Douglas T Trent Brown CB Isaiah Bolden DOLPHII Wilkins, Christian T/G Jack Driscoll TE Mike Gesicki (2018 DL Davon Godchaux (2019) L Davon Godchaux (2019) DE Calvin Munson (2019) P Jake Bailey (2019) CB Justin Bethel (2019) DB Keion Crossen (2019)	Hometown: Jac College: Florida College / Home NS TIES T Hometown: Spr Hometown: Ma FORMER D -22) 2017-20) 19-21, 2022) FORMER F 2) 9-21) 18)	cksonville, Fla. etown: Jackson State / Tampa, Fla. O NEW ENGLAND ringfield, Mass. idison, Conn. OOLPHINS WR Devante Parker (2015-22) LB Raekwon McMillan (2017-20) PATRIOTS WR Coach Wes Walker (2007-12) WR Raleigh Webb (2022) DE Chase Winovich (2019-21)
WR Demario Douglas T Trent Brown CB Isaiah Bolden DOLPHII Wilkins, Christian T/G Jack Driscoll F TE Mike Gesicki (2018 DL Davon Godchaux (2019) LB Calvin Munson (2019) P Jake Bailey (2019-22 CB Justin Bethel (2019)	Hometown: Jac College: Florida College / Home NS TIES T Hometown: Spr Hometown: Ma FORMER D -22) 2017-20) 19-21, 2022) FORMER B 2) 9-21) 18) 99)	cksonville, Fla. etown: Jackson State / Tampa, Fla. O NEW ENGLAND ringfield, Mass. idison, Conn. OOLPHINS WR Devante Parker (2015-22) LB Raekwon McMillan (2017-20) PATRIOTS WR Coach Wes Walker (2007-12) WR Raleigh Webb (2022)



PATRIOTS WHAT TO LOOK FOR **THIS WEEK**



NEW ENGLAND PATRIOTS VS. MIAMI DOLPHINS



PATRIOT TO WATCH MATTHEW JUDON #9, LB

NFL SACK LEADERS (2022 REGULAR SEASON)

- 1. Nick Bosa (SF): 18.5
- 2. Myles Garrett (CLE): 16.0
- 2. Haasan Reddick (PHI): 16.0

4. Matthew Judon (NE): 15.5

4. Chris Jones (KC): 15.5

6. Alex Highsmith (PIT): 14.5

Judon led the Patriots with a career-high 15.5 sacks in 2022 following a team-leading 12.5 sacks in 2021

Judon recorded his first sack of the season against the Eagles with a 8-yard sack of Jalen Hurts. He will look to continue a streak of recording at least one sack in the first five games of the year. Judon's six sacks through the first five games in 2022 are second to his team-record 6.5 sacks in the first five games of the 2021 season.



MATTHEW JUDON #9, LB

Last season, Judon became the first Patriots player to record at least one sack in the first five games. He surpassed Patriots and Pro Football Hall of Famer Andre Tippett, who began the 1986 season with one sack in each of the first four games.



HOME DOMINANCE

• The Patriots are 17-4 all-time at Gillette Stadium against Miami. A win this week will give them 18 wins against Miami, matching New England's 18 wins against the New York Jets for the most wins against an opponent at Gillette Stadium since it opened in 2002.



MAC JONES #10, QB

- QB Mac Jones registered 316 yards passing in the season-opener vs. Philadelphia. If he passes for 300-yards passing this week, he will have his first career back-to-back 300-yard passing games.
- Jones will look to extend his streak to five straight games with at least two touchdown passes. He closed out the 2022 season with at least two touchdowns in the final three games and extended that streak to four with his three-touchdown performance in the 2023 season-opener vs. Philadelphia.
- Jones has thrown for three touchdowns in his last two regular season games, closing out the 2022 season with three touchdowns at Buffalo on Jan. 8, followed by three touchdowns in the 2023 season-opener vs. Philadelphia. He will look to become the first Patriots player since Tom Brady in 2018 to throw for three touchdowns in back-to-back games in the same season. Brady had three touchdowns on Sept. 30, 2018 vs Miami and three touchdowns vs. Indianapolis Oct. 4, 2018. The last player with a streak of three consecutive games with three touchdown passes overall was Brady in 2017.
- Jones completed a career-high 35 passes in the 2023 opener against Philadelphia. He will look to have back-to-back games with at least 30 pass completions for the second time in his career. He had backto-back games with 30 completions as a rookie in 2021 when he had 30 completed passes vs. New Orleans on Sept. 26 followed by 31 completed passes vs. Tampa Bay on Oct. 3.



 WR Kendrick Bourne tied a career-high with two touchdown receptions in the season-opener against Philadelphia. He will look to become the first Patriots player with back-to-back two-touchdown receiving games since the 2012 season when TE Rob Gronkowski had two touchdowns vs. the New York Jets on Oct. 21. followed by two touchdown receptions at St. Louis Rams on Oct. 28.



CHRISTIAN GONZALEZ #6, CB

- In his NFL debut rookie DB Christian Gonzalez was credited with an 8-yard sack in his first NFL game in the fourth quarter vs. Philadelphia. Gonzalez is looking to become the first New England defensive back to have a game with back-to-back sacks since 2013 when DB Kyle Arrington registered sacks at Miami on Dec. 15. and at Baltimore on Dec. 22. The last Patriots rookie defensive back with a sack in backto-back games was Patrick Chung in 2009 with sacks at Tampa Bay on Oct. 25 and vs. Miami on Nov. 8.
- S Derwin James of the Los Angeles Chargers was the last rookie defensive back to begin his career with a sack in each of his first two NFL games in 2018.



LAST GAME vs. philadelphia eagles

SEPTEMBER 10, 2023 · GILLETTE STADIUM

PHILADELPHIA 25, NEW ENGLAND 20

	1	2	3	4	Final
Philadelphia Eagles	16	0	3	6	25
New England Patriots	0	14	0	6	20

TEAM NOTES

10TH OPENING GAME WITH A 300-YARD PASSER

QB Mac Jones finished the game with 316 passing yards. It is the 10th time in team history that the Patriots had a 300-yard passer on opening day.

PATRIOTS HOLD EAGLES TO TWO 4TH QUARTER SACKS

Philadelphia led the NFL with 70 sacks for an average of 4.0 sacks per game last season. The Patriots offense held the Eagles to just two sacks late in fourth quarter.

THREE 2023 ROOKIES MAKE OPENING DAY STARTS

Three 2023 draft picks were in the starting lineup with first-round pick CB Christian Gonzalez starting at cornerback, fourth-round pick OL Sidy Sow starting at right guard and fifth-round pick OL Atonio Mafi starting at left guard. Twenty-eight rookies have now started on opening day under Bill Belichick. Gonzalez, Sow and Mafi join five current Patriots to start as a rookie on opening day - Cole Strange (2022), Mac Jones (2021), Mike Onwenu (2020), Ja'Whaun Bentley (2018), David Andrews (2015)

ROOKIES IN THE STARTING LINEUP UNDER BILL BELICHICK WITH THE PATRIOTS

- 2023 CB Christian Gonzalez (first-round), OL Sidy Sow (fourthround) and OL Atonio Mafi (fifth-round)
- 2022 OL Cole Strange (first-round)
- 2021 QB Mac Jones (first-round)
- 2020 OL Mike Onwenu (sixth-round)
- 2018 LB Ja'Whaun Bentley (fifth-round)
- 2016 OL Joe Thuney (third-round), WR Malcolm Mitchell (fourthround) and OL Ted Karras (sixth-round)
- 2015 DL Malcom Brown (first-round), OL Tre Jackson (fourth-round) and OL David Andrews (rookie FA)
- 2013 WR Kenbrell Thompkins (rookie free agent)
- 2012 DL Chandler Jones (first-round) and LB Dont'a Hightower (firstround)
- 2011 OL Nate Solder (first-round) and DB Ras-I Dowling (second-round)
- 2010 DB Devin McCourty (first-round), TE Rob Gronkowski (second-round) and TE Aaron Hernandez (fourth-round)
- 2008 LB Jerod Mayo (first-round)
- 2006 OL Ryan O'Callaghan (fifth-round)
- 2005 OL Logan Mankins (first-round)
- 2004 DL Vince Wilfork (first-round) and TE Ben Watson (first-round)
- 2002 TE Daniel Graham (first-round)
- 2001 DL Jace Sayler (rookie free agent)

ROOKIE KICKER AND ROOKIE PUNTER

The Patriots have a rookie kicker and a rookie punter in 2023 after drafting K Chad Ryland in the fourth round and P Bryce Baringer in the sixth round. Since 2000, eight NFL teams have had a rookie kicker and a rookie punter on the active roster for the season opening game: Cleveland Browns (2019), Miami Dolphins (2015), St. Louis Rams (2012), Philadelphia Eagles (2011), New York Jets (2005), Baltimore Ravens (2002), Dallas Cowboys (2000) and Oakland Raiders (2000). The Patriots are the first team since the 2000 Oakland Raiders to begin the year with a rookie kicker and punter that were selected in the same draft.



BELICHICK KICKS OFF HIS 49TH CONSECUTIVE SEASON

Bill Belichick began his 49th consecutive NFL season in 2023. The only other NFL coaches with at least 40 consecutive NFL coaching seasons are Dick LeBeau (45) and Tom Moore (41).

CONSECUTIVE SEASONS COACHING IN THE NFL

Coach	Seasons
Bill Belichick	
Dick Lebeau	
Tom Moore	

BELICHICK BEGAN HIS 24TH SEASON AS HEAD COACH OF THE NEW ENGLAND PATRIOTS

The 2023 season began Belichick's 24th season as head coach of the New England Patriots. Belichick is one of seven NFL coaches to coach one team for at least 20 seasons and is now in sole possession of fifth place on that list.

20-YEAR HEAD COACHES WITH ONE TEAM

Head Coach	Team (Yrs)
	Chicago (40)
Curly Lambeau	Green Bay (29)
Tom Laundry	Dallas (29)
Don Shula	Miami (26)
Bill Belichick	New England (24).
Chuck Noll	Pittsburgh (23)
Steve Owen	N.Y. Giants (23)

MATTHEW SLATER BEGINS 16TH CONSECUTIVE SEASON

Matthew Slater is entering his 16th consecutive NFL season, tied with Steve Grogan for the second-most seasons with the Patriots, behind the 20 by Tom Brady.

MOST CONSECUTIVE SEASONS WITH NEW ENGLAND

Player	Seasons
Tom Brady	20
Matthew Slater	16
Steve Grogan	16
Troy Brown	15
Julius Adams	15

MAC JONES THROWS FOR AT LEAST TWO TOUCHDOWNS IN FOURTH STRAIGHT GAME

QB Mac Jones threw for three total touchdowns with a 9-yard touchdown pass to TE Hunter Henry and a 19-yard touchdown pass to WR Kendrick Bourne in the second quarter and a 11-yard touchdown pass to Bourne in fourth quarter. Jones has now thrown for at least two touchdowns in four straight games, after closing out the 2022 season with at least two touchdowns in the final three games of the year.

LAST GAME vs. philadelphia ea<mark>gles</mark>

SEPTEMBER 10, 2023 · GILLETTE STADIUM

JONES - CAREER HIGHS IN COMPLETIONS AND ATTEMPTS

Jones set career highs with 35 completions on 54 attempts. His previous high in completions was 31 vs. Tampa Bay on Oct. 3, 2021 and his previous best in attempts was 51 vs. New Orleans on Sept. 26, 2021. It is the second time he has at least 50 attempts in a game and the third time he has had at least 30 completions in a game.

JONES THROWS FOR 3 TOUCHDOWNS FOR FOURTH TIME

Jones threw three touchdowns in a game for the fourth time in his career. He had three touchdowns at Buffalo on Jan. 8, 2023, vs. Jacksonville on Jan. 2, 2022, vs. Cleveland on Nov. 4, 2021.

JONES HAS FIFTH CAREER 300-YARD GAME

Jones finished with 316 yards passing. It is his fifth career 300-yard game. In 2022, he had two 300-yard games, including a career-high 382 yards passing.

BOURNE TIES CAREER-HIGH WITH TWO-TOUCHDOWNS

WR Kendrick Bourne caught two touchdown passes from QB Mac Jones with a 19-yard touchdown pass in the second quarter and an 11-yard touchdown pass in the fourth quarter. It marks his third two-touchdown game and second as a member of the Patriots. He also had two touchdowns vs. Tennessee on Nov. 28, 2021. Bourne's first career two-touchdown game was on Dec. 8, 2019 at New Orleans when he played for San Francisco.

GONZALEZ GETS CREDIT FOR FIRST CAREER SACK; HAS KEY PASS BREAKUP IN FOURTH QUARTER

First-round draft pick DB Christian Gonzalez sacked QB Jalen Hurts for an 8-yard loss in the fourth quarter for his first career NFL sack. Later in the fourth quarter, he broke up a Philadelphia pass on a fourth-and-two situation with 1:57 left to play.

STEVENSON SHOWS UP IN THE PASSING GAME

Rhamondre Stevenson finished with 6 receptions for 64 yards. It is the third time in his career he has had at least 60 receiving yards in a game. He had career-high 76 yards receiving at Minnesota on Nov. 24, 2022 and 72 receiving yards at N.Y. Jets on Oct. 30, 2022. Last year, Stevenson led the Patriots with a team-high 69 receptions.

MONTGOMERY II HAS SECOND-LONGEST KICKOFF RETURN OF HIS CAREER; THIRD 40-YARD RETURN OF HIS CAREER

RB Ty Montgomery II returned a second quarter kickoff 43 yards. It marked his third career kickoff of at least 40 yards and the second longest kickoff return of his career. He had a career-long 46-yard return on Sept. 13, 2015 at Chicago and a 40-yard return vs. Dallas on Oct. 16, 2016 while he played for Green Bay.

JUDON AND UCHE RECORD FIRST SACKS THE SEASON

LB Matthew Judon and LB Josh Uche each recorded first quarter sacks against Philadelphia. In 2022, Judon (15 $\frac{1}{2}$) and Uche (11 $\frac{1}{2}$) both reached double digit sack totals. It was the fourth time in team history that the Patriots had two players reach at double digit sack totals.

RB EZEKIEL ELLIOTT MAKES DEBUT IN A NEW ENGLAND UNIFORM

RB Ezekiel Elliott's first play as a member of the Patriots resulted in an 11-yard run in the first quarter.

GESICKI'S FIRST RECEPTION GOES FOR A FIRST DOWN

TE Mike Gesicki made his debut in a New England uniform against Philadelphia after missing the entire preseason due to injury. His first reception was a 9-yard gain for a first down to convert on a third-and-six situation in the second quarter.

BARINGER PUNT GOES FOR 65


Rookie P Bryce Baringer had a 65-yard punt in the third quarter. He had four 60-yard punts in the preseason, including a 69-yard punt at Tennessee on Aug. 25.

LINEUP NOTES

- RB Ty Montgomery lined up to return kicks. He returned one kick for 28 yards in the 2022 season-opener for the Patriots at Miami on Sept. 11 in the only game he played last season.
- OL Calvin Anderson made his debut in a New England uniform with a start at right tackle. Anderson was originally signed by New England as a rookie free agent out Texas, was released prior to training camp and spent time with the Jets and Broncos before coming back to the Patriots. He missed the entire 2023 preseason while on the PUP List.
- TE Mike Gesicki was in the starting lineup in a two-tight end set.

NEW FACES

- Of the 19 new players on the 2023 53-man roster, 18 saw action in their first regular season game as a member of the Patriots.
- 2023 draft picks CB Christian Gonzalez, DL Keion White, LB Marte Mapu, C Jake Andrews, K Chad Ryland, OL Sidy Sow, OL Atonio Mafi, WR Kayshon Boutte, P Bryce Baringer, WR Demario Douglas and CB Ameer Speed.
- Veteran free agents OL Calvin Anderson, LB Chris Board, TE Pharaoh Brown, RB Ezekiel Elliott, TE Mike Gesicki, WR JuJu Smith-Schuster and OL Tyrone Wheatley Jr.. OL Vederian Lowe dressed for the game but did not play.



ROBERT KRAFT CHAIRMAN & CEO



CONFERENCE

THE MOST BY ANY SINGLE OWNER IN PRO FOOTBALL HISTORY

FASTEST OWNER IN NFL HISTORY TO REACH 300 WINS

23-YEAR Season ticket holder Before buying the team in 1994

Under Kraft's leadership since he purchased the team in 1994, the Patriots have experienced one of the most dramatic turnarounds in the history of sports. Kraft has led the two most dominant decades in NFL history in terms of overall wins – 141 (2010-19) and 126 (2000-09). Kraft is the most successful owner since he purchased the team in 1994 in terms of wins (349), division titles (19), winning percentage (.676), playoff wins (33) and playoff seasons (22).



Since Robert Kraft purchased the team in 1994, the Patriots have experienced one of the most dramatic turnarounds in the history of sports. In his 29 seasons of ownership, he has transformed one of the league's least successful clubs into what many observers view as a model NFL franchise. In the five seasons immediately preceding his purchase (1989-93), the Patriots were a moribund team, winning just 19 of 80 games (.238 pct.), the worst record in the NFL over that span. When he bought the franchise on Jan. 21, 1994, Kraft announced his intention



to bring a championship to New England, a tall order considering the team's previous success rate. But under Kraft's leadership, the Patriots have won more division titles (19), conference crowns (10) and Super Bowl championships (6) than any other NFL team. Additionally, the Patriots have achieved the most winning seasons (24) since Kraft assumed ownership beginning in 1994. Super Bowl LIII was the 10th Super Bowl appearance since Kraft purchased the team, a period during which no other team has appeared in more than four Super Bowls. In Kraft's 29 seasons, the Patriots have qualified for the playoffs 22 times, more than doubling the franchise's accomplishments during its first 34 seasons.



SINCE ROBERT KRAFT PURCHASED THE TEAM IN 1994

TOTAL VICTORIES SINCE 1994 (REGULAR SEASON)

New England Patriots	
Green Bay Packers	
Pittsburgh Steelers	

TOTAL VICTORIES SINCE 1994 (INCL. POSTSEASON)

New England Patriots	349
Green Bay Packers	
Pittsburgh Steelers	
Indianapolis Colts	

MOST HOME VICTORIES SINCE 1994 (INCL. POSTSEASON)

New England Patriots	
Green Bay Packers	
Pittsburgh Steelers	
Minnesota Vikings	

WINNING PERCENTAGE SINCE 1994 (INCL. POSTSEASON)

TEAM	W	L	Τ	Pct.
New England Patriots	349	167	0	.676
Green Bay Packers	319	187	2	.630
Pittsburgh Steelers	312	188	3	.623
Kansas City Chiefs	278	214	0	.565

PLAYOFF WINNING PERCENTAGE SINCE 1994

TEAM	W	L	Τ	Pct.
New England Patriots	33	16	0	.673
Los Angeles Rams	13	7	0	.650
Denver Broncos	14	9	0	.609
San Francisco 49ers	18	12	0	.600

SUPER BOWL CHAMPIONSHIPS SINCE 1994

New England Patriots	6
Denver Broncos	
Baltimore Ravens	2
Green Bay Packers	2
Kansas City Chiefs	2
Los Angeles Rams	2
Pittsburgh Steelers	2
N.Y. Giants	2
Tampa Bay Buccaneers	2

CONFERENCE CHAMPIONSHIPS SINCE 1994

New England Patriots	.10
Pittsburgh Steelers	4
Denver Broncos	4
Los Angeles Rams	4
5	

DIVISION CHAMPIONSHIPS SINCE 1994

New England Patriots	.19
Green Bay Packers	. 15
Pittsburgh Steelers	. 14
Kansas City Chiefs	1'

PLAYOFF VICTORIES SINCE 1994

New England Patriots	
Green Bay Packers	
Pittsburgh Steelers	
San Francisco	

PLAYOFF VICTORIES ALL TIME

Rooney Family, Pittsburgh (1933-present)	
Green Bay Packers (1919-present)	36
Robert Kraft, New England Patriots (1994-present)	33

PLAYOFF GAMES PLAYED SINCE 1994

New Engla	nd Patriots	
Green Bay	Packers	
	Steelers	
Philadelphi	ia	

PLAYOFF SEASONS SINCE 1994

New England Pat	riots
Green Bay Packe	s
Indianapolis Colts	
Indianapolis Colts	s

DYNASTY VS. DYNASTY

Of all the great teams throughout the Super Bowl era, the New England Patriots and the San Francisco 49ers have set a standard of extended excellence above all of the others.

PATRIOTS (2001-2019)

49ERS (1981-98)

5	Super Bowl Appearances	9
5	Super Bowl Titles	6
10 in 18 years	Conference Title Games	13 in 19 years
22-11 (.667)	Playoff Record	
13	Division Titles	17
16	Playoff Seasons	17
207-72-1 (.741)	Regular Season Record	
108	Pro Bowl Selections	
21 in 18 years	Home Playoff Games	24 in 19 years
13 in 18 years	First-Round Byes	13 in 19 years
4 in 18 years	Playoff One-and-Dones	3 in 19 years
122 (1990-99)	Most Wins in a Decade	

	Pre-Kraft	Pre-Kraft	Kraft Era
	1960-93	1989-93	1994-23
Overall Record	225-276-9	19-61	349-167
Winning Pct.	.450	.238	.676
Super Bowl Titles	0	0	6
Conference Titles	1	0	10
Division Titles	3	0	19
Playoff Seasons	6	0	22
Playoff Record	4-6		33-16
Home Playoff Games	1	0	27
Home Playoff Record	O-1		23-4

WHAT TO KNOW

Robert Kraft has 33 career postseason wins as an owner, third most in NFL history behind the Rooney Family in Pittsburgh (36) and the Green Bay Packers (36). Kraft needs three postseason wins to match the Rooney family and the Green Bay Packers for the most postseason wins in NFL history.

500TH GAME FOR KRAFT

The game at Pittsburgh (9/18/22) was the 500th game of the Robert Kraft era. Kraft is the most successful owner since he purchased the team in 1994 in terms of Super Bowl wins (6), overall wins (349), division titles (19), winning percentage (.676), playoff wins (33) and playoff seasons (22).



ROBERT KRAFT CHAIRMAN & CEO **TEN CONFERENCE TITLES**

Robert Kraft's 10 conference crowns are more than any other owner in the Super Bowl Era (since 1966).

MOST CONFERENCE CHAMPIONSHIPS BY AN OWNER IN SUPER BOWL ERA

Owner	TEAM	#	SEASONS	SUPER BOWL APPEARANCES
Robert Kraft	New England	10	1996, 2001, 2003, 2004, 2007	XXXI, XXXVI, XXXVIII, XXXIX,
			2011, 2014, 2016, 2017, 2018	XLII, XLVI, XLIX, LI, LII, LIII
Pat Bowlen	Denver	7	1986, 1987, 1989, 1997, 1998,	XXI, XXII, XXIV, XXXII,
			2013, 2015	XXXIII, XLVIII, 50
Jack Kent Cooke	Washington	5	1972, 1982, 1983, 1987, 1991	VII, XVII, XVIII, XXII, XXVI
Al Davis	Oakland/L.A. Raiders	5	1967, 1976, 1980, 1983, 2002	II, XI, XV, XVIII, XXXVII
Eddie DeBartolo	San Francisco	5	1981, 1984, 1988, 1989, 1994	XVI, XIX, XXIII, XXIV, XXIX
Clint Murchison	Dallas	5	1970, 1971, 1975, 1977, 1978	V, VI, X, XII, XIII
Packers Stockholders	Green Bay	5	1966, 1967, 1996, 1997, 2010	I, II, XXXI, XXXII, XLV
Joe Robbie	Miami	5	1971, 1972, 1973, 1982, 1984	VI, VII, VIII, XVII, XIX

A WINNING TRADITION I

Robert Kraft won his 300th game overall as owner of the New England Patriots against Miami on Sept. 30, 2018. Kraft reached the milestone in his 25th NFL season and in his 432nd game, the fastest an owner has reached the mark. Al Davis of the Raiders accomplished the feat in 495 games (31 seasons) while Pat Bowlen of Denver reached 300 career wins in 501 games (30 seasons).

A WINNING TRADITION

Kraft's winning percentage with the Patriots (.676) since taking over the team in 1994 is the highest among all owners/ownership groups with at least 200 wins (regular and postseason) with one team. He is one of just four owners with at least 200 wins and a winning percentage over .600.

Owner	Team	Years	Winning Pct.
Robert Kraft	Patriots	1994-present	.676
Eddie DeBartolo, Jr.	49ers	1977-1999	.636
Clint Murchison, Jr.	Cowboys	1960-1983	.634
Joe Robbie	Dolphins	1966-1989	.609
Pat Bowlen	Broncos	1984-2018	.596

ALL-TIME POSTSEASON WINS

Robert Kraft has 33 career postseason wins, which are the thirdmost in NFL history.

OWNERSHIP	YEARS	WINS
The Rooney Family, Pittsburgh (1933-present)	90	
Green Bay Packers (1919-present)	104	
Robert Kraft, New England (1994-present)	29	
The Mara Family, N.Y. Giants (1925-present)	98	
Eddie DeBartolo, Jr., San Francisco (1977-1999)	23	
Al Davis, Oakland/Los Angeles (1972-2011)	40	
Pat Bowlen, Denver (1984-2018)	35	

KRAFT PASSES OTHER OWNERS

The Patriots have 349 wins overall under Robert Kraft. He has produced more victories than every other Patriots owner combined. Under Kraft, the Patriots are 349-167 overall since he purchased the team in 1994. Kraft's predecessors in the owner's office went 225-276-9 in the 34 years prior to his purchase of the team.

CONTINUITY BREEDS SUCCESS

New England is the first team in NFL history to win six Super Bowls with the same owner (Robert Kraft), head coach (Bill Belichick) and quarterback (Tom Brady).

PATRIOTS IN THE PLAYOFFS

The Patriots have qualified for the playoffs 28 times in their 63-year history. Twenty-two of those playoff berths have come in the 29 seasons since Robert Kraft purchased the team in 1994, a dramatic contrast to the six total playoff berths the team earned in its first 34 years of existence. The Patriots have won 22 division crowns.

PATRIOTS PLAYOFF SEASONS (28)

Year	How Qualified	Seed	Rec.	Result
2021	Wild Card	6	0-1	Wild Card Round
2019	Division Champions	3	0-1	Wild Card Round
2018	Division Champions	2	3-0	Super Bowl Champions
2017	Division Champions	1	2-1	AFC Champions
2016	Division Champions	1	3-0	Super Bowl Champions
2015	Division Champions	2	1-1	AFC Championship Game
2014	Division Champions	1	3-0	Super Bowl Champions
2013	Division Champions	2	1-1	AFC Championship Game
2012	Division Champions	2	1-1	AFC Championship Game
2011	Division Champions	1	2-1	AFC Champions
2010	Division Champions	1	0-1	AFC Divisional Round
2009	Division Champions	3	0-1	Wild Card Round
2007	Division Champions	1	2-1	AFC Champions
2006	Division Champions	4	2-1	AFC Championship Game
2005	Division Champions	4	1-1	AFC Divisional Round
2004	Division Champions	2	3-0	Super Bowl Champions
2003	Division Champions	1	3-0	Super Bowl Champions
2001	Division Champions	2	3-0	Super Bowl Champions
1998	Wild Card	6	0-1	Wild Card Round
1997	Division Champions	3	1-1	AFC Divisional Round
1996	Division Champions	2	2-1	AFC Champions
1994	Wild Card	5	0-1	Wild Card Round
1986	Division Champions	3	0-1	AFC Divisional Round
1985	Wild Card	5	3-1	AFC Champions
1982*	16-Team Format	7	0-1	First Round
1978	Division Champions	2	0-1	AFC Divisional Round
1976	Wild Card	4	0-1	AFC Divisional Round
1963	Division Champions		1-1	AFL Championship Game

A MODEL OF CONSISTENCY

Since Kraft took ownership of the team in 1994, the Patriots have had just three head coaches - Bill Parcells (1994-96), Pete Carroll (1997-99) and current head coach Bill Belichick (2000-present). The only team with fewer head coaches since 1994 is the Pittsburgh Steelers, who have had two: Bill Cowher (1992-2006) and Mike Tomlin (2007-present).

FEWEST HEAD COACHES SINCE 1994	AFC EAST HEAD COACHES SINCE 1994		
Pittsburgh2	New England3		
New England3	Buffalo11		
Baltimore Ravens*3	N.Y. Jets10		
NFL average8.3	Miami13		
*Since 1996			



PATRIOTS ARE WINNINGEST MEN'S PRO SPORTS FRANCHISE SINCE 1994

Since the 1994 season, the Patriots have won 67.8 percent of their regular season games (316-150), which is the highest winning percentage in men's major American professional sports over that period. Since 1994, there have been 148 franchises that have fielded teams in the five major American sports leagues (NFL, MLB, NBA, NHL and MLS) and completed more than two full seasons of competition. On the women's side the Toronto Six (29-5-3) and the Boston Pride (90-29-10) of the PHF hold the two highest winning percentages of all women's professional sports teams.

HIGHEST WINNING PERCENTAGE IN MEN'S MAJOR AMERICAN PROFESSIONAL SPORTS, 1994-PRESENT

(Regular Season – Includes National Football League, Major League Baseball, National Basketball Association, National Hockey League and Major League Soccer)

Records updated through games completed on September 12, 2023

Rk	Records since 1994		W	L	T/OTL	PCT.
1	New England Patriots	NFL	316	151	0	0.677
2	San Antonio Spurs	NBA	1491	819	0	0.645
3	Green Bay Packers	NFL	297	168	2	0.638
4	Vegas Golden Knights	NHL	267	147	41	0.632
5	Pittsburgh Steelers	NFL	292	172	3	0.628
6	Los Angeles FC	MLS	90	52	43	0.603
7	Detroit Red Wings	NHL	1161	726	304	0.599
8	Boston Bruins	NHL	1147	741	309	0.592
9	Dallas Stars	NHL	1138	763	295	0.585
10	New York Yankees	MLB	2730	1938	0	0.585
11	Colorado Avalanche/Quebec Nordiques	NHL	1160	787	263	0.584
12	Utah Jazz	NBA	1346	970	0	0.581
13	Pittsburgh Penguins	NHL	1143	792	260	0.580
14	St. Louis Blues	NHL	1128	782	294	0.578
15	Washington Capitals	NHL	1118	792	280	0.574
16	Seattle Sounders FC	MLS	222	150	112	0.574
17	Indianapolis Colts	NFL	266	200	1	0.571
18	New Jersey Devils	NHL	1101	795	293	0.570
19	Kansas City Chiefs	NFL	266	201	0	0.570
20	Los Angeles Lakers	NBA	1312	997	0	0.568
21	Miami Heat	NBA	1313	1006	0	0.566
22	Philadelphia Flyers	NHL	1068	782	326	0.566
23	Baltimore Ravens	NFL	244	190	1	0.562
24	Minnesota Wild	NHL	860	650	227	0.560
25	Atlanta Braves	MLB	2616	2052	0	0.560
26	Nashville Predators	NHL	939	711	239	0.560
27	Nashville FC	MLS	44	30	44	0.559
28	Philadelphia Eagles	NFL	259	205	2	0.558
29	Los Angeles Dodgers	MLB	2602	203	0	0.557
30	Denver Broncos	NFL	259	2070	0	0.555
31	Oklahoma City/Seattle Thunder	NBA	1281	1029	0	0.555
32	New York City FC	MLS	123	92	74	0.554
33	San Jose Sharks	NHL	1063	837	294	0.552
34	Dallas Cowboys	NFL	257	210	0	0.550
35	Atlanta United FC	MLS	94	72	55	0.550
36	Seattle Seahawks	NFL	256	210	1	0.549
37	Dallas Mavericks	NBA	1279	1052	0	0.549
38	Toronto Maple Leafs	NHL	1063	852	282	0.549
39	New York Rangers	NHL	1063	867	266	0.548
40	Boston Red Sox	MLB	2548	2125	0	0.546
40	Minnesota Vikings	NFL	2540	2125	14	
			-			0.545
42 43	Los Angeles Galaxy Houston Rockets	MLS NBA	384	307	189 0	0.544
43	Indiana Pacers	NBA	1255 1250	1055 1060	0	0.543
						0.541
45	St. Louis Cardinals	MLB	2522	2146	0	0.540
46	Vancouver Canucks	NHL	1032	863	287	0.539
47	Carolina Hurricanes/Hartford Whalers	NHL	1025	875	297	0.534
48	Phoenix Suns	NBA	1241	1083	0	0.534
49	Montreal Canadiens	NHL	1007	866	292	0.533
50	Portland Trail Blazers	NBA	1230	1082	0	0.532

NOTES: This analysis uses NFL rules when calculating winning percentage, counting ties as a half-win and a half-loss. For NHL teams, overtime losses (OTL) and ties from 2001-2004 (the NHL abolished ties in 2005-2006 and instituted a shootout system) are counted as ties when calculating winning percentage.

HIGHEST WINNING PERCENTAGE AMONG BOSTON-AREA MAJOR PROFESSIONAL SPORTS TEAMS, 1994-PRESENT

(Rankings listed below are each team's overall ranking among the 148 men's major American pro sports teams that have completed more than two full seasons of competition)

Records updated through games completed on September 2, 2023

Rank	Team	Lg.	w	L	T/OTL	Pct.
1	New England Patriots	NFL	316	151	0	0.677
8	Boston Bruins	NHL	1147	741	309	0.592
40	Boston Red Sox	MLB	2548	2125	0	0.545
57	Boston Celtics	NBA	1230	1103	0	0.527
91	New England Revolution	MLS	337	349	197	0.493

PATRIOTS TEAM 8 INDIVIDUAL RANKINGS

	DEFENSE				
CATEGORY	STAT	NFL IN 2022	TEAM HISTORY		
Total Tackles	1066	T-11th	3rd		
Sacks	54	T-3rd	5th		
Sack Yards	348	4th	9th		
Forced Fumbles	13	T-8th	T-13thh		
Interceptions	19	3rd	-		
Interception Yards	383	1st	7th		
Pick-Six	5	1st	T-1st		
Defensive TDs	7	1st	1st		
Fourth Down Conversion %	37.0	2nd	-		
Rushing TDs Allowed	7	T-1st	T-7th		
Points Allowed	347	11th	-		
Non-offensive TD	8	1st	2nd		
Takeaways	30	T-2nd	10th		

RHAMO	NDR	E STEVENS	ON
CATEGORY	STAT	NFL IN 2022	TEAM HISTORY
Scrimmage Yards	1461	13th	8th
Scrimmage Yards Per Game	85.9	18th	15th
Rushing Yards	1040	13th	13th
Rushing Yards Per Game	61.2	16th	-
Receptions by RB	69	4th	4th
Receiving Yards by RB	421	7th	17th
Yards After Catch by RB	488	5th	4th
Reception %	78.4	13th	-

SPECIAL TEAMS

CATEGORY	STAT	NFL IN 2022	TEAM HISTORY
FG Made	32	6th	T-7th
FG Attempted	37	T-5th	T-8th
FG Percentage	86.5	T-13th	12th
Punt Return Yards	418	1st	20th
Punt Return Average	10.7	6th	16th
Kickoff Return Yards	856	9th	-
Kickoff Return Average	23.8	12th	10th
Total Return Yards	1274	3rd	-
Tackles	102	3rd	12th
Avg. Starting Position	25	16th	-

CATEGORY	STAT	NFL IN 2022	TEAM HISTORY
FG Made	32	T-5th	T-7th
FG Attempted	35	T-3rd	T-7th
FG Percentage	86.5	T-18th	16th
Total Points	128	9th	15th

MATT JUDON						
CATEGORY	STAT	NFL IN 2022	TEAM HISTORY			
Sacks	15.5	T-4th	3rd			
Sack Yards	102.5	5th	1st			
Tackles For Loss	14	T-13th	T-1st			
Quarterback Hits	28	T-4th	1st			
Quarterback Pressures	50	-	1st			

MARCUS JONES					
CATEGORY	STAT	NFL IN 2022	TEAM HISTORY		
Total Return Yards	1007	2nd	13th		
Punt Return Average	12.5	2nd	9th		
Punt Return Yards	362	1st	14th		
Kickoff Return Average	23.9	7th	5th		
Longest Punt Return	84	1st	Зrd		



PATRIOTS

- The New England Patriots are tied with the Pittsburgh Steelers for the most Super Bowl wins in NFL history with six.
- The Patriots have played in 11 Super Bowls, the most by any team in NFL history. Dallas, Denver and Pittsburgh have played in eight.
- The New England Patriots have 37 postseason victories, the most in NFL history. Dallas, Pittsburgh, Green Bay and San Francisco are second with 36 playoff wins all-time.
- The Patriots are third in NFL history with 15 Conference Championship Game appearances, behind San Francisco (18) and the Pittsburgh (16).
- The New England Patriots have earned seven No. 1 seeds, trailing only San Francisco (9) and Denver (8) since playoff seeding began in 1975.
- The Patriots have earned a first-round playoff bye an NFL-best 14 times since 1990. Pittsburgh and San Francisco are second with nine byes since 1990. New England is the only team in NFL history with nine straight first-round byes (2010-18).
- The Patriots have played in 59 postseason games, tied with San Francisco for the fourth-most in NFL history behind Dallas (66), Pittsburgh (63) and Green Bay (61).
- The Patriots are second with 13 seasons of 12 wins since 1970, behind San Francisco's 14 seasons with 12 victories.
- New England has won 13 games in a single season seven times in franchise history. Only San Francisco has more 13-win seasons with 10.
- The New England Patriots have won 14 or more games in a season five times, most in NFL history. San Francisco is second with four 14-win seasons.
- New England has 28 undefeated months since 2000, most in the NFL over that span. Green Bay is second with 21 undefeated months during that time.
- The Patriots have 35 winning seasons since 1970, second all-time behind Pittsburgh's 39.



- The Patriots have 574 total victories, the fourth-most wins since their inception in 1960, behind the 587 wins by Dallas, 586 by Pittsburgh and the 576 by Green Bay.
- New England (1,025) played their 1,000th game in franchise history (regular season and playoffs combined) against Cleveland on Nov. 14, 2021, and became the first original AFL team to play in 1,000 games.
- The Patriots ended a 10-year streak of finishing in the top 10 for fewest points allowed (2012-2021) after finishing 11th in 2022 with 20.4 points allowed. The Patriots and Tampa Bay (1996-2005) are the last two teams to reach 10 straight seasons in the top 10 for fewest points allowed.



PATRIOTS 2023 TEAM NOTES 2023 TEAM NOTES



2023 TEAM CAPTAINS WERE ELECTED BY TEAMMATES

OFFENSE

• C David Andrews, TE Hunter Henry and QB Mac Jones

DEFENSE

· LB Ja'Whaun Bentley and DL Deatrich Wise Jr.

SPECIAL TEAMS

WR Matthew Slater

Slater was chosen as a captain for the 13th consecutive season. Andrews is a captain for the seventh straight year. Bentley is a captain for the third time overall and second straight year after also serving as a captain in 2020. Jones and Wise are captains for the second straight year and Henry is a captain for the first time.

DIFFERENT POSITIONS

The Patriots have 10 players on the roster that have played different positions in during their career.

CHRIS BOARD - Began his college career as a safety before moving to linebacker as a junior.

MARCUS JONES - Played defensive back and wide receiver in college.

MIKE ONWENU – Began his collegiate career as a defensive lineman before switching to offensive line following his freshman season.

ATONIO MAFI - Played defensive tackle in college before moving to the offensive line during his junior year.

MARTE MAPU - Played both linebacker and safety in college.

TY MONTGOMERY II - Played both wide receiver and running back during his college career at Stanford.

 $\ensuremath{\mathsf{JABRILL}}\xspace \ensuremath{\mathsf{PEPPERS}}\xspace - \ensuremath{\mathsf{Played}}\xspace$ wide receiver, running back and defensive back in college.

 $\ensuremath{\mathsf{BRENDEN}}$ SCHOOLER - Played defensive back and wide receiver in college.

TYRONE WHEATLEY JR. - Played tight end during his collegiate years and did not switch to the offensive line until the spring of 2021 during his stint in the Spring League.

KEION WHITE - Played tight end as a redshirt at Old Dominion in 2018 before moving to defensive end in 2019.

GONE AND BACK

28 players have had at least two stints with New England since 2000 (on the active roster with the Patriots for at least one game in each stint; on the active roster with another team for at least one game in between). The Patriots current roster has one such player returning for at least a second stint on the 53-man roster: Trent Brown. Trey Flowers is currently on the PUP List, but if he gets activated he will become the 29th player. LB Calvin Munson is on the practice squad but was elevated to the active roster for the 2023 season-opener. In addition, the Patriots have one current player that signed with New England but went to other teams before playing in their first game. OL Calvin Anderson signed with the Patriots as a rookie agent in 2019 but did not go to camp with the Patriots that summer.

PLAYERS WITH MULTIPLE STINTS IN NEW ENGLAND

Player	Years
Tully Banta-Cain	
Caleb Benenoch	
Martelllus Bennett	
LeGarrette Blount	
Brandon Bolden	
Deion Branch	
Chad Brown	
Trent Brown	
Marcus Cannon	
Andre Carter	
Patrick Chung	
Thomas Clayton	
Michael Cloud	
Jamie Collins Sr	
Jonathan Freeny	
Brian Hoyer	2009-11, 2017-18, 2020-22
Ted Karras	
Harvey Langi	
Steve Maneri	
Calvin Munson	2021, 2022-23
Jordan Richards	2015-17, 2019
Mike Rivera	
Guss Scott	
Donté Stallworth	
Maugaula Tuitele	
Kyle Van Noy	
Ken Walter	
Ben Watson	



PATRIOTS 2023 TEAM NOTES/ARCHIVED NOTES

KEEPING UP WITH THE JONES'

The Patriots have four players with the last name Jones with QB Mac Jones, DB Jonathan Jones, DB Jack Jones and DB Marcus Jones. It is the second time in team history that the team has had four players with the same last name. In 2000, the Patriots had four players with the last name Johnson with LB Ted Johnson, LB Olrick Johnson, P Lee Johnson and NT Garrett Johnson.

28TH ROOKIE

Three 2023 draft picks were in the starting lineup with first-round pick CB Christian Gonzalez starting at cornerback, fourth-round pick OL Sidy Sow starting at right guard and fifth-round pick OL Atonio Mafi starting at left guard. Twenty-eight rookies have now started on opening day under Bill Belichick. Gonzalez, Sow and Mafi join five current Patriots to start as a rookie on opening day - Cole Strange (2022), Mac Jones (2021), Mike Onwenu (2020), Ja'Whaun Bentley (2018), David Andrews (2015).

ROOKIES IN THE OPENING DAY STARTING LINEUP UN-DER BILL BELICHICK WITH THE PATRIOTS

2023 - CB Christian Gonzalez (first-round), OL Sidy Sow (fourth-round) and

OL Atonio Mafi (fifth-round)

2022 - OL Cole Strange (first-round)

2021 – QB Mac Jones (first-round)

2020 - OL Mike Onwenu (sixth-round)

2018 - LB Ja'Whaun Bentley (fifth-round)

2016 – OL Joe Thuney (third-round), WR Malcolm Mitchell (fourth-round) and

OL Ted Karras (sixth-round)

2015 – DL Malcom Brown (first-round), OL Tre Jackson (fourth-round) and OL David Andrews (rookie free agent)

2013 – WR Kenbrell Thompkins (rookie free agent)

2012 – DL Chandler Jones (first-round) and LB Dont'a Hightower (first-round)

- 2011 OL Nate Solder (first-round) and DB Ras-I Dowling (second-round)
- 2010 DB Devin McCourty (first-round), TE Rob Gronkowski (second-round)
- and TE Aaron Hernandez (fourth-round)

2008 – LB Jerod Mayo (first-round)

2006 - OL Ryan O'Callaghan (fifth-round)

- 2005 OL Logan Mankins (first-round)
- 2004 DL Vince Wilfork (first-round) and TE Ben Watson (first-round)
- 2002– TE Daniel Graham (first-round)
- 2001 DL Jace Sayler (rookie free agent)

ARCHIVED TEAM NOTES

TWO DECADES OF DOMINANCE

The Patriots finished the 2010s with 125 regular season and 16 postseason wins (141 total), the most ever in a single decade.

TEAMS OF THE DECADES Reg. Season Postseason Team Years Total New England 2010-19 125-35 (.781) 16-7 (.696) 141-42 (.770) **New England** 2000-09 112-48 (.700) 14-4 (.778) 126-52 (.708) 124-53 (.701) 2000-09 115-45 (.719) 9-8 (.529) Indianapolis San Francisco 1990-99 113-47 (.706) 9-7 (.563) 122-54 (.693)

TRIUMPH IN THE 2000S

The Patriots record of 292-121 (.707) since Bill Belichick became head coach in 2000 is the best in the NFL over that span.

BEST RECORDS SINCE 2000 (INCLUDING POSTSEASON)

Team	W	L	Τ	Pct.
New England	292	121	0	.707
Pittsburgh	250	145	3	.632
Green Bay	246	152	2	.618
Baltimore	236	163	0	.591
Indianapolis	234	163	1	.589

AFC EAST SUPREMACY

The New England Patriots own a 100-34 (.746) record in regular season AFC East games since the beginning of the 2001 season, compiling the best intra-division record of any team in the NFL.

NFL'S TOP DIVISIONAL RECORDS SINCE 2001

W	L	Τ	Pct.
100	34	0	.746
93	42	1	.688
91	42	2	.681
87	47	1	.648
	100 93 91	100 34 93 42 91 42	100 34 0 93 42 1 91 42 2

AFC EAST DIVISIONAL RECORDS SINCE 2001

Team	W	L	Τ	Pct.	Div. Title	s Years
New England	100	34	0	.746	17	2001, 03-07, 09-19
Miami	59	75	0	.440	1	2008
Buffalo	58	77	0	.430	3	2020-22
N.Y. Jets	53	82	0	.393	1	2002

The New England Patriots have won 16 division titles and have 17 playoff berths since realignment in 2002, most in the NFL.

MOST DIVISION TITLES SINCE 2002 REALIGNMENT

Team	Division Titles	Playoff Berths
New England		
Green Bay		15
Seattle		
Pittsburgh		
Kansas City		
Philadelphia		



54 SACKS IN 2022 TIED FOR THIRD

The Patriots finished tied with Dallas for third in the NFL in 2022 with 54 sacks, behind Philadelphia (70) and Kansas City (55). The 54 sacks are the most under Bill Belichick, besting the 49 sacks by the 2015 team. It is the fifth-most sacks in a season in team history.

MOST SACKS IN NEW ENGLAND HISTORY

Sacks	Year
66	1963
58	1977
57	1979
55	1984
54	2022
51	1985

JUDON AND UCHE EACH RECORD 3 SACKS

LB Matthew Judon and LB Josh Uche each recorded three sacks vs. Indianapolis (11/6/23). It is the second time in team history that the Patriots had two players reach three sacks in a game. Don Blackmon and Andre Tippett each had a three-sack game on Sept. 9, 1985 vs. Green Bay. It was the first game in the NFL with a pair of teammates with at least three sacks since Aaron Donald and Troy Reeder in Week 5 of the 2020 season with the Los Angeles Rams.

MOST DIVISION TITLES IN A DECADE

The New England Patriots won 10 division titles in the 2010s, the most ever by a team in a single decade. The Patriots also won 11 straight division crowns overall from 2009-19, an NFL record.

MOST DIVISION TITLES IN A DECADE

Team	Decade	Division Titles
New England	2010-19	10
Minnesota		8
New England	2000-09	7
San Francisco	1980-89	7
Dallas		7
L.A. Rams		7
Pittsburgh		7
Cleveland		7

ALL-TIME WINNING SEASONS

The Patriots have 35 seasons since the 1970 merger in which the team has finished above .500, second only to the Pittsburgh Steelers (39). New England also had 19 consecutive winning seasons from 2001-19, the second longest streak in NFL history.

MOST WINNING SEASONS SINCE THE 1970 MERGER

Team	Seasons
Pittsburgh	
New England	35
Dallas	35
Miami	
Minnesota	32
Kansas City	
Denver	
San Francisco	

MOST WINNING SEASONS SINCE 2001

Team	Seasons
New England	20
Pittsburgh	17
Green Bay	16
Seattle	16
Indianapolis	15
Philadelphia	15
Baltimore	15
Kansas City	14

MOST CONSECUTIVE SEASONS AT .500

MOST CONSECUTIVE SEASONS WITH A .500 RECORD OR

BEITER				
Team	Seasons	Consecutive Seasons		
Dallas	1965-85	21		
New England	2001-19			
Pittsburgh	2004-present	19		
-				

SEVEN DEFENSIVE TDS; A TEAM RECORD

The Patriots scored on defense seven times in 2022, the most in the NFL and the most in team history. The Patriots eight non-offensive touchdowns led the NFL in 2022 (including DB Marcus Jones' punt return for a TD).

PATRIOTS DEFENSIVE TOUCHDOWNS IN 2022

- 1. DB Jack Jones returned an interception 40 yards for a touchdown at Green Bay on Oct. 2.
- 2. S Kyle Dugger returned a fumble 59 yards for a touchdown vs. Detroit on Oct. 9.
- **3. CB Jonathan Jones** returned an interception 17 yards for a touchdown vs. Indianapolis on Nov. 6.
- 4. LB Raekwon McMillan returned a fumble 23 yards for a touchdown at Arizona on Dec. 12.
- S Kyle Dugger returned and interception 13-yard yards for a touchdown at Las Vegas on Dec. 18.
- 6. DB Marcus Jones returned an interception 69 yards for a touchdown vs. Cincinnati on Dec. 24.
- 7. S Kyle Dugger returned an interception 39 yards for a touchdown vs. Miami on Jan. 1.

PATRIOTS CORRAL COLTS WITH 9 SACKS

The Patriots defense generated a season-high nine sacks vs. Indianapolis on Nov. 6, 2022, tied for the most under Bill Belichick. It is also tied for the second-most sacks in team history.

MOST PATRIOTS SACKS IN BELICHICK ERA

Date	Opponent	Sacks
11/06/22	vs. Indianapolis	9
11/04/01	at Atlanta	9
09/14/03	at Philadelphia	8
09/20/15	at Buffalo	8
12/17/05	vs. Tampa Bay	7
09/15/19	at Miami	7
11/26/17	vs. Miami	7
12/30/12	vs. Miami	7
12/23/07	vs. Miami	7



MOST SACKS IN TEAM HISTORY

Date	Opponent	Sacks
09/22/63	At Oakland	11
11/06/22	vs. Indianapolis	9
12/08/63	at Houston	9
11/28/76	vs. Denver	9
09/09/79	vs. N.Y. Jets	9
10/17/99	vs. Miami	9
11/04/01	at Atlanta	9

17 STRAIGHT 10-WIN SEASONS

New England reached at least 10 regular season wins for 17 consecutive seasons (2003-19), most in the NFL since the 1970 merger.

MOST CONSECUTIVE 10-WIN SEASONS

Team	Years	Consec. Seasons w/10+ Wins
New England	2003-19	
San Francisco	1983-18	
Indianapolis	2002-10	9
Kansas City	2015-22	8
Dallas	1975-81	7

15 WINNING STREAKS OF 6 OR MORE

The Patriots won their seventh game in a row at Buffalo (12/6/21) and now have 15 winning streaks of six or more games in a season since 2001, the most in the NFL.

Winning Streaks of at least 6 games
15
8
7
7
7
6
6

MOST 11-WIN SEASONS

The Patriots have won 11 games 21 times in team history, including an NFL record 10 consecutive seasons from 2010-19.

MOST 11-WIN SEASONS SINCE 1970 MERGER

Team	11+ Win Seasons
New Englan	ıd 21
Dallas	
Pittsburgh	
San Franciso	co17
Denver	

TEN STRAIGHT 11-WIN SEASONS

MOST CONSECUTIVE 11-WIN SEASONS

Team	Years	Consec. Seasons w/11+ Wins
New England	. 2010-19 .	10
Indianapolis	.2003-09	7
Dallas	1976-81	6
Kansas City	. 2018-22.	5
San Francisco	. 1994-98.	5
Dallas	1991-95	5
Philadelphia	.2000-04	5

SEASONS WITH A DOZEN W'S

The Patriots have 13 seasons of 12 or more wins since 1970, including an NFL-record of eight straight 12-win seasons from 2010-17.

MOST 12-WIN SEASONS SINCE 1970 MERGER

Team	12+ Win Seasons
San Francisco	15
Dallas	14
New England	13
Denver	
5	11

FLOATING ABOVE .500

Since 2001, the New England Patriots have held a record below .500 for only 36 weeks, fewest in the NFL over that span.

FEWEST WEEKS UNDER .500 SINCE 2001

Team	Weeks Under .500
New England	
Baltimore	69
Pittsburgh	
Green Bay	
Seattle	102

MOST WINS AMONG ORIGINAL AFL TEAMS

The Patriots have the most overall wins among the original eight AFL teams.

OVERALL VICTORY TOTAL OF ORIGINAL AFL TEAMS (INCLUDING PLAYOFFS)

Team	W	L	Τ
New England	574	443	9
Kansas City	541	455	12
Denver	523	476	10
Las Vegas	523	478	11
L.A. Chargers	490	497	11
Tennessee	487	514	6
Buffalo	480	516	8
N.Y. Jets	434	550	8

FOURTH IN WINS SINCE 1960

Since the Patriots franchise began play in 1960, they have the fourth-most wins overall with 574 total wins.

MOST WINS IN PRO FOOTBALL SINCE 1960 (INCLUDING PLAYOFFS)

Team	W	L	Τ
Dallas Cowboys	587	438	6
Pittsburgh Steelers	586	430	11
Green Bay Packers	576	430	15
New England Patriots	574	443	9

NFL'S BEST AT HOME

Since Gillette Stadium opened in 2002, the Patriots own the NFL's best home record. The Patriots hold a 134-36 (.788) record at home in regular season games and a 153-40 (.793) record including playoffs. The Patriots are an NFL-best 197-64 at home since 1994, the year Robert Kraft purchased the team.



BEST HOME RECORDS SINCE 2002

(INCLUDING PLAYOFFS)

Team	W	L	Τ	Pct	
New England	153	40	0	.793	
Green Bay	128	53	2	.705	
Pittsburgh	126	54	2	.698	
Seattle	124	58	0	.681	
Baltimore	124	52	0	.705	

PATRIOTS EARN 14TH STRAIGHT VICTORY OVER JETS

The Patriots secured a 10-3 win on Nov. 20, 2022 for their 14th straight victory over the New York Jets and their seventh straight series sweep. It is the second-longest active winning streak against an opponent in the NFL.

PATRIOTS LONGEST WINNING STREAKS

Win Streak	Opponent	Date Begun	Date Ended
15	Buffalo Bills	12/27/03	12/26/10
14	New York Jets	11/27/16	current
11	Buffalo Bills	01/02/83	12/20/87
10	San Diego Charge	rs 12/02/73	10/14/01

LONGEST CURRENT NFL WINNING STREAKS

<u>Team</u>	Opponent	Win Streak
Kansas City Chiefs	Denver Broncos	15
New England Patriots	New York Jets	14
Philadelphia Eagles	New York Jets	12

LONGEST NFL WINNING STREAKS OVER A SINGLE

	OFFOREINT	
<u>T</u> eam	Opponent	Win Streak (Dates)
Miami Dolphins	Buffalo Bills	20 (1970-79)
San Francisco 49ers	St. Louis Rams	17 (1990-98)
Washington	Detroit Lions	16 (1968-97)
New England Patriots	Buffalo Bills	15 (2003-10)
Green Bay Packers	Chicago Cardinals	15 (1937-46)
Kansas City Chiefs	Denver Broncos	15 (2015-current)
New England Patriots	New York Jets	14 (2016-current)
Oakland Raiders	Denver Broncos	14 (1965-71)
Miami Dolphins	Indianapolis Colts	14 (1980-87)

SEVEN STRAIGHT SERIES SWEEPS

The Patriots now have 23 series sweeps over the New York Jets after a series sweep in 2022, second most in team history to the 27 series sweeps over Buffalo. The Patriots seven straight series sweeps over the Jets are tied for the third-most consecutive series sweeps in NFL history and tied for the most consecutive sweeps by New England over an opponent.

MOST CONSECUTIVE SERIES SWEEPS IN NFL HISTORY

Seasons	Teams	Years
10	Miami over Buffalo	1970-79
8	San Francisco over the Rams	1991-1998
7	New England over New York Jets	2016-present
7	Kansas City over Denver	2016-present
7	New England over Buffalo	2004-2010
7	Oakland over Denver	1965-71

MOST CONSECUTIVE SERIES SWEEPS IN NEW ENGLAND HISTORY

Seasons	Teams	Years
7	New England over New York Jets	2016-present
7	New England over Buffalo	2004-10

MOST SEASON SERIES SWEEPS SINCE 2000

Swe	eps Team
15	New England over Buffalo
14	New England over New York Jets
14	Pittsburgh over Cleveland
13	Minnesota over Detroit
13	Green Bay over Chicago

ROAD WARRIORS

Since the start of the 1994 season when Robert Kraft purchased the team, the Patriots have the best regular season road record in the NFL. New England has finished undefeated on the road twice (2007 and 2016).

BEST ROAD RECORDS SINCE 1994

Team	W	L	Τ	Pct
New England	142	91	0	.609
Pittsburgh	128	104	1	.552
Green Bay	121	113	0	.517
Philadelphia	120	112	2	.517
New Orleans	118	115	0	.506
Indianapolis	117	115	1	.504

WINNING THE CLOSE ONES

Since 2001, New England owns the NFL's best record (including postseason) in games decided by three points or fewer. New England is 7-2 in those close games in the playoffs.

BEST RECORD IN GAMES DECIDED BY 3 POINTS OR FEWER SINCE 2001 (INCLUDING PLAYOFFS)

Team	W	L	Τ	Win Pct
New England	48	23	0	.676
Indianapolis	52	35	1	.597
Pittsburgh	53	40	3	.568
N.Y. Jets	40	31	0	.563
Seattle	50	39	1	.561
Tennessee	53	44	0	.546

INTER-CONFERENCE RECORD

The New England Patriots own a 63-24 (.724) record vs. NFC teams since realignment in 2002, the best inter-conference record in the NFL during that time.

NFL'S BEST INTER-CONFERENCE RECORD SINCE 2002

	Team	W	L	Τ	Pct.		
	New England	63	24	0	.724		
	Pittsburgh	57	28	2	.667		
	Baltimore	54	32	0	.628		
	Kansas City	53	34	0	.609		



1 7

10 11

MODEL OF CONSISTENCY

The New England Patriots have had only one head coach since 2000, showing, an unparalleled level of stability in the AFC East.

HEAD COACHES IN AFC EAST SINCE 2000 Team Head Coaches

DECADES OF VICTORY

The Patriots own nine of the 10 highest winning percentages in any 10 consecutive seasons since 1970.

HIGHEST WINNING PERCENTAGE IN 10 CONSECUTIVE SEASONS (SINCE 1970)

JEASON		5707
Winning Percentage	Team	Years
.788	Patriots	2003-12
.788	Patriots	2007-16
.781	Patriots	2010-19
.775	Patriots	2004-13
.775	Patriots	2006-15
.769	Patriots	2002-11
.769	Patriots	2008-17
.769	Patriots	2009-18
.769	49ers	1989-98
.763	Patriots	2005-14

OFFENSE

PROTECTING THE BALL

Since 2008, the Patriots have 93 regular season games without a turnover, second in the NFL to Green Bay.

ZERO TURNOVER GAMES

(SINCE 2008)	
Green Bay	95
New England	93
Kansas Čity	79
Seattle	74
San Francisco	71
Indianapolis	68

BALL SECURITY PAYS OFF

Since 2001, the Patriots are an NFL-best 157-33 when not throwing an interception.

ZERO INTERCEPTION GAMES

Team	Games with No Int.	W-L-T	Win Pct.
New England		. 157-33-0	
Green Bay		144-33-2 .	
Kansas City		. 122-52-0.	701
Seattle	171	120-50-1	705
Jacksonville		92-73-0	

DEFENSE

FORCING THE ISSUE

The Patriots lead the NFL with a plus-241 turnover margin since 1994.

NFL TURNOVER MARGIN SINCE 1994

New England+	241
Kansas City+	-162
Green Bay	⊦134

LIMITING OFFENSES

The 2021 New England Patriots finished 2nd in the NFL for fewest points allowed with 17.8 points allowed per game. The Patriots finished in the top 10 in fewest points allowed for 10 seasons from 2012 to 2021. The last team to do that in 10 consecutive seasons was Tampa Bay (10 straight from 1996 to 2005).

GETTING DEFENSIVE

The 2021 Patriots allowed 17.8 points per game, second in the NFL. Since 2001, the Patriots have recorded 14 seasons of 20.0 points allowed or fewer, second to the 15 seasons by Baltimore.

SEASONS ALLOWING 20 POINTS PER GAME OR FEWER SINCE 2001

Team	Seasons	Years
Baltimore	15	2001, 03-06, 08-11, 14, 17-20, 22
New England	14	2001, 03-04, 06-10, 14-17, 19, 21
Pittsburgh	13	2001, 04-08, 10-12, 15, 17, 20
Denver	9	2003-06, 12, 15-16, 19, 21
Miami	8	2001-03, 05-06, 08, 11-12
Chicago	8	2001, 2005-06, 10, 12, 17-19
Seattle	8	2005, 07, 11-16
Jacksonville	8	2001-02, 04-07, 17-18
N.Y. Jets	8	2001, 03-04, 06, 09, 10, 15, 22

SPECIAL TEAMS

BLOCKED KICKS SINCE 2014

The Patriots and Philadelphia Eagles are tied for the NFL lead with 21 blocked kicks since 2014.

New England	21 (9 FGs, 3 XPs & 9 Punts)
Philadelphia	
Denver	
Miami	





REGULAR SEASON HOME RECORD SINCE 2002

Team	W	L	T	Pct.
New England	134	36	0	.788
Green Bay	121	46	2	.722
Baltimore	122	48	0	.718
Pittsburgh	119	49	2	.706

HOME PLAYOFF RECORD SINCE 2002

Team	W	L	Pct.		
New England	19	4	.826		
Seattle	10	2	.833		
Kansas City	9	6	.600		
Philadelphia	9	5	.643		
Indianapolis	8	3	.727		
San Francisco	7	1	.875		

HOME RECORD SINCE 2002 (INCLUDING PLAYOFFS)

Team	W	L	T	Pct.
New England	153	40	0	.793
Green Bay	128	53	2	.705
Baltimore	124	52	0	.705
Pittsburgh	126	54	2	.698
Seattle	124	58	0	.681
Indianapolis	120	61	0	.663

HOME RECORD AFTER HALLOWEEN SINCE 2002 (INCLUDING PLAYOFFS)

Team	W	L	T	Pct.
New England	89	23	0	.795
Baltimore	75	30	0	.714
Pittsburgh	75	30	2	.706
Seattle	75	35	0	.682
Indianapolis	72	34	0	.679

HOME RECORD VS. NFC SINCE 2002

Team	W	L	Τ	Pct.
Pittsburgh	33	9	2	.773
Baltimore	33	10	0	.767
Kansas City	32	12	0	.727
New England	31	13	0	.705

HOME RECORD VS. DIVISIONAL OPPONENTS SINCE 2002

Team	W	L	T	Pct.
New England	51	12	0	.810
Indianapolis	47	17	0	.734
Pittsburgh	46	17	0	.730
Green Bay	45	16	2	.730
Seattle	43	21	0	.672

POINT DIFFERENTIAL AT HOME SINCE 2002 (INCLUDING PLAYOFFS)

Team	Point Differential
New England	1,961
Green Bay	1,343
Baltimore	1,257
Seattle	1,138
Pittsburgh	1,122

POINTS ALLOWED PER GAME AT HOME SINCE 2002 (INCLUDING PLAYOFFS)

Point Average
17.3
17.8
19.2
19.2
19.5
19.8

POINTS SCORED PER GAME AT HOME SINCE 2002 (INCLUDING PLAYOFFS)

Team	Point Average
New England	27.9
New Orleans	27.3
Green Bay	26.8
Dallas	25.9
Seattle	25.5
Pittsburgh	25.4
L.A. Chargers	25.4



TEAM

1

The Patriots are the first team since the 2000 Raiders to take a kicker and a punter in the same draft after selecting K Chad Ryland in the fourth round and P Bryce Baringer in the sixth round in 2023. The 2000 Raiders took K Sebastian Janikowski in the first round and P Shane Lechler in the fifth round. Those are the only times that has happened since the draft moved to seven rounds in 1994.

2

The Patriots have two sets of twins on the team with Kyle Dugger (Kaelyn) and Davon Godchaux (Devin).

2

The Patriots have two Cliff Harris Award winners on the roster with DB Kyle Dugger (2019) and DL Sam Roberts (2021). The award is given to the best defensive player from a small school and is named after Dallas Pro Football Hall of Famer Cliff Harris. The Patriots are the third team to have at least two Cliff Harris Award winners on the same team since the award was first handed out in 2013, joining the 2021 Chicago Bears with DB Marqui Christian (2015) and DB Michael Joseph (2017) and the 2020 New York Jets with DB Marqui Christian (2015), DB Corey Ballentine (2018) and DB Pierre Desir (2013).

2

The Patriots have two Paul Hornung Award winners as the nation's most versatile player with DB Jabrill Peppers (2016) and DB Marcus Jones (2021).

2

The Patriots had two players with three sacks in the win vs. Indianapolis (11/6/22 - Matthew Judon and Josh Uche). It is the second time in team history that has happened. Andre Tippett and Don Blackmon each had three sacks vs. Green Bay on Sept. 8, 1985.

2

Matt Judon has registered double-digit sack totals in each of his first two seasons in New England and can join Andre Tippett (3) and Tony McGee (3) as the only Patriots players with three double-digit sack season.

3

DB Kyle Dugger scored three touchdowns in 2022 with two interceptions and a fumble returned for touchdowns. He needs one more defensive touchdown to tie Willie McGinest and Tedy Bruschi for the second-most defensive touchdowns in team history with four to the six by Ty Law.

4

DB Marcus Jones scored on a 48-yard TD pass from QB Mac Jones vs. Buffalo on Dec. 1, 2022. He joins LB Mike Vrabel, LB Elandon Roberts and LB/DE John Tanner as the only New England defensive players to catch touchdowns.

6

Bill Belichick has 10 or more rookies on his opening day roster six times since 2000. 2000 (10), 2009 (10), 2010 (11), 2013 (13), 2015 (10) and 2023 (11 draft picks).

10

The Patriots finished in the top 10 in fewest points allowed in ten straight seasons from 2012 through 2021. The last team to do that in 10 consecutive seasons was Tampa Bay (10 straight from 1996 to 2005). 19

19

The Patriots went 19 straight seasons (2001-19) without being swept in a series by a division opponent, the longest such streak since the 1970 NFL merger.

108-3

The Patriots are 108-3 all-time at Gillette Stadium in the regular season when leading at halftime.

2,546

The Patriots have 2,546 total touchdowns since 1960, the fourthmost in the NFL in that span, trailing Dallas (2,601), Green Bay (2,560) and the L.A. Chargers (2,554).

ROBERT KRAFT

6

The number of Super Bowl championships the Patriots have won since Robert Kraft purchased the team in 1994, twice as many as any other team during that time. In the 57-year history of the Super Bowl, no franchise has won more than six.

10

The number of conference championships the Patriots have won since Robert Kraft purchased the team in 1994, the NFL record for most conference championships as an owner.

19

The number of division championships won by the Patriots since Kraft purchased the team in 1994.

22

The number of playoff berths earned by the Patriots in the 28 seasons since Robert Kraft purchased the team.

49

The number of playoff games the Patriots have appeared in since 1994, the most in the NFL. Green Bay is second with 41.

349

The number of games the Patriots have won, including playoffs, since Robert Kraft purchased the franchise in 1994. Prior to Kraft's ownership, the team had won 225 total games in its entire 34-year history from 1960-93.

BILL BELICHICK

2

Bill Belichick's 329 wins (regular season and playoffs combined) are second among all-time NFL head coaches, and he needs just 19 wins to pass Don Shula (347).

4

Belichick is the first head coach to lead his team to four 500-point seasons (2007, 10-12).

6

Belichick has won six Super Bowls as a head coach, the most Super Bowl wins by a head coach in NFL history.

7

The number of 13-win seasons by Bill Belichick, the most among all NFL coaches.

9

Belichick has the most conference championships by a head coach with nine.

12

Super Bowl LIII was Belichick's 12th Super Bowl overall, including nine as a head coach and three as an assistant coach.

19

Bill Belichick led the Patriots to 19-straight seasons with a winning record (2001-19), second all-time behind Tom Landry, whose Dallas Cowboys accomplished the feat 20 straight seasons from 1966-85.


31

Bill Belichick has the most postseason victories by an NFL coach with 31. Tom Landry is second with 20 postseason wins.

50

Bill Belichick has won at least one game in 50 different stadiums, including the postseason. The only two current stadiums where he hasn't recorded a win are Allegiant Stadium and U.S. Bank Stadium. Andy Reid is second with wins in 43 different stadiums.

BILL **BELICHICK** NEWS 8 NOTES



Bill Belichick has an NFL-best six Super Bowl championships as a head coach, joining George Halas and Curly Lambeau as the only NFL

- head coach, joining George Halas and Curly Lambeau as the only NFL coaches with six championships since the league began postseason play in 1933.
- Belichick has 329 total victories (regular season and playoffs combined), second all-time behind Don Shula (347).
- Belichick is third all-time with 298 career regular season wins, behind Don Shula (328) and George Halas (318). He needs two wins in 2023 to become the third NFL head coach with 300 career regular season wins.
- Belichick's 17 division titles are the most by a head coach in NFL history. Andy Reid, Don Shula and Tom Landry are tied for second with 13.
- Belichick owns the NFL record with 17 seasons of 11 wins in the regular season. Andy Reid is second with 14.
- Belichick has the NFL record with 13 seasons with 12 regular season victories. Andy Reid is second with nine.

BELICHICK BY THE NUMBERS

49[™] COACHING SEASON | 49[™] NFL SEASON 24[™] SEASON AS PATRIOTS HEAD COACH 29[™] HEAD COACHING SEASON

SUPER BOWL WINS (8):

'86 | '90 | '01 | '03 | '04 | '14 | '16 | '18

CONFERENCE TITLES (12): '86 | '90 | '96 | '01 | '03 | '04 | '07 | '11 | '14 | '16 | '17 | '18

DIVISION TITLES (24):

75 | 78 | 86 | 89 | 90 | 96 | 98 | 01 | 33 | 04 | 05 06 | 07 | 09 | 10 | 11 | 12 | 13 | 14 | 15 | 16 | 17 | 18 | 19

> CAREER RECORD: **329-166 (.665)** REGULAR SEASON: **298-153 (.661)** POSTSEASON: **31-13 (.705)** PATRIOTS RECORD: **292-121 (.707)**

Bill Belichick is the only head coach in NFL history to win six Super Bowl titles. He won more games overall (141) during a 10-year stretch (2010-19) than any other coach in NFL history. In 2007, Belichick led the Patriots to the fourth undefeated and untied regular season in NFL history and the only one since the NFL established a 16-game schedule in 1978. His 49 consecutive years as an NFL coach are most in NFL history. The only other NFL coaches with at least 40 consecutive NFL coaching seasons are Dick LeBeau (45) and Tom Moore (41).



BELICHICK POINTS OF INTEREST

- Belichick is in his 23rd season as the head coach of the New England Patriots to tie Chuck Noll (23 with Pittsburgh) and Steve Owen (23 with N.Y. Giants) for the fourth-longest tenure with one team as a head coach.
- Belichick is the only head coach in NFL history with seven seasons of 13-plus wins. George Seifert is second with four 13-win seasons.
- Belichick has five 14-win seasons. George Seifert is second with three.
- Belichick has led his teams to 19 postseason berths as a head coach, tied with Don Shula for the most among NFL head coaches all-time.
- The 2023 season is Belichick's 49th consecutive NFL season as a coach, the most consecutive coaching seasons in NFL history.
- Belichick is second with 262 regular season wins with one team (Patriots), behind George Halas (318). He is the fourth coach with at least 250 career regular season wins with one team.

BILL **BELICHICK** NEWS 8 NOTES

ACCOMPLISHMENTS

- Belichick (495 games) coached in his 455th game on Dec. 6, 2020 at the L.A. Chargers, moving past Tom Landry for the third-most games coached, behind Don Shula (526) and the George Halas (506).
- Belichick has 21 winning seasons as a head coach, behind George Halas (34) and Don Shula (27) and Curly Lambeau (27).
- Belichick finished his 28th season as a head coach in 2022, the fifthmost seasons as a head coach, behind George Halas (40), Don Shula (33), Curly Lambeau (33) and Tom Landry (29).

THE SECOND HIGHEST WINNING PCT.

Bill Belichick's 329 career wins and .665 career winning percentage as a head coach are the second-most in NFL history.

TOP WINNING PERCENTAGE AMONG HEAD COACHES WITH AT LEAST 160 WINS (INCL. POSTSEASON)

THIT AT LEAST 100 MIND (INCL.) OSTOLADON)						
Head Coach	Team(s)	Years	W	L	T	Pct.
George Halas	Chicago	1920-29, 33-41,	324	151	31	.682
		46-55, 58-67				
Bill Belichick	CLE/NE	1991-95, 2000-2	3 329	166	0	.665
Don Shula	BLT/MIA	1963-95	347	173	6	.666
Andy Reid	PHI/KC	1999-23	269	155	1	.634
	orcontago col	aulated using aurrent		~~ ~~	tin	a a tio

NOTE: Winning percentage calculated using current NFL rules, counting a tie as a half-win, half-loss.

MOVING ON UP

Bill Belichick is second with 329 career wins, 18 games behind Don Shula (347).

MOST WINS BY NFL COACHES (INCL. POSTSEASON)

					,
Head Coach	Team(s)	Years	W	L	T
Don Shula	BLT/MIA	1963-95	347	173	6
Bill Belichick	CLE/NE	1991-95, 2000-23	329	166	0
George Halas	Chicago	1920-29, 33-41,	324	151	31
		46-55, 58-67			
Tom Landry	Dallas	1960-88	270	178	6
Andy Reid	PHI/KC	1999-2023	269	155	1
Curly Lambeau	GB/CHI/WAS	1921-53	229	134	2

SUPER SUCCESS

Bill Belichick has won six Super Bowls, the most by a head coach.

MOST SUPER BOWL VICTORIES

Head Coach	Team	Titles	Seasons
Bill Belichick	New England	6	2001, 03-04, 14, 16, 18
Chuck Noll	Pittsburgh	4	1974-75, 78-79
Joe Gibbs	Washington	3	1982, 87, 91
Bill Walsh	San Francisco	3	1981, 84, 88
NOTE: Sorted by most recent championship. Super Bowls have determined			
the NFL champio	on since 1966.		

ELITE COMPANY

Bill Belichick joined George Halas and Curly Lambeau as the only coaches with six NFL championships.

HEAD COACHES WITH FOUR OR MORE NFL TITLES

Coach	NFL Titles	Championship Teams
Bill Belichick	6	New England (SB XXXVI, XXXVIII,
		XXXIX, XLIX, LI and LIII)
George Halas	6	Chicago (1921, 33, 40, 41, 46 & 63)
Curly Lambeau	6	Green Bay (1929, 30, 31, 36, 39 & 44)
Vince Lombardi	5	Green Bay (1961, 62, 65, SB & II)
Chuck Noll	4	Pittsburgh (SB IX, X, XII, XIV)

12 SUPER BOWL APPEARANCES

Super Bowl LIII was Bill Belichick's 12th career Super Bowl appearance, the most appearances by a coach who eventually became a head coach.

MOST SUPER BOWL APPEARANCES AS A HEAD COACH (INCLUDING YEARS AS AN ASSISTANT)

Bill Belichick	12 (nine as a head coach)
Dan Reeves	
Andy Reid	6 (four as a head coach)
Don Shula	
Tom Landry	
Chuck Noll	5 (four as a head coach)
Marv Levy	5 (four as a head coach)

NINE CONFERENCE TITLES ARE THE MOST IN SUPER BOWL ERA

MOST CONFERENCE CHAMPIONSHIPS BY A HEAD COACH IN SUPER BOWL ERA

HEAD COACH Bill Belichick	TEAM New England	# 9	SEASONS 2001, 2003, 2004, 2007, 2011, 2014, 2016, 2017, 2018	SUPER BOWL APPEARANCES XXXVI, XXXVIII, XXXIX, XLII, XLVI, XLIX, LI, LII, LIII
Don Shula	Baltimore/Miami	6	1968, 1971, 1972, 1973, 1982, 1984	III, VI, VII, VIII, XVII, XIX
Tom Landry	Dallas	5	1970, 1971, 1975, 1977, 1978	V, VI, X, XII, XIII
Joe Gibbs	Washington	4	1982, 1983, 1987, 1991	XVII, XVIII, XXII, XXVI
Bud Grant	Minnesota	4	1969, 1973, 1974, 1976	IV, VII, IX, XI
Marv Levy	Buffalo	4	1990, 1991, 1992, 1993	XXV, XXVI, XXVII, XXVIII
Chuck Noll	Pittsburgh	4	1974, 1975, 1978, 1979	IX, X, XIII, XIV
Dan Reeves	Denver/Atlanta	4	1986, 1987, 1989, 1998	XXI, XXII, XXIV, XXIII
Andy Reid	Philadelphia/Kansas City	4	2004, 2019, 2020, 2022	XXXIX, LIV, LV, LVII

BILL **BELICHICK** NEWS 8 NOTES

POSTSEASON COACHING MARK

Bill Belichick coached in his NFL-record 37th postseason game in the 2017 AFC Divisional Playoff against Tennessee, moving past Tom Landry and Don Shula for the most in NFL history. He has now coached in 44 postseason games.

MOST POSTSEASON GAMES AS A HEAD COACH

Head Coach	Team(s)	Games
Bill Belichick	Cleveland/New England	
Andy Reid	Philadelphia/Kansas City	
Tom Landry	Dallas	
Don Shula	Baltimore/Miami	
Chuck Noll	Pittsburgh	
Mike Holmgren	Green Bay/Seattle	24
Joe Gibbs	Washington	24

13 CONFERENCE CHAMPIONSHIP GAME APPEARANCES

Coach Belichick reached his 13th conference championship game as a head coach in 2018, extending his record for the most since the 1970 merger.

MOST CONFERENCE CHAMPIONSHIP GAMES AS A HEAD COACH

Hea	d Coach	Conference Championship Games
Bill B	Belichick	
Tom	Landry	
And	/ Reid	
Don	Shula	7
Chu	k Noll	7
Johr	Madden	
Bill (Cowher	

MOST POSTSEASON WINS

Coach Belichick earned his NFL-record 21st postseason victory after the Patriots defeated the Indianapolis Colts in the 2014 AFC Championship Game. He now has 31 career postseason victories.

MOST PLAYOFF WINS BY AN NFL HEAD COACH

Coach	Team(s)	Wins
Bill Belichick	CLE/NE	31
Andy Reid	KC/PHI	22
Tom Landry	Dallas	20
Don Shula	BLT/MIA	19
Joe Gibbs	Washington	17
Chuck Noll	Pittsburgh	16

EST NFL POSTSEASON WIN PERCENTAGE (MINIMUM 10 GAMES)

Head Coach	Team	W	L	PCT.
Vince Lombardi	GB/WAS	9	1	.900
Tom Flores	Oakland	8	3	.727
Bill Walsh	San Francisco	10	4	.714
Joe Gibbs	Washington	17	7	.708
Bill Belichick	CLE/NE	31	13	.705
Sean McVay	L.A. Rams	7	3	.700
Jimmy Johnson	DAL/MIA	9	4	.692

DIVISION TITLES RECORD

Coach Belichick 17 division titles are the most by a head coach in NFL history. Andy Reid, Don Shula and Tom Landry are second with 13 titles.

POSTSEASON BERTHS

Bill Belichick has led his teams to 19 postseason berths, tied for first all-time among NFL head coaches.

NFL HEAD COACHES WITH THE MOST POSTSEASON BERTHS

Head Coach	Postseason Appearances
Bill Belichick	
Don Shula	
Tom Landry	
Andy Reid	

MOST CONSECUTIVE DIVISION TITLES

Coach Belichick is the first NFL coach to lead his team to 11 consecutive division titles, after claiming the AFC East crown in 2019. Andy Reid (2016-22) has led his team to seven straight titles.

NFL COACHES WITH THE MOST CONSECUTIVE DIVISION TITLES

Head Coach	Team	Consec. Div. Titles
Bill Belichick	New England	11 (2009-19)
Andy Reid	Kansas City	
Paul Brown	Cleveland	6 (1950-55)
Tom Landry	Dallas	6 (1966-71)
Bud Grant	Minnesota	
Chuck Noll	Pittsburgh	

CAREER MILESTONE

Coach Belichick is the third NFL head coach to reach 290 career regular season victories. His 298 regular season wins are third-most all-time.

MOST REGULAR SEASON WINS, NFL HEAD COACHES

Head Coach	Team(s)	W	L	Τ
Don Shula	BLT/MIA	328	156	6
George Halas	Chicago	318	148	31
Bill Belichick	CLE/NE	298	153	0
Tom Landry	Dallas	250	162	6
Andy Reid	PHI/KC	247	139	1
Curly Lambeau	GB/CHI/WAS	226	132	22

CLIMBING THE WINS LADDER

Belichick has 262 career regular season wins with the Patriots, the second-most regular season wins with one team among head coaches.

NFL HEAD COACHES WITH THE MOST REGULAR SEASON WINS WITH ONE TEAM

Coach	Team	W	L	Τ
George Halas	Chicago	318	148	31
Bill Belichick	New England	262	109	0
Don Shula	Miami	257	133	2
Tom Landry	Dallas	250	162	6
Curly Lambeau	Green Bay	209	104	21

3X COACH OF THE YEAR

The Associated Press named Bill Belichick the NFL's Coach of the Year in 2003, 2007 and 2010. He joined Don Shula (four-time winner) and Chuck Knox as the only three-time winners.

BILL BELICHICK NEWS 8 NOTES

PATRIOTS RENAISSANCE

Once head coach Bill Belichick implemented his coaching design on the Patriots, his approach has given him the best record of any NFL head coach since 2001 (including the postseason).

NFL COACHES RECORDS SINCE 2001 (MINIMUM 70 GAMES)

Team(s)	W	L	T	Pct.
New England	287	110	0	.723
TB/IND	101	41	0	.711
Green Bay	50	22	0	.694
San Francisco	49	22	1	.688
Pittsburgh	70	35	1	.665
	New England TB/IND Green Bay San Francisco	New England287TB/IND101Green Bay50San Francisco49	New England 287 110 TB/IND 101 41 Green Bay 50 22 San Francisco 49 22	New England 287 110 0 TB/IND 101 41 0 Green Bay 50 22 0 San Francisco 49 22 1

ABOVE THE CENTURY MARK

Bill Belichick has an overall record of 329-166, 163 games above the .500 mark. Belichick, Don Shula, George Halas and Andy Reid are the only coaches with 100 more wins than losses.

COACHES WITH 100 OR MORE WINS THAN LOSSES

Head Coach	Team(s)	W	L	T	Wins above .500
Don Shula	BLT/MIA	347	173	6	174
George Halas	Chicago	324	151	31	173
Bill Belichick	CLE/NE	329	166	0	163
Andy Reid	PHI/KC	269	155	1	114

500+ FOR 3 STRAIGHT YEARS

Coach Belichick became the first head coach in NFL history to lead his team to three straight 500-point seasons (2010-12) and four overall (2007-589, 2010-518, 2011-513 and 2012-557). St. Louis was the only other team to have done it three consecutive times (1999-526, 2000-540, 2001-503).

BILL BELICHICK'S 500-POINT SEASONS

Season	Points Scored
2007	
2010	518
2011	
2012	

TWO DECADES WITH THE PATRIOTS

The 2023 season is Bill Belichick's 24th season as head coach of the New England Patriots. He is one of seven coaches to coach one team for at least 20 years.

20 YEAR HEAD COACHES WITH ONE TEAM

Head Coach	Years with Team
George Halas	
Curly Lambeau	
Tom Landry	
Don Shula	
Bill Belichick	24 with New England
Chuck Noll	
Steve Owen	

BELICHICK HAS 21 WINNING SEASON AS A HEAD COACH

Bill Belichick secured his 21st winning season as a head coach in 2021, including his 20th winning season as the head coach of the Patriots.

WINNING SEASONS AS A HEAD COACH

Winning Seasons
34
27
27
21
20

BETTER THAN AVERAGE

Coach Belichick led the Patriots to 19 straight seasons with a winning record (2001-19), second all-time behind Tom Landry, whose Dallas Cowboys accomplished the feat 20 straight seasons.

MOST CONSECUTIVE SEASONS WITH A WINNING RECORD

Head Coach	Team	Years
Tom Landry	Dallas	
Bill Belichick	New England	
Curly Lambeau	Green Bay	14 – 1934-47
Curly Lambeau	Green Bay	12 – 1921-32
Andy Reid	Kansas City	10 - 2013-22
George Halas	Chicago	10 – 1933-42
John Madden	Oakland	10 – 1969-78

DOUBLE-DIGIT WINS

Coach Belichick led New England to 17 consecutive seasons with at least 10 wins, an NFL record.

MOST CONSECUTIVE 10-WIN SEASONS

Team	Years	Consec. Seasons w/10+ Wins
New England	2003-19	
San Francisco	1993-98	
Indianapolis	2002-10	9
Kansas City	2015-22	8
Dallas	1975-81	7

DIVISIONAL SUCCESS

HIGHEST WIN PCT. VS. DIVISION OPPONENTS (SINCE 1970 - MINIMUM 60 GAMES)

Head Coach	Team(s)	W	L	T	Win Pct.
George Allen	LAR/WAS	42	18	2	.700
Bud Grant	Minnesota	69	31	1	.688
Tom Landry	Dallas	101	46	0	.687
Mike Tomlin	Pittsburgh	64	29	1	.686
Mike McCarthy	GB/DAL	64	29	2	.684
Bill Belichick	CLE/NE	117	57	0	.672

MOST WINS VS. DIVISION OPPONENTS SINCE 1970

Head Coach	Team(s)	Wins vs. Div. Opponents
Don Shula	Miami	
Bill Belichick	CLE/NE	
Tom Landry	Dallas	
Andy Reid	PHI/KC	
Dan Reeves	DEN/NYG/	ATL95
Marty Schottenheimer.	CLE/KC/SE	D/WAS95

BELICHICK COACHES IN 400TH GAME OVERALL AS HEAD COACH OF THE PATRIOTS

Belichick is the fourth NFL head coach to reach 400 games coached with one team, joining George Halas (506 with Chicago), Tom Landry (454 with Dallas) and Don Shula (422 with Miami).

MOST GAMES COACHING WITH ONE TEAM (INCLUDING POSTSEASON)

Coach	Total Games	Team
George Halas	506	Chicago
Tom Landry	454	Dallas
Don Shula	422	Miami
Bill Belichick	413	New England



BACK TO NEW ENGLAND

 When the Patriots acquired OL Trent Brown in 2021 via trade for the second time, he became the fourth NFL player since 1980 to be traded to the same team multiple times.

PLAYERS TRADED MULTIPLE TIMES TO SAME TEAM

(SINCE 1980)					
Player	Team	Trade #1	Trade #2		
Walter White	Arizona	1980	1980		
Mark Hermann	Indianapolis	1983	1988		
Jerome Harrison	Philadelphia	2010	2011		
Trent Brown	New England	2018	2021		





1,000 YARD SEASONS

 The three-time Pro Bowler (2016, 2018 and 2019) has four 1,000yard seasons, including a career-high and NFL-leading 1,631 rushing yards as a rookie in 2016. He became the fifth rookie since the merger to lead the NFL in rushing, joining Earl Campbell, George Rogers, Eric Dickerson and Edgerrin James. In addition, he rushed for 10 or more touchdowns four times, including 15 rushing touchdowns as a rookie in 2016. In addition, he has 30 100-yard rushing games.

MOST CONSECUTIVE SEASONS W/ 8+ SCRIMMAGE TDS TO START NFL CAREER - ALL-TIME

LaDainian Tomlinson	9	(2001 – 2009)
Jim Brown	9	(1957 – 1965)
Ezekiel Elliott	7	(2016 – present)
Adrian Peterson	7	(2007 – 2013)
Emmitt Smith	7	(1990 – 1996)



MULTI-SPORT ATHLETE

The Penn State record holder for most receptions by a tight end in the school's history, believe it or not, did not receive his first recruiting letter from the Penn State football staff, but instead from the men's volleyball head coach Mark Pavlik. Gesicki, a four-year varsity starter on his high school volleyball team, credits the sport as a reason for his incredible 38 ½ inch vertical. "The entire sport, especially the position I was playing, is jumping. Every day, I was jumping up and hitting 50 to 100 balls." he shared with ESPN.



HENRY SCORES TWO LONGEST TD PASSES OF HIS CAREER

TE Hunter Henry scored on a 31-yard touchdown pass from QB Bailey Zappe in the third quarter at Cleveland on Oct. 16, 2022, and had a 37-yard touchdown from Mac Jones at Minnesota in the third quarter on Nov. 24, 2022, the longest touchdown receptions of his career. His previous best was a 30-yard touchdown pass at Jacksonville on Dec. 8, 2019, when he played for the Chargers in 2021.



WHAT TO LOOK FOR IN 2023

- QB Mac Jones is in seventh place on New England's all-time passing list with 7,114 career passing yards and needs 2,818 passing yards to move past Jim Plunkett (9,932) for sixth place on the list.
- Jones enters the 2023 season with the highest completion percentage in team history at 66.4.
- In 2022, Jones finished with a 65.2 completion percentage for his second season with a completion percentage of at least 65%. He finished his rookie season with a 67.6 completion percentage. Jones joins Justin Herbert and Joe Burrow as the only quarterbacks to have completed at least 65% of their passes in their first two seasons. Herbert and Burrow are the only quarterbacks to accomplish this feat in their first three seasons.

SECOND-BEST COMPLETION PERCENTAGE

 QB Mac Jones had a 66.5 completion percentage through his first two seasons, the second-highest in a quarterback's first two NFL seasons, behind the 68.2 completion percentage that Joe Burrow recorded in 2020 and 2021.

HIGHEST PASS COMPLETION IN FIRST TWO SEASONS

Player	Completions Percentage
Joe Burrow	68.2
Mac Jones	66.5
Deshaun Wa	atson 66.4

JONES SETS CAREER-HIGH WITH 382 YARDS PASSING

 Jones set a career-high with 382 yards passing at Minnesota on Nov. 24, 2022, for his second 300-yard game of the 2022 season. Jones previous best was 321 yards vs. Baltimore on Sept. 25, 2022. Jones finished 28-of-39 (.718) for 382 yards with two touchdowns for a passer rating of 119.8 against the Vikings.

JONES HAD TWO TOUCHDOWNS OF 30 YARDS OR MORE

Jones had two touchdown passes of more than 30 yards vs. Minnesota (11/24/22), completing a 34-yard touchdown pass to WR Nelson Agholor and a 37-yard touchdown pass to TE Hunter Henry. Overall, he had four passes of 30 or more yards against Minnesota, the most he has had in one game, besting the three he had vs. Baltimore on Sept. 25, 2022 and at Miami on Jan. 9, 2022.

CAREER-HIGH WITH .851 COMPLETION PERCENTAGE

 Jones set a career-high with a .851 completion percentage after completing 23-of-27 passes for 246 yards vs. the New York Jets (11/20/22). It is fourth highest in team history. Jones' previous best was .846 at Atlanta (23-of-26) on Nov. 18, 2021.

HIGHEST COMPLETION PERCENTAGE IN A GAME/PATRIOTS HISTORY (MINIMUM 20 ATTEMPTS)

- .885 Tom Brady vs. Jacksonville, Dec. 27, 2009 (26-23)
- .857 Tom Brady vs. Chicago, Oct. 26, 2014 (35-30)
- .853 Tom Brady vs. Tennessee, Oct. 18, 2009 (34-29)
- .851
 Mac Jones vs. N.Y. Jets, Nov. 20, 2022 (27-23)

 .846
 Mac Jones at Atlanta, Nov. 18, 2021 (26-22)
- .646 Mac Jones at Atlanta, Nov. 16, 2021 (26-22)



MAKING A DIFFERENCE

Ty Montgomery II is making an impact on current individuals aging out of the foster care system, a cause that is close to his heart. "Those who have been in the foster care system will always hold a special place in my heart," Montgomery said. "I know the love they need. I saw it firsthand as my mom raised 17 foster youth alongside me." Montgomery sent 11 young adults aging out of the foster care system to Israel to be a part of a 10-day Jerusalem Encounter tour in the spring. His own charity, My 10 Percent, that Montgomery established in 2018, raised funds to help cover the expenses of the trip. He hopes to continue this initiative in the future and make this an annual event.



THE STORY BEHIND THE NUMBER

Juju Smith-Schuster wears No. 7 for more than just luck. "It kind of represents a lot of things, my mom's favorite number is seven," Smith-Schuster said. "She had seven kids, lucky No. 7, one of my favorite football players in soccer wears No. 7, Vinicius Jr., year seven [in the NFL]. So, it was kind of a number that I picked that represented a lot of things." The number has additional meaning in the 2023 season for the wide receiver with it being his seventh year in the league.



WHAT TO LOOK FOR IN 2023

- RB Rhamondre Stevenson recorded his first 1,000-yard rushing season with a career-high 1,040 rushing yards in 2022. He can become the third New England player with back-to-back 1,000-yard rushing seasons in 2023, joining Curtis Martin (1,487 in 1995, 1,152 in 1996 and 1,160 in 1997) and Jim Nance (1,458 in 1966 and 1,216 in 1967).
- Stevenson became the ninth New England running back to lead the team in receptions after finishing with 69 in 2022. He can become the first New England running back to lead the team in two consecutive seasons in 2023.

RHAMONDRE REACHES 1,000 YARDS RUSHING

• Stevenson finished the 2022 season with 1,040 rushing yards, his first career 1,000-yard season and the 17th 1,000-yard season in New England history.

PATRIOTS WITH 1,000 YARDS RUSHING IN A SEASON (LISTED CHRONOLOGICALLY)

Player	Yards	Year
Rhamondre Stevenson	1,040	2022
LeGarrette Blount	1,161	2016
Stevan Ridley	1,263	2012
BenJarvus Green-Ellis	1,008	2010
Corey Dillon	1,635	2004
Antowain Smith	1,157	2001
Robert Edwards	1,115	1998
Curtis Martin	1,160	1997
Curtis Martin	1,152	1996
Curtis Martin	1,487	1995
Leonard Russell	1,088	1993
John Stephens	1,168	1988
Craig James	1,227	1985
Tony Collins	1,049	1983
Sam Cunningham	1,015	1977
Jim Nance	1,216	1967
Jim Nance	1,458	1966



• Stevenson finished the 2022 season with a team-leading 69 receptions, the fourth-most by a running back in team history. It is the ninth time in team history that a running back has led the team in receptions in a season.

MOST RECEPTIONS IN A SEASON BY A PATRIOTS RUNNING BACK

<u>Player</u>	Year	Receptions
James White	2018	87
Tony Collins	1986	77
James White	2019	72
Rhamondre Stevenson	2022	69
Leroy Thompson	1994	65

PATRIOTS RUNNING BACKS WHO LED THE TEAM IN RECEPTIONS

2022 - Rhamondre Stevenson with 69 receptions

- 2018 James White with 87 receptions
- 1988 Reggie Dupard with 34 receptions
- 1987 Tony Collins with 44 receptions
- 1985 Tony Collins with 52 receptions
- 1977 Sam Cunningham with 42 receptions
- 1976 Andy Johnson with 29 receptions
- 1974 Mack Herron with 38 receptions
- 1969 Carl Garrett with 29 receptions

MOST RECEPTIONS BY AN NFL RUNNING BACK IN 2022

<u>Player</u>	Receptions
Austin Ekeler	107
Christian McCaffrey	85
Leonard Fournette	73
Rhamondre Steven	son 69

MOST RECEIVING YARDS BY A RUNNING BACK IN 2022

Player	Receiving	Yaras	
Christian McCaffre	ey 🛛	741	
Austin Ekeler		722	
Leonard Fournette	e	523	
Jerick McKinnon		512	
Alvin Kamara		490	
Joe Mixon		441	
Rhamondre Steve	enson	421	
Josh Jacobs		400	

DEDICATION TO HIS GOALS

While in high school, Stevenson started gaining attention for the impressive stats he posted as a junior. Unfortunately, due to his grades, Stevenson was academically ineligible to receive a football scholarship despite being recruited. Following his senior year of high school, Stevenson took a year off from football and worked part-time jobs at Wal-Mart and Jimmy John's. But after a year away, he decided to follow a group of his friends and enroll in Cerritos Community College. During his time at Cerritos, he shared a two-bedroom apartment with up to six other guys at times and rode his bicycle 20 min utes to and from practice every day. After putting up monster stats in his second season at Cerritos, he committed to Oklahoma. Oklahoma led him to the 2021 NFL Draft where in the fourth round on the third day the Patriots selected Stevenson. In addition, he worked on his academics and made the Dean's List while at Oklahoma.

STEVENSON RECORDS FIRST RECEIVING TOUCHDOWN

• Stevenson had his first career touchdown reception on a 3-yard pass from

QB Mac Jones in the second quarter vs. Indianapolis on Nov. 6 2022.

CAREER HIGHS IN RECEPTIONS AND RECEIVING YARDS

 Stevenson set career highs in receptions and receiving yards after finishing with nine receptions for 76 yards at Minnesota on Nov. 24, 2022. His previous high in receptions was eight vs. Chicago on Oct. 24, 2022, and his previous high in receiving yards was 72 yards on Oct. 30, 2022, at the New York Jets.

STEVENSON HAS CAREER LONG RUNS

Stevenson had a career-long 49-yard run in the first quarter vs. Detroit on Oct. 9, 2022. His previous long was a 21-yard run on Nov. 18, 2021 at Atlanta. It is the longest run by a Patriots running back since RB Damien Harris scored on a 64-yard run at Buffalo on Dec. 6, 2021. Stevenson broke free for a 31-yard touchdown run at Cleveland on Oct. 16, 2022, and a 35-yard run at the New York Jets on Oct. 30, 2022.

STEVENSON HAS FOURTH CAREER 100-YARD GAME

 Stevenson had a career-high 172 yards rushing at Las Vegas on Dec. 18, 2022. It was his second 100-yard game of the year and fourth overall. He had 161 yards rushing vs. Detroit on Oct. 9, 2022. It is the 14th time in franchise history that a Patriots player has rushed for 160 yards or more.

STEVENSON RECORDS FOURTH CAREER GAME WITH A 6.0-YARD AVERAGE PER CARRY

 Stevenson finished with 19 rushing attempts for 172 yards for a 9.1yard average at Las Vegas on Dec. 18, 2022. It is the fourth time in his career and third time in 2022 he finished with a 6.0-yard average or better.

MOST TOUCHES

Stevenson had 27 overall offensive touches with 25 rushing attempts and two receptions vs. Detroit (Oct. 9, 2022). It is the most offensive touches since RB Dion Lewis had 32 offensive touches with 26 rushing attempts and six receptions on Dec. 31, 2017, vs. the New York Jets.







STRANGE FACEMASK

2022 first-round draft pick OL Cole Strange started wearing the vertical bar facemask his senior season at Chattanooga. The idea started when the veteran offensive line group, who had been together for four years, wanted to do something different to finish out their final season playing alongside each other. They decided to all wear the same facemask and landed on the vertical bar. Strange brought the bar with him to the NFL and is one of only three NFL regulars to sport the vertical bar in their facemask.

THORNTON SCORES FIRST NFL TOUCHDOWN



2022 second-round draft pick WR Tyguan Thornton scored his first NFL touchdown on a 2-yard pass from QB Bailey Zappe in the third quarter at Cleveland on Oct. 16, 2022.

THORNTON SCORES SECOND TOUCHDOWN OF THE DAY ON A 19-YARD RUN

Thornton scored his second touchdown of the day on a 19-yard touchdown run in the fourth quarter at Cleveland on Oct. 16. He is the sixth Patriots wide receiver to score on a touchdown run and first since Cordarrelle Patterson in 2018. Thornton is the first Patriots wide receiver with a rushing touchdown and a receiving touchdown in the same game since David Patten at Indianapolis on Oct. 21, 2001.

RUSHING TOUCHDOWNS BY A PATRIOTS RECEIVER

(REGULAR SEASON)

Tyquan Thornton 19-vard run at Cleveland on Oct. 16, 2022 Cordarrelle Patterson

5-yard touchdown run vs. Green Bay on Nov. 4, 2018 David Patten

29-yard touchdown run at Indianapolis on Oct. 21, 2001 Irving Fryar

8-yard touchdown run at Seattle on Nov. 17, 1985 **Darryl Stingley**

34-yard touchdown run vs. Kansas City on Sept. 18, 1977 **Darryl Stingley**

23-yard touchdown run vs. Baltimore on Oct. 6, 1974 (Postseason)

Deion Branch

23-yard touchdown run in AFC Championship at Pittsburgh Jan. 23, 2005



FROM HOUSTON BAPTIST. TO WESTERN KENTUCKY. **TO NEW ENGLAND**

2022 fourth-round draft pick QB Bailey Zappe played his first four college seasons at Houston Baptist before playing at Western Kentucky in 2021. While at Western Kentucky, Zappe set new all-time single season FBS records with 5,987 yards and 62 touchdown passes, breaking the record held by Texas Tech's B.J. Symons (5,833 in 2013) and Joe Burrow (60 touchdown passes in 2019).

BAILEY ZAPPE THROWS FOR OVER 300 YARDS

Zappe made his second straight start of the season at Cleveland on Oct. 16, 2022, and finished 24-of-34 for 309 yards with two touchdown passes en route to a 38-15 victory. He became the first Patriots rookie quarterback to win in his first home and first road game after starting in the 29-0 victory at home against Detroit on Oct. 9. Zappe had a passer rating of 118.4 against the Browns. He is the first rookie quarterback to win and record a 100-plus passer rating in his first two starts since Sonny Jurgensen in 1957. Zappe had a passer rating of 100 in his first start against the Lions.





PRO FOOTBALL HALL OF FAMER RICHARD SEYMOUR SEES GREATNESS AHEAD FOR CHRISTIAN BARMORE

- For a defensive lineman, if Patriots and Pro Football Hall of Famer Richard Seymour is in your corner, there are few better compliments or endorsements.
- "I think he has a ton of ability, natural ability, and he plays hard," Seymour told the Boston Herald. "I think he's going to be a problem for (opposing teams) for a long time to come. Hopefully he stays healthy and continues on the path he's on. I think he has a really bright future."



SECOND-MOST QUARTERBACK PRESSURES

 Barmore posted the second-most quarterback pressures for a first-year defensive tackle since 2006, according to Pro Football Focus. His 48 pressures in 2021 were two more than Aaron Donald had during his rookie season.



2022 ACCOMPLISHMENTS

 LB Ja'Whaun Bentley set a single-season career-high with 122 tackles in 2022. He surpassed his previous best of 108 total tackles in 2021. He became the 13th New England player to reach at least 120 total tackles in a season and the first Patriots player to do so since Jerod Mayo had 147 total tackles in 2012.



Ja'Whaun and his family were homeless starting his freshman year of high school, living with one set of grandparents, then the other, then an aunt. Ja'Whaun and his brother slept on couches and floors at times over the course of several years. Once Ja'Whaun entered the NFL, he was able to secure permanent housing for his family.



WHAT TO LOOK FOR IN 2023

DB Kyle Dugger scored three touchdowns in 2022 with two interceptions and a fumble returned for touchdowns. He needs one more defensive touchdown to tie Willie McGinest and Tedy Bruschi for the second-most defensive touchdowns in team history with four. Ty Law has the most defensive touchdowns with six.

MOST DEFENSIVE TOUCHDOWNS IN A CAREER FOR THE PATRIOTS

Player Touchdo	wns
Ty Law	6
Willie McGinest	4
Tedy Bruschi	4
Kyle Dugger	3
Ty Law	3
Asanti Samuel	3

PATRIOTS PLAYERS WITH AT LEAST TWO DEFENSIVE TOUCHDOWNS IN A SEASON

Year	Player Touchdo	wns
2022	Kyle Dugger	3
2019	Stephon Gilmore	2
2010	Gary Guyton	2
2003	Tedy Bruschi	2
2002	Tedy Bruschi	2
2001	Ty Law	2
2001	Otis Smith	2
1996	Willie McGinest	2
1994	Ricky Reynolds	2
1992	Vincent Brown	2
1987	Ronnie Lippett	2
1976	Prentice McCray	2
1963	Bob Suci	2
1961	Don Webb	2

DUGGER PLAYS ROLE IN FOUR OF THE SEVEN DEFENSIVE TOUCHDOWNS

Dugger played a major role in four of the NFL-best seven defensive touchdowns in 2022. In addition to his pick-6 against Miami, he returned an interception 16 yards for a touchdown at Las Vegas, returned a fumble 59 yards for a touchdown vs. Detroit and forced a fumble that LB Raekwon McMillan returned 23 yards for a touchdown in the third quarter at Arizona (12/12).

DUGGER EARNS HIS DEGREE

- Dugger helped put Lenoir-Rhyne University on the map, becoming the highest-drafted athlete in the Division II football program's history.
- Three years after being selected in the second round of the 2020 NFL Draft, a diligent Dugger has worked hard to finish his degree, earning a Bachelor's degree in psychology with the Class of 2023.

DUGGER SCORES ON A 59-YARD FUMBLE RETURN

• Dugger recovered a fumble vs. Detroit (10/9/22) that was forced on a 13-yard sack by LB Matthew Judon, and returned the ball 59 yards for a touchdown in the second quarter. It is the fourth-longest fumble return in team history. It was Dugger's first career touchdown.

LONGEST FUMBLE RETURNS IN TEAM HISTORY

Player	Game	Fumble Return
Shea McClellin	at Miami (Jan. 1, 2017)	69-yard return
Richard Seymou	at Buffalo (Oct. 3, 2004)	68-yard TD return
Rob Ninkovich	at San Diego (Oct. 24, 2010)	63-yard return
Kyle Dugger	vs. Detroit (Oct. 9, 2022)	59-yard TD return



A PICK-6 AND A FORCED FUMBLE IN NFL STARTING DEBUT

 Patriots 2022 fourth-round pick Jack Jones was in the starting lineup at cornerback at Green Bay on Oct. 2, 2021, in place of the injured Jalen Mills. It was Jones' first NFL start. He forced and recovered a fumble on WR Romeo Doubs in the first quarter to give the Patriots a first down at the 50-yard line. Later in the second quarter, he intercepted QB Aaron Rodgers pass and returned it 40 yards for a touchdown. It was only the second time that Rodgers has had an interception returned for a touchdown at Lambeau Field (3,511 pass attempts). Jones is the first rookie in NFL history with a forced fumble, a fumble recovered and an interception returned for a touchdown in a single game.

JACK JONES HAS SECOND STRAIGHT GAME WITH A PICK

 Jones intercepted a QB Jared Goff pass at the New England 3-yard line in the first quarter vs. Detroit (10/9/22) for his second straight game with a pick. At Green Bay, he intercepted QB Aaron Rodgers and returned it 40 yards for a touchdown. Jones is the first New England rookie with a pick in back-to-back games since 2013, when Logan Ryan and Duron Harmon each had games with back-to-back interceptions.



CAREER-HIGH WITH FOURTH INTERCEPTION

DB Jonathan Jones intercepted Miami QB Skylar Thompson (01/01/22) in the fourth quarter for his fourth interception of the season, a new single-season career-high. He had three interceptions in 2018.

JONES SCORES FIRST NFL TOUCHDOWN

 Jones picked off a pass from Indianapolis QB Sam Ehlinger (11/6/22) in the fourth quarter and returned it 17 yards for his first career touchdown.

JONES BLOCK PARTY

Jones returned an interception for a touchdown and blocked a punt vs. Indianapolis on Nov. 6, 2022. He is the fifth player to have a pick-6 and a blocked kick in the same game since 2000 and the first to have a blocked punt and a pick-6 in the same game since Patrick Chung in 2010 with the Patriots at Miami on Oct. 4, 2010.

PLAYERS WITH A PICK-6 AND A BLOCKED KICK IN THE SAME GAME (SINCE 2000)

Player	Team	Opponent
Jonathan Jones	Patriots	vs Indianapolis (Nov. 6, 2022) – Blocked Punt
Minkah Fitzpatrick	Steelers	at Cincinnati (Sept. 11, 2022) – Blocked Extra Point
Patrick Chung	Patriots	at Miami (Oct. 4, 2010) – Blocked punt and Field Goal
Julius Peppers	Panthers	at Tampa Bay (Nov. 28, 2004) – Blocked Field Goal
Chad Williams	Baltimore	at Cincinnati (Dec. 1, 2002) – Blocked Punt



WHAT TO LOOK FOR IN 2023

- LB Matthew Judon led the team with a career-high 15½ sacks in 2022 following a team-leading 12½ sacks in 2021. He can join Tony McGee (12 in 1977, 11½ in 1978 and 10½ in 1979) as the only Patriots player with three straight double-digit sack seasons.
- Judon has registered double-digit sack totals in each of his first two seasons in New England and can join Andre Tippett (3) and Tony Mc-Gee (3) as the only Patriots players with three double-digit sack totals.
- Judon has registered 28 total sacks in the last two seasons (15½ in 2022 and 12½ in 2021). He needs 16½ sacks in 2023 to match the best three-year total in New England history with 44½ sacks by Andre Tippett (18½ in 1984, 16½ in 1985 and 9½ in 1986).

2022 ACCOMPLISHMENTS

 Judon was selected to represent the New England Patriots in the 2023 NFL Pro Bowl. Judon has earned four consecutive Pro Bowl berths, including two straight with the Patriots.



- Judon led the team with a career-high 12½ sacks in 2021 and reached a career-high and 15½ sacks in 2022 to become the fourth Patriots player with back-to-back 10-plus sack totals, joining Garin Veris (10 in 1985 and 11 in 1986), Andre Tippett (18½ in 1984 and 16½ in 1985) and Tony McGee (12 in 1977, 11½ in 1978 and 10½ in 1979). Judon also joined Tippett (3), McGee (3), Veris (2) and Chandler Jones (2) as the only Patriots to register more than one double-digit sack total.
- Judon registered a sack in each of the first five games of the 2022 season. He is the first New England player to start a season with at least one sack in each of the first five games to start a season. Patriots and Pro Football Hall of Famer Andre Tippett began the 1986 season with one sack in each of the first four games.
- Pro Football Hall of Famer Andre Tippett is the only Patriots player to record more sacks in a season than Judon's 15½ in 2022, with Tippett recording 18½ in 1984 and 16½ in 1985.

WEEK 5 AFC DEFENSIVE PLAYER OF THE WEEK

- Judon was named AFC Defensive Player of the Week by the National Football League for his performance in the Patriots 29-0 shutout victory over the Detroit Lions on Oct. 9, 2022. Detroit entered the game with the top-ranked offense and was averaging 35 points per game. Judon had a 9-yard sack of QB Jared Goff in the second quarter and then forced a fumble on a 13-yard sack later in the second quarter that was returned for a 59-yard touchdown by DB Kyle Dugger.
- It is the second Player of the Week Award for Judon in his career. He earned AFC Defensive Player of the Week honors following a Week 11 performance in 2017 while with Baltimore.

11TH MULTI-SACK GAME; FIVE WITH PATS

• Judon tied a career-high with three sacks vs. Indianapolis (11/6/22), registering his third game in 2022 with at least two sacks.

JUDON'S TWO-SACK GAMES

Sacks	Opponent	Date
3	Indianapolis	11/06/2022
3	Oakland	11/25/2018
21 /2	Chicago	10/24/2022
21 / ₂	New Orleans	9/26/2021
2	Detroit	10/9/2022
2	at Houston	10/10/2021
2	at Washington	10/04/2020
2	Houston	11/17/2019
2	at Green Bay	11/19/2017
2	Chicago	10/15/2017
2	at N.Y. Jets	10/23/2016

JUDON IS ONE OF SEVEN ACTIVE LBS WITH 60 CAREER SACKS

 Judon is one of seven active linebackers with 60 career sacks. He is also tied for third in the NFL with most sacks since 2021.

MOST SACKS AMONG ACTIVE LINEBACKERS

<u>Player</u>	Sacks
Von Miller	123.5
Justin Houston	111.5
Khalil Mack	84.5
T.J. Watt	80.5
Danielle Hunter	72.0
Matthew Judon	63.5
Joey Bosa	60.5

MOST SACKS IN THE NFL SINCE 2021

Player	Team
Nick Bosa	34
Myles Garrett	33
T.J. Watt	31
Matthew Judon	29
Micah Parsons	27.5

JUDON HITS THE QB

Judon ranks third in the NFL with 129 quarterback

hits since 2018. He was tied for fourth in 2022 with 28 quarterback hits.

MOST QUARTERBACK HITS SINCE 2018

Player	Team	QB Hits
T.J. Watt	Pittsburgh	154
Aaron Donald	LA Rams	130
Matthew Judon	Patriots	129
Myles Garrett	Cleveland	128
Chris Jones	Kansas City	123
Za'Darius Smith	BAL/GB/MIN	113
Nick Bosa	San Francisco	107
DeForest Buckner	Indianapolis	

REPRESENTING FAMILY

Judon wore jersey #99 during his five seasons with the Baltimore Ravens, but chose jersey #9 upon joining New England in 2021. Said Judon, "I'm one of 10 children, so I got nine siblings. Every time I go out there, I represent them. I like nine. That's one of the reasons I rock it. Ninety-nine was taken, so I chose to use the new rule and getting on it."

TEAM RECORD FOR MOST SACKS IN FIRST FIVE GAMES

Judon set a team record with 6½ sacks through the first five games in 2021. He had six sacks in the first five games of the 2022 season. The previous record was 5½ sacks by Chandler Jones in 2015 and Andre Tippett in 1984.

JUDON SETS CAREER-HIGH WITH 151/2 SACKS IN 2022

PATRIOTS 10-PLUS SACK SEASONS

Sacks	Player	Year
12	Tony McGee	1977
10	Ray Hamilton	1977
11 ½	Tony McGee	1978
101/2	Tony McGee	1979
181⁄2	Andre Tippett	1984
161⁄2	Andre Tippett	1985
10	Garin Veris	1985
11	Garin Veris	1986
12 ½	Andre Tippett	1987
11	Willie McGinest	1995
121/2	Mike Vrabel	2007
10	Tully Banta-Cain	2009
10	Mark Anderson	2011
10	Andre Carter	2011
11 ½	Chandler Jones	2013
121/2	Chandler Jones	2015
12 ½	Matthew Judon	2021
151⁄2	Matthew Judon	2022
11 ½	Josh Uche	2022



THE RISE OF THE GREEN GOBLIN

- DB Jalen Mills has embraced his nickname "The Green Goblin." The origins of the nickname started out as a joke during his rookie season with Philadelphia when he dyed his hair green. Mills is not sure whether it was a coach or the media, but the spiderman villain nickname stuck.
- Said Mills, "It just kind of came from my rookie year and then just throughout my years playing for the Eagles, my style of play. That's what I get it from. It's kind of something that I stuck with."

A NUMBER CHANGE WITH A STORY

Late in the Eagles' eventual Super Bowl-winning season, Jalen's Uncle Uhkoto lost his battle with cancer. The once-close relatives had long since drifted apart and fallen out of touch. As a result, only in the wake of Uhkoto's death did Jalen learn that his uncle – a man who otherwise shunned sports – could quote his nephew's NFL statistics chapter and verse: every pass breakup, every interception, every tackle, every game, Uhkoto was keeping track of Jalen. The discovery left him with a heavy heart.

"It kind of broke me down," Jalen revealed, "because we had grown apart. We were close at one point in time. It took that moment for me to realize, this is a man I looked up to as a younger kid, and now he was looking up to me, keeping up with sports that he didn't even care about. So, I wanted to honor him in my own quiet way."

In 2021, Mills got that opportunity. After signing his free-agent contract with New England, Jalen learned that the NFL would relax its jersey number restrictions, allowing certain positions beyond kickers, punters and quarterbacks to wear single-digits on their uniforms.

Mills, who wore 31 and 21 at times as an Eagle, chose No. 2 in New England. Almost no one ever called Uhkoto – pronounced uh-COO-too – by his full name. They preferred his shortened nickname: Two.



VERSATILITY

- "I'm one of the guys that when you ask me what position I play, I say 'defense.' I want to be able to line up everywhere, and most importantly, I want to be able to produce everywhere."
- Began his career in 2014 in San Diego focusing on special teams and was selected to his first Pro Bowl in 2018 as a special teamer. His 2018 Pro Bowl berth was the only one that Matthew Slater did not get voted to from 2011-2021.
- Started all 16 games at safety in 2020 for the Patriots and led the team in tackles with a career-high 107.



ASK AND JAHLANI RECEIVED

LB Jahlani Tavai starred in high school as a nose guard. He was undersized and did not attract the attention of many colleges. But after finding out one of the English teachers at his high school was the son of then-Hawaii coach Norm Chow, he reached out to the teacher, Cameron Chow, and asked if Cameron could tell his dad to scout his tape. Cameron followed up and passed along Jahlani's tape to his dad, and the very next day Jahlani had a scholarship offer. According to Jahlani, his football career would have been over after high school if it wasn't for this connection.



WHAT TO LOOK FOR IN 2023

LB Josh Uche had a career-high 11½ sacks in 2022 and can become the fifth Patriots player with back-to-back 10-plus sack totals, joining Matthew Judon (15½ in 2022 and 12½ in 2021), Garin Veris (10 in 1985 and 11 in 1986), Andre Tippett (18½ in 1984 and 16½ in 1985) and Tony McGee (12 in 1977, 11½ in 1978 and 10½ in 1979). Uche can join Tippett (3), Tony McGee (3), Garin Veris (2), Chandler Jones (2) and Judon (2) as the only Patriots to register more than one double-digit sack total.

LB JOSH UCHE WITH CAREER-HIGH 11 1/2 SACKS

Uche finished with a career-high 11½ sacks in 2022.

MOST SACKS UNDER BELICHICK WITH THE PATRIOTS

<u>Player</u>	Sacks
Matthew Judon (2022)	151⁄2
Matthew Judon (2021)	12 ½
Chandler Jones (2015)	12 ½
Mike Vrabel (2007)	121/2
Josh Uche (2022)	11 ½
Chandler Jones (2013)	11 ½

CAREER-HIGH THREE SACKS

Uche registered a career-high three sacks after dropping Indianapolis QB Sam Ehlinger (11/6/22) for a 2-yard loss and an 8-yard loss in the second quarter and a 1-yard sack in the third quarter. He has three career games with at least two sacks. He had his first two-sack game after registering two fourth quarter sacks at the New York Jets on Sept. 19, 2021, and also had two sacks vs. Buffalo on Dec. 1, 2022.

UCHE HAD TWO 3-SACK GAMES IN 2022

Uche had his second 3-sack game of the 2022 season at Arizona on Dec. 12. He was named AFC Defensive Player of the Week for his efforts. Uche also had three sacks at the New York Jets on Oct. 30. Andre Tippett (3 in 1985 and 3 in 1987) and Mike Vrabel (2 in 2007) are the only Patriots players with multiple 3-sack games in a season.

UCHE FOLLOWED A 2-SACK GAME WITH THREE SACKS

Uche had two sacks vs. Buffalo on Dec. 1, 2022, and followed that game with three sacks against Arizona. He is the first Patriots player since Trey Flowers in 2016 to have back-to-back games with at least two sacks. Flowers had two sacks at Buffalo (10/30) followed by two sacks vs. Seattle (11/13).



SECOND TIME TEAM CAPTAIN


• Deatrich Wise Jr. has been named a team captain for the last two seasons.

DEATRICH WISE JR. RECORDS THREE SACKS VS. BALTIMORE

- Wise had his first career three-sack game after a 3-yard sack in the first quarter, an 8-yard sack and a 1-yard sack in the second quarter vs. Baltimore on Sept. 25, 2022. His previous best was 1½ sacks, which he accomplished three times vs. Buffalo (12/24/17), vs. Houston (9/9/18) and vs. Cleveland (11/14/21).
- Wise is the fifth Patriots player to register three sacks in a half. DL Henry Thomas had three sacks in the first half at St. Louis on Dec. 13, 1998. LB Tully Banta-Cain had three sacks in the second half at Buffalo on Dec. 20, 2009, DL Jarvis Green had three sacks in the second half at Cincinnati on Oct. 1, 2006, and Josh Uche at Arizona on Dec. 12, 2022.

2022 RON BURTON COMMUNITY SERVICE AWARD WINNER

 Wise was honored with the 2022 Ron Burton Community Service Award at the Patriots Premiere last September for his dedication to serving his community. After receiving the award, Wise said, "You don't go out in the community for the gratification. You just do it because it's in your heart to do. It's an honor to win an award of this prestige and to be in the same group as everybody who's won that before and have my name with the Burton family."





PATRIOTS SPECIAL TEAMS NOTES



WHAT TO LOOK FOR IN 2023

- DB Marcus Jones scored on a 48-yard touchdown reception vs. Buffalo on Dec. 1, 2022. If he scores on offense in 2023, he will join LB Mike Vrabel (8 touchdown receptions) as the only defensive player with more than one touchdown on offense in team history. Vrabel also has the most offensive touchdowns by an NFL defensive player with 10 in the regular season.
- Jones returned a punt 84 yards for a touchdown vs. the New York Jets on Nov. 20, 2022. If he returns a kickoff for a touchdown in 2023, he will become the first New England player to return a punt and a kickoff for a touchdown. He returned 27 kickoffs for 645 yards as a rookie.
- If Jones returns a punt for a touchdown in 2023, he will join Julian Edelman (4), Troy Brown (3), Irving Fryar (3) and Mike Haynes (2) as the only Patriots players with more than one punt returned for a touchdown.
- Jones handled kickoff and punt return duties as a rookie in 2022. He will look to become the first Patriots player to ever return a kickoff for a touchdown and punt for a touchdown in the same season and the first NFL player to accomplish the feat since 2019 when Jamal Agnew did so for Detroit.
- Jones scored on offense, defense and special teams in 2022. He is the only player to score in all three phases in a single season since 1970. He is one of ten players to score on offense, defense and special teams during their NFL career.

TEN NFL PLAYERS TO SCORE ON OFFENSE, DEFENSE AND SPECIAL TEAMS IN THEIR CAREER

PLAYERS Deion Sanders George Martin Nolan Cromwell Terence Newman Bobby Humphery William White Mike Fuller Marcus Jones Chris Moore Dale Carter

JONES NAMED FIRST-TEAM ALL-PRO

 Jones, who won the 2021 Paul Hornung Award as the nation's most versatile player after returning two punts and two kickoff returns for a touchdown in college in 2021, finished second in the NFL with a 12.5yard punt return average, second in total return yards with 1,007 and seventh in kickoff return average with a 23.9 average. He was named to the Associated Press All-Pro First Team as a punt returner, the first Patriots rookie to be named All-Pro First Team

HIGHEST PUNT RETURN AVERAGE (MINIMUM OF 20 RETURNS)

Player	Punt Retu	ırn Average
Kalif Raym	iond	13.2
Marcus Jo	ones	12.5
DeAndre	Carter	11.7

MOST TOTAL RETURN YARDS IN THE NFL

Player	Total Return	Yards
Keisean Nixon		1,149
Marcus Jones		1,007
Ray-Ray McClo	ud III	955

HIGHEST KICKOFF RETURN AVERAGE (MINIMUM OF 23 RETURNS)

Player	Kickoff	Return Average
Dallas Fl	owers	31.1
Keisean	Nixon	28.8
Velus Jo	nes Jr.	27.6
Justin Ja	ckson	26.7
Kene Nw	angwu	26.3
Jerome I	Ford	24.1
Marcus .	Jones	23.9

JONES SCORES ON OFFENSE, DEFENSE AND SPECIAL TEAMS

Jones returned a third quarter interception 69 yards for a touchdown vs. Cincinnati on Dec. 24, 2022. He scored on a punt return for a touchdown, a touchdown reception and an interception returned for a touchdown to become the fourth player in NFL history to do so in a season, joining Frank Bacon (1920), Bill Dudley (1947) and Tommy Harmon (1947). Jones returned a punt 84 yards for a touchdown vs. the New York Jets on Nov. 20 and scored on a 48-yard touchdown pass vs. Buffalo on Dec. 1 in addition to the pick-6 against the Bengals. The only other player in the Super Bowl era to score a 40-plus touchdown in each of those ways in their entire career is Deion Sanders.

FIRST DB TO CATCH A TD ON OFFENSE SINCE 2000

Jones, who made his first career start on defense vs. Buffalo on Dec. 1, 2022, also lined up on offense and scored on a 48-yard touchdown pass from QB Mac Jones on his first play from scrimmage in the first quarter. Jones became the first defensive back to record a touchdown reception on offense since 2000 when S Marcus Coleman of the New York Jets caught a 45-yard touchdown pass from QB Vinny Testaverde against Buffalo on Sept. 17, 2000. Jones caught 15 passes for 137 yards with one receiving touchdown during his college career. He scored on a 47-yard touchdown pass vs. Navy on Sept. 25, 2021. Jones joins LB Mike Vrabel (six 1-yard touchdowns and four 2-yard touchdowns from Tom Brady), LB Elandon Roberts (38-yard touchdown pass from Brady vs. Miami on Dec. 29, 2019) and LB/DE John Tanner (2-yard as the only pass from QB Jim Plunkett on Nov. 24, 1974 at Baltimore) as the only New England defensive players to catch touchdowns.

FIRST PAT TO CATCH A TD ON FIRST RECEPTION SINCE 2019

Jones is the first Patriots player to catch a touchdown on his first reception since LB Elandon Roberts caught a 38-yard touchdown pass in the third quarter vs Miami on Dec. 29, 2019. Jones's 48-yard touchdown on his first offensive play is the longest by a Patriots player on his first play since WR Stephen Starring caught a 73-yard touchdown pass from Steve Grogan on his first offensive play vs. Baltimore on Sept. 4, 1983.

PATRIOTS SPECIAL TEAMS NOTES

9TH PATRIOT TO SCORE ON FIRST CAREER RECEPTION

Since 1990, DB Marcus Jones is the ninth Patriots player with a touchdown reception on his first NFL reception.

DB Marcus Jones, vs. Buffalo, Dec. 1, 2022 – 48-yd TD reception LB Elandon Roberts, vs. Miami, Dec. 29, 2019 – 38-yd TD reception TE Matt Lengel, vs. NY Jets, Dec. 24, 2016 – 18-yd TD reception WR Aaron Dobson, vs. NY Jets, Sept. 12, 2013 – 39-yd TD reception TE Rob Gronkowski, vs. Cincinnati, Sept. 12, 2010 – 1-yd TD reception OL Tom Ashworth, vs. Tampa Bay, Dec. 17, 2005 – 1-yd TD reception LB Mike Vrabel, at San Diego, Sept. 29, 2002 – 1-yd TD reception TE Lovett Purnell, vs. N.Y. Jets, Sept. 14, 1997 – 10-yd TD reception TE Mike Bartrum, at Baltimore, Oct. 6, 1996 – 1-yd reception

JONES MAKES FIRST NFL START

 Jones made his first NFL start as a defensive back in a nickel defensive alignment vs. Buffalo on Dec. 1, 2022. He finished the game with one pass defensed. He also had one special teams tackle.

JONES RETURNS PUNT 84 YARDS FOR A TOUCHDOWN

 Jones returned a fourth quarter punt 84 yards for a touchdown vs. the New York Jets on Nov. 20, 2022 with five seconds to play. It is tied with Julian Edelman (84-yard touchdown return vs. Denver on Nov. 2, 2014) for the fifth-longest punt return in team history. Jones was the first player with a punt return for a touchdown in 2022. Jones' punt return for a touchdown is the first for the Patriots since Gunner Olszewski's 70-yard return at the LA Chargers on Dec. 6, 2020.

LAST MINUTE GAME WINNER

- Jones is the sixth player in the NFL to record a game-winning punt-return for a touchdown in the final two minutes of regulation or in overtime since 1970, joining Patrick Peterson (Nov. 6, 2011), DeSean Jackson (Dec. 19, 2010), Brian Westbrook (Oct. 19, 2003), Tamarick Vanover (Oct 9, 1995) and Walter Stanley (Nov. 27, 1986).
- Jones' punt return for a touchdown with five seconds remaining vs. the New York Jets (11/20) marked the second-latest game-winning punt return for a touchdown in regulation since 1970, trailing only DeSean Jackson (no time remaining on Dec. 19, 2010) who returned a punt 65-yards for a touchdown in Philadelphia's win at the New York Giants.

JONES' 84-YARD PUNT RETURN IS SECOND LONGEST GO-AHEAD TD IN 4TH QUARTER IN TEAM HISTORY

 Jones' 84-yard punt return for a touchdown is the second longest goahead 4th quarter touchdown in team history. The only longer return was the 91-yard missed field goal return for a touchdown by Ron Burton at Denver on Nov. 11, 1962.

WEEK 11 AFC SPECIAL TEAMS PLAYER OF THE WEEK

 Jones was named AFC Special Teams Player of the Week by the National Football League for his performance in the Patriots 10-3 victory over the New York Jets in Week 11.

JONES JOINS DEION SANDERS AS TRIPLE-THREAT

 Jones registered his first career interception in the third quarter at Arizona on Dec. 12, 2022. He had a 48-yard touchdown reception vs. Buffalo (12/1/22) and returned a punt 84 yards for a touchdown vs. the New York Jets (11/20/22). The only other NFL player with a receiving touchdown, a punt or kick returned for a touchdown and an interception in the same season is Deion Sanders in 1992.



SCHOOLER - SPECIAL TEAMS ACE

 Rookie Brenden Schooler recovered his second fumble on the punt return team when he recovered a muffed punt return by WR Chester Rogers in the fourth quarter at Cleveland (10/16/22). Schooler also recovered a muffed punt at Pittsburgh (9/18/22). Schooler had a team-leading 14 special teams tackles in 2022, including 11 solo special teams tackles.



WHAT TO LOOK FOR IN 2023

- Matthew Slater has earned an NFL record 10 special teams Pro Bowl invitations and will look to add to that in 2023. His 10 Pro Bowl berths with the Patriots are second to the 14 by Tom Brady.
- Slater entered his 16th season with the Patriots in 2023, tied with Steve Grogan, behind only the 20 by Tom Brady.
- Slater has played in 224 regular season games, behind the 285 by Tom Brady.
- Slater enters the 2023 season having played in 25 postseason games, tied for the ninth-most postseason games played in NFL history.
- Slater has recorded 10 or more special tackles in an NFL-leading 11 seasons since 2000.

2022 ACCOMPLISHMENTS

 Slater recorded 13 special teams tackles in 2022 for his 11th season with double-digit special teams tackles.

MOST SEASONS WITH 10 OR MORE SPECIAL TEAMS TACKLES SINCE 2000

<u>Player</u>	Seasons with 10 Special	Teams Tackles
Matthew S	Slater	11
Larry Izzo		9
Nick Bello	re	8
Justin Beth	hel	8
Gary Stills		8



NOTEWORTHY

- Slater earned his 10th Pro Bowl invitation in 2021, extending his NFL record for most Pro Bowl selections as a special teamer. Slater has the second-most Pro Bowl selections as a Patriot with 10. Tom Brady holds the franchise record with 14. Slater is one of two active players to be selected to 10 Pro Bowls, joining Aaron Rodgers (10).
- Slater is in his 16th season in 2023, tied with Steve Grogan for second, behind only the 20 by Tom Brady.
- Slater has played in 111 games at Gillette Stadium, the second-most games played at Gillette as a member of the Patriots, behind Tom Brady (134).
- Slater has played in 25 postseason games, tied for the ninth-most postseason games played in NFL history.

REGARDED HIGHLY BY HEAD COACH BILL BELICHICK

• ESPN Patriots beat writer Mike Reiss reported Bill Belichick complimenting Slater on being one of the best on special teams. "[He] will go up there, in the kicking game, with [Tom] Brady on offense and [Lawrence] Taylor on defense. So I feel very, very fortunate to have the opportunity to coach all the players, but I'd say those three in particular."

SLATER RANKS SECOND IN GAMES PLAYED

 Slater has played in 224 games with New England). He is one of six Patriots players to reach 200 regular season games.

MOST REGULAR SEASON GAMES PLAYED

Tom Brady
Matthew Slater
Bruce Armstrong
Julius Adams
Devin McCourty
Stephen Gostkowski

 Slater is one of four Patriots players to play in 100 career regular season games at Gillette Stadium.

MOST REGULAR SEASON GILLETTE STADIUM GAMES

FLATED F	
134	Tom Brady
111	Matthew Slater
102	Devin McCourty
102	Stephen Gostkowski

LIKE FATHER LIKE SON

• Slater is one of 10 sons of Hall of Fame members to be drafted in NFL history.

HALL OF FAME FATHERS WITH SONS DRAFTED IN THE NFL

Jackie Slater (class of 2001) – son, Matthew Slater (NE) Bobby Bell (class of 1983) – son, Bobby Bell (NYJ) Tony Dorsett (class of 1994) – son, Anthony Dorsett (HOU) Bob Griese (class of 1990) – son, Brian Griese (DEN) Russ Grimm (class of 2010) – son, Cody Grimm (TB) Howie Long (class of 2000) – sons Chris Long (STL) and Kyle Long (CHI) Bruce Matthews (class of 2007) – son, Jake Matthews (ATL) Don Shula (class of 1997) – son, Mike Shula (TB) Kellen Winslow (class of 1995) – son, Kellen Winslow (CLE)

ELECTED TEAM LEADER

- Slater has been named to 10 Pro Bowls for his special teams work, but perhaps more revealing of his value to New England is the fact that he was elected a captain by his teammates for the 13th straight season in 2023.
- He shared what it means to be a captain in a story published by *The Boston Globe.* "You have to be able to put others before yourself. Being a captain and leadership is about serving, and to me, that means a great deal of sacrifice – putting aside personal agendas for the greater common goal. Leadership is equated with sacrifice. I think you have to be willing to do whatever it takes for the unit to succeed. I think you need to lead by example. A lot of times, it's about what you do, not what you say."

PRO BOWL RECORD

Slater has earned 10 Pro Bowl invitations (2011-17, 19-21) as a special teams player. Steve Tasker (1987, 90-95) has the second-most with seven Pro Bowl selections. Slater is also the only special teams player to earn seven consecutive Pro Bowls, which he did from 2011-17.



ALL-STAR COMBINATION

Slater was voted to the Pro Bowl for seven straight seasons from 2011-17 and three more from 2019-21. Those 10 selections are three more than the seven that his father earned with the L.A. Rams. The Slater family's 17 combined Pro Bowls are the second-most among father-son contingents to have been voted to at least one Pro Bowl each.

MOST FATHER AND SON PRO BOWL SELECTIONS

Players	Pro Bowis
Archie (2), Peyton (14) and Eli Manning (4)	20
Jackie (7) and Matthew Slater (10)	17

SLATER'S EMERGENCE WAS SPECIAL

Bill Belichick acknowledged Matthew Slater's role as a gunner on special teams: "Matt is one of the best in the league," Belichick said. "Any time the punt return team has to double somebody, that makes it one less guy they can use somewhere else in the return. He almost always draws two guys out there unless they're in an eight-man rush. Most of the time, there's two guys out there — fourth-and-short, where they're trying to protect the box — but he draws a lot of double teams, and deservedly so. He does an outstanding job of covering punts."





SLATER'S SCORE

 During a 2007 game against Arizona State, UCLA's Matthew Slater returned a kickoff 89 yards for the final touchdown of his collegiate career. In the Patriots 16-10 win over Buffalo on Sept. 29, 2019, DB J.C. Jackson blocked a punt, which Slater returned 11 yards for his first NFL touchdown, 12 seasons after his last touchdown.

SLATER IS THE PATRIOTS ALL-TIME SPECIAL TEAMS LEADER

 Slater is the team's all-time leader in special teams tackles with 172. Since 1994, Slater is third among all NFL players, behind only Larry Izzo (205) and Keith Burns (197).

MOST REGULAR SEASON SPECIAL TEAMS TACKLES

172	Matthew Slater
143	Larry Izzo
91	Nate Ebner

SLATER EXTENDS HIS SPECIAL TEAMS LEAD

 Slater added two special teams tackles in the 2021 postseason and now has 23 total postseason special teams tackles, the most postseason special teams tackles since the statistic was tracked beginning in 1994.

PATRIOTS ALL-TIME LEADING POSTSEASON SPECIAL TEAMS TACKLES

Player	Special Teams Tackles
Matthew Slater	
Larry Izzo	17
	13
Matt Chatham	
Je'Rod Cherry	

MOST POSTSEASON SPECIAL TEAMS TACKLES IN NFL HISTORY (SINCE 1994)

Player	Special Teams Tackles
Matthew Slater	
Larry Izzo	21
Brendon Ayanbadejo	16
Mark Pike	16



PATRIOTS PLAYER FOUNDATION WORK



- The Josh Uche Foundation was created to empower and provide at-risk youth with educational advancement, resource programming, mentorship and mental health empowerment.
- Josh plans to start an annual football camp that incorporates yoga and athletic mobility to show young athletes that there's more to physical fitness than just lifting weights and running fast.
- On top of the introduction of the football camps, Josh Uche is currently in the process of developing a mental health app for athletes.



- Wise Up & Co. is a foundation started by Patriots defensive lineman Deatrich Wise Jr. and his brothers, Daniel and Solomon Wise. The brothers started the foundation to leverage their name off the field with the aim to have a positive impact on the community.
- Deatrich has been a community pillar by supporting organizations that share the same mission, to assist youth, fight hunger, and celebrate individuality. He has been involved with Big Brothers, Big Sisters and on a yearly basis, runs a Thanksgiving and Christmas drive to support those in the local Massachusetts community.
- To support the Wise Up & Co. Foundation or to find out more, scan the QR code.



 The Chauxdown Foundation empowers at-risk youth through fitness, literacy and educational programming. The foundation has helped serve and impact over 2,000 youth in the Miami, Fla. and Plaquemine, Louisiana communities. Chauxdown has impacted the community in a variety of ways, from giving children toys to play with, to making sure they have the proper school supplies to receive proper education at school.



- The Lawrence Guy Family Foundation is a 501c(3) organization that provides resources and opportunities for financially disadvantaged families. Lawrence and his wife, Andrea Guy, established the foundation in 2019 with the goal to inspire and help families to achieve their full potential.
- The Guy family hosted their 11th annual "Guy Family Thanksgiving Giveaway" event at Orchard Gardens Boys & Girls Club of Boston on Tuesday, November 16, 2021. The foundation partnered with Roche Bros. Supermarkets to provide 150 families in need with groceries for their Thanksgiving meals. Each family received a turkey, fresh vegetables, sides, and fixings.
- On Tuesday, November 23, 2021, Lawrence & Andrea Guy donated 400 turkeys and Thanksgiving dinners to the students and families of the Martin Luther King School in Dorchester, Mass.

PATRIOTS PLAYER FOUNDATION WORK



The mission of the Jonathan Jones Next Step Foundation, Inc. is to educate youth on practical life application, to encourage professional development and to empower them through education and mentorship. Established in 2019, the idea was born from Jones' love and recognition for developing youth; whether it is by way of football camps, meal distributions or fundraisers, and to pour back into them. However, he was no stranger to volunteerism; growing up, he would volunteer in the community at a local soup kitchen and became a change agent at a young age. He knew that when he became a professional football player, he would then have the vehicle and platform to give back on a larger scale.



- The Slater Family Foundation was established in 2020 by Matthew Slater and his wife Dr. Shahrzad Slater. The Foundation aims at empowering individuals, churches, schools, and community groups in all aspects of health and well-being including: spiritual, relational, medical, educational, economical, environmental and to the Glory of God.
- In addition to the Foundation, Matthew and Shahrzad have over the years supported a range of non-profit organizations including; International Justice Mission, Compassion International, Ron Burton Training Village, World Vision, the ELISHA Project, Barnabas Fund, Voice of the Martyrs and Open Doors.
- In addition to building a foundation of their own, the Slaters hope to continue to work alongside non-profits, bringing attention to multiple causes and organizations.



- The mission of TB77 Cares is To change lives of under privileged youth by providing effective means and tools that will advance their opportunities and inspire hope.
- During the offseason, Trent visited the Old Colony YMCA for their final Digital Design Class put on in partnership with Ticker and Create. TB77 Cares sponsored the event where students learned how to use the game development platform, The Unreal Engine, to design their own 2D and 3D games.
- Over 450 kids in the Auburn City Schools District face food insecurity in the summer months. Trent was asked by his former professor at Florida if he wanted to be part of the event run by the Auburn College of Human Sciences. Trent agreed to match dollar for dollar of all donations to the Summer Sustenance Project that helped kids get their proper nutrition. Kids were able to pick up a week's worth of food and snacks each week throughout the summer.



CONSECUTIVE SEASONS AT .500

The Patriots have 35 seasons in which the team has finished above .500 since the 1970 merger. New England also led the NFL with 19 consecutive winning seasons (2001-19).

MOST CONSECUTIVE SEASONS AT .500 OR BETTER

Team	Seasons	Consecutive Seasons
Dallas	1965-85	21
New England	2001-19	
Pittsburgh		19
Cleveland		

STRONG IN THE SECOND HALF

Since 2001, the Patriots have done a remarkable job of finishing the season strong, compiling an NFL-best 122-47 (.722) record in games on or after Thanksgiving.

PATRIOTS BEFORE AND AFTER THANKSGIVING SINCE 2001

Season	Pre-Thanksgiving	Post-Thanksgiving	Overall
2001	5-5 (.500)	9-0 (1.000)	14-5*
2002	6-5 (.545)	3-2 (.600)^	9-7
2003	9-2 (.818)	8-0 (1.000)	17-2*
2004	9-1 (.900)	8-1 (.889)	17-2*
2005	6-4 (.600)	5-3 (.625)	11-7*
2006	7-3 (.700)	7-2 (.778)	14-5*
2007	10-0 (1.000)	8-1 (.889)	18-1*
2008	7-4 (.636)	4-1 (.800)	11-5
2009	7-3 (.700)	3-4 (.429)	10-7*
2010	8-2 (.800)	6-1 (.857)^	14-3*
2011	7-3 (.700)	8-1 (.889)	15-4*
2012	7-3 (.700)	6-2 (.750)^	13-5*
2013	8-3 (.727)	5-2 (.714)	13-5*
2014	9-2 (.818)	6-2 (.750)	15-4*
2015	10-0 (1.000)	3-5 (.375)	13-5*
2016	8-2 (.800)	9-0 (1.000)	17-2*
2017	8-2 (.800)	7-2 (.778)	15-4*
2018	7-3 (.700)	7-2 (.778)	14-5*
2019	10-1 (.909)	2-4 (.333)	12-5*
2020	4-6 (.400)	3-3 (.500)	7-9
2021	7-4 (.636)	3-4 (.429)	10-8
2022	6-4 (.600)	2-5 (.286)^	8-9
Totals	165-62 (.727)	122-47 (.722)	287-109
*-Includes playoffs Alactudes games played on Thanksgiving			

*-Includes playoffs ^Includes games played on Thanksgiving

BEST RECORDS ON OR AFTER THANKSGIVING SINCE 2001 (INCLUDING PLAYOFFS)

Team	W	L	T	Pct.
New England	122	47	0	.722
Pittsburgh	101	55	0	.647
Green Bay	100	56	0	.641
Philadelphia	94	63	0	.599
Seattle	91	66	0	.580

FORCING THE ISSUE

The Patriots lead the NFL with a plus-241 turnover margin since 1994.

NFL TURNOVER MARGIN SINCE 1994

New England	+242
Kansas City	+161
Green Bay	+134

SHARP AT GILLETTE

The Patriots not only have the second-best home record at their home stadium in the NFL since 1970, but the club also owns three 20-plus home win streaks in Gillette Stadium history: a 20-game regular season win streak from 2008-11 and two 21-game win streaks that includes the playoffs.



HIGHEST HOME WINNING PERCENTAGE SINCE 1970 (MINIMUM 25 GAMES)

Team	Stadium	W-L-T	Win Pct.
Miami	Orange Bowl	101-22-1	.819
New England	Gillette Stadium	134-36-0	.788
Minnesota	Metropolitan Stadium	64-23-1	.733
Pittsburgh	Three Rivers Stadium	169-67-0	.716
Denver	Mile High Stadium	167-66-4	.715
Pittsburgh	Acrisure Stadium	126-50-2	.713
Baltimore	MT&T Bank Stadium	142-60-0	.703
Minnesota	US Bank Stadium	39-19-0	.672

LONGEST HOME WINNING STREAK/PATRIOTS HISTORY (REGULAR SEASON ONLY)

Streak	First Win	Last Win
20	Dec. 21, 2008	Oct. 16, 2011
18	Oct. 22, 2017	Nov. 24, 2019
18	Dec. 29, 2002	Sept. 8, 2005
16	Dec. 30, 2012	Dec. 28, 2014
12	Nov. 26, 2006	Sept. 7, 2008
10	Sept. 18, 1976	Oct. 30, 1977

LONGEST HOME WINNING STREAK/NFL HISTORY (REGULAR SEASON)

Streak	Team
27	Miami (1971-74)
25	Green Bay (1995-98)
24	Denver (1996-98)
20	New England (2008-11)
20	Green Bay (1928-32)

LONGEST HOME WINNING STREAK/PATRIOTS HISTORY (REGULAR SEASON AND POSTSEASON)

(REGOLAR	SLASON AND	FUSISLASUN)
Streak	First Win	Last Wi

ou can	11134		East mill
21	Oct. 22	, 2017	.Nov. 24, 2019
21	Dec. 29,	2002	.Sept. 8, 2005

LONGEST HOME WINNING STREAK/NFL HISTORY (REGULAR SEASON AND POSTSEASON)

AR SEASON AND POSISEA:		
Streak	Team	
31	Miami (1971-74)	
29	Green Bay (1995-98)	
21	New England (2017-19)	
21	New England (2002-05)	
20	Green Bay (1929-32)	



TOP OFFENSE

The Patriots finished in the top-10 in offense for seven straight seasons (2007-13), third behind the San Francisco 49ers with 15 (1982-96) and the 11 straight by New Orleans (2006-16).

TOP-10 OFFENSE

Since the 1970 merger, the Patriots offense has finished with a top-10 ranking 23 times, including 13 times under Bill Belichick.

TOP-10 OFFENSE UNDER BILL BELICHICK			
Year	Rank	Yards per Game	
2018	5		
2017			
2016	4		
2015	6		
2013	7		
2012			
2011			
2010	8		
2009			
2008	5		
2007		411.3	
2005	7		
2004	7	411.3	

BEND DON'T BREAK

The Patriots finished first in the NFL in total defense for the first time in team history in 2019 and first in points allowed for the third time in team history.

Year	EFENSIVE RANKIN Avg. Points Allowed	Avg. Yds Allowed
	20.4.(11)	
2021		
2020		
2019		
2018		
2017		
2016		
	21.1 (10)	
	20.7 (9ť)	
		· · ·
		()

HISTORIC SCORING CLIP

The Patriots had a historic scoring output over a three-game span in October and November 2014. New England tied a team record by scoring 40 or more points in three consecutive games from Oct. 26 to Nov. 16. The Patriots also scored 40 or more in three straight games in 2007. The Patriots have scored 40 or more points 71 times in team history, including 44 times since Bill Belichick became head coach in 2000, and 28 times since 2010.

MOST CONSECUTIVE GAMES WITH 40+ POINTS IN PATRIOTS HISTORY

Gm	Year	Game 1	Game 2	Game 3
3	2014	10/26/14 (51-23 v. CHI)	11/02/14 (43-21 v. DEN)	11/16/14 (42-20 @ IND)
3	2007	10/14/07 (48-27 @ DAL)	10/21/07 (49-28 @ MIA)	10/28/07 (52-7 v. WAS)
2	1962	09/21/62 (41-16 v. DEN)	10/06/62 (43-14 @ NYT)	
2	2002	09/15/02 (44-7 @ NYJ)	09/22/02 (41-38 v. KC)	
2	2008	12/14/08 (49-26 @ OAK)	12/21/08 (47-7 v. ARZ)	
2	2010	11/25/10 (45-24 @ DET)	12/06/10 (45-3 v. NYJ)	
2	2012	11/18/12 (59-24 v. IND)	11/22/12 (49-19 @ NYJ)	
2	2015	09/20/15 (40-32 @ BUF)	09/27/15 (51-17 vs. JACK)	

SCORING FLURRY

The Patriots scored three touchdowns in a 57-second span during the final two minutes of the first half against Chicago on Oct. 26, 2014, turning a 17-7 lead into a 38-7 cushion. It was the fastest three-touchdown flurry in the NFL since the Patriots had three touchdowns in 52 seconds against the New York Jets on Nov. 22, 2012. The Patriots are one of three teams to score three touchdowns in under a minute since the 1970 merger, and are the only team to have achieved the feat twice.

NFL TEAMS TO SCORE THREE TDS IN LESS THAN ONE MINUTE

Team	Opponent	Date
New England	Chicago	10/26/14
New England	N.Y. Jets	11/22/12
Seattle	Minnesota	09/29/02
Atlanta	Carolina	10/04/98

COMEBACKS FOR THE AGES

The Patriots have staged two historic come-from-behind victories over the past several seasons:

Bill Belichick coached the Patriots back from a 25-point deficit to win Super Bowl LI. A comeback of that magnitude is extremely rare. There had been 2,656 games in which a team led by 25 points or more in NFL history, including the postseason. Teams leading by 25 had recorded 2,647 wins, seven losses and two ties, a winning percentage of .997.

New England came back from a 24-point deficit to defeat the Broncos, 34-31, in overtime in a Sunday Night Football matchup on Nov. 24, 2013, marking the largest regular season comeback win in team history, after trailing 24-0 at halftime.

New England's previous best comeback win was from a 23-0 deficit to win, 38-23, vs. Seattle (09/16/84). The Patriots also came back from 22 points down to win at the New York Giants, 23-22 (12/21/96). The Patriots have come from 21 points down to win four times, most recently vs. Buffalo (01/01/12).

PATRIOTS FOOTBALL NETWORK

The Patriots Football Network (PFN) is the full portfolio of media offerings from the six-time Super Bowl Champion New England Patriots. PFN provides Patriots content produced both in-house and with media partners spanning print, television, radio and the Internet.

PATRIOTS ALL ACCESS

The Emmy Award-winning "Patriots All-Access" airs weekly throughout the season on WBZ-TV Channel 4 in Boston and regional affiliates throughout New England. "Patriots All-Access" features exclusive behind-the-scenes access and in-depth weekly features on Patriots players and personnel. Hosted by WBZ's Steve Burton, the show features weekly sit-downs with Bill Belichick, including the popular "Belestrator" segment where the coach breaks down upcoming opponents with Scott Zolak. T "Patriots All-Access" airs Fridays from 7-8 p.m. on WBZ-TV and Sunday from 9-10 a.m. on myTV38 in Boston. Check local listings for airtime.

PATRIOTS THIS WEEK

Insider information. Passionate debate. Timely analysis. That's what "Patriots This Week" delivers. The show is hosted by Bob Socci and features former Patriots QB Scott Zolak and Levin Reid for this fast-paced, half-hour of football talk.

PATRIOTS.COM

NEWS

The team's official website offers all the Patriots news and transactions as well as exclusive video, audio, photos and features.

VIDEO

The Patriots offer video ready for any device with a screen. Live video includes every Bill Belichick and Mac Jones press conference, the Dunkin Pregame Show and the Postgame Show presented by Cyberseason, along with other events such as special episodes of Patriots All Access and the Patriots Hall of Fame induction ceremony. On demand video ranges from daily news updates, special features, player interviews, game highlights, podcasts and Patriots Cheerleaders. Video offerings also include exclusive content such as postgame locker room celebrations and the "Belichick Breakdown" where Coach gives his unique insight into opponents and plays.

AUDIO

Live, original radio shows and on demand podcasts produced from the studios at Gillette Stadium are available on Patriots.com, the Patriots app, and most of the popular podcast platforms. The lineup includes "Patriots Unfiltered," the team's flagship show featuring the content producers from Patriots.com. Other live shows include "Catch-22" with Evan Lazar and Alex Barth and "Patriots Playbook" with John Rooke. The Patriots podcast offerings include the above shows as well as "Pats From the Past", where Patriots Senior Editor, Paul Perillo and Senior Executive Producer Matt Smith, sit down for extended conversations with former Patriots. The show's long format and Perillo and Smith's combined 40-plus years of experience with the team make for great interviews with fan favorites over the decades. Additional audio and podcast content includes video conferences and conference calls, player interviews, Training Campcast, Patriots Prospect Reports and special live NFL Draft shows. Check Patriots.com for in-season and offseason schedules.

PHOTOS

The Patriots in-house photographers produce the largest selection of Patriots game action and behind-the-scenes photos in the world. Hundreds of player and cheerleader galleries will keep you clicking!

PATRIOTS SOCIAL MEDIA

Over 17 million people follow the Patriots on their various social media accounts where content is generated on a daily basis for each platform. The Patriots are active on multiple platforms including Facebook (NewEnglandPatriots), Twitter (@patriots), Instagram (@ patriots), Snapchat ('patriots'), YouTube (patriots), TikTok (@patriots), LinkedIn and Pinterest (patriots).

PATRIOTS MONDAY ON WEEI

WEEI Sports Radio broadcasts Patriots Monday each week, offering fans unique insight and analysis from Bill Belichick and Patriots players. WEEI will broadcast Patriots Monday each Monday, kicking off with The Greg Hill Morning Show at 6 a.m., followed by Andy Gresh and Christian Fauria at 10 a.m. and Adam Jones and Meghan Ottolini from 2 to 6 p.m.

PATRIOTS FRIDAY ON WEEI

WEEI broadcasts Patriots Friday each week, offering fans a look ahead at the weekend's game, match ups and rivalries. Various Patriots players will be featured on air. WEEI will broadcast Patriots Fridays each week throughout the season.

98.5 THE SPORTS HUB PATRIOTS RADIO NETWORK





FLAGSHIP STATION OF THE NEW ENGLAND PATRIOTS

98.5 The Sports Hub is the Patriots flagship station, broadcasting every Patriots game across its FM radio network and featuring broadcasting duo Bob Socci and Scott Zolak. Three hours prior to kickoff, during halftime and after the game, Marc Bertrand, Jim Murray and Chris Gasper will be serving up all the pregame news and notes, while Leroy Irvin joins Joe Murray for the postgame show, which includes live sound from the postgame press conferences.

FLAGSHIP STATION

VBZ-FM	Boston	98.5 FM

|--|

ν

WBZ-FM	Boston	98.5 FM
WAQY	Springfield	102.1 FM
WBEC	Pittsfield	1420 AM
WPKZ	Fitchburg 1280	AM/105.3 FM
WNAW	North Adams	1230 AM
WBSM	New Bedford	1420 AM
WPVQ	Greenfield	95.3 FM
WSAR	Fall River	1480 AM
WXTK	Hyannis	95.1 FM
WMRC	Milford 103.1 F	M/1490 AM
WTAG	Worcester 94.9	FM/580 AM

ΜΔΙΝΕ

WBLM	Portland	102.9 FM
WEBB	Augusta	98.5 FM
WWMJ	Bangor	92.9 FM
WOZI	Presque Isle	101.9 FM

CONNECTICUT

WTIC	Hartford	1080 AM
WINY	Putnam	1350 AM
WGCH	Greenwich14	90AM/105.5FM

Nashua	106.3 FM
North Conv	vay 103.7 FM
Hampton	102.1 FM
Portsmouth/[Dover 105.3 FM
Concord	99.1 FM
Laconia	98.3 FM
Keene	98.7 FM
Claremont	94.3, 94.5 FM/
	1230 AM
	North Conv Hampton Portsmouth/I Concord Laconia Keene

VERMONT

WCPV	Burlington	101.3 FM
WDEV	Waterbury550	AM/96.1 FM
WDVT	Rutland	94.5 FM
WINQ	Brattleboro	1490 AM

RHODE ISLAND

WPRO	Providence	630, 790 AM
WPRO	Providence	99.7 FM

NEW YORK

WHIK ROCHESTER 1280 AM	WHTK	Rochester	1280 AM
------------------------	------	-----------	---------