



# NEW ENGLAND PATRIOTS GAME RELEASE



**NEW ENGLAND PATRIOTS AT MINNESOTA VIKINGS** REGULAR SEASON WEEK 12







## **TABLE OF CONTENTS**

#### TEAM INFORMATION

Game Summary	3
Broadcast Information	3
2022 Schedule Results	3
2022 AFC East Standings	3
2022 Regular Season Statistics	4
Rosters & Depth Chart	8
Matchup Notes	15
What to Look For This Week	19
Week 11 Recap	
Projected Contributors	27

#### **INDIVIDUAL AND TEAM NOTES**

80
85
13
4
-5
9
55
60
6
68
0'



# NEW ENGLAND PATRIOTS REGULAR SEASON WEEK 12 **NEW ENGLAND PATRIOTS AT MINNESOTA VIKINGS**



#### **MEDIA SCHEDULE**

#### ALL TIMES ARE APPROXIMATE

#### **TUESDAY, NOVEMBER 22**

12:00 p.m. Bill Belichick press conference 12:35 p.m. Media access at practice 4:00 p.m. 2-3 players in media room Open locker room

#### WEDNESDAY, NOVEMBER 23

No Media Availability

#### **THURSDAY, NOVEMBER 24**

Patriots at Vikings - 8:20 p.m. ET

#### GAME SUMMARY

**NEW ENGLAND PATRIOTS (6-4) AT MINNESOTA VIKINGS (8-1)** Thursday, November 24, 2022 • U.S. Bank Stadium (66,468) • 8:20 p.m. ET

The New England Patriots will travel to Minnesota to face the Vikings in a Thanksgiving night football game in their first regular season visit to U.S. Bank Stadium. Begin-ning with the Thanksgiving game, the Patriots will play four straight prime-time games for the first time in team history. A week after Thanksgiving, the Patriots will host the Buffalo Bills on Thursday, Dec. 1. It will be the first time in team history with back-to-back Thursday games and the third time in team history playing in two Thursday games in the same season. The Patriots played twice on Thursday during the 2015 and 2017 seasons. The Patriots will then travel for their next two prime-time games with a Monday Night Football game at Arizona on Dec. 12, followed by a Sunday Night Football game at Las Vegas on Dec. 18. In 2007, the Patriots had a stretch of threestraight prime-time games. The last team to play in four straight prime-time games was the 2017 Pittsburgh Steelers.

#### **BROADCAST INFORMATION**

TELEVISION: This week's game will be broadcast by NBC and can be seen locally on NBC 10 Boston. Mike Tirco will handle play-by-play duties with Tony Dungy and Jason Garrett as the color analyst. Melissa Stark will work from the sidelines. The game will be produced by Robert Hyland and directed by Drew Esocoff.

NATIONAL RADIO: Thursday's game will be broadcast to a national audience on Westwood One. Bill Rosinski will call the game with Ryan Harris providing analysis.

LOCAL RADIO: 98.5 The Sports Hub is the flagship station for the Patriots Radio Network. A complete listing of the network's 33 stations can be found in this press release on page 70. Play-by-play broadcaster Bob Socci will call the action along with former Patriots quarterback Scott Zolak, who will provide color analysis. The games are produced by Marc Cappello.

#### PATRIOTS ON THANKSGIVING

This week's game will mark the Patriots' sixth appearance in a Thanksgiving Game.

#### PATRIOTS ON THANKSGIVING (3-2)

		111/01/11/2		_
Date	0	Opponent	Score	
11/24/19	984	Dallas	17-20 (L)	
11/23/2	000	Detroit	9-34 (L)	
11/28/2	002	Detroit	20-12 (Ŵ)	
11/25/2	010	Detroit	45-24 (W)	

11/22/2012

#### N.Y. Jets **BELICHICK ON THANKSGIVING**

Patriots head coach Bill Belichick has coached eight times on Thanksgiving: twice as an assistant coach with the Detroit Lions (1976-77), once with the Denver Broncos (1978), once with the N.Y. Giants (1982), and four times as the head coach of the New England Patriots (2000, 2002, 2010, 2012). He has a 5-3 record in those games.

49-19 (W)

#### **BELICHICK ON THANKSGIVING (5-3)**

Date	Opponent	Score	Coaching Position
1976	Buffalo	27-14 (W)	Detroit's Asst. Special Teams
1977	Chicago	14-31 (L)	Detroit's Asst. SPT/TE/WRs
1978	Detroit	14-17 (L)	Denver's Asst. SPT/Asst. to DC
1982	Detroit	13-6 (W)	NY Giants Spec. Tms/LBs
2000	Detroit	9-34 (L)	New England Head Coach
2002	Detroit	20-12 (W)	New England Head Coach
2010	Detroit	45-24 (W)	New England Head Coach
2012	N.Y. Jets	49-19 (W)	New England Head Coach

#### **WEEK 12 HIGHLIGHTS**

- **PAGE 15:** New England Patriots vs. Minnesota Vikings matchup notes
- PAGE 19: What To Look For This Week
- PAGE 25: Notes from Last Game

#### **MEDIA CONTACTS**

Stacey James, Vice President of Communications, stacevi@patriots.com, 508-326-6868 Aaron Salkin, Director of Communications, aarons@patriots.com, 508-326-6870 Stephanie Burnham, Communications Coordinator, stephanieb@patriots.com, 508-431-7773

#### **2022 PATRIOTS SCHEDULE**

REGULAR SEASO	N (6-	4)		
Sun., Sept. 11	at	Miami	7-20	L
Sun., Sept. 18	at	Pittsburgh	17-14	w
Sun., Sept. 25		Baltimore	26-37	L
Sun., Oct. 2	at	Green Bay	24-27 (OT)	L
Sun., Oct. 9		Detroit	29-0	w
Sun., Oct. 16	at	Cleveland	38-15	w
Mon., Oct. 24		Chicago	14-33	L
Sun., Oct. 30	at	N.Y. Jets	22-17	w
Sun., Nov. 6		Indianapolis	26-3	w
Sun., Nov. 13		BYE WEEK		
Sun., Nov. 20		N.Y. Jets	10-3	w
Thurs., Nov. 24	at	Minnesota	8:20 p.m.	NBC
Thurs., Dec. 1		Buffalo	8:15 p.m. Prin	ne Video
Mon., Dec. 12	at	Arizona	8:15 p.m.	ESPN
Sun., Dec. 18	at	Las Vegas	8:20 p.m.	NBC
Sat., Dec. 24		Cincinnati	1:00 p.m.	CBS
Sun., Jan. 1		Miami	1:00 p.m.	CBS
Sat./Sun., Jan. 7/8	at	Buffalo	TBD	TBD

\*Kickoff times for all Sunday games after Week 5 are subject to flex scheduling

#### **2022 AFC EAST FINAL STANDINGS**

TEAM	W	L	<b>T</b>	<b>РСТ</b> .	PF	PA
Miami Dolphins	7	3	0	.700	252	241
Buffalo Bills	7	3	0	.700	281	174
NEW ENGLAND	6	4	0	.600	213	169
New York Jets	6	4	0	.600	199	186

## **2022 OFFENSIVE STATISTICS**



	т 4				
WON 6, LOS 09/11 L 7		t Miami			65,786
		t Pitts			67,307
		altimor			65,878
		t Green			78,317
10/09 W 29		etroit	Бау		65,878
		t Cleve	land		67,431
10/24 L 14		hicago	Lana		65,878
10/30 W 22		t N.Y.	Tote		82,823
11/06 W 26		ndianap			65,878
11/20 W 10		.Y. Jet			65,878
11/20 W 10		t Minne			03,070
12/01		uffalo	3004		
12/12		t Arizo	na		
12/12		t Las V			
12/24		incinna			
01/01		iami	.UI		
01/01		t Buffa	1		
01/08	a	N.E		000	
TOTAL FIRS	DOWNE	IN . E	171	Opp.	65
Rushing	T DOWNS		64		53
Passing			95		99
Penalty			12		13
3rd Down	• Mada /A	++ /0	/130	52/1	
3rd Down		LL 43	37.7		36.9
4th Down		++	2/7	5/	
4th Down			28.6		29.4
POSSESSION		3	1:00	29:	
TOTAL NET			3176	30	
Avg. Per			317.6		02.8
Total Pla			606		15
Avg. Per	-		5.2		4.9
NET YARDS	-		1154		45
Avg. Per			115.4		14.5
Total Ru			285		56
NET YARDS			2022		83
Avg. Per			202.2		88.3
Sacked/Y		+ 28	/182	36/2	
Gross Ya				21	16
Gross Ya Att./Com	rds		2204	21 323/1	
Att./Com	rds pletions		2204 /204	323/1	80
Att./Com Completi	rds pletions on Pct.		2204 /204 69.6	323/1	80 55.7
Att./Com Completi Had Inte	rds pletions on Pct. rcepted	293	2204 /204 69.6 10	323/1	80 55.7 11
Att./Com Completi Had Inte PUNTS/AVER	rds pletions on Pct. rcepted AGE	293	2204 /204 69.6 10 4/42.6	323/1 46/	80 55.7 11 44.1
Att./Comy Completi Had Inte PUNTS/AVER NET PUNTIN	rds pletions on Pct. rcepted AGE G AVG.	293 4 4	2204 /204 69.6 10 4/42.6 4/36.2	323/1 46/	80 55.7 11 44.1 36.1
Att./Comy Completi Had Inte PUNTS/AVER NET PUNTIN PENALTIES/	rds pletions on Pct. rcepted AGE G AVG. YARDS	293 4 4	2204 69.6 10 4/42.6 4/36.2 /473	323/1 46/ 46/ 40/3	80 55.7 11 44.1 36.1 41
Att./Com Completi Had Inte PUNTS/AVER. NET PUNTIN PENALTIES/ FUMBLES/BA	rds pletions on Pct. rcepted AGE G AVG. YARDS	293 4 4	2204 /204 69.6 10 4/42.6 4/36.2 /473 13/7	323/1 46/ 46/ 40/3 16	80 55.7 11 44.1 36.1 41 /6
Att./Com Completi Had Inte PUNTS/AVER. NET PUNTIN PENALTIES/ FUMBLES/BA TOUCHDOWNS	rds pletions on Pct. rcepted AGE G AVG. YARDS	293 4 4	2204 69.6 10 4/42.6 4/36.2 //473 13/7 22	323/1 46/ 46/ 40/3 16	80 55.7 11 44.1 36.1 41 /6 17
Att./Com Completi Had Inte PUNTS/AVER NET PUNTIN PENALTIES/ FUMELES/BA TOUCHDOWNS Rushing	rds pletions on Pct. rcepted AGE G AVG. YARDS	293 4 4	2204 69.6 10 4/42.6 4/36.2 /473 13/7 22 9	323/1 46/ 46/ 40/3 16	80 55.7 11 44.1 36.1 41 /6 17 4
Att./Com Completi Had Inte PUNTS/AVER NET PUNTIN PENALTIES/ FUMBLES/BA TOUCHDOWNS Rushing Passing	rds pletions on Pct. rcepted AGE G AVG. YARDS	293 4 4	2204 69.6 10 4/42.6 4/36.2 //473 13/7 22	323/1 46/ 46/ 40/3 16	80 55.7 11 44.1 36.1 41 /6 17
Att./Com Completi Had Inte PUNTS/AVER NET PUNTIN PENALTIES/ FUMELES/BA TOUCHDOWNS Rushing	rds pletions on Pct. rcepted AGE G AVG. YARDS LL LOST	293 4 60	2204 69.6 10 4/42.6 4/36.2 /473 13/7 22 9 9 4	323/1 46/ 46/ 40/3 16	80 55.7 11 44.1 36.1 41 /6 17 4 12 1
Att./Com Completi Had Inte PUNTS/AVER NET FUNTIN PENALTIES/ FUMBLES/BA TOUCHDOWNS RUSHing Passing Returns * SCORE BY	rds pletions on Pct. rcepted AGE G AVG. YARDS LL LOST	293 4 60	2204 /204 69.6 10 4/42.6 4/42.6 4/36.2 /473 13/7 22 9 9 4 <b>Q2 Q</b>	323/1 46/ 40/3 16	80 55.7 11 44.1 36.1 41 /6 17 4 12
Att./Com Completine Had Inte PUNTS/AVER NET PUNTIN PENALTIES/ FUMBLES/BA TOUCHDOWNS Rushing Passing Returns * SCORE BY TEAM	rds pletions on Pct. rcepted AGE G AVG. YARDS LL LOST	293 4 4 60 <u>Q1</u> 15	2204 /204 69.6 10 4/42.6 4/36.2 /473 13/7 22 9 9 4 <b>Q2 Q</b> 80 6	323/1 46/ 40/3 16 23 Q4 88 50	80 55.7 11 44.1 36.1 41 /6 17 4 12 1 07 PTS 0 213
Att./Com Completi Had Inte PUNTS/AVER NET FUNTIN PENALTIES/ FUMBLES/BA TOUCHDOWNS RUSHing Passing Returns * SCORE BY	rds pletions on Pct. rcepted AGE G AVG. YARDS LL LOST PERIODS	293 4 60 <b>Q1</b>	2204 /204 69.6 10 4/42.6 4/36.2 /473 13/7 22 9 9 4 <b>Q2 Q</b> 80 6 54 4	323/1 46/ 40/3 16 23 Q4 88 50 2 44	80 55.7 11 44.1 36.1 41 /6 17 4 12 1 12 1 0 <b>07 PTS</b> 0 213 3 169
Att./Com Completi Had Inte PUNTS/AVER NET PUNTIN PENALTIES/ FUMBLES/BA TOUCHDOWNS Rushing Passing Returns * SCORE BY TEAM OPPONENTS	rds pletions on Pct. rcepted AGE G AVG. YARDS LL LOST PERIODS	293 4 60 <u>Q1</u> 15 26	2204 /204 69.6 10 4/42.6 4/42.6 /473 13/7 22 9 4 <b>Q2 Q</b> 80 6 54 4 <b>K K-PR</b>	323/1 46/ 40/3 16 3 Q4 8 50 2 44 <b>FG</b>	80 55.7 11 44.1 36.1 41 /6 17 4 12 1 07 PTS 0 213 3 169
Att./Com Completi Had Inte PUNTS/AVER NET FUNTIN PENALTIES/ FUMBLES/BA TOUCHDOWNS Rushing Passing Returns <b>* SCORE BY</b> TEAM OPPONENTS <b>* SCORING</b> Folk	rds pletions on Pct. rcepted AGE G AVG. YARDS LL LOST PERIODS PERIODS 0	293 4 4 60 <u>Q1</u> 15 26 <u>Ru-Pa-F</u> 0 0	2204 /204 69.6 10 4/42.6 4/42.6 /473 13/7 22 9 9 4 <b>Q2 Q</b> 80 6 54 4 <b>kt K-PA</b> 0 21/2	323/1 46/ 40/3 16 23 Q4 88 50 2 44	80 55.7 11 44.1 36.1 41 7 4 12 1 <b>OT PTS</b> 0 213 3 169 <b>5 S PTS</b> 0 81
Att./Com Completin Had Inte PUNTS/AVER NET FUNTIN PENALTIES/ FUMBLES/BA TOUCHDOWNS Rushing Passing Returns <b>* SCORE BY</b> TEAM OPPONENTS <b>* SCORING</b> Folk Stevenson	rds pletions on Pct. rcepted AGE G AVG. YARDS LL LOST PERIODS TD-	293 4 60 <u>Q1</u> 15 26 <u>Ro-Pa-F</u>	2204 /204 69.6 10 4/42.6 4/42.6 /473 13/7 22 9 4 <b>Q2 Q</b> 80 6 54 4 <b>K K-PR</b>	323/1 46/ 40/3 16 3 Q4 8 50 2 44 <b>FG</b>	80 55.7 11 44.1 36.1 41 /6 17 4 12 1 07 PTS 0 213 3 169 5 PTS
Att./Com Completin Had Inte PUNTS/AVER NET PUNTIN PENALTIES/ FUMBLES/BA TOUCHDOWNS Rushing Passing Returns <b>* SCORE BY</b> TEAM OPPONENTS <b>* SCORING</b> Folk Stevenson D. Harris	rds pletions on Pct. rcepted AGE G AVG. YARDS LL LOST PERIODS 0 5	293 4 4 60 <u>21</u> 15 26 <u>Ru-Pa-F</u> 0 0 4 1	2204 /204 69.6 10 4/42.6 4/42.6 4/473 13/7 22 9 9 4 <b>Q2 Q</b> 80 6 54 4 <b>K K-PR</b> 0 21/2 0	323/1 46/ 40/3 16 3 Q4 8 50 2 44 <b>FG</b>	80 55.7 11 44.1 36.1 41 /6 17 4 12 1 12 1 0 213 3 160 0 213 3 160 0 81 0 81 0 81 0 30
Att./Com Completin Had Inte PUNTS/AVER NET PUNTIN PENALTIES/ FUMBLES/BA TOUCHDOWNS Rushing Passing Returns <b>* SCORE BY</b> TEAM OPPONENTS <b>* SCORING</b> Folk Stevenson D. Harris Meyers	rds pletions on Pct. rcepted AGE G AVG. YARDS LL LOST PERIODS 0 5 3	293 4 4 60 <u>21</u> 15 26 <b>Ru-Pa-F</b> 0 0 4 1 3 0	2204 /204 69.6 10 4/42.6 4/42.6 4/436.2 /473 13/7 22 9 9 4 <b>Q2 Q</b> 80 6 54 4 <b>K-PA</b> 0 21/2 0	323/1 46/ 40/3 16 3 Q4 8 50 2 44 <b>FG</b>	80 55.7 11 44.1 36.1 41 /6 17 4 12 1 7 0 213 3 169 5 <b>PTS</b> 0 81 0 30 0 18
Att./Com Completin Had Inte PUNTS/AVER NET PUNTIN PENALTIES/ FUMBLES/BA TOUCHDOWNS Rushing Passing Returns <b>* SCORE BY</b> TEAM OPPONENTS <b>* SCORE BY</b> TEAM OPPONENTS <b>* SCORING</b> Folk Stevenson D. Harris Meyers Thornton	rds pletions on Pct. rcepted AGE G AVG. YARDS LL LOST PERIODS 0 5 3 3 2	293 4 4 60 <b>Q1</b> 15 26 <b>Ru-Pa-F</b> 0 0 4 1 3 0 4 1 3 0 0 3 1 1	2204 /204 69.6 10 4/42.6 4/42.6 4/36.2 /473 13/7 22 9 9 4 <b>Q2 Q</b> 80 6 54 4 <b>K-PA</b> 0 21/2 0 0 0	323/1 46/ 40/3 16 3 Q4 8 50 2 44 <b>FG</b>	80 55.7 11 44.1 36.1 41 /6 17 4 12 1 07 PTS 0 213 3 169 5 PTS 0 81 0 30 0 18 0 18 0 12
Att./Com Completin Had Inte PUNTS/AVER NET FUNTIN PENALTIES/ FUMBLES/BA TOUCHDOWNS Rushing Passing Returns * SCORE BY TEAM OPPONENTS * SCORING Folk Stevenson D. Harris Meyers Thornton Agholor	rds pletions on Pct. rcepted AGE G AVG. YARDS LL LOST  PERIODS  0 5 3 2 1	293 4 4 60 <b>Q1</b> 15 26 <b>Ru-Pa-F</b> 0 0 4 1 3 0 0 4 1 3 0 0 3 1 1 0 1	2204 /204 69.6 10 4/42.6 4/42.6 4/473 13/7 22 9 9 4 <b>Q2 Q</b> 80 6 54 4 <b>K FPA</b> 0 21/2 0 0 0 0	323/1 46/ 40/3 16 3 Q4 8 50 2 44 <b>FG</b>	80 55.7 11 44.1 36.1 41 7 4 12 1 <b>OT PTS</b> 0 213 3 20 5 <b>S PTS</b> 0 81 0 30 0 18 0 12 0 6
Att./Com Completi- Had Inte PUNTS/AVER. NET FUNTIN PENALTIES/ FUMBLES/BA TOUCHDOWNS Rushing Passing Returns <b>* SCORE BY</b> TEAM OPPONENTS <b>* SCORING</b> Folk Stevenson D. Harris Meyers Thornton Agholor Dugger	rds pletions on Pct. rcepted AGE G AVG. YARDS LL LOST PERIODS 0 5 3 3 2 1 1	293 4 4 60 <u>21</u> 15 26 <b>Ru-Pa-F</b> 0 0 4 1 3 0 4 1 3 0 0 3 1 1 0 1 0 0 0 0	2204 /204 69.6 10 4/42.6 4/42.6 4/473 13/7 22 9 9 4 <b>Q2 Q</b> 80 6 54 4 <b>K K</b> - <b>P</b> 0 0 0 0 1	323/1 46/ 40/3 16 3 Q4 8 50 2 44 <b>FG</b>	80 55.7 11 44.1 36.1 41 7 7 9 7 9 7 9 7 9 7 9 7 9 7 9 7 9 7 9
Att./Com Completi- Had Inte PUNTS/AVER NET FUNTIN PENALTIES/ FUMBLES/BA TOUCHDOWNS Rushing Passing Returns <b>* SCORE BY</b> TEAM OPPONENTS <b>* SCORING</b> Folk Stevenson D. Harris Meyers Thornton Agholor Dugger Henry	rds pletions on Pct. rcepted AGE G AVG. YARDS LL LOST PERIODS 0 5 3 3 2 1 1 1 1	293 4 4 60 <u>21</u> 15 26 <u>Ru-Pa-F</u> 4 1 3 0 4 1 3 0 3 1 1 0 1 0 1 0 0 0 0 1	2204 /204 69.6 10 4/42.6 4/42.6 4/473 13/7 22 9 9 4 <b>Q2</b> <b>Q2</b> <b>Q</b> <b>Q</b> <b>4</b> <b>Q2</b> <b>Q</b> <b>4</b> <b>1</b> <b>1</b> <b>1</b> <b>1</b> <b>1</b> <b>1</b> <b>1</b> <b>1</b>	323/1 46/ 40/3 16 3 Q4 8 50 2 44 <b>FG</b>	80 55.7 11 44.1 36.1 41 7 4 12 1 12 1 2 0 213 3 169 0 213 3 169 0 213 3 169 0 81 0 30 0 18 0 30 0 18 0 12 0 6 0 6 0 6
Att./Com Completin Had Inte PUNTS/AVER NET PUNTIN PENALTIES/ FUMBLES/BA TOUCHDOWNS Rushing Returns * SCORE BY TEAM OPPONENTS * SCORING Folk Stevenson D. Harris Meyers Thornton Agholor Dugger Henry Ja. Jones	rds pletions on Pct. rcepted AGE G AVG. YARDS LL LOST PERIODS 0 5 3 2 1 1 1 1 1	293 4 4 60 <b>20</b> <b>20</b> <b>8u-Pa-F</b> 0 0 4 1 3 0 0 3 1 1 0 0 3 1 1 0 0 3 1 1 0 0 0 3 1 1 0 0 0 1 0 0 0 1 0 0	2204 /204 69.6 10 4/42.6 4/42.6 4/36.2 /473 13/7 22 9 9 4 22 9 9 4 22 0 22 2 80 6 54 4 <b>k k k P</b> 0 0 0 0 1 0 1 1 2 2 2 2 3 4 2 2 2 4 2 2 4 3 2 2 2 4 3 4 2 2 2 4 3 4 2 2 2 4 3 4 2 2 2 4 3 4 2 2 2 4 3 4 2 4 2 4 4 3 4 4 4 4 4 4 4 4 4 4 4 4 4	323/1 46/ 40/3 16 3 Q4 8 50 2 44 <b>FG</b>	80 55.7 11 44.1 36.1 41 76 17 4 12 12 1 0 213 3 169 5 <b>PTS</b> 0 81 0 30 0 30 0 30 0 18 0 12 0 6 0 6 0 6 0 6 0 6 0 6
Att./Com Completi Had Inte PUNTS/AVER NET FUNTIN PENALTIES/ FUMBLES/BA TOUCHDOWNS Rushing Passing Returns * SCORE BY TEAM OPPONENTS * SCORING Folk Stevenson D. Harris Meyers Thornton Agholor Dugger Henry Ja. Jones Jo. Jones	rds pletions on Pct. rcepted AGE G AVG. YARDS LL LOST  PERIODS	293 4 4 60 <b>29</b> <b>0</b> <b>0</b> <b>1</b> <b>1</b> <b>0</b> <b>0</b> <b>3</b> <b>1</b> <b>1</b> <b>0</b> <b>0</b> <b>3</b> <b>1</b> <b>1</b> <b>0</b> <b>0</b> <b>3</b> <b>1</b> <b>1</b> <b>0</b> <b>0</b> <b>1</b> <b>1</b> <b>0</b> <b>1</b> <b>1</b> <b>1</b> <b>1</b> <b>1</b> <b>1</b> <b>1</b> <b>1</b> <b>1</b> <b>1</b>	2204 /204 69.6 10 4/42.6 4/42.6 4/36.2 /473 13/7 22 9 9 4 <b>Q2 Q</b> 80 6 54 4 <b>C</b> 54 4 <b>C</b> 54 4 <b>C</b> 54 4 <b>C</b> 54 4 <b>C</b> 54 4 <b>C</b> 54 4 <b>C</b> 54 4 <b>C</b> 54 4 <b>C</b> 54 <b>C</b> 54 <b>C</b> 54 <b>C</b> 54 <b>C</b> 54 <b>C</b> 54 <b>C</b> 54 <b>C</b> 54 <b>C</b> 54 <b>C</b> 54 <b>C</b> 54 <b>C</b> 54 <b>C</b> 54 <b>C</b> 54 <b>C</b> 54 <b>C</b> 54 <b>C</b> 54 <b>C</b> 54 <b>C</b> 54 <b>C</b> 54 <b>C</b> 54 <b>C</b> 54 <b>C</b> 54 <b>C</b> 54 <b>C</b> 54 <b>C</b> 54 <b>C</b> 54 <b>C</b> 54 <b>C</b> 54 <b>C</b> 54 <b>C</b> 54 <b>C</b> 54 <b>C</b> 54 <b>C</b> 54 <b>C</b> 54 <b>C</b> 54 <b>C</b> 54 <b>C</b> 54 <b>C</b> 54 <b>C</b> 54 <b>C</b> 54 <b>C</b> 54 <b>C</b> 54 <b>C</b> 54 <b>C</b> 54 <b>C</b> 54 <b>C</b> 54 <b>C</b> 54 <b>C</b> 54 <b>C</b> 54 <b>C</b> <b>C</b> 54 <b>C</b> <b>C</b> <b>C</b> <b>C</b> <b>C</b> <b>C</b> <b>C</b> <b>C</b>	323/1 46/ 40/3 16 3 Q4 8 50 2 44 <b>FG</b>	80 55.7 11 44.1 36.1 41 7 <b>0 PTS</b> 0 213 3 169 <b>5 PTS</b> 0 81 0 30 0 18 0 18 0 12 0 6 0 6 0 6 0 6 0 6 0 6
Att./Com Completin Had Inte PUNTS/AVER NET PUNTIN PENALTIES/ FUMBLES/BA TOUCHDOWNS Rushing Returns * SCORE BY TEAM OPPONENTS * SCORING Folk Stevenson D. Harris Meyers Thornton Agholor Dugger Henry Ja. Jones	rds pletions on Pct. rcepted AGE G AVG. YARDS LL LOST PERIODS 0 5 3 2 1 1 1 1 1	293 4 4 60 <b>20</b> <b>20</b> <b>8u-Pa-F</b> 0 0 4 1 3 0 0 3 1 1 0 0 3 1 1 0 0 3 1 1 0 0 0 3 1 1 0 0 0 1 0 0 0 1 0 0	2204 /204 69.6 10 4/42.6 4/42.6 4/36.2 /473 13/7 22 9 9 4 22 9 9 4 22 0 22 2 80 6 54 4 <b>k k k P</b> 0 0 0 0 1 0 1 1 2 2 2 2 3 4 2 2 2 4 2 2 4 3 2 2 2 4 3 4 2 2 2 4 3 4 2 2 2 4 3 4 2 2 2 4 3 4 2 2 2 4 3 4 2 4 2 4 4 3 4 4 4 4 4 4 4 4 4 4 4 4 4	323/1 46/ 40/3 16 3 Q4 8 50 2 44 <b>FG</b>	80 55.7 11 44.1 36.1 41 76 17 4 12 12 1 0 213 3 169 5 <b>PTS</b> 0 81 0 30 0 30 0 30 0 18 0 12 0 6 0 6 0 6 0 6 0 6 0 6
Att./Com Completin Had Inte PUNTS/AVER NET FUNTIN PENALTIES/ FUMBLES/BA TOUCHDOWNS Rushing Passing Returns * SCORE BY TEAM OPPONENTS * SCORING Folk Stevenson D. Harris Meyers Thornton Agholor Dugger Henry Ja. Jones Mar. Jones Mar. Jones	rds pletions on Pct. rcepted AGE G AVG. YARDS LL LOST  PERIODS	293 4 4 60 <b>Q1</b> 15 26 <b>Ru-Pa-F</b> 0 0 4 1 3 0 0 4 1 3 0 0 1 1 0 1 0 1 0 0 1 0 0 0 0 1 0 0 0 0	2204 /204 69.6 10 4/42.6 4/42.6 4/36.2 /473 13/7 22 9 9 4 <b>Q2 Q</b> 80 6 54 4 <b>K FPA</b> 0 21/2 0 0 1 1 1 1 1	323/1 46/ 40/3 16 3 Q4 8 50 2 44 <b>FG</b>	80 55.7 11 44.1 36.1 41 7 4 12 1 <b>OT PTS</b> 0 213 3 160 <b>S PTS</b> 0 81 0 30 0 18 0 81 0 30 0 18 0 12 0 6 0 6 0 6 0 6 0 6 0 6 0 6 0 6
Att./Com Completi- Had Inte PUNTS/AVER NET FUNTIN PENALTIES/ FUMBLES/BA TOUCHDOWNS Rushing Passing Returns * SCORE BY TEAM OPPONENTS * SCORING Folk Stevenson D. Harris Meyers Thornton Agholor Dugger Henry Ja. Jones Mar. Jones Mar. Jones Mac Jones	rds pletions on Pct. rcepted AGE G AVG. YARDS LL LOST PERIODS 0 5 3 3 2 1 1 1 1 1 1 1 1 1 1 1 1 1 1 1 1 1	293 4 4 60 <b>21</b> 15 26 <b>Ru-Pa-F</b> 0 4 1 3 0 4 1 3 0 4 1 3 0 1 1 0 1 0 1 0 1 0 0 1 0 0 0 1 0 0 0 1 0 0 0 1 0 0 0 1 0 0 1 0 1 1 5 26 <b>1</b> 5 26 <b>1</b> 5 26 <b>1</b> 5 1 5 26 <b>1</b> 5 1 5 26 <b>1</b> 5 1 5 1 5 1 5 1 5 1 5 1 5 1 5 1 5 1 5	2204 /204 69.6 10 4/42.6 4/42.6 4/473 13/7 22 9 9 4 <b>Q2 Q</b> 80 6 54 4 <b>K K</b> - <b>P</b> 0 0 0 0 1 1 1 0	323/1 46/ 40/3 16 3 Q4 8 50 2 44 <b>FG</b>	80 55.7 11 44.1 36.1 41 7 7 9 7 9 7 9 7 9 7 9 7 7 7 7 7 7 7 7
Att./Com Completin Had Inte PUNTS/AVER NET FUNTIN PENALTIES/ FUMBLES/BA TOUCHDOWNS Rushing Passing Returns * SCORE BY TEAM OPPONENTS * SCORING Folk Stevenson D. Harris Meyers Thornton Agholor Dugger Henry Ja. Jones Mar. Jones Mar. Jones	rds pletions on Pct. rcepted AGE G AVG. YARDS LL LOST PERIODS 0 5 3 2 1 1 1 1 1 1 1 1 1 1 1 1 1 1 1 1 1 1	293 4 4 60 <b>20</b> <b>20</b> <b>8</b> <b>8</b> <b>8</b> <b>8</b> <b>9</b> <b>9</b> <b>1</b> <b>1</b> <b>1</b> <b>1</b> <b>1</b> <b>1</b> <b>1</b> <b>1</b> <b>1</b> <b>1</b>	2204 /204 69.6 10 4/42.6 4/42.6 4/42.7 7 22 9 9 4 22 0 22 2 80 6 54 4 <b>K-PA</b> 0 21/2 0 0 0 1 1 1 1 0 0 0 0 0 0 0 0 0 0 0 0 0	323/1 46/ 40/3 16 32 2 44 32 44 32 44 32 44 32 44 32 44 32 44 32 32 32 32 32 32 32 32 32 32 32 32 32	80 55.7 11 44.1 44.1 17 4 12 17 4 12 17 <b>0 PTS</b> 0 213 <b>3</b> 169 <b>5 PTS</b> 0 81 0 30 0 18 0 12 0 6 0 6 0 6 0 6 0 6 0 6 0 6 0 6
Att./Com Completin Had Inte PUNTS/AVER NET PUNTIN PENALTIES/ FUMBLES/BA TOUCHDOWNS Rushing Passing Returns * SCORE BY TEAM OPPONENTS * SCORING Folk Stevenson D. Harris Meyers Thornton Agholor Dugger Henry Ja. Jones Mac Jones Mac Jones Mac Jones	rds pletions on Pct. rcepted AGE G AVG. YARDS LL LOST  PERIODS  TD- 0 0 5 3 2 1 1 1 1 1 1 1 1 1 1 1 1 1 1 1 1 1 1	293 4 4 60 <b>21</b> 15 26 <b>Ru-Pa-F</b> 0 0 4 1 3 0 0 3 1 1 0 0 4 1 3 0 0 3 1 1 0 0 0 1 0 0 0 1 0 0 1 0 1 0 0 1 0 1	2204 /204 69.6 10 4/42.6 4/42.6 4/47.3 13/7 22 9 9 4 <b>Q2 Q</b> 80 6 54 4 <b>K FPA</b> 0 21/2 0 0 0 1 1 1 0 0 4 21/2 2 0 0 0 1 1 1 1 0 0 0 1 1 1 1 1 2 2 9 9 4 <b>Q2 Q</b> <b>X</b> <b>X</b> <b>X</b> <b>X</b> <b>X</b> <b>X</b> <b>X</b> <b>X</b>	323/1 46/ 40/3 16 3 Q4 8 50 2 44 <b>FG</b>	80 55.7 11 44.1 36.1 41 7 <b>OT PTS</b> 0 213 <b>3 100</b> <b>5 9TS</b> 0 81 0 30 0 18 0 81 0 30 0 18 0 12 0 6 0 6 0 6 0 6 0 6 0 6 0 6 0 6 0 6 0 6
Att./Com Completi Had Inte PUNTS/AVER NET FUNTIN PENALTIES/ FUMBLES/BA TOUCHDOWNS Rushing Passing Returns * SCORE BY TEAM OPPONENTS * SCORING Folk Stevenson D. Harris Meyers Thornton Agholor Dugger Henry Ja. Jones Jo. Jones Mar. Jones Mar. Jones Mar. Jones Mar. Jones Mar. Jones Mac. Jones	rds pletions on Pct. rcepted AGE G AVG. YARDS LL LOST PERIODS 0 5 3 3 2 1 1 1 1 1 1 1 1 1 1 1 1 1 1 1 22 17	293 4 4 60 <b>Q1</b> 15 26 <b>Ru-Pa-F</b> 0 0 4 1 3 0 0 4 1 1 0 0 1 0 0 0 1 0 0 0 0 1 0 0 0 1 0 0 0 1 0 0 1 0 0 0 1 0 0 0 1 0 0 0	2204 /204 69.6 10 4/42.6 4/42.6 4/36.2 /473 13/7 22 9 9 4 0 22 20 0 0 0 0 0 0 0 0 1 1 0 0 0 1 1 0 0 0 1 1 1 1 1 2 2 9 9 9 9 9 4 2 2 2 2 2 2 3 3 1 2 2 9 9 9 9 4 2 2 2 2 2 2 2 2 2 2 2 2 2	323/1 46/ 40/3 16 3 Q4 3 C4 2 44 1 20/24	80 55.7 11 44.1 36.1 41 7 <b>OT PTS</b> 0 213 <b>3 160</b> <b>5 PTS</b> 0 81 0 30 0 18 0 81 0 30 0 18 0 12 0 6 0 6 0 6 0 6 0 6 0 6 0 6 0 6 0 6 0 6
Att./Com Completin Had Inte PUNTS/AVER NET FUNTIN PENALTIES/ FUMBLES/BA TOUCHDOWNS Rushing Passing Returns * SCORE BY TEAM OPPONENTS * SCORE BY TEAM OPPONENTS * SCORING Folk Stevenson D. Harris Meyers Thornton Agholor Dugger Henry Ja. Jones Jo. Jones Mar. Jones Mac Jones Mac Jones Mac Jones	rds pletions on Pct. rcepted AGE G AVG. YARDS LL LOST PERIODS 0 5 3 3 2 1 1 1 1 1 1 1 1 1 1 1 1 1 1 1 22 17	293 4 4 60 <b>Q1</b> 15 26 <b>Ru-Pa-F</b> 0 4 1 3 0 4 1 1 0 0 1 0 0 1 0 0 0 1 0 0 0 1 0 0 0 1 0 0 0 1 0 0 0 1 0 0 0 1 0 0 0 1 0 0 0 1 0 0 1 0 0 1 0 0 1 0 0 0 1 0 0 0 1 0 0 0 1 0 0 0 0 0 1 0	2204 /204 69.6 10 4/42.6 4/42.6 4/47.3 13/7 22 9 9 4 <b>Q2 Q</b> 80 6 54 4 <b>K K</b> - <b>P</b> 0 0 0 0 0 1 1 1 0 0 1 1 1 2 2 9 9 9 9 9 4 <b>Q2 Q</b> 8 0 6 5 4 4 <b>X</b> 7 9 9 9 9 9 9 4 <b>Q2 Q</b> 8 0 6 5 4 4 <b>X</b> 7 1 2 1 2 1 2 1 2 1 2 1 2 1 2 2 2 8 0 6 5 4 4 <b>X</b> 1 2 2 9 9 9 9 4 <b>Q2 Q</b> 8 0 6 5 4 4 <b>X</b> <b>K K</b> - <b>P</b> 0 0 0 1 1 1 1 1 2 2 <b>X</b> 9 9 9 9 9 9 9 9 9 9 9 9 9	323/1 46/ 40/3 16 3 Q4 8 50 2 44 <b>VT FG</b> 1 20/24 1 20/24 5 17/19	80 55.7 11 44.1 36.1 41 17 4 12 1 0 213 3 169 0 213 3 169 0 81 0 213 3 0 0 0 81 0 30 0 18 0 18 0 30 0 18 0 18 0 18 0 6 0 6 0 6 0 6 0 6 0 6 0 6 0 6
Att./Com Completi- Had Inte PUNTS/AVER NET FUNTIN PENALTIES/ FUMBLES/BA TOUCHDOWNS Rushing Passing Returns * SCORE BY TEAM OPPONENTS * SCORING Folk Stevenson D. Harris Meyers Thornton Agholor Dugger Henry Ja. Jones Mar.	rds pletions on Pct. rcepted AGE G AVG. YARDS LL LOST PERIODS 0 5 3 3 2 1 1 1 1 1 1 1 1 1 1 1 1 1 1 1 22 17	293 4 4 60 <b>Q1</b> 15 26 <b>Ru-Pa-F</b> 0 4 1 3 0 4 1 1 0 0 1 0 0 1 0 0 0 1 0 0 0 1 0 0 0 1 0 0 0 1 0 0 0 1 0 0 0 1 0 0 0 1 0 0 0 1 0 0 1 0 0 1 0 0 1 0 0 0 1 0 0 0 1 0 0 0 1 0 0 0 0 0 1 0	2204 /204 69.6 10 4/42.6 4/42.6 4/36.2 /473 13/7 22 9 9 4 22 0 0 22 2 80 6 54 4 21/2 0 0 0 0 1 1 1 1 0 0 0 1 1 1 1 2 2 2 4 2 4 2 2 4 2 2 4 2 2 4 2 2 4 2 2 4 2 2 4 2 2 4 2 2 4 2 2 4 2 2 4 2 2 4 2 2 4 2 2 4 2 2 4 2 2 4 2 2 4 2 2 4 2 2 4 2 2 2 4 2 2 4 2 2 4 2 4 2 2 4 2 4 2 2 4 2 2 4 2 2 4 2 2 4 2 2 4 2 2 4 2 2 4 2 2 2 4 2 2 4 2 2 4 2 2 2 4 2 2 2 4 2 2 2 4 2 2 2 4 2 2 2 2 4 2 2 2 2 2 2 2 2 4 2 2 2 2 2 2 2 4 2 2 2 2 2 2 2 2 2 2 2 2 2	323/1 46/ 40/3 16 2 2 2 44 <b>T</b> FG 1 20/24 1 20/24 1 20/24 1 20/24	80 55.7 11 44.1 36.1 41 7 4 12 1 0 213 3 169 0 213 3 169 0 213 3 169 0 81 0 30 0 18 0 18 0 18 0 18 0 18 0 12 0 6 0 6 0 6 0 6 0 6 0 6 0 6 0 6
Att./Com Completi Had Inte PUNTS/AVER NET FUNTIN PENALTIES/ FUMBLES/BA TOUCHDOWNS Rushing Passing Returns * SCORE BY TEAM OPPONENTS * SCORE BY TEAM OPPONENTS * SCORING Folk Stevenson D. Harris Meyers Thornton Agholor Dugger Henry Ja. Jones Mac Jones Mac Jones S-Pt Conv: * PASSING Mac Jones	rds pletions on Pct. rcepted AGE G AVG. YARDS LL LOST PERIODS 0 5 3 3 2 1 1 1 1 1 1 1 1 1 1 1 1 1 1 1 22 17	293 4 4 60 <b>Q1</b> 15 26 <b>Ru-Pa-F</b> 0 4 1 3 0 4 1 1 0 0 1 0 0 1 0 0 0 1 0 0 0 1 0 0 0 1 0 0 0 1 0 0 0 1 0 0 0 1 0 0 0 1 0 0 0 1 0 0 1 0 0 1 0 0 1 0 0 0 1 0 0 0 1 0 0 0 1 0 0 0 0 0 1 0	2204 /204 69.6 10 4/42.6 4/42.6 4/47.3 13/7 22 9 9 4 <b>Q2 Q</b> 80 6 54 4 <b>K K</b> - <b>P</b> 0 0 0 0 0 1 1 1 0 0 1 1 1 2 2 9 9 9 9 9 4 <b>Q2 Q</b> 8 0 6 5 4 4 <b>X</b> 7 9 9 9 9 9 9 4 <b>Q2 Q</b> 8 0 6 5 4 4 <b>X</b> 7 1 2 1 2 1 2 1 2 1 2 1 2 1 2 2 2 8 0 6 5 4 4 <b>X</b> 1 2 2 9 9 9 9 4 <b>Q2 Q</b> 8 0 6 5 4 4 <b>X</b> <b>K K</b> - <b>P</b> 0 0 0 1 1 1 1 1 2 2 <b>X</b> 9 9 9 9 9 4 <b>X</b> 2 <b>X</b> 9 9 9 9 4 <b>X</b> <b>X</b> <b>X</b> <b>X</b> <b>X</b> <b>X</b> <b>X</b> <b>X</b>	323/1 46/ 40/3 16 3 Q4 8 50 2 44 <b>VT FG</b> 1 20/24 1 20/24 5 17/19	80 55.7 11 44.1 36.1 41 17 4 12 1 0 213 3 169 3 5 PTS 0 81 0 30 0 18 0 12 0 6 0 6 0 6 0 6 0 6 0 6 0 6 0 6
Att./Com Completin Had Inte PUNTS/AVER NET FUNTIN PENALTIES/ FUMBLES/BA TOUCHDOWNS Rushing Passing Returns * SCORE BY TEAM OPPONENTS * SCORE BY TEAM OPPONENTS * SCORING Folk Stevenson D. Harris Meyers Thornton Agholor Dugger Henry Ja. Jones Jo. Jones Mac Jones Mac Jones 2-Pt Conv: * Dassing Mac Jones Zappe	rds pletions on Pct. rcepted AGE G AVG. YARDS LL LOST PERIODS 0 5 3 3 2 1 1 1 1 1 1 1 1 1 1 1 1 1 1 1 22 17	293 4 4 60 <b>Q1</b> 15 26 <b>Ru-Pa-F</b> 0 4 1 3 0 4 1 1 0 0 1 0 0 1 0 0 0 1 0 0 0 1 0 0 0 1 0 0 0 1 0 0 0 1 0 0 0 1 0 0 0 1 0 0 0 1 0 0 1 0 0 1 0 0 1 0 0 0 1 0 0 0 1 0 0 0 1 0 0 0 0 0 1 0	2204 /204 69.6 10 4/42.6 4/42.6 4/42.6 4/47.3 13/7 22 9 9 4 <b>Q2 Q</b> 80 6 54 4 <b>C</b> <b>C</b> 80 6 54 4 <b>C</b> 7 80 6 9 9 9 4 <b>C</b> 80 6 10 10 10 10 10 10 10 10 10 10	323/1 46/ 40/3 16 32 2 44 <b>T</b> FG 1 20/24 1 20/24 5 17/19 2mp Yds 134 138	80 55.7 11 44.1 36.1 41 17 4 12 1 0 213 3 160 5 <b>PTS</b> 0 213 3 160 5 <b>PTS</b> 0 81 0 30 0 18 0 81 0 30 0 18 0 12 0 66 0 60 0 7 0 7 0 7 0 7 0 7 0 7 0 7 0
Att./Com Completi Had Inte PUNTS/AVER NET FUNTIN PENALTIES/ FUMBLES/BA TOUCHDOWNS Rushing Passing Returns * SCORE BY TEAM OPPONENTS * SCORE BY TEAM OPPONENTS * SCORING Folk Stevenson D. Harris Meyers Thornton Agholor Dugger Henry Ja. Jones Mac Jones Mac Jones S-Pt Conv: * PASSING Mac Jones	rds pletions on Pct. rcepted AGE G AVG. YARDS LL LOST PERIODS 0 5 3 3 2 1 1 1 1 1 1 1 1 1 1 1 1 1 1 1 22 17	293 4 4 60 <b>Q1</b> 15 26 <b>Ru-Pa-F</b> 0 4 1 3 0 4 1 1 0 0 1 0 0 1 0 0 0 1 0 0 0 1 0 0 0 1 0 0 0 1 0 0 0 1 0 0 0 1 0 0 0 1 0 0 0 1 0 0 1 0 0 1 0 0 1 0 0 0 1 0 0 0 1 0 0 0 1 0 0 0 0 0 1 0	2204 /204 69.6 10 4/42.6 4/42.6 4/47.3 13/7 22 9 9 4 <b>Q2 Q</b> 80 6 54 4 <b>K FPA</b> 0 21/2 0 0 0 0 1 1 1 0 0 0 4 21/2 1 14/12 <b>K K FPA</b> 0 21/2 0 0 0 1 1 1 1 1 1 2 2 9 9 4 <b>K K K K FPA</b> 0 21/2 0 0 0 1 1 1 1 1 1 2 2 9 9 4 <b>K K K K K FPA</b> 0 21/2 0 0 0 1 1 1 1 1 1 1 1 1 1 1 1 1	323/1 46/ 40/3 16 3 Q4 8 50 2 44 1 20/24 1 20/24 1 20/24 5 17/19 3 20/24 5 17/19 3 20/24 5 17/19 3 20/24 5 17/19	80 55.7 11 44.1 36.1 41 17 4 12 1 0 213 3 160 0 213 3 0 20 5 <b>PTS</b> 0 81 0 30 0 18 0 66 0 66 0 66 0 66 0 66 0 66 0 66 0 213 0 169 <b>Cmp%</b> 6 68.7 1 70 7 70 8 3.3 3 70 7 70 7 83.3 7 70 7 83.3

Q +		No				T
Stevenson		144	644	4.5	49	4
D. Harris Mag Jopos		79		4.6	30	1
Mac Jones Theraton		27 3	81 16	3.0 5.3	15 19t	1
Thornton Bourne		3		5.0	19t 15	1
		2		4.5	15	(
Meyers Faylor		10	9	4.5	5	(
K. Harris		3		1.7	3	(
Smith		1		5.0	5	(
Strong		1		5.0	5	(
Zappe		10	0	0.0	5	C
Montgomery		2	-2	-1.0	0	(
TEAM		285		4.0	49	0
OPPONENTS		256		4.5	38	4
* RECEIVING		No		Avg	Long	TI
Meyers		44	509	11.6	30t	0
Stevenson		41	283	6.9	22	1
Henry		20		13.0	31t	
Smith		20	194	9.7	53	C
Parker		17		20.0	43	1
Agholor		17		14.4	44t	
Bourne		15	175	11.7	41	(
D. Harris		13	75	5.8	15	(
Thornton		10	86	8.6	21	-
Montgomery		3	15	5.0	7	
Humphrey		2	20	10.0	11	(
Taylor		1	8	8.0	8	(
Zappe		1	-6	-6.0	-6	
TEAM		204	2204	10.8	53	
OPPONENTS		180	2116	11.8	63	12
* INTERCEPTIONS		No.	Yds	Avg	Long	T
Ja. Jones		2	40	20.0	40t	-
McCourty		2	36	18.0	36	(
Jo. Jones		2	32	16.0	17t	1
Mills		2	28	14.0	15	(
Bryant		1	11	11.0	11	(
Bentley		1	7	7.0	7	1
Dugger		1	0	0.0	0	(
TEAM		11	154	14.0	40t	2
OPPONENTS		10	104	10.4	42	
	No			Net TB	In Lo	_
	27				10 00	
Bailey	37			5.3 5	12 62	
Bailey Palardy	7	317 4	5.3 4	1.1 1	2 52	2 1
Bailey Palardy FEAM	7 44	317 4 1874 4	5.3 4 2.6 3	1.1 1 6.2 6	2 52 14 62	2
Bailey Palardy FEAM DPPONENTS	7	317 4 1874 4 2028 4	5.3 4 2.6 3 4.1 3	1.1 1 6.2 6 6.1 2	2 52 14 62 13 69	2 ( 2 ( 9 )
Bailey Palardy TEAM DPPONENTS <b>* PUNT RETURNS</b>	7 44	317 4 1874 4 2028 4 <b>Ret F</b>	5.3 4 2.6 3 4.1 3 C Yd	1.1 1 6.2 6 6.1 2 <mark>s Avg</mark>	2 52 14 62 13 69 Long	2 2 9 <b>T</b>
Bailey Palardy FEAM DPPONENTS <b>* PUNT RETURNS</b> Mar. Jones	7 44	317 4 1874 4 2028 4 <b>Ret H</b> 17	5.3 4 2.6 3 4.1 3 C Yd 4 28	1.1 1 6.2 6 6.1 2 s Avg 3 16.0	2 52 14 62 13 69 Long 5 84t	2 2 <b>T</b>
Bailey Palardy TEAM OPPONENTS <b>* PUNT RETURNS</b> Mar. Jones Bryant	7 44	317 4 1874 4 2028 4 <b>Ret B</b> 17 8	5.3 4 2.6 3 4.1 3 C Yd 4 28 1 4	1.1 1 6.2 6 6.1 2 <mark>s Avg</mark> 3 16.6 6 5.8	2 52 14 62 13 69 <b>Long</b> 5 84t 3 16	2 2 7
Bailey Palardy FEAM DPPONENTS * PUNT RETURNS Mar. Jones Bygant FEAM	7 44	317 4 1874 4 2028 4 <b>Ret F</b> 17 8 25	5.3 4 2.6 3 4.1 3 <b>°C Yd</b> 4 28 1 4 5 32	1.1 1 6.2 6 6.1 2 <b>s Avg</b> 3 16.6 6 5.8 9 13.2	2 52 14 62 13 69 <b>Long</b> 5 84t 3 16 2 84t	2   2   7   7   1
Bailey Palardy FEAM DPPONENTS * <b>PUNT RETURNS</b> Mar. Jones Bryant FEAM OPPONENTS	7 44	317 4 1874 4 2028 4 <b>Ret B</b> 17 8 25 18 1	5.3 4 2.6 3 4.1 3 <b>'C Yd</b> 4 28 1 4 5 32 .1 16	1.1 1 6.2 6 6.1 2 <b>s Avg</b> 3 16.6 6 5.8 9 13.2 1 8.	2 52 14 62 13 69 <b>Long</b> 5 84t 3 16 2 84t 9 43	2 2 7 7
Bailey Palardy FEAM PPONENTS * PUNT RETURNS Mar. Jones Bryant FEAM OPPONENTS * KICKOFF RETURNS	7 44	317 4 1874 4 2028 4 <b>Ret B</b> 17 8 25 18 1 <b>No.</b>	5.3 4 2.6 3 4.1 3 7C Yd 4 28 1 4 5 32 .1 16 Yds	1.1 1 6.2 6 6.1 2 <b>s Avg</b> 3 16.6 6 5.8 9 13.2 1 8. <b>Avg</b>	2 52 14 62 13 69 <b>Long</b> 5 84t 3 16 2 84t 9 43 <b>Long</b>	2 ( 2 ) 7 ] 7 ] 7 ] 7 ] 7 ] 7 ] 7 ] 7 ] 7 ] 7 ]
Bailey Palardy FEAM DPPONENTS * PUNT RETURNS Mar. Jones Bryant FEAM OPPONENTS * KICKOFF RETURNS Mar. Jones	7 44	317 4 1874 4 2028 4 <b>Ret B</b> 17 8 25 18 1 <b>No.</b> 14	5.3 4 2.6 3 4.1 3 7C Yd 4 28 1 4 5 32 .1 16 Yds 340	1.1 1 6.2 6 6.1 2 <b>s Avg</b> 3 16.6 6 5.8 9 13.2 1 8. <b>Avg</b> 24.3	2 52 14 62 13 69 <b>Long</b> 5 84t 3 16 2 84t 9 43 <b>Long</b> 37	2   2   7   1
Bailey Palardy PEAM DPPONENTS * <b>PUNT RETURNS</b> Mar. Jones Bryant TEAM OPPONENTS * <b>KICKOFF RETURNS</b> Mar. Jones Smith	7 44	317 4 1874 4 2028 4 <b>Ret B</b> 17 8 25 18 1 <b>No.</b> 14 2	5.3 4 2.6 3 4.1 3 <b>°C Yd</b> 4 28 1 4 5 32 1 16 <b>Yds</b> 340 31	1.1 1 6.2 6 6.1 2 <b>s Avg</b> 3 16.6 6 5.8 9 13.2 1 8.7 <b>Avg</b> 24.3 15.5	2 52 14 62 13 69 <b>Long</b> 5 84t 3 16 2 84t 9 43 <b>Long</b> 37 16	2   2 <b>T</b> 5
Bailey Palardy PEAM DPPONENTS * <b>PUNT RETURNS</b> Mar. Jones Bryant FEAM OPPONENTS * <b>KICKOFF RETURNS</b> Mar. Jones Smith Strong	7 44	317 4 1874 4 2028 4 <b>Ret B</b> 17 8 25 18 1 <b>No.</b> 14 2 2	5.3 4 2.6 3 4.1 3 <b>°C Yd</b> 4 28 1 4 5 32 1 16 <b>Yds</b> 340 31 48	1.1 1 6.2 6 6.1 2 <b>s Avg</b> 3 16.6 6 5.8 9 13.2 1 8.2 <b>Avg</b> 24.3 15.5 24.0	2 52 14 62 13 69 <b>Long</b> 5 84t 3 16 2 84t 9 43 <b>Long</b> 37 16 26	2 ( 2 ( 9 : 7 1 1 1 1 1 1 1 1 1 1 1 1 1 1 1 1 1 1
Bailey Palardy PEAM DPPONENTS * PUNT RETURNS Mar. Jones Bryant TEAM OPPONENTS * KICKOFF RETURNS Mar. Jones Smith Strong Dugger	7 44	317 4 1874 4 2028 4 <b>Ret F</b> 17 8 25 18 1 <b>No.</b> 14 2 2 1	5.3 4 2.6 3 4.1 3 <b>°C Yd</b> 4 28 1 4 5 32 1 16 <b>Yds</b> 340 31 48 37	1.1 1 6.2 6 6.1 2 <b>s Avg</b> 3 16.6 6 5.8 9 13.2 1 8. <b>Avg</b> 24.3 15.5 24.0 37.0	2 52 14 62 13 69 <b>Long</b> 5 84t 3 16 2 84t 9 43 <b>Long</b> 37 16 26 37	
Bailey Palardy PEAM DPPONENTS * PUNT RETURNS Mar. Jones Bryant TEAM OPPONENTS * KICKOFF RETURNS Mar. Jones Smith Strong Dugger Montgomery	7 44	317 4 1874 4 2028 4 <b>Ret F</b> 17 8 25 18 1 <b>No.</b> 14 2 2 2 1 1	5.3 4 2.6 3 4.1 3 <b>°C Yd</b> 4 28 1 4 5 32 1 16 <b>Yds</b> 340 31 48 37 28	1.1 1 6.2 6 6.1 2 <b>s Avg</b> 3 16.6 6 5.8 9 13.2 1 8. <b>Avg</b> 24.3 15.5 24.0 37.0 28.0	2 52 14 62 13 69 <b>Long</b> 5 84t 3 16 2 84t 9 43 <b>Long</b> 37 16 26 37 28	2   2   7
Bailey Palardy FEAM DPPONENTS * PUNT RETURNS Mar. Jones Bryant FEAM OPPONENTS * KICKOFF RETURNS Mar. Jones Smith Strong Dugger Montgomery FEAM	7 44	317 4 1874 4 2028 4 <b>Ret F</b> 8 25 18 1 <b>No.</b> 14 2 2 1 1 1 2 0	5.3 4 2.6 3 4.1 3 <b>C Yd</b> 4 28 1 4 5 32 1 16 <b>Yds</b> 340 31 48 37 28 484	1.1 1 6.2 6 6.1 2 <b>s Avg</b> 3 16.6 6 5.8 9 13.2 1 8. <b>Avg</b> 24.3 15.5 24.0 37.0 28.0 24.2	2 52 14 62 13 69 <b>Long</b> 5 84t 3 16 2 84t 9 43 <b>Long</b> 37 16 26 37 28 37	2   2 T T
Bailey Palardy PEAM DPPONENTS * <b>PUNT RETURNS</b> Mar. Jones Bryant TEAM OPPONENTS * <b>KICKOFF RETURNS</b> Mar. Jones Smith Strong Dugger Montgomery TEAM DPPONENTS	7 44 46	317 4 1874 4 2028 4 <b>Ret F</b> 8 25 18 1 <b>No.</b> 14 2 2 1 1 1 20 22	5.3 4 2.6 3 4.1 3 <b>C Yd</b> 4 28 1 4 5 32 1 16 <b>Yds</b> 340 31 48 37 28 484 472	1.1 1 6.2 6 6.1 2 <b>s Avg</b> 3 16.6 6 5.8 9 13.2 1 8. <b>Avg</b> 24.3 15.5 24.0 37.0 28.0 28.0 24.2 21.5	2 52 14 62 13 69 5 84t 3 16 2 84t 9 43 5 16 26 37 16 26 37 28 37 47	
Bailey Palardy Palardy DPPONENTS * <b>PUNT RETURNS</b> Mar. Jones Bryant TEAM OPPONENTS * <b>KICKOFF RETURNS</b> Mar. Jones Smith Strong Dugger Montgomery TEAM DPPONENTS * <b>FIELD GOALS</b>	7 44 46	317 4 1874 4 2028 4 <b>Ret F</b> 17 8 25 18 1 <b>No.</b> 14 1 20 22 1 <b>20</b> 20 <b>22</b> <b>19 20-2</b>	5.3 4 2.6 3 4.1 3 <b>°C Yd</b> 4 28 1 4 5 32 1 16 <b>Yds</b> 340 31 48 37 28 484 472 <b>9 30</b> -	1.1 1 6.2 6 6.1 2 <b>s</b> Avg <b>s</b> Avg 1 6.6 9 13.2 1 8. 24.3 15.5 24.0 37.0 28.0 24.2 24.2 21.5 <b>39 40-</b>	2 52 14 62 13 69 <b>Long</b> 5 84t 3 16 2 84t 9 43 <b>Long</b> 37 16 26 37 28 37 47 49 5	2 1 2 1 7 7 7 7 7 7 7 7 7 7
Bailey Palardy PEAM DPPONENTS * PUNT RETURNS Mar. Jones Bryant TEAM OPPONENTS * KICKOFF RETURNS Mar. Jones Smith Strong Dugger Montgomery TEAM DPPONENTS * FIELD GOALS Folk	7 44 46 <b>1-</b> 1/	317 4 1874 4 2028 4 <b>Ret F</b> 17 8 25 18 1 <b>No.</b> 14 22 1 1 20 22 1 <b>20</b> 20 22 1 <b>20</b> 20 20 20 20 20 20 20 20 20 20	5.3 4 2.6 3 4.1 3 <b>°C Yd</b> 4 28 1 4 5 32 1 16 <b>Yds</b> 340 31 48 37 28 484 472 <b>9 30–</b> 4 6/	1.1 1 6.2 6 6.1 2 <b>s Avg</b> 3 16.6 6 5.8 9 13.2 1 8. <b>Avg</b> 24.3 15.5 24.0 37.0 28.0 24.0 24.2 21.5 <b>39 40-</b> 6 7/1	2 52 14 62 13 69 <b>Long</b> 5 84t 3 16 2 84t 9 43 <b>Long</b> 37 16 26 37 28 37 47 49 5 28 37 47 49 5 28 37 47 49 5 28 47 47 49 5 28 47 47 47 49 5 28 47 47 47 47 47 47 47 47 47 47	2 ( 2 ( 2 ( 7 ) 7 ) 7 ) 7 ) 7 ) 7 ) 7 ) 7 )
Bailey Palardy PEAM DPPONENTS * PUNT RETURNS Mar. Jones Bryant TEAM OPPONENTS * KICKOFF RETURNS Mar. Jones Smith Strong Dugger Montgomery TEAM DPPONENTS * FIELD GOALS Folk	7 44 46 1/ 1/	317 4 1874 4 2028 4 <b>Ret F</b> 17 8 25 18 1 <b>No.</b> 14 22 1 1 20 22 1 1 1 20 22 1 1 1 20 22 1 1 1 20 22 1 1 1 20 2 1 1 1 2 2 1 1 1 2 2 1 1 1 2 2 1 1 1 2 2 1 1 1 2 2 1 1 1 2 2 1 1 1 2 2 1 1 1 2 2 1 1 1 2 2 1 1 1 2 2 1 1 1 2 2 1 1 1 2 2 1 1 1 2 2 1 1 1 2 2 1 1 1 2 2 2 1 1 1 2 2 2 1 1 1 2 2 2 1 1 1 2 2 2 1 1 1 2 2 2 1 1 1 2 2 2 1 1 1 2 2 2 1 1 1 2 2 2 1 1 1 2 2 2 1 1 1 2 2 2 1 1 1 2 2 2 1 1 2 2 2 2 1 1 4 1 2 2 2 2 1 1 4 1 2 2 2 2 1 1 4 1 1 4 1 4 1 1 4 1 1 4 1 1 4 1 4 1 1 4 1 4 1 4 1 4 1 4 1 4 1 4 1 4 1 4 1 4 1 4 1 4 1 4 1 4 1 4 1 1 4 1 1 4 1 1 1 1 1 1 1 1 1 1 1 1 1	5.3 4 2.6 3 4.1 3 <b>C Yd</b> 4 28 1 4 5 32 1 16 <b>Yds</b> 340 31 48 37 28 484 472 <b>9 30–</b> 4 6/ 4 6/	1.1 1 6.2 6 6.1 2 <b>s Avg</b> 3 16.6 6 5.8 9 13.2 1 8. <b>Avg</b> 24.3 15.5 24.0 37.0 28.0 24.2 21.5 <b>39 40-</b> 6 7/1 6 7/1	2 52 14 62 13 69 <b>Long</b> 5 84t 3 16 2 6 37 16 26 37 47 <b>49</b> 50 10 2/ 10 2/	2 () 2 () 2 () <b>T</b> <b>T</b> () () () () () () () () () ()
Bailey Palardy Palardy TEAM DPPONENTS * PUNT RETURNS Mar. Jones Bryant TEAM OPPONENTS * KICKOFF RETURNS Mar. Jones Smith Strong Dugger Montgomery TEAM DPPONENTS * FIELD GOALS Folk TEAM DPPONENTS	7 44 46 	317 4 1874 4 2028 4 <b>Ret F</b> 17 8 25 18 1 <b>No.</b> 14 2 2 1 20 22 1 20 22 1 4/ 1 4/ 0 2/	5.3 4 2.6 3 4.1 3 <b>C Yd</b> 4 28 1 4 28 1 4 5 32 1 16 <b>Yds</b> 340 31 484 472 <b>S 30</b> - 4 6/ 2 5/	1.1 1 6.2 6 6.1 2 8 <b>Avg</b> 3 16.6 6 5.8 9 13.2 1 8. 24.3 15.5 24.0 37.0 24.2 21.5 <b>39 40-</b> 6 7/1 6 7/1 6 7/1 6 6/	2 52 14 62 13 69 <b>Long</b> 5 84t 3 16 2 84t 9 43 <b>Long</b> 37 16 26 37 28 37 47 5 47 5 6 2 47 5 6 1 6 2 8 47 47 5 6 1 6 2 8 4 7 47 47 5 6 6 8 4 6 2 8 4 6 2 8 4 6 2 8 4 6 2 8 4 6 2 8 4 6 2 8 4 6 2 8 4 6 2 8 4 6 2 8 4 6 2 7 4 7 7 4 7 7 4 7 7 4 7 7 4 7 7 4 7 7 4 7 7 4 7 7 4 7 7 4 7 7 4 7 7 4 7 7 4 7 7 4 7 7 4 7 7 4 7 7 4 7 7 4 7 4 7 7 4 7 7 4 7 7 4 7 7 4 7 7 4 7 7 4 7 7 4 7 7 4 7 7 4 7 7 4 7 7 4 7 4 7 7 4 7 7 4 7 8 7 8 7 8 7 8 7 8 7 8 7 8 7 8 7 8 7 8 7 7 8 7 7 8 7 7 7 7 7 7 7 7 7 7 7 7 7	2 () 2 () <b>T</b> <b>T</b> () () () () () () () () () ()
Bailey Palardy Palardy DPPONENTS * <b>PUNT RETURNS</b> Mar. Jones Bryant TEAM OPPONENTS * <b>KICKOFF RETURNS</b> Mar. Jones Smith Strong Dugger Montgomery TEAM DPPONENTS * <b>FIELD GOALS</b> Folk TEAM DPPONENTS Folk: () (28G, 52N)	7 44 46 46 1/ 1/ 1/ 0/ (35G,	317 4 1874 4 2028 4 <b>Ret F</b> 17 8 25 18 1 <b>No.</b> <b>No.</b> 18 2 2 1 20 22 1 20 22 1 4/ 1 4/ 1 4/ 1 4/ 50G) (3	5.3 4 2.6 3 4.1 3 <b>C Yds</b> 1 4 5 32 1 16 <b>Yds</b> 340 31 48 37 88 484 472 <b>9 30-</b> 4 6/ 2 5/ 7G) (3	1.1 1 6.2 6 6.1 2 8 <b>Avg</b> 3 16.6 6 5.8 9 13.2 1 8. <b>Avg</b> 24.3 15.5 24.0 37.0 28.0 24.2 21.5 <b>39 40-</b> 6 7/1 6 7/1 6 6/7	2 52 14 62 13 69 Long 5 84t 3 16 2 84t 9 43 Long 37 16 26 37 28 37 47 49 50 47 49 47 49 40 28 37 47 47 49 40 28 37 47 47 47 49 40 28 47 47 47 47 47 47 47 47 47 47	2 (( 2 1) 7 1 5 1 7
Bailey Palardy PEAM DPPONENTS * PUNT RETURNS Mar. Jones Bryant TEAM OPPONENTS * KICKOFF RETURNS Mar. Jones Smith Strong Dugger Montgomery TEAM DPPONENTS * FIELD GOALS Folk TEAM DPPONENTS	7 44 46 46 1/ 1/ 1/ 0/ (35G, LG, 4:	317 4 1874 4 2028 4 <b>Ret F</b> 17 8 25 18 1 <b>No.</b> <b>No.</b> 18 2 2 1 20 22 1 20 22 1 4/ 1 4/ 1 4/ 1 4/ 50G) (3	5.3 4 2.6 3 4.1 3 <b>C Yds</b> 1 4 5 32 1 16 <b>Yds</b> 340 31 48 37 88 484 472 <b>9 30-</b> 4 6/ 2 5/ 7G) (3	1.1 1 6.2 6 6.1 2 8 <b>Avg</b> 3 16.6 6 5.8 9 13.2 1 8. <b>Avg</b> 24.3 15.5 24.0 37.0 28.0 24.2 21.5 <b>39 40-</b> 6 7/1 6 7/1 6 6/7	2 52 14 62 13 69 Long 5 84t 3 16 2 84t 9 43 Long 37 16 26 37 28 37 47 49 50 47 49 47 49 40 28 37 47 47 49 40 28 37 47 47 47 49 40 28 47 47 47 47 47 47 47 47 47 47	2 (( 2 1) 7 1 5 1 7
Bailey Palardy PEAM DPPONENTS * PUNT RETURNS Mar. Jones Bryant TEAM OPPONENTS * KICKOFF RETURNS Mar. Jones Smith Strong Dugger Montgomery TEAM DPPONENTS Folk EEAM DPPONENTS Folk EEAM DPPONENTS Folk: () (28G,52N) 29G) (19G,45N) () (31	7 44 46 46 1/ 1/ 0/ (35G, 43N)	317 4 1874 4 2028 4 <b>Ret F</b> 17 8 25 18 1 <b>No.</b> 14 2 2 1 1 20 22 1 4/ 1 4/ 2 2 1 4/ 2 2 3 20 20 20 20 20 20 20 20 20 20	5.3 4 2.6 3 4.1 3 <b>C Yd</b> 4 28 1 4 5 32 1 16 <b>Yds</b> 340 31 48 37 28 484 472 <b>9 30</b> - 4 6/ 2 5/ 7G) (3 45G, 5	1.1 1 6.2 6 6.1 2 <b>s Avg</b> 3 16.6 6 5.8 9 13.2 1 8. <b>Avg</b> 24.3 15.5 24.0 37.0 28.0 24.0 37.0 24.0 37.0 24.0 37.0 24.0 37.0 24.0 37.0 24.0 37.0 24.0 37.0 24.0 37.0 24.0 37.0 24.0 37.0 24.0 37.0 24.0 37.0 24.0 37.0 24.0 37.0 24.0 37.0 24.0 37.0 24.0 37.0 24.0 37.0 24.0 37.0 26.0 27.5 20 37.0 26.0 37.0 27.5 20 37.0 20 37.0 20 37.0 20 37.0 20 37.0 20 37.0 20 37.0 20 37.0 20 37.0 20 37.0 20 37.0 20 37.0 20 20 37.0 20 37.0 20 37.0 20 20 20 37.0 20 37.0 20 20 20 20 37.0 20 20 20 20 20 20 20 20 20 20 20 20 20	2 52 14 62 13 69 <b>Long</b> 5 84t 3 16 2 84t 9 43 <b>Long</b> 16 26 37 16 26 37 47 49 50 47 49 50 47 49 50 47 49 50 43 50 47 47 50 43 50 47 50 50 43 50 50 50 50 50 50 50 50 50 50	2 (( 2 () 7 ) 5 ) 6 () 7 ) 7 ) 7 ) 7 ) 7 ) 7 ) 7 ) 7 ) 7 ) 7

6 51G) (42G,23G,38G,50G) (28G,45N) (39N,40G) (45G) 3

2-Pt Conv: TM 0-1, OPP 1-	2											
* PASSING	Att	Cmp	Yds	Cmp %	Yds/Att	TD	TD%	Int	Int%	Long	Sack/Lost	Rating
Mac Jones	195	134	1386	68.7	7.11	4	2.1	7	3.6	44t	21/ 134	80.8
Zappe	92	65	781	70.7	8.49	5	5.4	3	3.3	53	6/ 40	100.9
Hoyer	6	5	37	83.3	6.17	0	0.0	0	0.0	27	1/ 8	92.4
TEAM	293	204	2204	69.6	7.52	9	3.1	10	3.4	53	28/ 182	87.5
OPPONENTS	323	180	2116	55.7	6.55	12	3.7	11	3.4	63	36/ 233	74.0

4



## **2022** Defensive Statistics

PLAYER	Т	ACKL	ES		SACKS		IN	TERCE	PTIO	NS		FUM	BLES			SP	. TEA	MS	
Name	π	UT	Α	S	Yds	QH	Int	Yds	TD	PD	FF	FR	Yds	TD	TΤ	UT	Α	FF	FR
Ja'Whaun Bentley	63	29	34	2.0	17.0	5	1	7	0	1	0	0	0	0	1	1	0	0	0
Devin McCourty	46	37	9	0.0	0.0	0	2	36	0	5	0	0	0	0	0	0	0	0	0
Adrian Phillips	45	25	20	0.0	0.0	1	0	0	0	3	0	0	0	0	1	0	1	0	0
Matthew Judon	40	23	17	13.0	84.0	21	0	0	0	3	1	0	0	0	0	0	0	0	0
Deatrich Wise Jr.	37	21	16	6.5	33.5	8	0	0	0	3	2	0	0	0	0	0	0	0	0
Myles Bryant	36	20	16	0.0	0.0	0	1	11	0	5	0	0	0	0	1	1	0	0	0
Jahlani Tavai	35	16	19	1.5	12.5	4	0	0	0	0	0	0	0	0	0	0	0	0	0
Davon Godchaux	32	13	19	1.0	4.0	1	0	0	0	0	0	0	0	0	0	0	0	0	0
Jabrill Peppers	30	17	13	0.0	0.0	0	0	0	0	0	0	1	12	0	4	4	0	0	0
Kyle Dugger	30	18	12	1.0	8.0	1	1	0	0	3	0	1	59	1	4	3	1	0	0
Jalen Mills	27	23	4	0.0	0.0	0	2	28	0	4	0	0	0	0	0	0	0	0	0
Jonathan Jones	26	21	5	0.0	0.0	0	2	32	1	4	2	0	0	0	0	0	0	0	0
Jack Jones	25	20	5	0.0	0.0	0	2	40	1	5	1	1	0	0	0	0	0	0	0
Mack Wilson Sr.	23	8	15	1.5	10.0	2	0	0	0	1	1	0	0	0	4	2	2	0	0
Lawrence Guy Sr.	22	10	12	1.0	12.0	2	0	0	0	0	0	0	0	0	0	0	0	0	0
Raekwon McMillan	19	13	6	1.0	9.0	1	0	0	0	0	0	0	0	0	2	2	0	0	0
Anfernee Jennings	17	9	8	1.5	16.0	4	0	0	0	2	1	0	0	0	0	0	0	0	0
Christian Barmore	15	9	6	1.0	7.0	3	0	0	0	0	0	0	0	0	0	0	0	0	0
Josh Uche	11	10	1	4.0	18.0	3	0	0	0	0	0	0	0	0	0	0	0	0	0
Daniel Ekuale	6	4	2	0.0	0.0	1	0	0	0	1	0	0	0	0	0	0	0	0	0
Carl Davis Jr.	5	2	3	0.0	0.0	0	0	0	0	0	0	1	17	0	0	0	0	0	0
Marcus Jones	4	3	1	0.0	0.0	0	0	0	0	2	0	0	0	0	0	0	0	0	0
Sam Roberts	2	1	1	0.0	0.0	0	0	0	0	0	0	0	0	0	0	0	0	0	0
Shaun Wade	1	1	0	0.0	0.0	0	0	0	0	0	0	0	0	0	0	0	0	0	0
DaMarcus Mitchell	0	0	0	0.0	0.0	0	0	0	0	0	0	0	0	0	3	1	2	0	0
Brenden Schooler	0	0	0	0.0	0.0	0	0	0	0	0	0	0	0	0	9	8	1	0	2
Jake Bailey	0	0	0	0.0	0.0	0	0	0	0	0	0	0	0	0	2	2	0	0	0
Matthew Slater	0	0	0	0.0	0.0	0	0	0	0	0	0	0	0	0	4	1	3	0	0
Pierre Strong Jr.	0	0	0	0.0	0.0	0	0	0	0	0	0	0	0	0	4	4	0	0	0
Team	0	0	0	1.0	2.0	0	0	0	0	0	0	0	0	0	0	0	0	0	0
Joshuah Bledsoe	0	0	0	0.0	0.0	0	0	0	0	0	0	0	0	0	1	0	1	0	0
Cody Davis	0	0	0	0.0	0.0	0	0	0	0	0	0	0	0	0	6	3	3	0	0
	597	353	244	36.0	233.0	57	11	154	2	42	8	4	88	1	46	32	14	0	2

FUMBLES - LOST (13-7)						
		Own				
	No.	Lost	Rec	<b>O.B.</b>		
Nelson Agholor	2	2	0	0		
Kendrick Bourne	2	0	1	0		
Myles Bryant	1	0	1	0		
Mac Jones	2	1	0	0		
Jonnu Smith	1	0	1	0		
Cole Strange	0	0	1	0		
Rhamondre Stevenson	0	0	1	0		
J.J. Taylor	0	0	1	0		
Jakobi Meyers	1	1	0	0		
Bailey Zappe	4	3	0	0		
	13	7	6	0		

	KEY
TT-Total Tackles	Int/Yds-Interceptions/Yards Returned
UT-Unassisted Tackles	PD-Passes Defensed
A-Assisted Tackles	FF-Forced Fumbles

BLOCKE	D KICK	S	
	ХР	FG	Ρ
Jonathan Jones	0	0	1
Totals	0	0	1



#### **NEW ENGLAND PATRIOTS 2022 STATS PACK** PATRIOTS PARTICIPATION

V		Re	gular	Sea	son																	
Player	POS	GP	GS	DNP	INA	at MIA	at PIT	ВLТ	at GB	DET	at CLE	CHI	at NYJ	IND	CYN	at MIN	BUF	at ARZ	at LV	CIN	MIA	at BUF
Agholor, Nelson	WR	9	4	0	1	sub	sub	WR	WR	WR	х	sub	sub	sub	WR							
Andrews, David	С	8	8	0	2	С	С	С	С	С	С	С	х	х	С							
Bailey, Jake	Р	9	0	0	0	sub	sub	sub	sub	sub	sub	sub	sub	sub	IR							
Barmore, Christian	DL	6	3	0	3	sub	sub	sub	DL	DL	DL	X	X	X	IR							
Bentley, Ja'Whaun	LB	10	10	0	0	LB	LB	LB	LB	LB	LB	LB	LB	LB	LB							
Bledsoe, Joshuah	S WR	2	0	0	8	X	X	sub	X	X	X	X	sub	X	X							
Bourne, Kendrick Brown, Trent	OL	10	9	0	0	sub LT	sub LT	WR LT	sub LT	sub LT	sub LT	X LT	sub LT	WR LT	sub sub							
Bryant, Myles	DB	10	1	0	0	sub	sub	sub	sub	sub	sub	sub	sub	DB	sub							
Cajuste, Yodny	OL	5	2	1	0	sub	sub	sub		ed on		Sub	dnp	RT	RT							
Cannon, Marcus	OL	5	4	0	0	300	ps	ps	sub	JF	JF	RT	RT		ed on	ĪR						
Cardona, Joe	LS	10	0	0	0	sub	sub	sub	sub	sub	sub	sub	sub	sub	sub	11					_	
Collins, Jamie	LB	1	1	0	0					ps	ps	LB	ps	ps	ps							
Davis Jr., Carl	DL	10	2	0	0	sub	sub	sub	sub	sub	DL	DL	sub	sub	sub							
Davis, Cody	DB	6	0	0	0	sub	sub	sub	sub	sub	sub		ed on									
Dugger, Kyle	DB	8	8	0	2	S	S	х	S	S	S	S	х	S	S							
Ekuale, Daniel	DL	8	0	0	0			sub	sub	sub	sub	sub	sub	sub	sub							
Ferentz, James	OL	5	2	5	0	sub	dnp	dnp	dnp	dnp	dnp	sub	С	С	sub							
Folk, Nick	К	10	0	0	0	sub	sub	sub	sub	sub	sub	sub	sub	sub	sub							
Gilbert, Garrett	QB	0	0	2	0					dnp	dnp	ps	ps	ps	ps							
Godchaux, Davon	DL	10	10	0	0	DT	DT	DT	DT	DT	DT	DT	DT	DT	DT							
Guy Sr., Lawrence	DL	7	7	0	3	DE	DE	DE	х	х	х	DL	DL	DL	DL							
Harris, Damien	RB	8	7	0	2	RB	RB	RB	RB	RB	х	sub	RB	х	RB							
Harris, Kevin	RB	1	0	0	4	ps	ps	ps	ps	ps	sub	х	х	х	х							
Henry, Hunter	TE	10	9	0	0	TE	TE	TE	sub	TE	TE	TE	TE	TE	TE							
Herron, Justin	OL	0	0	2	0	dnp	dnp	trade	ed to t	he La		gas Ra										
Hines, Chasen	OL	0	0	5	2	х	х	dnp	dnp	dnp	dnp		Place	d on	IR							
Hoyer, Brian	QB	1	1	3	0	dnp	dnp	dnp	QB	Place	ed on	IR (1	0/6)									
Humphrey, Lil' Jordan	WR	6	2	0	0	sub	WR	sub	WR	sub	sub	ps	ps	ps								
Jennings, Anfernee	LB	9	2	0	1	x	sub	sub	sub	sub	LB	LB	sub	sub	sub							
Jones, Jack	DB	10	1	0	0	sub	sub	sub	RCB	sub	sub	sub	sub	sub	sub							
Jones, Jonathan	DB	9	9	0	1	LCB	LCB	LCB	LCB	LCB	x	LCB	LCB	LCB	LCB							
Jones, Mac	QB	7	7	0	3	QB	QB	QB	x	X	X	QB	QB	QB	QB							
Jones, Marcus	DB	9 10	8	0	1	sub	X	sub	sub	sub	sub	sub	sub	sub	sub							
Judon, Matthew	LB LB	2	0	0	0	LB sub	LB	LB	LB	LB	sub	sub	LB	LB	LB						_	
Langi, Harvey McCourty, Devin	DB	10	10	0	0	Sub	ps S	sub S	S	S	S	oractio S	S	S	S							
McMillan, Raekwon	LB	9	10	0	1	LB	sub	x	sub	sub	sub	sub	sub	sub	sub							
Meyers, Jakobi	WR	8	7	0	2	WR	WR	x	X	sub	WR	WR	WR	WR	WR							
Mills, Jalen	DB	9	9	0	1	RCB	RCB	A RCB	x	RCB	RCB	RCB	RCB	RCB	RCB							
Mitchell, DaMarcus	DL	9	0	0	1	sub	sub	sub	sub	X	sub	sub	sub	sub	sub							
Montgomery II, Ty	WR	1	0	0	0	sub		ed on		~	500	500	500	540	540						_	
Murray, Bill	OL	0	0	1	0	ps	ps	ps	ps	ps	ps	dnp	ps	ps	ps							
Onwenu, Mike	OL	10	10	0	0	RG	RG	RG	RG	RG	RG	RG	RG	RG	RG							
Palardy, Michael	Р	1	0	0	0										sub							
Parker, DeVante	WR	9	7	0	1	WR	WR	WR	WR	WR	sub	WR	WR	х	sub							
Peppers, Jabrill	DB	10	3	0	0	sub	sub	DB	sub	sub	sub	sub	DB	sub	DB							
Phillips, Adrian	DB	10	7	0	0	DB	DB	DB	DB	DB	DB	sub	S	sub	sub							
Roberts, Sam	DL	4	0	0	6	х	х	х	sub	sub	sub	sub	х	х	х							
Russey, Kody	OL	0	0	3	0	ps	ps	ps	ps	ps	ps	ps	dnp	dnp	dnp							
Schooler, Brenden	DB	10	0	0	0	sub	sub	sub	sub	sub	sub	sub	sub	sub	sub							
Slater, Matthew	WR	10	0	0	0	sub	sub	sub	sub	sub	sub	sub	sub	sub	sub							
Smith, Jonnu	TE	9	5	0	1	TE	sub	sub	TE	х	TE	sub	TE	sub	TE							
Sokol, Matt	TE	1	0	0	0	ps	ps	ps	ps	sub	ps	ps	ps	ps	ps							
Stevenson, Rhamondre	RB	10	3	0	0	sub	sub	sub	sub	sub	RB	RB	sub	RB	sub							
Strange, Cole	OL	10	10	0	0	LG	LG	LG	LG	LG	LG	LG	LG	LG	LG							
Strong Jr., Pierre	RB	8	0	0	2	х	sub	sub	sub	х	sub	sub	sub	sub	sub							
Tavai, Jahlani	LB	10	6	0	0	sub	sub	sub	sub	LB	LB	LB	LB	LB	LB							
Taylor, J.J.	RB	1	0	0	1	ps	ps	ps	ps	ps	ps	ps	ps	sub	X							
Thornton, Tyquan	WR	6	2	0	0	-		Rese	r	sub	sub	WR	sub	WR	sub							
Uche, Josh	LB	8	0	0	2	sub	sub	sub	sub	sub	X	х	sub	sub	sub							
Wade, Shaun	CB	1	0	2	7	х	dnp	х	dnp	х	sub	x	x	x	x							
Webb, Raleigh	WR	4	0	0	0		1.0	1.5	1.5			sub	sub	sub	sub							
Wilson Sr., Mack	LB	10	3	0	0	sub	LB	LB	LB	sub	sub	sub	sub	sub	sub							
Wise Jr., Deatrich	DL	10 9	9 7	0	0	DE	DE	DE	DE	DE	DE	sub	DE	DE	DE							
Wynn, Isaiah Zanna, Bailay	OL QB	9	2	0	1	RT	RT	RT	RT	RT	RT	X	sub	sub	LT							
Zappe, Bailey <b>Totals</b>	QB	451	220	27	63	х	Х	Х	sub	QB	QB	sub	dnp	dnp	dnp			I	I			
x - inactive / CAPS - starter									Due et:			15 1										

x - inactive / CAPS - starters / sub - played / dnp - did not play / ps - Practice Squad / JF - Jumbo Formation

6

KEY: Not on active roster



#### NEW ENGLAND PATRIOTS 2022 STATS PACK GAME-BY-GAME STARTERS

						2022 OE	FENSIVE	STARTERS E				
Date	Opponent	WR	LT	LG	С	RG	RT	TE	TE	WR	QB	RB
09/11	at Miami	Parker	Brown	Strange	Andrews	Onwenu	Wynn	Henry	Smith	Meyers	Mac Jones	D. Harris
09/18	at Pittsburgh	Parker	Brown	Strange	Andrews	Onwenu	Wynn	Henry	Humphrey (WR)	Meyers	Mac Jones	D. Harris
09/25	Baltimore	Parker	Brown	Strange	Andrews	Onwenu	Wynn	Henry	Agholor (WR)	Bourne	Mac Jones	D. Harris
10/02	at Green Bay	Parker	Brown	Strange	Andrews	Onwenu	Wynn	Smith	Humphrey (WR)	Agholor	Hoyer	D. Harris
10/02	Detroit	Parker	Brown	Strange	Andrews	Onwenu	Wynn	Henry	Cannon (JT)	Agholor	Zappe	D. Harris
10/16	at Cleveland	Meyers	Brown	Strange	Andrews	Onwenu	Wynn	Henry	Cannon (JT)	Smith (TE)	Zappe	Stevenson
10/24	Chicago	Parker	Brown	Strange	Andrews	Onwenu	Cannon	Henry	Thornton (WR)	Meyers	Mac Jones	Stevenson
10/21	at NY Jets	Parker	Brown	Strange	Ferentz	Onwenu	Cannon	Henry	Smith	Meyers	Mac Jones	D. Harris
11/06	Indianapolis	Bourne	Brown	Strange	Ferentz	Onwenu	Cajuste	Henry	Thornton (WR)	Meyers	Mac Jones	Stevenson
11/00	NY Jets	Agholor	Wynn	Strange	Andrews	Onwenu	Cajuste	Henry	Smith	Meyers	Mac Jones	D. Harris
11/24	at Minnesota	Agricioi	vvyiiii	Strange	Andrews	Onwend	Cujuste	Tierry	Sinici	Heyers	Fide Joines	D. Hullis
12/01	Buffalo											
12/01	at Arizona											
12/12	at Las Vegas											
12/10	Cincinnati											
01/01	Miami											
1/7or8	at Buffalo											
1/1010		l				2022 DE	FENSTVE	STARTERS E				
Date	Opponent	DL	DL	DL	LB	LB	LB	DB	LCB	RCB	S	S
09/11	at Miami	Wise	Godchaux	Guy	Judon	Bentley	McMillan	Phillips	Jo. Jones	Mills	Dugger	McCourty
09/18	at Pittsburgh	Wise	Godchaux	Guy	Judon	Bentley	Wilson	Phillips	Jo. Jones	Mills	Dugger	McCourty
09/25	Baltimore	Wise	Godchaux	Guy	Judon	Bentley	Wilson	Phillips	Jo. Jones	Mills	Peppers	McCourty
10/02	at Green Bay	Wise	Godchaux	,	Judon	Bentley	Wilson		Jo. Jones	Jack Jones		McCourty
10/02	Detroit	Wise	Godchaux		Judon	Bentley	Tavai	Phillips Phillips	Jo. Jones	Mills	Dugger Dugger	McCourty
10/05	at Cleveland	Wise	Godchaux			Bentley	Tavai	Phillips	Jennings (LB)	Mills	Dugger	McCourty
10/10	Chicago	Ca. Davis	Godchaux		Collins							
10/24	at NY Jets	Wise	Godchaux	Guy		Bentley	Tavai	Jennings (LB)	Jo. Jones Jo. Jones	Mills	Dugger	McCourty
11/06	Indianapolis	Wise	Godchaux	Guy Guy	Judon Judon	Bentley Bentley	Tavai Tavai	Peppers	Jo. Jones	Mills Mills	Phillips	McCourty McCourty
11/00	NY Jets	Wise	Godchaux			,	Tavai	Bryant			Dugger	,
11/24	at Minnesota	WISE	Gouchaux	Guy	Judon	Bentley	Idval	Peppers	Jo. Jones	Mills	Dugger	McCourty
12/01	Buffalo											
12/01	at Arizona											
12/12	at Las Vegas											
12/10	Cincinnati											
01/01	Miami											
1/7or8	at Buffalo											
177010	dt Ballalo			202	2 GAME-	BY-GAME	INACTV	FS				
Date	Opponent			202		DI-GAME	INACIVI	-5				
09/11	at Miami	Zappe	Roberts	Bledsoe	Hines	Wade	Jennings	Strong				
09/11	at Pittsburgh	Zappe	Roberts	Bledsoe	Hines	Marcus Jon	-	Og				
09/25	Baltimore	Zappe	Roberts	Meyers	Wade	McMillan	Dugger					
10/02	at Green Bay	Mac Jones	Mills	Bledsoe	Meyers	Guy	990					
10/02	Detroit	Mac Jones	Strong	Bledsoe	Wade	Guy	Smith	Mitchell				
10/16	at Cleveland	Mac Jones	Agholor	Bledsoe	D. Harris	Guy	Uche	Jon Jones				
10/24	Chicago	K. Harris	Bourne	Bledsoe	Wade	Barmore	Uche	Wynn				
10/30	at NY Jets	K. Harris	Andrews	Roberts	Wade	Barmore	Dugger	,				
11/06	Indianapolis	K. Harris	Andrews		Wade	Barmore	Parker	D. Harris	Bledsoe			
11/20	NY Jets	Bledsoe	Roberts	Harris	Wade	Taylor						
11/24	at Minnesota											
12/01	Buffalo											
12/12	at Arizona											
12/12	at Las Vegas											
12/24	Cincinnati											
01/01	Miami											
1/7or8	at Buffalo											
1//010												

# AS OF NOVEMBER 21, 2022

	v							EMBER 21, 2022			_
#	NAME	POS	нт	ALP	HABETICAL RO BORN		COLLEGE	H.S. HOMETOWN	#	NUMERICAL ROSTE	R POS
15	Agholor, Nelson	WR	6-0	198	5/24/1993	8	Southern California	Tampa, Fla.	1	DeVante Parker	WR
60	Andrews, David	С	6-3	300	7/10/1992	8	Georgia	Johns Creek, Ga.	2	Jalen Mills	DB
8	Bentley, Ja'Whaun	LB	6-2	244	8/24/1996	5	Purdue	Glenarden, Md.	3	Jabrill Peppers	DB
24	Bledsoe, Joshuah	S	5-11	201	12/30/1998	2	Missouri	Houston, Texas	4	Bailey Zappe	QB
84	Bourne, Kendrick	WR	6-1	190	8/4/1995 4/13/1993	6 8	Eastern Washington	Portland, Ore.	6	Nick Folk Ja'Whaun Bentlev	K
77 27	Brown, Trent Bryant, Myles	OL DB	6-8 5-9	370 185	1/2/1993	3	Florida Washington	Albany, Ga. Pasadena, Claif.	8 9	Matthew Judon	LB LB
72	Cajuste, Yodny	OL	6-5	310	2/21/1996	4	West Virginia	Miami, Fla.	10	Mac Jones	QB
49	Cardona, Joe	LS	6-3	245	4/16/1992	8	Navy	El Cajon, Calif.	11	Tyquan Thornton	WR
98	Davis Jr., Carl	DL	6-5	320	3/2/1992	8	Iowa	Detroit, Mich.	13	Jack Jones	DB
23	Dugger, Kyle	DB	6-2	220	3/22/1996	3	Lenoir-Rhyne	Decatur, Ga.	15	Nelson Agholor	WR
95	Ekuale, Daniel	DL	6-3	305	1/13/1994	4	Washington State	Pago Pago, Amer. Somoa	16	Jakobi Meyers	WR
65 6	Ferentz, James Folk, Nick	OL K	6-2 6-1	300 222	6/5/1989 11/5/1984	7 15	lowa Arizona	lowa City, lowa Sherman Oaks, Calif.	17 18	Michael Palardy Matthew Slater	P WR
92	Godchaux, Davon	DL	6-3	311	11/11/1994	6	Louisiana State	Plaquemine, La.	21	Adrian Phillips	DB
93	Guy Sr., Lawrence	DL	6-4	315	3/17/1990		Arizona State	Las Vegas, Nev.	23	Kyle Dugger	DB
37	Harris, Damien	RB	5-11	213	2/11/1997	4	Alabama	Richmond, Ky.	24	Joshuah Bledsoe	s
36	Harris, Kevin	RB	5-10	225	11/17/2000	R	South Carolina	Hinesville, Ga.	25	Marcus Jones	DB
85	Henry, Hunter	TE	6-5	250	12/7/1994	7	Arkansas	Little Rock, Ark.	26	Shaun Wade	CB
58 13	Jennings, Anfernee	LB	6-3 5-11	259 175	5/1/1997	3 R	Alabama Arizona State	Dadeville, Ala.	27	Myles Bryant	DB LB
31	Jones, Jack Jones, Jonathan	DB	5-11	175	12/20/1997 9/20/1993	7	Auburn	Long Beach, Calif. Carrollton, Ga.	30	Mack Wilson Sr. Jonathan Jones	DB
10	Jones, Mac	QB	6-3	214	9/5/1998	2	Alabama	Jacksonville, Fla.	32	Devin McCourty	DB
25	Jones, Marcus	DB	5-8	175	10/22/1998	R	Houston	Enterprise, Ala.	35	Pierre Strong Jr.	RB
9	Judon, Matthew	LB	6-3	261	8/15/1992	7	Grand Valley State	West Bloomfield, Mich.	36	Kevin Harris	RB
32	McCourty, Devin	DB	5-10	195	8/13/1987	13	Rutgers	Nyack, N.Y.	37	Damien Harris	RB
50	McMillan, Raekwon	LB	6-2	242	11/17/1995	6	Ohio State	Hinseville, Ga.	38	Rhamondre Stevenson	RB
16 2	Meyers, Jakobi Mills, Jalen	WR DB	6-2 6-0	200 191	11/9/1996 4/6/1994	4	North Carolina State Louisiana State	Lithonia, Ga. Dallas, Texas	41 42	Brenden Schooler	DB RB
97	Mills, Jalen Mitchell, DaMarcus	DB	6-0 6-3	191 260	4/6/1994 12/13/1998	R	Purdue	Dallas, Texas Thibodaux, La.	42	J.J. Taylor Raleigh Webb	WR
71	Onwenu, Mike	OL	6-3	350	12/10/1997	3	Michigan	Detroit, Mich.	44	Jahlani Tavai	LB
17	Palardy, Michael	P	5-11	200	7/6/1992	7	Tennessee	Ft. Lauderdale, Fla.	49	Joe Cardona	LS
1	Parker, DeVante	WR	6-3	219	1/20/1993	8	Louisville	Louisville, Ky.	50	Raekwon McMillan	LB
3	Peppers, Jabrill	DB	5-11	215	3/4/1995	6	Michigan	Paramus, N.J.	55	Josh Uche	LB
21	Phillips, Adrian	DB	5-11	210	3/28/1992	9	Texas	Garland, Texas	58	Anfernee Jennings	LB
96 66	Roberts, Sam	DL OL	6-5 6-2	295 300	4/14/1998 5/14/1998	R R	Northwest Missouri St. Houston		60 65	David Andrews	C OL
41	Russey, Kody Schooler, Brenden	DB	6-2 6-1	205	5/30/1997	R	Texas	Burleson, Texas Dana Point, Calif.	66	James Ferentz Kody Russey	OL
18	Slater, Matthew	WR	6-0	205	9/9/1985	15	UCLA	Anaheim, Calif.	69	Cole Strange	OL
81	Smith, Jonnu	TE	6-3	248	8/22/1995	6	Florida Internnational	Ocala, Fla.	71	Mike Onwenu	OL
38	Stevenson, Rhamondre	RB	6-0	230	2/23/1998	2	Oklahoma	Las Vegas, Nev.	72	Yodny Cajuste	OL
69	Strange, Cole	OL	6-5	305	7/31/1998	R	Chattanooga	Knoxville, Tenn.	76	Isaiah Wynn	OL
35	Strong Jr., Pierre	RB	5-11	205	12/10/1998	R	South Dakota State	Little Rock, Ark.	77	Trent Brown	OL
48 42	Tavai, Jahlani	LB RB	6-2 5-6	246 185	9/28/1996 1/4/1998	4 3	Hawaii Arizona	Inglewood, Calif.	81 84	Jonnu Smith Kendrick Bourne	TE WR
42	Taylor, J.J. Thornton, Tyquan	WR	5-6 6-2	182	8/7/2000	R	Baylor	Corono, Calif. Miami, Fla.	84 85	Hunter Henry	TE
55	Uche, Josh	LB	6-3	245	9/18/1998	3	Michigan	Miami, Fla.	91	Deatrich Wise Jr.	DL
26	Wade, Shaun	СВ	6-1	191	9/16/1998	2	Ohio State	Jacksonville, Fla.	92	Davon Godchaux	DL
44	Webb, Raleigh	WR	6-2	204	12/28/1997	R	The Citadel	Acworth, Ga.	93	Lawrence Guy Sr.	DL
30	Wilson Sr., Mack	LB	6-1	233	2/14/1998	4	Alabama	Montgomery, Ala.	95	Daniel Ekuale	DL
91	Wise Jr., Deatrich	DL	6-5	275	7/26/1994	6	Arkansas	Carrollton, Texas	96	Sam Roberts	DL
76 4	Wynn, Isaiah	OL QB	6-2	310 220	12/9/1995 4/26/1999	5	Georgia	St. Petersburg, Fla.	97 98	DaMarcus Mitchell	DL DL
4	Zappe, Bailey	QB	6-1	220	4/26/1999	R	Western Kentucky	Victroria, Texas	90	Carl Davis Jr.	DL
PRAC	TICE SQUAD								PRAC	TICE SQUAD	
#	NAME	POS	HT	wт	BORN	YR	COLLEGE	H.S. HOMETOWN	#	NAME	POS
86	Bowden Jr., Lynn	WR	6-1	203	10/14/1997	3	Kentucky	Youngstown, Ohio	19	Garrett Gilbert	QB
99	Collins Sr., Jamie	LB	6-3	255	10/20/1989	10 5	Southern Mississippi	McCall Creek, Miss.	29	Brad Hawkins	DB LB
19 29	Gilbert, Garrett Hawkins, Brad	QB DB	6-4 6-1	221 221	7/1/1991 7/26/1998	ə R	Southern Methodist Michigan	Austin, Texas Camden, N.J.	43 45	Calvin Munson Cameron McGrone	LB
29 67	Hawkins, Brad Howerton,Hayden	OL	6-3	300	2/11/1998	R	Southern Methodist	Katy, Texas	45 62	Bill Murray	OL
45	McGrone, Cameron	LB	6-1	236	6/22/2000	2	Michigan	Indianapolis, Ind.	67	Hayden Howerton	OL
43	Munson, Calvin	LB	6-1	235	12/27/1994	4	San Diego State	St. Charles, Mo.	68	Hunter Thedford	TE
62	Murray, Bill	OL	6-4	265	7/3/1997	1	William & Mary	Morristown, N.J.	70	Jeremiah Pharms Jr.	DL
82	Nixon, Tre	WR	6-2	180	1/26/1998	1	Central Florida	Viera, Fla.	82	Tre Nixon	WR
70 87	Pharms Jr., Jeremiah	DL TE	6-3 6-5	275 249	10/16/1996 11/9/1995	1	Friends Michigan State	Stockton, Calif.	86 87	Lynn Bowden Jr. Matt Sokol	WR TE
87 68	Sokol, Matt Thedford, Hunter	OL	6-5 6-6	249	11/9/1995 4/15/1997	1	Utah	Rochester Hills, Mich. Comanche, Texas	87	Matt Sokol Scotty Washington	TE
88	Washington, Scotty	TE	6-5	247	7/26/1997	1	Wake Forest	Washington, D.C.	99	Jamie Collins Sr.	LB
	RVE/INJURED									RVE/INJURED	
#	NAME Bailay Jaka	POS	HT	WT	BORN		COLLEGE	H.S. HOMETOWN	#	NAME Brian Hover	POS
7 90	Bailey, Jake Barmore, Christian	P DL	6-2 6-5	205 310	6/18/1997 7/28/1999	4 2	Stanford Alabama	Solana Beach, Calif. Philadelphia, Pa.	5 7	Brian Hoyer Jake Bailey	QB P
61	Cannon, Marcus	OL	6-6	335	5/6/1988	11	Texas Christian	Odessa, Texas	14	Ty Montgomery II	WR
22	Davis, Cody	DB	6-2	203	6/6/1989	10	Texas Tech	Stephenville, Texas	17	Kristian Wilkerson	WR
63	Hines, Chasen	OL	6-3	330	4/3/2000	R	Louisiana State	Marshall, Texas	22	Cody Davis	DB
5	Hoyer, Brian	QB	6-2	216	10/13/1985		Michigan State	North Olmstead, Ohio	33	Joejuan Williams	СВ
14	Montgomery II, Ty	WR	6-0	216	1/22/1993	8	Stanford	Dallas, Texas	51	Ronnie Perkins	LB
51 17	Perkins, Ronnie Wilkerson Kristian	LB	6-3	253	9/29/1999	2	Oklahoma Southoast Missouri St	St. Louis Mo.	61	Marcus Cannon	OL
17 33	Wilkerson, Kristian Williams, Joejuan	WR CB	6-2 6-3	201 212	1/10/1997 12/6/1997	1 4	Southeast Missouri St. Vanderbilt	Memphis, Tenn. Nashville, Tenn.	63 90	Chasen Hines Christian Barmore	OL DL
- 55	····iuiiia, 000juaii	00	0-0	-14	12/0/1001		• and of one				
PRAC	TICE SQUAD RESERVE/									TICE SQUAD RESERVE/IN	
#	NAME	POS	HT	WT	BORN		COLLEGE	H.S. HOMETOWN	#	NAME	POS
74	Ray, LaBryan	DL	6-4	290	12/5/1997	R	Alabama	Madison, Ala.	74	LaBryan Ray	DL
RECE	RVE/NON FOOTBALL IN								DECE	RVE/NON-FOOTBALL	
#	NAME	POS	нт	WT	BORN	YR	COLLEGE	H.S. HOMETOWN	#	NAME	POS
47	Nordin, Quinn	K	6-1	196	8/16/1998		Michigan	Rockford, Mich.	47	Quinn Nordin	K
64	Stueber, Andrew	OL	6-6	325	7/1/1999		Michigan	Darien, Conn.	64	Andrew Stueber	OL

#### HEAD COACH: BILL BELICHICK

HEAD COACH: BILL BELICHICK ASSISTANTS: Can Achord, Special Teams Coordinator; Brian Belichick, Safeties; Steve Belichick, Linebackers; V'Angelo Bentley, NFL Coaching Fellowship/Defense; Troy Brown, Wide Receivers/Kickoff Returners; Moses Cabrera, Head Strength and Conditioning; Nick Caley, Tight Ends; DeMarcus Covington, Defensive Line; Ross Douglas, Wide Receivers/NFL Coaching Fellowship; Joe Houston, Special Teams Assistant; Tyler Hughes, Offensive Assistant; Joe Judge, Offensive Assistant/Quarterbacks; Deron Mayo, Strength and Conditioning Assistant; Jerod Mayo, Linebackers; Matt Patricia, Senior Football Advisor/Offensive Line; Mike Pellegrino, Cornerbacks; Evan Rothstein, Offensive Assistant; Vinnie Sunseri, Running Backs; Billy Yates, Assistant Offensive Line

## **2022 NUMERICAL ROSTER**

	<b>v</b> —			No	vember 2	1, 2022		
#	NAME	POS	HT	WT	AGE	YR	COLLEGE	HOW ACQ.
1	DeVante Parker	WR	6-3	219	29	8	Louisville	TR (MIA)-22
2	Jalen Mills	DB	6-0	191	28	7	Louisiana State	UFA (PHI)-21
3	Jabrill Peppers	DB	5-11	215	27	6	Michigan	UFA (NYG)-22
4	Bailey Zappe	QB	6-1	220	23	R	Western Kentucky	D4c-22
6	Nick Folk	ĸ	6-1	222	38	15	Arizona	FA-20
8	Ja'Whaun Bentley	LB	6-2	244	26	5	Purdue	D5-18
9	Matthew Judon	LB	6-3	261	30	7	Grand Valley State	UFA (BAL)-21
10	Mac Jones	QB	6-3	214	24	2	Alabama	D1-21
11	Tyquan Thornton	WR	6-2	182	22	R	Baylor	D2-22
13	Jack Jones	DB	5-11	175	24	R	Arizona State	D4a-22
15	Nelson Agholor	WR	6-0	198	29	8	Southern California	UFA (LV)-21
16	Jakobi Meyers	WR	6-2	200	26	4	North Carolina State	FA-19
17	Michael Palardy	Р	5-11	200	30	7	Tennessee	FA-22
18	Matthew Slater	WR	6-0	205	37	15	UCLA	D5-08
21	Adrian Phillips	DB	5-11	210	30	9	Texas	UFA (LAC)-20
23	Kyle Dugger	DB	6-2	220	26	3	Lenoir-Rhyne	D2a-20
24	Joshuah Bledsoe	s	5-11	201	23	2	Missouri	D6a-21
25	Marcus Jones	DB	5-8	175	24	R	Houston	D3-22
26	Shaun Wade	CB	6-1	191	24	2	Ohio State	TR (BAL)-21
27	Myles Bryant	DB	5-9	185	24	3	Washington	FA-20
30	Mack Wilson Sr.	LB	6-1	233	24	4	Alabama	TR (CLE)-22
31	Jonathan Jones	DB	5-10	190	29	7	Auburn	FA-16
32	Devin McCourty	DB	5-10	195	35	13	Rutgers	D1-10
35	Pierre Strong Jr.	RB	5-11	205	23	R	South Dakota State	D4b-22
36	Kevin Harris	RB	5-10	225	22	R	South Carolina	D6a-22
37	Damien Harris	RB	5-11	213	25	4	Alabama	D3b-19
38	Rhamondre Stevenson	RB	6-0	230	24	2	Oklahoma	D4-21
41	Brenden Schooler	DB	6-1	205	25	R	Texas	FA-22
42	J.J. Taylor	RB	5-6	185	24	3	Arizona	FA-20
44	Raleigh Webb	WR	6-2	204	24	R	The Citadel	FA-22
48	Jahlani Tavai	LB	6-2	246	26	4	Hawaii	FA-21
49	Joe Cardona	LS	6-3	245	30	8	Navy	D5-15
50	Raekwon McMillan	LB	6-2	242	27	6	Ohio State	UFA (LV)-21
55	Josh Uche	LB	6-3	245	24	3	Michigan	D2b-20
58	Anfernee Jennings	LB	6-3	259	25	3	Alabama	D3a-20
60	David Andrews	с	6-3	300	30	8	Georgia	FA-15
65	James Ferentz	OL	6-2	300	33	7	Iowa	FA-17
66	Kody Russey	OL	6-2	300	24	R	Houston	FA-22
69	Cole Strange	OL	6-5	305	24	R	Chattanooga	D1-22
71	Mike Onwenu	OL	6-3	350	24	3	Michigan	D6a-20
72	Yodny Cajuste	OL	6-5	310	26	4	West Virginia	D3c-19
76	Isaiah Wynn	OL	6-2	310	26	5	Georgia	D1a-18
77	Trent Brown	OL	6-8	370	29	8	Florida	TR (LV)-21
81	Jonnu Smith	TE	6-3	248	27	6	Florida International	UFA (TEN)-21
84	Kendrick Bourne	WR	6-1	190	27	6	Eastern Washington	UFA (SF)-21
85	Hunter Henry	TE	6-5	250	27	7	Arkansas	UFA (LAC)-21
91	Deatrich Wise Jr.	DL	6-5	275	28	6	Arkansas	D4-17
92	Davon Godchaux	DL	6-3	311	28	6	Louisiana State	UFA (MIA)-21
93	Lawrence Guy Sr.	DL	6-4	315	32	12	Arizona State	UFA (BAL)-17
95	Daniel Ekuale	DL	6-3	305	28	4	Washington State	FA-22
96	Sam Roberts	DL	6-5	295	24	R	Northwest Missouri St.	D6b-22
97	DaMarcus Mitchell	DL	6-3	260	23	R	Purdue	FA-22
98	Carl Davis Jr.	DL	6-5	320	30	8	Iowa	FA-20

	PRACTICE SQUAD							
#	NAME	POS	HT	WT	AGE	YR	COLLEGE	HOW ACQ.
19	Garrett Gilbert	QB	6-4	221	31	5	Southern Methodist	FA-22
29	Brad Hawkins	DB	6-1	221	24	R	Michigan	FA-22
43	Calvin Munson	LB	6-1	235	27	4	San Diego St.	FA-22
45	Cameron McGrone	LB	6-1	236	22	2	Michigan	D5-21
62	Bill Murray	OL	6-4	265	25	1	William & Mary	FA-20
67	Hayden Howerton	OL	6-3	300	23	R	Southern Methodist	FA-22
68	Hunter Thedford	TE	6-6	260	25	1	Utah	FA-22
70	Jeremiah Pharms Jr.	DL	6-3	275	26	1	Friends	FA-22
82	Tre Nixon	WR	6-2	180	24	1	Central Florida	D7-21
86	Lynn Bowden Jr.	WR	6-1	203	25	3	Kentucky	FA-22
87	Matt Sokol	TE	6-5	249	27	1	Michigan State	CW (DET)-22
88	Scotty Washington	TE	6-5	247	25	1	Wake Forest	FA-22
99	Jamie Collins Sr.	LB	6-3	255	33	10	Southern Mississippi	FA-22

#	NAME	POS	HT	WT	AGE	YR	COLLEGE	DATE
5	Brian Hoyer	QB	6-2	216	37	14	Michigan State	(10/6/22)
7	Jake Bailey	Р	6-2	205	25	4	Stanford	(11/19/22)
14	Ty Montgomery II	WR	6-0	216	29	8	Stanford	(9/13/22)
17	Kristian Wilkerson	WR	6-2	201	25	1	Southeast Missouri State.	(8/30/22)
22	Cody Davis	DB	6-2	203	33	10	Texas Tech	(10/18/22)
33	Joejuan Williams	CB	6-3	212	24	4	Vanderbilt	(8/16/22)
51	Ronnie Perkins	LB	6-3	253	23	2	Oklahoma	(8/23/22)
61	Marcus Cannon	OL	6-6	335	34	11	Texas Christian	(11/5/22)
63	Chasen Hines	OL	6-3	330	22	R	Louisiana State	(10/29/22)
90	Christian Barmore	DL	6-5	310	23	2	Alabama	(11/18/22)

	PRACTICE SQUAD R	ESERVE/INJU	IRED					
#	NAME	POS	HT	WT	AGE	YR	COLLEGE	DATE
74	LaBryan Ray	DL	6-4	290	24	R	Alabama	(10/26/22)
	RESERVE/NON FOOT	BALL INJUR	Y					
#	NAME	POS	HT	WT	AGE	YR	COLLEGE	HOW ACQ.
47	Quinn Nordin	к	6-1	196	24	2	Michigan	FA-21
64	Andrew Stueber	OL	6-6	325	23	R	Michigan	D7-22



## **2022** POSITIONAL ROSTER

	V				November 21,	2022		
					DEFENSE (2			
#	NAME	POS	нт	wт	BORN	YR	COLLEGE	H.S. HOMETOWN
DEFEN	SIVE LINE (7)							
98	Davis Jr., Carl	DL	6-5	320	3/2/1992	8	Iowa	Detroit, Mich.
95	Ekuale, Daniel	DL	6-3	305	1/13/1994	4	Washington State	Pago Pago, American Somoa
92	Godchaux, Davon	DL	6-3	311	11/11/1994	6	Louisiana State	Plaquemine, La.
93	Guy Sr., Lawrence	DL	6-4	315	3/17/1990	12	Arizona State	Las Vegas, Nev.
97	Mitchell, DaMarcus	DL	6-3	260	12/13/1998	R	Purdue	Thibodaux, La.
96	Roberts, Sam	DL	6-5	295	4/14/1998	R	Northwest Missouri St.	Waynesville, Mo.
91	Wise Jr., Deatrich	DL	6-5	275	7/26/1994	6	Arkansas	Carrollton, Texas
	ACKER (7)							
8	Bentley, Ja'Whaun	LB	6-2	244	8/24/1996	5	Purdue	Glenarden, Md.
58	Jennings, Anfernee	LB	6-3	259	5/1/1997	3	Alabama	Dadeville, Ala.
9	Judon, Matthew	LB	6-3	261	8/15/1992	7	Grand Valley State	West Bloomfield, Mich.
50	McMillan, Raekwon	LB	6-2	242	11/17/1995	6	Ohio State	Hinsevilla, Ga.
48	Tavai, Jahlani	LB	6-2	246	9/28/1996	4	Hawaii	Inglewood, Calif.
55	Uche, Josh	LB	6-3	245	9/18/1998	3	Michigan	Miami, Fla.
30	Wilson Sr., Mack SIVE BACK (12)	LB	6-1	233	2/141998	4	Alabama	Montogomery, Ala.
24	Bledsoe, Joshuah	S	5-11	201	12/30/1998	2	Missouri	Houston, Texas
24	Bryant, Myles	DB	5-11	185	1/2/1998	3	Washington	Pasadena, Calif
23	Dugger, Kyle	DB	6-2	220	3/22/1996	3	Lenoir-Rhyne	Decatur, Ga.
13	Jones, Jack	DB	5-11	175	12/20/1997	R	Arizona State	Long Beach, Calif.
31	Jones, Jonathan	DB	5-10	190	9/20/1993	7	Auburn	Carrollton, Ga.
25	Jones, Marcus	DB	5-8	175	10/22/1998	R	Houston	Enterpirse, Ala.
32	McCourty, Devin	DB	5-10	195	8/13/1987	13	Rutgers	Nyack, N.Y.
2	Mills, Jalen	DB	6-0	191	4/6/1994	7	Louisiana State	Dallas, Texas
3	Peppers, Jabrill	DB	5-11	215	3/4/1995	6	Michigan	Paramus, N.J.
21	Phillips, Adrian	DB	5-11	210	3/28/1992	9	Texas	Garland, Texas
41	Schooler, Brenden	DB	6-1	205	5/30/1997	R	Texas	Dana Point, Calif.
26	Wade, Shaun	CB	6-1	191	9/16/1998	2	Ohio State	Jacksonville, Fla.
		-	-	-	OFFENSE (2			
#	NAME	POS	нт	wт	BORN	YR	COLLEGE	H.S. HOMETOWN
OFFEN	SIVE LINE (8)							
60	Andrews, David	С	6-3	300	7/10/1992	8	Georgia	Johns Creek, Ga.
77	Brown, Trent	OL	6-8	370	4/13/1993	8	Florida	Albany, Ga.
72	Cajuste, Yodny	OL	6-5	310	2/21/1996	4	West Virginia	Miami, Fla.
65	Ferentz, James	OL	6-2	300	6/5/1989	7	lowa	Iowa City, Iowa
71	Onwenu, Mike	OL	6-3	350	12/10/1997	3	Michigan	Detroit, Mich.
66	Russey, Kody	OL	6-2	300	5/14/1998	R	Houston	Burleson, Texas
69	Strange, Cole	OL	6-5	305	7/31/1998	R	Chattanooga	Knoxville, Tenn.
76	Wynn, Isaiah	OL	6-2	310	12/9/1995	5	Georgia	St. Petersburg, Fla.
	TERBACK (2)							
10	Jones, Mac	QB	6-3	214	9/5/1998	2	Alabama	Jackconville, Fla.
4	Zappe, Bailey	QB	6-0	210	4/26/1999	R	Western Kentucky	Victoria, Texas
	RECEIVER (7)			100	5/24/4002		o 11 o 117 i	
15	Agholor, Nelson	WR	6-0	198	5/24/1993	8	Southern California	Tampa, Fla.
84 16	Bourne, Kendrick	WR WR	6-1 6-2	190 200	8/4/1995	6 4	Eastern Washington North Carolina State	Portland, Ore.
10	Meyers, Jakobi Parker, DeVante	WR	6-3	200	11/9/1996	8	Louisville	Lithonia, Ga. Louisville, Ky.
18	Slater, Matthew	WR	6-0	219	1/20/1993 9/9/1985	15	UCLA	Anaheim, Calif.
10	Thornton, Tyquan	WR	6-2	182	8/7/2000	R	Baylor	Miami, Fla.
44	Webb, Raleigh	WR	6-2	204	12/28/1997	R	The Citadel	Acworth, Ga.
	ING BACK (5)	WIX.	02	201	12/20/1997	IX.		Acwordt, Gu.
37	Harris, Damien	RB	5-11	213	2/11/1997	4	Alabama	Richmond, Ky.
36	Harris, Kevin	RB	5-10	225	11/17/2000	R	South Carolina	Hinsevilla, Ga.
38	Stevenson, Rhamondre	RB	6-0	230	2/23/1998	2	Oklahoma	Las Vegas, Nev.
35	Strong Jr., Pierre	RB	5-11	205	12/10/1998	R	South Dakota State	Little Rock, Ark.
42	Taylor, J.J.	RB	6-6	185	1/4/1998	3	Arizona	Corono, Calif.
TIGHT	END (2)							
85	Henry, Hunter	TE	6-5	250	12/7/1994	7	Arkansas	Little Rock, Ark.
81	Smith, Jonnu	TE	6-3	248	8/22/1995	6	Florida International	Ocala, Fla.
					SPECIALISTS			
#	NAME	POS	HT	WT	BORN	YR	COLLEGE	H.S. HOMETOWN
	ALISTS (3)							
49	Cardona, Joe	LS	6-3	245	4/16/1992	8	Navy	El Cajon, Calif.
6	Folk, Nick	К	6-1	222	11/5/1984	15	Arizona	Sherman Oaks, Calif.
17	Palardy, Michael	Р	5-11	200	7/6/1992	7	Tennessee	Ft. Lauderdale, Fla.
	NAME	DOG			ESERVE/INJUR			
#		POS	HT	WT	BORN	YR	COLLEGE	H.S. HOMETOWN
RESER	RVE/INJURED (10) Bailey, Jake	Р	6-2	205	6/18/1997	4	Stanford	Solana Beach, Calif.
90	Barmore, Christian	DL	6-2	205 310	6/18/1997 7/28/1999	4	Alabama	Philadelphia, Pa.
90 61	Cannon, Marcus	OL	6-5 6-6	310	5/6/1999 5/6/1988	11	Alabama Texas Christian	Odessa, Texas
22	Davis, Cody	DB	6-0 6-2	203	6/6/1988	10	Texas Tech	Stephenville, Texas
63	Hines, Chasen	OL	6-3	330	4/3/2000	R	Louisiana State	Marshall, Texas
5	Hoyer, Brian	QB	6-2	216	10/13/1985	14	Michigan State	North Olmsted, Ohio
14	Montgomery II, Ty	QВ WR	6-0	210	1/22/1993	8	Stanford	Dallas, Texas
51	Perkins, Ronnie	LB	6-3	253	9/29/1999	2	Oklahoma	St. Louis, Mo.
17	Wilkerson, Kristian	WR	6-2	201	1/10/1997	1	Southeast Missouri State	Memphis, Tenn.
33	Williams, Joejuan	CB	6-3	212	12/6/1997	4	Vanderbilt	Nashville, Tenn.
					/NON-FOOTBA			
#	NAME	POS	нт	WT	BORN	YR	COLLEGE	H.S. HOMETOWN
	RVE/NFI (2)							
47	Nordin, Quinn	К	6-1	196	8/16/1998	2	Michigan	Rockford, Mich.
64	Stueber, Andrew	OL	6-6	325	7/1/1998	R	Michigan	Darien, Conn.
-								



UPDATED: November 21, 2022

OF DATED.	November 21, 2022		WAIVERS (0) /	<b>ROOKIE AND FIRST-YEAR</b>
<u>YEAR</u> 2008	DRAFTEES (23) Matthew Slater (5)	VETERAN FREE AGENTS (17)	TRADES (4)	<u>FREE AGENTS (9)</u>
2010	Devin McCourty (1)			
2015	Joe Cardona (5)			David Andrews (fa)
2016				Jonathan Jones (fa)
2017	Deatrich Wise Jr. (4)	James Ferentz (fa) (HOU) Lawrence Guy Sr. (7) (GB)		
2018	Isaiah Wynn (1a) Ja'Whaun Bentley (5)			
2019	Damien Harris (3b) Yodny Cajuste (3c)	Nick Folk (6) (DAL)		Jakobi Meyers (fa)
2020	Kyle Dugger (2a) Josh Uche (2b) Anfernee Jennings (3a) Mike Onwenu (6a)	Carl Davis Jr. (3) (BAL) Adrian Phillips (fa) (SD)		Myles Bryant (fa) J.J. Taylor (fa)
2021	Mac Jones (1) Rhamondre Stevenson (4) Joshuah Bledsoe (6a)	Nelson Agholor (1) (PHI) Kendrick Bourne (fa) (SF) Davon Godchaux (5) (MIA) Hunter Henry (2) (LAC) Matthew Judon (5) (BAL) Raekwon McMillan (2) (MIA) Jalen Mills (7) (PHI) Jahlani Tavai (2) (DET) Jonnu Smith (3) (TEN)	Trent Brown (7) (tr-LV) Shaun Wade (5) (tr-BAL)	
2022	Cole Strange (1) Tyquan Thornton (2) Marcus Jones (3) Jack Jones (4a) Pierre Strong Jr. (4b) Bailey Zappe (4c) Kevin Harris (6a) Sam Roberts (6b)	Daniel Ekuale (fa) (CLE) Michael Palardy (fa) (OAK) Jabrill Peppers (1) (CLE)	DeVante Parker (1) (tr-MIA) Mack Wilson Sr. (5) (tr-CLE)	DaMarcus Mitchell (fa) Kody Russey (fa) Brenden Schooler (fa) Raleigh Webb (fa) (BAL)
(#) – indica	m in parenthesis is the playe ites round drafted ates non-drafted free agents	-	RESERVE/INJURED Jake Bailey (5b) Christian Barmore (2) Marcus Cannon (5) (NE) Cody Davis (fa) (STL) Chasen Hines (6c) Brian Hoyer (fa) (NE) Ty Montgomery II (3) (GB) Ronnie Perkins (3)	RESERVE/NFI LIST Quinn Nordin (fa) Andrew Stueber (7)

Kristian Wilkerson (fa) (TEN) Joejuan Williams (2)

<		JNOFFICIAL D	DEPTH CHART
	V		ed by Patriots Media Relations
		OFFE	
WR:	15 Nelson Agholor	84 Kendrick Bourne	11 Tyquan Thornton 18 Matthew Slater
LT:	77 Trent Brown	72 Yodny Cajuste	
LG:	69 Cole Strange	65 James Ferentz	
C:	60 David Andrews	66 Kody Russey	
RG:	71 Mike Onwenu	65 James Ferentz	
RT:	76 Isaiah Wynn	72 Yodny Cajuste	
TE:	85 Hunter Henry OR	81 Jonnu Smith	
WR:	16 Jakobi Meyers	1 DeVante Parker	44 Raleigh Webb
QB:	10 Mac Jones	4 Bailey Zappe	
RB:	37 Damien Harris	35 Pierre Strong Jr.	
RB:	38 Rhamondre Stevenson	42 J.J. Taylor	<u>36 Kevin Harris</u>
LE:	91 Deatrich Wise Jr.	DEFE <u>97</u> DaMarcus Mitchell	96 Sam Roberts
DL:	92 Davon Godchaux	95 Daniel Ekuale	<u>30 Jam Roberts</u>
DL:	98 Carl Davis Jr.	95 Daniel Ekuale	
RE:	93 Lawrence Guy Sr.	96 Sam Roberts	
LB:	9 Matthew Judon	55 Josh Uche	58 Anfernee Jennings
LB:	8 Ja'Whaun Bentley	30 Mack Wilson Sr.	
LB:	48 Jahlani Tavai	50 Raekwon McMillan	
LCB:	31 Jonathan Jones	<u>13 Jack Jones</u>	25 Marcus Jones
RCB:	2 Jalen Mills	27 Myles Bryant	26 Shaun Wade
S:	23 Kyle Dugger	21 Adrian Phillips	24 Joshuah Bledsoe
S:	32 Devin McCourty	3 Jabrill Peppers	41 Brenden Schooler
Lí.		SPECIAI	. TEAMS
K:	6 Nick Folk		
Р: u.	17 Michael Palardy		
H:	17 Michael Palardy	27 Mulaa Pricat	
PR: KR:	25 Marcus Jones	27 Myles Bryant	
KR: LS:	25 Marcus Jones 49 Joe Cardona	23 Kyle Dugger	

PRONUNICATION GUIDE								
Nelson Agholor	AGG-uh-lore	Michael Palardy	puh-lar-DEE					
Ja'Whaun Bentley	ja-WHAN	Jabrill Peppers	juh-BRILL					
Yodny Cajuste	YAHD-nee kuh-JUST	Kody Russey	RUSS-ee					
Joe Cardona	car-DOAN-a	Jonnu Smith	JAH-new					
Daniel Ekuale	ee-QWALL-lay	Rhamondre Stevenson	ruh-MON-dray					
James Ferentz	FAIR-ins	Jahlani Tavai	ja-LAN-EE TAH-vie					
Davon Godchaux	duh-VAHN GOD-chaw	Tyquan Thornton	tie-QUAN					
Damien Harris	day-MEE-en	Josh Uche	OO-chay					
Matthew Judon	JOO-don	Deatrich Wise Jr.	DEE-tritch					
Raekwon McMillan	RAY-kwon	Isaiah Wynn	eye-ZAY-ah WIN					
Jalen Mills	JAY-lin	Bailey Zappe	ZAPP-ee					
Mike Onwenu	oh-WHEN-new							



## **2022 TRANSACTIONS**

#### UPDATED: NOVEMBER 21, 2022

1/17/2022	Nixon, Tre
1/17/2022 1/17/2022	Nordin, Quinn Perry, Malcolm
1/17/2022	Ozigbo, Devine
1/17/2022 1/17/2022	Sherman, Will Wilkerson, Kristian
1/18/2022	Hambright, Arlington
1/25/2022 1/27/2022	Ekuale, Daniel Desjarlais, Drew
	Desjanais, Drew
FEBRUARY 2022 2/7/2022	Murray, Bill
MARCH 2022 3/7/2022	Van Nov, Kyle
3/14/2022	Van Noy, Kyle Ferentz, James Mitchell, Terrance Wilson Sr., Mack
3/16/2022 3/17/2022	Mitchell, Terrance Wilson Sr. Mack
3/17/2022	Winovich, Chase
3/17/2022	Mason, Shaq
3/17/2022 3/19/2022	White, James Montgomery, Ty
3/21/2022	Bentley, Ja'Whuan
3/21/2022 3/23/2022	Folk, Nick Brown, Trent
3/24/2022	Butler, Malcolm
APRIL 2022 4/4/2022	Peppers, Jabrill
4/5/2022	Parker, DeVante
4/27/2022	Davis Jr., Carl
4/28/2022 4/29/2022	Strangem Cole Thornton, Tyquan
4/29/2022	Jones, Marcus
4/30/2022 4/30/2022	Jones, Jack Strong Jr. Pierre
4/30/2022	Strong Jr., Pierre Zappe, Bailey
4/30/2022 4/30/2022	Harris, Kevin
4/30/2022	Roberts, Sam Hines, Chasen
4/30/2022	Stueber, Andrew
MAY 2022	Osisha Davisa
5/3/2022 5/5/2022	Ozigbo, Devine Hall, Terez
5/9/2022	Hafford, Devin
5/9/2022 5/9/2022	Julien, Jake King, D'Eriq
5/9/2022	Mitchell, DaMarcus
5/9/2022 5/9/2022	Ray, LaBryan Russey, Kody
5/9/2022	Schooler, Brenden
5/9/2022 5/11/2022	Shanahan, Liam Sokol, Matt
5/13/2022	Stidham, Jarrett
5/13/2022 5/13/2022	Jones, Marcus Harris, Kevin
5/13/2022	Roberts, Sam
5/16/2022 5/16/2022	Reiter, Ross Hines, Chasen
5/16/2022	Steuber, Andrew
5/16/2022 5/16/2022	Hafford, Devin King, D'Eriq
JUNE 2022	5, 1
6/9/2022	Jones, Jack
6/10/2022 6/10/2022	Vizcaino, Tristan Nordin, Quinn
6/16/2022	Meyers, Jakobi
6/16/2022 6/16/2022	Humphrey, Lil'Jordan Strong Jr., Pierre
6/21/2022	Williams, Darryl
6/23/2022 6/23/2022	Strange, Cole Thornton, Tyquan
6/23/2022	Zappe, Bailey
JULY 2022	
7/13/2022 7/18/2022	Harry, N'Keal Reiter, Ross
7/19/2022	Pharms Jr., Jeremiah
7/22/2022 7/22/2022	Cowart, Byron Perry, Malcolm
7/26/2022	Williams, Darryl
7/29/2022	Hammond, Josh
AUGUST 2022 8/2/2022	Elliott, Jalen
8/2/2022	Hawkins, Brad
8/3/2022 8/11/2022	Wieland, Nate
8/11/2022	White, James Hafford, Devin
8/16/2022	Julien, Jake
8/16/2022 8/16/2022	Butler, Malcolm Williams, Joejuan
8/18/2022	Wydermyer, Jalen
8/20/2022 8/20/2022	Elliott, Jalen Hafford, Devin
8/21/2022 8/23/2022	Keene, Dalton Perkins, Ronnie
8/23/2022	Stueber, Andrew

Signed to a future contract Signed to a future contract
Signed to a future contract
Released Signed Acquired Via Trade (Cleveland) Traded to Cleveland Traded to Tampa Bay Re-signed Signed Re-signed Re-signed Re-signed Signed
Signed Acquired Via Trade (Miami) Re-signed Drafted Drafted Drafted Drafted Drafted Drafted Drafted Drafted Drafted Drafted Drafted
Released Released Signed Signed Signed Signed Signed Signed Claimed off waivers (Detroit) Traded to Las Vagas Signed/Draft Choice Signed/Draft Choice Signed/Draft Choice Signed/Draft Choice Signed/Draft Choice Signed/Draft Choice Released Released Released
Signed/Draft Choice Signed Re-signed Signed/Draft Choice Signed/Draft Choice Signed/Draft Choice Signed/Draft Choice Signed/Draft Choice
Traded to Chicago Released Signed Released Reserve/Retired Released Signed
Signed Signed Reserve/Retired Signed

Signed Released Reserve/Injured

Released Released Released Reserve/Injured Reserve/NFI List

Reserve/Injured Signed

August 2022	(Continued)	
8/25/2022	Butler, Maclcolm	Released from Reseve/Injur
8/30/2022	Wilkerson, Kristian	Placed on Reserve/Injured
8/30/2022 8/30/2022	Asiasi, Devin Bethel, Justin	Released Released
8/30/2022	Desjarlais, Drew	Released
8/30/2022	Durant, Yasir	Released
8/30/2022	Ferentz, James	Released
8/30/2022	Hambright, Arlington	Released
8/30/2022 8/30/2022	Hammond, Josh Harris, Kevin	Released Released
8/30/2022	Hawkins, Brad	Released
8/30/2022	Humphrey, Lil'Jordan	Released
8/30/2022	Langi, Harvey	Released
8/30/2022	McGrone, Cameron	Released
8/30/2022	Mitchell, Terrance	Released Released
8/30/2022 8/30/2022	Murray, Bill Nixon, Tre	Released
8/30/2022	Pharms Jr., Jeremiah	Released
8/30/2022	Ray, LaBryan	Released
8/30/2022	Russey, Kody	Released
8/30/2022	Sherman, Will	Released
8/30/2022 8/30/2022	Sokol, Matt Taylor, J.J.	Released Released
8/30/2022	Vizcaino, Tristan	Released
8/30/2022	Wieland, Nate	Released
8/30/2022	Wydermyer, Jalen	Released
8/31/2022	Ferentz, James	Signed to the practice square
8/31/2022 8/31/2022	Harris, Kevin Hawkins, Brad	Signed to the practice square Signed to the practice square
8/31/2022	Humphrey, Lil'Jordan	Signed to the practice square
8/31/2022	Langi, Harvey	Signed to the practice square
8/31/2022	McGrone, Cameron	Signed to the practice square
8/31/2022	Mitchell, Terrance	Signed to the practice square
8/31/2022 8/31/2022	Murray, Bill Nixon, Tre	Signed to the practice square Signed to the practice square
8/31/2022	Pharms Jr., Jeremiah	Signed to the practice square
8/31/2022	Ray, LaBryan	Signed to the practice square
8/31/2022	Russey, Kody	Signed to the practice square
8/31/2022	Sokol, Matt	Signed to the practice square
8/31/2022 8/31/2022	Taylor, J.J. Wydermyer, Jalen	Signed to the practice square Signed to the practice square
0/31/2022	wyderniyer, Jalen	Signed to the practice squar
SEPTEMBER	2022	
9/1/2022	Bowden Jr., Lynn	Signed to the practice square
9/1/2022	Thornton, Tyquan	Placed on Resesrve/Injured
9/1/2022	Anderson, Henry	Released from injured reser
9/6/2022 9/6/2022	Ferentz, James Treadwell, Laquon	Signed from the practice sq Signed to the practice square
9/10/2022	Humphrey, Lil'Jordan	Elevated to the active roster
9/10/2022	Langi, Harvey	Elevated to the active roster
9/12/2022	Humphrey, Lil'Jordan	Reverted back to the practic
9/12/2022	Langi, Harvey	Reverted back to the practice
9/13/2022 9/13/2022	Humphrey, Lil'Jordan Montgomery, Ty	Signed from the practice sq Placed on Resesrve/Injured
9/13/2022	Cannon, Marcus	Signed to the practice square
9/20/2022	Washington, Scotty	Signed to the practice square
9/20/2022	Wydermyer, Jalen	Released from the practice
9/21/2022 9/21/2022	Mitchell, Terrance Herron, Justin	Signed to Tennessee 53-ma Traded to Las Vegas
9/21/2022	Vizcaino, Tristan	Signed to the practice square
9/24/2022	Langi, Harvey	Elevated to the active roster
9/26/2022	Langi, Harvey	Reverted back to the practic
OCTOBED 2022		
OCTOBER 2022 10/1/2022	Cajuste, Yodny	Placed on Reserve/Injured
10/1/2022	Cannon, Marcus	Elavated to the active roster
10/3/2022	Cannon, Marcus	Reverted back to the practic
10/3/2022	Collins Sr., Jamie	Signed to the practice square
10/3/2022	Langi, Harvey	Released from the practice
10/4/2022 10/5/2022	Treadwell, Laquon Cannon, Marcus	Released from the practice s Signed from the practice sq
10/5/2022	Gilbert, Garrett	Signed to the practice square
10/5/2022	Gutierrez, Sebastian	Signed to the practice square
10/6/2022	Hoyer, Brian	Placed on Reserve/Injured
10/8/2022	Thornton, Tyqun	Activated to the 53-man ros Elavated to the active roster
10/8/2022 10/8/2022	Gilbert, Garrett Sokol, Matt	Elavated to the active roster
10/10/2022	Gilbert, Garrett	Reverted back to the practic
10/10/2022	Sokol, Matt	Reverted back to the practic
10/11/2022	Humphrey, Lil'Jordan	Released
10/11/2022	Gutierrez, Sebastian	Released from the practice
10/12/2022 10/13/2022	Munson, Calvin Harris, Kevin	Signed to the practice square Signed from the practice sq
10/13/2022	Humphrey, Lil'Jordan	Signed to the practice square
10/15/2022	Gilbert, Garrett	Elavated to the active roster
10/15/2022	Humphrey, Lil'Jordan	Elavated to the active roster
10/17/2022	Gilbert, Garrett Humphrey, Lil'Jordan	Reverted back to the practic Reverted back to the practic
10/17/2022 10/18/2022	Humphrey, Lil'Jordan Davis, Cody	Reverted back to the practic Placed on Reserve/Injured
10/18/2022	Vizcaino, Tristan	Released from the practice
10/19/2022	Webb, Raleigh	Signed from the Baltimore p
10/19/2022	Carter, Ron'Dell	Signed to the practice square
10/24/2022 10/24/2022	Collins Sr., Jamie Murray Bill	Elavated to the active roster Elavated to the active roster
10/25/2022	Murray, Bill Collins Sr., Jamie	Reverted back to the practic
10/25/2022	Murray, Bill	Reverted back to the practic
10/26/2022	Vizcaino, Tristan	Signed to the practice square
10/26/2022	Ray, LaBryan	Placed on practice squad Re
10/29/2022 10/29/2022	Cajuste, Yodny Hines, Chasen	Activated to the 53-man ros Placed on Reserve/Injured
10/29/2022	Russey, Kody	Elavated to the active roster
., .,		

rom Reseve/Injured

the practice squad he practice squad the practice squad Resesrve/Injured rom injured reserve m the practice squad the practice squad the active roster o the active roster back to the practice squad ack to the practice squad m the practice squad Resesrve/Injured the practice squad the practice squad rom the practice squad Tennessee 53-man roster Las Vegas the practice squad the active roster back to the practice squad Reserve/Injured o the active roster ack to the practice squad the practice squad from the practice squad m the practice squad the practice squad he practice squad Reserve/Injured to the 53-man roster the active roster back to the practice squad back to the practice squad rom the practice squad the practice squad m the practice squad the practice squad the active roster the active roster

ack to the practice squad ack to the practice squad Reserve/Injured rom the practice squad n the Baltimore practice squad he practice squad the active roster the active roster ack to the practice squad ack to the practice squad the practice squad practice squad Reserve/Injured to the 53-man roster Placed on Reserve/Injured Elavated to the active roster



## **2022 TRANSACTIONS**

I

#### OCTOBER 2022 (Continued)

10/31/2022 Russey, Kody

Reverted back to the practice squad

NOVEMBER 2022 Howerton, Hayden Palardy, Michael Carter, Ron'Dell Vizcaino, Tristan Cannon, Marcus Taylor, J.J. Bowden Jr., Lynn Russey, Kody Humphrey, Li'Dordan Russey, Kody Palardy, Michael Bailey, Jake 11/1/2022 11/1/2022 11/1/2022 11/5/2022 11/5/2022 11/5/2022 11/5/2022 11/7/2022 11/7/2022 11/17/2022 11/18/2022 11/18/2022 11/18/2022 11/19/2022

Signed to the practice squad Signed to the practice squad Released from the practice squad Placed on Reserve/Injured Signed from the practice squad Elevated to the active roster Reverted back to the practice squad Released from the practice squad Released from the practice squad Placed on Reserve/Injured Signed for the practice squad Placed on Reserve/Injured



#### **SERIES HISTORY**

The New England Patriots and Minnesota Vikings will meet for the 14h time overall and for the first time since 2018 when the Patriots defeated the Vikings, 24-10, on Dec. 2, 2018 at Gillette Stadium for their fifth straight win against the Vikings.

The Patriots, who are 3-2 all-time in games played in Minnesota, will visit U.S. Bank Stadium for a regular season game for the first time. The Patriots lost Super Bowl LII at the stadium against Philadelphia.

The Patriots and Vikings will play in the 7th different stadium this week with the game at U.S. Bank Stadium. The teams played at Harvard Stadium, Foxboro Stadium and Gillette Stadium in home games and on the road at Metropolitan Stadium, the Hubert Humphrey Metrodome and the TCF Bank Stadium at the University of Minnesota. The Patriots have played against the Jets and Raiders in 11 different stadiums.

Two of the more memorable games were a 1994 Patriots win and a 2006 Monday Night Football win. The Patriots entered the 1994 matchup with a 3-6 record before overcoming a 20-0 deficit for a 26-20 win that sparked a seven-game winning streak and a 10-6 record to earn a playoff berth. Patriots quarterback Drew Bledsoe set NFL records with 45 completions and 70 attempts while passing for a then team-record 426 yards in that game. Tom Brady led the Patriots to a 31-7 win after completing 29-of-43 passes for 372 yards with four touchdowns in the 2006 victory at Minnesota.

#### **NEW ENGLAND PATRIOTS 9, MINNESOTA VIKINGS 4**

Date	Result	Score	H/A	Stadium
12/13/70	L	14-35	Н	Harvard Stadium
10/27/74	W	17-14	А	Metropolitan Stadium
12/16/79	W	27-23	Н	Schaefer Stadium
09/11/88	L	6-36	А	HHH Metrodome
10/20/91	W ot	26-23	Н	Foxboro Stadium
11/13/94	W ot	26-20	Н	Foxboro Stadium
11/02/97	L	18-23	А	HHH Metrodome
09/17/00	L	13-21	Н	Foxboro Stadium
11/24/02	W	24-17	Н	Gillette Stadium
10/30/06	W	31-7	А	Metrodome
10/31/10	W	28-18	Н	Gillette Stadium
09/14/14	W	30-7	А	TCF Bank Stadium
12/02/18	W	24-10	Н	Gillette Stadium

#### SERIES BREAKDOWN

Overall Record
Record in New England6-2
Harvard Stadium0-1
Schaefer/Sullivan/Foxboro Stadium3-1
Gillette Stadium3-0
Record in Minneapolis
TCF Bank Stadium1-0
Metropolitan Stadium1-0
HHH Metrodome1-2
Bill Belichick vs. Minnesota

#### TALE OF THE TAPE

2022 Regular Season	New England	Minnesota
Record	6-4	8-2
Divisional Standings	3rd	1st
Total Yards Gained	3,176	3,385
Total Offense (Rank)	317.6 (25)	338.5 (18)
Rush Offense	115.4 (17)	103.6 (24)
Pass Offense	202.0 (24)	234.9 (10)
Points Per Game	21.3 (20)	22.9 (13)
Total Yards Allowed	3,028	3,889
Total Defense (Rank)	302.8 (4)	388.9 (29)
Rush Defense	114.5 (13)	121.6 (18)
Pass Defense	188.3 (4)	267.3 (31)
Points Allowed/Game	16.9 (2)	23.1 (19)
Possession Avg.	31:00	28:40
Sacks Allowed/Yards Lost	28/182	27/199
Sacks Made/Yards	36/233	26/171
Total Touchdowns Scored	22	27
Penalties Against/Yards	60/473	54/436
Punts/Avg.	44/42.6	48/46.8
Turnover Differential	0 (16T)	+7 (3T)



# **PATRIOTS** AT MINNESOTA VIKINGS

#### LAST MEETING: NEW ENGLAND 24, MINNESOTA 10

#### DECEMBER 2, 2018 · GILLETTE STADIUM

	1	2	3	4	Score
Minnesota	0	7	3	0	10
New England	7	3	7	7	24

#### SCORING SUMMARY

First Quarter

NE: J.Develin 1 yd. run (S.Gostkowski kick) (8-81, 3:52)

#### Second Quarter

NE: S. Gostkowski 20 yd. Field Goal (15-68, 8:16) MIN: A.Thielen 5 yd. pass from K.Cousins (D.Bailey kick) (7-74, 1:37)

#### **Third Quarter**

MIN: D.Bailey 39 yd. Field Goal (12-41, 4:01) NE: J.Gordon 24 yd. pass from T.Brady (S.Gostkowski kick) (4-75, 1:45)

#### Fourth Quarter

NE: J.Develin 2 yd. run (S.Gostkowski kick) (6-50, 3:12)

TEAM STATISTICS	MIN	NE
First Downs	16	27
Rushes-Yds (Net)	95	160
Passing Yds (Net)	183	311
Passes Comp-Att-Int	44-32-2	32-24-1
Total Offense Plays-Yds	59	71
Fumble Returns-Yards	0-0	0-0
Punt Returns-Yards	1-4	3-29
Kickoff Returns-Yards	2-61	2-55
Interception Returns-Yards	1-0	2-6
Punts (Number-Avg)	5-45.6	4-41.5
Fumbles-Lost	0-0	0-0
Penalties-Yards	5-55	7-60
Possession Time	26:39	33:21
Third-Down Conversions	3-12	7-14
Fourth-Down Conversions	1-2	1-1
Red-Zone Scores-Chances	1-1	2-3
Sacks By: Number-Yards	0-0	2-18
Attendance: 65,878		

RUSHING: MIN--D.Cook 9-84, L.Nurray 4-11 NE- S.Michel 17-63, J.Edelman 2-35, J.White 6-26, R.Burkhead 7-20, C.Patterson 1-6, J.Develin 4-5, T.Brady 2-5.

PASSING: MIN-K.Cousins 44-32-201 1 TD/2 INT. NE-T.Brady 32-24-311 1 TD/1 INT.

**RECEIVING: MIN-**D.Cook 8-22, S.Digs 5-49, A.Robinson 5-37, A.Thielen 5-28, K.Rudolph 3-38, L.Treadwell 2-13, C.Ham 2-11, L.Murray 2-3. **NE** -J.White 7-92, J.Gordon 3-58, R.Gronkowski 3-26, J.Edelman 3-25, C.Patterson 2-53, R.Burkhead 2-21, C.Hogan 2-20, J.Develin 1-9, S.Michel 1-7.



**PATRIOTS** AT MINNESOTA VIKINGS

A	NE NE NE NE MIN MIN	Off. Asst./QB Coach Joe Judge	2015-18* 2015-19* 2016-2018 2009-2011 3 [player]* 2012-16 2011-13
	NE	TE Hunter Henry	2013-15
	NE	DL Deatrich Wise Jr.	2012-16
	MIN	DL T.J. Smith	2015-19
B	NE	WR Tyquan Thornton	2018-21
	MIN	DL James Lynch	2017-19
Ľ	NE	OL Cole Strange	2016-21
	MIN	Quality Control Defense Steve Donatell	2018
	MIN	Asst. OL Justin Rascati	2017-18
Upp	NE	WR Tre Nixon	2018-20
	MIN	CB Tay Gowan	2019-20
	NE	OL Trent Brown	2013-14
	MIN	DL Jonathan Bullard	2012-15
FAU	NE	TE Coach Nick Caley	2014
	MIN	K Greg Joseph	2013-17
H	NE	LB Jahlani Tavai	2014-18
	MIN	DB Coach Daronte Jones	2012-14
Щ	NE	DB Marcus Jones	2019-21
	MIN	Asst. Player Perf. Marquis Johnson	2019
STATE	NE	TE Coach Nick Caley	2009-11
	NE	ST Asst. Joe Houston	2016-18
	MIN	RB Kene Nwangwu	2016-20
	MIN	Off. QC Derron Montgomery	<b>2006-09</b>
k	NE	WR Lynn Bowden Jr.	2017-19
	MIN	RB Bryant Koback	2017
LSU	NE NE MIN MIN MIN MIN MIN	DL Davon Godchaux OL Chasen Hines DB Jalen Mills LB Danielle Hunter G Ed Ingram WR Justin Jefferson Asst. DB Coach Roy Anderson DB Coach Daronte Jones	2014-16 2018-21 2012-15 2012-14 2017-21 2017-19 2019 2021
M	NE NE NE NE MIN MIN MIN	DB Brad Hawkins LB Cameron McGrone OL Mike Onwenu DB Jabrill Peppers LB Josh Uche Fellow/Def. Ross Douglas [player] S Josh Metellus LB Luiji Vilain Off. QC Derron Montgomery	2017-21 2018-20 2016-19 2014-16 2016-19 2013-2015 2016-19 2017-20 2015

FORMER COLLEGE TEAMMATES

	NE	QB Brian Hoyer	2006-2007
	NE	TE Matt Sokol	2014-18
	MIN	QB Kirk Cousins	2007-11
	MIN	WR Jalen Nailor	2018-21
	MIN	WR Trishton Jackson	2015-17
R	NE	WR Jakobi Meyers	2016-18
	MIN	C Garrett Bradbury	2014-18
Q	NE	RB Rhamondre Stevenson	2019-20
	MIN	LB Brian Asamoah II	2018-21
0	NE	DB Brenden Schooler	2016-19
	MIN	LB Troy Dye	2016-19
	MIN	TE Johnny Mundt	2013-16
	MIN	Asst. DL Coach A'lique Terry	2019-20
٢	NE	Coaching Asst/Def. V'Angelo Bentley	2019-21
	MIN	WR Dan Chisena	2018-19
5	NE	LB Ja'Whaun Bentley	2014-17
	MIN	QB David Blough	2014-18
R	NE	DB Devin McCourty	2005-09
	NE	LBC Steve Belichick [playe	r] 2009-11
	MIN	LS Andrew DePaola	2008-11
	MIN	Pass Game Coord/TE Brian Angelichio	2011
	NE	RB Kevin Harris	2019-21
	MIN	LB D.J. Wonnum	2016-19
	MIN	TE Nick Muse	2019-21
S	NE	P Jake Bailey	2015-18
	NE	WR/RB Ty Montgomery II	2011-14
	MIN	DL Harrison Phillips	2014-17
¥	NE NE MIN MIN	QB Garrett Gilbert Lil'Jordan Humphrey DB Adrian Phillips CB Kris Boyd LB Jordan Hicks	2009-11 2016-18 2010-13 2015-18 2010-14
T	NE	DB Cody Davis	2009-12
	NE	Asst. OL Billy Yates	2013-15
	MIN	OLB Coach Mike Smith	2013-15
Ŵſŗ	NE	TE Scotty Washington	2015-19
	MIN	Quality Control Defense Steve Donatel	2012-15
	MIN	Asst. DL Coach A'lique Terry	<b>2014-18</b>
ME	NE	OL Bill Murray	2016-19
	MIN	TE Nick Muse	2017-18

#### **VIKINGS TIES TO NEW ENGLAND**

LB Benton Whitley

Hometown: Springfiled, MA College: Holy Cross



\* - Won a Super Bowl ^ - Preseason/Practice Squad Only **Bold** - Coach was player

# **PATRIOTS** AT MINNESOTA VIKINGS

FOR	MER N	FL T	EAMMATES	
QB Brian Hoyer	2012		CB Patrick Peterson	2011-20
DB Brad Hawkins	2022^	T	DL Khyiris Tonga	2022^
DL Carl Davis Jr. DL Lawrence Guy LB Matthew Judon WR Ty Montgomery II P Michael Palardy	ALTIM 2015-17 2014-16 2016-20 2018 2016^	ORE	RAVENS LB Za'Darius Smith Asst. QB Jerrod Johns	2015-18 on <b>2016^</b>
C A QB Garrett Gilbert P Michael Palardy	2017-18 2016-20	×	A N T H E R S LS Andrew DePaola K Greg Joseph G/C Chris Reed PG Coord./TE Brian Angel Asst. to HC Grant Udinski	
QB Brian Hoyer	<b>CHICA</b> 2016	C	B E A R S DL Jonathan Bullard DC Ed Donatell B E N G A L S	2016-18 2015-18
TE Scotty Washington	NCINN 2020-22^		DB Coach Daronte Jon	es2018-19
LB Jamie Collins Sr. DL Carl Davis Jr. QB Garrett Gilbert DL Daniel Ekuale QB Brian Hoyer P Michael Palardy DB Jabrill Peppers LB Mack Wilson Sr. HC Bill Belichick	2016-18 2018 2019-20 2018-19 2013-14 2016^ 2017-18 2019-21 1991-95		<b>B R O W N S</b> K Greg Joseph QB Nick Mullens QB David Blough GM Kwesi Adofo-Mens PG Coord/TE Brian Angeli Game Man. Coord Ryan Cr Asst. Dir. Player Perf Derik I WR Coach Keenan McCar Off. QC Derron Montgor Asst. HC Mike Pettine	ichio 2014-15 ordell2020-21 Keyes2013-16 dell <b>1992-95</b>
K Nick Folk QB Garrett Gilbert	<b>D A L L A</b> 2007-09 2020	s co	WBOYS STC Matt Daniels OC Wes Phillips	2020-21 2007-13
S&C Asst. Deron Mayo	<b>DENVE</b> 2011'^		OL Coach Chris Kuper	2006-13
LB Jahlani Tavai LB Jamie Collins Sr. TE Matt Sokol FB Advisor/OL Matt Patricia Off. Asst. Evan Rothstei Asst. OL Billy Yates		0 I T	LIONS TET.J. Hockenson QB David Blough	2019-22 2019-21
G WR Ty Montgomery II	<b>REEN</b> 2015-18		PACKERS PG Coord/TE Brian Angel Asst. HC Mike Pettine	ichio 2020-21 2018-20
OL Marcus Cannon	HOUST 2021		T E X A N S DL Ross Blacklock	2020-21
I N DL Carl Davis Jr. DL Lawrence Guy OB Brian Hoyer	DIANA 2019 2012-13 2019		IS COLTS Asst. DB/S Roy Anders Asst. QB Jerrod Johns ILB Coach Greg Manu	on 2019-21

14 0	KSONV	TILE	JAGUARS	
DL Carl Davis Jr	2019-20		G/C Chris Reed	2015-18
DB Cody Davis	2018-19		TE Ben Ellefson	2020
DL Daniel Ekuale	2020		WR Keenan McCardell	2017-20
TE Matt Sokol	2019^	V	QB Coach Chris O'Hara	2020
	2021^			
LOS	A N G E	LES	C H A R G E R S	
DB Adrian Phillips	2014-19	-	STC Matt Daniels	2015
L	OS AN	GELE	SRAMS	
QB Garrett Gilbert	2014^		TE Johnny Mundt	2017-21
DB Cody Davis	2013-17	LA	STC Matt Daniels	2012-14
	ΜΙΑΜΙ	DOL	PHINS	
DL Davon Godchaux	2017-20		K Greg Joseph	2018^
LB Raekwon McMillan	2017-19	1 miles	G/C Chris Reed	2019
LB Calvin Munson	2019-21		DB Daronte Jones	2016-17
WR DeVante Parker	2015-21		OL Coach Chris Kuper	2016-18
1	IEW Y	0 R K 🗉	GIANTS	
LB Calvin Munson	2017-18	<b>m1</b>	DL Dalvin Tomlinson	2017-20
DB Jabrill Peppers	2019-21			
Off. Asst./QB Joe Judge	2020-21		1570	
K Nick Folk	<b>NEW</b>	YUKK		2000 11
WR Ty Montgomery II	2010-16 2019	NEW YORN	HC Kevin O'Connell Asst. ST Ben Kotwica	<b>2009-11</b> 2007-13
WR Ty Montgomery II	2019	JETS	Asst. HC Mike Pettine	2007-13
			OLB Coach Mike Smith	
5.11				2010 12
	2015-19	LDHI		2015 10
WR Nelson Agholor DB Jalen Mills	2015-19		LB Jordan Hicks WR Jalen Reagor	2015-18 2020-21
DD Jaiett Millis	2010-20	67	CB Chandon Sullivan	2020-21
		Const .	Dir Player Perf. John Hing	
			, 3	
PI	TTSBU	RGH	STEELERS	
QB Brian Hoyer	2012		Asst. QB Jerrod Johnso	on <b>2012</b>
		Steelers		
SA	N FRA	NCIS	CO 49ERS	
WR Kendrick Bourne	2017-20		QB Nick Mullens	2017-20
OL Trent Brown	2015-17		GM Kwesi Adofo-Mens	
QB Brian Hoyer	2017	(Ş-)	HC Kevin O'Connell	2016
RB Coach Vinnie Sunse	ri2016'		Asst. DB/S Roy Anders	on 2016
			Game Man Coord. Ryan Co	
			Asst. QB Jerrod Johnson Asst. Player Perf. Marguis Joh	2017
			RB/ Run Game Coord. Curtis	Modkins2016
TE have 6 mil		SSEE	TITANS	2010
TE Jonnu Smith	2017-20		K Greg Joseph	2019
		V		
* - Won a Super Bowl	^ - Presea	ason/Pract	ice Squad Only <b>Bold</b> - Co	oach was
player				
	WOP	TH NA	DTING	
	WOR			

Vikings Head Coach Kevin O'Connell was originally drafted by the New England Patriots in the third round of the 2008 NFL Draft. He served as the backup quarterback for the 2008 season.

Player TE 2017^	James O'Shaughnessy	Player TE 2022^
Player QB 2008	Kevin O'Connell	Head Coach 2022-

QB Brian Hoyer

ILB Coach Greg Manusky2012-15

# **PATRIOTS** BELICHICK WINS AT 50 STADIUMS

Bill Belichick has won at least one game in 50 different stadiums, including the postseason. The only two current stadiums where he hasn't recorded a win are Allegiant Stadium and U.S. Bank Stadium, which are both on the 2022 schedule. The Patriots will travel to Minneapolis on Thanksgiving for the Week 12 matchup against the Vikings on Thursday Night Football. Three weeks later, the Patriots will travel to Las Vegas for Sunday Night Football. Andy Reid is second, winning games in 43 different stadiums.

Foxboro Stadium, Foxborough, Mass. (Patriots) Cleveland Municipal Stadium (Browns) Jack Murphy Stadium, San Diego, Calif. (Chargers) Hoosier Dome, Indianapolis, Ind. (Colts) Los Angeles Memorial Coliseum (Raiders) Houston Astrodome (Oilers) Riverfront Stadium, Cincinnati, Ohio (Bengals) Anaheim Stadium, Los Angeles, Calif. (Rams) Veterans Stadium, Philadelphia, Pa. (Eagles) Texas Stadium, Irving, Texas (Cowboys) Mile High Stadium, Denver, Colo. (Broncos) Ralph Wilson Stadium, Orchard Park, N.Y. (Bills) Georgia Dome, Atlanta, Ga. (Falcons) Giants Stadium, East Rutherford, N.J. (Jets) Ericsson Stadium, Charlotte, N.C. (Panthers) Heinz Field, Pittsburgh, Pa. (Steelers) Louisiana Superdome, New Orleans, La. (Super Bowl XXXVI, St. Louis Rams) Gillette Stadium, Foxborough, Mass. (Patriots) Memorial Stadium, Champagne, III. (Bears) Ford Field, Detroit, Mich. (Lions) Lincoln Financial Field, Philadelphia, Pa. (Eagles) Pro Player Stadium, Miami, Fla. (Dolphins) Invesco Field at Mile High, Denver, Colo. (Broncos) Reliant Stadium, Houston, Texas, (Super Bowl XXXVIII, Carolina Panthers) Sun Devil Stadium, Tempe, Ariz. (Cardinals) Edward Jones Dome, St. Louis, Mo. (Rams) Arrowhead Stadium, Kansas City, Mo. (Chiefs) **Cleveland Browns Stadium (Browns)** Alltel Stadium, Jacksonville, Fla. (Super Bowl XXXIX, Philadelphia Eagles) Paul Brown Stadium, Cincinnati, Ohio (Bengals) Hubert H. Humphrey Metrodome, Minneapolis, Minn. (Vikings) Lambeau Field, Green Bay, Wis. (Packers)

LP Field, Nashville, Tenn. (Titans) M&T Bank Stadium, Baltimore, Md. (Ravens) Candlestick Park, San Francisco, Calif. (49ers) Qwest Field, Seattle, Wash. (Seahawks) **Oakland Alameda County Coliseum (Raiders)** Wembley Stadium, London, England (Buccaneers) MetLife Stadium, East Rutherford, N.J. (Jets) Soldier Field, Chicago, III. (Bears) FedEx Field, Landover, Md. (Redskins) TCF Stadium, Minneapolis, Minn. (Vikings) Lucas Oil Stadium, Indianapolis, Ind. (Colts) University of Phoenix Stadium, Glendale, Ariz. (Super Bowl XLIX, Seattle Seahawks) AT&T Stadium, Arlington, Texas (Cowboys) Levi's Stadium, Santa Clara, Calif. (49ers) Raymond James Stadium, Tampa, Fla. (Buccaneers) Estadio Azteca, Mexico City, Mexico (Raiders) Mercedes Benz Stadium, Atlanta, Ga. (Super Bowl LIII, Los Angeles Rams) SoFi Stadium, Inglewood, Calif. (Chargers)



#### TEAM NOTES...

- The 2022 Patriots begin a stretch of four straight primetime games for the first time in team history. In 2007, the Patriots had three straight primetime games. New England will be just the third team since 2000 to play four consecutive primetime games, joining the 2017 Pittsburgh Steelers and the 2016 Dallas Cowboys.
- Minnesota head coach Kevin O'Connell is one of two 2022 opponents whose head coach was drafted by New England O'Connell was a third-round pick of the Patriots in 2008 out of San Diego State. Arizona head coach Kliff Kingsbury (6th round pick in 2002) is the other head coach drafted by New England. The last team to face two drafted players as a head coach was Chicago in 2014 (Jim Harbaugh and Ron Rivera).
- The Patriots will play on Thanksgiving for the sixth time in team history when they travel to play at Minnesota.

<b>PATRIOTS ON THANKSGIVING (3-2)</b>		
Date	Opponent	Score
11/24/1984	Dallas	17-20 (L)
11/23/2000	Detroit	9-34 (L)
11/28/2002	Detroit	20-12 (W)
11/25/2010	Detroit	45-24 (W)
11/22/2012	N.Y. Jets	49-19 (W)

- The Patriots have not allowed a touchdown in their last two games, following a 26-3 win vs Indianapolis and a 10-3 win against the Jets last Sunday. The last time the Patriots didn't allow a touchdown in consecutive games was in 2019 when they prevented a touchdown in each of their first three games of the season.
- The Patriots enter this week with 36 sacks, second in the NFL to the 42 sacks by Dallas. The Patriots are on pace to finish with 61 sacks. If the Patriots continue the current pace they will finish with the second-most sacks in team history to the 66 in 1963. The most sacks the team has had under Bill Belichick is 49 sacks in 2015.

#### MOST SACKS IN NEW ENGLAND HISTORY

Sacks	Year
66	1963
58	1977
57	1979

The Patriots have held their opponent under 200 yards in the last two games with 121 yards vs. Indianapolis (11/06) and 103 yards vs the New York Jets (11/20). The last time the Patriots held their opponent under 200 yards in at least three straight games was a four-game stretch in 2005 – Dec. 4 vs. the New York Jets (164 yards), Dec. 11 at Buffalo (183 yards), Dec. 17 vs. Tampa Bay (138 yards) and Dec. 26 at the New York Jets (171 yards).

# HEAD COACH BILL BELICHICK

#### WHAT TO LOOK FOR...

• Bill Belichick has won at least one game in 50 different stadiums, including the postseason. The only two current stadiums where he hasn't recorded a win are U.S. Bank Stadium and Allegiant Stadium. Andy Reid is second wins in 43 different stadiums.



# **DB** DEVIN MCCOURTY

#### WHAT TO LOOK FOR...

• S Devin McCourty enters this week tied with Harrison Smith for the most interceptions among all active NFL players with 33. McCourty, Harrison Smith, Marcus Peters and Patrick Peterson are the only active players with at least 30 interceptions. The Patriots are 26-4 when McCourty has a pick in a regular season game. McCourty's 33 interceptions are second in team history to the 36 by Ty Law and Raymond Clayborn.

#### ACTIVE PLAYERS WITH THE MOST INTERCEPTIONS

Player	Interceptions	
Devin McCourty	33	
Harrison Smith	33	
Marcus Peters	32	
Patrick Peterson	32	

#### PATRIOTS ALL-TIME INTERCEPTION LIST

Player	<b>Interceptions</b>	
Ty Law	36	
Raymond Clayborn	36	
Devin McCourty	33	
Ron Hall	29	
Fred Marion	29	
Roland James	29	
Mike Haynes	28	
Ron Hall Fred Marion Roland James	29 29 29	

• McCourty's 551 return yards are third in team history. He needs five return yards to move past Clayborn for second on the all-time team list.

#### PATRIOTS ALL-TIME INTERCEPTION YARDAGE LEADERS

Player	Seasons	Interception Yards
Ty Law	1995-2004	583
Raymond Clayborn	1977-89	555
Devin McCourty	2010-presen	t 551
Ron Hall	1961-67	476
Fred Marion	1982-91	457

 McCourty has 39 career takeaways and needs one more to become fourth Patriots player with 40 total takeaways, tying Ty Law for third in franchise history.

#### MOST TAKEAWAYS IN PATRIOTS HISTORY

<u>Player</u>	Total Takeaways
Raymond Clayborn	44 (36 INT, 8 FR)
Fred Marion	42 (29 INT, 13 FR)
Ty Law	40 (36 INT, 4 FR)
Devin McCourty	39 (33 INT, 6 FR)
Roland James	36 (29 INT, 7 FR)
Mike Haynes	35 (28 INT, 7 FR)

• McCourty has started every game he has played (198) and is third in team history in starts and 6th in team history in games played.

#### MOST GAMES STARTED IN NEW ENGLAND HISTORY

Player	Games Played
Tom Brady	283
Bruce Armstrong	212
Devin McCourty	198
John Hannah	183

#### MOST GAMES PLAYED IN NEW ENGLAND HISTORY

Player	Games Played
Tom Brady	285
Matthew Slater	216
Bruce Armstrong	212
Julius Adams	206
Stephen Gostkow	ski 204
Devin McCourty	198





#### WHAT TO LOOK FOR...

• K Nick Folk needs four field goals to become the fifth Patriots player with 100 field goals.

#### MOST FIELD GOALS IN NEW ENGLAND HISTORY

Player	Field Goals
Stephen Gostkowski	374
Adam Vinatieri	263
Gino Cappelletti	176
John Smith	128
Nick Folk	96
Tony Franklin	93
Matt Bahr	55

Folk enters this week with 53 straight field goals under 40 yards. His last miss under 40 yards was a 21-yard field goal attempt on Oct. 12, 2017 vs. New England when he played for Tampa Bay. The NFL record for most consecutive field goals made under 40 yards is 70 by Baltimore's Justin Tucker (2016-2020).





# **DB** JALEN MILLS

#### WHAT TO LOOK FOR ....

• DB Jalen Mills has two interceptions so far in 2022. He needs one more interception this year to match his career-high of three interceptions that he had in 2017 with Philadelphia.

# **RB** RHAMONDRE STEVENSON

#### WHAT TO LOOK FOR...

 RB Rhamondre Stevenson has averaged 6.0 yards per carry in two games so far in 2022 with a 6.1 average (12-73) vs. Baltimore (9/25) and a 6.4 average (25-161) vs. Detroit (10/9). The last Patriots player to have three games averaging 6.0-yards per carry in a single season was Dion Lewis in 2017. The most games in a season for the Patriots with a 6.0yard average is RB Carl Garrett with four games in 1969.



# **DB** MARCUS JONES

#### WHAT TO LOOK FOR...

- Rookie Marcus Jones, who won the 2021 Paul Hornung Award as the nation's most versatile player after returning two punts and two kickoff returns for a touchdown in college in 2021, ranks first in the NFL with 623 total return yards (283 punt return yards and 340 kickoff return yards).
- Jones is second in the NFL with a 24.3-yard kickoff return average and second in the NFL with a 16.6 punt return average

#### MOST TOTAL RETURNS YARDS IN THE NFL

Player	Total Return	Yards
Marcus Jones	62	3
Ray-Ray McCloud I	II 52 <sup>-</sup>	1

#### HIGHEST KICKOFF RETURN AVERAGE

Kickoff Return Average
25.6
24.3

#### HIGHEST PUNT RETURN AVERAGE (MINIMUM OF 10 RETURNS)

Player	Punt Return Average
Avery Williams	17.4
Marcus Jones	16.6

- Jones returned a punt 84 yards for a touchdown last week with five seconds to play against the Jets to secure a 10-3 victory. The last NFL player to return a
  punt for a touchdown in consecutive weeks was Patrick Peterson as a rookie with Arizona in 2011 Oct. 30, 2011 at Baltimore and Nov. 6, 2011 vs. St. Louis.
   If Jones returns a punt for a touchdown this work in Minnesota he will become the fourth Patricts player to return two punts for a touchdown in the same
- If Jones returns a punt for a touchdown this week in Minnesota, he will become the fourth Patriots player to return two punts for a touchdown in the same season. The other three Patriots players to have accomplished the feat were – Troy Brown in 2001, Irving Fryar in 1985 and Mike Haynes in 1976.



# **WR** DEVANTE PARKER

#### WHAT TO LOOK FOR ...

WR DeVante Parker is second in the NFL with a 20.0-yard average per reception. Buffalo's Gabe Davis is first with a 21.1-yard average. They are the only NFL players to have a 20-yard average in 2022. The last Patriots player to average over 20 yards a reception was Rob Gronkowski in 2016 with a 21.6-yard average. The highest average in a single season for New England was Stanley Morgan in 1978 with a 24.1-yard average. Parker's career high was in 2015 as a rookie in Miami when he averaged 19.0 yards per reception.



# **DATRIOTS** WHAT TO LOOK FOR **THIS WEEK LB** MATTHEW JUDON

#### WHAT TO LOOK FOR ...

- LB Matthew Judon is leading the NFL with a career-high 13 sacks and is on pace to finish with 22 sacks. Only five NFL players have finished the season with at least 22 sacks. The Patriots have never had a player lead the NFL in sacks.
- Andre Tippett is the only Patriots player that has had more sacks in a season than Judon. Tippett had 18.5 sacks in 1984 and 16.5 sacks in 1985.

#### MOST SACKS IN NFL HISTORY

<u>Player</u>	Sacks	<u>Season</u>
Michael Strahan	22.5	2001
T.J. Watt	22.5	2021
Jared Allen	22	2011
Mark Gastineau	22	1984
Justin Houston	22	2014

#### MOST SACKS IN PATRIOTS HISTORY

<b>Player</b>	Sacks	<u>Season</u>
Andre Tippett	18.5	1984
Andre Tippett	16.5	1985
Matthew Judon	12.5	2021
Chandler Jones	12.5	2015
Mike Vrabel	12.5	2007
Andre Tippett	12.5	1987



• Judon has recorded three games with at least two sacks in a game in 2022. The team record is six games with at least two sacks by Andre Tippett in 1984. The NFL record is eight games by Reggie White with Philadelphia in 1987. Micah Parsons from Dallas has five such games so far in 2022.

# **WR** TYQUAN THORNTON

#### WHAT TO LOOK FOR...

• WR Tyquan Thornton scored on a 19-yard touchdown run at Cleveland on Oct. 16, 2022. He is the sixth Patriots wide receiver to score on a touchdown run and first since Cordarrelle Patterson in 2018. If Thornton has a rushing touchdown this week he will become the first Patriots wide receiver with two rushing touchdowns in the same season and would join Darryl Stingley as the only other Patriots wide receiver with two rushing touchdowns for his Patriots career.



#### RUSHING TOUCHDOWNS BY A PATRIOTS RECEIVER (REGULAR SEASON)

**Tyquan Thornton – 19-yard run at Cleveland on Oct. 16, 2022** Cordarrelle Patterson – 5-yard touchdown run vs. Green Bay on Nov. 4, 2018 David Patten – 29-yard touchdown run at Indianapolis on Oct. 21, 2001 Irving Fryar – 8-yard touchdown run at Seattle on Nov. 17, 1985 Darryl Stingley – 34-yard touchdown run vs. Kansas City on Sept. 18, 1977 Darryl Stingley – 23-yard touchdown run vs. Baltimore on Oct. 6, 1974 **AST GAME** vs. new york jets

#### NOVEMBER 20, 2022 · GILLETTE STADIUM

#### **NEW ENGLAND 10, NEW YORK 3**

	1	2	3	4	Final	
New York Jets	0	3	0	0	3	
New England Patriots	0	3	0	7	10	

### **TEAM NOTES**

#### PATRIOTS WIN 14TH STRAIGHT GAME AGAINST JETS: SE-CURE 7TH STRAIGHT SERIES SWEEP

The Patriots' 10-3 win marks their 14th straight victory over the New York Jets and their seventh straight series sweep over the Jets following the 22-17 victory at the Jets on Oct. 30. The 14th straight wins are the longest current winning streak in the NFL over an opponent. The win is also the Patriots' 14th straight regular season win over the Jets at Gillette Stadium.

#### PATRIOTS LONGEST WINNING STREAKS OVER AN OP-PONENT IN FRANCHISE HISTORY

Win Streak	Opponent	Date Begun	Date Ended
15	Buffalo Bills	12/27/03	12/26/10
14	New York Jets	11/27/16	current
11	Buffalo Bills	01/02/83	12/20/87
10	San Diego Charge	ers 12/02/73	10/14/01

#### LONGEST CURRENT NFL WINNING STREAKS OVER AN

OPPONENT		
Team	Opponent	Win Streak
New England Patriots	New York Jets	14
Kansas City Chiefs	Denver Broncos	13
Philadelphia Eagles	New York Jets	12

#### LONGEST NFL WINNING STREAKS OVER A SINGLE **OPPONENT**

Team	Opponent	Win Streak (Dates)
Miami Dolphins	Buffalo Bills	20 (1970-79)
San Francisco 49ers	St. Louis Rams	17 (1990-98)
Washington	Detroit Lions	16 (1968-97)
New England Patriots	Buffalo Bills	15 (2003-10)
Green Bay Packers	Chicago Cardinals	15 (1937-46)
New England Patriots	New York Jets	14 (2016-current)
Oakland Raiders	Denver Broncos	14 (1965-71)
Miami Dolphins	Indianapolis Colts	14 (1980-87

#### THE PATRIOTS HAVE 23 SERIES SWEEPS OVER THE JETS: SEVEN STRAIGHT SERIES SWEEPS

The Patriots now have 23 series sweeps over the New York Jets, second in team history to the 27 series sweeps over Buffalo. The Patriots seven straight series sweeps over the Jets are tied for the third-most consecutive series sweeps in NFL history and tied for the most consecutive sweeps by New England over an opponent.

#### MOST CONSECUTIVE SERIES SWEEPS IN NFL HISTORY

Sw	eeps Team
10	Miami over Buffalo (1970-79)
8	San Francisco over the Rams (1990-1998)
7	New England over New York Jets (2016-present)
7	New England over Buffalo (2016-2021)
7	Oakland over Denver (1965-71)

#### MOST CONSECUTIVE SERIES SWEEPS IN NEW EN-**GLAND HISTORY**

#### Sweeps Team

New England over New York Jets (2016-present) 7 7 New England over Buffalo (2016-2021)

#### **MOST SEASON SERIES SWEEPS SINCE 2000**

Sweeps

15

13

- Team New England over Buffalo
- New England over New York Jets
- 14 14 Pittsburgh over Cleveland
  - Minnesota over Detroit

#### PATRIOTS HOLD JETS TO JUST 103 TOTAL YARDS: FOURTH-FEWEST IN TEAM HISTORY

The Patriots held the Jets to just 103 total yards (59 yards rushing and 44 yards passing). It is the fourth-fewest yards allowed by the Patriots in team history.

#### FEWEST YARDS ALLOWED BY THE PATRIOTS

Yards	Opponent
65	vs. Seattle, Dec. 4, 1988
86	vs. Baltimore, Oct. 23, 1977
103	vs. New York Jets, Nov. 20, 2022
105	vs. New York Jets, Sept. 20, 2019

#### PATRIOTS HOLD JETS TO JUST 2 TOTAL YARDS IN SECOND HALF

The Patriots limited the Jets to just 2 yards on seven offensive possessions in the second half. It is the fewest yards allowed by the team in a half in franchise history. The previous low was 25 yards by the Los Angeles Rams in the first half on Dec. 4, 2016.

#### PATRIOTS HOLD JETS TO JUST SIX FIRST DOWNS

The Patriots held the Jets to just six first downs, the fewest since allowing just five in a game at Green Bay on Nov. 19, 2006. The Patriots last held the Jets to just six first downs on Sept. 22, 2019.

#### PATRIOTS DEFENSE DOES NOT ALLOW A TOUCHDOWN FOR SECOND STRAIGHT GAME

The Patriots have not allowed a touchdown in their last two games, following a 26-3 win vs Indianapolis with a 10-3 win against the Jets. The last time the Patriots didn't allow a touchdown in consecutive games was in 2019 when they prevented a touchdown in each of their first three games of the season.

#### PATRIOTS HAVE FIRST WIN WITHOUT AN OFFENSIVE TD **SINCE 2003**

The Patriots 10-3 victory over the Jets was the team's first win without an offensive touchdown since a 12-0 win vs. Miami on Dec. 7, 2003, when the team scored on a field goal, a 5-yard interception return by LB Tedy Bruschi and a safety. The Patriots win was the first game in at least 40 seasons in which the first touchdown was a defensive or special teams touchdown in the final minute of the game.

#### JONES' 84-YARD PUNT RETURN IS SECOND LONGEST GO-AHEAD TD IN 4TH QUARTER IN TEAM HISTORY

Marcus Jones's 84-yard punt return for a touchdown is the second longest go-ahead 4th quarter touchdown in team history. The only longer return was the 91-yard missed field goal return for a touchdown by Ron Burton at Denver on Nov. 11, 1962.

# **LAST GAME** vs. New York Jets

#### NOVEMBER 20, 2022 · GILLETTE STADIUM

## **INDIVIDUAL NOTES**

#### JUDON SETS CAREER HIGH IN SACKS

With his 1.5 sacks today, LB Matthew Judon increased his season total to a career-high 13 sacks. He combined with LB Mack Wilson on a 9-yard sack in the third quarter and recorded his own 9-yard sack in the fourth quarter. It is the most sacks in a season by a player under Bill Belichick and the third-most in a season in team history. Andre Tippett is the only Patriots who has ever had more sacks in a season with 18  $\frac{1}{2}$  in 1984 and 16  $\frac{1}{2}$  in 1985. Judson is on pace to finish the season with 22 sacks. Only five NFL players have finished the season with at least 22 sacks.

#### MOST SACKS IN PATRIOTS HISTORY

Player	Sacks	<u>Season</u>
Andre Tippett	18.5	1984
Andre Tippett	16.5	1985
Matthew Judon	13	2022
Matthew Judon	12.5	2021
Chandler Jones	12.5	2015
Mike Vrabel	12.5	2007
Andre Tippett	12.5	1987

#### MOST SACKS IN NFL HISTORY

Player	Sacks	Season
Michael Strahan	22.5	2001
T.J. Watt	22.5	2021
Jared Allen	22	2011
Mark Gastineau	22	1984
Justin Houston	22	2014

#### MAC JONES SETS CAREER-HIGH WITH .851 COMPLETION PERCENTAGE

Mac Jones set a career-high with a .851 completion percentage after completing 23-of-27 passes for 246 yards. It is fourth highest in team history. Jones' previous best was .846 at Atlanta (23-of-26) on Nov. 18, 2021.

#### HIGHEST COMPLETION PERCENTAGE IN A GAME/PATRIOTS HISTORY (MINIMUM 20 ATTEMPTS)

.885	Tom Brady vs. Jacksonville, Dec. 27, 2009 (26-23)
.857	Tom Brady vs. Chicago, Oct. 26, 2014 (35-30)
.853	Tom Brady vs. Tennessee, Oct. 18, 2009 (34-29)
.851	Mac Jones vs. N.Y. Jets, Nov. 20, 2022 (27-23)
.846	Mac Jones at Atlanta, Nov. 18, 2021 (26-22)

#### DB MARCUS JONES RETURNS PUNT 84 YARDS FOR A GAME-WINNING TOUCHDOWN

2022 third-round draft pick DB Marcus Jones, the 2021 Paul Hornung Award winner as the nation's most versatile player, returned a fourth quarter punt 84 yards for a touchdown. It is tied with Julian Edelman (84-yard touchdown return vs. Denver on Nov. 2, 2014) for the fifth-longest punt return in team history. Jones is the first player with a punt return for a touchdown in 2022. Jones's punt return for a touchdown is the first for the Patriots since Gunner Olszewski's 70-yard return at the LA Chargers on Dec. 6, 2020.

#### FOLK EXTENDS STREAK

K Nick Folk extended his streak to 53 straight field goals under 40 yards with a 24-yard field goal in the second quarter, the longest current streak in the NFL. His last miss under 40 yards was a 21-yard field goal attempt on Oct. 12, 2017 vs. New England when he played for Tampa Bay. The NFL record for most consecutive field goals made under 40 yards is 70 by Baltimore's Justin Tucker (2016-2020).

#### **MCCOURTY NEARING 200 CAREER STARTS**

S Devin McCourty has started every game he has played (198) and is third in team history in starts and 6th in team history in games played. Only 89 NFL players have started 200 games and only 23 have started 200 games with one team.

#### MOST GAMES STARTED IN NEW ENGLAND HISTORY

Player	Games Played
Tom Brady	283
Bruce Armst	rong 212
Devin McCo	urty 198
John Hanna	h 183

#### MOST GAMES PLAYED IN NEW ENGLAND HISTORY

Played
285
216
212
206
204
198

#### **DB KYLE DUGGER RECORDS FIRST CAREER SACK**

DB Kyle Dugger registered his first career sack when he dropped Jets QB Zach Wilson for a 8-yard loss in the fourth quarter.

#### ISAIAH WYNN MAKES FIRST START OF THE SEASON AT LEFT TACKLE

Isaiah Wynn made his first start of the season at left tackle. Wynn started 15 games at left tackle in 2021 and the first six games of the 2022 season at right tackle.

#### DAMIEN HARRIS HAS HIS TWO LONGEST RUNS OF THE SEASON

RB Damien Harris broke free for a 22-yard run in the first quarter and a 30-yard run in the third quarter, his longest runs of the 2022 season. His previous long was a 16-yard run at Pittsburgh on Sept. 18.

#### **LINEUP NOTES**

- **OL David Andrews** returned to the starting lineup at center after missing two games due to injury.
- **RB Damien Harris** returned to action after missing one game due to injury.
- WR DeVante Parker returned to action after missing one game due to injury.
- **P Michael Palardy** made his debut in a New England Patriots uniform after being signed from the practice squad.
- WR Raleigh Webb made his first appearance on offense for the Patriots.



# **PATRIOTS** projected contributors: defense

#### DEATRICH WISE JR. | 6-5 | 275 | ARKANSAS

- Named a defensive team captain for the first time in his career in 2022. Named the 2022 Ron Burton Award winner for his community service.
- Selected in the fourth round of the 2017 NFL Draft by the Patriots and re-signed with New England in 2021.
- Has two brothers who play football, Daniel (DT, Washington Commanders) and Solomon (DB. Philadelphia Stars of the USFL).

#### LAWRENCE GUY SR. 6-4 | 315 | ARIZONA STATE

- Twelve-year NFL veteran with stints with the Packers, Colts, Chargers and Ravens.
- Three-time honorable mention All-Pac-10 selection at Arizona State.
- Was named to the Patriots All-Decade team for the 2010's.
- Was named the 2021 Ron Burton Award winner

#### DAVON GODCHAUX | 6-3 | 311

- Fifth-round pick by the Dolphins out of LSU.
- Calls former Patriots nose tackle Vince Wilfork a "mentor" after training with him this offseason in South Florida.
- His hometown of Plaquemine, Louisiana honored him in 2017 by making May 9th "Davon Godchaux Dav'
- Started his own clothing brand called, Chauxdown, built around fitness and street fashion

#### CARL DAVIS JR. | 6-5 | 320 | IOWA

- Spent time with Baltimore, Cleveland, Indianapolis and Jacksonville before New England signed him to the 53-man roster from the Jaguars practice squad in 2020.
- Has been a regular in the New England defensive line rotation.
- Originally a third-round draft pick by Baltimore out of Iowa in 2015.

#### MATT JUDON | 6-23 | 261 | GRAND VALLEY STATE

- Drafted by the Ravens in the fifth round of the 2016 NFL Draft out of Grand Valley State.
- Selected to the Pro Bowl each of the last three seasons.
- Signed with the Patriots in 2021 an unrestricted free agent.
- Chose number 9 in New England to represent his nine siblings.
  - Set new single-season personnel career with an NFL-leading 13 sacks in 2022.

#### JA'WHAUN BENTLEY | 6-2 | 244 | PURDUE

- Drafted by the Patriots in the fifth round of the 2018 NFL draft and was re-signed this offseason.
- Set new single-season personnel career-high in total tackles (108) and forced fumbles (3) in 2021.
- Was the first three-time captain in Purdue history. Named a defensive team captain for the second time in 2022 after also serving as a captain in 2020.

#### JAHLANI TAVAI | 6-2 | 246 | HAWAII

- Originally drafted by Detroit in the second round of the 2019 NFL draft out of Hawaii. Was signed to the New England Patriots 53-man roster in October of the 2021 sea-
- son after spending time on the practice squad Comes from an athletic family: older brother J.R. is a former Tennessee Titans linebacker and younger brother, Justis plays along the defensive line for Hawaii. Also has multiple cousins playing professional rugby

#### DEVIN MCCOURTY | 5-10 | 195 | RUTGERS

- Named captain every year since 2011, his second season in the NFL.
- Was named to the Patriots 2010's All-Decade team as a safety.
- Has started every game he has played in since entering the NFL.
  - Returned two kickoffs last season for the first time since 2017.

#### ADRIAN PHILLIPS | 5-11 | 210 | TEXAS

- Led the team in tackles in 2021 (107), his first season with the Patriots.
- An extremely versatile defensive player, Phillips made the Pro Bowl as a special teamer in 2018 with the Chargers.
- Scored his first career touchdown in 2021 after returning an interception 26 vards against the Los Angeles Chargers.
  - Phillips' wife, Camille, is a pediatrician, joining Shahrzad Slater, wife of Matthew Slater, and Michelle Powell, wife of Devin McCourty, as other Patriots

27

#### JALEN MILLS | 6-0 | 191

#### DB 2 Signed with the Patriots prior to the 2021 season after spending his first five years with Philadelphia

- Totaled nine tackles and two passes defended in Super Bowl LII against the Patriots
- Nicknamed the Green Goblin.
- . Wears No. 2 to honor his late uncle Uhkoto

#### **JONATHAN JONES | 5-10 | 190**

#### DB 31 Has emerged as a top

slot cornerback after originally signing in New England as a rookie free agent in 2016 out of Auburn.



- Played 71% of defensive snaps and 42% of special teams snaps in 2020
- Played in all 19 games of the 2016 and 2018 Super Bowl Championship seasons.
- Established the Jonathan Jones Next Step Foundation Inc. which aims to empower the vouth







- first starting the season on the 53-man roster
- Has one interception in each of his first three seasons in the league.
- Walked on at Washington but quickly found a role on the team playing in 11 games his true freshman season.









91

93

9)

98

8

DL

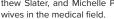
DL

R

R







# **PATRIOTS** PROJECTED CONTRIBUTORS: OFFENSE

#### MAC JONES | 6-3 | 214 | ALABAMA

- Was the Patriots first-round draft pick in the 2021 NFL Draft out of Alabama. Jones led all rookie quarterbacks with 3,801 passing yards in 2021, the fifth-highest total by a rookie quarterback.
- Jones' 10 wins are the most in a season by a Patriots rookie quarterback. Jones was named an offensive team captain in 2022.
- Jones was named to the PFWA All-Rookie Team as well as his first Pro Bowl.
- DAMIEN HARRIS | 5-11 | 213 | ALABAMA
- · Third-round draft pick out of Alabama in 2019.
- Harris had a team-leading 15 rushing touchdowns in 2021. That tied for second in the NFL for most rushing touchdowns.
- Harris had 929 yards rushing with 15 TDs in 2021, moving past the 641 yards and 5 TDs he had in 2020.

#### RHAMONDRE STEVENSON | 6-0 | 230 | OKLAHOMA

- Played in 12 games with two starts and finished with 606 rushing yards on 133 attempts with five touchdowns and 14 receptions for 123 yards.
- Scored his first NFL touchdown on a 1-yard run vs. Dallas (10/17).
- Compiled two 100-yard performances against Cleveland and Jacksonville. He scored two touchdowns in each game.

#### ISAIAH WYNN | 6-2 | 310 | GEORGIA

- Drafted 23rd overall in 2018, but missed his rookie season after he was placed on IR.
- Played in 16 games with 15 starts at left tackle last season. Helped an offensive line that produced the eighth ranked rushing attack.

#### MIKE ONWENU | 6-3 | 350 | MICHIGAN

- Selected in the sixth round of the 2020 NFL Draft and started all 16 games.
- Earned a spot on the PFWA All-Rookie Team and Pro Football Focus ranked him as the eighth-best tackle in the NFL.
- Played in 16 of the 17 regular season games with eight starts last season, four at left guard, three at right tackle and one at tackle eligible

#### DAVID ANDREWS | 6-3 | 300 | GEORGIA

- Signed as a rookie free agent in 2015 and has played in 97 games and started 94 at center.
- Two-time Super Bowl winner with the Patriots.
- Has been named team captain the last six seasons (2017-22).
- Was named to the Patriots All-Decade 2010's team at center.
- Led the team in snaps last season (1040).

#### COLE STRANGE | 6-5 | 305 | CHATTANOOGA

- Was the Patriots first-round draft pick in 2022 NFL Draft out of Chattanooga. 2021 All-America First Team: Stats Perform, AFCA, Walter Camp, HERO
- Sports & Phil Steele.
- Part of an offensive line that tied the school record with only nine sacks allowed.
- The first Patriots player drafted out of Chattanooga since 1996. Also the highest drafted player from Chattanooga.

#### TRENT BROWN | 6-8 | 370 | FLORIDA

- Has 78 total career starts 51 at right tackle and 27 at left tackle.
- Won Super Bowl LIIII with the Patriots as the team's starting left tackle.
- Traded to New England prior to last season for the second time in his career and is the starting right tackle.

#### HUNTER HENRY | 6-5 | 250 | ARKANSAS

- Signed with the Patriots prior to the 2021 season as an unrestricted free agent after spending the first five years of his career in Los Angeles with the Chargers
  - Set a single season career-high mark with 9 receiving touchdowns in 2021. He tied
  - for the NFL lead among tight ends. Coach Belichick has been following Henry's career since the tight end was in high school at Pulaski Academy in Little Rock, Ark., from 2009 to 2013. Belichick has a relationship with Henry's former high school coach. Kevin Kelley,
- Henry wears No. 85, which is a tribute to his former teammate and legendary tight end. Antonio Gates.

28

#### JAKOBI MEYERS | 6-2 | 200

16

Signed by New England as an undrafted free agent out North

WR



Carolina State University in 2019. Coming off his best season to date, Meyers set new career highs for receptions (83), receiving yards (866), touchdowns (2), and longest reception (39). He has led the team in receptions and receiving yards for the past two seasons. In 2020 he had 59 receptions and 729 receiving yards.

Played quarterback in high school and threw two touchdown passes in 2020. He also completed two passes for 45 yards last season.

#### NELSON AGHOLOR | 6-0 | 198 WR 15

Born in Lagos, Nigeria; one of only nine active Nigerian-born players in the NFL.



- Spent four seasons in Philadelphia after being selected by the Eagles in the first round of the 2015 NFL Draft and one season with Las Vegas in 2020.
- Recorded nine receptions for 84 yards for the Eagles in Philadelphia's Super Bowl LII victory over New England.
- Played in 15 games with 13 starts and recorded 37 receptions for 473 receiving yards and three touchdown receptions in 2021

#### **DEVANTE PARKER** | 6-3 | 219 WR 80

1st-round pick (14th overall) by Miami in the 2015 NFL Draft.



- Acquired by New England in a trade with the Dolphins on April 5, 2022.
- His best statistical season was in 2019 when he finished with 72 receptions for 1,202 yards and nine touchdowns. Last season. Parker started eight of the 10 games that he played and finished with 40 receptions for 515 yards with two touchdowns.







of Florida International. Had 28 receptions for 294 yards and one touchdown in 2021.

TΕ

- Played a major role in the blocking game last season. Including serving as a blocker for three of the Patriots four rushing touchdowns against Jacksonville (1/2).
- In 2020 he had his best NFL season with 41 receptions for 448 yards and eight touchdowns. @PATRIOTS

















**QB 10** 

RB

RB

G


G

37

38

76





# **ROBERT KRAFT** CHAIRMAN & CEO



CONFERENCE

THE MOST BY ANY SINGLE OWNER IN PRO FOOTBALL HISTORY

## FASTEST OWNER IN NFL HISTORY TO REACH **300 WINS**

### **23-YEAR** Season ticket holder Before buying the team in 1994

Under Kraft's leadership since he purchased the team in 1994, the Patriots have experienced one of the most dramatic turnarounds in the history of sports. Kraft has led the two most dominant decades in NFL history in terms of overall wins – 141 (2010-19) and 126 (2000-09). Kraft is the most successful owner since he purchased the team in 1994 in terms of wins (347), division titles (19), winning percentage (.683), playoff wins (33) and playoff seasons (22).



Since Robert Kraft purchased the team in 1994, the Patriots have experienced one of the most dramatic turnarounds in the history of sports. In his 28 seasons of ownership, he has transformed one of the league's least successful clubs into what many observers view as a model NFL franchise. In the five seasons immediately preceding his purchase (1989-93), the Patriots were a moribund team, winning just 19 of 80 games (.238 pct.), the worst record in the NFL over that span. When he bought the franchise on Jan. 21, 1994, Kraft announced his intention



to bring a championship to New England, a tall order considering the team's previous success rate. But under Kraft's leadership, the Patriots have won more division titles (19), conference crowns (10) and Super Bowl championships (6) than any other NFL team. Additionally, the Patriots have achieved the most winning seasons (24) and are tied with Pittsburgh for the fewest losing seasons (3) since Kraft assumed ownership beginning in 1994. Super Bowl LIII was the 10th Super Bowl appearance since Kraft purchased the team, a period during which no other team has appeared in more than four Super Bowls. In Kraft's 28 seasons, the Patriots have qualified for the playoffs 22 times, more than doubling the franchise's accomplishments during its first 34 seasons, and finished with a winning record 24 times.

#### SINCE ROBERT KRAFT PURCHASED **THE TEAM IN 1994**

#### TOTAL VICTORIES SINCE 1994 (REGULAR SEASON)

New England Patriots	
Green Bay Packers	
Pittsburgh Steelers	

#### **TOTAL VICTORIES SINCE 1994 (INCL. POSTSEASON)**

New England Patriots	
Green Bay Packers	
Pittsburgh Steelers	
Indianapolis Colts	

#### **MOST HOME VICTORIES SINCE 1994 (INCL. POSTSEASON)**

New England Patriots	
Green Bay Packers	
Pittsburgh Steelers	
Denver Broncos/Minnesota Vikings	

#### WINNING PERCENTAGE SINCE 1994 (INCL. POSTSEASON)

TEAM	W	L	Τ	Pct.
New England Patriots	347	161	0	.683
Green Bay Packers	314	185	2	.629
Pittsburgh Steelers	306	186	3	.621
Indianapolis Colts	281	210	1	.572

#### **PLAYOFF WINNING PERCENTAGE SINCE 1994**

TEAM	W	L	τ	Pct.
New England Patriots	33	16	0	.673
Los Angeles Rams	13	7	0	.650
Denver Broncos	14	9	0	.609
Baltimore Ravens	16	11	0	.593
San Francisco 49ers	16	11	0	.593

#### **SUPER BOWL CHAMPIONSHIPS SINCE 1994**

New England Patriots	6
Denver Broncos	
Baltimore Ravens	2
Green Bay Packers	2
Los Angeles Rams	
Pittsburgh Steelers	2
N.Y. Giants	
Tampa Bay Buccaneers	2

#### **CONFERENCE CHAMPIONSHIPS SINCE 1994**

New England Patriots	10
Pittsburgh Steelers	
Denver Broncos	
Los Angeles Rams	
Green Bay Packers	
N.Y. Giants	
San Francisco 49ers	
Seattle Seahawks	

#### **DIVISION CHAMPIONSHIPS SINCE 1994**

New England Patriots	19
Green Bay Packers	15
Pittsburgh Steelers	14
Indianapolis Colts/Kansas City Chiefs	10

#### **PLAYOFF VICTORIES SINCE 1994**

New England Patriots	
Green Bay Packers	
Pittsburgh Steelers	
Baltimore/San Francisco	

#### **PLAYOFF VICTORIES ALL TIME**

Rooney Family, Pittsburgh (1933-present)	36
Green Bay Packers (1919-present)	36
Robert Kraft, New England Patriots (1994-present)	33

#### **PLAYOFF GAMES PLAYED SINCE 1994**

New England Patriots	
Green Bay Packers	41
Pittsburgh Steelers	

#### **PLAYOFF SEASONS SINCE 1994**

New England Patriots	
Green Bay Packers	
Indianapolis Colts	
Pittsburgh Steelers	18

#### **DYNASTY VS. DYNASTY**

Of all the great teams throughout the Super Bowl era, the New England Patriots and the San Francisco 49ers have set a standard of extended excellence above all of the others.

#### 49ERS (1981-98)

49ERS (1981-98)		PATRIOTS (2001-2019)
5Super	Bowl Appearances	9
5Su	per Bowl Titles	6
10 in 18 yearsConfe	rence Title Games	13 in 19 years
22-11 (.667)P	layoff Record	
13 D	vivision Titles	17
16 Pl	ayoff Seasons	17
207-72-1 (.741) Regul	ar Season Record.	
108Pro	Bowl Selections	
21 in 18 yearsHom	e Playoff Games	24 in 19 years
13 in 18 years Fir	st-Round Byes	13 in 19 years
4 in 18 years Playof	ff One-and-Dones .	3 in 19 years
122 (1990-99)Most	Wins in a Decade	141 (2010-19)

	Due Vande	Due Vande	
	Pre-Kraft	Pre-Kraft	Kraft Era
	1960-93	1989-93	1994-21
Overall Record	225-276-9	19-61	347-161
Winning Pct.	.450	.238	.683
Super Bowl Titles	0	0	6
Conference Titles	1	0	10
Division Titles	3	0	19
Playoff Seasons	6	0	22
Playoff Record	4-6		33-16
Home Playoff Games	1	0	27
Home Playoff Record	0-1		23-4

#### WHAT TO KNOW

Robert Kraft has 33 career postseason wins as an owner, third most in NFL history behind the Rooney Family in Pittsburgh (36) and the Green Bay Packers (36). Kraft needs three postseason wins to match the Rooney family and the Green Bay Packers for the most postseason wins in NFL history.

The 2022 Week 2 game at Pittsburgh was Kraft's 500th game as owner of the New England Patriots.



ROBERT KRAFT CHAIRMAN 8 CEO

The 2018 AFC Championship marked the 10th conference championship for Robert Kraft as Patriots owner. His 10 conference crowns are more than any other owner in the Super Bowl Era (since 1966).

#### MOST CONFERENCE CHAMPIONSHIPS BY AN OWNER IN SUPER BOWL ERA

Owner	TEAM	#	SEASONS	SUPER BOWL APPEARANCES
Robert Kraft	New England	10	1996, 2001, 2003, 2004, 2007	XXXI, XXXVI, XXXVIII, XXXIX,
			2011, 2014, 2016, 2017, 2018	XLII, XLVI, XLIX, LI, LII, LIII
Pat Bowlen	Denver	7	1986, 1987, 1989, 1997, 1998,	XXI, XXII, XXIV, XXXII,
			2013, 2015	XXXIII, XLVIII, 50
Jack Kent Cooke	Washington	5	1972, 1982, 1983, 1987, 1991	VII, XVII, XVIII, XXII, XXVI
Al Davis	Oakland/L.A. Raiders	5	1967, 1976, 1980, 1983, 2002	II, XI, XV, XVIII, XXXVII
Eddie DeBartolo	San Francisco	5	1981, 1984, 1988, 1989, 1994	XVI, XIX, XXIII, XXIV, XXIX
Clint Murchison	Dallas	5	1970, 1971, 1975, 1977, 1978	V, VI, X, XII, XIII
Packers Stockholders	Green Bay	5	1966, 1967, 1996, 1997, 2010	I, II, XXXI, XXXII, XLV
Joe Robbie	Miami	5	1971, 1972, 1973, 1982, 1984	VI, VII, VIII, XVII, XIX

#### **A WINNING TRADITION I**

Robert Kraft won his 300th game overall as owner of the New England Patriots against Miami on Sept. 30, 2018. Kraft reached the milestone in his 25th NFL season and in his 432nd game, the fastest an owner has reached the milestone. Al Davis of the Raiders accomplished the feat in 495 games (31 seasons) while Pat Bowlen of Denver reached 300 career wins in 501 games (30 seasons).

#### A WINNING TRADITION II

Kraft's winning percentage with the Patriots (.683) since taking over the team in 1994 is the highest among all owners/ownership groups with at least 200 wins (regular and postseason) with one team. He is one of just four owners with at least 200 wins and a winning percentage over .600.

Owner	Team	Years	Winning Pct.
Robert Kraft	Patriots	1994-present	.683
Eddie DeBartolo, Jr.	49ers	1977-1999	.636
Clint Murchison, Jr.	Cowboys	1960-1983	.634
Joe Robbie	Dolphins	1966-1989	.609
Pat Bowlen	Broncos	1984-2018	.596

#### **ALL-TIME POSTSEASON WINS**

Robert Kraft has 33 career postseason wins, which are the thirdmost in NFL history.

OWNERSHIP	YEARS	WINS
The Rooney Family, Pittsburgh (1933-present)		
Green Bay Packers (1919-present)	103	
Robert Kraft, New England (1994-present)		
The Mara Family, N.Y. Giants (1925-present)	97	
Eddie DeBartolo, Jr., San Francisco (1977-1999)		
Al Davis, Oakland/Los Angeles (1972-2011)	40	
Pat Bowlen, Denver (1984-2018)	35	

#### **KRAFT PASSES OTHER OWNERS**

The Patriots have 347 wins overall under Robert Kraft. He has produced more victories than every other Patriots owner combined. Under Kraft, the Patriots are 347-161 overall since he purchased the team in 1994. Kraft's predecessors in the owner's office went 225-276-9 in the 34 years prior to his purchase of the team.

#### **CONTINUITY BREEDS SUCCESS**

New England is the first team in NFL history to win six Super Bowls with the same owner (Robert Kraft), head coach (Bill Belichick) and quarterback (Tom Brady).

#### **PATRIOTS IN THE PLAYOFFS**

The Patriots have qualified for the playoffs 28 times in their 62-year history. Twenty-two of those playoff berths have come in the 28 seasons since Robert Kraft purchased the team in 1994, a dramatic contrast to the six total playoff berths the team earned in its first 34 years of existence. The Patriots have won 22 division crowns.

#### **PATRIOTS PLAYOFF SEASONS (28)**

Year	How Qualified	Seed	Rec.	Result
2021	Wild Card	6	0-1	Wild Card Round
2019	Division Champions	3	0-1	Wild Card Round
2018	Division Champions	2	3-0	Super Bowl Champions
2017	Division Champions	1	2-1	AFC Champions
2016	Division Champions	1	3-0	Super Bowl Champions
2015	Division Champions	2	1-1	AFC Championship Gam
2014	Division Champions	1	3-0	Super Bowl Champions
2013	Division Champions	2	1-1	AFC Championship Gam
2012	<b>Division Champions</b>	2	1-1	AFC Championship Gam
2011	<b>Division Champions</b>	1	2-1	AFC Champions
2010	<b>Division Champions</b>	1	0-1	AFC Divisional Round
2009	<b>Division Champions</b>	3	0-1	Wild Card Round
2007	<b>Division Champions</b>	1	2-1	AFC Champions
2006	<b>Division Champions</b>	4	2-1	AFC Championship Gam
2005	<b>Division Champions</b>	4	1-1	AFC Divisional Round
2004	<b>Division Champions</b>	2	3-0	Super Bowl Champions
2003	Division Champions	1	3-0	Super Bowl Champions
2001	Division Champions	2	3-0	Super Bowl Champions
1998	Wild Card	6	0-1	Wild Card Round
1997	Division Champions	3	1-1	AFC Divisional Round
1996	Division Champions	2	2-1	AFC Champions
1994	Wild Card	5	0-1	Wild Card Round
1986	Division Champions	3	0-1	AFC Divisional Round
1985	Wild Card	5	3-1	AFC Champions
1982*	16-Team Format	7	0-1	First Round
1978	Division Champions	2	0-1	AFC Divisional Round
1976	Wild Card	4	0-1	AFC Divisional Round
1963	Division Champions		1-1	AFL Championship Game
*-Strike `	Year   Bold indicates Kraft	era	37-22	Record

A MODEL OF CONSISTENCY

Since Kraft took ownership of the team in 1994, the Patriots have had just three head coaches - Bill Parcells (1994-96), Pete Carroll (1997-99) and current head coach Bill Belichick (2000-present). The only team with fewer head coaches since 1994 is the Pittsburgh Steelers, who have had two: Bill Cowher (1992-2006) and Mike Tomlin (2007-present).

#### FEWEST HEAD COACHES SINCE 1994

Pittsburgh2	New England3		
New England3	N.Y. Jets10		
Baltimore Ravens*3	Buffalo10		
NFL average8.3	Miami13		
*Since 1996			

AEC EAST HEAD COACHES SINCE 1994



#### PATRIOTS

- The New England Patriots are tied with the Pittsburgh Steelers for the most Super Bowl wins in the NFL with six.
- The Patriots have played in 11 Super Bowls, the most by any team in NFL history. Dallas, Denver and Pittsburgh have played in eight.
- The Patriots are third in NFL history with 15 Conference Championship Game appearances, one behind the 16 by Pittsburgh and San Francisco.
- The New England Patriots have 37 postseason victories, the most in NFL history. Pittsburgh and Green Bay are second with 36 playoff wins all-time.
- The New England Patriots have earned seven No. 1 seeds, behind San Francisco (9) and Denver (8) since playoff seeding began in 1975.
- The Patriots have earned a first-round playoff bye an NFL-best 14 times since 1990. Pittsburgh and San Francisco are second with nine byes since 1990. New England is the only team in NFL history with nine straight first-round byes (2010-18).
- The Patriots have played in 59 postseason games, fourth-most in NFL history behind Dallas (64), Pittsburgh (63) and Green Bay (61). The Patriots need to play in one more postseason game in 2022 to become the fourth NFL team to play in 60 postseason games.
- The Patriots are second with 13 seasons of 12 wins since 1970, behind San Francisco's 14 seasons with 12 victories
- New England has won 13 games in a single season seven times in franchise history. Only San Francisco has more 13-win seasons with 10.
- The New England Patriots have won 14 or more games in a season five times, most in NFL history. San Francisco is second with four 14-win seasons.
- New England has 28 undefeated months since 2000, most in the NFL over that span. Green Bay is second with 20 undefeated months during that time.
- The Patriots have 35 winning seasons since 1970, second all-time behind Pittsburgh's 38



- The Patriots have 572 total victories, the third-most wins since 1960, behind the 580 wins by Pittsburgh and Dallas.
- New England (1,018) played their 1,000th game in franchise history (regular season and playoffs combined) against Cleveland on Nov. 14, 2021 and became the first original AFL team to play in 1,000 games.
- With rookie free agents DL DaMarcus Mitchell and DB Brenden Schooler making the initial 53-man roster in 2022, the Patriots have now had a rookie free agent make the opening day roster for 19 straight seasons, tied with Denver for the longest streak in the NFL
- The Patriots have finished in the top 10 for fewest points allowed in each of the last 10 seasons (2012-2021) to tie Tampa Bay, who became the last team to reach 10 straight seasons (1996-2005) for the fewest points allowed. The 2021 Patriots finished second in the NFL with 17.8 points allowed per game. Buffalo finished first with 17.0 points allowed per game. The 2022 New England team is ranked 2nd in the NFL, allowing 16.9 points per game.





The Patriots announced the return of the red throwback uniforms late in the spring. The team wore the uniform vs. Detroit on Oct. 9 and will wear it again vs. Buffalo on Dec. 1. The uniform's design, a red jersey with timeless blue and white stripes across the sleeves and white numbers outlined in blue, is based on the uniform worn from 1984-1992 and sporadically worn from 1994-2012 as an alternate uniform. In 2013, the NFL announced a rule mandating every club stick to one helmet all season. Unfortunately for the Patriots, this meant sidelining the throwback uniforms as the silver helmet with the modern-day logo did not feel right to blend with the classic throwback threads. In June of 2021, a memo was sent to teams announcing the approval of a second helmet for the following season. The rule change allowed the Patriots to complete the throwback uniforms with a white helmet, white face mask and the Pat the Patriot logo to officially revive the red throwback uniforms for the upcoming season. The announcement of the long-awaited revival included the original Delorean from the Back to the Future movie franchise and players repping the throwback threads. The social media posts instantly generated national attention as fans and media alike welcomed back the beloved red jerseys.





#### PATRIOTS IN THROWBACKS (10-3)

9-18-94 white jersey at Cincinnati	W
10-2-94 white jersey vs. Green Bay	W
10-16-94 white jersey at N.Y. Jets	L 1
11-28-02red jersey at Detroit	W
9-14-09red jersey vs. Buffalo	W
10-11-09 white jersey at Denver	L 1
10-18-09red jersey vs. Tennessee	W
12-06-09 red jersey at Miami	L 1
10-31-10red jersey vs. Minn.	W
11-25-10red jersey at Detroit	W
10-09-11 red jersey vs. N.Y. Jets	W
10-21-12 red jersey vs. N.Y. Jets	W
10-09-22 red jersey vs. Detroit	W

31-28 17-16 7-24 20-12 25-24 7-20 59-0 21-22 28-14 45-24 30-21 29-26 OT 29-0

# PATRIOTS TEAM NOTES



#### 2022 TEAM CAPTAINS WERE ELECTED BY TEAMMATES

#### **OFFENSE**

C David Andrews and QB Mac Jones

#### DEFENSE

• DB Devin McCourty, LB Ja'Whaun Bentley and DL Deatrich Wise Jr.

#### SPECIAL TEAMS

WR Matthew Slater

McCourty and Slater were chosen as captains for the 12th consecutive season. Andrews is a captain for the sixth straight year. Bentley is a captain for the second time after also serving as a captain in 2020. Jones and Wise are first time captains.

#### **DIFFERENT POSITIONS**

The Patriots have nine players on the roster that have played different positions in during their career.

**CHASEN HINES -** Began his college career as a defensive lineman before be switched to the offensive line.

**MARCUS JONES -** Played defensive back and wide receiver in college.

**JAKOBI MEYERS** – Moved from a quarterback during his first year at North Carolina State to a wide receiver.

**MIKE ONWENU** – Onwenu began his collegiate career at Michigan as a defensive lineman before switching to offensive line following his freshman season.

**DAMARCUS MITCHELL** – Played linebacker and defensive end during his college career.

**TY MONTGOMERY II**- Has played both running back and wide receiver in college and the NFL.

JABRILL PEPPERS – Played wide receiver, running back and defensive back in college.

**RONNIE PERKINS** – Perkins moved from a defensive lineman at Oklahoma to an NFL linebacker.

**BRENDEN SCHOOLER -** Played defensive back and wide receiver in college.

#### **GONE AND BACK**

27 players have had at least two stints with New England since 2000 (on the active roster with the Patriots for at least one game in each stint; on the active roster with another team for at least one game in between). The Patriots current roster has three such players returning for at least a second stint on the 53-man roster: Trent Brown, Marcus Cannon and Brian Hoyer (3 stints). The 27 players is tied with Pittsburgh for second in that category, behind the 28 players by Seattle. LB Jamie Collins (3 stints) and LB Calvin Munson are on the practice squad.

#### PLAYERS WITH MULTIPLE STINTS IN NEW ENGLAND

Player	Years
Tully Banta-Cain	
Caleb Benenoch	
Martelllus Bennett	,
LeGarrette Blount	
Brandon Bolden	
Deion Branch	
Chad Brown	
Trent Brown	
Marcus Cannon	
Andre Carter	
Patrick Chung	
Thomas Clayton	
Michael Cloud	
Jamie Collins Sr	
Jonathan Freeny	
Brian Hoyer	2009-11, 2017-18, 2020-22
Ted Karras	
Harvey Langi	,
Steve Maneri	
Jordan Richards	
Mike Rivera	····· , ·
Guss Scott	
Donté Stallworth	
Maugaula Tuitele	
Kyle Van Noy	,
Ken Walter Ben Watson	



#### **500TH GAME FOR KRAFT**

The game at Pittsburgh (9/18) was the 500th game of the Robert Kraft era. Kraft is the most successful owner since he purchased the team in 1994 in terms of Super Bowl wins (6), overall wins (347), division titles (19), winning percentage (.683), playoff wins (33) and playoff seasons (22).

#### PATRIOTS RUN OFF FINAL 6:33 TO SECURE THE VICTORY

The Patriots offense was holding a 17-14 lead when Pittsburgh punted the ball to the Patriots with 6:33 left in the game at Pittsburgh (9/18). Despite the Steelers still having all three timeouts, the Patriots were able to run out the clock on a 13-play, 56-yard drive.



#### WARMEST NOVEMBER HOME GAME IN THE BILL BELICHICK ERA

The game time temperature vs. Indianapolis (11/6) at kickoff was 75 degrees, the warmest game in November in the Bill Belichick era. The Patriots have had three other home games in November or later in the 60s - Nov. 25, 2002 vs. New Orleans (62 degrees), Nov. 8, 2009 vs. Miami (65 degrees) and Nov. 11, 2012 vs. Buffalo (60 degrees).

#### INDIANAPOLIS SHUTOUT ON THIRD DOWNS

The Patriots defense forced Indianapolis (11/6) to go 0-for-14 on third down. Since 1991, the Patriots are the third team to hold an opponent to 0-for-14 or more on third down in a game. The New York Jets held the Arizona Cardinals to 0-for-15 on third down on Dec. 2, 2012 and the Jets held the Tampa Bay Buccaneers to 0-for-14 on third down on Dec. 13, 2009. Since 1991, the Patriots twice held a team to 0-for-12 on third down – Dec. 31, 2017 vs. the New York Jets and Sept. 22, 2019 vs. the New York Jets.

#### PATRIOTS DEFENSE GENERATES SEASON-HIGH NINE SACKS; TIED FOR THE MOST UNDER BELICHICK

The Patriots defense generated a season-high nine sacks vs. Indianapolis (11/6), tied for the most under Bill Belichick. It is also tied for the second-most sacks in team history.

#### MOST PATRIOTS SACKS IN BELICHICK ERA

ks

Opponent	
vs. Indianapolis	9
at Atlanta	9
at Philadelphia	8
at Buffalo	8
vs. Tampa Bay	7
at Miami	7
vs. Miami	7
vs. Miami	7
vs. Miami	7
	vs. Indianapolis at Atlanta at Philadelphia at Buffalo vs. Tampa Bay at Miami vs. Miami vs. Miami

#### **MOST SACKS IN TEAM HISTORY**

Date	Opponent	Sacks
09/22/63	At Oakland	11
11/06/22	vs. Indianapolis	9
12/08/63	at Houston	9
11/28/76	vs. Denver	9
09/09/79	vs. N.Y. Jets	9
10/17/99	vs. Miami	9
11/04/01	at Atlanta	9

#### PATRIOTS HAVE SECOND GAME WITH TWO PLAYERS EACH RECORDING THREE SACKS

LB Matthew Judon and LB Josh Uche each recorded three sacks vs. Indianapolis (11/6). It is the second time in team history that the Patriots have had two players reach three sacks in a game. Don Blackmon and Andre Tippett each had a three-sack game on Sept. 9, 1985 vs. Green Bay. Judon and Uche are the second Patriots players to record 3 sacks in a game in 2022. Deatrich Wise Jr. had 3 sacks vs. Baltimore (9/25/22). It is the first game with a pair of teammates with at least three sacks since Aaron Donald and Troy Reeder in Week 5 of the 2020 season with the Los Angeles Rams.

#### PATRIOTS DEFENSE HELD INDIANAPOLIS TO JUST 121 TOTAL YARDS OVERALL

The Patriots defense held Indianapolis (11/6) to just 64 total first half yards, including just 19 yards in their first six drives. Overall, Indianapolis had just 121 total yards, the lowest total since the Patriots held the Jets to 105 total yards on Sept. 22, 2019. The Patriots held the Colts to 43 net yards passing, the lowest total since holding Tennessee to a franchise low -7 yards on Oct. 18, 2009. It is the 11th time the team has held the opponent to 43 net yards passing or less.

#### PATRIOTS EARN 14TH STRAIGHT VICTORY OVER JETS

The Patriots secured a 10-3 on Nov. 20 for their 14th straight victory over the New York Jets and their seventh straight series sweep. It is the longest current winning streak against an opponent in the NFL.

#### PATRIOTS LONGEST WINNING STREAKS

Win Streak	Opponent	Date Begun	Date Ended
15	Buffalo Bills	12/27/03	12/26/10
14	New York Jets	11/27/16	current
11	Buffalo Bills	01/02/83	12/20/87
10	San Diego Charge	rs 12/02/73	10/14/01

#### LONGEST CURRENT NFL WINNING STREAKS

Team	Opponent	Win Streak
New England Patriots	New York Jets	14
Kansas City Chiefs	Denver Broncos	13
Philadelphia Eagles	New York Jets	12

#### LONGEST NFL WINNING STREAKS

Opponent	Win Streak (Dates)
Buffalo Bills	20 (1970-79)
St. Louis Rams	17 (1990-98)
Detroit Lions	16 (1968-97)
Buffalo Bills	15 (2003-10)
Chicago Cardinals	15 (1937-46)
	Buffalo Bills St. Louis Rams Detroit Lions <b>Buffalo Bills</b>

#### **COLLEGE TEAMMATES REUNITING**

The Patriots drafted two players from Alabama (QB Mac Jones and DL Christian Barmore) with their first two picks and drafted two players from Oklahoma with their next two picks (LB Ronnie Perkins and RB Rhamondre Stevenson) in the 2021 NFL Draft. Since 1970, the only other team to have two picks from one school followed by their next two picks from one school was the 1992 Los Angeles Rams who drafted DE Sean Gilbert (Pittsburgh) in the first round followed by DB Steve Israel (Pittsburgh) in the second round and then used two third-round picks for DL Marc Boutte (LSU) and WR Todd Kinchen (LSU).

#### **KEEPING UP WITH THE JONES'**

The Patriots have four players with the last name Jones with QB Mac Jones, DB Jonathan Jones, DB Jack Jones and DB Marcus Jones. It is the second time in team history that the team has had four players with the same last name. In 2000, the Patriots had four players with the last name Johnson with LB Ted Johnson, LB Olrick Johnson, P Lee Johnson and NT Garrett Johnson.



# **PATRIOTS** TEAM NOTES

# **25TH ROOKIE**

2022 first-round draft pick, OL Cole Strange, started at left guard in the season-opener at Miami (9/11) and became the 25th Patriots rookie under Bill Belichick to start on opening day. Strange joins five other current Patriots to start as a rookie on opening day, joining Mac Jones (2021), Mike Onwenu (2020), Ja'Whaun Bentley (2018), David Andrews (2015) and Devin McCourty (2010).

#### ROOKIES IN THE STARTING LINEUP UNDER BILL BELI-CHICK WITH THE PATRIOTS

2022 - OL Cole Strange (first-round) 2021 - QB Mac Jones (first-round) 2020 - OL Mike Onwenu (sixth-round) 2018 - LB Ja'Whaun Bentley (fifth-round) 2016- OL Joe Thuney (third-round), WR Malcolm Mitchell (fourth-round) and OL Ted Karras (sixth-round) 2015 – DL Malcom Brown (first-round), OL Tre Jackson (fourth-round) and OL David Andrews (rookie free agent) 2013 - WR Kenbrell Thompkins (rookie free agent) 2012 – DL Chandler Jones (first-round) and LB Dont'a Hightower (first-round) 2011 - OL Nate Solder (first-round) and DB Ras-I Dowling (second-round) 2010- DB Devin McCourty (first-round), TE Rob Gronkowski (second-round) and TE Aaron Hernandez (fourth-round) 2008- LB Jerod Mayo (first-round) 2006 - OL Ryan O'Callaghan (fifth-round) 2005 -OL Logan Mankins (first-round) 2004 - DL Vince Wilfork (first-round) and TE Ben Watson (first-round) 2002- TE Daniel Graham (first-round) 2001 DL Jace Salyer (rookie free agent)

# PATRIOTS ARE PERFECT WHEN WEARING THROWBACKS AT HOME

The Patriots are now 7-0 when wearing throwback uniforms at home after a 29-0 win vs. Detroit (10/9). New England has worn uniforms featuring the old "Pat Patriot" logo at home seven times since switching to the current logo in 1993.

# PATRIOTS AT HOME IN THROWBACK JERSEYS (7-0)

Date	Opponent	W/L	Score
10/02/94	Green Bay	W	17-16
09/14/09	Buffalo	W	25-24
10/18/09	Tennessee	W	59-0
10/31/10	Minnesota	W	28-14
10/09/11	N.Y. Jets	W	30-21
10/21/12	N.Y. Jets	W ot	29-26
10/09/22	Detroit	W	29-0
PATRIOTS E	ARN 31ST S	HUTOU	T IN
TEAM HISTOR	Y; 14TH UNC	DER BEL	ICHICK

The Patriots earned their 31st shutout in franchise history and the 14th under Bill Belichick with the 29-0 victory vs. Detroit (10/9). It was the team's first shutout since a 25-0 win at Atlanta on Nov. 18, 2021. It was the first shutout at Gillette Stadium since a 27-0 win vs. Houston on Sept. 22, 2016.

# SECOND STRAIGHT VISIT BY DETROIT WITH A TOP RANKED UNIT

Detroit (10/9) entered the game with the top ranked offense averaging an NFL-high 35 points per game and 437 yards per game and were held to 0 points and 312 total yards. It was the second straight time the Lions traveled to New England with a top ranked unit. When the Lions last played at Gillette Stadium on Nov. 23, 2014, the Patriots rolled to a 34-9 win against the Lions' top ranked defense. Detroit scored at least 24 points in each of their first four games this season.

# PATRIOTS SCORE ON DEFENSE FOR SECOND STRAIGHT WEEK

The Patriots defense scored a touchdown for the second straight week after LB Matthew Judon forced a fumble on a 13-yard sack in the second quarter vs. Detroit (10/9) that was recovered and returned 59 yards for a touchdown by S Kyle Dugger. Rookie DB Jack Jones intercepted a QB Aaron Rodgers pass at Green Bay (10/2) and returned it 40 yards for a touchdown. It was the first fumble returned for touchdown by New England since LB Dont'a Hightower returned a fumble 26 yards for a touchdown vs. Cleveland on Oct. 27, 2019. In 2021 the Patriots defense scored three times with three interceptions returned for touchdowns, including one in back-to-back weeks – At L.A. Chargers (10/31) and at Carolina (11/7).

# 100-YARD RUSHER AND A 100-YARD RECEIVER IN THE SAME GAME FOR FIRST TIME SINCE 2014

RB Rhamondre Stevenson had 161 yards rushing and WR Jakobi Meyers had 111 receiving yards vs. Detroit (10/9). It is the first time the Patriots had a 100-yard rusher and 100-yard receiver in the same game since Oct. 5, 2014 when RB Stevan Ridley had 113 yards rushing and TE Rob Gronkowski had 100 yards receiving.

# PATRIOTS STOP DETROIT ON ALL 6 FOURTH DOWN ATTEMPTS

The Patriots defense forced six unsuccessful fourth down attempts vs. Detroit (10/9). It is the most since New England was held to 0-for-5 on fourth down attempts on Oct. 8, 1995 vs. Denver. The previous best for the Patriots defense was stopping an opponent on all four attempts, which they had done twice before, vs. Denver (11/2/14) and vs. Tampa Bay (9/22/13).

# PATRIOTS AVERAGE 5-YARDS PER CARRY FOR THIRD STRAIGHT GAME

The Patriots gained 176 yards rushing on 35 attempts for a 5.0-yards per carry vs Detroit (10/9). It was the third straight week that they averaged at least 5 yards per carry. They averaged 5.2-yards per carry vs. Baltimore on Sept. 25 and 5.1-yard per carry at Green Bay on Oct. 2. The Patriots have had three 3-game stretches averaging 5-yards per carry in a game (1977, 2020 and 2022)

# PATRIOTS HAVE FIRST ROOKIE-TO-ROOKIE TD CONNECTION SINCE 1993

QB Bailey Zappe's 2-yard touchdown pass to WR Tyquan Thornton in the third quarter at Cleveland (10/16) marked the first time the Patriots had a rookie-to-rookie touchdown connection since the season finale of the 1993 season when QB Drew Bledsoe threw an 11-yard touchdown pass to WR Vincent Brisby in the third quarter vs. Miami on Jan. 2, 1994.

# PATRIOTS DEFENSE WAS FIRST TO HOLD CLEVELAND UNDER 170 RUSHING YARDS

Cleveland (10/16) entered the game with the top ranked rushing attack, posting five consecutive games of 170 rushing yards and was averaging 192.4-yards per game. Nick Chubb had rushed for 100 yards in four of the first five games and had 100 scrimmage yards in all five games. Cleveland rushed for 70 yards and Chubb had 70 yards from scrimmage (56 rushing yards and 14 receiving yards)

# **PATRIOTS** TEAM NOTES

# PATRIOTS DEFENSE EXTENDED MARK TO SEVEN STRAIGHT STOPS ON FOURTH DOWN

The Patriots stopped Cleveland (10/16) on a 4th-and-1 situation in the second quarter for their seventh straight hold on fourth down. The Patriots stopped Detroit on six fourth-down attempts the week before. The last team with at least seven straight fourth-down stops was Denver with eight straight in 2021. Cleveland converted on fourth down late in the fourth quarter to end the streak.

# STRONG BACK-TO-BACK GAMES

The Patriots had two strong weeks going against two top ranked teams. Detroit (10/9) entered the game with the top ranked offense and was averaging 35 points a game in a 29-0 shutout and Cleveland (10/16) entered with the top ranked rushing attack (192.4) and were held to 70 yards.

# **ARCHIVED TEAM NOTES**

# **TWO DECADES OF DOMINANCE**

The Patriots finished the 2010s with 125 regular season and 16 postseason wins (141 total), the most ever in a single decade.

# **TEAMS OF THE DECADES**

Team	Years	Reg. Season	Postseasor	n Total
New England	2010-19	125-35 (.781)	16-7 (.696)	141-42 (.770)
New England	2000-09	112-48 (.700)	14-4 (.778)	126-52 (.708)
Indianapolis	2000-09	115-45 (.719)	9-8 (.529)	124-53 (.701)
San Francisco	1990-99	113-47 (.706)	9-7 (.563)	122-54 (.693)

# **TRIUMPH IN THE 2000S**

The Patriots record of 290-115 (.716) since Bill Belichick became head coach in 2000 is the best in the NFL over that span.

#### BEST RECORDS SINCE 2000 (INCLUDING POSTSEASON)

Team	W	L	Τ	Pct.	
New England	290	115	0	.716	
Pittsburgh	244	143	3	.629	
Green Bay	241	150	2	.616	
Indianapolis	234	156	1	.600	
Baltimore	232	158	0	.595	



# AFC EAST SUPREMACY

The New England Patriots own a 99-32 (.756) record in regular season AFC East games since the beginning of the 2001 season, compiling the best intra-division record of any team in the NFL.

# NFL'S TOP DIVISIONAL RECORDS SINCE 2001

Team	W	L	T	Pct.
New England	99	32	0	.756
Pittsburgh	91	41	1	.688
Green Bay	88	41	2	.679
Indianapolis	87	45	1	.658

#### **AFC EAST DIVISIONAL RECORDS SINCE 2001**

Team	W	L	T	Pct.	Div. Title	es Years
New England	99	32	0	.756	17	2001, 03-07, 09-19
Miami	58	73	0	.443	1	2008
Buffalo	54	76	0	.415	2	2020-21
N.Y. Jets	52	80	0	.394	1	2002

The New England Patriots have won 16 division titles and have 17 playoff berths since realignment in 2002, most in the NFL.

#### MOST DIVISION TITLES SINCE 2002 REALIGNMENT

Team	Division Titles	Playoff Berths
New England		
Green Bay		15
Pittsburgh		
0	8	
	8	

# **MOST DIVISION TITLES IN A DECADE**

The New England Patriots won 10 division titles in the 2010s, the most ever by a team in a single decade. The Patriots also won 11 straight division crowns overall from 2009-19, an NFL record.

#### **MOST DIVISION TITLES IN A DECADE**

Team	Decade	<b>Division Titles</b>
New England		10
Minnesota		8
New England	2000-09	7
San Francisco		7
Dallas		7
L.A. Rams		7
Pittsburgh		7
Cleveland		7



# **ALL-TIME WINNING SEASONS**

The Patriots have 35 seasons since the 1970 merger in which the team has finished above .500, second only to the Pittsburgh Steelers (38). New England also had 19 consecutive winning seasons from 2001-19, the second longest streak in NFL history.

### MOST WINNING SEASONS SINCE THE 1970 MERGER

Team	Seasons
Pittsburgh	38
New England	35
Dallas	34
Miami	32
Minnesota	31
Denver	

# MOST WINNING SEASONS SINCE 2001

Team	Seasons
New England	20
Green Bay	
Pittsburgh	
Indianapolis	15
Philadelphia	
Seattle	
Baltimore	

# **MOST CONSECUTIVE SEASONS AT .500**

# MOST CONSECUTIVE SEASONS WITH A .500 RECORD OR

RF

TТ	FEF	5

Team	Seasons	<b>Consecutive Seasons</b>
Dallas		
New England	2001-19	
Pittsburgh	2004-present	
Cleveland		

# **17 STRAIGHT 10-WIN SEASONS**

New England reached at least 10 regular season wins for 17 consecutive seasons (2003-19), most in the NFL since the 1970 merger.

#### **MOST CONSECUTIVE 10-WIN SEASONS**

Team	Years	Consec. Seasons w/10+ Wins
New England	2003-19	
San Francisco	1983-18	
Indianapolis	2002-10	9
Kansas City	2015-21	7
Dallas	1975-81	7

# **15 WINNING STREAKS OF 6 OR MORE**

The Patriots won their seventh game in a row at Buffalo (12/6/21) last season and now have 15 winning streaks of six or more games in a season since 2001, the most in the NFL.

Team	Winning Streaks of at least 6 games		
New England	15		
Green Bay	8		
Indianapolis	7		
New Orleans	7		
Philadelphia	7		
Pittsburgh	6		

## **MOST 11-WIN SEASONS**

The Patriots have won 11 games 21 times in team history, including an NFL record 10 consecutive seasons from 2010-19. The Patriots have had 11 or more wins 17 times in Robert Kraft's 28 seasons of ownership after having only four 11-win seasons prior to Kraft purchasing the team (1976, '78, '85 & '86).

#### MOST 11-WIN SEASONS SINCE 1970 MERGER

Team	11+ Win Seasons
New Englan	d 21
Pittsburgh	
Dallas	
San Franciso	
Denver	

#### **TEN STRAIGHT 11-WIN SEASONS**

#### **MOST CONSECUTIVE 11-WIN SEASONS**

Team	Years	Consec. Seasons w/11+ Wins
New England	. 2010-19.	
Indianapolis	2003-09	7
Dallas	1976-81.	6
San Francisco	1994-98.	5

# **SEASONS WITH A DOZEN W'S**

The Patriots have 13 seasons of 12 or more wins since 1970, including an NFL-record of eight straight 12-win seasons from 2010-17.

#### MOST 12-WIN SEASONS SINCE 1970 MERGER

Team	12+ Win Seasons
San Francisco	14
New England	13
Dallas	13
Denver	11
Pittsburgh	11

#### **FLOATING ABOVE .500**

Since 2001, the New England Patriots have held a record below .500 for only 33 weeks, fewest in the NFL over that span.

#### FEWEST WEEKS UNDER .500 SINCE 2001

Team	Weeks Under .500
New England	34
Baltimore	
Pittsburgh	
Green Bay	77
Denver	102

# MOST WINS AMONG ORIGINAL AFL TEAMS

The Patriots have the most overall wins among the original eight AFL teams.

#### OVERALL VICTORY TOTAL OF ORIGINAL AFL TEAMS (INCLUDING PLAYOFFS)

Team	W	L	Τ
New England	572	437	9
Kansas City	532	453	12
Denver	521	470	10
Las Vegas	519	474	11
Tennessee	487	506	6
L.A. Chargers	485	493	11
Buffalo	473	514	8
N.Y. Jets	432	544	8



# **TIED FOR THIRD IN WINS SINCE 1960**

Since the Patriots franchise began play in 1960, they have the third-most wins overall with 572 total wins.

#### MOST WINS IN PRO FOOTBALL SINCE 1960 (INCLUDING PLAYOFFS)

Team	W	L	Τ
Pittsburgh Steelers	580	428	11
Dallas Cowboys	580	435	6
New England Patriots	572	437	9
Green Bay Packers	571	428	15

# **NFL'S BEST AT HOME**

Since Gillette Stadium opened in 2002, the Patriots own the NFL's best home record. The Patriots hold a 133-33 (.801) record at home in regular season games and a 152-37 (.804) record including playoffs. The Patriots are an NFL-best 196-61 at home since 1994, the year Robert Kraft purchased the team.

# **BEST HOME RECORDS SINCE 2002**

(INCLUDING PLAYOFFS)				
Team	W	L	Τ	Pct
New England	152	37	0	.804
Green Bay	126	52	2	.706
Pittsburgh	124	52	2	.702
Seattle	122	54	0	.693

# **ROAD WARRIORS**

Since the start of the 1994 season when Robert Kraft purchased the team, the Patriots have the best regular season road record in the NFL. New England has finished undefeated on the road twice (2007 and 2016).

#### BEST ROAD RECORDS SINCE 1994

W	L	Τ	Pct
141	88	0	.616
124	104	1	.544
118	112	0	.513
117	111	2	.513
117	112	1	.511
116	113	0	.507
	<b>141</b> 124 118 117 117	141         88           124         104           118         112           117         111           117         112	141         88         0           124         104         1           118         112         0           117         111         2           117         112         1

# WINNING THE CLOSE ONES

Since 2001, New England owns the NFL's best record (including postseason) in games decided by three points or fewer. New England is 7-2 in those close games in the playoffs.

#### BEST RECORD IN GAMES DECIDED BY 3 POINTS OR FEWER SINCE 2001 (INCLUDING PLAYOFFS)

Team	W	L	Τ	Win Pct
New England	47	23	0	.671
Indianapolis	52	33	1	.610
N.Y. Jets	40	30	0	.571
Pittsburgh	50	39	3	.560
Tennessee	53	42	0	.558
Seattle	49	39	1	.556
Las Vegas	45	37	0	.549

# **INTER-CONFERENCE RECORD**

The New England Patriots own a 62-22 (.738) record vs. NFC teams since realignment in 2002, the best inter-conference record in the NFL during that time.

## NFL'S BEST INTER-CONFERENCE RECORD SINCE 2002

Team	W	L	Τ	Pct.
New England	62	22	0	.738
Pittsburgh	55	27	2	.667
Baltimore	53	32	0	.624
Indianapolis	52	31	0	.614

# **MODEL OF CONSISTENCY**

The New England Patriots have had only one head coach since 2000, showing a level of stability unparalleled in the AFC East.

#### **HEAD COACHES IN AFC EAST SINCE 2000**

Team	Head Coaches
New England	1
N.Y. Jets	7
Buffalo	10
Miami	11

#### **DECADES OF VICTORY**

The Patriots own nine of the ten highest winning percentages in any 10 consecutive seasons since 1970.

#### HIGHEST WINNING PERCENTAGE IN 10 CONSECUTIVE SEASONS (SINCE 1970)

Winning Percentage	Team	Years
.788	Patriots	2003-12
.788	Patriots	2007-16
.781	Patriots	2010-19
.775	Patriots	2004-13
.775	Patriots	2006-15
.769	Patriots	2002-11
.769	Patriots	2008-17
.769	Patriots	2009-18
.769	49ers	1989-98
.763	Patriots	2005-14



#### **PUT A RUSH ON THAT**

The Patriots have had a strong running game in two consecutive seasons. The Patriots finished fourth in the NFL with 2,346 rushing yards in 2020, the fourth-highest single-season rushing total in team history. The 2021 Patriots finished 8th in rushing with 2,151 yards.

#### MOST RUSHING YARDS IN A SEASON IN PATRIOTS HISTORY

Season	Attempts	Yards	Average/Gm
1978	671	3,165	197.8
1976	591	2,948	184.3
1983	538	2,605	162.8
2020	502	2,346	146.6
1985	565	2,331	145.7
1977	603	2,303	164.5

# **PATRIOTS** TEAM NOTES

# 2 PLAYERS WITH 2

The Patriots have had three games in their history where two different running backs scored two rushing touchdowns each in a single game with two players doing so in 2021.

#### Patriots vs. Jaguars on Jan. 2, 2022

Damien Harris with two rushing touchdowns Rhamondre Stevenson with two rushing touchdowns

#### Patriots vs. Jets on Oct. 24, 2021

Damien Harris with two rushing touchdowns J.J. Taylor with two rushing touchdowns

#### Patriots vs. Jets on Oct. 29, 1978


Horace lvory with two rushing touchdowns James McAlister with two rushing touchdowns

20 AND 20

The Patriots scored 20 rushing touchdowns in back-to-back seasons for the first time in team history with 20 in 2020 and 24 in 2021. The 24 rushing touchdowns were second in 2021 to the 25 by Philadelphia.

#### MOST RUSHING TDS IN A SEASON IN TEAM HISTORY

Season	Rush TDs
1978	
2012	
2021	24
1976	24
1981	
2008	21
1974	
2020	20
2006	20



# **PENALTY-FREE FOOTBALL**

The Patriots committed an NFL-low 62 penalties in 2020, tied for sixth-fewest in a 16-game season.

# **FEWEST PENALTIES IN A 16-GAME SEASON**

Season	Team	Penalties
2012	Atlanta Falcons	55
2008	New England Patriots	57
2010	Atlanta Falcons	58
2007	Seattle Seahawks	59
1992	New Orleans Saints	60
2020	New England Patriots	62
2001	New York Jets	62
1991	Miami Dolphins	62

#### **400-POINT SEASONS**

The Patriots set an NFL record with 13 straight seasons of at least 400 total points (2007-19). The Chargers previously held the record by scoring at least 400 points in eight consecutive seasons from 2004-11.

#### **PROTECTING THE BALL**

Since 2008, the Patriots are second to Green Bay with 89 regular season games without turning the ball over. The Patriots are 79-11 in those games.

#### ZERO TURNOVER GAMES (SINCE 2008)

Green Bay	92
New England	90
Kansas City	77
Seattle	72
Indianapolis	68
San Francisco	67

# **BALL SECURITY PAYS OFF**

Since 2001, the Patriots are an NFL-best 156-29 when not throwing an interception.

ZERO INT GAMES					
Team	<b>Games with No Ints</b>	W-L-T	Win Pct.		
New England		156-29-0			
Green Bay		141-33-2			
Kansas City		118-51-0			
Seattle		119-48-1	711		
Jacksonville		88-72-0			

# **RUSH TO VICTORY**

Since 2000, New England is 58-6 in the regular season when a Patriot reaches 100 yards rushing. The only losses during the Bill Belichick era came in a 29-28 loss at Miami (12/20/04) when Corey Dillon rushed for 121 yards, at Kansas City (10/05/20) when Damien Harris had 100 yards rushing in a 26-10 loss, a 24-21 defeat at Buffalo (11/01/20) when Harris had 102 yards rushing vs. Miami (9/12/21) when Harris had 100 yards, vs. Dallas (10/17/21) when Harris had 101 yards, and vs. Buffalo (12/26) when Harris had 103 yards.



# DEFENSE

# FORCING THE ISSUE

The Patriots lead the NFL with a plus-235 turnover margin since 1994.

## **NFL TURNOVER MARGIN SINCE 1994**

New England+	235
Kansas City	+161
Green Bay	+126

# LIMITING OFFENSES

The 2021 New England Patriots finished 2nd in the NFL for fewest points allowed with 17.8 points allowed per game. The Patriots have finished in the top 10 in fewest points allowed in each of the last 10 seasons, which is the longest current streak. The last team to do that in 10 consecutive seasons was Tampa Bay (10 straight from 1996 to 2005).

# **GETTING DEFENSIVE**

The 2021 Patriots finished second in the NFL, allowing 17.8 points per game. Since 2001, the Patriots have recorded 14 seasons of 20.0 points allowed or fewer, tied with Baltimore for the most in the NFL. The Patriots are currently tied for 2nd in the NFL, allowing 16.9 points per game.

# SEASONS ALLOWING 20 POINTS PER GAME


	OR FEWER	SINCE ZUUT
Team	Seasons	Years
New England	14	2001, 03-04, 06-10, 14-17, 19, 21
Baltimore	14	2001, 03-06, 08-11, 14, 17-20
Pittsburgh	13	2001, 04-08, 10-12, 15, 17, 20
Denver	9	2003-06, 12, 15-16, 19, 21
Miami	8	2001-03, 05-06, 08, 11-12
Chicago	8	2001, 2005-06, 10, 12, 17-19
Seattle	8	2005, 07, 11-16
Jacksonville	8	2001-02, 04-07, 17-18

# **SPECIAL TEAMS**

#### **BLOCKED KICKS SINCE 2014**

The Patriots and Philadelphia are tied for the NFL lead with 21 blocked kicks since 2014.

New England	21 (9 FGs, 3 XPs & 9 Punts)
Philadelphia	21
Denver	
Miami	
Baltimore	







### **REGULAR SEASON HOME RECORD SINCE 2002**

Team	W	L	T	Pct.
New England	133	33	0	.801
Green Bay	119	45	2	.723
Baltimore	119	47	0	.717
Pittsburgh	117	47	2	.711
Seattle	112	52	0	.683

#### **HOME PLAYOFF RECORD SINCE 2002**

Team	W	L	Pct.
Seattle	10	2	.833
San Francisco	5	1	.833
New England	19	4	.826
Indianapolis	8	3	.727
New Orleans	7	3	.700

#### HOME RECORD SINCE 2002 (INCLUDING PLAYOFFS)

Team	W	L	T	Pct.
New England	152	37	0	.804
Green Bay	126	52	2	.706
Baltimore	121	51	0	.703
Pittsburgh	124	52	2	.702
Seattle	122	54	0	.693
Indianapolis	120	57	0	.678

#### HOME RECORD AFTER HALLOWEEN SINCE 2002 (INCLUDING PLAYOFFS)

Team	W	L	Τ	Pct.
New England	88	21	0	.807
Baltimore	73	29	0	.716
Pittsburgh	73	29	2	.712
Indianapolis	72	31	0	.699
Seattle	73	32	0	.695

### HOME RECORD VS. NFC SINCE 2002

Team	W	L	T	Pct.
Pittsburgh	33	8	2	.791
Baltimore	32	10	0	.762
New England	31	12	0	.721
Kansas City	30	11	0	.732

# HOME RECORD VS. DIVISIONAL OPPONENTS SINCE 2002

W	L	T	Pct.
50	11	0	.820
47	15	0	.758
45	16	0	.738
44	15	2	.738
42	19	0	.689
42	20	0	.677
	<b>50</b> 47 45 44 42	50         11           47         15           45         16           44         15           42         19	50         11         0           47         15         0           45         16         0           44         15         2           42         19         0

#### POINT DIFFERENTIAL AT HOME SINCE 2002 (INCLUDING PLAYOFFS)

Team Point Different	
New England	1,982
Green Bay	1,311
Baltimore	1,235
Seattle	1,155
Pittsburgh	1,135

#### POINTS ALLOWED PER GAME AT HOME SINCE 2002 (INCLUDING PLAYOFFS)

Team	Point Average	
Baltimore	17.5	
New England	17.7	
Seattle	19.1	
Pittsburgh	19.3	
Green Bay	19.5	
Philadelphia	19.8	

#### POINTS SCORED PER GAME AT HOME SINCE 2002 (INCLUDING PLAYOFFS)

Team Point Aver	
New England	28.1
New Orleans	27.5
Green Bay	26.8
Seattle	25.7
Pittsburgh	25.6
Dallas	25.6



#### TEAM 2

The Patriots have two Cliff Harris Award winners on the roster with DB Kyle Dugger (2019) and DL Sam Roberts (2021). The award is given to the best defensive player from a small school and is named after Dallas Pro Football Hall of Famer Cliff Harris. The Patriots are the third team to have at least two Cliff Harris Award winners on the same team since the award was first handed out in 2013, joining the 2021 Chicago Bears with DB Marqui Christian (2015) and DB Michael Joseph (2017) and the 2020 New York Jets with DB Marqui Christian (2015), DB Corey Ballentine (2018) and DB Pierre Desir (2013).

#### 2

The Patriots play two opponents in 2022 whose head coaches were drafted by New England - Kliff Kingsbury (6th round pick in 2002) at Arizona on Dec. 12 and Kevin O'Connell (3rd round pick in 2008) at Minnesota on Nov. 24. The last team to face two drafted players as a head coach was Chicago in 2014 (Jim Harbaugh and Ron Rivera).

#### 2

The Patriots had two players with three sacks in the win vs. Indianapolis (11/6/22 - (Matthew Judon and Josh Uche). It is the second time in team history that has happened. Andre Tippett and Don Blackmon each had three sacks vs. Green Bay on Sept. 8, 1985.

#### 3

The Patriots have three sets of twins on the team with Kyle Dugger (Kaelyn), Davon Godchaux (Devin) and Devin McCourty (Jason). Jason played 13 years in the NFL, including two with the Patriots.

#### 4

The 2022 Patriots have a stretch of four straight primetime games for the first time in team history. In 2007, the Patriots had three straight primetime games. New England will be just the third team since 2000 to play four consecutive primetime games, joining the 2017 Pittsburgh Steelers and the 2016 Dallas Cowboys.

#### 6

The Patriots will play on Thanksgiving for the sixth time in team history when they travel to play at Minnesota on Nov. 24.

#### 10

The Patriots have finished in the top 10 in fewest points allowed in each of the last 10 seasons, which is the longest current streak in the NFL. The last team to do that in 10 consecutive seasons was Tampa Bay (10 straight from 1996 to 2005).

#### 19

The Patriots have had a rookie free agent make the team for 19 straight seasons with DL DaMarcus Mitchell and DB Brenden Schooler making the initial 53-man roster in 2022.

#### 19

The Patriots went 19 straight seasons (2001-19) without being swept in a series by a division opponent, the longest such streak since the 1970 NFL merger.

#### 36

K Nick Folk set a franchise-record with 36 straight field goals, tied for the sixth longest in NFL history.

#### 70

Mac Jones became the first NFL quarterback to start his career with two straight 70-plus completion percentage games (74.4) and (73.3).

#### 108-3

The Patriots are 108-3 all-time at Gillette Stadium in the regular season when leading at halftime.

#### 2,526

The Patriots have 2,526 total touchdowns since 1960, the fourthmost in the NFL since 1960, behind the L.A. Chargers (2,532), Green Bay (2,537) and Dallas (2,569).

### **ROBERT KRAFT**

#### 6

The number of Super Bowl championships the Patriots have won since Robert Kraft purchased the team in 1994, twice as many as any other team. In the 56-year history of the Super Bowl, no franchise has won more than six.

#### 10

The number of conference championships the Patriots have won since Robert Kraft purchased the team in 1994, the NFL record for most conference championships as an owner.

#### 19

The number of division championships won by the Patriots since Kraft purchased the team in 1994.

#### 22

The number of playoff berths earned by the Patriots in the 28 seasons since Robert Kraft purchased the team.

#### 49

The number of playoff games the Patriots have appeared in since 1994, the most in the NFL. Green Bay is second with 41.

#### 347

The number of games the Patriots have won, including playoffs, since Robert Kraft purchased the franchise in 1994. Prior to Kraft's ownership, the team had won 225 total games in its entire 34-year history from 1960-93.

#### **BILL BELICHICK**

#### 2

Bill Belichick's 327 wins (regular season and playoffs combined) are second among all-time NFL head coaches, just 21 wins behind Don Shula (347).

### 4

Belichick is the first head coach to lead his team to four 500-point seasons (2007, 10-12).

#### 6

Belichick has won six Super Bowls as a head coach, the most Super Bowl wins by a head coach in NFL history.

#### 7

The number of 13-win seasons by Bill Belichick, the most among all NFL coaches.

#### 9

Belichick has the most conference championships by a head coach with nine.

### 12

Super Bowl LIII was Belichick's 12th Super Bowl overall, including nine as a head coach and three as an assistant coach.

#### 19


Bill Belichick led the Patriots to 19-straight seasons with a winning record (2001-19), second all-time behind Tom Landry, whose Dallas Cowboys accomplished the feat 20 straight seasons from 1966-85.

#### 31

Bill Belichick has the most postseason victories by an NFL coach with 31. Tom Landry is second with 20 postseason wins.

#### 50

Bill Belichick has won at least one game in 50 different stadiums, including the postseason. The only two current stadiums where he hasn't recorded a win are Allegiant Stadium and U.S. Bank Stadium, which are both on the 2022 schedule. Andy Reid is second wins in 43 different stadiums.



# **BELICHICK BY THE NUMBERS**

48<sup>™</sup> COACHING SEASON | 48<sup>™</sup> NFL SEASON 23<sup>™</sup> SEASON AS PATRIOTS HEAD COACH 28<sup>™</sup> HEAD COACHING SEASON

SUPER BOWL WINS (8):

'86 | '90 | '01 | '03 | '04 | '14 | '16 | '18

CONFERENCE TITLES (12): '86 | '90 | '96 | '01 | '03 | '04 | '07 | '11 | '14 | '16 | '17 | '18

# **DIVISION TITLES (24):**

75 | 78 | 86 | 89 | 90 | 96 | 98 | 01 | 03 | 04 | 05 06 | 07 | 09 | 10 | 11 | 12 | 13 | 14 | 15 | 16 | 17 | 18 | 19

> CAREER RECORD: **327-160 (.671)** REGULAR SEASON: **296-147 (.668)** POSTSEASON: **31-13 (.705)** PATRIOTS RECORD: **290-115 (.716)**

Bill Belichick is the only head coach in NFL history to win six Super Bowl titles. He won more games overall (141) during a 10-year stretch (2010-19) than any other coach in NFL history. In 2007, Belichick led the Patriots to the fourth undefeated and untied regular season in NFL history and the first since the NFL established a 16-game schedule in 1978. His 48 consecutive years as an NFL coach are most in NFL history. The only other NFL coaches with at least 40 consecutive NFL coaching seasons are Dick LeBeau (45) and Tom Moore (41).



# **BELICHICK POINTS OF INTEREST**

- Bill Belichick has an NFL-best six Super Bowl championships as a head coach, joining George Halas and Curly Lambeau as the only NFL coaches with six championships since the league began postseason play in 1933.
- Belichick is third all-time with 296 career regular season wins, behind Don Shula (328) and George Halas (318).
- Belichick has 327 total victories (regular season and playoffs combined), second all-time behind Don Shula (347).
- Belichick's 17 division titles are the most by a head coach in NFL history. Don Shula and Tom Landry are tied for second with 13.
- Belichick owns the NFL record with 17 seasons of 11 wins in the regular season. Don Shula and Andy Reid are second with 13.
- Belichick has the NFL record with 13 seasons with 12 regular season victories. Don Shula is second with eight.
- Belichick is in his 23rd season as the head coach of the New England Patriots to tie Chuck Noll (23 with Pittsburgh) and Steve Owen (23 with N.Y. Giants) for the fourth-longest tenure with one team as a head coach.

# **BELICHICK POINTS OF INTEREST**

- Belichick is the only head coach in NFL history with seven seasons of 13-plus wins. George Seifert is second with four 13-win seasons.
- Belichick has five 14-win seasons. George Seifert is second with three 14-win seasons.
- Belichick has led his teams to 19 postseason berths as a head coach, tied with Don Shula for the most among NFL head coaches all-time. He needs to lead his team to a postseason berth in 2022 to break the tie for the most postseason berths by a head coach in NFL history.
- The 2022 season is Belichick's 48th consecutive NFL season as a coach, the most consecutive coaching seasons in NFL history.
- Belichick is second with 260 regular season wins with the Patriots, behind George Halas (318). He is the fourth coach with at least 250 career regular season wins with one team.
- Belichick has coached teams that have won in 50 different stadiums, the only coach to reach that mark. The only two stadiums where he hasn't recorded a win are Allegiant Stadium in Las Vegas and U.S. Bank Stadium in Minnesota both of which are on the 2022 schedule.

# ACCOMPLISHMENTS

- Belichick (487 games) coached in his 455th game at the L.A. Chargers (12/06/20), moving past Tom Landry for the third-most games coached, behind the 526 by Don Shula and the 506 by George Halas.
- Belichick has 21 winning seasons, behind George Halas (34) and Don Shula (27) and Curly Lambeau (27).
- Belichick is in his 28th season as a head coach in 2022, the fifth-most seasons as a head coach, behind George Halas (40), Don Shula (33), Curly Lambeau (33) and Tom Landry (29).

# THE SECOND HIGHEST WINNING PCT.

Bill Belichick's 327 career wins as a head coach are the second-most in NFL history and his career winning percentage of .671 is second in NFL history.

# TOP WINNING PERCENTAGE AMONG HEAD COACHES WITH AT LEAST 160 WINS (INCL. POSTSEASON)

Head Coach	Team(s)	Years	W	L	T	Pct.
George Halas	Chicago	1920-29, 33-41,	324	151	31	.682
		46-55, 58-67				
Bill Belichick	CLE/NE	1991-95, 2000-22	327	160	0	.671
Don Shula	BLT/MIA	1963-95	347	173	6	.666
Curly Lambeau	GB/CHI/WAS	1921-53	229	134	22	.630
<b>NOTE:</b> Winning percentage calculated using current NFL rules, counting a tie						

**NOTE:** Winning percentage calculated using current NFL rules, counting a tie as a half-win, half-loss.

# **MOVING ON UP**

Bill Belichick is second with 327 career wins, 21 games behind Don Shula.

#### MOST WINS BY NFL COACHES (INCL. POSTSEASON)

Head Coach	Team(s)	Years	W	L	T
Don Shula	BLT/MIA	1963-95	347	173	6
Bill Belichick	CLE/NE	1991-95, 2000-22	327	160	0
George Halas	Chicago	1920-29, 33-41,	324	151	31
		46-55, 58-67			
Tom Landry	Dallas	1960-88	270	178	6
Andy Reid	PHI/KC	1999-2022	260	153	1
Curly Lambeau	GB/CHI/WAS	1921-53	229	134	22
Tom Landry Andy Reid	PHI/KC	1960-88 1999-2022	260	153	

# **SUPER SUCCESS**

Bill Belichick has won six Super Bowls, the most by a head coach.

#### MOST SUPER BOWL VICTORIES

Head Coach	Team	Titles	Seasons	
Bill Belichick	New England	6	2001, 03-04, 14, 16, 18	
Chuck Noll	Pittsburgh	4	1974-75, 78-79	
Joe Gibbs	Washington	3	1982, 87, 91	
Bill Walsh	San Francisco	3	1981, 84, 88	
NOTE: Sorted by most recent championship. Super Bowls have determined				
the NFL champio	on since 1966.			

# **ELITE COMPANY**

Bill Belichick joined George Halas and Curly Lambeau as the only coaches with six NFL championships.

#### HEAD COACHES WITH FOUR OR MORE NFL TITLES

Coach	NFL Titles	Championship Teams
Bill Belichick	6	New England (SB XXXVI, XXXVIII,
		XXXIX, XLIX, LI and LIII)
George Halas	6	Chicago (1921, 33, 40, 41, 46 & 63)
Curly Lambeau	6	Green Bay (1929, 30, 31, 36, 39 & 44)
Vince Lombardi	5	Green Bay (1961, 62, 65, SB   & II)
Chuck Noll	4	Pittsburgh (SB IX, X, XII, XIV)

# **12 SUPER BOWL APPEARANCES**

Super Bowl LIII was Bill Belichick's 12th career Super Bowl appearance, the most appearances by a coach who eventually became a head coach.

# MOST SUPER BOWL APPEARANCES AS A HEAD COACH (INCLUDING YEARS AS AN ASSISTANT)

# NINE CONFERENCE TITLES ARE THE MOST IN SUPER BOWL ERA

The 2018 AFC Championship was Bill Belichick's ninth conference championship, the most in NFL history during the Super Bowl era (since 1966).

# MOST CONFERENCE CHAMPIONSHIPS BY A HEAD COACH IN SUPER BOWL ERA

HEAD COACH Bill Belichick	<b>TEAM</b> New England	# 9	<b>SEASONS</b> 2001, 2003, 2004, 2007, 2011, 2014, 2016, 2017, 2018	SUPER BOWL APPEARANCES XXXVI, XXXVIII, XXXIX, XLII, XLVI, XLIX, LI, LII, LIII
Don Shula	Baltimore/Miami	6	1968, 1971, 1972, 1973, 1982, 1984	III, VI, VII, VIII, XVII, XIX
Tom Landry	Dallas	5	1970, 1971, 1975, 1977, 1978	V, VI, X, XII, XIII
Joe Gibbs	Washington	4	1982, 1983, 1987, 1991	XVII, XVIII, XXII, XXVI
Bud Grant	Minnesota	4	1969, 1973, 1974, 1976	IV, VII, IX, XI
Marv Levy	Buffalo	4	1990, 1991, 1992, 1993	XXV, XXVI, XXVII, XXVIII
Chuck Noll	Pittsburgh	4	1974, 1975, 1978, 1979	IX, X, XIII, XIV
Dan Reeves	Denver/Atlanta	4	1986, 1987, 1989, 1998	XXI, XXII, XXIV, XXIII



#### **POSTSEASON COACHING MARK**

Bill Belichick coached in his NFL-record 37th postseason game in the 2017 AFC Divisional Playoff against Tennessee, moving past Tom Landry and Don Shula for the most in NFL history. He has now coached in 44 postseason games.

#### MOST POSTSEASON GAMES AS A HEAD COACH

Head Coach	Team(s)	Games
Bill Belichick	Cleveland/New England	
Tom Landry	Dallas	
Don Shula	Baltimore/Miami	
Andy Reid	Philadelphia/Kansas City	
Chuck Noll	Pittsburgh	
Mike Holmgren	Green Bay/Seattle	
Joe Gibbs	Washington	

#### **13 CONFERENCE CHAMPIONSHIP GAME APPEARANCES**

Coach Belichick reached his 13th conference championship game as a head coach in 2018, extending his record for the most since the 1970 merger.

# MOST CONFERENCE CHAMPIONSHIP GAMES AS A HEAD COACH

Head Coach	Conference Championship Games
Bill Belichick	
Tom Landry	
Andy Reid	9
Don Shula	7
Chuck Noll	7
John Madden	6
Bill Cowher	

#### **MOST POSTSEASON WINS**

Coach Belichick earned his NFL-record 21st postseason victory after the Patriots defeated the Indianapolis Colts in the 2014 AFC Championship Game. He now has 31 career postseason victories.

#### MOST PLAYOFF WINS BY AN NFL HEAD COACH

COACH	TEAM(s)	WINS
Bill Belichick	CLE/NE	31
Tom Landry	Dallas	20
Andy Reid	KC/PHIL	19
Don Shula	BLT/MIA	19
Joe Gibbs	Washington	
Chuck Noll	Pittsburgh	16

#### BEST NFL POSTSEASON WIN PERCENTAGE (MINIMUM 10 GAMES)

HEAD COACH	TEAM	W	L	PCT.
Vince Lombardi	GB/WAS	9	1	.900
Tom Flores	Oakland	8	3	.727
Bill Walsh	San Francisco	10	4	.714
Joe Gibbs	Washington	17	7	.708
Bill Belichick	CLE/NE	31	13	.705
Sean McVay	L.A. Rams	7	3	.700
Jimmy Johnson	DAL/MIA	9	4	.6

#### **DIVISION TITLES RECORD**

Coach Belichick 17 division titles are the most by a head coach in NFL history. Don Shula and Tom Landry are second with 13 titles.

#### **POSTSEASON BERTHS**

Bill Belichick has led his teams to 19 postseason berths, tied for first all-time among NFL head coaches.

# NFL HEAD COACHES WITH THE MOST POSTSEASON BERTHS

Head Coach	Postseason Appearances
Bill Belichick	
Don Shula	
Tom Landry	
Andy Reid	

#### **MOST CONSECUTIVE DIVISION TITLES**

Coach Belichick is the first NFL coach to lead his team to 11 consecutive division titles, after claiming the AFC East crown in 2019. Andy Reid (2016-21), Paul Brown (1950-55), Tom Landry (1966-71), Bud Grant (1973-78) and Chuck Noll (1974-79) led their teams to six straight titles.

# NFL COACHES WITH THE MOST CONSECUTIVE

DIVISION TITLES			
Head Coach	Team	Consec. Div. Titles	
Bill Belichick	New England	11 (2009-19)	
Andy Reid	Kansas City		
Paul Brown	Cleveland		
Tom Landry	Dallas	6 (1966-71)	
Bud Grant	Minnesota		
Chuck Noll	Pittsburgh	6 (1974-79)	

#### **CAREER MILESTONE**

Coach Belichick is the third NFL head coach to reach 290 career regular season victories. His 296 regular season wins are third-most all-time.

#### MOST REGULAR SEASON WINS, NFL HEAD COACHES

Head Coach	Team(s)	W	L	Τ
Don Shula	BLT/MIA	328	156	6
George Halas	Chicago	318	148	31
Bill Belichick	CLE/NE	296	147	0
Tom Landry	Dallas	250	162	6
Andy Reid	PH/KC	241	137	1
Curly Lambeau	GB/CHI/WAS	226	132	22

#### **CLIMBING THE WINS LADDER**

Belichick has 260 career regular season wins with the Patriots, the second-most regular season wins with one team among head coaches.

#### NFL HEAD COACHES WITH THE MOST REGULAR SEASON WINS WITH ONE TEAM

Coach	Team	W	L	<b>T</b>
George Halas	Chicago	318	148	31
Bill Belichick	New England	260	103	0
Don Shula	Miami	257	133	2
Tom Landry	Dallas	250	162	6
Curly Lambeau	Green Bay	209	104	21

#### **3X COACH OF THE YEAR**

The Associated Press named Bill Belichick the NFL's Coach of the Year in 2003, 2007 and 2010. He joined Don Shula (four-time winner) and Chuck Knox as the only three-time winners.

#### PATRIOTS RENAISSANCE

Once head coach Bill Belichick implemented his coaching design on the Patriots, his approach has given him the best record of any NFL head coach since 2001 (including the postseason).

#### NFL COACHES RECORDS SINCE 2001 (MINIMUM 70 GAMES)

(						
Coach	Team(s)	W	L	T	Pct.	
Bill Belichick	New England	285	104	0	.733	
Tony Dungy	TB/IND	101	41	0	.711	
Jim Harbaugh	San Francisco	49	22	1	.688	
Bill Cowher	Pittsburgh	70	35	1	.665	
Sean McVay	L.A. Rams	65	36	0	.644	

#### **ABOVE THE CENTURY MARK**

Bill Belichick has an overall record of 327-160, 167 games above the .500 mark. Belichick, Don Shula, George Halas and Andy Reid are the only coaches with 100 more wins than losses.

#### COACHES WITH 100 OR MORE WINS THAN LOSSES

Head Coach	Team(s)	W	L	<b>T</b>	Wins above .500
Don Shula	<b>BLT/MIA</b>	347	173	6	174
George Halas	Chicago	324	151	31	173
Bill Belichick	CLE/NE	327	160	0	167
Andy Reid	PHI/KC	260	153	1	107

#### 500+ FOR 3 STRAIGHT YEARS

Coach Belichick became the first head coach in NFL history to lead his team to three straight 500-point seasons (2010-12) and four overall (2007-589, 2010-518, 2011-513 and 2012-557). St. Louis was the only other team to have done it three times (1999-526, 2000-540, 2001-503).

#### **BILL BELICHICK'S 500-POINT SEASONS**

Season	<b>Points Scored</b>
2007	
2010	518
2011	513
2012	

#### **TWO DECADES WITH THE PATRIOTS**

The 2022 season is Bill Belichick's 23rd year as head coach of the New England Patriots. He is one of seven to coach one team for at least 20 years.

### **20 YEAR HEAD COACHES WITH ONE TEAM**

Head Coach	Years with Team
George Halas	
Curly Lambeau	
Tom Landry	
Don Shula	
Bill Belichick	
Chuck Noll	
Steve Owen	

#### **BELICHICK HAS 21 WINNING SEASON AS A HEAD COACH**

Bill Belichick secured his 21st winning season as a head coach in 2021, including his 20th winning season as the head coach of the Patriots.

Head coach	Winning Seasons
George Halas	34
Don Shula	27
Curly Lambeau	27
Bill Belichick	21
Tom Landry	20

#### **BETTER THAN AVERAGE**

Coach Belichick led the Patriots to 19 straight seasons with a winning record (2001-19), second all-time behind Tom Landry, whose Dallas Cowboys accomplished the feat 20 straight seasons.

## MOST CONSECUTIVE SEASONS WITH A WINNING RECORD

Head Coach	Team	Years
Tom Landry	Dallas	
Bill Belichick	New England	
Curly Lambeau	Green Bay	14 – 1934-47
Curly Lambeau	Green Bay	12 – 1921-32
George Halas	Chicago	10 – 1933-42
John Madden	Oakland	10 – 1969-78

#### **DOUBLE-DIGIT WINS**

Coach Belichick led New England to 17 consecutive seasons with at least 10 wins, an NFL record.

### **MOST CONSECUTIVE 10-WIN SEASONS**

Team	Years	Consec. Seasons w/10+ Wins
New England	2003-19	
San Francisco	1993-98	
Indianapolis	2002-10	9
Dallas	1975-81	7
Kansas City	2015-21	7

#### **DIVISIONAL SUCCESS**

#### HIGHEST WIN PCT. VS. DIVISION OPPONENTS (SINCE 1970 - MINIMUM 60 GAMES)

Head Coach	Team(s)	W	L	T	Win Pct.
George Allen	LAR/WAS	42	18	2	.700
Bud Grant	Minnesota	69	31	1	.688
Tom Landry	Dallas	101	46	0	.687
Mike Tomlin	Pittsburgh	62	29	1	.679
Bill Belichick	CLE/NE	116	55	0	.678

#### **MOST WINS VS. DIVISION OPPONENTS SINCE 1970**

Head Coach	Team(s)	Wins vs. Div. Opponents
Don Shula	Miami	
Bill Belichick	CLE/NE	
Tom Landry	Dallas	
Dan Reeves	DEN/NYG/	ATL95
Marty Schottenheimer	CLE/KC/SE	D/WAS95

#### BELICHICK COACHES IN 400TH GAME OVERALL AS HEAD COACH OF THE PATRIOTS

Belichick is the fourth NFL head coach to reach 400 games coached with one team, joining George Halas (506 with Chicago), Tom Landry (454 with Dallas) and Don Shula (422 with Miami).

#### MOST GAMES COACHING WITH ONE TEAM (INCLUDING POSTSEASON)

Coach	Total Games	Team
George Halas	506	Chicago
Tom Landry	454	Dallas
Don Shula	422	Miami
Bill Belichick	405	New England



#### A DEEP THREAT

• WR Nelson Agholor finished second in the NFL in 2020 by averaging a career-high 18.7 yards per reception.

### 2020 NFL YARDS PER RECEPTION LEADERS (MINIMUM 30 RECEPTIONS)

Player	Team	Rec.	Yds.	Avg.	
1. M. Valdes-Scantling	Green Bay	33	690	20.9	
2. Nelson Agholor	Las Vegas	48	896	18.7	
3. DJ Moore	Carolina	66	1,193	18.1	
4. Gabriel Davis	Buffalo	35	599	17.1	
5. Breshad Perriman	N.Y. Jets	30	505	16.8	



# WR KENDRICK BOURNE COMPLETES FIRST NFL PASS FOR A TOUCHDOWN

 WR Kendrick Bourne completed his first NFL pass attempt for a 25yard touchdown pass to WR Nelson Agholor in the first quarter vs. New York Jets on Oct. 24, 2021, giving him a perfect passer rating of 158.3.

#### **BOURNE 10-YARD RUNS**

 Prior to the 2021 season, Bourne never had a rushing attempt in his NFL career. He had six 10-yard runs in 2021, including a 16-yard run on his first ever rushing attempt at the New York Jets on Sept. 19. He had three 10-yard runs vs. Cleveland on Nov. 14, 2021 with a 15-yard run in the first quarter, an 11-yard run in the second quarter and a 17yard run in the third quarter.

#### **BOURNE FINISHES WITH 43 YARDS RUSHING**

• Bourne finished the game against Cleveland (11/14/21) with 43 yards rushing on three carries. His 43 yards rushing are the fifth-best rushing total by a Patriots wide receiver in a game.

#### MOST RUSHING YARDS BY A PATRIOTS WIDE RECEIVER IN A GAME

Date	Player	Yards	Opp.
12/23/2018	Cordarrelle Patterson	66	Buffalo
11/04/2018	Cordarrelle Patterson	61	Green Bay
10/03/1976	Darryl Stingley	48	vs. Oakland
11/18/2012	Julian Edelman	47	vs. Indianapolis
11/14/2021	Kendrick Bourne	43	vs. Cleveland
10/29/2019	Cordarrelle Patterson	38	vs. Buffalo

# BOURNE HAD CAREER-HIGH IN RECEIVING YARDS

 Bourne caught 4 passes for a career-high 98 yards against Cleveland (11/14/21). His previous best was 96 yards vs. New Orleans on Sept. 26, 2021.

# BOURNE HAD SECOND CAREER TWO-TD GAME

Bourne scored on a 4-yard touchdown pass in the first quarter and a 41yard touchdown pass in the third quarter vs. Tennessee (11/28/21). It was his second career two-touchdown game. He had two touchdowns at New Orleans on Dec. 8, 2019 when he played for San Francisco.

#### BOURNE TIES HIS CAREER HIGH FOR RECEIVING TOUCH-DOWNS IN A SEASON

 Bourne increased his 2021 totals to five receiving touchdowns with his two against Tennessee (11/28/21) to match his career high. He had five receiving touchdowns in 2019 with San Francisco.

#### BOURNE SETS SINGLE-SEASON HIGH IN RECEPTIONS AND YARDS

 Bourne set a single-season high with 800 receiving yards and 55 receptions in 2021. His previous high was 667 yards on 47 receptions in 2020 with San Francisco.



# BACK TO NEW ENGLAND

 When the Patriots acquired OL Trent Brown in 2021 via trade for the second time, he became the fourth NFL player since 1980 to be traded to the same team multiple times.

# PLAYERS TRADED MULTIPLE TIMES TO SAME TEAM

(SINCE 1980)				
PLAYER	TEAM	TRADE #1	TRADE #2	
Walter White	Arizona	1980	1980	
Mark Hermann	Indianapolis	1983	1988	
Jerome Harrison	Philadelphia	2010	2011	
Trent Brown	New England	2018	2021	



# WHAT TO LOOK FOR IN 2022

- RB Damien Harris has 1,999 career rushing yards and needs 918 rushing yards to move into the all-time Top-10 in team history.
- Harris had a team-leading 15 rushing touchdowns in 2021 and looks to become the fourth Patriots player to have consecutive seasons with 10 or more touchdowns, joining Curtis Martin (14 in 1995 and 14 in 1996), Corey Dillon (12 in 2004, 12 in 2005 and 13 in 2006) and BenJarvus Green-Ellis (13 in 2010 and 11 in 2011).



- Harris had 15 rushing touchdowns in 2021 and has three in 2022. He will look to set the team record for most rushing touchdowns in consecutive seasons set by Curtis Martin with 28 (14-1995 and 14-1996).
- Harris enters the 2022 season with eight career 100-yard rushing games and needs two more to become the fifth New England running back to reach at least 10 career 100-yard rushing games, joining Jim Nance (17), Curtis Martin (14), Corey Dillon (11) and Sam Cunningham (11).

#### **2022 ACCOMPLISHMENTS**

 Harris scored his 20th rushing touchdown at Green Bay (10/2/22) and became the 14th Patriots player to reach 20 career rushing touchdowns and needs three more to move into the Top-10 in team history.

#### **BACK-TO-BACK RUSHING AVERAGE**

 Harris averaged 5.04 yards per carry in 2020 and 4.6 yards per carry in 2021 for a two-year total of 4.8 yards per carry. That total matches Craig James' mark of 4.8 from 1984-1985 for the best backto-back average in team history.

#### **BETTER THAN AVERAGE**

Harris averaged 5.04-yards per carry (137 rushing attempts for 691 yards) in 2020. Four other Patriots have finished with at least a 5.0-yard average (minimum 100 attempts) in a single season. Harris finished 2020 with the fourth-highest single-season rushing average in team history.

#### HIGHEST RUSH AVERAGE IN A SEASON/PATRIOTS HISTORY (MINIMUM 100 ATTEMPTS)

Player	Season	Attempts	Yards	Average
Don Calhoun	1976	129	721	5.59
Mosi Tatupu	1983	106	578	5.45
LeGarrette Blount	2013	153	772	5.05
Damien Harris	2020	137	691	5.04
Carl Garrett	1969	137	691	5.04

#### HARRIS SETS CAREER HIGH

 Harris had 929 yards rushing with 15 TDs in 2021, moving past the 641 yards and 5 TDs he had in 2020. He tied for second in the NFL with the 15 touchdowns in 2021.

#### HARRIS SCORES ON A CAREER-LONG TOUCHDOWN RUN

 Harris scored on a career-long 64-yard touchdown run in the first quarter at Buffalo (12/6/21). Harris's previous long was a 41-yard run on Oct. 5, 2020 at Kansas City. It is the longest run and longest touchdown run by the Patriots in the regular season since a 70-yard touchdown run by Curtis Martin on Sept. 21, 1997 vs. Chicago. LeGarrette Blount had a 73yard touchdown run vs. Indianapolis on Jan. 11, 2014 in an AFC Divisional Playoff Game.

#### FOURTH-HIGHEST RUSHING AVERAGE IN A SINGLE GAME

• Harris finished with 111 yards on 10 carries for an 11.1-yard average at Buffalo (12/6/21). Harris' 11.1 average is the fourth-highest among all Patriots running backs in a single game with at least 10 rushing attempts.

#### HARRIS REACHES DOUBLE-DIGIT RUSHING TOUCHDOWNS

Harris had 15 rushing touchdowns in 2021 to become the 12th New England player to reach double-digit rushing touchdowns in a season. He joined LeGarrette Blount, Curtis Martin, Corey Dillon, BenJarvus Green-Ellis, Steve Grogan, Cam Newton, Stevan Ridley, Antowain Smith, Horace Ivory, Jim Nance and Tony Collins. It was the first time a Patriots running back reached double-digit rushing touchdowns since LaGarrette Blount with 18 in 2016.

#### MOST RUSHING TDS/SEASON IN PATRIOTS HISTORY

TDs	Player, Year
18	LeGarrette Blount , 2016
15	Damien Harris, 2021
14	Curtis Martin, 1996
14	Curtis Martin, 1995

#### **MOST RUSHING TDS IN 2021**

Player	Tds
Jonathan Taylor	18
Damien Harris	15
James Conner	15



#### HENRY SCORES ON LONGEST TD PASS OF HIS CAREER

TE Hunter Henry scored his first touchdown of the 2022 season on a 31-yard touchdown pass from QB Bailey Zappe in the third quarter at Cleveland on Oct. 16, 2022, his longest touchdown reception of his career. His previous best was a 30-yard touchdown pass at Jacksonville on Dec. 8, 2019 when he played for the Chargers. In 2021.

#### SINGLE-SEASON CAREER HIGH IN TDS

 Henry set a single season career-high mark with 9 receiving touchdowns in 2021. He tied for the NFL lead among tight ends.

#### MOST RECEIVING TOUCHDOWNS BY TIGHT ENDS IN

2021				
TeamReceiving TDs				
New England	9			
Baltimore	9			
Kansas City	9			
Buffalo	9			
	<b>New England</b> Baltimore Kansas City			





#### WHAT TO LOOK FOR IN 2022

- QB Mac Jones has the highest completion percentage in team history at 67.9.
- Jones needs seven games with a passer rating of 100-or-higher to become the fifth quarterback all-time to have 15 such games in his first two seasons, joining Russell Wilson (17), Dak Prescott (16), Justin Herbert (15), and Dan Marino (15). Jones had seven games with a passer rating of 100-or-higher as a rookie in 2021 and has one so far in 2022.
- Jones (486) also needs 214 completions to become the third quarterback with at least 700 completions in his first two career seasons all-time, joining Justin Herbert (839 completions) and Kyler Murray (724). Jones has 394 career completions.

#### **2022 ACCOMPLISHMENTS**

 Jones moved into 7th place on the Patriots all-time passing list in Week 3 vs. Baltimore (9/25) and now has 5,187 career passing yards. Jim Plunkett is in 6th place on the list with 9,932 passing yards.

#### 12TH ROOKIE QB TO LEAD TEAM TO WINNING RECORD

 Jones is the 12th rookie quarterback to lead his team to a winning record and the eighth to lead his team to 10 or more wins during his rookie season.

#### **MOST WINS BY A ROOKIE QUARTERBACK (SINCE 1970)**

PLAYER	YEAR	WINS
Dak Prescott	2016	13
Ben Roethlisberger	2004	13
Andrew Luck	2012	11
Russell Wilson	2012	11
Matt Ryan	2008	11
Joe Flacco	2008	11
Mac Jones	2021	10
Kyle Orton	2005	10
Robert Griffin III	2012	9
Andy Dalton	2011	9
Chris Chandler	1988	9
Joe Ferguson	1973	9

#### JONES HAS MOST WINS BY A PATRIOTS ROOKIE QB

 Jones' 10 wins are the most in a season by a Patriots rookie quarterback, surpassing the six wins by Jim Plunkett in 1971 and the five by Drew Bledsoe in 1993. Jones notched 10 wins while the rest of the 2021 rookie quarterback class won a combined 10 games.

#### JONES FINISHED ROOKIE NFL SEASON LEADING ROOKIE QBS IN PASSING YARDS

 Jones led all rookie quarterbacks with 3,801 passing yards in 2021, the fifth-highest total by a rookie quarterback

#### MOST PASSING YARDS BY ROOKIE QUARTERBACKS IN 2021

Player	Passing Yards
Mac Jones	
Trevor Lawrence	
Davis Mills	2,664

#### MOST PASSING YARDS IN A SEASON BY A ROOKIE QB

Passing Yds	Player – Team	Year
4,374	Andrew Luck – Indianapolis	2012
4,336	Justin Herbert – LA Chargers	2020
4,051	Cam Newton – Carolina	2011
4,042	Jameis Winston – Tampa Bay	2015
3,801	Mac Jones – New England	2021
3,782	Carson Wentz – Philadelphia	2016
3,739	Peyton Manning – Indianapolis	1998
3,725	Baker Mayfield – Cleveland	2018
3,722	Kyler Murray – Arizona	2019
3,667	Dak Prescott – Dallas	2016
3,641	Trevor Lawrence - Jacksonville	2021

#### JONES FINISHED SEASON WITH 22 TOUCHDOWNS

 Jones finished with 22 touchdowns in 2021, the eighth-highest ever for a rookie quarterback.

### MOST TOUCHDOWNS BY ROOKIE QUARTERBACKS IN 2021

Player	<u>TDs</u>
Mac Jones	22
Davis Mills	16
Trevor Lawrence	12

# MOST PASSING TOUCHDOWNS BY A ROOKIE QB IN NFL

HISTORY			
Player (Team)	Tds	Year	
Justin Herbert (Chargers)	31	2020	
Baker Mayfield (Browns)	27	2018	
Peyton Manning (Colts)	26	1988	
Russell Wilson (Seahawks)	26	2012	
Daniel Jones (Giants)	24	2019	
Dak Prescott (Cowboys)	23	2016	
Andrew Luck (Colts)	23	2012	
Mac Jones (Patriots)	22	2021	
Jameis Winston (Buccaneers)	22	2015	

#### PASS COMPLETIONS AMONG ROOKIE QUARTERBACK

Jones completed 352 passes in 2021, the fifth-best for a rookie quarterback.

#### MOST COMPLETIONS IN A SEASON BY A ROOKIE QUAR-TERBACK

<u>Player</u>	<b>Completions</b>
Justin Herbert (Chargers in 2020)	
Carson Wentz (Eagles in 2016)	
Trevor Lawrence (Jaguars in 2021)	359
Sam Bradford (Rams in 2010)	354
Mac Jones (Patriots in 2021)	352
Kyler Murray (Cardinals in 2019)	
Derek Carr (Raiders in 2014)	

#### JONES RECORDS SECOND BEST COMPLETION PERCENTAGE FOR A ROOKIE IN THE NFL

Jones' completion percentage of 67.6 in 2021 was the second-best for a rookie quarterback. The best completion percentage for a season by a rookie quarterback belongs to Dak Prescott at 67.7 percent in 2016. It was also second best in team history to the Tom Brady (68.7 in 2007).

#### HIGHEST PASS COMPLETION PERCENTAGE BY A ROOKIE QB

Comp. Pct	Player, Team, Year
67.7	Dak Prescott, Dallas 2016
67.6	Mac Jones, New England 2021
66.6	Justin Herbert LA Chargers 2020
66.4	Ben Roethlisberger Pittsburgh 2004

#### JONES WINS FIRST SIX ROAD GAMES

• Jones won his first six road games, joining Dak Prescott (6 in 2016) and Ben Roethlisberger (6 in 2004) as the only rookie quarterbacks to win each of their first six road games in league annals.

#### JONES IS FOURTH ROOKIE QB TO LEAD HIS TEAM TO A 7-GAME WINNING STREAK OR MORE

 Jones helped lead the Patriots to seven straight wins in 2021. He is the fourth rookie quarterback in the Super Bowl era to lead his team to win at least seven consecutive games.

# **ROOKIE QBS TO WIN 6+ CONSECUTIVE GAMES / SB ERA**

PLAYER	YEAR	WINNING STREAK
Ben Roethlisberger (Pittsburgh)	2004	13
Dak Prescott (Dallas)	2016	11
Kyle Orton (Chicago)	2005	8
Mac Jones (New England)	2021	7
Mike Kruczek (Pittsburgh)	1976	6
Vince Young (Tennessee)	2006	6
Robert Griffin III (Washington)	2012	6

# HIGH COMPLETION PCT.

 Jones made his first NFL start in the season-opener vs. Miami on Sept. 12, 2021 and completed 29-of-39 passes for 281 yards with one touchdown for a completion percentage of 74.4. That is the fourth-highest completion percentage by a rookie in Week 1 since 1970 (min. 10 attempts).

Date	Player	Att.	Comp.	PCT.
09/08/2019	Gardner Minshew (Jacksonville)	25	22	.880
09/13/2015	Marcus Mariota (Tennessee)	15	13	.867
09/10/2018	Sam Darnold (New York Jets)	21	16	.762
09/12/2021	Mac Jones (New England)	39	29	.744
09/05/1993	Rick Mirer (Seattle)	27	20	.741

# JONES - FIRST NFL QB WITH 70-PLUS COMPLETION PER-CENTAGE IN FIRST TWO GAMES

 Jones followed a 74.4 completion percentage in the opener against Miami by completing 73.3 percent of his passes (22-of-30 passes) for 186 yards at the N.Y. Jets (9/19). He is the first quarterback with a 70-plus completion percentage in each of his first two games (min. 10 attempts in each game). He completed over 70 percent of his passes in nine of his first 17 NFL games. He tied Dak Prescott for the most such games by a rookie quarterback in a season.

# **19 CONSECUTIVE PASSES TO TIE TEAM MARK**

 Jones completed 19 straight passes during a stretch from the second quarter to the fourth quarter vs. Tampa Bay on Oct. 3, tied for the longest streak in team history. Tom Brady had a streak of 19 consecutive completions in Week 1 of the 2015 season vs. Pittsburgh. The streak of 19 consecutive completions is the most by a rookie in at least the last 40 years.

#### JONES BECOMES 13TH ROOKIE QUARTERBACK TO REACH 300 COMPLETIONS

 Jones became the 13th rookie quarterback to reach 300 completions in a season and finished with 352 completions

#### JONES TIES RECORD FOR MOST COMPLETIONS BY A ROOK-IE IN FIRST FIVE STARTS

 Jones tied Joe Burrow (135 completions in 2020) for the most completions by a rookie quarterback in his first five starts in NFL history.

# ROOKIE QUARTERBACKS WITH THE MOST COMPLE-TIONS IN THEIR FIRST FIVE STARTS

Player	Team	Season	Completions
Mac Jones	New England	2021	135
Joe Burrow	Cincinnati	2020	135
Kyler Murray	Arizona	2019	126
Justin Herbert	L.A. Chargers	2020	124

#### JONES FINISHES WITH AN 80 PERCENT PASS COMPLETION FOR SECOND STRAIGHT WEEK

Jones completed 22-of-26 passes for an .846 pass completion percentage at Atlanta (11/18/21). Jones was 19-of-23 for an .826 completion percentage vs. Cleveland on Nov. 14, 2021. Jones is the first rookie quarterback in NFL history and the first New England player to ever complete at least 80 percent of his passes in back-to-back games (min. 20 attempts). The NFL record for most 80 percent completion games (min. 20 attempts) in a season is four by Drew Brees in 2018 and Kirk Cousins in 2019.

#### **3-TOUCHDOWN PERFORMANCE**

Jones had his first career three-touchdown performance against Cleveland on Nov. 14 and also had three touchdowns vs. Jacksonville (01/02). He had seven games in 2021 with at least two touchdowns. The NFL record for most games with at least two touchdown passes by a rookie quarterback is Justin Herbert of the Los Angeles Chargers with 10 games in 2020.

#### JONES BECOMES 15TH ROOKIE QUARTERBACK TO REACH 3,000 PASSING YARDS AND 20 TDS

Jones is the 15th rookie quarterback to reach 3,000 passing yards and 20 touchdown passes and now has 3,801 passing yards with 22 touchdowns .

#### **OFFENSIVE ROOKIE OF THE MONTH**

Jones was named Offensive Rookie of the Month for November by the National Football League. Jones is the first Patriots rookie to receive a rookie of the month honor since DL Chandler Jones in September of the 2012 season. Jones led the Patriots to a perfect record in November, completing 76-of-99 passes for 854 yards and seven touchdown passes. He completed 76.8 percent of his passes and had a quarterback rating of 117.2.



#### WHAT TO LOOK FOR IN 2022

- WR Jakobi Meyers has scored on three two-point plays and needs one more two-point score to tie Julian Edelman and Gino Cappelletti with four for the most in team history.
- Meyers (212 receptions for 2,463 yards) has the most career receptions and receiving yards by any undrafted Patriots receiver that began his career with the team. His 59 receptions for 729 yards in 2020 were also the most in a single season by a rookie free agent that was originally signed by the team. He surpassed that number with 83 receptions and 866 receiving yards in 2021 for the best statistical receiving season for an undrafted Patriots receiver.

#### A SPECIAL BIRTHDAY PERFORMANCE

Meyers set career highs on his 24th birthday (11/09/20) with 12 receptions for 169 yards in a win over the New York Jets. The 12 receptions were the most by a Patriot since Julian Edelman caught 13 passes at Miami on Dec. 15, 2013.

#### **MEYERS MAKES HIS MARK**

 Meyers has the most receptions and receiving yards of any undrafted player who signed with the Patriots as an undrafted free agent.

# MOST RECEPTIONS & YARDS BY AN UNDRAFTED PATRIOT

(SINCE 1970)						
Player	Seasons	Rec.	Yds	Avg.	TDs	
Jakobi Meyers	2019-22	212	2,463	11.6	5	
Brandon Bolden	2012-17, 19	56	484	8.6	3	
Will Moore	1995-96	46	539	11.7	1	
Ray Crittenden	1993-94	44	672	15.3	4	
Kenbrell Thompkins	2013-14	38	519	13.7	4	

#### MOST RECEPTIONS & YARDS BY AN UNDRAFTED PATRIOT (SINGLE SEASON SINCE 1970)

	IOLL OLAO		L 13/0/			(SINCE SEASON SINCE 1570)					
Player	Season	Rec.	Yds	Avg.	TDs						
Jakobi Meyers	2021	83	866	10.4	2						
Jakobi Meyers	2020	59	729	12.4	0						
Will Moore	1995	43	502	11.7	1						
Kenbrell Thompkins	2013	32	466	14.6	4						
Ray Crittenden	1994	28	379	13.5	3						
Jakobi Meyers	2019	26	359	13.8	0						

#### **MEYERS JOINS ELITE CLUB**

 Meyers, who threw touchdown passes in Weeks 10 and 17 in 2020, became the fourth wide receiver with two touchdown passes in a single season in the Super Bowl era, joining Rod Gardner (2003), Antwaan Randle El (2010) and Odell Beckham Jr. (2018).

#### **MEYERS COMPLETES TWO PASSES IN ONE GAME**

Meyers completed two passes vs. Tampa Bay on Oct. 3, 2021. He caught a backwards pass from QB Mac Jones and then threw across the field to RB Brandon Bolden, who managed a 15-yard gain in the second quarter. He completed a 30-yard pass to WR Nelson Agholor in the fourth quarter on a flea flicker. The only other wide receiver to complete two passes in single game for New England was Julian Edelman vs. Denver on Oct. 18, 2020. The only other non-quarterbacks to complete two passes in a game for New England were running backs – Dick Christy on Nov. 18, 1960 vs. Dallas Texans and Andy Johnson on Sept. 6, 1981 vs. Baltimore Colts.

#### **PERFECT PASSER RATING**

• Meyers has completed 4-of-4 passes for 88 yards with two touchdown passes for a perfect 158.3 passer rating in his career.

#### **MEYERS PASSES - REGULAR SEASON**

- Nov. 15, 2020 vs. Baltimore 1-for-1 for a 24-yard touchdown to RB Rex Burkhead (second quarter)
- Jan. 3, 2021 vs. N.Y. Jets 1-for-1 for a 19-yard touchdown to QB Cam Newton (third quarter)
- Oct. 3, 2021 vs. Tampa Bay 2-for-2 for 45 yards (15 yards to RB Brandon Bolden (second quarter) and 30-yards to WR Nelson Agholor (fourth quarter).

#### **POSITIONAL SWITCH AND A CHANCE MEETING**

Meyers and Cam Newton were teammates in 2020, but the wide receiver and former quarterback looked up to Newton and had a chance meeting with him while at an impressionable age. "When I was younger in high school, I made [Newton's] 7-on-7 team – his all-star team – and we traveled to Florida to play in a league," Meyers said. "We ended up losing, but it was still a great experience. It was a good experience to meet Cam when I was very young. A lot of guys where I come from look up to him, so that was definitely a once-in-a lifetime opportunity for me."

#### **MEYERS SCORES FIRST NFL RECEIVING TOUCHDOWN**

 Meyers has thrown for two touchdown passes but scored his first NFL receiving touchdown on an 11-yard pass from QB Brian Hoyer in the fourth quarter against Cleveland (11/14/21).

#### **MEYERS USING HIS ARM**

 Meyers threw two touchdown passes in 2020. He completed a 24-yard touchdown pass to RB Rex Burkhead vs. Baltimore (11/15) and a 19-yard touchdown pass to QB Cam Newton vs. N.Y. Jets (1/3). Overall, Patriots wide receivers completed four passes in 2020. WR Julian Edelman also completed two passes. The four pass completions by wide receivers are the most in team history. They had three in 2021.

#### **MULTIPLE TDS FROM JAKOBI**

Meyers (two touchdown passes) became the third Patriots wide receiver to throw a touchdown pass under head coach Bill Belichick. David Patten threw a 60-yard touchdown pass on Oct. 21, 2001, at Indianapolis and WR Julian Edelman threw a 15-yard touchdown pass to WR Phillip Dorsett at Philadelphia on Nov. 17, 2019. Kendrick Bourne became the fourth to do so with a 25-yard touchdown pass to WR Nelson Agholor vs. N.Y. Jets on Oct. 24, 2021.



#### **RHAMONDRE STEVENSON'S STORY**

"I have a very special story, I feel like," Rhamondre Stevenson told the Boston Globe recently. "Thinking about it is kind of crazy, because of all the hardships I've been through. Some of it was just my fault, but it's crazy being where I am now compared to where I came from."

#### **DEDICATION TO HIS GOALS**

While in high school, Stevenson started gaining attention for the impressive stats he posted as a junior. Unfortunately, due to his grades, Stevenson was academically ineligible to receive a football scholarship despite being recruited. Following his senior year of high school, Stevenson took a year off from football working part-time jobs at Wal-Mart and Jimmy John's. But after a year away, he decided to follow a group of his friends and enroll in Cerritos Community College. During his time at Cerritos, he shared a two-bedroom apartment with up to six other guys at times and rode his bicycle 20 minutes to and from practice every day. After putting up monster stats in his second season at Cerritos, he committed to Oklahoma. Oklahoma led him to the 2021 NFL Draft where in the fourth round on the third day the Patriots selected Stevenson. In addition he worked on his academics and made the Dean's List while at Oklahoma.

#### STEVENSON RECORDS FIRST RECEIVING TOUCHDOWN

 RB Rhamondre Stevenson had his first career touchdown reception on a 3-yard pass from QB Mac Jones in the second quarter vs. Indianapolis on Nov. 6 2022.

#### **STEVENSON HAS CAREER LONG RUNS**

 Stevenson had a career-long 49 yard run in the first quarter vs. Detroit on Oct. 9, 2022. His previous long was a 21-yard run on Nov. 18, 2021 at Atlanta. It is the longest run by a Patriots running back since RB Damien Harris scored on a 64-yard run at Buffalo on Dec. 6, 2021. Stevenson broke free for a 31-yard touchdown run at Cleveland on Oct. 16, 2022 and a 35-yard run at the New York Jets on Oct. 30, 2022.

#### STEVENSON HAS THIRD CAREER 100-YARD GAME

 Stevenson had a career-high 161 yards rushing for his third career 100-yard rushing game vs. Detroit on Oct. 9, 2022. His previous high was 107 rushing yards vs. Jacksonville on Jan. 2, 2022. The 161 yards rushing was the most by a Patriots running back since Jonas Gray rushed for 201 yards at Indianapolis (11/16/14). Today's effort is the 13th time in franchise history that a Patriots player has rushed for 160 yards or more.

#### STEVENSON RECORDS THIRD CAREER GAME WITH A 6.0-YARD AVERAGE PER CARRY

 Stevenson finished with 25 rushing attempts for 161 yards for a 6.4yard average vs. Detroit on Oct. 9, 2022. It is the third time in his career and second time in 2022 he has finished with a 6.0-yard average. He had a 6.1-yard average vs. Baltimore (9/25/22). As a rookie in 2021, he had 10 carries for 62 yards for 6.2-yard average at Carolina on Nov. 7, 2021.

#### **MOST TOUCHES**

 Stevenson had 27 overall offensive touches with 25 rushing attempts and two receptions vs. Detroit (on Oct. 9, 2022. It is the most offensive touches since RB Dion Lewis had 32 offensive touches with 26 rushing attempts and 6 receptions on Dec. 31, 2017 vs. the New York Jets.



#### **STRANGE FACEMASK**

2022 first-round draft pick OL Cole Strange started wearing the vertical bar facemask his senior season at Chattanooga. The idea started when the veteran offensive line group, who had been together for four years, wanted to do something different to finish out their final season playing alongside each other. So they decided to all wear the same facemask and landed on the vertical bar. Strange brought the bar with him to the NFL and is one of only three NFL regulars to sport the vertical bar in their facemask.





#### 2022 SECOND-ROUND PICK TYQUAN THORNTON SCORES FIRST NFL TOUCHDOWN

 2022 second-round draft pick WR Tyquan Thornton scored his first NFL touchdown on a 2-yard pass from QB Bailey Zappe in the third quarter at Cleveland on Oct. 16, 2022.

# THORNTON SCORES SECOND TOUCHDOWN OF THE DAY ON A 19-YARD RUN

Thornton scored his second touchdown of the day on a 19-yard touchdown run in the fourth quarter at Cleveland on Oct. 16. He is the sixth Patriots wide receiver to score on a touchdown run and first since Cordarrelle Patterson in 2018. Thornton is the first Patriots wide receiver with a rushing touchdown and a receiving touchdown in the same game since David Patten at Indianapolis on Oct. 21, 2001.

#### RUSHING TOUCHDOWNS BY A PATRIOTS RECEIVER (REGULAR SEASON)

# Tyquan Thornton

#### 19-yard run at Cleveland on Oct. 16, 2022

#### Cordarrelle Patterson

5-yard touchdown run vs. Green Bay on Nov. 4, 2018 David Patten

- 29-yard touchdown run at Indianapolis on Oct. 21, 2001 Irving Fryar
- 8-yard touchdown run at Seattle on Nov. 17, 1985 Darryl Stingley
- 34-yard touchdown run vs. Kansas City on Sept. 18, 1977 Darryl Stingley

23-yard touchdown run vs. Baltimore on Oct. 6, 1974 (postseason)

#### **Deion Branch**

23-yard touchdown run in AFC Championship at Pittsburgh Jan. 23, 2005



#### FROM HOUSTON BAPTIST, TO WESTERN KENTUCKY, TO NEW ENGLAND

2022 fourth-round draft pick QB Bailey Zappe played his first four college seasons at Houston Baptist before playing at Western Kentucky in 2021. While at Western Kentucky, Zappe set new all-time single season FBS records with 5,987 yards and 62 touchdown passes. He moved past Texas Tech's B.J. Symons (5,833 in 2013) and Joe Burrow (60 touchdown passes in 2019).

#### **BAILEY ZAPPE THROWS FOR OVER 300 YARDS**

Zappe made his second straight start of the season at Cleveland on Oct. 16, 2022 and finished 24-of-34 for 309 yards with two touchdown passes en route to a 38-15 victory. He became the first Patriots rookie quarterback to win in his first home and first road games after starting in the 29-0 victory at home against Detroit on Oct. 9. Zappe had a passer rating of 118.4 against the Browns. He is the first rookie quarterback to win and record a 100-plus passer rating in his first two starts since Sonny Jurgensen in 1957. Zappe had a passer rating of 100 in his first start against the Lions.



#### NEWLY ENSHRINED PRO FOOTBALL HALL OF FAMER RICHARD SEYMOUR SEES GREATNESS AHEAD FOR CHRISTIAN BARMORE

- For a defensive lineman, if Patriots and Pro Football Hall of Famer Richard Seymour's is in your corner, there are few better compliments or endorsements.
- "I think he has a ton of ability, natural ability, and he plays hard," Seymour told the Herald recently. "I think he's going to be a problem for (opposing teams) for a long time to come. Hopefully he stays healthy and continues on the path he's on. I think he has a really bright future."

#### SECOND-MOST QUARTERBACK PRESSURES

 Barmore posted the second-most quarterback pressures for a first-year defensive tackle since 2006, according to Pro Football Focus. His 48 pressures were two more than Aaron Donald had during his rookie season.



#### 2021 ACCOMPLISHMENTS

 LB Ja'Whaun Bentley set single-season career-highs with 91 tackles and 1½ sacks in 2020. He surpassed that total with 108 total tackles in 2021.



Ja'Whaun and his family were homeless starting his freshman year of high school, living with one set of grandparents, then the other, then an aunt. Ja'Whaun and his brother slept on couches and floors at times over the course of several years. Once Ja'Whaun entered the NFL, he was <u>able to secure permanent housing for his family</u>.



#### S KYLE DUGGER SCORES ON A 59-YARD FUMBLE RETURN

S Kyle Dugger recovered a fumble vs. Detroit (10/9/22) that was forced on a 13-yard sack by LB Matthew Judon and returned the ball 59 yards for a touchdown in the second quarter. It is the fourth-longest fumble return in team history. It is Dugger's first career touchdown.

#### LONGEST FUMBLE RETURNS IN TEAM HISTORY

Player	Game	Fumble Return
Shea McClellin	at Miami (Jan. 1, 2017)	69-yard return
<b>Richard Seymour</b>	at Buffalo (Oct. 3, 2004)	68-yard TD return
Rob Ninkovich	at San Diego (Oct. 24, 2010)	63-yard return
Kyle Dugger	vs. Detroit (Oct. 9, 2022)	59-yard TD return





#### A PICK SIX AND A FORCED FUMBLE IN NFL STARTING DEBUT

Patriots 2022 fourth-round pick Jack Jones was in the starting lineup at cornerback at Green Bay on Oct. 2, 2021 in place of the injured Jalen Mills. It was Jones's first NFL start. He forced and recovered a fumble on WR Romeo Doubs in the first quarter to give the Patriots a first down at the 50-yard line. Later in the second quarter he intercepted a QB Aaron Rodgers pass and returned it 40 yards for a touchdown. It was only the second time that Rodgers has had an interception returned for a touchdown at Lambeau Field (3,511 pass attempts). Jones is the first rookie in NFL history with a forced fumble, a fumble recover and an interception returned for a touchdown in a single game.

#### JACK JONES HAS SECOND STRAIGHT GAME WITH A PICK

Jones intercepted a QB Jared Goff vs. Detroit (10/9/22) pass at the New England 3-yard line in the first quarter for his second straight game with a pick. At Green Bay he intercepted QB Aaron Rodgers and returned it 40 yards for a touchdown. Jones is the first New England rookie with a pick in back-to-back games since 2013 when Logan Ryan and Duron Harmon each had games with back-to-back interceptions.



#### JONATHAN JONES SCORES FIRST NFL TOUCHDOWN

 CB Jonathan Jones picked off a pass from Indianapolis (11/6/22) QB Sam Ehlinger in the fourth quarter and returned it 17 yards for his first career touchdown.

#### JONATHAN JONES BLOCK PARTY

 Jones returned an interception for a touchdown and blocked a punt vs. Indianapolis on Nov. 6, 2022. He is the fifth player to have a pick-6 and a blocked kick in the same game since 2000 and first to have a blocked punt and a pick-6 in the same game since Patrick Chung in 2010 with the Patriots at Miami on Oct. 4, 2010.

#### PLAYERS WITH A PICK-6 AND A BLOCKED KICK IN THE SAME GAME (SINCE 2000)

Player	Team	Opponent
Jonathan Jones	Patriots	vs Indianapolis (Nov. 6, 2022) – Blocked Punt
Minkah Fitzpatrick	Steelers	at Cincinnati (Sept. 11, 2022) – Blocked Extra Point
Patrick Chung	Patriots	at Miami (Oct. 4, 2010) – Blocked punt and Field Goal
Julius Peppers	Panthers	at Tampa Bay (Nov. 28, 2004) – Blocked Field Goal
Chad Williams	Baltimore	at Cincinnati (Dec. 1, 2002) – Blocked Punt



#### **2022 ACCOMPLISHMENTS**

- LB Matthew Judon led the team with a career-high 12 1/2 sacks in 2021 and reached a career-high and NFL-leading 13 sacks in 2022 to become the fourth Patriots player with back-to-back 10-plus sack totals, joining Garin Veris (10 in 1985 and 11 in 1986), Andre Tippett (18 1/2 in 1984 and 16 1/2 in 1985) and Tony McGee (12 in 1977, 11 1/2 in 1978 and 10 1/2 in 1979). Judon also joined Tippett (3), McGee (3), Veris (2) and Jones (2) as the only Patriots to register more than one double-digit sack total. He is first in the NFL with 11 1/2 sacks so far in 2022.
- Judon registered a sack in each of the first five games of the 2022 season. He is the first New England player to start a season with at least one sack in each of the first five games to start a season. Patriots and Pro Football Hall of Famer Andre Tippett began the 1986 season with one sack in each of the first four games.
- Pro Football Hall of Famer Andre Tippett is the only Patriots player to record more sacks in season than Judon's 13 so far in 2022 with Tippett recording 18 1/2 in 1984 and 16 1/2 in 1985.

#### WEEK 5 AFC DEFENSIVE PLAYER OF THE WEEK

Judon was named AFC Defensive Player of the Week by the National Football League for his performance in the Patriots 29-0 shutout victory over the Detroit Lions on Oct. 9, 2022. Detroit entered the game with the top ranked offense and was averaging 35 points per game. It is the second Player of the Week Award for Judon in his career. He earned AFC Defensive Player of the Week honors following a Week 11 performance in 2017



while with Baltimore. Judon had a 9-yard sack of QB Jared Goff in the second quarter and then forced a fumble on a 13-yard sack later in the second quarter that was returned for a 59-yard touchdown.

#### JUDON HAS 11TH MULTI-SACK GAME; FIVE WITH PATS

Judon tied a career-high with 3 sacks vs. Indianapolis (11/6/22), registering his third game in 2022 with at least two sacks.

JUDON'S TWO-SACK GAMES				
<b>Sacks</b>	Opponent	Date		
3	Indianapolis	11/06/2022		
3	Oakland	11/25/2018		
<b>2</b> ½	Chicago	10/24/2022		
2 1/2	New Orleans	9/26/2021		
2	Detroit	10/9/2022		
2	at Houston	10/10/2021		
2	at Washington	10/04/2020		
2	Houston	11/17/2019		
2	at Green Bay	11/19/2017		
2	Chicago	10/15/2017		
2	at N.Y. Jets	10/23/2016		

#### JUDON IS ONE OF 12 ACTIVE LBS WITH 50 CAREER SACKS

Judon is one of 12 active linebacker with 50 career sacks.

#### MOST SACKS AMONG ACTIVE LINEBACKERS

<u>Player</u>	Team
Von Miller	123.5
Justin Houston	111.0
Jason Pierre-Paul	93.5
Khalil Mack	83.5
T.J. Watt	73.5
Danielle Hunter	66.5
Matthew Judon	60.0
Melvin Ingram II	55.0
Shaquil Barrett	54.5
Preston Smith	54.5
Za'Darius Smith	54.0
Bruce Irvin	53.0

#### JUDON HITS THE QB

Judon is one of six NFL players with at least 100 quarterback hits since 2018

#### **MOST QUARTERBACK HITS SINCE 2018**

Player	Team	QB Hits
T.J. Watt	Pittsburgh	140
Aaron Donald	LA Rams	128
Matthew Judon	Patriots	120
Myles Garrett	Cleveland	110
Chris Jones	Kansas City	105
Za'Darius Smith	BAL/GB/MIN	

#### **REPRESENTING FAMILY**

- Judon wore jersey #99 during his five seasons with the Baltimore Ravens, but chose jersey #9 upon joining New England in 2021.
- Said Judon, "I'm one of 10 children, so I got nine siblings. Every time I go
  out there, I represent them. I like nine. That's one of the reasons I rock it.
  Ninety-nine was taken, so I chose to use the new rule and getting on it."

#### TEAM RECORD FOR MOST SACKS IN FIRST FIVE GAMES

- Judon set a team record with 6  $\frac{1}{2}$  sacks through the first five games in 2021. The previous record was 5  $\frac{1}{2}$  sacks by Chandler Jones in 2015 and Andre Tippett in 1984.

#### JUDON SETS CAREER-HIGH WITH 13 SACKS IN 2022

 Judon reached double-digit sacks for the first time in his career with 12 1/2 sacks in 2021 and surpassed that total with 13.0 sacks so far in 2022.

#### PATRIOTS 10-PLUS SACK SEASONS

	IC I LOO OAOI	COLACCINO
Sacks	Player	Year
12.0	Tony McGee	1977
10.0	Bobby Hamilton	1977
11.5	Tony McGee	1978
10.5	Tony McGee	1979
18.5	Andre Tippett	1984
16.5	Andre Tippett	1985
10.0	Garin Veris	1985
11.0	Garin Veris	1986
12.5	Andre Tippett	1987
11.0	Willie McGinest	1995
12.5	Mike Vrabel	2007
10.0	Tully Banta-Cain	2009
10.0	Mark Anderson	2011
10.0	Andre Carter	2011
11.5	Chandler Jones	2013
12.5	Chandler Jones	2015
12.5	Matthew Judon	2021
13.0	Matthew Judon	2022



#### WHAT TO LOOK FOR IN 2022

- Devin McCourty enters the 2022 season tied with Ty Law for the second-most Pro Bowl invitations as a Patriots defensive back with four.
   Only CB Mike Haynes (6) had more Pro Bowl nods as a Patriots defensive back.
- McCourty (33) became the third Patriots player to reach 30 interceptions with his pick at Atlanta on Nov. 18, 2021. He is third on the alltime interception list, behind Ty Law (36) and Raymond Clayborn (36).
- McCourty has played in 198 career regular season games, tied for the 6th-most games in New England history. If he plays in all 17 games in 2022 he will have played in the 5th-most games in New England history with 205.

- McCourty has 551 interception return yards in his regular season career and became the third Patriot with 500 return yards at the NY Jets (9/19 behind Ty Law (583) and Raymond Clayborn (555).
- McCourty tied Brett Favre and Gene Upshaw for the fourth-most postseason starts in NFL history with 24 after starting in the 2022 Wild Card game at Buffalo.

#### MOST POSTSEASON STARTS IN NFL HISTORY

Player	Team/s	Starts
	NE/TB	
Jerry Rice	SF/OAK/SEA	29
Peyton Manning	IND/DEN	27
Devin McCourty	New England	
Brett Favre	GB/MIN	24
Gene Upshaw	Oakland	24
Joe Montana	SF/KC	23
Larry Cole	Dallas	23

McCourty has 198 starts, third in team history to the 283 by Tom Brady and 212 by Bruce Armstrong. With three more starts, he will become the third Patriots player to start in 200 career games. Entering 2022, only 89 players in NFL history have 200 starts and only 23 have done so all with one team.

#### **INCHING CLOSER**

- McCourty is fourth all-time in New England history with 39 total takeaways. He needs one more total takeaways to join Raymond Clayborn (44), Fred Marion (42) and Ty Law (40) as the only players in team history with 40 total takeaways.
- McCourty tied for fourth in the NFL with five interceptions in 2019, his third career season with at least five interceptions. That mark tied Marcus Peters and Earl Thomas for most seasons with at least five interception seasons since 2010. Additionally, McCourty's 33 regular season interceptions since he entered the league in 2010 are the second-most in the NFL over that span.

NFL INTERCEPTION LEADERS SINCE 2010			
Player	Team(s)	Interceptions	
Richard Sherman	SEA/SF/TB		
Devin McCourty	New England		
Harrison Smith	Minnesota		
Marcus Peters	KC/LAR/BAL		
Patrick Peterson	. Arizona/Minnesota		
Reggie Nelson	CIN/OAK		
Earl Thomas III	SEA/BAL		
Joe Haden	CLE/PIT		

#### MOST TAKEAWAYS IN PATRIOTS HISTORY

No.	Player	Total Takeaways
44	Raymond Clayborn	(36 INT, 8 FR)
42	Fred Marion	(29 INT, 13 FR)
40	Ty Law	(36 INT, 4 FR)
39	Devin McCourty	(33 INT, 6 FR)
36	Roland James	(29 INT, 7 FR)
35	Mike Haynes	(28 INT, 7 FR)

#### THE MOST IMPORTANT ABILITY IS AVAILABILITY

McCourty has played in the most defensive snaps since he entered the NFL in 2010 with 12,040 defensive snaps. Malcolm Jenkins (New Orleans and Philadelphia) is second with 11,407 defensive snaps.

#### McCOUR-TD

McCourty has four career touchdowns following a return of a blocked field goal for a touchdown at L.A. Chargers (12/6/20) and his 43-yard interception return for a touchdown at Seattle (9/20/20). McCourty also had an 84-yard interception return for a touchdown at Buffalo in 2018 and a 104-yard kickoff return vs. N.Y. Jets in 2012.



#### **IN GOOD COMPANY**

 McCourty earned Associated Press All-Pro Second Team honors at safety in 2013 and 2016. He also earned Second Team All-Pro Honors as a rookie in 2010 when he played cornerback. McCourty joined Pro Football Hall of Famers Rod Woodson and Ronnie Lott as the only NFL players to earn All-Pro honors at both safety and cornerback.

#### **MOST INTERCEPTIONS AMONG ALL ACTIVE PLAYERS**

 McCourty recorded his 32nd and 33rd career interceptions in the third and fourth quarters at the NY Jets (10/30/22) to tie for the most interceptions among all active players. McCourty is one of four active players with 30 interceptions. The Patriots are 26-4 when McCourty has a pick in a regular season game.

#### ACTIVE PLAYERS WITH THE MOST INTERCEPTIONS

<u>Player</u>	<b>Interceptions</b>
Devin McCourty	33
Harrison Smith	33
Marcus Peters	32
Patrick Peterson	32

#### PATRIOTS ALL-TIME INTERCEPTION LIST

Player	Interceptions
Ty Law	36
Raymond Clayborn	36
Devin McCourty	33
Ron Hall	29
Fred Marion	29
Roland James	29
Mike Haynes	28



#### THE RISE OF THE GREEN GOBLIN

- DB Jalen Mills has embraced his nickname "The Green Goblin." The origins of the nickname started out as a joke during his rookie season with Philadelphia when he dyed his hair green. Mills is not sure whether it was a coach or the media, but the spiderman villain nickname stuck.
- Said Mills, "It just kind of came from my rookie year and then just throughout my years playing for the Eagles, my style of play. That's what I get it from. It's kind of something that I stuck with."

#### **A NUMBER CHANGE WITH A STORY**

Late in the Eagles' eventual Super Bowl-winning season, Jalen's Uncle Uhkoto lost his battle with cancer. The once-close relatives had long since drifted apart and fallen out of touch. As a result, only in the wake of Uhkoto's death did Jalen learned that his uncle – a man who otherwise shunned sports – could quote his nephew's NFL statistics chapter and verse: every pass breakup, every interception, every tackle, every game, Uhkoto was keeping track of Jalen. The discovery left him with a heavy heart.

"It kind of broke me down," Jalen revealed, "because we had grown apart. We were close at one point in time. It took that moment for me to realize, this is a man I looked up to as a younger kid, and now he was looking up to me, keeping up with sports that he didn't even care about. So, I wanted to honor him in my own quiet way."

In 2021, Mills would get that opportunity. After signing his free-agent contract with New England, Jalen learned that the NFL would relax its jersey number restrictions, allowing certain positions beyond kicker, punter, and quarterback to wear single-digits on their uniforms.

Mills, who wore 31 and 21 at times as an Eagle, chose No. 2 here in New England. You see, almost no one ever called Uhkoto – pronounced uh-COO-too – by his full name. They preferred his shortened nickname: Two.



#### VERSATILITY

- "I'm one of the guys that when you ask me what position I play, I say 'defense.' I want to be able to line up everywhere, and most importantly, I want to be able to produce everywhere."
- Began his career in 2014 in San Diego focusing on special teams and was selected to his first Pro Bowl in 2018 as a special teamer. His 2018 Pro Bowl berth was the only one that Matthew Slater did not get voted to since 2011.
- Started all 16 games at safety in 2020 for the Patriots and led the team in tackles with a career-high 107.

#### ADRIAN PHILLIPS HAS FIRST CAREER PICK SIX

 Phillips picked off a fourth quarter pass from QB Justin Herbert and returned it 26 yards for a touchdown at the L.A. Chargers on Oct. 31, 2021. It was Phillips' first career touchdown. It is the Patriots first interception returned for a touchdown since DB Devin McCourty returned a pick 43 yards for a touchdown at Seattle on Sept. 20, 2020. He was named AFC Defensive Player of the Week for his performance.

#### PHILLIPS HAS FIRST CAREER TWO-INTERCEPTION GAME

 Phillips finished with two interceptions against the Chargers. He also picked off Herbert in the second quarter. He earned AFC Defensive Player of the Week honors for his effort.



#### ASK AND JAHLANI RECEIVED

LB Jahlani Tavai starred in high school as a nose guard. He was undersized and did not attract attention of many colleges. But after finding out one of the English teachers at his high school was the son of then-Hawaii coach Norm Chow, he reached out to the teacher, Cameron Chow, and asked if Cameron could tell his dad scout Jahlani. Cameron followed up and passed along Jahlani's tape to his dad and the very next day Jahlani had a scholarship offer. According to Jahlani, his football career would have been over after high school if it wasn't for this connection.



#### LB JOSH UCHE HAS CAREER-HIGH THREE SACKS

 LB Josh Uche registered a career-high three sacks after dropping Indianapolis (11/6)/22) QB Sam Ehlinger for a 2-yard loss and an 8-yard loss in the second quarter and a 1-yard sack in the third quarter. It is his second career game with at least two sacks. He had his first two-sack game after registering two fourth quarter sacks at the New York Jets on Sept. 19, 2021.



#### FIRST TIME TEAM CAPTAIN

 Deatrich Wise Jr. was named a team captain for the first time in his career in 2022.

#### DEATRICH WISE JR. RECORDS THREE SACKS VS. BALTIMORE

- Wise had his first career three-sack game after a 3-yard sack in the first quarter and an 8-yard sack and a 1-yard sack in the second quarter vs. Baltimore on Sept. 25, 2022. His previous best was 1½ sacks, which he accomplished three times – vs. Buffalo (12/24/17), vs. Houston (9/9/18) and vs. Cleveland (11/14/21).
- Wise is the fourth Patriots player to register three sacks in a half. DL Henry Thomas had three sacks in the first half at St. Louis on Dec. 13, 1998. LB Tully Banta-Cain had three sacks in the second half at Buffalo on Dec. 20, 2009 and DL Jarvis Green had three sacks in the second half at Cincinnati on Oct. 1, 2006.

#### 2022 RON BURTON COMMUNITY SERVICE AWARD WINNER

Wise was honored with the 2022 Ron Burton Community Service Award at the Patriots Premiere this past September for his dedication to serving his community. After receiving the award, Wise said, "You don't go out in the community for the gratification. You just do it because it's in your heart to do. It's an honor to win an award of this prestige and to be in the same group as everybody who's won that before and have my name with the Burton family.".





#### **BAILEY SETS TEAM RECORD**

 P Jake Bailey finished first in the NFL with 45.6 net yards per punt in 2020, a new single-season team record. The previous record was 41.5 by Zoltan Mesko in 2011. His gross punt average of 48.7 is also a team record, besting the 46.5 gross average by Mesko in 2011. His 45.6 net yards per punt is second all-time in NFL history in a single season to the 46.0 net average by Johnny Hekker in 2016 with the Rams.

#### **DIMINISHING [PUNT] RETURNS**

 Bailey's punting in 2020 allowed a total of just 71 punt return yards on 12 returns. It is the fewest punt return yards allowed by the Patriots in team history and the seventh-fewest punt return yards allowed in a season in NFL history. The 12 punt returns allowed are third in NFL history and second in team history to the 11 by New England in 2008.

Season	Team	<b>PR Yards Allowed</b>
2020	New Orleans	46
2008	Atlanta	49
1991	Buffalo	53
1997	Atlanta	55
2021	L.A. Rams	60
2018	New Orleans	60
2020	New England	71

#### FEWEST PUNT RETURN YARDS (TEAM HISTORY)

Season	<b>PR Yards Allowed</b>
2020	
2007	75
2017	
2001	
2016	
1973	152

#### FEWEST PUNT RETURNS ALLOWED (SEASON)

Season	Team	Punt Returns Allowed
2021	L.A. Rams	9
2008	New England	11
2020	New England	12
2018	New Orleans	12
2018	L.A. Rams	12
2007	New England	14



#### 2022 ACCOMPLISHMENTS

- K Nick Folk kicked moved past Tony Franklin (93) into fifth place on New England's all-time list and vs. Indianapolis (11/6/22) and now has 96 field goals. John Smith is fourth with 128 career field goals.
- Folk extended his NFL record to 64 consecutive regular season field goals made under 50 yards at Cleveland on Oct. 16, 2022 before the streak ended on a missed 45-yard field goal in the fourth quarter. He moved past K Ryan Succop of Tennessee (56 straight - 2014-17). Folk has kicked 53 straight field goals under 40 yards. His last miss was a 31-yarder on Oct. 5, 2017 vs. New England when he played for Tampa Bay. The NFL record is 70 by Justin Tucker (2016-2020).

#### WHAT TO LOOK FOR IN 2022

- Folk is in eighth place on the New England all-time scoring list with 393 total points and needs 16 total points to move past Stanley Morgan (408) into seventh place.
- Folk finished tied for first in the NFL in 2021 with Daniel Carlson of the Raiders with 150 points, and tied for second in the NFL with Chris Boswell of Pittsburgh with 36 field goals, behind the 40 by Carlson.
- Folk is one of 12 NFL players to have at least four seasons with 30 field goals.

#### MOST SEASONS WITH 30 FIELD GOALS

Player	Seasons
Justin Tucker	7
Stephen Gostkowski	5
Robbie Gould	5
John Carney	5
David Akers	5
Nick Folk	4
Graham Gano	4
Adam Vinatieri	4
Matt Prater	4
Jay Feely	4
Matt Stover	4
Matt Bryant	4

#### **HIGH FIVE FOR FOLK**

Folk connected on all five field goals (31, 42, 49, 45 and 52) at the New York Jets on Oct. 30, 022 to tie a career high. He also connected on five goals vs. Detroit on Oct. 9, 2022. It is the fifth time in his career and third as a member of the Patriots that he has had a five-field goal game. He was named AFC Special Teams Player of the Week for his performance.

#### NICK FOLK'S FIVE FIELD GOAL GAMES

- 5 at New York Jets (10/30/22)
- 5 vs. Detroit (10/9/22)
- 5 vs. Tennessee (11/28/21)
- 5 at Minnesota (12/7/14) (with the NY Jets)
- 5 vs. Minnesota (10/11/10) (with the NY Jets)

#### LOCAL LINEAGE

Folk's mother is a direct descendant of William Bradford, a founder, settler and longtime governor of the Plymouth Colony settlement. Bradford was also a passenger on the *Mayflower*'s original voyage to America.

#### **FOLK HERO**

Folk kicked his second game-winning field goal as time expired in 2020, connecting on a 50-yard field goal against Arizona (11/29/20) to give the Patriots a 20-17 win. He had a 51-yard game-winning field goal as time expired at the New York Jets on Nov. 9, 2020 to give the Patriots a 30-27 victory. He is the first NFL kicker with two game-winning field goals as time expired in a single season. Overall, he has three game-winning field goal as time expired as time expired. He also kicked a 53-yard game-winning field goal as time expired at Buffalo on Oct. 8, 2007, when he was a rookie with the Dallas Cowboys.

#### LONGEST GAME-WINNING KICKS

 Folk owns the record for the two longest field goals as time expired in franchise history with a 50-yard game-winning field goal vs. Arizona (11/29/20) and a 51-yarder he hit at N.Y. Jets (11/9/20). The previous longest game-winning kick as time expired was 48 yards by Adam Vinatieri in Super Bowl XXXVI vs. the St. Louis Rams.

#### FOLK SETS TEAM RECORD FOR CONSECUTIVE FIELD GOALS

Folk set the team record with 33 consecutive field goals after connecting on field goals of 46, 49, 32 and 26 yards at the New York (9/19/21) and extended that mark to 36 straight field goals with a 27-yarder vs. Tampa Bay before missing a 56-yarder in the fourth quarter. He passed Stephen Gostkowski, who connected on 31 straight field goals. After missing his first two field goals of the 2020 season, he kicked 36 straight field goals. Folk's previous longest streak was 23 straight field goals in 2013 when he played for the New York Jets. The NFL record is 44 straight field goals by Adam Vinatieri.

#### MOST CONSECUTIVE FIELD GOALS/PATRIOTS HISTORY

36	Nick Folk
31	Stephen Gostko

- 31Stephen Gostkowski25Adam Vinatieri23Adam Vinatieri
- 21 Stephen Gostkowski

#### MOST CONSECUTIVE FIELD GOALS/NFL HISTORY

Field Goals	Player	Team	Year
44	Adam Vinatieri	Indianapolis	2015-16
42	Mike Vaderjagt	Indianapolis	2002-04
40	Gary Anderson	SF/MIN	1997-98
37	Graham Gano	New York Giants	2020-2021
37	Jason Myers	Seattle	2019-2021
36	Nick Folk	Patriots	2020-2021
36	Matt Stover	Baltimore	2005-2006
35	Justin Tucker	Baltimore	2015-16
35	Adam Vinatieri	Indianapolis	2013-14
33	Robbie Gould	San Francisco	2017-18
33	Justin Tucker	Baltimore	2013

#### TWO GAMES WITH TWO 50-YARD FIELD GOALS

- Folk had his second NFL game with two 50-yard field goals at Houston (10/10/21). He had two 51-yard field goals on Nov. 18, 2012 at St. Louis as a member of the New York Jets.
- Folk is the second Patriots player to have two 50-yard field goals in one game after he drilled two 52-yard field goals at Houston on Oct. 10, 2021.
   K Stephen Gostkowski accomplished the feat three times, with the most recent happening against Oakland on Nov. 19, 2017 in Mexico City.

#### FOLK IS 25TH IN FIELD GOALS

• Folk is 25th in NFL history with 341 career field goals is fifth among active kickers.

# MOST FIELD GOALS AMONG ACTIVE PLAYERS

433	Robbie Gould
381	Mason Crosby
359	Matt Prater
346	Justin Tucker
341	Nick Folk
311	Ryan Succop
302	Graham Gano

### FOLK MAKES 5TH 50-YARD FIELD GOAL OF THE 2021 SEASON

 Folk connected on a 52-yard field goal vs. Tennessee on Nov. 28, 2021 in the fourth quarter. It was his fifth 50-yard field goal of the 2021 season to tie the team record for most 50-yard field goals in one season. Stephen Gostkowski had five 50-yard field goals in 2013.

#### **HISTORICALLY ACCURATE**

Folk posted the third-best field goal percentage in New England history in 2020. He was 36-of-39 (92.3) in 2021.

#### HIGHEST FIELD GOAL PERCENTAGE IN SEASON/PATRIOTS

Player	Field Goal Percentage
Stephen Gostkowski	94.6 (35-of-37) in 2014
Adam Vinatieri	93.9 (31-of-33) in 2004
Nick Folk	92.9 (26-of-28) in 2020
Stephen Gostkowski	92.7 (38-of-41) in 2013

#### FOLK HITS 30 FIELD GOAL MARK

Folk had a career high with 36 field goals in 2021, tied for the third-most in a single season in team history. Folk reached 30 field goals in season for the fourth time in his career (30 in 2010, 33 in 2013), (32 in 2014 and 36 n 2021). The Patriots have now had a player reach 30 field goals in a season nine times.

#### PATRIOTS RECORD FOR MOST FIELD GOALS IN A SEASON

Player	<b>Field Goals</b>
Stephen Gostkowski	38 in 2013
Stephen Gostkowski	37 in 2017
Nick Folk	36 in 2021
Stephen Gostkowski	36 in 2008
Stephen Gostkowski	35 in 2014
Stephen Gostkowski	33 in 2015
Tony Franklin	32 in 1986
Adam Vinatieri	31 in 1998
Adam Vinatieri	31 in 2004



#### **ROOKIE BRENDEN SCHOOLER RECOVERS SECOND FUMBLE**

Rookie Brenden Schooler recovered his second fumble on the punt return team when he a recovered a muffed punt return by WR Chester Rogers in the fourth quarter at Cleveland (10/16). Schooler also recovered a muffed punt at Pittsburgh (9/18).



#### 2022 ACCOMPLISHMENTS

 Matthew Slater (216) played in his 213th regular season game vs. Chicago (10/24/22) to move past Bruce Armstong for second place on the New England all-time list, behind the 285 games by Tom Brady. If he plays in all 17 games in 2022 he will reach 223 games played in a Patriots uniform.

#### WHAT TO LOOK FOR IN 2022

- Slater earned his 10th Pro Bowl invitation in 2021, extending his NFL record for most Pro Bowl selections as a special teamer. Slater has the second-most Pro Bowl selections as a Patriot with 10. Tom Brady holds the franchise record with 14. He is one of three active players to be selected to 10 Pro Bowls, joining Tom Brady (15) and Aaron Rodgers (10).
- Slater is in his 15th season with the Patriots in 2022, tied with Troy Brown and Julius Adams, behind only the 20 by Tom Brady and the 16 by Steve Grogan.
- Slater has played in 107 games at Gillette Stadium, the second-most games played at Gillette as a member of the Patriots, behind Tom Brady (134).
- Slater enters the 2022 season having played in 25 postseason games, tied for the eighth-most postseason games played in NFL history.

#### **REGARDED HIGHLY BY HEAD COACH BILL BELICHICK**

ESPN Patriots beat writer Mike Reiss reported Bill Belichick complimenting Slater on being one of the best in special teams. "[He] will go up there, in the kicking game, with [Tom] Brady on offense and [Lawrence] Taylor on defense. So I feel very, very fortunate to have the opportunity to coach all the players, but I'd say those three in particular."

#### **SLATER REACHES 200 GAMES**

• Slater played in his 200th career regular season game against the Atlanta Falcons (11/18/21). He is the fifth Patriots player to reach 200 regular season games.

#### MOST REGULAR SEASON GAMES PLAYED

285	Tom Brady
216	Matthew Slater
212	Bruce Armstrong
206	Julius Adams
204	Stephen Gostkowski

 Slater became the third Patriots player to play in 100 career regular season games at Gillette Stadium in the game vs. Tennessee on Nov. 28, 2021.

# MOST REGULAR SEASON GILLETTE STADIUM GAMES

THE FAIRIOIS
Tom Brady
Matthew Slater
Stephen Gostkowski

# LIKE FATHER LIKE SON

 Slater is one of 10 sons of Hall of Fame members to be drafted in NFL history.

# HALL OF FAME FATHERS WITH SONS DRAFTED IN THE NFL

Jackie Slater (class of 2001) – son, Matthew Slater (NE) Bobby Bell (class of 1983) – son, Bobby Bell (NYJ) Tony Dorsett (class of 1994) – son, Anthony Dorsett (HOU) Bob Griese (class of 1990) – son, Brian Griese (DEN) Russ Grimm (class of 2010) – son, Cody Grimm (TB) Howie Long (class of 2000) – sons Chris Long (STL) and Kyle Long (CHI) Bruce Matthews (class of 2007) – son, Jake Matthews (ATL)

Don Shula (class of 1997) – son, Mike Shula (TB) Kellen Winslow (class of 1995) – son, Kellen Winslow (CLE)

### ELECTED TEAM LEADER

- Slater has been named to 10 Pro Bowls for his special teams work, but perhaps more revealing of his value to New England is the fact that he was elected a captain by his teammates for the 12th straight season in 2022.
- He shared what it means to be a captain in a story published by *The Boston Globe.* "You have to be able to put others before yourself. Being a captain and leadership is about serving, and to me, that means a great deal of sacrifice – putting aside personal agendas for the greater common goal. Leadership is equated with sacrifice. I think you have to be willing to do whatever it takes for the unit to succeed. I think you need to lead by example. A lot of times, it's about what you do, not what you say."

#### **PRO BOWL RECORD**



Slater has earned 10 Pro Bowl invitations (2011-17, 19-21) as a special teams player. Steve Tasker (1987, 90-95) has the second-most with seven Pro Bowl selections. Slater is also the only special teams player to earn seven consecutive Pro Bowls, which he did from 2011-17.

PROBOWL

#### **ALL-STAR COMBINATION**

Slater was voted to the Pro Bowl for seven straight seasons from 2011-17 and three more from 2019-21. Those 10 selections are three more than the seven that his father earned with the L.A. Rams. The Slater family's 17 combined Pro Bowls are the second-most among father-son contingents to have been voted to at least one Pro Bowl each.

#### MOST FATHER AND SON PRO BOWL SELECTIONS

Players	Pro Bowls
Archie (2), Peyton (14) and Eli Manning (4)	20
Jackie (7) and Matthew Slater (10)	17

#### **SLATER'S EMERGENCE WAS SPECIAL**

Bill Belichick acknowledged Matthew Slater's role as a gunner on special teams: "Matt is one of the best in the league," Belichick said. "Any time the punt return team has to double somebody, that makes it one less guy they can use somewhere else in the return. He almost always draws two guys out there unless they're in an eight-man rush. Most of the time, there's two guys out there — fourth-and-short, where they're trying to protect the box — but he draws a lot of double teams, and deservedly so. He does an outstanding job of covering punts."

#### **SLATER'S SCORE**

During a 2007 game against Arizona State, UCLA's Matthew Slater returned a kickoff 89 yards for the final touchdown of his collegiate career. In the Patriots 16-10 win over Buffalo on Sept. 29, 2019, DB J.C. Jackson blocked a punt, which Slater returned 11 yards for his first NFL touchdown, 12 seasons after his last touchdown.

#### SLATER IS THE PATRIOTS ALL-TIME SPECIAL TEAMS LEADER

Slater is the team's all-time leader in special teams tackles with 163. Since 1994, Slater is third among all NFL players, behind only Larry Izzo (205) and Keith Burns (197).

#### MOST REGULAR SEASON SPECIAL TEAMS TACKLES 16:

163		
143		
91		

Matthew Slater Larry Izzo Nate Ebner

- ..

#### **SLATER EXTENDS HIS SPECIAL TEAMS LEAD**

~

Slater added two special teams tackles in the 2021 postseason and now has 23 total postseason special teams tackles, the most postseason special teams tackles since the statistic was tracked beginning in 1994.

# PATRIOTS ALL-TIME LEADING POSTSEASON SPECIAL

**TEAMS TACKLES** 

Player	Special learns lackles
Matthew Slater	23
Larry Izzo	
Eric Alexander	
Matt Chatham	
Je'Rod Cherry	

#### MOST POSTSEASON SPECIAL TEAMS TACKLES IN NFL **HISTORY (SINCE 1994)**

Player	Special Teams Tackles
Matthew Slater	
Larry Izzo	21
Brendon Ayanbadejo	16
Mark Pike	





# **PATRIOTS** PLAYER FOUNDATION WORK



From Sickle Cell to Education to Criminal Justice to Healthcare Equity, Devin's work is prolific. He has steered the New England Patriots' Players Social Justice Fund since it was established at the end of the 2018 season, and has served as a Players Coalition Task Force Member and Chair of its Education & Economic Advancement Committee since its founding in 2018. Devin serves as a member of the Board of Boston Medical Center and on the Advisory Board of Boston Uncornered, which redirects gang-involved individuals from violence and incarceration to education and careers. Devin is an advocate for a number of other issues that affect the community. His positive and meaningful impact on others has been immeasurable.



- The Josh Uche Foundation was created to empower and provide at-risk youth with educational advancement, resource programming, mentorship, and mental health empowerment.
- Josh plans to start an annual football camp that incorporates yoga and athletic mobility to show young athletes that there's more to physical fitness than just lifting weights and running fast.
- On top of the introduction of the football camps, Josh Uche is currently in the process of developing a mental health app for athletes.



 The Chauxdown Foundation empowers at-risk youth through fitness, literacy and educational programming. The foundation has helped serve and impact over 2,000 youth in the Miami, Florida and Plaquemine, Louisiana communities. Chauxdown has impacted the community in a variety of ways, from giving children toys to play with, to making sure they have the proper school supplies to receive proper education at school.



- Wise Up & Co. is a foundation started by Patriots defensive lineman Deatrich Wise Jr. and his brothers, Daniel and Solomon Wise. The brothers started the foundation to leverage their name off the field with the aim to have a positive impact on the community.
- Deatrich has been a community pillar by supporting organizations that share the same mission, to assist youth, fight hunger, and celebrate individuality. He has been involved with Big Brothers, Big Sisters and on a yearly basis, runs a Thanksgiving and Christmas drive to support those in the local Massachusetts community.
- To support the Wise Up & Co. Foundation or to find out more, scan the QR code.



- The Lawrence Guy Family Foundation is a 501c(3) organization that provides resources and opportunities for financially disadvantaged families. Lawrence and his wife, Andrea Guy, established the foundation in 2019 with the goal to inspire and help families to achieve their full potential.
- The Guy family hosted their 11th annual "Guy Family Thanksgiving Giveaway" event at Orchard Gardens Boys & Girls Club of Boston on Tuesday, November 16, 2021. The foundation partnered with Roche Bros. Supermarkets to provide 150 families in need with groceries for their Thanksgiving meals. Each family received a turkey, fresh vegetables, sides, and fixings.
- On Tuesday, November 23, 2021 Lawrence & Andrea Guy donated 400 turkeys and Thanksgiving dinners to the students and families of the Martin Luther King School in Dorchester, MA.



- The Nu Family Foundation Inc. empowers at-risk youth and families in need through resource driven programming, faith based mentorship, educational advancement, and overall wellness.
- The Foundation teamed up with Albertsons Market in an effort to adopt 40 families in need within the greater Boston community. Jonnu was on hand to engage with the families and their youth and was able to present each with a food security gift card, and a special gift for each child.

# **PATRIOTS** PLAYER FOUNDATION WORK



- Founded by Carl Davis of the New England Patriots, Trenchwork Foundation, Inc. focuses on revitalizing Carl's hometown of Detroit, Michigan through construction of new and renovation of existing homes. The Trenchwork Foundation will help create opportunities for the children of our future.
- To support the Trenchwork Foundation or to find out more, scan the QR code.
- On top of the Trenchwork Foundation, Carl partnered up with his aunt, Pazzella Colston Bonner, to fight homelessness among military veterans through the creation of a non-profit organization - Homes for Heroic Forgotten Veterans.



The mission of the Jonathan Jones Next Step Foundation, Inc. is to educate youth on practical life application, to encourage professional development and to empower them through education and mentorship. Established in 2019, the idea was born from Jones' love and recognition for developing youth; whether it is by way of football camps, meal distributions or fundraisers, and to pour back into them. However, he was no stranger to volunteerism; growing up, he would volunteer in the community at a local soup kitchen and became a change agent at a young age. He knew that when he became a professional football player, he would then have the vehicle and platform to give back on a larger scale.



- The mission of TB77 Cares is To change lives of under privileged youth by providing effective means and tools that will advance their opportunities and inspire hope.
- During the offseason, Trent visited the Old Colony YMCA for their final Digital Design Class put on in partnership with Ticker and Create. TB77 Cares sponsored the event where students learned how to use the game development platform, The Unreal Engine, to design their own 2D and 3D games.
- Over 450 kids in the Auburn City Schools District face food insecurity in the summer months. Trent was asked by his former professor at Florida if he wanted to be part of the event run by the Auburn College of Human Sciences. Trent agreed to match dollar for dollar of all donations to the Summer Sustenance Project that helped kids get their proper nutrition. Kids were able to pick up a week's worth of food and snacks each week throughout the summer.



- The Children's Tumor Foundation has a special place in Patriots kicker Nick Folk's heart. His cousin, Blake, has neurofibromatosis (NF), a genetic disorder that causes tumors to grow on nerves throughout the body. The term NF represents three distinct disorders: NF1, NF2 and schwannomatosis. For Blake, his NF impacts him most where his optic nerves cross in his brain. He currently has 5 brain tumors.
- Though NF affects over 2.5 million people worldwide, it is still relatively unknown in the general public. The Children's Tumor Foundation's MAKE NF VISIBLE campaign brings awareness and inclusion to all NF patients. Those with visible signs of NF struggle to be seen as more than just their NF, while patients whose NF is invisible struggle to make others understand. MAKE NF VISIBLE is about seeing NF, and seeing the person living with it. Learn more at makenfvisible.org.



- The Slater Family Foundation was established in 2020 by Matthew Slater and his wife Dr. Shahrzad Slater. The Foundation aims at empowering individuals, churches, schools, and community groups in all aspects of health and well-being including: spiritual, relational, medical, educational, economical, environmental and to the Glory of God.
- In addition to the Foundation, Matthew and Shahrzad have over the years supported a range of non-profit organizations including; International Justice Mission, Compassion International, Ron Burton Training Village, World Vision, the ELISHA Project, Barnabas Fund, Voice of the Martyrs, and Open Doors.
- In addition to building a foundation of their own, the Slaters hope to continue to work alongside non-profits, bringing attention to multiple causes and organizations.

# **PATRIOTS** PLAYOFF NOTES

# **ALL-TIME PLAYOFF RESULTS**

The Patriots have compiled a 37-22 record in their 59 playoff games and their .627 playoff winning percentage is the best in NFL history among teams that have played at least 15 postseason games.

#### PATRIOTS PLAYOFF RECORD BY ROUND

Round	Record
First Round*	0-1
Wild Card Round	
Divisional Round	16-6
AFC Championship	11-4
AFL Championship	0-1
Super Bowl	6-5
Total	37-22

\*1982 Strike Season

# ALL-TIME BEST NFL PLAYOFF RECORDS

(MINIMUM 15 POSTSEASON GAMES)				
Team	Wins	Losses	Win Pct.	
New England	37	22	.627	
San Francisco	34	22	.607	
Baltimore	16	11	.593	
Green Bay	36	25	.590	
Pittsburgh	36	27	.571	
Las Vegas	25	20	.556	
Denver	23	19	.548	

# MOST POSTSEASON WINS ALL-TIME

Team	Wins
New England Patriots	37
Green Bay Packers	36
Pittsburgh Steelers	36
Dallas Cowboys	
San Francisco 49ers	34
Los Angeles Rams	26

# **PATRIOTS IN THE PLAYOFFS**

The Patriots have qualified for the playoffs 28 times in their 62-year history. Twenty-two of those playoff berths have come in the 28 seasons since Robert Kraft purchased the team in 1994, a dramatic contrast to the six total playoff berths the team earned in its first 34 years of existence. The Patriots have won 22 division crowns - 19 since Robert Kraft's purchase in 1994 and 17 in the last 21 seasons.

# PATRIOTS PLAYOFF SEASONS (28)

				00110 (20)
Year	How Qualified	Seed	Rec.	Result
2021	Wild Card	6	0-1	Wild Card Round
2019	Division Champions	3	0-1	Wild Card Round
2018	Division Champions	2	3-0	Super Bowl Champions
2017	Division Champions	1	2-1	AFC Champions
2016	Division Champions	1	3-0	Super Bowl Champions
2015	Division Champions	2	1-1	AFC Championship Game
2014	Division Champions	1	3-0	Super Bowl Champions
2013	Division Champions	2	1-1	AFC Championship Game
2012	Division Champions	2	1-1	AFC Championship Game
2011	Division Champions	1	2-1	AFC Champions
2010	Division Champions	1	0-1	AFC Divisional Round
2009	Division Champions	3	0-1	Wild Card Round
2007	Division Champions	1	2-1	AFC Champions
2006	Division Champions	4	2-1	AFC Championship Game
2005	Division Champions	4	1-1	AFC Divisional Round
2004	Division Champions	2	3-0	Super Bowl Champions
2003	Division Champions	1	3-0	Super Bowl Champions
2001	Division Champions	2	3-0	Super Bowl Champions
1998	Wild Card	6	0-1	Wild Card Round
1997	Division Champions	3	1-1	AFC Divisional Round
1996	Division Champions	2	2-1	AFC Champions
1994	Wild Card	5	0-1	Wild Card Round
1986	Division Champions	3	0-1	AFC Divisional Round
1985	Wild Card	5	3-1	AFC Champions
1982*	16-Team Format	7	0-1	First Round
1978	Division Champions	2	0-1	AFC Divisional Round
1976	Wild Card	4	0-1	AFC Divisional Round
1963	Division Champions		1-1	AFL Championship Game

#### \*-Strike Year | Bold indicates Kraft era

37-22 Record

# PLAYOFF BERTHS UNDER KRAFT

New England has qualified for the playoffs 28 times in the team's 62-year history. The Patriots have earned 22 of those playoff berths in the 28 seasons since Rob-

ert Kraft purchased the team in 1994. New England has won 22 division crowns overall (21 AFC East crowns) and has qualified as a Wild Card team on five occasions (1976, '85, '94, '98 and 2021). The Patriots also qualified for the playoffs in 1982 as part of a 16-team tournament following a players' strike.



# **ANNUAL ACHIEVEMENT**

The Patriots are also the only team to win more than half of their games in 19 straight seasons since the 1970 AFL-NFL merger, more than the 49ers (16 straight from 1983-98) and the Cowboys (16 straight from 1970-85).

The Patriots have now won nine or more games in 24 of the 28 seasons Robert Kraft has owned the team.

#### MOST CONSECUTIVE WINNING SEASONS (SINCE 1970 NFL MERGER)

Team	Years	Winning Seasons
New England	2001-19	
San Francisco	1983-98	16
Dallas	1970-85	16
Oakland	1970-80	11

#### MOST CONSECUTIVE WINNING SEASONS ALL-TIME

Team	Years	Winning Seasons
Dallas		
New England	2001-19	
San Francisco	1983-98	
Oakland		
Chicago	1930-44	15
Green Bay	1934-47	14
Cleveland		

# **CONTINUED ADVANCEMENT**

#### TEAMS TO WIN AT LEAST ONE PLAYOFF GAME IN CONSECUTIVE SEASONS

	00110200		
Team	Years	Consec. Seasons	Wins
New England	2011-18	8	16
Dallas	1991-96	6	12
Seattle	2012-16	5	8
New England	2003-07	5	11
Baltimore	2008-12	5	9
Philadelphia	2000-04	5	7
Green Bay	1993-97	5	9
Oakland	1973-77	5	7

# **AFC EAST CHAMPIONS**

The New England Patriots claimed the AFC East Division title for the 11th consecutive season and for the 19th time under Robert Kraft in 2019. New England joined the Atlanta Braves as the only franchises from the NFL, NBA, MLB or NHL to win at least 10 straight division titles. Atlanta won 14 consecutive division championships from 1991-2005.

#### **DIVISION CHAMPIONSHIPS SINCE 1994**

New England	19
Green Bay	15
Pittsburgh	14
Indianapolis	10

# **PATRIOTS** PLAYOFF NOTES

# **PLAYOFF TRENDS SINCE 1970**

#### PATRIOTS PLAYOFF TRENDS (SINCE 1970 NFL MERGER)

All-Time (36-21)	Record
vs. AFC	30-16
vs. NFC	6-5
Home	23-5
Away	7-11
Neutral	6-5
Leading at Halftime	
Trailing at Halftime	6-15
Tied at Halftime	3-2
Leading After 3 Quarters	26-4
Tied After 3 Quarters	4-0
Trailing After 3 Quarters	6-17
Decided by 7 Points or Fewer	
Decided by 3 Points or Fewer	7-4
When Scoring First	
When Not Scoring First	
Positive Turnover Ratio	
Even Turnover Ratio	
Negative Turnover Ratio	
Winning or Even Penalty Ratio	
Losing Penalty Ratio	
With a 100-Yard Rusher	
Without a 100-Yard Rusher	
With a 100-Yard Receiver	
Without a 100-Yard Receiver	
When Allowing a 100-Yard Rusher	
When Not Allowing a 100-Yard Rusher	
When Allowing a 100-Yard Receiver	
When Not Allowing a 100-Yard Receiver	
With a 300-Yard Passer	
Without a 300-Yard Passer	
Allowing a 300-Yard Passer	
Not Allowing a 300-Yard Passer	

# **RECORD PLAYOFF PARTICIPATION**

The Patriots played at least one postseason game for 11 straight seasons from 2009-19, the most consecutive seasons participating in a postseason game in NFL history.

#### MOST CONSECUTIVE SEASONS PARTICIPATING IN A PLAYOFF GAME

Team	Consec. Seasons (Yrs)		
New England	11 (2009-19)		
Dallas			
Indianapolis			
Dallas	8 (1966-73)		
Green Bay	8 (2009-16)		
L.A. Rams			
Pittsburgh	8 (1972-79)		
San Francisco	8 (1983-90)		

# **MOST PLAYOFF WINS IN A DECADE**

The Patriots won 16 playoff games in the 2010's, a new record for the most playoff victories by any NFL team in a decade.

### MOST PLAYOFF VICTORIES IN A DECADE

<i>Team</i> New England	Decade 2010s	Playoff Wins 16	<b>Championships</b> 2014, 16, 18
New England	2000s	14	2001, 03, 04
Dallas	1970s	14	1971, 77
Pittsburgh	1970s	14	1974-75, 1978-79
San Francisco	1980s	13	1981, 84, 1988-89
Dallas	1990s	12	1992-93, 95
Washington	1980s	11	1982, 87
Buffalo	1990s	10	
Philadelphia	2000s	10	-
Pittsburgh	2000s	10	2005, 08

# SUSTAINED PLAYOFF SUCCESS

The Patriots won 12 playoff games from 2014-18, the NFL's highest playoff victory total over a five-season span.

### MOST PLAYOFF VICTORIES IN A FIVE-YEAR SPAN

Team	5-Year Span	<b>Playoff Wins</b>	SB Wins
New England	2014-18	12	3
New England	2003-07	11	2
Dallas	1991-95	11	3
Dallas	1992-96	11	3
New England	2013-17	10	2
New England	2001-05	10	3
Pittsburgh	1974-78	10	3
Pittsburgh	1975-79	10	3

#### PATS REACH 50 PLAYOFF GAMES

The Patriots are one of six NFL teams with 50 or more postseason games played in their franchise's history.

# MOST POSTSEASON GAMES PLAYED

Team	Games Played
Dallas	64
Pittsburgh	63
Green Bay	61
New England	59
nen Englana	
San Francisco	
-	
San Francisco	56 52

# PATRIOTS AT HOME IN THE PLAYOFFS

The Patriots are 23-5 (.821) at home in the playoffs in their history. Twenty-seven of the franchise's 28 home playoff games have taken place since Robert Kraft purchased the team in 1994. After Kraft bought the team, the Patriots won 11 consecutive home playoff games before experiencing a home loss.

#### PATRIOTS AT HOME IN THE PLAYOFFS (23-5)

PAII		N THE PLATU	<b>TLD</b>	(23-3)
Date	Round	Opponent	W/L	Score
01/04/20	AFC Wild Card	Tennessee	L	13-20
01/13/19	AFC Divisional	L.A. Chargers	W	41-28
01/21/18	AFC Championship	Jacksonville	W	24-20
01/13/18	AFC Divisional	Tennessee	W	35-14
01/22/17	AFC Championship	Pittsburgh	W	36-17
01/14/17	AFC Divisional	Houston	W	34-16
01/16/16	AFC Divisional	Kansas City	W	27-20
01/18/15	AFC Championship	Indianapolis	W	45-7
01/10/15	AFC Divisional	Baltimore	W	35-31
01/11/14	AFC Divisional	Indianapolis	W	43-22
01/20/13	AFC Championship	Baltimore	L	13-28
01/13/13	AFC Divisional	Houston	W	41-28
01/22/12	AFC Championship	Baltimore	W	23-20
01/14/12	AFC Divisional	Denver	W	45-10
01/16/11	AFC Divisional	N.Y. Jets	L	21-28
01/10/10	AFC Wild Card	Baltimore	L	14-33
01/20/08	AFC Championship	San Diego	W	21-12
01/12/08	AFC Divisional	Jacksonville	W	31-20
01/07/07	AFC Wild Card	N.Y. Jets	W	37-16
01/07/06	AFC Wild Card	Jacksonville	W	28-3
01/16/05	AFC Divisional	Indianapolis	W	20-3
01/18/04	AFC Championship	Indianapolis	W	24-14
01/10/04	AFC Divisional	Tennessee	W	17-14
01/19/02	AFC Divisional	Oakland	W	16-13 (OT)
12/28/97	AFC Wild Card	Miami	W	17-3
01/12/97	AFC Championship	Jacksonville	W	20-6
01/05/97	AFC Divisional	Pittsburgh	W	28-3
12/31/78	AFC Divisional	Houston	L	14-31



### **CONSECUTIVE SEASONS AT .500**

The Patriots have 35 seasons in which the team has finished above .500 since the 1970 merger. New England also led the NFL with 19 consecutive winning seasons (2001-19).

#### MOST CONSECUTIVE SEASONS AT .500 OR BETTER

Team	Seasons	<b>Consecutive Seasons</b>
Dallas	1965-85	21
New England	2001-19	
Pittsburgh	2004-21	
0		17

#### **STRONG IN THE SECOND HALF**

Since 2001, the Patriots have done a remarkable job of finishing the season strong, compiling an NFL-best 120-42 (.741) record in games on or after Thanksgiving.

#### PATRIOTS BEFORE AND AFTER THANKSGIVING SINCE 2001

Des There is a second		•
	• •	Overall
5-5 (.500)	9-0 (1.000)	14-5*
6-5 (.545)	3-2 (.600)^	9-7
9-2 (.818)	8-0 (1.000)	17-2*
9-1 (.900)	8-1 (.889)	17-2*
6-4 (.600)	5-3 (.625)	11-7*
7-3 (.700)	7-2 (.778)	14-5*
10-0 (1.000)	8-1 (.889)	18-1*
7-4 (.636)	4-1 (.800)	11-5
7-3 (.700)	3-4 (.429)	10-7*
8-2 (.800)	6-1 (.857)^	14-3*
7-3 (.700)	8-1 (.889)	15-4*
7-3 (.700)	6-2 (.750)^	13-5*
8-3 (.727)	5-2 (.714)	13-5*
9-2 (.818)	6-2 (.750)	15-4*
10-0 (1.000)	3-5 (.375)	13-5*
8-2 (.800)	9-0 (1.000)	17-2*
8-2 (.800)	7-2 (.778)	15-4*
7-3 (.700)	7-2 (.778)	14-5*
10-1 (.909)	2-4 (.333)	12-5*
4-6 (.400)	3-3 (.500)	7-9
7-4 (.636)	3-4 (.429)	10-8
159-58 (.733)	120-42 (.741)	279-100
	9-2 (.818) 9-1 (.900) 6-4 (.600) 7-3 (.700) 10-0 (1.000) 7-4 (.636) 7-3 (.700) 8-2 (.800) 7-3 (.700) 8-3 (.727) 9-2 (.818) 10-0 (1.000) 8-2 (.800) 8-2 (.800) 7-3 (.700) 10-1 (.909) 4-6 (.400) 7-4 (.636)	$5-5$ (.500) $9-0$ (1.000) $6-5$ (.545) $3-2$ (.600)^ $9-2$ (.818) $8-0$ (1.000) $9-1$ (.900) $8-1$ (.889) $6-4$ (.600) $5-3$ (.625) $7-3$ (.700) $7-2$ (.778) $10-0$ (1.000) $8-1$ (.889) $7-4$ (.636) $4-1$ (.800) $7-3$ (.700) $3-4$ (.429) $8-2$ (.800) $6-1$ (.857)^ $7-3$ (.700) $8-1$ (.889) $7-3$ (.700) $8-1$ (.889) $7-3$ (.700) $8-1$ (.889) $7-3$ (.700) $8-1$ (.889) $7-3$ (.700) $6-2$ (.750)^ $8-3$ (.727) $5-2$ (.714) $9-2$ (.818) $6-2$ (.750) $10-0$ (1.000) $3-5$ (.375) $8-2$ (.800) $9-0$ (1.000) $8-2$ (.800) $7-2$ (.778) $7-3$ (.700) $7-2$ (.778) $10-1$ (.909) $2-4$ (.333) $4-6$ (.400) $3-3$ (.500) $7-4$ (.636) $3-4$ (.429)

\*-Includes playoffs ^Includes games played on Thanksgiving

#### BEST RECORDS ON OR AFTER THANKSGIVING SINCE 2001 (INCLUDING PLAYOFES)

NCE 2001 (INCLUDING PLAYOFFS)					
Team	W	L	T	Pct.	
New England	120	42	0	.741	
Green Bay	96	54	0	.640	
Pittsburgh	95	54	0	.638	
Philadelphia	87	60	0	.592	
Baltimore	84	60	0	.583	

#### **FORCING THE ISSUE**

The Patriots lead the NFL with a plus-235 turnover margin since 1994.

#### **NFL TURNOVER MARGIN SINCE 1994**

New	England	+235
Kansa	as City	+161
Gree	n Bay	+126

#### SHARP AT GILLETTE

The Patriots not only have the second-best home record at their home stadium in the NFL since 1970, but the club also owns three 20-plus home win streaks in Gillette Stadium history: a 20-game regular season win streak from 2008-11 and two 21-game win streaks that includes the playoffs.



#### HIGHEST HOME WINNING PERCENTAGE SINCE 1970 (MINIMUM 25 GAMES)

Team	Stadium	W-L-T	Win Pct.
Miami	Orange Bowl	101-22-1	.819
New England	Gillette Stadium	133-33-0	.801
Minnesota	Metropolitan Stadium	64-23-1	.733
Pittsburgh	Acrisure Stadium	123-48-2	.716
Pittsburgh	Three Rivers Stadium	169-67-0	.716
Denver	Mile High Stadium	167-66-4	.715
Baltimore	MT&T Bank Stadium	139-59-0	.702
Seattle	Lumen Field	112-52-0	.683

#### LONGEST HOME WINNING STREAK/PATRIOTS HISTORY (REGULAR SEASON ONLY)

Streak	First Win	Last Win
20	Dec. 21, 2008	Oct. 16, 2011
18	Oct. 22, 2017	Nov. 24, 2019
18	Dec. 29, 2002	Sept. 8, 2005
16	Dec. 30, 2012	Dec. 28, 2014
12	Nov. 26, 2006	Sept. 7, 2008
10	Sept. 18, 1976	Oct. 30, 1977

#### LONGEST HOME WINNING STREAK/NFL HISTORY (REGULAR SEASON)

Streak	Team
27	Miami (1971-74)
25	Green Bay (1995-98)
24	Denver (1996-98)
20	New England (2008-11)
20	Green Bay (1928-32)

#### LONGEST HOME WINNING STREAK/PATRIOTS HISTORY (REGULAR SEASON AND POSTSEASON)

	First Win	Last Win
21	Oct. 22, 2017	Nov. 24, 2019
21	Dec. 29, 2002	Sept. 8, 2005

#### LONGEST HOME WINNING STREAK/NFL HISTORY (REGULAR SEASON AND POSTSEASON)

LAR SE	ASON AND POSTSEAS
Streak	Team
31	Miami (1971-74)
29	Green Bay (1995-98)
21	New England (2017-19)
21	New England (2002-05)
20	Green Bay (1929-32)

# **TOP OFFENSE**

The Patriots finished in the top-10 in offense for seven straight seasons (2007-13), third behind the San Francisco 49ers with 15 (1982-96) and the 11 straight by New Orleans (2006-16).



#### **TOP-10 OFFENSE**

Since the 1970 merger, the Patriots offense has finished with a top-10 ranking 23 times, including 13 times under Bill Belichick.

#### **TOP-10 OFFENSE UNDER BILL BELICHICK**

	ENGE ONDER	
Year	Rank	Yards per Game
2018	5	
2017		
2016	4	
2015	6	
2013	7	
2012		
2011		
2010		
2009		
2008	5	
2007		411.3
2005	7	
2004	7	411.3

#### **BEND DON'T BREAK**

The Patriots finished first in the NFL in total defense for the first time in team history in 2019 and first in points allowed for the third time in team history.

PATRIOTS DI	EFENSIVE RANKIN	GS SINCE 2000
Year	Avg. Points Allowed	Avg. Yds Allowed
2022	16.9.(2)	
2021		
2020		
2019		
2018		
2017		
2016		
2015		
2014	19.5 (8)	
2013	21.1 (10)	
2012	20.7 (9t)	373.3 (25)
2011		
2010	19.6 (8)	
2009	17.8 (5)	
2008	19.3 (8)	
2007	17.1 (4)	
2006	14.8 (2)	294.4 (6)
2005	21.1 (17)	
2004	16.3 (2t)	
2003		
	17.0 (6)	
2000		

# IN A RUSH FOR THE END ZONE

Since 2003, the Patriots are the only teams to average at least one rushing touchdown per game. The Patriots have 348 rushing touchdowns in 315 games.

#### MOST RUSHING TOUCHDOWNS SINCE 2003 (REGULAR SEASON ONLY) Team Rush TDs since 2003

#### **HISTORIC SCORING CLIP**

The Patriots had a historic scoring output over a three-game span in October and November 2014. New England tied a team record by scoring 40 or more points in three consecutive games from Oct. 26 to Nov. 16. The Patriots also scored 40 or more in three straight games in 2007. The Patriots have scored 40 or more points 71 times in team history, including 44 times since Bill Belichick became head coach in 2000, and 28 times since 2010.

#### MOST CONSECUTIVE GAMES WITH 40+ POINTS IN PATRIOTS HISTORY

Year	Game 1	Game 2	Game 3
2014	10/26/14 (51-23 v. CHI)	11/02/14 (43-21 v. DEN)	11/16/14 (42-20 @ IND)
2007	10/14/07 (48-27 @ DAL)	10/21/07 (49-28 @ MIA)	10/28/07 (52-7 v. WAS)
1962	09/21/62 (41-16 v. DEN)	10/06/62 (43-14 @ NYT)	
2002	09/15/02 (44-7 @ NYJ)	09/22/02 (41-38 v. KC)	
2008	12/14/08 (49-26 @ OAK)	12/21/08 (47-7 v. ARZ)	
2010	11/25/10 (45-24 @ DET)	12/06/10 (45-3 v. NYJ)	
2012	11/18/12 (59-24 v. IND)	11/22/12 (49-19 @ NYJ)	
2015	09/20/15 (40-32 @ BUF)	09/27/15 (51-17 vs. JACK)	
	2007 1962 2002 2008 2010 2012	2014         10/26/14 (51-23 v. CHI)           2007         10/14/07 (48-27 @ DAL)           1962         09/21/62 (41-16 v. DEN)           2002         09/15/02 (44-7 @ NYJ)           2008         12/14/08 (49-26 @ OAK)           2010         11/25/10 (45-24 @ DET)           2012         11/18/12 (59-24 v. IND)	2014         10/26/14 (51-23 v. CHI)         11/02/14 (43-21 v. DEN)           2007         10/14/07 (48-27 @ DAL)         10/21/07 (49-28 @ MIA)           1962         09/21/62 (41-16 v. DEN)         10/06/62 (43-14 @ NYT)           2002         09/15/02 (44-7 @ NYJ)         09/22/02 (41-38 v. KC)           2008         12/14/08 (49-26 @ OAK)         12/21/08 (47-7 v. ARZ)           2010         11/25/10 (45-24 @ DET)         12/06/10 (45-3 v. NYJ)           2012         11/18/12 (59-24 v. IND)         11/22/12 (49-19 @ NYJ)

# SCORING FLURRY

The Patriots scored three touchdowns in a 57-second span during the final two minutes of the first half against Chicago on Oct. 26, 2014, turning a 17-7 lead into a 38-7 cushion. It was the fastest three-touchdown flurry in the NFL since the Patriots had three touchdowns in 52 seconds against the New York Jets on Nov. 22, 2012. The Patriots are one of three teams to score three touchdowns in under a minute since the 1970 merger, and are the only team to have achieved the feat twice.

#### NFL TEAMS TO SCORE THREE TDS IN LESS THAN ONE MINUTE

Team	Opponent	Date
New England	Chicago	10/26/14
New England	N.Y. Jets	11/22/12
Seattle	Minnesota	09/29/02
Atlanta	Carolina	10/04/98

#### COMEBACKS FOR THE AGES

The Patriots have staged two historic come-from-behind victories over the past several seasons:

Bill Belichick coached the Patriots back from a 25-point deficit to win Super Bowl LI. A comeback of that magnitude is extremely rare. There had been 2,656 games in which a team led by 25 points or more in NFL history, including the postseason. Teams leading by 25 had recorded 2,647 wins, seven losses and two ties, a winning percentage of .997.

New England came back from a 24-point deficit to defeat the Broncos, 34-31, in overtime in a Sunday Night Football matchup on Nov. 24, 2013, marking the largest regular season comeback win in team history, after trailing 24-0 at halftime.

New England's previous best comeback win was from a 23-0 deficit to win, 38-23, vs. Seattle (09/16/84). The Patriots also came back from 22 points down to win at the New York Giants, 23-22 (12/21/96). The Patriots have come from 21 points down to win four times, most recently vs. Buffalo (01/01/12).

# **PATRIOTS** FOOTBALL NETWORK

The Patriots Football Network (PFN) is the full portfolio of media offerings from the six-time Super Bowl Champion New England Patriots. PFN provides Patriots content produced both in-house and with media partners spanning print, television, radio and the Internet.

# PATRIOTS ALL ACCESS

The Emmy Award-winning "Patriots All-Access" airs weekly throughout the season on WBZ-TV Channel 4 in Boston and regional affiliates throughout New England. "Patriots All-Access" features exclusive behind-the-scenes access and in-depth weekly features on Patriots players and personnel. Hosted by WBZ's Steve Burton, the show features weekly sit-downs with Bill Belichick, including the popular "Belestrator" segment where the coach breaks down upcoming opponents with Scott Zolak. T "Patriots All-Access" airs Fridays from 7-8 p.m. on WBZ-TV and Sunday from 9-10 a.m. on myTV38 in Boston. Check local listings for airtime.

# PATRIOTS THIS WEEK

Insider information. Passionate debate. Timely analysis. That's what "Patriots This Week" delivers. The show is hosted by Bob Socci and features former Patriots QB Scott Zolak and Levin Reid for this fast-paced, half-hour of football talk. The show airs on Friday at 8:00 p.m. on TV-38.

#### PATRIOTS.COM

#### **NEWS**

Patriots.com features daily updates and exclusive content offering everything from breaking news to player features and the popular "Unfiltered Mailbag" postings.

#### VIDEO

The Patriots offer video ready for any device with a screen. Live video includes every Bill Belichick and Mac Jones press conference, the Dunkin Pregame Show and the Postgame Show presented by Cyberseason, along with other events such as special episodes of Patriots All Access and the Patriots Hall of Fame induction ceremony. On demand video ranges from daily news updates, special features, player interviews, game highlights and Patriots Cheerleaders. Video offerings also include exclusive content such as postgame locker room celebrations and the "Belichick Breakdown" where Coach gives his unique insight into opponents and plays.

#### AUDIO

Live, original radio shows and on demand podcasts produced from the studios at Gillette Stadium are available on Patriots.com, the Patriots app, iTunes, Spotify and other podcast platforms. The line-up includes "Patriots Unfiltered." the team's flagship show featuring the content producers from Patriots.com and "Patriots Playbook" with John Rooke. New for 2022: Find Patriots radio programming on SiriusXM's Patriots channel! Also, Patriots Senior Editor, Paul Perillo and Executive Producer Matt Smith, team up to host "Pats From the Past,", sitting down for extended conversations with former Patriots. Perillo and Smith's combined 40 years of experience with the team makes for great interviews with fan favorites over the decades. Additional audio content includes video conferences and conference calls, player interviews, Training Camp-cast, Patriots Prospect Reports and special live NFL Draft shows. Patriots audio ... anytime, anywhere. Check Patriots.com for in-season and offseason schedules.

#### PHOTOS

The Patriots in-house photographers produce the largest selection of Patriots game action and behind-the-scenes photos in the world. Hundreds of player and cheerleader galleries will keep you clicking!

#### PATRIOTS SOCIAL MEDIA

The Patriots social media accounts bring the fans closer to the team with unmatched behind-the-scenes access. From press releases and roster transactions to action photos and exclusive videos. Patriots social media is a must follow for all Patriots fans. The Patriots are active on multiple platforms, providing on-field statistics and milestones, offthe-field lifestyle content as well as information, news and updates. Follow the team's official accounts: Facebook (NewEnglandPatriots), Twitter (@patriots), Instagram (@patriots), Snapchat ('patriots'), You-Tube (patriots), TikTok (@patriots) and Pinterest (patriots).

# PATRIOTS MONDAY ON WEEI

WEEI Sports Radio broadcasts Patriots Monday each week, offering fans unique insight and analysis from Bill Belichick and Patriots players. WEEI will broadcast Patriots Monday each Monday, kicking off with The Greg Hill Morning Show at 6 a.m., followed by Andy Gresh and Rich Keefe at 10 a.m. and Lou Merloni, Christian Fauria and Meghan Ottolini from 2 to 6 p.m.

# PATRIOTS FRIDAY ON WEEI

WEEI also broadcasts Patriots Friday each week, offering fans a look ahead at the weekend's game, match ups and rivalries. Various Patriots players will be featured on air. WEEI will broadcast Patriots Fridays each week throughout the season with.

# 98.5 THE SPORTS HUB PATRIOTS RADIO NETWORK



FLAGSHIP STATION OF THE NEW ENGLAND PATRIOTS

98.5 The Sports Hub is the Patriots flagship station, broadcasting every Patriots game across its radio network and featuring broadcasting duo Bob Socci and Scott Zolak. Three hours prior to kickoff, during halftime and after the game, Marc Bertrand and Chris Gasper will be serving up all the timely news and notes, while Jim Murray will join Joe Murray for the postgame news, including live sound from the postgame press conferences.

#### **FLAGSHIP STATION**

WBZ-FM	Boston	98.5 FM
MASSAC	HUSETTS	
WBZ-FM	Boston	98.5 FM
WAQY	Springfield	102.1 FM
WBEC	Pittsfield	1420 AM
WPKZ	Fitchburg 1280	AM/105.3 FM
WNAW	North Adams	1230 AM
WBSM	New Bedford	1420 AM
WPVQ	Greenfield	95.3 FM
WSAR	Fall River	1480 AM
WXTK	Hyannis	95.1 FM
WMRC	Milford 103.1 F	M/1490 AM
WTAG	Worcester 94.9	FM/580 AM

#### MAINE

WBLM	Portland	102.9 FM
WEBB	Augusta	98.5 FM
WWMJ	Bangor	92.9 FM
WOZI	Presque Isle	101.9 FM

#### CONNECTICUT

WTIC	Hartford	1080 AM
WINY	Putnam	1350 AM
WGCH	Greenwich149	90AM/105.5FM

NEW	ΗΔΜ	PSH	RE

FM
FM
FM/
AM

#### VERMONT

WCPV	Burlington	101.3 FM
WDEV	Waterbury550	AM/96.1 FM
WDVT	Rutland	94.5 FM
WINQ	Brattleboro	1490 AM

#### **RHODE ISLAND**

WPRO	Providence	630, 790 AM
WPRO	Providence	99.7 FM

#### **NEW YORK**

WHTK	Rochester	1280 AM
------	-----------	---------

WINNINGEST MEN'S PRO SPORTS TEAMS SINCE 1994

#### PATRIOTS ARE WINNINGEST MEN'S PRO SPORTS FRANCHISE SINCE 1994

Since the 1994 season, the Patriots have won 68.4 percent of their regular season games (314-145), which is the highest winning percentage in men's major American professional sports over that period. Since 1994, there have been 148 franchises that have fielded teams in the five major American sports leagues (NFL, MLB, NBA, NHL and MLS) and completed more than two full seasons of competition. On the women's side the Toronto Six (25-5-1) and the Boston Pride (87-27-9) of the PHF hold the two highest winning percentages of all women's professional sports teams.

#### HIGHEST WINNING PERCENTAGE IN MEN'S MAJOR AMERICAN PROFESSIONAL SPORTS, 1994-PRESENT

(Regular Season – Includes National Football League, Major League Baseball, National Basketball Association, National Hockey League and Major League Soccer)

#### Records updated through games completed on November 20, 2022

Rk	Records since 1994		w	L	T/OTL	PCT.
1	New England Patriots	NFL	314	145	0	0.684
2	San Antonio Spurs	NBA	1475	771	0	0.657
3	Green Bay Packers	NFL	292	166	2	0.637
5	Vegas Golden Knights	NHL	230	129	33	0.629
4	Pittsburgh Steelers	NFL	286	170	3	0.626
6	Los Angeles FC	MLS	79	43	36	0.614
7	Detroit Red Wings	NHL	1135	694	298	0.604
8	New York Yankees	MLB	2659	1866	0	0.588
9	Utah Jazz	NBA	1321	931	0	0.587
10	Boston Bruins	NHL	1098	731	304	0.586
11	Dallas Stars	NHL	1102	747	283	0.583
12	Colorado Avalanche/Quebec Nordiques	NHL	1119	768	257	0.582
13	St. Louis Blues	NHL	1100	752	287	0.581
14	Pittsburgh Penguins	NHL	1112	768	252	0.581
15	Indianapolis Colts	NFL	266	193	1	0.579
16	Seattle Sounders FC	MLS	211	141	104	0.577
17	Washington Capitals	NHL	1090	765	273	0.576
18	Philadelphia Flyers	NHL	1044	751	317	0.569
19	Los Angeles Lakers	NBA	1274	968	0	0.568
20	New Jersey Devils	NHL	1064	776	285	0.568
21	New York City FC	MLS	117	82	62	0.567
22	Miami Heat	NBA	1276	978	0	0.566
23	Nashville FC	MLS	33	21	37	0.566
24	Kansas City Chiefs	NFL	259	199	0	0.566
25	Baltimore Ravens	NFL	240	186	1	0.563
26	Denver Broncos	NFL	257	202	0	0.560
27	Nashville Predators	NHL	905	687	233	0.560
28	Atlanta Braves	MLB	2523	2003	0	0.557
29	San Jose Sharks	NHL	1047	804	281	0.557
30	Minnesota Wild	NHL	822	633	218	0.556
31	Oklahoma City/Seattle Thunder	NBA	1248	996	0	0.556
32	Los Angeles Dodgers	MLB	2515	2015	0	0.555
33	Philadelphia Eagles	NFL	253	203	2	0.555
34	Seattle Seahawks	NFL	253	205	1	0.552
35	Dallas Mavericks	NBA	1250	1015	0	0.552
36	Houston Rockets	NBA	1236	1009	0	0.551
37	Atlanta United FC	MLS	83	64	46	0.549
38	Dallas Cowboys	NFL	251	208	0	0.547
39	Los Angeles Galaxy	MLS	377	297	180	0.547
40	Boston Red Sox	MLB	2473	2055	0	0.546
41	Indiana Pacers	NBA	1224	1019	0	0.546
42	Toronto Maple Leafs	NHL	1023	836	275	0.544
43	New York Rangers	NHL	1039	851	257	0.544
44	Minnesota Vikings	NFL	249	208	14	0.544
45	St. Louis Cardinals	MLB	2459	2066	0	0.543
46	Vancouver Canucks	NHL	1000	835	283	0.539
46	Portland Trail Blazers	NBA	1207	1039	0	0.537
47	Montreal Canadiens	NHL	985	829	287	0.537
48	Anaheim Ducks	NHL	993	836	297	0.537
49	Phoenix Suns	NBA	1206	1052	0	0.534

**NOTES:** This analysis uses NFL rules when calculating winning percentage, counting ties as a half-win and a half-loss. For NHL teams, overtime losses (OTL) and ties from 2001-2004 (the NHL abolished ties in 2005-2006 and instituted a shootout system) are counted as ties when calculating winning percentage.

#### HIGHEST WINNING PERCENTAGE AMONG BOSTON-AREA MAJOR PROFESSIONAL SPORTS TEAMS, 1994-PRESENT

(Rankings listed below are each team's overall ranking among the 148 men's major American pro sports teams that have completed more than two full seasons of competition)

#### Records updated through games completed on November 20, 2022

Rank	Team	Lg.	w	L	T/OTL	Pct.
1	New England Patriots	NFL	314	145	0	0.684
10	Boston Bruins	NHL	1098	731	304	0.586
40	Boston Red Sox	MLB	2473	2055	0	0.546
59	Boston Celtics	NBA	1186	1081	0	0.523
96	New England Revolution	MLS	324	344	188	0.488