



# NEW ENGLAND PATRIOTS GAME RELEASE





NEW ENGLAND PATRIOTS AT NEW YORK JETS
REGULAR SEASON WEEK 8





# **TABLE OF CONTENTS**

| T  | EAM INFORMATION                |    |
|----|--------------------------------|----|
|    | Game Summary                   | 3  |
|    | Broadcast Information          | 3  |
|    | 2022 Schedule Results          | 3  |
|    | 2022 AFC East Standings        | 3  |
|    | 2022 Regular Season Statistics | 4  |
|    | Rosters & Depth Chart          | 8  |
|    | Matchup Notes                  | 14 |
|    | What To Look For This Week     | 17 |
|    | Week 7 Recap                   | 20 |
|    | Projected Contributors         | 21 |
| /N | NDIVIDUAL AND TEAM NOTES       |    |
|    | Robert Kraft                   | 24 |
|    | Patriots Team Notes            | 29 |
|    | Home Dominance                 | 36 |
|    | Inside the Numbers             | 37 |
|    | Bill Belichick                 | 38 |
|    | Patriots Offensive Notes       | 42 |
|    | Patriots Defensive Notes       | 48 |
|    | Special Teams Notes            | 52 |
|    | Patriots Playoff Notes         |    |
|    | Patriots Reference Notes       | 60 |



### NEW ENGLAND PATRIOTS

# GAMERELEASE

### **REGULAR SEASON WEEK 8**





### **MEDIA SCHEDULE**

### **ALL TIMES ARE APPROXIMATE**

### WEDNESDAY, OCTOBER 26

12:00 p.m.12:40 p.m.4:00 p.m.Bill Belichick press conference Media access at practice2-3 players in media room Open locker room

### **THURSDAY, OCTOBER 27**

**12:40 p.m.** Media access at practice 4:00 p.m. 
4:00 p.m. 
Open locker room

### FRIDAY, OCTOBER 28

10:45 a.m.
12:15 p.m.
2:00 p.m.
Bill Belichick press conference Media access at practice
2-3 players in media room Open locker room

### **SATURDAY, OCTOBER 29**

No Media Availability

### **SUNDAY, OCTOBER 30**

Patriots at Jets - 1:00 p.m. ET

### **2022 PATRIOTS SCHEDULE**

| REGUL | AD CE | ASON | /2-A\ |  |
|-------|-------|------|-------|--|
| REGUL | AK JE | ASUN | (3-4) |  |

| Sun., Sept. 11      | at | Miami        | 7-20           | L           |
|---------------------|----|--------------|----------------|-------------|
| Sun., Sept. 18      | at | Pittsburgh   | 17-14          | W           |
| Sun., Sept. 25      |    | Baltimore    | 26-37          | L           |
| Sun., Oct. 2        | at | Green Bay    | 24-27 (OT)     | L           |
| Sun., Oct. 9        |    | Detroit      | 29-0           | W           |
| Sun., Oct. 16       | at | Cleveland    | 38-15          | W           |
| Mon., Oct. 24       |    | Chicago      | 14-33          | L           |
| Sun., Oct. 30       | at | N.Y. Jets    | 1:00 p.m.      | CBS         |
| Sun., Nov. 6        |    | Indianapolis | 1:00 p.m.      | CBS         |
| Sun., Nov. 13       |    | BYE WEEK     |                |             |
| Sun., Nov. 20       |    | N.Y. Jets    | 1:00 p.m.      | CBS         |
| Thurs., Nov. 24     | at | Minnesota    | 8:20 p.m.      | NBC         |
| Thurs., Dec. 1      |    | Buffalo      | 8:15 p.m. Prir | ne Video    |
| Mon., Dec. 12       | at | Arizona      | 8:15 p.m.      | <b>ESPN</b> |
| Sun., Dec. 18       | at | Las Vegas    | 8:20 p.m.      | NBC         |
| Sat., Dec. 24       |    | Cincinnati   | 1:00 p.m.      | CBS         |
| Sun., Jan. 1        |    | Miami        | 1:00 p.m.      | CBS         |
| Sat./Sun., Jan. 7/8 | at | Buffalo      | TBD            | TBD         |
|                     |    |              |                |             |

 $<sup>{}^*</sup>$ Kickoff times for all Sunday games after Week 5 are subject to flex scheduling

### **2022 AFC EAST FINAL STANDINGS**

| TEAM               | W | L | T | PCT. | PF  | PA  |
|--------------------|---|---|---|------|-----|-----|
| Buffalo Bills      | 5 | 1 | 0 | .833 | 176 | 81  |
| New York Jets      | 5 | 2 | 0 | .714 | 159 | 137 |
| Miami Dolphins     | 4 | 3 | 0 | .571 | 147 | 165 |
| <b>NEW ENGLAND</b> | 3 | 4 | 0 | .429 | 155 | 146 |

### **GAME SUMMARY**

### **NEW ENGLAND PATRIOTS (3-4) AT NEW YORK JETS (5-2)**

Sunday, October 30, 2022 • MetLife Stadium (82,500) • 1:00 p.m. ET

The New England Patriots return to division play this week when they travel to face the New York Jets. Following that game, New England will return home to face Indianapolis and then enjoy a Bye Week before playing the Jets again on Nov. 20 at Gillette Stadium. This is the second straight season in which the Patriots play a division foe in a three-game stretch that includes the Colts and a Bye Week. Last season, the Patriots played at Buffalo, had a Bye Week, traveled to Indianapolis and then returned home to face the Bills at home.

### **BROADCAST INFORMATION**

**TELEVISION:** This week's game will be broadcast by **CBS** and can be seen locally on **WBZ-TV** Channel 4. **Ian Eagle** will handle play-by-play duties with **Charles Davis** as the color analyst. **Evan Washburn** will work from the sidelines. The game will be produced by **Mark Wolff** and directed by **Suzanne Smith**.

**NATIONAL RADIO:** Monday's game will be broadcast to a national audience on **Sports USA**. **Josh Appel** will call the game with **Brandon Noble** providing analysis.

**LOCAL RADIO: 98.5** The Sports Hub is the flagship station for the Patriots Radio Network. A complete listing of the network's 33 stations can be found in this press release on page 62. Play-by-play broadcaster **Bob Socci** will call the action along with former Patriots quarterback **Scott Zolak**, who will provide color analysis. The games are produced by **Marc Cappello**.

### PATRIOTS HAVE WON 12 STRAIGHT OVER THE JETS

The Patriots have won 12 straight games over the New York Jets with six straight series sweeps (2016-21). If the Patriots win their 13th straight game against the Jets this week, they will tie the Kansas City Chiefs (13 straight wins over Denver) for the longest current streak in the NFL.

### LONGEST CURRENT NFL WINNING STREAKS

| Team                 | Opponent       | Win Streak |
|----------------------|----------------|------------|
| Kansas City Chiefs   | Denver Broncos | 13         |
| New England Patriots | New York Jets  | 12         |
| Philadelphia Fagles  | New York Jets  | 12         |

### **WEEK 8 HIGHLIGHTS**

PAGE 14: New England Patriots at New York Jets matchup notes

PAGE 17: What To Look For This WeekPAGE 20: Notes from Last WeekPAGE 42: Patriots Offensive Notes

### MEDIA CONTACTS

Stacey James, Vice President of Communications, staceyj@patriots.com, 508-326-6868

Aaron Salkin, Director of Communications, aarons@patriots.com, 508-326-6870

Stephanie Burnham, Communications Coordinator, stephanieb@patriots.com, 508-431-7773



| WON 3, LOST 4  |  |  | * RUSHING  | No. Yds Avg Long TI   |
|--|--|--|--|---|
| 09/11 L 7-20 at  | Miami  | 65,786   | Stevenson  | 98 487 5.0 49 4   |
| 09/18 W 17-14 at   | Pittsburgh   | 67,307   | D. Harris  | 60 265 4.4 16 3   |
|  | ltimore  |  | Mac Jones  | 17 61 3.6 15 1  |
| 10/02 L 24-27 OT at  |  | ,  | Thornton   | 3 16 5.3 19t 1  |
|  | troit  |  | Bourne   | 2 14 7.0 15 0   |
|  | Cleveland  |  | Meyers   | 1 7 7.0 7 0   |
|  |  |  | _  |   |
|  | icago  | 03,070   | K. Harris  | 3 5 1.7 3 0   |
|  | N.Y. Jets  |  | Strong   | 1 5 5.0 5 0   |
|  | dianapolis   |  | Zappe  | 10 0 0.0 5 0  |
| 11/20 N.Y  | 7. Jets  |  | Montgomery   | 2 -2 -1.0 0 0   |
| 11/24 at   | Minnesota  |  | TEAM   | 197 858 4.4 49 9  |
| 12/01 Buf  | ffalo  |  | OPPONENTS  | 196 957 4.9 38 4  |
| 12/12 at   | Arizona  |  | * RECEIVING  | No. Yds Avg Long TD   |
|  | Las Vegas  |  | Meyers   | 26 355 13.7 30t 2   |
|  | ncinnati   |  | Stevenson  | 25 145 5.8 20 0   |
|  |  |  |  |   |
| 01/01 Mia  |  |  | Parker   | 15 321 21.4 43 1  |
| 01/08 at   | Buffalo  |  | Agholor  | 14 225 16.1 44t 1   |
|  | N.E.   | Opp.   | Henry  | 14 168 12.0 31t 1   |
| TOTAL FIRST DOWNS  | 128  | 134  | Bourne   | 11 156 14.2 41 0  |
| Rushing  | 46   | 47   | Smith  | 10 123 12.3 53 0  |
| Passing  | 72   | 78   | D. Harris  | 9 32 3.6 11 0   |
| Penalty  | 10   | 9  | Thornton   | 7 63 9.0 21 1   |
| 3rd Down: Made/Att   |  | 44/99  | Montgomery   | 3 15 5.0 7 1  |
| 3rd Down Pct.  | 41.8   | 44.4   | Humphrey   | 2 20 10.0 11 0  |
|  |  |  |  |   |
| 4th Down: Made/Att   |  | 5/14   | Zappe  | 1 -6 -6.0 -6 0  |
| 4th Down Pct.  | 25.0   | 35.7   | TEAM   | 137 1617 11.8 53 7  |
| POSSESSION AVG.  | 29:43  | 30:17  | OPPONENTS  | 136 1581 11.6 42t 10  |
| TOTAL NET YARDS  | 2388   | 2417   | * INTERCEPTIONS  | No. Yds Avg Long TD   |
| Avg. Per Game  | 341.1  | 345.3  | Ja. Jones  | 2 40 20.0 40t 1   |
| Total Plays  | 410  | 448  | Mills  | 2 28 14.0 15 0  |
| Avg. Per Play  | 5.8  | 5.4  | Jo. Jones  | 1 15 15.0 15 0  |
| NET YARDS RUSHING  | 858  | 957  | Bryant   | 1 11 11.0 11 0  |
| Avg. Per Game  | 122.6  | 136.7  | -  | 1 0 0.0 0 0   |
| Total Rushes   | 197  |  | Dugger<br>TEAM   |   |
|  |  | 196  |  |   |
| NET YARDS PASSING  | 1530   | 1460   | OPPONENTS  | 9 104 11.6 42 0   |
| Avg. Per Game  | 218.6  | 208.6  | * PUNTING  | No. Yds Avg Net TB In Lg B  |
| Sacked/Yards Lost  | 12/87  | 21/121   | Bailey   | 26 1123 43.2 35.4 4 9 62 0  |
| Gross Yards  | 1617   | 1581   | TEAM   | 26 1123 43.2 35.4 4 9 62 0  |
| Att./Completions   | 201/137  | 231/136  | OPPONENTS  | 23 1034 45.0 37.4 1 9 69 0  |
| Completion Pct.  | 68.2   | 58.9   | * PUNT RETURNS   | Ret FC Yds Avg Long TD  |
| •  | 9  | 7  |  | 8 1 108 13.5 29 0   |
| Had Intercepted  |  |  | Mar. Jones   | 7 1 46 6.6 16 0   |
| PUNTS/AVERAGE  | 26/43.2  | 23/45.0  | Bryant   |   |
|  |  |  |  |   |
| NET PUNTING AVG.   | 26/35.4  | 23/37.4  | TEAM   | 15 2 154 10.3 29 0  |
| NET PUNTING AVG.<br>PENALTIES/YARDS  |  |  | TEAM<br>OPPONENTS  |   |
|  | 26/35.4  | 23/37.4  |  | 15 2 154 10.3 29 0  |
| PENALTIES/YARDS  | 26/35.4<br>42/329  | 23/37.4<br>31/270  | OPPONENTS * KICKOFF RETURNS  | 15 2 154 10.3 29 0<br>12 5 122 10.2 43 0  |
| PENALTIES/YARDS<br>FUMBLES/BALL LOST<br>TOUCHDOWNS   | 26/35.4<br>42/329<br>9/6<br>18   | 23/37.4<br>31/270<br>15/6<br>15  | OPPONENTS  * KICKOFF RETURNS  Mar. Jones   | 15 2 154 10.3 29 0<br>12 5 122 10.2 43 0<br>No. Yds Avg Long TD<br>13 308 23.7 37 0   |
| PENALTIES/YARDS<br>FUMBLES/BALL LOST<br>TOUCHDOWNS<br>Rushing  | 26/35.4<br>42/329<br>9/6<br>18<br>9  | 23/37.4<br>31/270<br>15/6<br>15<br>4   | OPPONENTS  * KICKOFF RETURNS  Mar. Jones Strong  | 15 2 154 10.3 29 0<br>12 5 122 10.2 43 0<br>No. Yds Avg Long TD<br>13 308 23.7 37 0<br>2 48 24.0 26 0   |
| PENALTIES/YARDS<br>FUMBLES/BALL LOST<br>TOUCHDOWNS<br>Rushing<br>Passing   | 26/35.4<br>42/329<br>9/6<br>18<br>9  | 23/37.4<br>31/270<br>15/6<br>15<br>4<br>10   | OPPONENTS  * KICKOFF RETURNS  Mar. Jones Strong Dugger   | 15 2 154 10.3 29 0 12 5 122 10.2 43 0  No. Yds Avy Long TD  13 308 23.7 37 0 2 48 24.0 26 0 1 37 37.0 37 0  |
| PENALTIES/YARDS<br>FUMBLES/BALL LOST<br>TOUCHDOWNS<br>Rushing<br>Passing<br>Returns  | 26/35.4<br>42/329<br>9/6<br>18<br>9<br>7   | 23/37.4<br>31/270<br>15/6<br>15<br>4<br>10   | OPPONENTS  * KICKOFF RETURNS  Mar. Jones Strong Dugger Montgomery  | 15 2 154 10.3 29 0 12 5 122 10.2 43 0  No. Yds Avy Long TD  13 308 23.7 37 0 2 48 24.0 26 0 1 37 37.0 37 0 1 28 28.0 28 0   |
| PENALTIES/YARDS FUMBLES/BALL LOST TOUCHDOWNS Rushing Passing Returns * SCORE BY PERIODS  | 26/35.4<br>42/329<br>9/6<br>18<br>9<br>7<br>2  | 23/37.4<br>31/270<br>15/6<br>15<br>4<br>10<br>1  | OPPONENTS  * KICKOFF RETURNS  Mar. Jones Strong Dugger Montgomery TEAM   | 15 2 154 10.3 29 0 12 5 122 10.2 43 0  No. Yds Avg Long TD  13 308 23.7 37 0 2 48 24.0 26 0 1 37 37.0 37 0 1 28 28.0 28 0 17 421 24.8 37 0  |
| PENALTIES/YARDS FUMBLES/BALL LOST TOUCHDOWNS Rushing Passing Returns * SCORE BY PERIODS TEAM   | 26/35.4<br>42/329<br>9/6<br>18<br>9<br>7<br>2<br><b>Q1 Q2 Q</b><br>12 61 52  | 23/37.4<br>31/270<br>15/6<br>15<br>4<br>10<br>1<br>1<br>3 Q4 OT PTS<br>2 30 0 155  | OPPONENTS  * KICKOFF RETURNS  Mar. Jones Strong Dugger Montgomery TEAM OPPONENTS   | 15 2 154 10.3 29 0 12 5 122 10.2 43 0  No. Yds Avg Long TD  13 308 23.7 37 0 2 48 24.0 26 0 1 37 37.0 37 0 1 28 28.0 28 0 17 421 24.8 37 0 15 341 22.7 47 0   |
| PENALTIES/YARDS FUMBLES/BALL LOST TOUCHDOWNS Rushing Passing Returns * SCORE BY PERIODS  | 26/35.4<br>42/329<br>9/6<br>18<br>9<br>7<br>2  | 23/37.4<br>31/270<br>15/6<br>15<br>4<br>10<br>1<br>1<br>3 Q4 OT PTS<br>2 30 0 155  | OPPONENTS  * KICKOFF RETURNS  Mar. Jones Strong Dugger Montgomery TEAM OPPONENTS  * FIELD GOALS  | 15 2 154 10.3 29 0 12 5 122 10.2 43 0  No. Yds Avg Long TD  13 308 23.7 37 0 2 48 24.0 26 0 1 37 37.0 37 0 1 28 28.0 28 0 28 28.0 28 0 17 421 24.8 37 0 15 341 22.7 47 0  1-19 20-29 30-39 40-49 50+  |
| PENALTIES/YARDS FUMBLES/BALL LOST TOUCHDOWNS Rushing Passing Returns * SCORE BY PERIODS TEAM OPPONENTS   | 26/35.4<br>42/329<br>9/6<br>18<br>9<br>7<br>2<br><b>Q1 Q2 Q</b><br>12 61 52  | 23/37.4 31/270 15/6 15 4 10 1 1 3 Q4 OT PTS 2 30 0 155 3 37 3 146  | OPPONENTS  * KICKOFF RETURNS  Mar. Jones Strong Dugger Montgomery TEAM OPPONENTS  * FIELD GOALS  | 15 2 154 10.3 29 0 12 5 122 10.2 43 0  No. Yds Avg Long TD  13 308 23.7 37 0 2 48 24.0 26 0 1 37 37.0 37 0 1 28 28.0 28 0 17 421 24.8 37 0 15 341 22.7 47 0   |
| PENALTIES/YARDS FUMBLES/BALL LOST TOUCHDOWNS Rushing Passing Returns * SCORE BY PERIODS TEAM OPPONENTS * SCORING TD-Re   | 26/35.4<br>42/329<br>9/6<br>18<br>9<br>7<br>2<br><b>Q1 Q2 Q</b><br>12 61 52<br>23 44 33<br><b>u-Pa-Rt K-PA</b>   | 23/37.4 31/270 15/6 15 4 10 1 1 3 Q4 OT PTS 2 30 0 155 37 3 146 F FG S PTS   | OPPONENTS  * KICKOFF RETURNS  Mar. Jones Strong Dugger Montgomery TEAM OPPONENTS  * FIELD GOALS Folk   | 15  |
| PENALTIES/YARDS FUMBLES/BALL LOST TOUCHDOWNS Rushing Passing Returns * SCORE BY PERIODS TEAM OPPONENTS * SCORING TD-RO Folk 0 0  | 26/35.4<br>42/329<br>9/6<br>18<br>9<br>7<br>2<br>Q1 Q2 Q1<br>12 61 52<br>23 44 33<br>11-Pa-Rt K-PA'<br>0 0 0 17/17   | 23/37.4 31/270 15/6 15 4 10 1 3  | OPPONENTS  * KICKOFF RETURNS  Mar. Jones Strong Dugger Montgomery TEAM OPPONENTS  * FIELD GOALS  Folk TEAM   | 15  |
| PENALTIES/YARDS FUMBLES/BALL LOST TOUCHDOWNS Rushing Passing Returns  * SCORE BY PERIODS TEAM OPPONENTS  * SCORING TD-Ref Folk 0 0 0 Stevenson 4 4   | 26/35.4<br>42/329<br>9/6<br>18<br>9<br>7<br>2<br>Q1 Q2 Q2<br>12 61 52<br>23 44 33<br>u-Pa-Rt K-PA<br>1 0 0 0 17/17   | 23/37.4 31/270 15/6 15 4 10 1 3 Q4 OT PTS 2 30 0 155 3 37 3 146 F FG S PTS 7 10/12 0 47 0 24                                   | OPPONENTS  * KICKOFF RETURNS Mar. Jones Strong Dugger Montgomery TEAM OPPONENTS  * FIELD GOALS Folk TEAM OPPONENTS   | 15  |
| PENALTIES/YARDS FUMBLES/BALL LOST TOUCHDOWNS Rushing Passing Returns  * SCORE BY PERIODS TEAM OPPONENTS  * SCORING TD-Ref Folk 0 0 Stevenson 4 4 D. Harris 3 3   | 26/35.4<br>42/329<br>9/6<br>18<br>9<br>7<br>2<br>Q1 Q2 Q1<br>12 61 52<br>23 44 39<br>1-Pa-Rt K-PAT<br>4 0 0<br>3 0 0   | 23/37.4 31/270 15/6 15 4 10 1 3 Q4 OT PTS 2 30 0 155 9 37 3 146 T FG S PTS 7 10/12 0 47 0 24 0 18                              | OPPONENTS  * KICKOFF RETURNS  Mar. Jones Strong Dugger Montgomery TEAM OPPONENTS  * FIELD GOALS Folk TEAM OPPONENTS FOLK: () (28G,52N) (3  | 15  |
| PENALTIES/YARDS FUMBLES/BALL LOST TOUCHDOWNS Rushing Passing Returns  * SCORE BY PERIODS TEAM OPPONENTS  * SCORING TD-Re Folk 0 0 Stevenson 4 4 D. Harris 3 3 Meyers 2 0   | 26/35.4<br>42/329<br>9/6<br>18<br>9<br>7<br>2<br>Q1 Q2 Q1<br>12 61 52<br>23 44 39<br>1-Pa-Rt K-PAT<br>0 0 0 17/17<br>0 0 0 0   | 23/37.4 31/270 15/6 15 4 10 1 3 Q4 OT PTS 2 30 0 155 9 37 3 146 T FG S PTS 7 10/12 0 47 0 24 0 18 0 12                         | OPPONENTS  * KICKOFF RETURNS  Mar. Jones Strong Dugger Montgomery TEAM OPPONENTS  * FIELD GOALS Folk TEAM OPPONENTS Folk: () (28G,52N) (3 29G) (19G,45N) ()  | 15 2 154 10.3 29 0 12 5 122 10.2 43 0  No. Yds Avg Long TD  13 308 23.7 37 0 2 48 24.0 26 0 1 37 37.0 37 0 1 28 28.0 28 0 17 421 24.8 37 0 15 341 22.7 47 0  1-19 20-29 30-39 40-49 50+  1/ 1 2/ 2 5/ 5 1/ 2 1/ 2 1/ 1 2/ 2 5/ 5 1/ 2 1/ 2 1/ 1 2/ 2 5/ 5 1/ 2 1/ 2 0/ 0 1/ 1 5/ 5 4/ 4 4/ 4 5G,50G) (37G) (37G,32G,44G,37G)  |
| PENALTIES/YARDS FUMBLES/BALL LOST TOUCHDOWNS Rushing Passing Returns  * SCORE BY PERIODS TEAM OPPONENTS  * SCORING TD-Ref Folk 0 0 Stevenson 4 4 D. Harris 3 3 Meyers 2 2 0 Thornton 2 1   | 26/35.4<br>42/329<br>9/6<br>18<br>9<br>7<br>2<br>Q1 Q2 Q2<br>12 61 52<br>23 44 33<br>31-Pa-Rt K-PAY<br>0 0 0 17/17<br>4 0 0<br>3 0 0<br>0 2 0<br>1 1 0   | 23/37.4 31/270 15/6 15 4 10 1 3  | OPPONENTS  * KICKOFF RETURNS  Mar. Jones Strong Dugger Montgomery TEAM OPPONENTS  * FIELD GOALS Folk TEAM OPPONENTS Folk: () (28G,52N) (3 29G) (19G,45N) () OPP: (43G,49G) (36G,   | 15 2 154 10.3 29 0 12 5 122 10.2 43 0  No. Yds Avy Long TD  13 308 23.7 37 0 2 48 24.0 26 0 1 37 37.0 37 0 1 28 28.0 28 0 17 421 24.8 37 0 15 341 22.7 47 0  1-19 20-29 30-39 40-49 50+  1/ 1 2/ 2 5/ 5 1/ 2 1/ 2 1/ 1 2/ 2 5/ 5 1/ 2 1/ 2 1/ 1 2/ 2 5/ 5 1/ 2 1/ 2 1/ 1 2/ 3 5/ 5 4/ 4 4/ 4 5G, 50G) (37G) (37G, 32G, 44G, 37G   |
| PENALTIES/YARDS FUMBLES/BALL LOST TOUCHDOWNS Rushing Passing Returns  * SCORE BY PERIODS TEAM OPPONENTS  * SCORING TD-RE Folk 0 0 Stevenson 4 4 D. Harris 3 3 Meyers 2 2 Thornton 2 1 Agholor 1 0  | 26/35.4<br>42/329<br>9/6<br>18<br>9<br>7<br>2<br>Q1 Q2 Q1<br>12 61 52<br>23 44 35<br>1-Pa-Rt K-PA'<br>0 0 0 17/17<br>4 0 0<br>3 0 0<br>0 2 0<br>1 1 0  | 23/37.4 31/270 15/6 15 4 10 1 3  | OPPONENTS  * KICKOFF RETURNS  Mar. Jones Strong Dugger Montgomery TEAM OPPONENTS  * FIELD GOALS Folk TEAM OPPONENTS Folk: () (28G,52N) (3 29G) (19G,45N) ()  | 15 2 154 10.3 29 0 12 5 122 10.2 43 0  No. Yds Avy Long TD  13 308 23.7 37 0 2 48 24.0 26 0 1 37 37.0 37 0 1 28 28.0 28 0 17 421 24.8 37 0 15 341 22.7 47 0  1-19 20-29 30-39 40-49 50+  1/ 1 2/ 2 5/ 5 1/ 2 1/ 2 1/ 1 2/ 2 5/ 5 1/ 2 1/ 2 1/ 1 2/ 2 5/ 5 1/ 2 1/ 2 1/ 1 2/ 3 5/ 5 4/ 4 4/ 4 5G, 50G) (37G) (37G, 32G, 44G, 37G   |
| PENALTIES/YARDS FUMBLES/BALL LOST TOUCHDOWNS Rushing Passing Returns  * SCORE BY PERIODS TEAM OPPONENTS  * SCORING TD-Ref Folk 0 0 Stevenson 4 4 D. Harris 3 3 Meyers 2 2 0 Thornton 2 1   | 26/35.4<br>42/329<br>9/6<br>18<br>9<br>7<br>2<br>Q1 Q2 Q1<br>12 61 52<br>23 44 35<br>1-Pa-Rt K-PA'<br>0 0 0 17/17<br>4 0 0<br>3 0 0<br>0 2 0<br>1 1 0  | 23/37.4 31/270 15/6 15 4 10 1 3  | OPPONENTS  * KICKOFF RETURNS  Mar. Jones Strong Dugger Montgomery TEAM OPPONENTS  * FIELD GOALS Folk TEAM OPPONENTS Folk: () (28G,52N) (3 29G) (19G,45N) () OPP: (43G,49G) (36G,   | 15 2 154 10.3 29 0 12 5 122 10.2 43 0  No. Yds Avy Long TD  13 308 23.7 37 0 2 48 24.0 26 0 1 37 37.0 37 0 1 28 28.0 28 0 17 421 24.8 37 0 15 341 22.7 47 0  1-19 20-29 30-39 40-49 50+  1/ 1 2/ 2 5/ 5 1/ 2 1/ 2 1/ 1 2/ 2 5/ 5 1/ 2 1/ 2 1/ 1 2/ 2 5/ 5 1/ 2 1/ 2 1/ 1 2/ 3 5/ 5 4/ 4 4/ 4 5G, 50G) (37G) (37G, 32G, 44G, 37G   |
| PENALTIES/YARDS FUMBLES/BALL LOST TOUCHDOWNS Rushing Passing Returns  * SCORE BY PERIODS TEAM OPPONENTS  * SCORING TD-RE Folk 0 0 Stevenson 4 4 D. Harris 3 3 Meyers 2 2 Thornton 2 1 Agholor 1 0  | 26/35.4<br>42/329<br>9/6<br>18<br>9<br>7<br>2<br>21 22 22<br>12 61 52<br>23 44 33<br>u-Pa-Rt K-PA<br>10 0 17/17<br>14 0 0<br>15 0 0 0 17/17<br>16 0 0<br>17 0 0 0 0 0 0 0 0 0 0 0 0 0 0 0 0 0 0 0  | 23/37.4 31/270 15/6 15 4 10 1 3  | OPPONENTS  * KICKOFF RETURNS  Mar. Jones Strong Dugger Montgomery TEAM OPPONENTS  * FIELD GOALS Folk TEAM OPPONENTS Folk: () (28G,52N) (3 29G) (19G,45N) () OPP: (43G,49G) (36G,   | 15 2 154 10.3 29 0 12 5 122 10.2 43 0  No. Yds Avy Long TD  13 308 23.7 37 0 2 48 24.0 26 0 1 37 37.0 37 0 1 28 28.0 28 0 17 421 24.8 37 0 15 341 22.7 47 0  1-19 20-29 30-39 40-49 50+  1/ 1 2/ 2 5/ 5 1/ 2 1/ 2 1/ 1 2/ 2 5/ 5 1/ 2 1/ 2 1/ 1 2/ 2 5/ 5 1/ 2 1/ 2 1/ 1 2/ 3 5/ 5 4/ 4 4/ 4 5G, 50G) (37G) (37G, 32G, 44G, 37G   |
| PENALTIES/YARDS FUMBLES/BALL LOST TOUCHDOWNS Rushing Passing Returns  * SCORE BY PERIODS TEAM OPPONENTS  * SCORING TD-Ref Folk 0 0 Stevenson 4 4 D. Harris 3 3 Meyers 2 0 Thornton 2 1 Agholor 1 0 Dugger 1 0  | 26/35.4<br>42/329<br>9/6<br>18<br>9<br>7<br>2<br>Q1 Q2 Q1<br>12 61 52<br>12 61 52<br>23 44 39<br>1-Pa-Rt K-PAT<br>4 0 0<br>0 0 17/17<br>4 0 0<br>0 2 0<br>1 1 0<br>0 1 0<br>0 1 0<br>0 1 0   | 23/37.4 31/270 15/6 15 4 10 1 3 Q4 OT PTS 2 30 0 155 3 7 3 146 T FG S PTS 7 10/12 0 47 0 24 0 18 0 12 0 6 0 6                  | OPPONENTS  * KICKOFF RETURNS  Mar. Jones Strong Dugger Montgomery TEAM OPPONENTS  * FIELD GOALS Folk TEAM OPPONENTS Folk: () (28G,52N) (3 29G) (19G,45N) () OPP: (43G,49G) (36G,   | 15 2 154 10.3 29 0 12 5 122 10.2 43 0  No. Yds Avy Long TD  13 308 23.7 37 0 2 48 24.0 26 0 1 37 37.0 37 0 1 28 28.0 28 0 17 421 24.8 37 0 15 341 22.7 47 0  1-19 20-29 30-39 40-49 50+  1/ 1 2/ 2 5/ 5 1/ 2 1/ 2 1/ 1 2/ 2 5/ 5 1/ 2 1/ 2 1/ 1 2/ 2 5/ 5 1/ 2 1/ 2 1/ 1 2/ 3 5/ 5 4/ 4 4/ 4 5G, 50G) (37G) (37G, 32G, 44G, 37G   |
| PENALTIES/YARDS FUMBLES/BALL LOST TOUCHDOWNS Rushing Passing Returns  * SCORE BY PERIODS TEAM OPPONENTS  * SCORING TD-Re Folk 0 0 Stevenson 4 4 D. Harris 3 3 Meyers 2 0 Thornton 2 1 Agholor 1 0 Dugger 1 0 Henry 1 0 Ja. Jones 1   | 26/35.4 42/329 9/6 18 9 7 2  Q1 Q2 Q: 12 61 52 23 44 33 1-Pa-Rt K-PA: 0 0 0 17/17 4 0 0 8 0 0 0 2 0 1 1 0 0 1 0 0 0 1  | 23/37.4 31/270 15/6 15 4 10 1 3  | OPPONENTS  * KICKOFF RETURNS  Mar. Jones Strong Dugger Montgomery TEAM OPPONENTS  * FIELD GOALS Folk TEAM OPPONENTS Folk: () (28G,52N) (3 29G) (19G,45N) () OPP: (43G,49G) (36G,   | 15 2 154 10.3 29 0 12 5 122 10.2 43 0  No. Yds Avy Long TD  13 308 23.7 37 0 2 48 24.0 26 0 1 37 37.0 37 0 1 28 28.0 28 0 17 421 24.8 37 0 15 341 22.7 47 0  1-19 20-29 30-39 40-49 50+  1/ 1 2/ 2 5/ 5 1/ 2 1/ 2 1/ 1 2/ 2 5/ 5 1/ 2 1/ 2 1/ 1 2/ 2 5/ 5 1/ 2 1/ 2 1/ 1 2/ 3 5/ 5 4/ 4 4/ 4 5G, 50G) (37G) (37G, 32G, 44G, 37G   |
| PENALTIES/YARDS FUMBLES/BALL LOST TOUCHDOWNS Rushing Passing Returns  * SCORE BY PERIODS TEAM OPPONENTS  * SCORING TD-RN Folk 0 0 Stevenson 4 4 D. Harris 3 3 Meyers 2 0 Thornton 2 1 Agholor 1 0 Dugger 1 0 Henry 1 0 Mac Jones 1 0 Mac Jones 1 1   | 26/35.4 42/329 9/6 18 9 7 2  Q1 Q2 Q2 12 61 52 23 44 33 11-Pa-Rt K-PA: 0 0 0 17/17 4 0 0 3 0 0 0 1 0 0 1 0 0 1 0 0 0 1 0 0 0   | 23/37.4 31/270 15/6 15 4 10 1 3  | OPPONENTS  * KICKOFF RETURNS  Mar. Jones Strong Dugger Montgomery TEAM OPPONENTS  * FIELD GOALS Folk TEAM OPPONENTS Folk: () (28G,52N) (3 29G) (19G,45N) () OPP: (43G,49G) (36G,   | 15 2 154 10.3 29 0 12 5 122 10.2 43 0  No. Yds Avy Long TD  13 308 23.7 37 0 2 48 24.0 26 0 1 37 37.0 37 0 1 28 28.0 28 0 17 421 24.8 37 0 15 341 22.7 47 0  1-19 20-29 30-39 40-49 50+  1/ 1 2/ 2 5/ 5 1/ 2 1/ 2 1/ 1 2/ 2 5/ 5 1/ 2 1/ 2 1/ 1 2/ 2 5/ 5 1/ 2 1/ 2 1/ 1 2/ 3 5/ 5 4/ 4 4/ 4 5G, 50G) (37G) (37G, 32G, 44G, 37G   |
| PENALTIES/YARDS FUMBLES/BALL LOST TOUCHDOWNS Rushing Passing Returns  * SCORE BY PERIODS TEAM OPPONENTS  * SCORING TD-Ref Folk 0 ( Stevenson 4 4 4 4 4 4 4 4 4 4 4 4 4 4 4 4 4 4 4   | 26/35.4 42/329 9/6 18 9 7 2  Q1 Q2 Q2 12 61 52 23 44 32 31-Pa-Rt K-PA' 0 0 0 17/17 1 0 0 3 0 0 0 1 0 0 1 0 0 1 0 0 0 1 0 0 0 0 1 0   | 23/37.4 31/270 15/6 15 4 10 1 3  | OPPONENTS  * KICKOFF RETURNS  Mar. Jones Strong Dugger Montgomery TEAM OPPONENTS  * FIELD GOALS Folk TEAM OPPONENTS Folk: () (28G,52N) (3 29G) (19G,45N) () OPP: (43G,49G) (36G,   | 15 2 154 10.3 29 0 12 5 122 10.2 43 0  No. Yds Avy Long TD  13 308 23.7 37 0 2 48 24.0 26 0 1 37 37.0 37 0 1 28 28.0 28 0 17 421 24.8 37 0 15 341 22.7 47 0  1-19 20-29 30-39 40-49 50+  1/ 1 2/ 2 5/ 5 1/ 2 1/ 2 1/ 1 2/ 2 5/ 5 1/ 2 1/ 2 1/ 1 2/ 2 5/ 5 1/ 2 1/ 2 1/ 1 2/ 3 5/ 5 4/ 4 4/ 4 5G, 50G) (37G) (37G, 32G, 44G, 37G   |
| PENALTIES/YARDS FUMBLES/BALL LOST TOUCHDOWNS Rushing Passing Returns  * SCORE BY PERIODS TEAM OPPONENTS  * SCORING TD-Ref Folk 0 0 Stevenson 4 4 D. Harris 3 3 Meyers 2 0 Thornton 2 1 Agholor 1 0 Dugger 1 0 Dugger 1 0 Dugger 1 0 Menry 1 0 Dugger 1 0 Menry 1 0 Mac Jones | 26/35.4 42/329 9/6 18 9 7 2 21   | 23/37.4 31/270 15/6 15 4 10 1 3 Q4 OT PTS 2 30 0 155 3 37 3 146 T FG S PTS 7 10/12 0 47 0 24 0 18 0 12 0 6 0 6 0 6 0 6 0 6 0 6 | OPPONENTS  * KICKOFF RETURNS  Mar. Jones Strong Dugger Montgomery TEAM OPPONENTS  * FIELD GOALS Folk TEAM OPPONENTS Folk: () (28G,52N) (3 29G) (19G,45N) () OPP: (43G,49G) (36G,   | 15 2 154 10.3 29 0 12 5 122 10.2 43 0  No. Yds Avy Long TD  13 308 23.7 37 0 2 48 24.0 26 0 1 37 37.0 37 0 1 28 28.0 28 0 17 421 24.8 37 0 15 341 22.7 47 0  1-19 20-29 30-39 40-49 50+  1/ 1 2/ 2 5/ 5 1/ 2 1/ 2 1/ 1 2/ 2 5/ 5 1/ 2 1/ 2 1/ 1 2/ 2 5/ 5 1/ 2 1/ 2 1/ 1 2/ 3 5/ 5 4/ 4 4/ 4 5G, 50G) (37G) (37G, 32G, 44G, 37G   |
| PENALTIES/YARDS FUMBLES/BALL LOST TOUCHDOWNS Rushing Passing Returns  * SCORE BY PERIODS TEAM OPPONENTS  * SCORING TD-Ref Folk 0 0 Stevenson 4 4 D. Harris 3 3 Meyers 2 0 Thornton 2 1 Agholor 1 0 Dugger 1 0 Henry 1 0 Hontgomery 1 0 Montgomery 1 0 TEAM 18 5  | 26/35.4 42/329 9/6 18 9 7 2  Q1 Q2 Q2 12 61 52 23 44 33 1-Pa-Rt K-PA 0 0 0 17/17 4 0 0 0 2 0 1 1 0 0 1 0 0 1 0 0 1 0 0 1 0 0 1 0 0 1 0 0 1 0 0 7 2 17/17   | 23/37.4 31/270 15/6 15 4 10 1 3  | OPPONENTS  * KICKOFF RETURNS  Mar. Jones Strong Dugger Montgomery TEAM OPPONENTS  * FIELD GOALS Folk TEAM OPPONENTS Folk: () (28G,52N) (3 29G) (19G,45N) () OPP: (43G,49G) (36G,   | 15 2 154 10.3 29 0 12 5 122 10.2 43 0  No. Yds Avy Long TD  13 308 23.7 37 0 2 48 24.0 26 0 1 37 37.0 37 0 1 28 28.0 28 0 17 421 24.8 37 0 15 341 22.7 47 0  1-19 20-29 30-39 40-49 50+  1/ 1 2/ 2 5/ 5 1/ 2 1/ 2 1/ 1 2/ 2 5/ 5 1/ 2 1/ 2 1/ 1 2/ 2 5/ 5 1/ 2 1/ 2 1/ 1 2/ 3 5/ 5 4/ 4 4/ 4 5G, 50G) (37G) (37G, 32G, 44G, 37G   |
| PENALTIES/YARDS FUMBLES/BALL LOST TOUCHDOWNS Rushing Passing Returns  * SCORE BY PERIODS TEAM OPPONENTS  * SCORING TD-Ru Folk 0 0 Stevenson 4 4 D. Harris 3 3 Meyers 2 0 Thornton 2 1 Agholor 1 0 Henry 1 0 Henry 1 0 Mac Jones 1 0 Mac Jones 1 1 Montgomery 1 0 Parker 1 0 Parker 1 0 TEAM 18 5 OPPONENTS 15  | 26/35.4 42/329 9/6 18 9 7 2  Q1  | 23/37.4 31/270 15/6 15 4 10 1 3 Q4 OT PTS 2 30 0 155 3 37 3 146 T FG S PTS 7 10/12 0 47 0 24 0 18 0 12 0 6 0 6 0 6 0 6 0 6 0 6 | OPPONENTS  * KICKOFF RETURNS  Mar. Jones Strong Dugger Montgomery TEAM OPPONENTS  * FIELD GOALS Folk TEAM OPPONENTS Folk: () (28G,52N) (3 29G) (19G,45N) () OPP: (43G,49G) (36G,   | 15 2 154 10.3 29 0 12 5 122 10.2 43 0  No. Yds Avy Long TD  13 308 23.7 37 0 2 48 24.0 26 0 1 37 37.0 37 0 1 28 28.0 28 0 17 421 24.8 37 0 15 341 22.7 47 0  1-19 20-29 30-39 40-49 50+  1/ 1 2/ 2 5/ 5 1/ 2 1/ 2 1/ 1 2/ 2 5/ 5 1/ 2 1/ 2 1/ 1 2/ 2 5/ 5 1/ 2 1/ 2 1/ 1 2/ 3 5/ 5 4/ 4 4/ 4 5G, 50G) (37G) (37G, 32G, 44G, 37G   |
| PENALTIES/YARDS FUMBLES/BALL LOST TOUCHDOWNS Rushing Passing Returns  * SCORE BY PERIODS  TEAM OPPONENTS  * SCORING TD-Ru Folk 0 0 Stevenson 4 4 D. Harris 3 3 Meyers 2 0 Thornton 2 1 Agholor 1 0 Henry 1 0 Henry 1 0 Mac Jones 1 0 Mac Jones 1 1 Montgomery 1 0 Parker 1 1 Parker | 26/35.4 42/329 9/6 18 9 7 2  Q1 Q2 Q2 12 61 52 23 44 33 1-Pa-Rt K-PA 0 0 0 17/17 4 0 0 0 2 0 1 1 0 0 1 0 0 1 0 0 1 0 0 1 0 0 1 0 0 1 0 0 1 0 0 7 2 17/17   | 23/37.4 31/270 15/6 15 4 10 1 3  | OPPONENTS  * KICKOFF RETURNS  Mar. Jones Strong Dugger  Montgomery TEAM OPPONENTS  * FIELD GOALS TEAM OPPONENTS Folk TEAM OPPONENTS Folk: () (28G,52N) (3 29G) (19G,45N) () OPP: (43G,49G) (36G,51G) (42G,23G,38G,50)  | 15 2 154 10.3 29 0 12 5 122 10.2 43 0  No. Yds Avy Long TD  13 308 23.7 37 0 2 48 24.0 26 0 1 37 37.0 37 0 1 28 28.0 28 0 17 421 24.8 37 0 15 341 22.7 47 0  1-19 20-29 30-39 40-49 50+  1/ 1 2/ 2 5/ 5 1/ 2 1/ 2 1/ 1 2/ 2 5/ 5 1/ 2 1/ 2 1/ 1 2/ 2 5/ 5 1/ 2 1/ 2 1/ 1 2/ 3 5/ 5 4/ 4 4/ 4 5G, 50G) (37G) (37G, 32G, 44G, 37G   |
| PENALTIES/YARDS FUMBLES/BALL LOST TOUCHDOWNS Rushing Passing Returns  * SCORE BY PERIODS TEAM OPPONENTS  * SCORING TD-Ru Folk 0 0 Stevenson 4 4 D. Harris 3 3 Meyers 2 0 Thornton 2 1 Agholor 1 0 Henry 1 0 Henry 1 0 Mac Jones 1 0 Mac Jones 1 1 Montgomery 1 0 Parker 1 0 Parker 1 0 TEAM 18 5 OPPONENTS 15  | 26/35.4 42/329 9/6 18 9 7 2  Q1  | 23/37.4 31/270 15/6 15 4 10 1 3  | OPPONENTS  * KICKOFF RETURNS  Mar. Jones Strong Dugger Montgomery TEAM OPPONENTS  * FIELD GOALS Folk TEAM OPPONENTS Folk: () (28G,52N) (3 29G) (19G,45N) () OPP: (43G,49G) (36G,   | 15 2 154 10.3 29 0 12 5 122 10.2 43 0  No. Yds Avg Long TD  13 308 23.7 37 0 2 48 24.0 26 0 1 37 37.0 37 0 1 28 28.0 28 0 17 421 24.8 37 0 15 341 22.7 47 0  1-19 20-29 30-39 40-49 50+  1/ 1 2/ 2 5/ 5 1/ 2 1/ 2 21/ 1 2/ 2 5/ 5 1/ 2 1/ 2 21/ 1 2/ 2 5/ 5 4/ 4 4/ 4 5G,50G) (37G) (37G,32G,44G,37G  52G) (56G) (38G,31G) () (39G,48G G)   |
| PENALTIES/YARDS FUMBLES/BALL LOST TOUCHDOWNS Rushing Passing Returns  * SCORE BY PERIODS TEAM OPPONENTS  * SCORING TD-RE Folk 0 0 Stevenson 4 4 D. Harris 3 3 Meyers 2 2 0 Thornton 2 1 Agholor 1 0 Agholor 1 0 Ungger 1 0 Henry 1 0 Ja. Jones 1 0 Mac Jones 1 1 Montgomery 1 0 Mac Jones 1 1 Montgomery 1 0 TEAM 18 5 OPPONENTS 15 4 D-PT CONV: TM 0-1, 6   | 26/35.4 42/329 9/6 18 9 7 2  Q1 Q2 Q2 12 61 52 23 44 33 2-Pa-Rt K-PA' 0 0 0 17/17 4 0 0 3 0 0 0 1 0 0 1 0 0 1 0 0 1 0 0 1 0 0 1 0 0 1 0 0 7 2 17/17 4 10 1 12/13 DPP 1-2   | 23/37.4 31/270 15/6 15 4 10 1 3  | OPPONENTS  * KICKOFF RETURNS Mar. Jones Strong Dugger Montgomery TEAM OPPONENTS * FIELD GOALS FOlk TEAM OPPONENTS Folk: () (28G,52N) (3 29G) (19G,45N) () OPP: (43G,49G) (36G,51G) (42G,23G,38G,50)  | 15 2 154 10.3 29 0 12 5 122 10.2 43 0  No. Yds Avg Long TD  13 308 23.7 37 0 2 48 24.0 26 0 1 37 37.0 37 0 1 28 28.0 28 0 17 421 24.8 37 0 15 341 22.7 47 0  1-19 20-29 30-39 40-49 50+ 1/ 1 2/ 2 5/ 5 1/ 2 1/ 2 2/ 1/ 1 2/ 2 5/ 5 1/ 2 1/ 2 2/ 1/ 1 2/ 2 5/ 5 1/ 2 1/ 2 2/ 3/ 5/ 5/ 5/ 5/ 5/ 5/ 5/ 5/ 5/ 5/ 5/ 5/ 5/   |
| PENALTIES/YARDS FUMBLES/BALL LOST TOUCHDOWNS Rushing Passing Returns  * SCORE BY PERIODS TEAM OPPONENTS  * SCORING TD-Ref Folk 0 0 Stevenson 4 4 D. Harris 3 3 Meyers 2 0 Thornton 2 1 Agholor 1 0 Dugger 1 0 Dug | 26/35.4 42/329 9/6 18 9 7 2  Q1 Q2 Q3 12 61 52 23 44 33  u-Pa-Rt K-PA 10 0 0 17/17 10 0 0 10 1 0 10 1 0 10 1 0 10 1 0 10 1 0 10 1 0 10 1 0 10 1 0 10 1 0 10 1 0 10 1 0 11 0 | 23/37.4 31/270 15/6 15 4 10 1 3  | OPPONENTS  * KICKOFF RETURNS Mar. Jones Strong Dugger Montgomery TEAM OPPONENTS * FIELD GOALS Folk TEAM OPPONENTS Folk: () (28G,52N) (3 29G) (19G,45N) () OPP: (43G,49G) (36G,51G) (42G,23G,38G,50)  Yds/Att TD TD% Ir   | 15 2 154 10.3 29 0 12 5 122 10.2 43 0  No. Yds Avg Long TD  13 308 23.7 37 0 2 48 24.0 26 0 1 37 37.0 37 0 1 28 28.0 28 0 17 421 24.8 37 0 15 341 22.7 47 0  1-19 20-29 30-39 40-49 50+  1/ 1 2/ 2 5/ 5 1/ 2 1/ 2 21/ 1 2/ 2 5/ 5 1/ 2 1/ 2 21/ 1 2/ 2 5/ 5 1/ 2 1/ 2 20/ 0 1/ 1 5/ 5 4/ 4 4/ 4 5G,50G) (37G,32G,44G,37G  52G) (56G) (38G,31G) () (39G,48G G)  att Int% Long Sack/Lost Rating 5 8 44t 5/ 39 70.8                          |
| PENALTIES/YARDS FUMBLES/BALL LOST TOUCHDOWNS Rushing Passing Returns  * SCORE BY PERIODS TEAM OPPONENTS  * SCORING TD-Ref Folk 0 0 Stevenson 4 4 D. Harris 3 3 Meyers 2 0 Thornton 2 1 Agholor 1 0 Dugger 1 0 Henry 1 0 Ja. Jones 1 0 Mac Jones 1 1 Mac Jones 1 1 Mac Jones 1 1 Mac Jones 1 1 TEAM 18 9 OPPONENTS 15 4 2-Pt Conv: TM 0-1, 0  * PASSING Mac Jones Zappe   | 26/35.4 42/329 9/6 18 9 7 2  Q1 Q2 Q3 12 61 52 23 44 33 1-Pa-Rt K-PA 0 0 0 17/17 4 0 0 0 1 0 0 0 1 0 0 0 1 0 0 0 1 0 0 0 0 0   | 23/37.4 31/270 15/6 15/6 15 4 10 1 3   | OPPONENTS  * KICKOFF RETURNS  Mar. Jones Strong Dugger Montgomery TEAM OPPONENTS * FIELD GOALS  Folk TEAM OPPONENTS Folk: () (28G,52N) (3 29G) (19G,45N) () OPP: (43G,49G) (36G,51G) (42G,23G,38G,50)  Yds/Att TD TD% IF 0 7.76 2 1.9 6 7 8.49 5 5.4 3   | 15 2 154 10.3 29 0  12 5 122 10.2 43 0  No. Yds Avg Long TD  13 308 23.7 37 0 2 48 24.0 26 0 1 37 37.0 37 0 1 28 28.0 28 0 17 421 24.8 37 0 15 341 22.7 47 0  1-19 20-29 30-39 40-49 50+  1/ 1 2/ 2 5/ 5 1/ 2 1/ 2 1/ 1 2/ 2 5/ 5 1/ 2 1/ 2 2 1/ 1 5/ 5 4/ 4 4/ 4 56,50G) (37G) (37G, 32G, 44G, 37G)  52G) (56G) (38G, 31G) () (39G, 48G) G)  11 11* Long Sack/Lost Rating 6 5.8 44t 5/ 39 70.8 6 5.8 44t 5/ 39 70.8 6 5.8 44t 5/ 39 70.8 |
| PENALTIES/YARDS FUMBLES/BALL LOST TOUCHDOWNS Rushing Passing Returns  * SCORE BY PERIODS TEAM OPPONENTS  * SCORING TD-RN Folk 0 0 Stevenson 4 4 Stevenson 4 4 A Tourne 1 0 Agholor 1 0 Agholor 1 0 Agholor 1 0 Mac Jones 1 0 Mac Jones 1 1 Montgomery 1 0 Mac Jones 1 1 TEAM 18 0 OPPONENTS 15 4 2-Pt Conv: TM 0-1, 0 * PASSING Mac Jones Lappe Hoyer  | 26/35.4 42/329 9/6 18 9 7 2  Q1 Q2 Q2 12 61 52 23 44 33 31-Pa-Rt K-PAX 0 0 0 17/17 4 0 0 0 1 0 0 0 1 0 0 0 1 0 0 0 1 0 0 0 1 0 0 0 1 0 0 0 1 0 0 0 0 1 0 0 0 0 0   | 23/37.4 31/270 15/6 15 4 10 1 3  | Mar. Jones   Strong   Dugger   Montgomery   TEAM   OPPONENTS   Folk   TEAM   OPPONENTS   Folk   TEAM   OPPONENTS   Folk   Opponents   Op | 15 2 154 10.3 29 0  No. Yds Avg Long TD  13 308 23.7 37 0 2 48 24.0 26 0 1 37 37.0 37 0 1 28 28.0 28 0 17 421 24.8 37 0 15 341 22.7 47 0  1-19 20-29 30-39 40-49 50+  1/ 1 2/ 2 5/ 5 1/ 2 1/ 2  1/ 1 2/ 2 5/ 5 1/ 2 1/ 2  1/ 1 2/ 2 5/ 5 1/ 2 1/ 2  1/ 1 2/ 3 5/ 5 4/ 4 4/ 4  5G,50G) (37G) (37G, 32G, 44G, 37G)  52G) (56G) (38G, 31G) () (39G, 48G)  G)  11 1 1 1 1 1 1 1 1 1 1 1 1 1 1 1 1 1   |
| PENALTIES/YARDS FUMBLES/BALL LOST TOUCHDOWNS Rushing Passing Returns  * SCORE BY PERIODS TEAM OPPONENTS  * SCORING TD-RE Folk 0 0 Stevenson 4 4 D. Harris 3 3 Meyers 2 2 0 Thornton 2 1 Agholor 1 0 Dugger 1 0 Henry 1 0 Ja. Jones 1 0 Mac Jones 1 1 Montgomery 1 0 Mac Jones 1 1 TEAM 18 5 OPPONENTS 15 4 D-PROSENTG Mac Jones 2 D-Pt Conv: TM 0-1, 0 TASSING Mac Jones Zappe Hoyer TEAM  | 26/35.4 42/329 9/6 18 9 7 2  Q1 Q2 Q3 12 61 52 23 44 33 1-Pa-Rt K-PA' 0 0 0 17/17 4 0 0 3 0 0 0 1 0 0 1 0 0 1 0 0 1 0 0 1 0 0 1 0 0 1 0 0 7 2 17/17 4 10 1 12/13 0PPP 1-2  Att Cr 103 92 6 201 1   | 23/37.4 31/270 15/6 15 4 10 1 3  | Mar. Jones   Strong   Dugger   Montgomery   TEAM   OPPONENTS   FIELD GOALS   Folk   TEAM   OPPONENTS   Folk   Opponents   Op | 15 2 154 10.3 29 0  12 5 122 10.2 43 0  No. Yds Avg Long TD  13 308 23.7 37 0 2 48 24.0 26 0 1 37 37.0 37 0 1 28 28.0 28 0 17 421 24.8 37 0 15 341 22.7 47 0  1-19 20-29 30-39 40-49 50+ 1/ 1 2/ 2 5/ 5 1/ 2 1/ 2 2/ 1/ 1 2/ 2 5/ 5 1/ 2 1/ 2 2/ 1/ 1 5/ 5 4/ 4 4/ 4 5G,50G) (37G, 32G, 44G, 37G  52G) (56G) (38G, 31G) () (39G, 48G) G)  11 1 1 1 1 1 1 1 1 1 1 1 1 1 1 1 1 1  |
| PENALTIES/YARDS FUMBLES/BALL LOST TOUCHDOWNS Rushing Passing Returns  * SCORE BY PERIODS TEAM OPPONENTS  * SCORING TD-RN Folk 0 0 Stevenson 4 4 Stevenson 4 4 A Tourne 1 0 Agholor 1 0 Agholor 1 0 Agholor 1 0 Mac Jones 1 0 Mac Jones 1 1 Montgomery 1 0 Mac Jones 1 1 TEAM 18 0 OPPONENTS 15 4 2-Pt Conv: TM 0-1, 0 * PASSING Mac Jones Lappe Hoyer  | 26/35.4 42/329 9/6 18 9 7 2  Q1 Q2 Q3 12 61 52 23 44 33 1-Pa-Rt K-PA' 0 0 0 17/17 4 0 0 3 0 0 0 1 0 0 1 0 0 1 0 0 1 0 0 1 0 0 1 0 0 1 0 0 7 2 17/17 4 10 1 12/13 0PPP 1-2  Att Cr 103 92 6 201 1   | 23/37.4 31/270 15/6 15 4 10 1 3  | Mar. Jones   Strong   Dugger   Montgomery   TEAM   OPPONENTS   FIELD GOALS   Folk   TEAM   OPPONENTS   Folk   () (28G,52N) () (329G) (19G,45N) () () OPP: (43G,49G) (36G,51G) (42G,23G,38G,50)   OPS   Company   Compa | 15 2 154 10.3 29 0  No. Yds Avg Long TD  13 308 23.7 37 0  2 48 24.0 26 0  1 37 37.0 37 0  1 28 28.0 28 0  17 421 24.8 37 0  15 341 22.7 47 0  1-19 20-29 30-39 40-49 50+  1/ 1 2/ 2 5/ 5 1/ 2 1/ 2  2 1/ 1 2/ 2 5/ 5 1/ 2 1/ 2  2 1/ 1 2/ 2 5/ 5 1/ 2 1/ 2  2 1/ 1 5/ 5 4/ 4 4/ 4  5G,50G) (37G) (37G,32G,44G,37G  52G) (56G) (38G,31G) () (39G,48G  G)  11 1 1 1 1 1 1 1 1 1 1 1 1 1 1 1 1 1  |



# **2022 Defensive Statistics**

| PLAYER            | Т   | ACKLE | S   |      | SACKS |    | IN  | TERCE | PTIO | NS |    | FUM | BLES |    |    | SP | . TEA | MS |    |
|-------------------|-----|-------|-----|------|-------|----|-----|-------|------|----|----|-----|------|----|----|----|-------|----|----|
| Name              | TT  | UT    | Α   | S    | Yds   | QH | Int | Yds   | TD   | PD | FF | FR  | Yds  | TD | TT | UT | Α     | FF | FR |
| Ja'Whaun Bentley  | 42  | 16    | 26  | 1.0  | 12.0  | 3  | 0   | 0     | 0    | 0  | 0  | 0   | 0    | 0  | 0  | 0  | 0     | 0  | 0  |
| Devin McCourty    | 36  | 31    | 5   | 0.0  | 0.0   | 0  | 0   | 0     | 0    | 1  | 0  | 0   | 0    | 0  | 0  | 0  | 0     | 0  | 0  |
| Adrian Phillips   | 33  | 19    | 14  | 0.0  | 0.0   | 1  | 0   | 0     | 0    | 2  | 0  | 0   | 0    | 0  | 1  | 0  | 1     | 0  | 0  |
| Deatrich Wise Jr. | 28  | 17    | 11  | 5.0  | 19.0  | 6  | 0   | 0     | 0    | 1  | 2  | 0   | 0    | 0  | 0  | 0  | 0     | 0  | 0  |
| Matthew Judon     | 27  | 16    | 11  | 8.5  | 50.5  | 15 | 0   | 0     | 0    | 2  | 1  | 0   | 0    | 0  | 0  | 0  | 0     | 0  | 0  |
| Jahlani Tavai     | 27  | 11    | 16  | 1.0  | 5.0   | 2  | 0   | 0     | 0    | 0  | 0  | 0   | 0    | 0  | 0  | 0  | 0     | 0  | 0  |
| Myles Bryant      | 26  | 15    | 11  | 0.0  | 0.0   | 0  | 1   | 11    | 0    | 4  | 0  | 0   | 0    | 0  | 1  | 1  | 0     | 0  | 0  |
| Davon Godchaux    | 24  | 10    | 14  | 1.0  | 4.0   | 1  | 0   | 0     | 0    | 0  | 0  | 0   | 0    | 0  | 0  | 0  | 0     | 0  | 0  |
| Kyle Dugger       | 22  | 14    | 8   | 0.0  | 0.0   | 0  | 1   | 0     | 0    | 2  | 0  | 1   | 59   | 1  | 2  | 1  | 1     | 0  | 0  |
| Jonathan Jones    | 22  | 18    | 4   | 0.0  | 0.0   | 0  | 1   | 15    | 0    | 2  | 2  | 0   | 0    | 0  | 0  | 0  | 0     | 0  | 0  |
| Jalen Mills       | 22  | 18    | 4   | 0.0  | 0.0   | 0  | 2   | 28    | 0    | 2  | 0  | 0   | 0    | 0  | 0  | 0  | 0     | 0  | 0  |
| Jack Jones        | 18  | 14    | 4   | 0.0  | 0.0   | 0  | 2   | 40    | 1    | 4  | 1  | 1   | 0    | 0  | 0  | 0  | 0     | 0  | 0  |
| Mack Wilson Sr.   | 17  | 7     | 10  | 1.0  | 5.5   | 1  | 0   | 0     | 0    | 1  | 1  | 0   | 0    | 0  | 3  | 1  | 2     | 0  | 0  |
| Jabrill Peppers   | 16  | 9     | 7   | 0.0  | 0.0   | 0  | 0   | 0     | 0    | 0  | 0  | 1   | 12   | 0  | 4  | 4  | 0     | 0  | 0  |
| Christian Barmore | 15  | 9     | 6   | 1.0  | 7.0   | 3  | 0   | 0     | 0    | 0  | 0  | 0   | 0    | 0  | 0  | 0  | 0     | 0  | 0  |
| Anfernee Jennings | 15  | 8     | 7   | 1.5  | 16.0  | 4  | 0   | 0     | 0    | 1  | 1  | 0   | 0    | 0  | 0  | 0  | 0     | 0  | 0  |
| Lawrence Guy Sr.  | 14  | 5     | 9   | 0.0  | 0.0   | 0  | 0   | 0     | 0    | 0  | 0  | 0   | 0    | 0  | 0  | 0  | 0     | 0  | 0  |
| Raekwon McMillan  | 13  | 9     | 4   | 0.0  | 0.0   | 0  | 0   | 0     | 0    | 0  | 0  | 0   | 0    | 0  | 2  | 2  | 0     | 0  | 0  |
| Daniel Ekuale     | 5   | 4     | 1   | 0.0  | 0.0   | 1  | 0   | 0     | 0    | 1  | 0  | 0   | 0    | 0  | 0  | 0  | 0     | 0  | 0  |
| Carl Davis Jr.    | 5   | 2     | 3   | 0.0  | 0.0   | 0  | 0   | 0     | 0    | 0  | 0  | 1   | 17   | 0  | 0  | 0  | 0     | 0  | 0  |
| Josh Uche         | 3   | 3     | 0   | 0.0  | 0.0   | 0  | 0   | 0     | 0    | 0  | 0  | 0   | 0    | 0  | 0  | 0  | 0     | 0  | 0  |
| Marcus Jones      | 2   | 2     | 0   | 0.0  | 0.0   | 0  | 0   | 0     | 0    | 2  | 0  | 0   | 0    | 0  | 0  | 0  | 0     | 0  | 0  |
| Sam Roberts       | 2   | 1     | 1   | 0.0  | 0.0   | 0  | 0   | 0     | 0    | 0  | 0  | 0   | 0    | 0  | 0  | 0  | 0     | 0  | 0  |
| Shaun Wade        | 1   | 1     | 0   | 0.0  | 0.0   | 0  | 0   | 0     | 0    | 0  | 0  | 0   | 0    | 0  | 0  | 0  | 0     | 0  | 0  |
| DaMarcus Mitchell | 0   | 0     | 0   | 0.0  | 0.0   | 0  | 0   | 0     | 0    | 0  | 0  | 0   | 0    | 0  | 2  | 1  | 1     | 0  | 0  |
| Brenden Schooler  | 0   | 0     | 0   | 0.0  | 0.0   | 0  | 0   | 0     | 0    | 0  | 0  | 0   | 0    | 0  | 5  | 4  | 1     | 0  | 2  |
| Jake Bailey       | 0   | 0     | 0   | 0.0  | 0.0   | 0  | 0   | 0     | 0    | 0  | 0  | 0   | 0    | 0  | 2  | 2  | 0     | 0  | 0  |
| Matthew Slater    | 0   | 0     | 0   | 0.0  | 0.0   | 0  | 0   | 0     | 0    | 0  | 0  | 0   | 0    | 0  | 2  | 0  | 2     | 0  | 0  |
| Pierre Strong Jr. | 0   | 0     | 0   | 0.0  | 0.0   | 0  | 0   | 0     | 0    | 0  | 0  | 0   | 0    | 0  | 1  | 1  | 0     | 0  | 0  |
| Team              | 0   | 0     | 0   | 1.0  | 2.0   | 0  | 0   | 0     | 0    | 0  | 0  | 0   | 0    | 0  | 0  | 0  | 0     | 0  | 0  |
| Cody Davis        | 0   | 0     | 0   | 0.0  | 0.0   | 0  | 0   | 0     | 0    | 0  | 0  | 0   | 0    | 0  | 6  | 3  | 3     | 0  | 0  |
|                   | 435 | 259   | 176 | 21.0 | 121.0 | 37 | 7   | 94    | 1    | 25 | 8  | 4   | 88   | 1  | 31 | 20 | 11    | 0  | 2  |

| FUMBLES             | - LOS | Г (9-6) |     |      |
|---------------------|-------|---------|-----|------|
|                     |       |         | Own |      |
|                     | No.   | Lost    | Rec | 0.B. |
| Nelson Agholor      | 2     | 2       | 0   | 0    |
| Kendrick Bourne     | 1     | 0       | 1   | 0    |
| Myles Bryant        | 1     | 0       | 1   | 0    |
| Mac Jones           | 1     | 1       | 0   | 0    |
| Rhamondre Stevenson | 0     | 0       | 1   | 0    |
| Bailey Zappe        | 4     | 3       | 0   | 0    |
|                     | 9     | 6       | 3   | 0    |

|                       | KEY                                  |
|-----------------------|--------------------------------------|
| TT-Total Tackles      | Int/Yds-Interceptions/Yards Returned |
| UT-Unassisted Tackles | PD-Passes Defensed                   |
| A-Assisted Tackles    | FF-Forced Fumbles                    |

| E      | BLOCKED KICK | (S |   |
|--------|--------------|----|---|
|        | XP           | FG | P |
|        |              |    |   |
|        |              |    |   |
| Totals |              |    |   |

# NEW ENGLAND PATRIOTS 2022 STATS PACK PATRIOTS PARTICIPATION

| A                                     |          | Re           | gula | r Sea  | son |          |           |          |          |              |           |          |          |       |     |        |     |        |       |     |     |          |
|---------------------------------------|----------|--------------|------|--------|-----|----------|-----------|----------|----------|--------------|-----------|----------|----------|-------|-----|--------|-----|--------|-------|-----|-----|----------|
| Player                                | POS      | ďБ           | GS   | DNP    | INA | at MIA   | at PIT    | BLT      | at GB    | DET          | at CLE    | СНІ      | at NYJ   | IND   | CYN | at MIN | BUF | at ARZ | at LV | CIN | MIA | at BUF   |
| Agholor, Nelson                       | WR       | 6            | 3    | 0      | 1   | sub      | sub       | WR       | WR       | WR           | Х         | sub      | .0       |       |     |        |     |        | .0    |     |     | 10       |
| Andrews, David                        | С        | 7            | 7    | 0      | 0   | С        | С         | С        | С        | С            | С         | С        |          |       |     |        |     |        |       |     |     |          |
| Bailey, Jake                          | Р        | 7            | 0    | 0      | 0   | sub      | sub       | sub      | sub      | sub          | sub       | sub      |          |       |     |        |     |        |       |     |     |          |
| Barmore, Christian                    | DL       | 6            | 3    | 0      | 1   | sub      | sub       | sub      | DL       | DL           | DL        | х        |          |       |     |        |     |        |       |     |     |          |
| Bentley, Ja'Whaun                     | LB       | 7            | 7    | 0      | 0   | LB       | LB        | LB       | LB       | LB           | LB        | LB       |          |       |     |        |     |        |       |     |     |          |
| Bledsoe, Joshuah                      | S        | 1            | 0    | 0      | 6   | X        | X.        | sub      | X        | X            | X         | Х        |          |       |     |        |     |        |       |     |     |          |
| Bourne, Kendrick                      | WR       | 6            | 1    | 0      | 1   | sub      | sub       | WR       | sub      | sub          | sub       | X        |          |       |     |        |     |        |       |     |     |          |
| Brown, Trent<br>Bryant, Myles         | OL       | 7            | 7    | 0      | 0   | LT       | LT        | LT       | LT       | LT           | LT        | LT       |          |       |     |        |     |        |       |     |     | -        |
| Cajuste, Yodny                        | DB<br>OL | 3            | 0    | 0      | 0   | sub      | sub       | sub      | sub      | sub<br>ed on | sub       | sub      |          |       |     |        |     |        |       |     |     |          |
| Cannon, Marcus                        | OL       | 4            | 3    | 0      | 0   | Sub      | ps        | ps       | sub      | JT           | JT        | RT       |          |       |     |        |     |        |       |     |     |          |
| Cardona, Joe                          | LS       | 7            | 0    | 0      | 0   | sub      | sub       | sub      | sub      | sub          | sub       | sub      |          |       |     |        |     |        |       |     |     |          |
| Davis Jr., Carl                       | DL       | 7            | 2    | 0      | 0   | sub      | sub       | sub      | sub      | sub          | DL        | DL       |          |       |     |        |     |        |       |     |     |          |
| Davis, Cody                           | DB       | 6            | 0    | 0      | 0   | sub      | sub       | sub      | sub      | sub          | sub       |          | d on     | IR    |     |        |     |        |       |     |     |          |
| Dugger, Kyle                          | DB       | 6            | 6    | 0      | 1   | S        | S         | х        | S        | S            | S         | S        |          |       |     |        |     |        |       |     |     |          |
| Ekuale, Daniel                        | DL       | 5            | 1    | 0      | 0   |          |           | sub      | DL       | sub          | sub       | sub      |          |       |     |        |     |        |       |     |     |          |
| Ferentz, James                        | OL       | 2            | 0    | 5      | 0   | sub      | dnp       | dnp      | dnp      | dnp          | dnp       | sub      |          |       |     |        |     |        |       |     |     |          |
| Folk, Nick                            | K        | 7            | 0    | 0      | 0   | sub      | sub       | sub      | sub      | sub          | sub       | sub      |          |       |     |        |     |        |       |     |     |          |
| Gilbert, Garrett                      | QB       | 0            | 0    | 2      | 0   |          |           |          |          | dnp          | dnp       | ps       |          |       |     |        |     |        |       |     |     |          |
| Godchaux, Davon                       | DL       | 7            | 7    | 0      | 0   | DT       | DT        | DT       | DT       | DT           | DT        | DT       |          |       |     |        |     |        |       |     |     |          |
| Guy Sr., Lawrence                     | DL       | 4            | 4    | 0      | 3   | DE       | DE        | DE       | х        | х            | х         | DL       |          |       |     |        |     |        |       |     |     | <u> </u> |
| Harris, Damien                        | RB       | 6            | 5    | 0      | 1   | RB       | RB        | RB       | RB       | RB           | х         | sub      |          |       |     |        |     |        |       |     |     |          |
| Harris, Kevin                         | RB       | 1            | 0    | 0      | 1   | ps       | ps        | ps       | ps       | ps           | sub       | X        |          |       |     |        |     |        |       |     |     | <u> </u> |
| Henry, Hunter                         | TE       | 7            | 6    | 0      | 0   | TE       | TE        | TE       | sub      | TE           | TE        | TE       |          | (= (= |     |        |     |        |       |     |     |          |
| Herron, Justin                        | OL       | 0            | 0    | 2      | 0   | dnp      | dnp       |          |          | _            |           | gas Ra   | aiders   | (9/2  | 1)  |        |     |        |       |     |     |          |
| Hines, Chasen                         | OL       | 0            | 0    | 5<br>3 | 0   | X        | X         | dnp      | dnp      | dnp          |           | dnp      | 0 (6)    |       |     |        |     |        |       |     |     |          |
| Hoyer, Brian<br>Humphrey, Lil' Jordan | QB<br>WR | 6            | 2    | 0      | 0   | dnp      | dnp       |          | QB<br>WR |              |           | IR (1    | 0/6)<br> |       |     |        |     |        |       |     |     |          |
| Jennings, Anfernee                    | LB       | 6            | 2    | 0      | 1   | sub      | WR<br>sub | sub      | sub      | sub<br>sub   | sub<br>LB | ps<br>LB |          |       |     |        |     |        |       |     |     |          |
| Jones, Jack                           | DB       | 7            | 1    | 0      | 0   | x<br>sub | sub       | sub      | RCB      | sub          | sub       | sub      |          |       |     |        |     |        |       |     |     |          |
| Jones, Jonathan                       | DB       | 6            | 6    | 0      | 1   | LCB      | LCB       | LCB      | LCB      | LCB          | X         | LCB      |          |       |     |        |     |        |       |     |     |          |
| Jones, Mac                            | QB       | 4            | 4    | 0      | 3   | QB       | QB        | QB       | X        | Х            | X         | QB       |          |       |     |        |     |        |       |     |     |          |
| Jones, Marcus                         | DB       | 6            | 0    | 0      | 1   | sub      | X         | sub      | sub      | sub          | sub       | sub      |          |       |     |        |     |        |       |     |     |          |
| Judon, Matthew                        | LB       | 7            | 6    | 0      | 0   | LB       | LB        | LB       | LB       | LB           | sub       | sub      |          |       |     |        |     |        |       |     |     |          |
| Langi, Harvey                         | LB       | 2            | 0    | 0      | 0   | sub      | ps        | sub      | Relea    | ased f       | rom į     | oracti   | ce squ   | uad 1 | 0/3 |        |     |        |       |     |     |          |
| McCourty, Devin                       | DB       | 7            | 7    | 0      | 0   | S        | S         | S        | S        | S            | S         | S        |          |       |     |        |     |        |       |     |     |          |
| McMillan, Raekwon                     | LB       | 6            | 1    | 0      | 1   | LB       | sub       | х        | sub      | sub          | sub       | sub      |          |       |     |        |     |        |       |     |     |          |
| Meyers, Jakobi                        | WR       | 5            | 4    | 0      | 2   | WR       | WR        | Х        | Х        | sub          | WR        | WR       |          |       |     |        |     |        |       |     |     | <u> </u> |
| Mills, Jalen                          | DB       | 6            | 6    | 0      | 1   | RCB      | RCB       | _        | Х        | RCB          | RCB       | RCB      |          |       |     |        |     |        |       |     |     | <u> </u> |
| Mitchell, DaMarcus                    | DL       | 6            | 0    | 0      | 1   | sub      | sub       | sub      | sub      | Х            | sub       | sub      |          |       |     |        |     |        |       |     |     | <u> </u> |
| Montgomery II, Ty                     | WR       | 1            | 0    | 0      | 0   | sub      |           | ed on    |          |              |           |          |          |       |     |        |     |        |       |     |     | <u> </u> |
| Murray, Bill                          | OL       | 7            | 7    | 0      | 0   | ps       | ps        | ps       | ps       | ps           | ps        | dnp      |          |       |     |        |     |        |       |     |     |          |
| Onwenu, Mike<br>Parker, DeVante       | OL<br>WR | 7            | 6    | 0      | 0   | RG<br>WR | RG<br>WR  | RG<br>WR | RG<br>WR | RG<br>WR     | RG        | RG<br>WR |          |       |     |        |     |        |       |     |     |          |
| Peppers, Jabrill                      | DB       | 7            | 1    | 0      | 0   | sub      | sub       | DB       | sub      | sub          | sub       | sub      |          |       |     |        |     |        |       |     |     |          |
| Phillips, Adrian                      | DB       | 7            | 6    | 0      | 0   | DB       | DB        | DB       | DB       | DB           | DB        | sub      |          |       |     |        |     |        |       |     |     | -        |
| Roberts, Sam                          | DL       | 4            | 0    | 0      | 3   | Х        | Х         | Х        | sub      |              | sub       |          |          |       |     |        |     |        |       |     |     |          |
| Schooler, Brenden                     | DB       | 7            | 0    | 0      | 0   | sub      |           |          | sub      |              | sub       | sub      |          |       |     |        |     |        |       |     |     |          |
| Slater, Matthew                       | WR       | 7            | 0    | 0      | 0   | sub      | sub       |          |          |              | sub       |          |          |       |     |        |     |        |       |     |     |          |
| Smith, Jonnu                          | TE       | 6            | 2    | 0      | 1   | TE       | sub       |          | _        | х            | TE        | sub      |          |       |     |        |     |        |       |     |     |          |
| Sokol, Matt                           | TE       | 1            | 0    | 0      | 0   | ps       | ps        | ps       | ps       | sub          | ps        | ps       |          |       |     |        |     |        |       |     |     |          |
| Stevenson, Rhamondre                  | RB       | 7            | 2    | 0      | 0   | sub      | sub       | _        | _        | sub          | RB        | RB       |          |       |     |        |     |        |       |     |     |          |
| Strange, Cole                         | OL       | 7            | 7    | 0      | 0   | LG       | LG        | LG       | LG       | LG           | LG        | LG       |          |       |     |        |     |        |       |     |     |          |
| Strong Jr., Pierre                    | RB       | 5            | 0    | 0      | 2   | х        | sub       | sub      | sub      | х            | sub       | sub      |          |       |     |        |     |        |       |     |     |          |
| Tavai, Jahlani                        | LB       | 7            | 3    | 0      | 0   | sub      | sub       |          | sub      | LB           | LB        | LB       |          |       |     |        |     |        |       |     |     |          |
| Thornton, Tyquan                      | WR       | 3            | 1    | 0      | 0   | In       | jured     | Rese     | rve      | sub          | sub       | WR       |          |       |     |        |     |        |       |     |     |          |
| Uche, Josh                            | LB       | 5            | 0    | 0      | 2   | sub      | sub       | sub      | sub      | sub          | х         | х        |          |       |     |        |     |        |       |     |     | <u> </u> |
| Wade, Shaun                           | СВ       | 1            | 0    | 2      | 4   | Х        | dnp       |          | dnp      | х            | sub       | Х        |          |       |     |        |     |        |       |     |     |          |
| Wilson Sr., Mack                      | LB       | 7            | 3    | 0      | 0   | sub      | LB        | LB       | LB       | sub          | sub       |          |          |       |     | L      |     |        |       |     |     |          |
| Wise Jr., Deatrich                    | DL       | 7            | 6    | 0      | 0   | DE       | DE        | DE       | DE       | DE           | DE        | sub      |          |       |     |        |     |        |       |     |     | <u> </u> |
| Wynn, Isaiah                          | OL       | 6            | 6    | 0      | 1   | RT       | RT        | RT       | RT       | RT           | RT        | X        |          |       |     |        |     |        |       |     |     | <u> </u> |
| Zappe, Bailey                         | QB       | 4            | 2    | 0      | 3   | Х        | Х         | Х        | sub      | QB           | QB        | sub      |          |       |     |        |     |        |       |     |     | <u> </u> |
| Totals                                | 1        | 314<br>- pla | 154  | 20     | 44  |          |           |          |          |              |           |          |          |       |     |        |     |        |       |     |     |          |

x - inactive / CAPS - starters / sub - played / dnp - did not play / ps - Practice Squad / JT - Jumbo Tackle

KEY:

Not on active roster



# NEW ENGLAND PATRIOTS 2022 STATS PACK GAME-BY-GAME STARTERS

|   |  |                               |  |  |   | 2022 OF   | FENSIVE                                      | STARTERS B  | Y GAME  |  |  |  |
|---|--|-------------------------------|--|--|---|---|--|---|---|--|--|--|
| Date  | Opponent   | WR                            | LT   | LG   | С   | RG  | RT   | TE  | TE  | WR   | QB   | RB   |
| 09/11   | at Miami   | Parker                        | Brown  | Strange  | Andrews   | Onwenu  | Wynn   | Henry   | Smith   | Meyers   | Mac Jones                                  | D. Harris  |
| 09/18   | at Pittsburgh  | Parker                        | Brown  | Strange  | Andrews   | Onwenu  | Wynn   | Henry   | Humphrey (WR)   | Meyers   | Mac Jones                                  | D. Harris  |
| 09/25   | Baltimore  | Parker                        | Brown  | Strange  | Andrews   | Onwenu  | Wynn   | Henry   | Agholor (WR)  | Bourne   | Mac Jones                                  | D. Harris  |
| 10/02   | at Green Bay   | Parker                        | Brown  | Strange  | Andrews   | Onwenu  | Wynn   | Smith   | Humphrey (WR)   | Agholor  | Hoyer                                      | D. Harris  |
| 10/09   | Detroit  | Parker                        | Brown  | Strange  | Andrews   | Onwenu  | Wynn   | Henry   | Cannon (JT)   | Agholor  | Zappe                                      | D. Harris  |
| 10/16   | at Cleveland   | Meyers                        | Brown  | Strange  | Andrews   | Onwenu  | Wynn   | Henry   | Cannon (JT)   | Smith (TE)                                     | Zappe                                      | Stevenson  |
| 10/24   | Chicago  | Parker                        | Brown  | Strange  | Andrews   | Onwenu  | Cannon                                       | Henry   | Thornton (WR)   | Meyers   | Mac Jones                                  | Stevenson  |
| 10/30   | at NY Jets   |                               |  |  |   |   |  |   |   |  |  |  |
| 11/06   | Indianapolis   |                               |  |  |   |   |  |   |   |  |  |  |
| 11/20   | NY Jets  |                               |  |  |   |   |  |   |   |  |  |  |
| 11/24   | at Minnesota   |                               |  |  |   |   |  |   |   |  |  |  |
| 12/01   | Buffalo  |                               |  |  |   |   |  |   |   |  |  |  |
| 12/12   | at Arizona   |                               |  |  |   |   |  |   |   |  |  |  |
| 12/18   | at Las Vegas   |                               |  |  |   |   |  |   |   |  |  |  |
| 12/24   | Cincinnati   |                               |  |  |   |   |  |   |   |  |  |  |
| 01/01   | Miami  |                               |  |  |   |   |  |   |   |  |  |  |
| 1/7or8  | at Buffalo   |                               |  |  |   |   |  |   |   |  |  |  |
|   |  |                               |  |  |   | 2022 DE   | CENCTVE                                      | CTARTERC R  | VCAME   |  |  |  |
|   |  |                               |  |  |   |   |  | STARTERS B  |   |  |  |  |
| Date  | Opponent   | DL                            | DL   | DL   | LB  | LB  | LB   | DB  | LCB   | RCB  | S  | S  |
| 09/11   | at Miami   | Wise                          | Godchaux   | Guy  | <b>LB</b><br>Judon                                | <b>LB</b><br>Bentley  | <b>LB</b><br>McMillan                        | <b>DB</b><br>Phillips   | LCB<br>Jo. Jones  | Mills  | Dugger                                     | McCourty   |
| 09/11<br>09/18  | at Miami<br>at Pittsburgh  | Wise<br>Wise                  | Godchaux<br>Godchaux   | Guy<br>Guy                                     | LB<br>Judon<br>Judon                              | LB<br>Bentley<br>Bentley  | LB<br>McMillan<br>Wilson                     | <b>DB</b> Phillips Phillips   | LCB Jo. Jones Jo. Jones   | Mills<br>Mills                                 | Dugger<br>Dugger                           | McCourty<br>McCourty   |
| 09/11<br>09/18<br>09/25   | at Miami<br>at Pittsburgh<br>Baltimore   | Wise<br>Wise<br>Wise          | Godchaux<br>Godchaux<br>Godchaux   | Guy<br>Guy<br>Guy                              | LB<br>Judon<br>Judon<br>Judon                     | LB Bentley Bentley Bentley                                      | LB<br>McMillan<br>Wilson<br>Wilson           | Phillips Phillips Phillips  | Jo. Jones Jo. Jones Jo. Jones   | Mills<br>Mills<br>Mills                        | Dugger<br>Dugger<br>Peppers                | McCourty<br>McCourty<br>McCourty                               |
| 09/11<br>09/18<br>09/25<br>10/02  | at Miami<br>at Pittsburgh<br>Baltimore<br>at Green Bay   | Wise<br>Wise<br>Wise<br>Wise  | Godchaux<br>Godchaux<br>Godchaux<br>Godchaux                                     | Guy<br>Guy<br>Guy<br>Barmore                   | LB Judon Judon Judon Judon Judon                  | LB Bentley Bentley Bentley Bentley                              | LB<br>McMillan<br>Wilson<br>Wilson<br>Wilson | Phillips Phillips Phillips Phillips Phillips                            | Jo. Jones Jo. Jones Jo. Jones Jo. Jones   | Mills Mills Mills Jack Jones                   | Dugger Dugger Peppers Dugger               | McCourty<br>McCourty<br>McCourty<br>McCourty                   |
| 09/11<br>09/18<br>09/25<br>10/02<br>10/09   | at Miami<br>at Pittsburgh<br>Baltimore<br>at Green Bay<br>Detroit  | Wise Wise Wise Wise Wise      | Godchaux<br>Godchaux<br>Godchaux<br>Godchaux<br>Godchaux                         | Guy<br>Guy<br>Guy<br>Barmore<br>Barmore        | LB Judon Judon Judon Judon Judon Judon            | Bentley Bentley Bentley Bentley Bentley Bentley                 | LB McMillan Wilson Wilson Wilson Tavai       | Phillips Phillips Phillips Phillips Phillips Phillips                   | Jo. Jones Jo. Jones Jo. Jones Jo. Jones Jo. Jones Jo. Jones                         | Mills Mills Mills Mills Jack Jones Mills       | Dugger  Dugger  Peppers  Dugger  Dugger    | McCourty<br>McCourty<br>McCourty<br>McCourty<br>McCourty       |
| 09/11<br>09/18<br>09/25<br>10/02<br>10/09<br>10/16  | at Miami at Pittsburgh Baltimore at Green Bay Detroit at Cleveland   | Wise Wise Wise Wise Wise Wise | Godchaux<br>Godchaux<br>Godchaux<br>Godchaux<br>Godchaux<br>Godchaux             | Guy<br>Guy<br>Guy<br>Barmore<br>Barmore        | LB Judon Judon Judon Judon Judon Judon Davis (DL) | Bentley Bentley Bentley Bentley Bentley Bentley Bentley         | LB McMillan Wilson Wilson Wilson Tavai Tavai | Phillips Phillips Phillips Phillips Phillips Phillips Phillips Phillips | Jo. Jones Jennings (LB) | Mills Mills Mills Jack Jones Mills Mills       | Dugger Dugger Peppers Dugger Dugger Dugger | McCourty McCourty McCourty McCourty McCourty McCourty          |
| 09/11<br>09/18<br>09/25<br>10/02<br>10/09<br>10/16<br>10/24   | at Miami at Pittsburgh Baltimore at Green Bay Detroit at Cleveland Chicago   | Wise Wise Wise Wise Wise      | Godchaux<br>Godchaux<br>Godchaux<br>Godchaux<br>Godchaux                         | Guy<br>Guy<br>Guy<br>Barmore<br>Barmore        | LB Judon Judon Judon Judon Judon Judon            | Bentley Bentley Bentley Bentley Bentley Bentley                 | LB McMillan Wilson Wilson Wilson Tavai       | Phillips Phillips Phillips Phillips Phillips Phillips                   | Jo. Jones Jo. Jones Jo. Jones Jo. Jones Jo. Jones Jo. Jones                         | Mills Mills Mills Mills Jack Jones Mills       | Dugger  Dugger  Peppers  Dugger  Dugger    | McCourty<br>McCourty<br>McCourty<br>McCourty<br>McCourty       |
| 09/11<br>09/18<br>09/25<br>10/02<br>10/09<br>10/16<br>10/24<br>10/30  | at Miami at Pittsburgh Baltimore at Green Bay Detroit at Cleveland Chicago at NY Jets  | Wise Wise Wise Wise Wise Wise | Godchaux<br>Godchaux<br>Godchaux<br>Godchaux<br>Godchaux<br>Godchaux             | Guy<br>Guy<br>Guy<br>Barmore<br>Barmore        | LB Judon Judon Judon Judon Judon Judon Davis (DL) | Bentley Bentley Bentley Bentley Bentley Bentley Bentley         | LB McMillan Wilson Wilson Wilson Tavai Tavai | Phillips Phillips Phillips Phillips Phillips Phillips Phillips Phillips | Jo. Jones Jennings (LB) | Mills Mills Mills Jack Jones Mills Mills Mills | Dugger Dugger Peppers Dugger Dugger Dugger | McCourty McCourty McCourty McCourty McCourty McCourty McCourty |
| 09/11<br>09/18<br>09/25<br>10/02<br>10/09<br>10/16<br>10/24<br>10/30<br>11/06   | at Miami at Pittsburgh Baltimore at Green Bay Detroit at Cleveland Chicago at NY Jets Indianapolis   | Wise Wise Wise Wise Wise Wise | Godchaux<br>Godchaux<br>Godchaux<br>Godchaux<br>Godchaux<br>Godchaux             | Guy<br>Guy<br>Guy<br>Barmore<br>Barmore        | LB Judon Judon Judon Judon Judon Judon Davis (DL) | Bentley Bentley Bentley Bentley Bentley Bentley Bentley         | LB McMillan Wilson Wilson Wilson Tavai Tavai | Phillips Phillips Phillips Phillips Phillips Phillips Phillips Phillips | Jo. Jones Jennings (LB) | Mills Mills Mills Jack Jones Mills Mills Mills | Dugger Dugger Peppers Dugger Dugger Dugger | McCourty McCourty McCourty McCourty McCourty McCourty McCourty |
| 09/11<br>09/18<br>09/25<br>10/02<br>10/09<br>10/16<br>10/24<br>10/30<br>11/06<br>11/20  | at Miami at Pittsburgh Baltimore at Green Bay Detroit at Cleveland Chicago at NY Jets Indianapolis NY Jets   | Wise Wise Wise Wise Wise Wise | Godchaux<br>Godchaux<br>Godchaux<br>Godchaux<br>Godchaux<br>Godchaux             | Guy<br>Guy<br>Guy<br>Barmore<br>Barmore        | LB Judon Judon Judon Judon Judon Judon Davis (DL) | Bentley Bentley Bentley Bentley Bentley Bentley Bentley         | LB McMillan Wilson Wilson Wilson Tavai Tavai | Phillips Phillips Phillips Phillips Phillips Phillips Phillips Phillips | Jo. Jones Jennings (LB) | Mills Mills Mills Jack Jones Mills Mills Mills | Dugger Dugger Peppers Dugger Dugger Dugger | McCourty McCourty McCourty McCourty McCourty McCourty McCourty |
| 09/11<br>09/18<br>09/25<br>10/02<br>10/09<br>10/16<br>10/24<br>10/30<br>11/06<br>11/20<br>11/24                                     | at Miami at Pittsburgh Baltimore at Green Bay Detroit at Cleveland Chicago at NY Jets Indianapolis NY Jets at Minnesota  | Wise Wise Wise Wise Wise Wise | Godchaux<br>Godchaux<br>Godchaux<br>Godchaux<br>Godchaux<br>Godchaux             | Guy<br>Guy<br>Guy<br>Barmore<br>Barmore        | LB Judon Judon Judon Judon Judon Judon Davis (DL) | Bentley Bentley Bentley Bentley Bentley Bentley Bentley         | LB McMillan Wilson Wilson Wilson Tavai Tavai | Phillips Phillips Phillips Phillips Phillips Phillips Phillips Phillips | Jo. Jones Jennings (LB) | Mills Mills Mills Jack Jones Mills Mills Mills | Dugger Dugger Peppers Dugger Dugger Dugger | McCourty McCourty McCourty McCourty McCourty McCourty          |
| 09/11<br>09/18<br>09/25<br>10/02<br>10/09<br>10/16<br>10/24<br>10/30<br>11/06<br>11/20<br>11/24<br>12/01                            | at Miami at Pittsburgh Baltimore at Green Bay Detroit at Cleveland Chicago at NY Jets Indianapolis NY Jets at Minnesota Buffalo  | Wise Wise Wise Wise Wise Wise | Godchaux<br>Godchaux<br>Godchaux<br>Godchaux<br>Godchaux<br>Godchaux             | Guy<br>Guy<br>Guy<br>Barmore<br>Barmore        | LB Judon Judon Judon Judon Judon Judon Davis (DL) | Bentley Bentley Bentley Bentley Bentley Bentley Bentley         | LB McMillan Wilson Wilson Wilson Tavai Tavai | Phillips Phillips Phillips Phillips Phillips Phillips Phillips Phillips | Jo. Jones Jennings (LB) | Mills Mills Mills Jack Jones Mills Mills Mills | Dugger Dugger Peppers Dugger Dugger Dugger | McCourty McCourty McCourty McCourty McCourty McCourty          |
| 09/11<br>09/18<br>09/25<br>10/02<br>10/09<br>10/16<br>10/24<br>10/30<br>11/06<br>11/20<br>11/24<br>12/01<br>12/12                   | at Miami at Pittsburgh Baltimore at Green Bay Detroit at Cleveland Chicago at NY Jets Indianapolis NY Jets at Minnesota Buffalo at Arizona                               | Wise Wise Wise Wise Wise Wise | Godchaux<br>Godchaux<br>Godchaux<br>Godchaux<br>Godchaux<br>Godchaux             | Guy<br>Guy<br>Guy<br>Barmore<br>Barmore        | LB Judon Judon Judon Judon Judon Judon Davis (DL) | Bentley Bentley Bentley Bentley Bentley Bentley Bentley         | LB McMillan Wilson Wilson Wilson Tavai Tavai | Phillips Phillips Phillips Phillips Phillips Phillips Phillips Phillips | Jo. Jones Jennings (LB) | Mills Mills Mills Jack Jones Mills Mills Mills | Dugger Dugger Peppers Dugger Dugger Dugger | McCourty McCourty McCourty McCourty McCourty McCourty McCourty |
| 09/11<br>09/18<br>09/25<br>10/02<br>10/09<br>10/16<br>10/24<br>10/30<br>11/06<br>11/20<br>11/24<br>12/01<br>12/12<br>12/18          | at Miami at Pittsburgh Baltimore at Green Bay Detroit at Cleveland Chicago at NY Jets Indianapolis NY Jets at Minnesota Buffalo at Arizona at Las Vegas                  | Wise Wise Wise Wise Wise Wise | Godchaux<br>Godchaux<br>Godchaux<br>Godchaux<br>Godchaux<br>Godchaux             | Guy<br>Guy<br>Guy<br>Barmore<br>Barmore        | LB Judon Judon Judon Judon Judon Judon Davis (DL) | Bentley Bentley Bentley Bentley Bentley Bentley Bentley         | LB McMillan Wilson Wilson Wilson Tavai Tavai | Phillips Phillips Phillips Phillips Phillips Phillips Phillips Phillips | Jo. Jones Jennings (LB) | Mills Mills Mills Jack Jones Mills Mills Mills | Dugger Dugger Peppers Dugger Dugger Dugger | McCourty McCourty McCourty McCourty McCourty McCourty McCourty |
| 09/11<br>09/18<br>09/25<br>10/02<br>10/09<br>10/16<br>10/24<br>10/30<br>11/06<br>11/20<br>11/24<br>12/01<br>12/12<br>12/18<br>12/24 | at Miami at Pittsburgh Baltimore at Green Bay Detroit at Cleveland Chicago at NY Jets Indianapolis NY Jets at Minnesota Buffalo at Arizona at Las Vegas Cincinnati       | Wise Wise Wise Wise Wise Wise | Godchaux<br>Godchaux<br>Godchaux<br>Godchaux<br>Godchaux<br>Godchaux             | Guy<br>Guy<br>Guy<br>Barmore<br>Barmore        | LB Judon Judon Judon Judon Judon Judon Davis (DL) | Bentley Bentley Bentley Bentley Bentley Bentley Bentley         | LB McMillan Wilson Wilson Wilson Tavai Tavai | Phillips Phillips Phillips Phillips Phillips Phillips Phillips Phillips | Jo. Jones Jennings (LB) | Mills Mills Mills Jack Jones Mills Mills Mills | Dugger Dugger Peppers Dugger Dugger Dugger | McCourty McCourty McCourty McCourty McCourty McCourty McCourty |
| 09/11<br>09/18<br>09/25<br>10/02<br>10/09<br>10/16<br>10/24<br>10/30<br>11/06<br>11/20<br>12/01<br>12/12<br>12/18<br>12/24<br>01/01 | at Miami at Pittsburgh Baltimore at Green Bay Detroit at Cleveland Chicago at NY Jets Indianapolis NY Jets at Minnesota Buffalo at Arizona at Las Vegas Cincinnati Miami | Wise Wise Wise Wise Wise Wise | Godchaux<br>Godchaux<br>Godchaux<br>Godchaux<br>Godchaux<br>Godchaux             | Guy<br>Guy<br>Guy<br>Barmore<br>Barmore        | LB Judon Judon Judon Judon Judon Judon Davis (DL) | Bentley Bentley Bentley Bentley Bentley Bentley Bentley         | LB McMillan Wilson Wilson Wilson Tavai Tavai | Phillips Phillips Phillips Phillips Phillips Phillips Phillips Phillips | Jo. Jones Jennings (LB) | Mills Mills Mills Jack Jones Mills Mills Mills | Dugger Dugger Peppers Dugger Dugger Dugger | McCourty McCourty McCourty McCourty McCourty McCourty McCourty |
| 09/11<br>09/18<br>09/25<br>10/02<br>10/09<br>10/16<br>10/24<br>10/30<br>11/06<br>11/20<br>11/24<br>12/01<br>12/12<br>12/18<br>12/24 | at Miami at Pittsburgh Baltimore at Green Bay Detroit at Cleveland Chicago at NY Jets Indianapolis NY Jets at Minnesota Buffalo at Arizona at Las Vegas Cincinnati       | Wise Wise Wise Wise Wise Wise | Godchaux<br>Godchaux<br>Godchaux<br>Godchaux<br>Godchaux<br>Godchaux<br>Godchaux | Guy<br>Guy<br>Guy<br>Barmore<br>Barmore<br>Guy | LB Judon Judon Judon Judon Judon Judon Davis (DL) | Bentley Bentley Bentley Bentley Bentley Bentley Bentley Bentley | LB McMillan Wilson Wilson Tavai Tavai        | Phillips Phillips Phillips Phillips Phillips Phillips Phillips Phillips | Jo. Jones Jennings (LB) | Mills Mills Mills Jack Jones Mills Mills Mills | Dugger Dugger Peppers Dugger Dugger Dugger | McCourty McCourty McCourty McCourty McCourty McCourty          |

|        |               |           | 20      | 22 GAME | E-BY-GAN  | 1E INACT   | VES      |           |
|--------|---------------|-----------|---------|---------|-----------|------------|----------|-----------|
| Date   | Opponent      |           |         |         |           |            |          |           |
| 09/11  | at Miami      | Zappe     | Roberts | Bledsoe | Hines     | Wade       | Jennings | Strong    |
| 09/18  | at Pittsburgh | Zappe     | Roberts | Bledsoe | Hines     | Marcus Jon | ies      |           |
| 09/25  | Baltimore     | Zappe     | Roberts | Meyers  | Wade      | McMillan   | Dugger   |           |
| 10/02  | at Green Bay  | Mac Jones | Mills   | Bledsoe | Meyers    | Guy        |          |           |
| 10/09  | Detroit       | Mac Jones | Strong  | Bledsoe | Wade      | Guy        | Smith    | Mitchell  |
| 10/16  | at Cleveland  | Mac Jones | Agholor | Bledsoe | D. Harris | Guy        | Uche     | Jon Jones |
| 10/24  | Chicago       |           |         |         |           |            |          |           |
| 10/30  | at NY Jets    |           |         |         |           |            |          |           |
| 11/06  | Indianapolis  |           |         |         |           |            |          |           |
| 11/20  | NY Jets       |           |         |         |           |            |          |           |
| 11/24  | at Minnesota  |           |         |         |           |            |          |           |
| 12/01  | Buffalo       |           |         |         |           |            |          |           |
| 12/12  | at Arizona    |           |         |         |           |            |          |           |
| 12/18  | at Las Vegas  |           |         |         |           |            |          |           |
| 12/24  | Cincinnati    |           |         |         |           |            |          |           |
| 01/01  | Miami         |           |         |         |           |            |          |           |
| 1/7or8 | at Buffalo    |           |         |         |           |            |          |           |



# 2022 NEW ENGLAND PATRIOTS ROSTER AS OF OCTOBER 25, 2022

| ALPHABETICAL ROSTER |                      |     |      |     |            |    |                        |                        |
|---------------------|----------------------|-----|------|-----|------------|----|------------------------|------------------------|
| #                   | NAME                 | POS | HT   | WT  | BORN       | YR | COLLEGE                | H.S. HOMETOWN          |
| 15                  | Agholor, Nelson      | WR  | 6-0  | 198 | 5/24/1993  | 8  | Southern California    | Tampa, Fla.            |
| 60                  | Andrews, David       | С   | 6-3  | 300 | 7/10/1992  | 8  | Georgia                | Johns Creek, Ga.       |
| 7                   | Bailey, Jake         | Р   | 6-2  | 205 | 6/18/1997  | 4  | Stanford               | Solana Beach, Calif.   |
| 90                  | Barmore, Christian   | DL  | 6-5  | 310 | 7/28/1999  | 2  | Alabama                | Philadelphia, Pa.      |
| 8                   | Bentley, Ja'Whaun    | LB  | 6-2  | 244 | 8/24/1996  | 5  | Purdue                 | Glenarden, Md.         |
| 24                  | Bledsoe, Joshuah     | S   | 5-11 | 201 | 12/30/1998 | 2  | Missouri               | Houston, Texas         |
| 84                  | Bourne, Kendrick     | WR  | 6-1  | 190 | 8/4/1995   | 6  | Eastern Washington     | Portland, Ore.         |
| 77                  | Brown, Trent         | OL  | 6-8  | 370 | 4/13/1993  | 8  | Florida                | Albany, Ga.            |
| 27                  | Bryant, Myles        | DB  | 5-9  | 185 | 1/2/1998   | 3  | Washington             | Pasadena, Claif.       |
| 61                  | Cannon, Marcus       | OL  | 6-6  | 335 | 5/6/1988   | 11 | Texas Christian        | Odessa, Texas          |
| 49                  | Cardona, Joe         | LS  | 6-3  | 245 | 4/16/1992  | 8  | Navy                   | El Cajon, Calif.       |
| 98                  | Davis Jr., Carl      | DL  | 6-5  | 320 | 3/2/1992   | 8  | lowa                   | Detroit, Mich.         |
| 23                  | Dugger, Kyle         | DB  | 6-2  | 220 | 3/22/1996  | 3  | Lenoir-Rhyne           | Decatur, Ga.           |
| 95                  | Ekuale, Daniel       | DL  | 6-3  | 305 | 1/13/1994  | 4  | Washington State       | Pago Pago, Amer. Somoa |
| 65                  | Ferentz, James       | OL  | 6-2  | 300 | 6/5/1989   | 7  | lowa                   | Iowa City, Iowa        |
| 6                   | Folk, Nick           | K   | 6-1  | 222 | 11/5/1984  | 15 | Arizona                | Sherman Oaks, Calif.   |
| 92                  | Godchaux, Davon      | DL  | 6-3  | 311 | 11/11/1994 | 6  | Louisiana State        | Plaquemine, La.        |
| 93                  | Guy Sr., Lawrence    | DL  | 6-4  | 315 | 3/17/1990  | 12 | Arizona State          | Las Vegas, Nev.        |
| 37                  | Harris, Damien       | RB  | 5-11 | 213 | 2/11/1997  | 4  | Alabama                | Richmond, Ky.          |
| 36                  | Harris, Kevin        | RB  | 5-10 | 225 | 11/17/2000 | R  | South Carolina         | Hinesville, Ga.        |
| 85                  | Henry, Hunter        | TE  | 6-5  | 250 | 12/7/1994  | 7  | Arkansas               | Little Rock, Ark.      |
| 63                  | Hines, Chasen        | OL  | 6-3  | 330 | 4/3/2000   | R  | Louisiana State        | Marshall, Texas        |
| 58                  | Jennings, Anfernee   | LB  | 6-3  | 259 | 5/1/1997   | 3  | Alabama                | Dadeville, Ala.        |
| 13                  | Jones, Jack          | DB  | 5-11 | 175 | 12/20/1997 | R  | Arizona State          | Long Beach, Calif.     |
| 31                  | Jones, Jonathan      | DB  | 5-10 | 190 | 9/20/1993  | 7  | Auburn                 | Carrollton, Ga.        |
| 10                  | Jones, Mac           | QB  | 6-3  | 214 | 9/5/1998   | 2  | Alabama                | Jacksonville, Fla.     |
| 25                  | Jones, Marcus        | DB  | 5-8  | 175 | 10/22/1998 | R  | Houston                | Enterprise, Ala.       |
| 9                   | Judon, Matthew       | LB  | 6-3  | 261 | 8/15/1992  | 7  | Grand Valley State     | West Bloomfield, Mich. |
| 32                  | McCourty, Devin      | DB  | 5-10 | 195 | 8/13/1987  | 13 | Rutgers                | Nyack, N.Y.            |
| 50                  | McMillan, Raekwon    | LB  | 6-2  | 242 | 11/17/1995 | 6  | Ohio State             | Hinseville, Ga.        |
| 16                  | Meyers, Jakobi       | WR  | 6-2  | 200 | 11/9/1996  | 4  | North Carolina State   | Lithonia, Ga.          |
| 2                   | Mills, Jalen         | DB  | 6-0  | 191 | 4/6/1994   | 7  | Louisiana State        | Dallas, Texas          |
| 97                  | Mitchell, DaMarcus   | DL  | 6-3  | 260 | 12/13/1998 | R  | Purdue                 | Thibodaux, La.         |
| 71                  | Onwenu, Mike         | OL  | 6-3  | 350 | 12/10/1997 | 3  | Michigan               | Detroit, Mich.         |
| 1                   | Parker, DeVante      | WR  | 6-3  | 219 | 1/20/1993  | 8  | Louisville             | Louisville, Ky.        |
| 3                   | Peppers, Jabrill     | DB  | 5-11 | 215 | 3/4/1995   | 6  | Michigan               | Paramus, N.J.          |
| 21                  | Phillips, Adrian     | DB  | 5-11 | 210 | 3/28/1992  | 9  | Texas                  | Garland, Texas         |
| 96                  | Roberts, Sam         | DL  | 6-5  | 295 | 4/14/1998  | R  | Northwest Missouri St. | Waynesville, Mo.       |
| 41                  | Schooler, Brenden    | DB  | 6-1  | 205 | 5/30/1997  | R  | Texas                  | Dana Point, Calif.     |
| 18                  | Slater, Matthew      | WR  | 6-0  | 205 | 9/9/1985   | 15 | UCLA                   | Anaheim, Calif.        |
| 81                  | Smith, Jonnu         | TE  | 6-3  | 248 | 8/22/1995  | 6  | Florida Internnational | Ocala, Fla.            |
| 38                  | Stevenson, Rhamondre | RB  | 6-0  | 230 | 2/23/1998  | 2  | Oklahoma               | Las Vegas, Nev.        |
| 69                  | Strange, Cole        | OL  | 6-5  | 305 | 7/31/1998  | R  | Chattanooga            | Knoxville, Tenn.       |
| 35                  | Strong Jr., Pierre   | RB  | 5-11 | 205 | 12/10/1998 | R  | South Dakota State     | Little Rock, Ark.      |
| 48                  | Tavai, Jahlani       | LB  | 6-2  | 246 | 9/28/1996  | 4  | Hawaii                 | Inglewood, Calif.      |
| 11                  | Thornton, Tyquan     | WR  | 6-2  | 182 | 8/7/2000   | R  | Baylor                 | Miami, Fla.            |
| 55                  | Uche, Josh           | LB  | 6-3  | 245 | 9/18/1998  | 3  | Michigan               | Miami, Fla.            |
| 26                  | Wade, Shaun          | СВ  | 6-1  | 191 | 9/16/1998  | 2  | Ohio State             | Jacksonville, Fla.     |
| 44                  | Webb, Raleigh        | WR  | 6-2  | 204 | 12/28/1997 | R  | The Citadel            | Acworth, Ga.           |
| 30                  | Wilson Sr., Mack     | LB  | 6-1  | 233 | 2/14/1998  | 4  | Alabama                | Montgomery, Ala.       |
| 91                  | Wise Jr., Deatrich   | DL  | 6-5  | 275 | 7/26/1994  | 6  | Arkansas               | Carrollton, Texas      |
| 76                  | Wynn, Isaiah         | OL  | 6-2  | 310 | 12/9/1995  | 5  | Georgia                | St. Petersburg, Fla.   |
| 4                   | Zappe, Bailey        | QB  | 6-1  | 220 | 4/26/1999  | R  | Western Kentucky       | Victroria, Texas       |

| # NAME POS 1 DeVante Parker WR 2 Jalen Mills DB 3 Jabrill Peppers DB 4 Bailey Zappe QB 6 Nick Folk K 7 Jake Bailey P 8 Ja'Whaun Bentley LB 9 Matthew Judon LB 10 Mac Jones QB 11 Tyquan Thornton WR 13 Jack Jones DB 16 Jakobi Meyers WR 18 Matthew Slater WR 16 Jakobi Meyers WR 18 Matthew Slater WR 21 Adrian Phillips DB 22 Kyle Dugger DB 23 Kyle Dugger DB 24 Joshuah Bledsoe S 25 Marcus Jones DB 26 Shaun Wade CB 27 Myles Bryant DB 30 Mack Wilson Sr. LB 31 Jonathan Jones DB 32 Devin McCourty DB 33 Pierre Strong Jr. RB 36 Kevin Harris RB 37 Damien Harris RB 38 Rhamondre Stevenson RB 41 Brenden Schooler DB 44 Raleigh Webb WR 43 Jahlani Tavai LB 49 Joe Cardona LS 50 Raekwon McMillan LB 51 Josh Uche LB 53 Anfernee Jennings LB 60 David Andrews C 61 Marcus Cannon OL 63 Chasen Hilnes OL 65 James Ferentz OL 66 Islaiah Wynn OL 76 Islaiah Wynn 77 Trent Brown OL 61 Jonnu Smith TE   |    | NUMERICAL ROSTER    |     |
|--|----|---------------------|-----|
| 2         Jalen Mills         DB           3         Jabrill Peppers         DB           4         Bailey Zappe         QB           6         Nick Folk         K           7         Jake Bailey         P           8         JaWhaun Bentley         LB           9         Matthew Judon         LB           10         Mac Jones         QB           11         Tyquan Thornton         WR           13         Jack Jones         DB           15         Nelson Agholor         WR           16         Jakobi Meyers         WR           18         Matthew Slater         WR           21         Adrian Phillips         DB           22         Kyle Dugger         DB           23         Kyle Dugger         DB           24         Joshuah Bledsoe         S           25         Marcus Jones         DB           30         Mack Wilson Sr.         LB           31         Jonathan Jones         DB           32         Devin McCourty         DB           33         Pierre Strong Jr.         RB           34         Rahamondre Stevenson   | #  | NAME                | POS |
| 3  | 1  | DeVante Parker      | WR  |
| 4 Bailey Zappe QB 6 Nick Folk K 7 Jake Bailey P 8 Ja'Whaun Bentley LB 10 Mac Jones QB 11 Tyquan Thornton WR 13 Jack Jones DB 13 Jack Jones DB 14 Tyquan Thornton WR 15 Nelson Agholor WR 16 Jakobi Meyers WR 17 Adrian Phillips DB 18 Matthew Slater WR 19 Adrian Phillips DB 19 Kyle Dugger DB 19 Javobi Meyers DB 20 Mack Wilson SC 21 Marcus Jones DB 22 Joshuah Bledsoe S 25 Marcus Jones DB 26 Shaun Wade CB 27 Myles Bryant DB 30 Mack Wilson Sr. LB 31 Jonathan Jones DB 32 Devin McCourty DB 33 Pierre Strong Jr. RB 34 Kevin Harris RB 36 Kevin Harris RB 37 Damien Harris RB 38 Rhamondre Stevenson RB 44 Raleigh Webb WR 48 Jahlani Tavai LB 49 Joe Cardona LS 50 Raekwon McMillan LB 55 Josh Uche LB 56 Anfernee Jennings LB 60 David Andrews C 61 Marcus Cannon OL 63 Chasen Hines OL 64 James Ferentz OL 65 James Ferentz OL 66 Isaiah Wynn OL 77 Trent Brown OL   | 2  |                     | DB  |
| 6 Nick Folk K 7 Jake Bailey P 8 JaWhaun Bentley LB 9 Matthew Judon LB 10 Mac Jones QB 11 Tyquan Thornton WR 13 Jack Jones DB 15 Nelson Agholor WR 16 Jakobi Meyers WR 18 Matthew Slater WR 21 Adrian Phillips DB 22 Kyle Dugger DB 23 Kyle Dugger DB 24 Joshuah Bledsoe S 25 Marcus Jones DB 26 Shaun Wade CB 27 Myles Bryant DB 30 Mack Wilson Sr. LB 31 Jonathan Jones DB 32 Devin McCourty DB 33 Pierre Strong Jr. RB 34 Damien Harris RB 37 Damien Harris RB 38 Rhamondre Stevenson RB 44 Raleigh Webb WR 48 Jahlani Tavai LB 50 Raekwon McMillan LB 50 Raekwon McMillan LB 51 Josh Uche LB 52 Anfernee Jennings LB 64 Marcus Cannon OL 65 James Ferentz OL 65 Cole Strange OL 76 Isaiah Wynn 76 Isaiah Wynn 77 Trent Brown DL   |    | Jabrill Peppers     |     |
| 7  | 4  |                     | QB  |
| 8 Ja'Whaun Bentley LB 9 Matthew Judon LB 10 Mac Jones QB 11 Tyquan Thornton WR 13 Jack Jones DB 15 Nelson Agholor WR 16 Jakobi Meyers WR 18 Matthew Slater WR 19 Jakobi Meyers DB 20 Kyle Dugger DB 21 Adrian Phillips DB 23 Kyle Dugger DB 24 Joshuah Bledsoe S 25 Marcus Jones DB 26 Shaun Wade CB 27 Myles Bryant DB 30 Mack Wilson Sr. LB 31 Jonathan Jones DB 32 Devin McCourty DB 33 Pierre Strong Jr. RB 34 Kevin Harris RB 36 Kevin Harris RB 37 Damien Harris RB 38 Rhamondre Stevenson RB 41 Brenden Schooler DB 44 Raleigh Webb WR 48 Jahlani Tavai LB 49 Joe Cardona LS 50 Raekwon McMillan LB 55 Josh Uche LB 55 Anfernee Jennings LB 60 David Andrews C 61 Marcus Cannon OL 63 Chasen Hines OL 64 Use Cole Strange OL 65 James Ferentz OL 66 Isaiah Wynn OL 77 Trent Brown OL  | 6  | Nick Folk           |     |
| 9         Matthew Judon         LB           10         Mac Jones         QB           11         Tyquan Thornton         WR           13         Jack Jones         DB           15         Nelson Agholor         WR           16         Jakobi Meyers         WR           18         Matthew Slater         WR           21         Adrian Phillips         DB           23         Kyle Dugger         DB           24         Joshuah Bledsoe         S           25         Marcus Jones         DB           26         Shaun Wade         CB           27         Myles Bryant         DB           30         Mack Wilson Sr.         LB           31         Jonathan Jones         DB           32         Devin McCourty         DB           33         Pierre Strong Jr.         RB           34         Pierre Strong Jr.         RB           35         Pierre Strong Jr.         RB           36         Kevin Harris         RB           37         Damien Harris         RB           38         Rhamondre Stevenson         RB           44         Raleigh We   | 7  | Jake Bailey         | Р   |
| 10         Mac Jones         QB           11         Tyquan Thornton         WR           13         Jack Jones         DB           15         Nelson Agholor         WR           16         Jakobi Meyers         WR           18         Matthew Slater         WR           21         Adrian Phillips         DB           23         Kyle Dugger         DB           24         Joshuah Bledsoe         S           25         Marcus Jones         DB           26         Shaun Wade         CB           27         Myles Bryant         DB           30         Mack Wilson Sr.         LB           31         Jonathan Jones         DB           32         Devin McCourty         DB           33         Evin Harris         RB           34         Kevin Harris         RB           35         Pierre Strong Jr.         RB           38         Rhamondre Stevenson         RB           48         Haleigh Webb         WR           48         Jahlani Tavai         LB           49         Joe Cardona         LS           50         Raekwon McMillan   | 8  | Ja'Whaun Bentley    | LB  |
| 11         Tyquan Thornton         WR           13         Jack Jones         DB           15         Nelson Agholor         WR           16         Jakobi Meyers         WR           18         Matthew Slater         WR           18         Matthew Slater         WR           12         Adrian Phillips         DB           23         Kyle Dugger         DB           24         Joshuah Bledsoe         S           25         Marcus Jones         DB           26         Shaun Wade         CB           27         Myles Bryant         DB           30         Mack Wilson Sr.         LB           31         Jonathan Jones         DB           32         Devin McCourty         DB           35         Pierre Strong Jr.         RB           36         Kevin Harris         RB           38         Rhamondre Stevenson         RB           41         Brenden Schooler         DB           42         Raleigh Webb         WR           43         Jablani Tavai         LB           49         Joe Cardona         LS           55         Anfermee Jen   | 9  | Matthew Judon       | LB  |
| 13         Jack Jones         DB           15         Nelson Agholor         WR           16         Jakobi Meyers         WR           18         Matthew Slater         WR           21         Adrian Phillips         DB           22         Kyle Dugger         DB           24         Joshuah Bledsoe         S           25         Marcus Jones         DB           26         Shaun Wade         CB           27         Myles Bryant         DB           30         Mack Wilson Sr.         LB           31         Jonathan Jones         DB           32         Devin McCourty         DB           33         Pierre Strong Jr.         RB           34         Kevin Harris         RB           35         Pierre Strong Jr.         RB           36         Kevin Harris         RB           37         Damien Harris         RB           38         Rhamondre Stevenson         RB           44         Raleigh Webb         WR           43         Jahlani Tavai         LB           50         Raekwon McMillan         LB           53         Anfernee J   | 10 | Mac Jones           | QB  |
| 15         Nelson Agholor         WR           16         Jakobi Meyers         WR           16         Jakobi Meyers         WR           18         Matthew Slater         WR           21         Adrian Phillips         DB           23         Kyle Dugger         DB           24         Joshuah Bledsoe         S           25         Marcus Jones         DB           26         Shaun Wade         CB           27         Myles Bryant         DB           30         Mack Wilson Sr.         LB           31         Jonathan Jones         DB           32         Devin McCourty         DB           33         Pierre Strong Jr.         RB           34         Kevin Harris         RB           38         Rhamondre Stevenson         RB           48         Handen Schooler         DB           48         Raleigh Webb         WR           49         Joe Cardona         LS           50         Raekwon McMillan         LB           49         Joe Cardona         LS           54         Anfernee Jennings         LB           60         David An   | 11 | Tyquan Thornton     | WR  |
| 16         Jakobi Meyers         WR           18         Matthew Slater         WR           12         Adrian Phillips         DB           23         Kyle Dugger         DB           24         Joshuah Bledsoe         S           25         Marcus Jones         DB           26         Shaun Wade         CB           27         Myles Bryant         DB           30         Mack Wilson Sr.         LB           31         Jonathan Jones         DB           32         Devin McCourty         DB           33         Pierre Strong Jr.         RB           36         Kevin Harris         RB           37         Damien Harris         RB           38         Rhamondre Stevenson         RB           41         Brenden Schooler         DB           43         Raleigh Webb         WR           44         Ballian Tavai         LB           49         Joe Cardona         LS           50         Raekwon McMillan         LB           50         David Andrews         C           60         David Andrews         C           61         Marcus Canno   | 13 | Jack Jones          | DB  |
| 18         Matthew Slater         WR           21         Adrian Phillips         DB           23         Kyle Dugger         DB           24         Joshuah Bledsoe         S           25         Marcus Jones         DB           26         Shaun Wade         CB           27         Myles Bryant         DB           30         Mack Wilson Sr.         LB           31         Jonathan Jones         DB           32         Devin McCourty         DB           35         Pierre Strong Jr.         RB           36         Kevin Harris         RB           37         Damien Harris         RB           38         Rhamondre Stevenson         RB           44         Raleigh Webb         WR           43         Jahlani Tavai         LB           49         Joe Cardona         LS           50         Raekwon McMillan         LB           55         Josh Uche         LB           58         Anfernee Jennings         LB           50         Chasen Hines         OL           61         Marcus Cannon         OL           65         James Ferentz<   | 15 | Nelson Agholor      | WR  |
| 21         Adrian Phillips         DB           23         Kyle Dugger         DB           24         Joshuah Bledsoe         S           25         Marcus Jones         DB           26         Shaun Wade         CB           27         Myles Bryant         DB           30         Mack Wilson Sr.         LB           31         Jonathan Jones         DB           32         Devin McCourty         DB           35         Pierre Strong Jr.         RB           36         Kevin Harris         RB           37         Damien Harris         RB           38         Rhamondre Stevenson         RB           41         Brenden Schooler         DB           43         Jahlani Tavai         LB           49         Joe Cardona         LS           50         Raekwon McMillan         LB           49         Joe Cardona         LS           50         Raekwon McMillan         LB           55         Anfernee Jennings         LB           60         David Andrews         C           61         Marcus Cannon         OL           65         James  | 16 | Jakobi Meyers       | WR  |
| 23         Kyle Dugger         DB           24         Joshuah Bledsoe         S           25         Marcus Jones         DB           26         Shaun Wade         CB           27         Myles Bryant         DB           30         Mack Wilson Sr.         LB           31         Jonathan Jones         DB           32         Devin McCourty         DB           35         Pierre Strong Jr.         RB           36         Kevin Harris         RB           37         Damien Harris         RB           38         Rhamondre Stevenson         RB           41         Brenden Schooler         DB           44         Balaini Tavai         LB           49         Joe Cardona         LS           50         Raekwon McMillan         LB           50         Lobe Cardona         LB           50         Lobe Cardona         LB           50         David Andrews         C           60         David Andrews         C           61         Marcus Cannon         OL           63         Chasen Hines         OL           65         James Ferentz <td>18</td> <td>Matthew Slater</td> <td>WR</td> | 18 | Matthew Slater      | WR  |
| 24         Joshuah Bledsoe         S           25         Marcus Jones         DB           26         Shaun Wade         CB           27         Myles Bryant         DB           30         Mack Wilson Sr.         LB           31         Jonathan Jones         DB           32         Devin McCourty         DB           35         Pierre Strong Jr.         RB           36         Kevin Harris         RB           38         Rhamondre Stevenson         RB           41         Brenden Schooler         DB           43         Jahlani Tavai         LB           44         Jablani Tavai         LB           50         Raekwon McMillan         LB           53         Josh Uche         LB           54         Josh Uche         LB           55         Josh Uche         LB           60         David Andrews         C           61         Marcus Cannon         OL           65         James Ferentz         OL           67         Mike Onwenu         OL           76         Isaiah Wynn         OL           77         Trent Brown   | 21 | Adrian Phillips     | DB  |
| 25         Marcus Jones         DB           26         Shaun Wade         CB           27         Myles Bryant         DB           30         Mack Wilson Sr.         LB           31         Jonathan Jones         DB           32         Devin McCourty         DB           35         Pierre Strong Jr.         RB           36         Kevin Harris         RB           37         Damien Harris         RB           38         Rhamondre Stevenson         RB           41         Brenden Schooler         DB           48         Jahlani Tavai         LB           49         Joe Cardona         LS           50         Raekwon McMillan         LB           49         Joe Cardona         LS           50         Raekwon McMillan         LB           55         Anfernee Jennings         LB           60         David Andrews         C           61         Marcus Cannon         OL           62         Chasen Hines         OL           63         Chasen Hines         OL           64         Lasiah Wynn         OL           77         Trent Brown   | 23 | Kyle Dugger         | DB  |
| 26         Shaun Wade         CB           27         Myles Bryant         DB           30         Mack Wilson Sr.         LB           31         Jonathan Jones         DB           32         Devin McCourty         DB           35         Pierre Strong Jr.         RB           36         Kevin Harris         RB           37         Damien Harris         RB           38         Rhamondre Stevenson         RB           41         Brenden Schooler         DB           43         Alalani Tavai         LB           49         Joe Cardona         LS           50         Raekwon McMillan         LB           50         David Andrews         C           60         David Andrews         C           61         Marcus Cannon         OL           63         Chasen Hines         OL           64         Cole Strange         OL           70         Mike Onwenu         OL           71         Mike Onwenu         OL           81         Jonnu Smith         TE   | 24 | Joshuah Bledsoe     | s   |
| 27         Myles Bryant         DB           30         Mack Wilson Sr.         LB           31         Jonathan Jones         DB           32         Devin McCourty         DB           35         Pierre Strong Jr.         RB           36         Kevin Harris         RB           37         Damien Harris         RB           38         Rhamondre Stevenson         RB           44         Breden Schooler         DB           44         Raleigh Webb         WR           43         Jahlani Tavai         LB           49         Joe Cardona         LS           50         Raekwon McMillan         LB           55         Josh Uche         LB           54         Anfernee Jennings         LB           50         Chasen Hines         C           61         Marcus Cannon         OL           65         James Ferentz         OL           69         Cole Strange         OL           76         Isaiah Wynn         OL           77         Trent Brown         OL           77         Ton Brown         OL   | 25 | Marcus Jones        | DB  |
| 30   | 26 | Shaun Wade          | СВ  |
| 31         Jonathan Jones         DB           32         Devin McCourty         DB           35         Pierre Strong Jr.         RB           36         Kevin Harris         RB           37         Damien Harris         RB           38         Rhamondre Stevenson         RB           41         Brenden Schooler         DB           44         Raleigh Webb         WR           48         Jahlani Tavai         LB           50         Raekwon McMillan         LB           51         Josh Uche         LB           52         Josh Uche         LB           53         Anfernee Jennings         LB           54         Anfernee Jennings         LB           55         Josh Uche         LB           56         Anfernee Jennings         LB           50         Chassen Hines         OL           61         Marcus Cannon         OL           62         Cole Strange         OL           74         Mike Onwenu         OL           75         Isaiah Wynn         OL           77         Trent Brown         OL           77         Trent Brown <td>27</td> <td>Myles Bryant</td> <td>DB</td>  | 27 | Myles Bryant        | DB  |
| 32         Devin McCourty         DB           35         Pierre Strong Jr.         RB           36         Kevin Harris         RB           37         Damien Harris         RB           38         Rhamondre Stevenson         RB           41         Brenden Schooler         DB           44         Raleigh Webb         WR           43         Jahlani Tavai         LB           49         Joe Cardona         LS           50         Raekwon McMillan         LB           55         Josh Uche         LB           58         Anfernee Jennings         LB           60         David Andrews         C           61         Marcus Cannon         OL           63         Chasen Hines         OL           65         James Ferentz         OL           69         Cole Strange         OL           76         Isaiah Wynn         OL           77         Trent Brown         OL           81         Jonnu Smith         TE  | 30 | Mack Wilson Sr.     | LB  |
| 35         Pierre Strong Jr.         RB           36         Kevin Harris         RB           37         Damien Harris         RB           38         Rhamondre Stevenson         RB           48         Brenden Schooler         DB           44         Raleigh Webb         WR           48         Jahlani Tavai         LB           49         Joe Cardona         LS           50         Raekwon McMillan         LB           51         Josh Uche         LB           58         Anfernee Jennings         LB           60         David Andrews         C           61         Marcus Cannon         OL           63         Chasen Hines         OL           65         Cole Strange         OL           71         Mike Onwenu         OL           76         Isaiah Wynn         OL           77         Trent Brown         OL           81         Jonnu Smith         TE   | 31 | Jonathan Jones      | DB  |
| 36         Kevin Harris         RB           37         Damien Harris         RB           38         Rhamondre Stevenson         RB           41         Brenden Schooler         DB           44         Brenden Schooler         DB           44         Jahlani Tavai         LB           49         Joe Cardona         LS           50         Raekwon McMillan         LB           51         Job Uche         LB           52         Anfernee Jennings         LB           50         David Andrews         C           61         Marcus Cannon         OL           63         Chasen Hines         OL           65         James Ferentz         OL           69         Cole Strange         OL           71         Mike Onwenu         OL           76         Isaiah Wyn         OL           77         Trent Brown         OL           81         Jonnu Smith         TE   | 32 | Devin McCourty      | DB  |
| 36         Kevin Harris         RB           37         Damien Harris         RB           38         Rhamondre Stevenson         RB           41         Brenden Schooler         DB           44         Brenden Schooler         DB           44         Jahlani Tavai         LB           49         Joe Cardona         LS           50         Raekwon McMillan         LB           51         Job Uche         LB           52         Anfernee Jennings         LB           50         David Andrews         C           61         Marcus Cannon         OL           63         Chasen Hines         OL           65         James Ferentz         OL           69         Cole Strange         OL           71         Mike Onwenu         OL           76         Isaiah Wyn         OL           77         Trent Brown         OL           81         Jonnu Smith         TE   | 35 | Pierre Strong Jr.   | RB  |
| 38         Rhamondre Stevenson         RB           41         Brenden Schooler         DB           44         Raleigh Webb         WR           48         Jahlani Tavai         LB           49         Joe Cardona         LS           50         Raekwon McMillan         LB           55         Josh Uche         LB           68         Anfernee Jennings         LB           60         David Andrews         C           61         Marcus Cannon         OL           63         Chasen Hines         OL           65         James Ferentz         OL           69         Cole Strange         OL           71         Mike Onwenu         OL           76         Isaiah Wynn         OL           77         Trent Brown         OL           81         Jonnu Smith         TE  | 36 |                     | RB  |
| 41         Brenden Schooler         DB           44         Raleigh Webb         WR           48         Jahlani Tavai         LB           49         Joe Cardona         LS           50         Raekwon McMillan         LB           51         Joeb Uche         LB           52         Anfernee Jennings         LB           60         David Andrews         C           61         Marcus Cannon         OL           63         Chasen Hines         OL           65         James Ferentz         OL           69         Cole Strange         OL           71         Mike Onwenu         OL           76         Isaiah Wynn         OL           77         Trent Brown         OL           81         Jonnu Smith         TE  | 37 | Damien Harris       | RB  |
| 41         Brenden Schooler         DB           44         Raleigh Webb         WR           48         Jahlani Tavai         LB           49         Joe Cardona         LS           50         Raekwon McMillan         LB           51         Josh Uche         LB           60         David Andrews         C           61         Marcus Cannon         OL           63         Chasen Hines         OL           65         James Ferentz         OL           69         Cole Strange         OL           71         Mike Onwenu         OL           76         Isaiah Wynn         OL           77         Trent Brown         OL           81         Jonnu Smith         TE  | 38 | Rhamondre Stevenson | RB  |
| 48         Jahlani Tavai         LB           49         Joe Cardona         LS           50         Raekwon McMillan         LB           55         Josh Uche         LB           58         Anfernee Jennings         LB           60         David Andrews         C           61         Marcus Cannon         OL           63         Chasen Hines         OL           65         James Ferentz         OL           9         Cole Strange         OL           71         Mike Onwenu         OL           76         Isaiah Wynn         OL           77         Trent Brown         OL           81         Jonnu Smith         TE   | 41 |                     | DB  |
| 48         Jahlani Tavai         LB           49         Joe Cardona         LS           50         Raekwon McMillan         LB           55         Josh Uche         LB           58         Anfernee Jennings         LB           60         David Andrews         C           61         Marcus Cannon         OL           63         Chasen Hines         OL           65         James Ferentz         OL           9         Cole Strange         OL           71         Mike Onwenu         OL           76         Isaiah Wynn         OL           77         Trent Brown         OL           81         Jonnu Smith         TE   | 44 | Raleigh Webb        | WR  |
| 49         Joe Cardona         LS           50         Raekwon McMillan         LB           50         Josh Uche         LB           58         Anfernee Jennings         LB           60         David Andrews         C           61         Marcus Cannon         OL           63         Chasen Hines         OL           65         James Ferentz         OL           69         Cole Strange         OL           71         Mike Onwenu         OL           76         Isaiah Wynn         OL           77         Trent Brown         OL           81         Jonnu Smith         TE  | 48 |                     | LB  |
| 55         Josh Uche         LB           58         Anfernee Jennings         LB           60         David Andrews         C           61         Marcus Cannon         OL           63         Chasen Hines         OL           65         James Ferentz         OL           69         Cole Strange         OL           71         Mike Onwenu         OL           76         Isaiah Wynn         OL           77         Trent Brown         OL           81         Jonnu Smith         TE   | 49 |                     | LS  |
| 58         Anfernee Jennings         LB           60         David Andrews         C           61         Marcus Cannon         OL           63         Chasen Hines         OL           65         James Ferentz         OL           69         Cole Strange         OL           71         Mike Onwenu         OL           76         Isaiah Wynn         OL           77         Trent Brown         OL           81         Jonnu Smith         TE   | 50 | Raekwon McMillan    | LB  |
| 60 David Andrews C 61 Marcus Cannon OL 63 Chasen Hines OL 65 James Ferentz OL 69 Cole Strange OL 71 Mike Onwenu OL 76 Isaiah Wynn OL 77 Trent Brown OL 81 Jonnu Smith TE   | 55 | Josh Uche           | LB  |
| 61         Marcus Cannon         OL           63         Chasen Hines         OL           65         James Ferentz         OL           69         Cole Strange         OL           71         Mike Onwenu         OL           76         Isaiah Wynn         OL           77         Trent Brown         OL           81         Jonnu Smith         TE  | 58 | Anfernee Jennings   | LB  |
| 63         Chasen Hines         OL           65         James Ferentz         OL           69         Cole Strange         OL           71         Mike Onwenu         OL           76         Isaiah Wynn         OL           77         Trent Brown         OL           81         Jonnu Smith         TE  | 60 |                     | С   |
| 65         James Ferentz         OL           69         Cole Strange         OL           71         Mike Onwenu         OL           76         Isaiah Wynn         OL           77         Trent Brown         OL           81         Jonnu Smith         TE   | 61 | Marcus Cannon       | OL  |
| 69 Cole Strange OL 71 Mike Onwenu OL 76 Isaiah Wynn OL 77 Trent Brown OL 81 Jonnu Smith TE   | 63 | Chasen Hines        | OL  |
| 69         Cole Strange         OL           71         Mike Onwenu         OL           76         Isaiah Wynn         OL           77         Trent Brown         OL           81         Jonnu Smith         TE   |    |                     | -   |
| 71         Mike Onwenu         OL           76         Isaiah Wynn         OL           77         Trent Brown         OL           81         Jonnu Smith         TE  | 69 |                     | -   |
| 76         Isaiah Wynn         OL           77         Trent Brown         OL           81         Jonnu Smith         TE  |    |                     | -   |
| 77 Trent Brown OL<br>81 Jonnu Smith TE   |    |                     |     |
| 81 Jonnu Smith TE  |    |                     |     |
|  | 81 |                     | _   |
|  | 84 | Kendrick Bourne     | WR  |
| 85 Hunter Henry TE   |    |                     |     |
| 90 Christian Barmore DL  |    |                     |     |
| 91 Deatrich Wise Jr. DL  |    |                     |     |
| 92 Davon Godchaux DL   |    |                     |     |
| 93 Lawrence Guy Sr. DL   |    |                     |     |
| 95 Daniel Ekuale DL  |    |                     |     |
| 96 Sam Roberts DL  |    |                     |     |
| 97 DaMarcus Mitchell DL  |    |                     |     |
| 98 Carl Davis Jr. DL   |    |                     |     |

DDACTICE SOLIAD

| PKA | TICE SQUAD           |     |     |     |            |    |                      |                        |
|-----|----------------------|-----|-----|-----|------------|----|----------------------|------------------------|
| #   | NAME                 | POS | HT  | WT  | BORN       | YR | COLLEGE              | H.S. HOMETOWN          |
| 86  | Bowden Jr., Lynn     | WR  | 6-1 | 203 | 10/14/1997 | 3  | Kentucky             | Youngstown, Ohio       |
| 94  | Carter, Ron'Dell     | DL  | 6-3 | 269 | 7/3/1997   | 3  | James Madison        | Long Reach, Md.        |
| 99  | Collins Sr., Jamie   | LB  | 6-3 | 255 | 10/20/1989 | 10 | Southern Mississippi | McCall Creek, Miss.    |
| 19  | Gilbert, Garrett     | QB  | 6-4 | 221 | 7/1/1991   | 5  | Southern Methodist   | Austin, Texas          |
| 29  | Hawkins, Brad        | DB  | 6-1 | 221 | 7/26/1998  | R  | Michigan             | Camden, N.J.           |
| 83  | Humphrey, Lil'Jordan | WR  | 6-4 | 225 | 4/18/1998  | 3  | Texas                | Southlake, Texas       |
| 45  | McGrone, Cameron     | LB  | 6-1 | 236 | 6/22/2000  | 2  | Michigan             | Indianapolis, Ind.     |
| 43  | Munson, Calvin       | LB  | 6-1 | 235 | 12/27/1994 | 4  | San Diego State      | St. Charles, Mo.       |
| 62  | Murray, Bill         | OL  | 6-4 | 265 | 7/3/1997   | 1  | William & Mary       | Morristown, N.J.       |
| 82  | Nixon, Tre           | WR  | 6-2 | 180 | 1/26/1998  | 1  | Central Florida      | Viera, Fla.            |
| 70  | Pharms Jr., Jeremiah | DL  | 6-3 | 275 | 10/16/1996 | 1  | Friends              | Stockton, Calif.       |
| 74  | Ray, LaBryan         | DL  | 6-4 | 290 | 12/5/1997  | R  | Alabama              | Madison, Ala.          |
| 66  | Russey, Kody         | OL  | 6-2 | 300 | 5/14/1998  | R  | Houston              | Burleson, Texas        |
| 87  | Sokol, Matt          | TE  | 6-5 | 249 | 11/9/1995  | 1  | Michigan State       | Rochester Hills, Mich. |
| 42  | Taylor, J.J.         | RB  | 5-6 | 185 | 1/4/1998   | 3  | Arizona              | Corono, Calif.         |
| 88  | Washington, Scott    | TE  | 6-5 | 247 | 7/26/1997  | 1  | Wake Forest          | Washington, D.C.       |

| PRAC | CTICE SQUAD         |     |
|------|---------------------|-----|
| #    | NAME                | POS |
| 19   | Garrett Gilbert     | QB  |
| 29   | Brad Hawkins        | DB  |
| 42   | J.J. Taylor         | RB  |
| 43   | Calvin Munson       | LB  |
| 45   | Cameron McGrone     | LB  |
| 62   | Bill Murray         | OL  |
| 66   | Kody Russey         | OL  |
| 70   | Jeremiah Pharms Jr. | DL  |
| 74   | LaBryan Ray         | DL  |
| 82   | Tre Nixon           | WR  |
| 83   | Lil'Jordan Humphrey | WR  |
| 86   | Lynn Bowden Jr.     | WR  |
| 87   | Matt Sokol          | TE  |
| 88   | Scotty Washington   | TE  |
| 94   | Ron'Dell Carter     | DL  |
| 99   | Jamie Collins Sr    | I B |

RESERVE/INJURED

| #  | NAME                | POS | HT  | WT  | BORN       | YR | COLLEGE                | H.S. HOMETOWN        |
|----|---------------------|-----|-----|-----|------------|----|------------------------|----------------------|
| 72 | Cajuste, Yodny      | OL  | 6-5 | 310 | 2/21/1996  | 4  | West Virginia          | Miami, Fla.          |
| 5  | Hoyer, Brian        | QB  | 6-2 | 216 | 10/13/1985 | 14 | Michigan State         | North Olmstead, Ohio |
| 14 | Montgomery II, Ty   | WR  | 6-0 | 216 | 1/22/1993  | 8  | Stanford               | Dallas, Texas        |
| 51 | Perkins, Ronnie     | LB  | 6-3 | 253 | 9/29/1999  | 2  | Oklahoma               | St. Louis Mo.        |
| 17 | Wilkerson, Kristian | WR  | 6-2 | 201 | 1/10/1997  | 1  | Southeast Missouri St. | Memphis, Tenn.       |
| 22 | Davis, Cody         | DB  | 6-2 | 203 | 6/6/1989   | 10 | Texas Tech             | Stephenville, Texas  |
| 33 | Williams, Joejuan   | СВ  | 6-3 | 212 | 12/6/1997  | 4  | Vanderbilt             | Nashville, Tenn.     |

| RESE | RVE/INJURED        |     |
|------|--------------------|-----|
| #    | NAME               | POS |
| 5    | Brian Hoyer        | QB  |
| 14   | Ty Montgomery II   | WR  |
| 17   | Kristian Wilkerson | WR  |
| 33   | Joejuan Williams   | CB  |
| 51   | Ronnie Perkins     | LB  |
| 22   | Cody Davis         | DB  |
| 72   | Yodny Cajuste      | OL  |

RESERVE/NON FOOTBALL INJURY

| KLJL | RESERVE/ NON 1 OUTBALE INJOKT |     |     |     |           |            |                 |  |  |
|------|-------------------------------|-----|-----|-----|-----------|------------|-----------------|--|--|
| #    | NAME                          | POS | HT  | WT  | BORN      | YR COLLEGE | H.S. HOMETOWN   |  |  |
| 47   | Nordin, Quinn                 | K   | 6-1 | 196 | 8/16/1998 | 2 Michigan | Rockford, Mich. |  |  |
| 64   | Stueber, Andrew               | OL  | 6-6 | 325 | 7/1/1999  | R Michigan | Darien, Conn.   |  |  |

| RESE | RVE/NON-FOOTBAL | L INJURY |
|------|-----------------|----------|
| #    | NAME            | POS      |
| 47   | Quinn Nordin    | K        |
| ~ 4  | A d Ota b       |          |

HEAD COACH: BILL BELICHICK

ASSISTANTS: Cam Achord, Special Teams Coordinator; Brian Belichick, Safeties; Steve Belichick, Linebackers; V'Angelo Bentley, NFL Coaching Fellowship/Defense;
Troy Brown, Wide Receivers/KitCodering Fellowship; De Houston, Special Teams Assistant; Fyler Hughes, Offensive Assistant; Soe Dudge, Offensive Assistant/Quarterbacks;
Deron Mayo, Strength and Conditioning Assistant; Jerod Mayo, Linebackers; Matt Patricia, Senior Football Advisor/Offensive Line; Mike Pellegrino, Cornerbacks;
Evan Rothstein, Offensive Assistant; Vinnie Sunseri, Running Backs; Billy Yates, Assistant Offensive Line



| # NAME POS HT WT AGE YR COLLEGE                         | HOW ACQ.        |
|---|-----------------|
|   | nou Acq.        |
| 1 DeVante Parker WR 6-3 219 29 8 Louisville             | TR (MIA)-22     |
| 2 Jalen Mills DB 6-0 191 28 7 Louisiana State I         | UFA (PHI)-21    |
| 3 Jabrill Peppers DB 5-11 215 27 6 Michigan I           | UFA (NYG)-22    |
| 4 Bailey Zappe QB 6-1 220 23 R Western Kentucky I       | D4c-22          |
| 6 Nick Folk K 6-1 222 37 15 Arizona I                   | FA-20           |
| 7 Jake Bailey P 6-2 205 25 4 Stanford I                 | D5b-19          |
| 8 Ja'Whaun Bentley LB 6-2 244 26 5 Purdue I             | D5-18           |
| 9 Matthew Judon LB 6-3 261 30 7 Grand Valley State      | UFA (BAL)-21    |
| 10 Mac Jones QB 6-3 214 24 2 Alabama I                  | D1-21           |
| 11 Tyquan Thornton WR 6-2 182 22 R Baylor I             | D2-22           |
| 13 Jack Jones DB 5-11 175 24 R Arizona State I          | D4a-22          |
| 15 Nelson Agholor WR 6-0 198 29 8 Southern California I | UFA (LV)-21     |
| 16 Jakobi Meyers WR 6-2 200 25 4 North Carolina State I | FA-19           |
|   | D5-08           |
|   | UFA (LAC)-20    |
|   | D2a-20          |
| l ' == '  | D6a-21          |
|   | D3-22           |
|   | TR (BAL)-21     |
|   | FA-20           |
|   | TR (CLE)-22     |
|   | FA-16           |
|   | D1-10           |
|   | D4b-22          |
|   | D6a-22          |
|   | D3b-19          |
|   | D36-19<br>D4-21 |
|   | FA-22           |
|   |                 |
|   | FA-22           |
|   | FA-21           |
|   | D5-15           |
| 1   | UFA (LV)-21     |
|   | D2b-20          |
| •   | D3a-20          |
| _ · · · · · · · · · · · · · · · · · · ·                 | FA-15           |
|   | FA-22           |
|   | D6c-22          |
|   | FA-17           |
| 1   | D1-22           |
|   | D6a-20          |
|   | D1a-18          |
|   | TR (LV)-21      |
|   | UFA (TEN)-21    |
|   | UFA (SF)-21     |
|   | UFA (LAC)-21    |
|   | D2-21           |
|   | D4-17           |
| 92 Davon Godchaux DL 6-3 311 27 6 Louisiana State       | UFA (MIA)-21    |
| 93 Lawrence Guy Sr. DL 6-4 315 32 12 Arizona State I    | UFA (BAL)-17    |
| 95 Daniel Ekuale DL 6-3 305 28 4 Washington State I     | FA-22           |
| 96 Sam Roberts DL 6-5 295 24 R Northwest Missouri St. I | D6b-22          |
| 97 DaMarcus Mitchell DL 6-3 260 23 R Purdue I           | FA-22           |
| 98 Carl Davis Jr. DL 6-5 320 30 8 Iowa I                | FA-20           |

PRACTICE SQUAD

| #  | NAME                | POS | HT  | WT  | AGE | YR | COLLEGE              | HOW ACQ.    |
|----|---------------------|-----|-----|-----|-----|----|----------------------|-------------|
| 19 | Garrett Gilbert     | QB  | 6-4 | 221 | 31  | 5  | Southern Methodist   | FA_22       |
| 29 | Brad Hawkins        | DB  | 6-1 | 221 | 24  | R  | Michigan             | FA-22       |
| 42 | J.J. Taylor         | RB  | 5-6 | 185 | 24  | 3  | Arizona              | FA-20       |
| 43 | Calvin Munson       | LB  | 6-1 | 235 | 27  | 4  | San Diego St.        | FA_22       |
| 45 | Cameron McGrone     | LB  | 6-1 | 236 | 22  | 2  | Michigan             | D5-21       |
| 62 | Bill Murray         | OL  | 6-4 | 265 | 25  | 1  | William & Mary       | FA-20       |
| 66 | Kody Russey         | OL  | 6-2 | 300 | 24  | R  | Houston              | FA-22       |
| 70 | Jeremiah Pharms Jr. | DL  | 6-3 | 275 | 26  | 1  | Friends              | FA-22       |
| 74 | LaBryan Ray         | DL  | 6-4 | 290 | 24  | R  | Alabama              | FA-22       |
| 82 | Tre Nixon           | WR  | 6-2 | 180 | 24  | 1  | Central Florida      | D7-21       |
| 83 | Lil'Jordan Humphrey | WR  | 6-4 | 225 | 24  | 3  | Texas                | FA-22       |
| 86 | Lynn Bowden Jr.     | WR  | 6-1 | 203 | 25  | 3  | Kentucky             | FA-22       |
| 87 | Matt Sokol          | TE  | 6-5 | 249 | 26  | 1  | Michigan State       | CW (DET)-22 |
| 88 | Scotty Washington   | TE  | 6-5 | 247 | 25  | 1  | Wake Forest          | FA-22       |
| 94 | Ron'Dell Carter     | DL  | 6-3 | 269 | 25  | 3  | James Madison        | FA-22       |
| 99 | Jamie Collins Sr.   | LB  | 6-3 | 255 | 33  | 10 | Southern Mississippi | FA-22       |

RESERVE/INJURED

| #  | NAME               | POS | HT  | WT  | AGE | YR | COLLEGE                   | DATE       |
|----|--------------------|-----|-----|-----|-----|----|---------------------------|------------|
| 5  | Brian Hoyer        | QB  | 6-2 | 216 | 37  | 14 | Michigan State            | (10/6/22)  |
| 14 | Ty Montgomery II   | WR  | 6-0 | 216 | 29  | 8  | Stanford                  | (9/13/22)  |
| 17 | Kristian Wilkerson | WR  | 6-2 | 201 | 25  | 1  | Southeast Missouri State. | (8/30/22)  |
| 22 | Cody Davis         | DB  | 6-2 | 203 | 33  | 10 | Texas Tech                | (10/18/22) |
| 33 | Joejuan Williams   | СВ  | 6-3 | 212 | 24  | 4  | Vanderbilt                | (8/16/22)  |
| 51 | Ronnie Perkins     | LB  | 6-3 | 253 | 23  | 2  | Oklahoma                  | (8/23/22)  |
| 72 | Yodny Cajuste      | OL  | 6-5 | 310 | 26  | 4  | West Virginia             | (10/1/22)  |

RESERVE/NON FOOTBALL INJURY

| #  | NAME           | POS | HT  | WT  | AGE | YR | COLLEGE  | HOW ACQ. |
|----|----------------|-----|-----|-----|-----|----|----------|----------|
| 47 | Quinn Nordin   | K   | 6-1 | 196 | 24  | 2  | Michigan | FA-21    |
| 64 | Andrew Stueber | OI  | 6-6 | 325 | 23  | R  | Michigan | D7-22    |



# 2022 Positional Roster

|          | 13                                 |          |            |            |                        |         |                                     |                                       |
|----------|------------------------------------|----------|------------|------------|------------------------|---------|-------------------------------------|---------------------------------------|
| _        |                                    |          |            |            | October 25, 2          |         |                                     |                                       |
| #        | NAME                               | POS      | нт         | WT         | DEFENSE (2<br>BORN     | YR      | COLLEGE                             | H.S. HOMETOWN                         |
|          | SIVE LINE (8)                      | D.       |            | 240        | 7/20/4000              | 2       | A1.1                                | 817 1111 8                            |
| 90       | Barmore, Christian                 | DL       | 6-5        | 310        | 7/28/1999              | 2       | Alabama                             | Philadelphia, Pa.                     |
| 98       | Davis Jr., Carl                    | DL       | 6-5        | 320        | 3/2/1992               | 8       | Iowa                                | Detroit, Mich.                        |
| 95       | Ekuale, Daniel                     | DL       | 6-3        | 305        | 1/13/1994              | 4       | Washington State<br>Louisiana State | Pago Pago, American Somoa             |
| 92<br>93 | Godchaux, Davon                    | DL<br>DL | 6-3<br>6-4 | 311        | 11/11/1994             | 6<br>12 | Arizona State                       | Plaquemine, La.                       |
| 97       | Guy Sr., Lawrence                  | DL       |            | 315<br>260 | 3/17/1990              | R       | Purdue                              | Las Vegas, Nev.                       |
| 96       | Mitchell, DaMarcus                 | DL       | 6-3<br>6-5 | 295        | 12/13/1998             | R       |                                     | Thibodaux, La.                        |
| 91       | Roberts, Sam<br>Wise Jr., Deatrich | DL       | 6-5        | 275        | 4/14/1998<br>7/26/1994 | 6       | Northwest Missouri St.<br>Arkansas  | Waynesville, Mo.<br>Carrollton, Texas |
|          | ACKER (7)                          | DL       | 0-3        | 2/3        | 7/20/1994              | U       | Al Kalibab                          | Carrollon, Texas                      |
| 8        | Bentley, Ja'Whaun                  | LB       | 6-2        | 244        | 8/24/1996              | 5       | Purdue                              | Glenarden, Md.                        |
| 58       | Jennings, Anfernee                 | LB       | 6-3        | 259        | 5/1/1997               | 3       | Alabama                             | Dadeville, Ala.                       |
| 9        | Judon, Matthew                     | LB       | 6-3        | 261        | 8/15/1992              | 7       | Grand Valley State                  | West Bloomfield, Mich.                |
| 50       | McMillan, Raekwon                  | LB       | 6-2        | 242        | 11/17/1995             | 6       | Ohio State                          | Hinsevilla, Ga.                       |
| 48       | Tavai, Jahlani                     | LB       | 6-2        | 246        | 9/28/1996              | 4       | Hawaii                              | Inglewood, Calif.                     |
| 55       | Uche, Josh                         | LB       | 6-3        | 245        | 9/18/1998              | 3       | Michigan                            | Miami, Fla.                           |
| 30       | Wilson Sr., Mack                   | LB       | 6-1        | 233        | 2/141998               | 4       | Alabama                             | Montogomery, Ala.                     |
|          | SIVE BACK (12)                     | LD       | 0 1        | 233        | 2/111330               |         | Alabama                             | Honogomery, Ala.                      |
| 24       | Bledsoe, Joshuah                   | S        | 5-11       | 201        | 12/30/1998             | 2       | Missouri                            | Houston, Texas                        |
| 27       | Bryant, Myles                      | DB       | 5-9        | 185        | 1/2/1998               | 3       | Washington                          | Pasadena, Calif                       |
| 23       | Dugger, Kyle                       | DB       | 6-2        | 220        | 3/22/1996              | 3       | Lenoir-Rhyne                        | Decatur, Ga.                          |
| 13       | Jones, Jack                        | DB       | 5-11       | 175        | 12/20/1997             | R       | Arizona State                       | Long Beach, Calif.                    |
| 31       | Jones, Jonathan                    | DB       | 5-10       | 190        | 9/20/1993              | 7       | Auburn                              | Carrollton, Ga.                       |
| 25       | Jones, Marcus                      | DB       | 5-8        | 175        | 10/22/1998             | R       | Houston                             | Enterpirse, Ala.                      |
| 32       | McCourty, Devin                    | DB       | 5-10       | 195        | 8/13/1987              | 13      | Rutgers                             | Nyack, N.Y.                           |
| 2        | Mills, Jalen                       | DB       | 6-0        | 191        | 4/6/1994               | 7       | Louisiana State                     | Dallas, Texas                         |
| 3        | Peppers, Jabrill                   | DB       | 5-11       | 215        | 3/4/1995               | 6       | Michigan                            | Paramus, N.J.                         |
| 21       | Phillips, Adrian                   | DB       | 5-11       | 210        | 3/28/1992              | 9       | Texas                               | Garland, Texas                        |
| 41       | Schooler, Brenden                  | DB       | 6-1        | 205        | 5/30/1997              | R       | Texas                               | Dana Point, Calif.                    |
| 26       | Wade, Shaun                        | СВ       | 6-1        | 191        | 9/16/1998              | 2       | Ohio State                          | Jacksonville, Fla.                    |
| 20       | waac, Shaan                        | CD       | 01         | 171        | OFFENSE (2             |         | Offio State                         | Sucksoffville, Flu.                   |
| #        | NAME                               | POS      | нт         | WT         | BORN                   | YR      | COLLEGE                             | H.S. HOMETOWN                         |
|          | SIVE LINE (8)                      |          |            |            |                        |         |                                     |                                       |
| 60       | Andrews, David                     | С        | 6-3        | 300        | 7/10/1992              | 8       | Georgia                             | Johns Creek, Ga.                      |
| 77       | Brown, Trent                       | OL       | 6-8        | 370        | 4/13/1993              | 8       | Florida                             | Albany, Ga.                           |
| 61       | Cannon, Marcus                     | OL       | 6-6        | 335        | 5/6/1988               | 11      | Texas Christian                     | Odessa, Texas                         |
| 65       | Ferentz, James                     | OL       | 6-2        | 300        | 6/5/1989               | 7       | lowa                                | Iowa City, Iowa                       |
| 63       | Hines, Chasen                      | OL       | 6-3        | 330        | 4/3/2000               | R       | Louisiana State                     | Marshall, Texas                       |
| 71       | Onwenu, Mike                       | OL       | 6-3        | 350        | 12/10/1997             | 3       | Michigan                            | Detroit, Mich.                        |
| 69       | Strange, Cole                      | OL       | 6-5        | 305        | 7/31/1998              | R       | Chattanooga                         | Knoxville, Tenn.                      |
| 76       | Wynn, Isaiah                       | OL       | 6-2        | 310        | 12/9/1995              | 5       | Georgia                             | St. Petersburg, Fla.                  |
|          | TERBACK (2)                        |          |            |            | , . ,                  |         |                                     | 3,                                    |
| 10       | Jones, Mac                         | QB       | 6-3        | 214        | 9/5/1998               | 2       | Alabama                             | Jackconville, Fla.                    |
| 4        | Zappe, Bailey                      | QB       | 6-0        | 210        | 4/26/1999              | R       | Western Kentucky                    | Victoria, Texas                       |
| WIDE     | RECEIVER (7)                       | •        |            |            |                        |         | ,                                   | •                                     |
| 15       | Agholor, Nelson                    | WR       | 6-0        | 198        | 5/24/1993              | 8       | Southern California                 | Tampa, Fla.                           |
| 84       | Bourne, Kendrick                   | WR       | 6-1        | 190        | 8/4/1995               | 6       | Eastern Washington                  | Portland, Ore.                        |
| 16       | Meyers, Jakobi                     | WR       | 6-2        | 200        | 11/9/1996              | 4       | North Carolina State                | Lithonia, Ga.                         |
| 1        | Parker, DeVante                    | WR       | 6-3        | 219        | 1/20/1993              | 8       | Louisville                          | Louisville, Ky.                       |
| 18       | Slater, Matthew                    | WR       | 6-0        | 205        | 9/9/1985               | 15      | UCLA                                | Anaheim, Calif.                       |
| 11       | Thornton, Tyquan                   | WR       | 6-2        | 182        | 8/7/2000               | R       | Baylor                              | Miami, Fla.                           |
| 44       | Webb, Raleigh                      | WR       | 6-2        | 204        | 12/28/1997             | R       | The Citadel                         | Acworth, Ga.                          |
| RUNN     | ING BACK (4)                       |          |            |            |                        |         |                                     |                                       |
| 37       | Harris, Damien                     | RB       | 5-11       | 213        | 2/11/1997              | 4       | Alabama                             | Richmond, Ky.                         |
| 36       | Harris, Kevin                      | RB       | 5-10       | 225        | 11/17/2000             | R       | South Carolina                      | Hinsevilla, Ga.                       |
| 38       | Stevenson, Rhamondre               | RB       | 6-0        | 230        | 2/23/1998              | 2       | Oklahoma                            | Las Vegas, Nev.                       |
| 35       | Strong Jr., Pierre                 | RB       | 5-11       | 205        | 12/10/1998             | R       | South Dakota State                  | Little Rock, Ark.                     |
| TIGHT    | END (2)                            |          |            |            |                        |         |                                     |                                       |
| 85       | Henry, Hunter                      | TE       | 6-5        | 250        | 12/7/1994              | 7       | Arkansas                            | Little Rock, Ark.                     |
| 81       | Smith, Jonnu                       | TE       | 6-3        | 248        | 8/22/1995              | 6       | Florida International               | Ocala, Fla.                           |
|          |                                    |          |            |            | SPECIALISTS            |         |                                     |                                       |
| #        | NAME                               | POS      | HT         | WT         | BORN                   | YR      | COLLEGE                             | H.S. HOMETOWN                         |
|          | ALISTS (3)                         |          |            |            |                        |         |                                     |                                       |
| 7        | Bailey, Jake                       | Р        | 6-2        | 205        | 6/18/1997              | 4       | Stanford                            | Solana Beach, Calif.                  |
| 49       | Cardona, Joe                       | LS       | 6-3        | 245        | 4/16/1992              | 8       | Navy                                | El Cajon, Calif.                      |
| 6        | Folk, Nick                         | K        | 6-1        | 222        | 11/5/1984              | 15      | Arizona                             | Sherman Oaks, Calif.                  |
|          |                                    |          |            |            | ESERVE/INJUF           |         |                                     |                                       |
| #        | NAME                               | POS      | HT         | WT         | BORN                   | YR      | COLLEGE                             | H.S. HOMETOWN                         |
|          | VE/INJURED (7)                     |          |            |            |                        |         |                                     |                                       |
| 72       | Cajuste, Yodny                     | OL       | 6-5        | 310        | 2/21/1996              | 4       | West Virginia                       | Miami, Fla.                           |
| 22       | Davis, Cody                        | DB       | 6-2        | 203        | 6/6/1989               | 10      | Texas Tech                          | Stephenville, Texas                   |
| 5        | Hoyer, Brian                       | QB       | 6-2        | 216        | 10/13/1985             | 14      | Michigan State                      | North Olmsted, Ohio                   |
| 14       | Montgomery II, Ty                  | WR       | 6-0        | 216        | 1/22/1993              | 8       | Stanford                            | Dallas, Texas                         |
| 51       | Perkins, Ronnie                    | LB       | 6-3        | 253        | 9/29/1999              | 2       | Oklahoma                            | St. Louis, Mo.                        |
| 17       | Wilkerson, Kristian                | WR       | 6-2        | 201        | 1/10/1997              | 1       | Southeast Missouri State            | Memphis, Tenn.                        |
| 33       | Williams, Joejuan                  | СВ       | 6-3        | 212        | 12/6/1997              | 4       | Vanderbilt                          | Nashville, Tenn.                      |
|          |                                    |          |            | RESERVE    | /NON-FOOTBA            | LL INJ  |                                     |                                       |
| #        | NAME                               | POS      | HT         | WT         | BORN                   | YR      | COLLEGE                             | H.S. HOMETOWN                         |
| RESER    | VE/NFI (2)                         |          |            |            | ·                      |         |                                     |                                       |
| 47       | Nordin, Quinn                      | K        | 6-1        | 196        | 8/16/1998              | 2       | Michigan                            | Rockford, Mich.                       |
| 64       | Stueber, Andrew                    | OL       | 6-6        | 325        | 7/1/1998               | R       | Michigan                            | Darien, Conn.                         |
|          |                                    |          |            |            |                        |         |                                     |                                       |



| UPDATED:            | October 25, 2022  |   | WAIVERS (0) /  | ROOKIE AND FIRST-YEAR  |
|---------------------|---|---|--|--|
| <u>YEAR</u><br>2008 | DRAFTEES (25) Matthew Slater (5)  | VETERAN FREE AGENTS (17)  |  | FREE AGENTS (7)  |
| 2010                | Devin McCourty (1)  |   |  |  |
| 2015                | Joe Cardona (5)   |   |  | David Andrews (fa)   |
| 2016                |   |   |  | Jonathan Jones (fa)  |
| 2017                | Deatrich Wise Jr. (4)   | James Ferentz (fa) (HOU)<br>Lawrence Guy Sr. (7) (GB)   |  |  |
| 2018                | Isaiah Wynn (1a)<br>Ja'Whaun Bentley (5)  |   |  |  |
| 2019                | Damien Harris (3b)<br>Jake Bailey (5b)  | Nick Folk (6) (DAL)   |  | Jakobi Meyers (fa)   |
| 2020                | Kyle Dugger (2a)<br>Josh Uche (2b)<br>Anfernee Jennings (3a)<br>Mike Onwenu (6a)  | Carl Davis Jr. (3) (BAL)<br>Adrian Phillips (fa) (SD)   |  | Myles Bryant (fa)  |
| 2021                | Mac Jones (1)<br>Christian Barmore (2)<br>Rhamondre Stevenson (4)<br>Joshuah Bledsoe (6a)   | Nelson Agholor (1) (PHI) Kendrick Bourne (fa) (SF) Davon Godchaux (5) (MIA) Hunter Henry (2) (LAC) Matthew Judon (5) (BAL) Raekwon McMillan (2) (MIA) Jalen Mills (7) (PHI) Jahlani Tavai (2) (DET) Jonnu Smith (3) (TEN) | Trent Brown (7) (tr-LV)<br>Shaun Wade (5) (tr-BAL)   |  |
| 2022                | Cole Strange (1) Tyquan Thornton (2) Marcus Jones (3) Jack Jones (4a) Pierre Strong Jr. (4b) Bailey Zappe (4c) Kevin Harris (6a) Sam Roberts (6b) Chasen Hines (6c) | Marcus Cannon (5) (NE) Daniel Ekuale (fa) (CLE) Jabrill Peppers (1) (CLE)   | DeVante Parker (1) (tr-MIA)<br>Mack Wilson Sr. (5) (tr-CLE)  | DaMarcus Mitchell (fa)<br>Brenden Schooler (fa)<br>Raleigh Webb (fa) (BAL) |
| (#) – indica        | m in parenthesis is the playo<br>tes round drafted<br>stes non-drafted free agents  |   | RESERVE/INJURED Yodny Cajuste (3c) Cody Davis (fa) (STL) Brian Hoyer (fa) (NE) Ty Montgomery II (3) (GB) Ronnie Perkins (3) Kristian Wilkerson (fa) (TEN) Joejuan Williams (2) | RESERVE/NFI LIST Quinn Nordin (fa) Andrew Stueber (7)                      |



### **Unofficial depth chart compiled by Patriots Media Relations**

|          | Unomiciai d   | •                              | a by Patriots Media i                | Relations   |
|----------|---|--------------------------------|--------------------------------------|-------------|
|          | 45.11   | OFFE                           |                                      |             |
| WR:      | 15 Nelson Agholor   | 84 Kendrick Bourne             | 11 Tyquan Thornton 18 Matthew Slater |             |
| LT:      | 77 Trent Brown  | 63 Chasen Hines                |                                      |             |
| LG:      | 69 Cole Strange   | 65 James Ferentz               |                                      |             |
| C:       | 60 David Andrews  | 65 James Ferentz               |                                      |             |
| RG:      | 71 Mike Onwenu  | 65 James Ferentz               |                                      |             |
| RT:      | 76 Isaiah Wynn  | 61 Marcus Cannon               |                                      |             |
| TE:      | 85 Hunter Henry OR  | 81 Jonnu Smith                 |                                      |             |
| WR:      | 16 Jakobi Meyers  | 1 DeVante Parker               | 44 Raleigh Webb                      |             |
| QB:      | 10 Mac Jones  | 4 Bailey Zappe                 |                                      |             |
| RB:      | 37 Damien Harris  | 35 Pierre Strong Jr.           |                                      |             |
| RB:      | 38 Rhamondre Stevenson                                    | 36 Kevin Harris                |                                      |             |
|          |   | DEFE                           | NSE                                  |             |
| LE:      | 91 Deatrich Wise Jr.                                      | 97 DaMarcus Mitchell           | 96 Sam Roberts                       |             |
| DL:      | 92 Davon Godchaux   | 98 Carl Davis Jr.              |                                      |             |
| DL:      | 90 Christian Barmore                                      | 95 Daniel Ekuale               |                                      |             |
| RE:      | 93 Lawrence Guy Sr.                                       | 96 Sam Roberts                 |                                      |             |
| LB:      | 9 Matthew Judon   | 55 Josh Uche                   | 58 Anfernee Jennings                 |             |
| LB:      | 8 Ja'Whaun Bentley  | 30 Mack Wilson Sr.             |                                      |             |
| LB:      | 48 Jahlani Tavai  | 50 Raekwon McMillan            |                                      |             |
| LCB:     | 31 Jonathan Jones   | 13 Jack Jones                  | 25 Marcus Jones                      |             |
| RCB:     | 2 Jalen Mills   | 27 Myles Bryant                | 26 Shaun Wade                        |             |
| S:       | 23 Kyle Dugger  | 21 Adrian Phillips             | 24 Joshuah Bledsoe                   |             |
| S:       | 32 Devin McCourty   | 3 Jabrill Peppers              | 41 Brenden Schooler                  |             |
|          |   | SPECIAL                        | . TEAMS                              |             |
| K:       | 6 Nick Folk   |                                |                                      |             |
| P:<br>H: | 7 Jake Bailey   |                                |                                      |             |
| PR:      | 7 Jake Bailey   | 27 Myles Prient                |                                      |             |
| KR:      | <ul><li>25 Marcus Jones</li><li>25 Marcus Jones</li></ul> | 27 Myles Bryant 23 Kyle Dugger |                                      |             |
| LS:      | 49 Joe Cardona  | 25 Nyle Duggel                 |                                      |             |
| LJ.      | TO JUE CAIUUIIA   | PRONUNICAT                     | TION GUIDE                           |             |
| Nelso    | n Agholor   | AGG-uh-lore                    | Mike Onwenu                          | oh-WHEN-new |
|          | naun Bentley  | ja-WHAN                        | Jabrill Peppers                      | juh-BRILL   |
| Joe C    | ardona  | car-DOAN-a                     | Jonnu Smith                          | JAH-new     |

| PRONUNICATION GUIDE |                   |                     |                   |  |  |  |
|---------------------|-------------------|---------------------|-------------------|--|--|--|
| Nelson Agholor      | AGG-uh-lore       | Mike Onwenu         | oh-WHEN-new       |  |  |  |
| Ja'Whaun Bentley    | ja-WHAN           | Jabrill Peppers     | juh-BRILL         |  |  |  |
| Joe Cardona         | car-DOAN-a        | Jonnu Smith         | JAH-new           |  |  |  |
| Daniel Ekuale       | ee-QWALL-lay      | Rhamondre Stevenson | ruh-MON-dray      |  |  |  |
| James Ferentz       | FAIR-ins          | Jahlani Tavai       | ja-LAN-EE TAH-vie |  |  |  |
| Davon Godchaux      | duh-VAHN GOD-chaw | Tyquan Thornton     | tie-QUAN          |  |  |  |
| Damien Harris       | day-MEE-en        | Josh Uche           | OO-chay           |  |  |  |
| Matthew Judon       | JOO-don           | Deatrich Wise Jr.   | DEE-tritch        |  |  |  |
| Raekwon McMillan    | RAY-kwon          | Isaiah Wynn         | eye-ZAY-ah WIN    |  |  |  |
| Jalen Mills         | JAY-lin           | Bailey Zappe        | ZAPP-ee           |  |  |  |



# **2022 TRANSACTIONS**

### UPDATED: OCTOBER 25, 2022

| ATED. OCTOBER 2        | 3, 2022                               |  |
|------------------------|---------------------------------------|--|
| JANUARY 2022           |                                       |  |
| 1/17/2022              | Nixon, Tre                            | Signed to a future contract                                |
| 1/17/2022              |                                       | Signed to a future contract                                |
| 1/17/2022              |                                       | Signed to a future contract                                |
| 1/17/2022              | Ozigbo, Devine<br>Sherman, Will       | Signed to a future contract<br>Signed to a future contract |
|                        | Wilkerson, Kristian                   | Signed to a future contract                                |
| 1/18/2022              | Hambright, Arlington                  | Signed to a future contract                                |
| 1/25/2022              | Ekuale, Daniel                        | Signed to a future contract                                |
| 1/27/2022              | Desjarlais, Drew                      | Signed to a future contract                                |
| FEBRUARY 2022          |                                       |  |
| 2/7/2022               | Murray, Bill                          | Signed to a future contract                                |
|                        |                                       |  |
| MARCH 2022             | Van Noy, Kyle                         | Released   |
|                        | Ferentz, James                        | Signed   |
|                        | Mitchell, Terrance                    | Signed   |
| 3/17/2022              | Wilson Sr., Mack                      | Acquired Via Trade (Cleveland)                             |
|                        | Winovich, Chase                       | Traded to Cleveland  |
|                        | Mason, Shaq<br>White, James           | Traded to Tampa Bay<br>Re-signed                           |
|                        | Montgomery, Ty                        | Signed   |
|                        | Bentley, Ja'Whuan                     | Re-signed  |
| 3/21/2022              | Folk, Nick                            | Re-signed  |
| 3/23/2022<br>3/24/2022 |                                       | Re-signed<br>Signed  |
| 3/24/2022              | butter, i-laicoim                     | Signed   |
| APRIL 2022             |                                       |  |
| 4/4/2022               | Peppers, Jabrill                      | Signed   |
| 4/5/2022               |                                       | Acquired Via Trade (Miami)                                 |
| 4/27/2022              | Davis Jr., Carl<br>Strangem Cole      | Re-signed<br>Drafted                                       |
|                        | Thornton, Tyquan                      | Drafted  |
|                        | Jones, Marcus                         | Drafted  |
| 4/30/2022              | Jones, Jack                           | Drafted  |
| 4/30/2022              |                                       | Drafted  |
| 4/30/2022<br>4/30/2022 | Zappe, Bailey<br>Harris, Kevin        | Drafted<br>Drafted   |
|                        | Roberts, Sam                          | Drafted  |
| 4/30/2022              | Hines, Chasen                         | Drafted  |
| 4/30/2022              | Stueber, Andrew                       | Drafted  |
| MAY 2022               |                                       |  |
|                        | Ozigbo, Devine                        | Released   |
|                        | Hall, Terez                           | Released   |
|                        | Hafford, Devin                        | Signed   |
| 5/9/2022<br>5/9/2022   |                                       | Signed<br>Signed   |
| 5/9/2022               |                                       | Signed   |
| 5/9/2022               | Ray, LaBryan                          | Signed   |
|                        | Russey, Kody                          | Signed   |
| 5/9/2022<br>5/9/2022   | Schooler, Brenden<br>Shanahan, Liam   | Signed<br>Signed   |
|                        | Sokol, Matt                           | Claimed off waivers (Detroit)                              |
| 5/13/2022              | Stidham, Jarrett                      | Traded to Las Vagas  |
|                        | Jones, Marcus                         | Signed/Draft Choice  |
| 5/13/2022              | Harris, Kevin<br>Roberts, Sam         | Signed/Draft Choice<br>Signed/Draft Choice                 |
| 5/16/2022              |                                       | Signed   |
| 5/16/2022              | Hines, Chasen                         | Signed/Draft Choice  |
| 5/16/2022              |                                       | Signed/Draft Choice  |
| 5/16/2022<br>5/16/2022 | Hafford, Devin<br>King, D'Eriq        | Released<br>Released                                       |
| 5/10/2022              | King, D Liiq                          | Released   |
| JUNE 2022              |                                       |  |
| 6/9/2022               | Jones, Jack                           | Signed/Draft Choice  |
|                        | Vizcaino, Tristan<br>Nordin, Quinn    | Signed<br>Released   |
| 6/16/2022              | Meyers, Jakobi                        | Released<br>Re-signed                                      |
| 6/16/2022              |                                       | Signed   |
|                        | Strong Jr., Pierre                    | Signed/Draft Choice  |
| 6/21/2022<br>6/23/2022 | Williams, Darryl                      | Signed Signed/Draft Choice                                 |
| 6/23/2022              | Strange, Cole<br>Thornton, Tyquan     | Signed/Draft Choice  |
| 6/23/2022              | Zappe, Bailey                         | Signed/Draft Choice  |
|                        |                                       |  |
| JULY 2022              | Harry, N'Keal                         | Traded to Chicago  |
|                        | Reiter, Ross                          | Released   |
| 7/19/2022              | Pharms Jr., Jeremiah                  | Signed   |
| 7/22/2022              | Cowart, Byron                         | Released   |
| 7/22/2022              |                                       | Reserve/Retired  |
|                        | Williams, Darryl<br>Hammond, Josh     | Released<br>Signed   |
| ,,23,2022              | Tidiiiiiona, sosii                    | 5.gca  |
| AUGUST 2022            | EU: 11 3 1                            | 6: 1   |
| 8/2/2022               |                                       | Signed   |
| 8/2/2022<br>8/3/2022   | Hawkins, Brad<br>Wieland, Nate        | Signed<br>Signed   |
|                        | White, James                          | Reserve/Retired  |
|                        | Hafford, Devin                        | Signed   |
| 8/16/2022              | Julien, Jake                          | Released   |
| 8/16/2022<br>8/16/2022 |                                       | Reserve/Injured  |
|                        | Williams, Joejuan<br>Wydermyer, Jalen | Reserve/Injured<br>Signed                                  |
|                        | Elliott, Jalen                        | Released   |
| 8/20/2022              | Hafford, Devin                        | Released   |
|                        | Keene, Dalton                         | Released   |
| 8/23/2022<br>8/23/2022 | Perkins, Ronnie<br>Stueber, Andrew    | Reserve/Injured<br>Reserve/NFI List                        |
| -, 25, 2522            |                                       |  |

| RAN                      | ISACT                                    | rions  |
|--------------------------|--|--|
| August 2022              | (Continued)                              |  |
| 8/25/2022                | Butler, MacIcolm                         | Released from Reseve/Injured   |
| 8/30/2022                | Anderson, Henry                          | Placed on Reserve/Injured  |
| 8/30/2022                | Wilkerson, Kristian                      | Placed on Reserve/Injured  |
| 8/30/2022<br>8/30/2022   | Asiasi, Devin<br>Bethel, Justin          | Released<br>Released   |
| 8/30/2022                | Desjarlais, Drew                         | Released   |
| 8/30/2022                | Durant, Yasir                            | Released   |
| 8/30/2022                | Ferentz, James                           | Released   |
| 8/30/2022                | Hambright, Arlington                     | Released   |
| 8/30/2022<br>8/30/2022   | Hammond, Josh<br>Harris, Kevin           | Released<br>Released   |
| 8/30/2022                | Hawkins, Brad                            | Released   |
| 8/30/2022                | Humphrey, Lil'Jordan                     | Released   |
| 8/30/2022                | Langi, Harvey                            | Released   |
| 8/30/2022                | McGrone, Cameron                         | Released   |
| 8/30/2022<br>8/30/2022   | Mitchell, Terrance<br>Murray, Bill       | Released<br>Released   |
| 8/30/2022                | Nixon, Tre                               | Released   |
| 8/30/2022                | Pharms Jr., Jeremiah                     | Released   |
| 8/30/2022                | Ray, LaBryan                             | Released   |
| 8/30/2022                | Russey, Kody                             | Released   |
| 8/30/2022<br>8/30/2022   | Sherman, Will<br>Sokol, Matt             | Released<br>Released   |
| 8/30/2022                | Taylor, J.J.                             | Released   |
| 8/30/2022                | Vizcaino, Tristan                        | Released   |
| 8/30/2022                | Wieland, Nate                            | Released   |
| 8/30/2022                | Wydermyer, Jalen<br>Ferentz, James       | Released   |
| 8/31/2022<br>8/31/2022   | Harris, Kevin                            | Signed to the practice squad<br>Signed to the practice squad               |
| 8/31/2022                | Hawkins, Brad                            | Signed to the practice squad   |
| 8/31/2022                | Humphrey, Lil'Jordan                     | Signed to the practice squad   |
| 8/31/2022                | Langi, Harvey                            | Signed to the practice squad   |
| 8/31/2022<br>8/31/2022   | McGrone, Cameron                         | Signed to the practice squad<br>Signed to the practice squad               |
| 8/31/2022                | Mitchell, Terrance<br>Murray, Bill       | Signed to the practice squad Signed to the practice squad                  |
| 8/31/2022                | Nixon, Tre                               | Signed to the practice squad   |
| 8/31/2022                | Pharms Jr., Jeremiah                     | Signed to the practice squad   |
| 8/31/2022                | Ray, LaBryan                             | Signed to the practice squad   |
| 8/31/2022                | Russey, Kody                             | Signed to the practice squad   |
| 8/31/2022<br>8/31/2022   | Sokol, Matt<br>Taylor, J.J.              | Signed to the practice squad Signed to the practice squad                  |
| 8/31/2022                | Wydermyer, Jalen                         | Signed to the practice squad   |
| SEPTEMBER                | 2022                                     |  |
| 9/1/2022                 | Bowden Jr., Lynn                         | Signed to the practice squad   |
| 9/1/2022                 | Thornton, Tyquan                         | Placed on Resesrve/Injured   |
| 9/1/2022                 | Anderson, Henry                          | Released from injured reserve  |
| 9/6/2022<br>9/6/2022     | Ferentz, James<br>Treadwell, Laquon      | Signed from the practice squad<br>Signed to the practice squad             |
| 9/10/2022                | Humphrey, Lil'Jordan                     | Elevated to the active roster  |
| 9/10/2022                | Langi, Harvey                            | Elevated to the active roster  |
| 9/12/2022                | Humphrey, Lil'Jordan                     | Reverted back to the practice squad  |
| 9/12/2022                | Langi, Harvey                            | Reverted back to the practice squad  |
| 9/13/2022<br>9/13/2022   | Humphrey, Lil'Jordan<br>Montgomery, Ty   | Signed from the practice squad<br>Placed on Resesrve/Injured               |
| 9/13/2022                | Cannon, Marcus                           | Signed to the practice squad   |
| 9/20/2022                | Washington, Scotty                       | Signed to the practice squad   |
| 9/20/2022                | Wydermyer, Jalen                         | Released from the practice squad   |
| 9/21/2022                | Mitchell, Terrance                       | Signed to Tennessee 53-man roster  |
| 9/21/2022<br>9/21/2022   | Herron, Justin<br>Vizcaino, Tristan      | Traded to Las Vegas<br>Signed to the practice squad                        |
| 9/24/2022                | Langi, Harvey                            | Elevated to the active roster  |
| 9/26/2022                | Langi, Harvey                            | Reverted back to the practice squad  |
| OCTOBER 2022             |  |  |
| 10/1/2022                | Cajuste, Yodny                           | Placed on Reserve/Injured  |
| 10/1/2022                | Cannon, Marcus<br>Cannon, Marcus         | Elavated to the active roster  |
| 10/3/2022<br>10/3/2022   | Collins Sr., Jamie                       | Reverted back to the practice squad<br>Signed to the practice squad        |
| 10/3/2022                | Langi, Harvey                            | Released from the practice squad   |
| 10/4/2022                | Treadwell, Laquon                        | Released from the practice squad   |
| 10/5/2022                | Cannon, Marcus                           | Signed from the practice squad   |
| 10/5/2022                | Gilbert, Garrett                         | Signed to the practice squad   |
| 10/5/2022<br>10/6/2022   | Gutierrez, Sebastian<br>Hoyer, Brian     | Signed to the practice squad<br>Placed on Reserve/Injured                  |
| 10/8/2022                | Thornton, Tyqun                          | Activated to the 53-man roster   |
| 10/8/2022                | Gilbert, Garrett                         | Elavated to the active roster  |
| 10/8/2022                | Sokol, Matt                              | Elavated to the active roster  |
| 10/10/2022<br>10/10/2022 | Gilbert, Garrett<br>Sokol, Matt          | Reverted back to the practice squad<br>Reverted back to the practice squad |
| 10/11/2022               | Humphrey, Lil'Jordan                     | Released   |
| 10/11/2022               | Gutierrez, Sebastian                     | Released from the practice squad   |
| 10/12/2022               | Munson, Calvin                           | Signed to the practice squad   |
| 10/13/2022               | Harris, Kevin                            | Signed from the practice squad   |
| 10/13/2022<br>10/15/2022 | Humphrey, Lil'Jordan<br>Gilbert, Garrett | Signed to the practice squad<br>Elavated to the active roster              |



Collins Sr., Jamie Murray, Bill Collins Sr., Jamie Murray, Bill

10/15/2022 10/15/2022 10/15/2022 10/17/2022 10/17/2022

10/17/2022 10/18/2022 10/18/2022 10/19/2022 10/19/2022

10/19/2022 10/24/2022 10/24/2022 10/25/2022 10/25/2022



### **SERIES HISTORY**





The New England Patriots and New York Jets will meet for the first of two meetings this season when the Patriots travel to the Jets. The Patriots enter this week with 12 straight wins over the Jets, including series sweeps in each of the last six seasons. The 12 straight wins are second in team history to the 15 straight wins the Patriots had over Buffalo (2003-10) and the six straight series sweeps are second to seven straight over Buffalo (2004-10).

Overall, the Patriots have 22 series sweeps over the Jets with 13 under Bill Belichick and 15 under Robert Kraft.

New England leads the series, 71-54-1 overall. The Patriots are 38-25-1 all-time in home games against the Jets, including 18-4 at Gillette Stadium.

The teams have played in the postseason three times - a 1985 Wild Card game, a 2006 Wild Card game and an AFC Divisional game in 2010. New England beat the Jets, 26-14, in 1985 at the Meadowlands en route to Super Bowl XX. In 2006, the Patriots defeated the Jets, 37-16, at Gillette Stadium and the Jets beat the Patriots, 28-21, in the 2010 Divisional playoff game in Foxborough.

New England is 42-16 against the Jets since Robert Kraft purchased the team in 1994.

New England's 71 overall victories over the Jets (including two playoff wins) are the second-most over any single opponent, trailing only the 77 all-time wins over Buffalo.

# NEW ENGLAND 71, NEW YORK 54, 1 TIE (INCLUDING NEW ENGLAND 2, NEW YORK 1 IN PLAYOFFS)

| Home Record                  | 38-25-1 (incl. 1-1 in playoffs)      |
|------------------------------|--------------------------------------|
| Record in Foxborough         | 34-19                                |
| Gillette Stadium             | 18-4 (incl. 1-1 playoffs)            |
| Foxboro Stadium              | 16-15                                |
| Record in Boston             | 4-5-1                                |
| Record in Birmingham, Ala    | 0-1                                  |
| Road Record                  | 33-29 (incl. 1-0 in playoffs)        |
| MetLife Stadium              | 9-3                                  |
| Giants Stadium               | 17-10 (incl. 1-0 playoffs)           |
| Shea Stadium                 | 5-14                                 |
| Polo Grounds                 | 2-2                                  |
| Seasonal SweepsPatriots 2    | 22 (most recent '21), Jets 14 ('00), |
| Bill Belichick vs. N.Y. Jets | 36-12 (35-11 with New England)       |

### **BELICHICK AGAINST THE AFC EAST**

Bill Belichick has a 99-38 (723) all-time regular season record against the AFC East as head coach of the Patriots in the regular season, including a 34-10 record against the Jets.

|--|

| 2022 Regular Season      | New England | N.Y. Jets  |
|--------------------------|-------------|------------|
| Record                   | 3-4         | 5-2        |
| Divisional Standings     | 4th         | 2nd        |
| Total Yards Gained       | 2,388       | 2,318      |
| Total Offense (Rank)     | 341,1 (17)  | 331.1 (21) |
| Rush Offense             | 122,6 (12)  | 117.0 (17) |
| Pass Offense             | 218.6 (21)  | 214.1 (23) |
| Points Per Game          | 22.1 (16T)  | 22.7 (14)  |
| Total Yards Allowed      | 2,417       | 2,203      |
| Total Defense (Rank)     | 345.3 (15)  | 314.7 (10) |
| Rush Defense             | 136.7 (125) | 105.3 (11) |
| Pass Defense             | 208.6 (12)  | 209.4 (13) |
| Points Allowed/Game      | 20.8 (14T)  | 19.6 (10T) |
| Possession Avg.          | 29:43       | 29:19      |
| Sacks Allowed/Yards Lost | 12/87       | 17/114     |
| Sacks Made/Yards         | 21/121      | 15/100     |
| Total Touchdowns Scored  | 18          | 17         |
| Penalties Against/Yards  | 42/329      | 48/526     |
| Punts/Avg.               | 26/43.3     | 36/43.4    |
| Turnover Differential    | -2 (21T)    | +2 (10t)   |

# PATRIOTS CLAIM 12 STRAIGHT WIN OVER THE JETS

The Patriots secured a 54-13 victory over the Jets in Week 7 of the 2021 season to mark their 12th straight win over the New York Jets.

### PATRIOTS LONGEST WINNING STREAKS

| Win Streak | Opponent           | Date Begun | Date Ended |
|------------|--------------------|------------|------------|
| 15         | Buffalo Bills      | 12/27/03   | 12/26/10   |
| 12         | New York Jets      | 11/27/16   | current    |
| 11         | Buffalo Bills      | 01/02/83   | 12/20/87   |
| 10         | San Diego Chargers | 12/02/73   | 10/14/01   |

### LONGEST CURRENT NFL WINNING STREAKS

| Team                 | Opponent       | Win Streak |  |  |  |
|----------------------|----------------|------------|--|--|--|
| Kansas City Chiefs   | Denver Broncos | 13         |  |  |  |
| New England Patriots | New York Jets  | 12         |  |  |  |
| Philadelphia Eagles  | New York Jets  | 12         |  |  |  |

### **LONGEST NFL WINNING STREAKS**

| Team                 | Opponent          | Win Streak (Dates) |
|----------------------|-------------------|--------------------|
| Miami Dolphins       | Buffalo Bills     | 20 (1970-79)       |
| San Francisco 49ers  | St. Louis Rams    | 17 (1990-98)       |
| Washington           | Detroit Lions     | 16 (1968-97)       |
| New England Patriots | Buffalo Bills     | 15 (2003-10)       |
| Green Bay Packers    | Chicago Cardinals | 15 (1937-46)       |



# PATRIOTS AT NEW YORK JETS

### FORMER COLLEGE TEAMATES

| Ļ |          | FOR   | MER COLLEGE TEAMATES   |   |
|---|----------|---|--|---|
|   | A        | NE<br>NE<br>NE<br>NE<br>NE<br>NE<br>NE<br>NE<br>NYJ | RB Damien Harris 20 LB Anfernee Jennings 20 QB Mac Jones 20 LB Mack Wilson Sr. 201 Off. Asst./QB Coach Joe Judge 200 RB Coach Vinnie Sunseri 2011-13 [player] LB C.J. Mosley 2 | 18-20*<br>15-18*<br>15-19*<br>18-20*<br>6-2018<br>9-2011<br>*, 2019<br>010-13<br>016-18 |
|   |          | NE<br>NYJ<br>NYJ                                    | DL Carl Lawson   | 2012-15<br>2013-16<br>2011-14   |
|   | 퇀        | NE<br>NYJ   | , i  | 2018-21<br>2016-19  |
|   |          | NE<br>NYJ   |  | 2013-14<br>2013-17  |
|   | H        | NE<br>NYJ   |  | 2014-18<br>2018-19  |
|   | STATE    | NE<br>NYJ   |  | 2016-18<br>2019-21  |
|   | I        | NE<br>NYJ   | Coaching Asst/Def. V'Angelo Bentley<br>CB Justin Hardee  | 2012-15<br>2012-16  |
|   | LSU      | NE<br>NE<br>NYJ                                     | DL Davon Godchaux<br>DB Jalen Mills<br>LB Kwon Alexander   | 2014-16<br>2012-15<br>2012-14   |
|   |          | NE<br>NYJ<br>NYJ                                    | WR DeVante Parker<br>DL Sheldon Rankins<br>Asst. DL Greg Scruggs   | 2011-14<br>2012-15<br><b>2007-11</b>  |
|   | ZO       | NE<br>NYJ   | WR Jakobi Meyers<br>P Trenton Gill   | 2016-18<br>2017-21  |
|   | PHOSTATE | NE<br>NYJ<br>NYJ                                    | CB Shaun Wade<br>TE Jeremy Ruckert<br>WR Garrett Wilson  | 2017-20<br>2018-21<br>2019-21   |
|   | ş        | NE<br>NYJ   | DB Jack Jones<br>G Alijah Vera-Tucker  | 2016-17<br>2017-20  |
|   |          | NE<br>NE<br>NYJ<br>NYJ<br>NYJ                       | P Jake Bailey<br>WR/RB Ty Montgomery II<br>OL Nate Herbig<br>DL Solomon Thomas<br>Def. Asst. Nathaniel Willingham  | 2015-18<br>2011-14<br>2016-18<br>2014-16<br>2015-18                                     |
|   | ĀM       | NE<br>NYJ<br>NYJ                                    | Asst. OL Billy Yates [player] 1999-02<br>P Braden Mann<br>OL Cedric Ogbuehi  | , 2013-16<br>2016-19<br>2010-14   |
|   | Mela     | NE  | WR Matthew Slater  | 2004-07   |

ST Asst. Michael Ghobrial

LB Coach Mike Rutenberg



2016-20

2015-17 QB Joe Flacco 2014-16 LB C.J. Mosley

2008-18 2014-18 GM Joe Douglas 2000-14

2006-07

2006-08

### FORMER NFL TEAMMATES CONT.





Asst. OL Billy Yates 2009-10'

STC Brant Boyer 2009 Game Man. Coord. Dan Shamash2009-10

DALLAS COWBOYS

K Nick Folk 2007-09

WR Coach Miles Austin 2006-13

DETR LIONS

LB Jahlani Tavai 2019-20 FB Advisor/OL Matt Patricia 2018-20 Off. Asst. Evan Rothstein 2012-20 Asst. OL Billy Yates 2018-20

**OL Marcus Cannon** 



RB Ty Johnson 2019-20 G Laken Tomlinson 2015-16 ST Asst. Michael Ghobrial 2017 Sen. Def. Asst/CB Tony Oden2014-17

2021

DL Jacob Martin 2019-21

INDIANAPOLIS COLTS

DL Lawrence Guy Sr. 2012-13



2012-15 STC Brant Boyer

JACKSONVILLE JAGUARS

DL Carl Davis Jr 2019-20 DL Daniel Ekuale 2020



2019-20 LB Quincy Williams TE Coach Ron Middleton 2013-20 LB Coach Mike Rutenberg2013-19

WR Nelson Agholor 2020 Of Trent Brown 2019-20 LB Raekwon McMillan 2020



S Lamarcus Joyner 2019-20

ANGEI DL Lawrence Guy Sr. 2013-14 TE Hunter Henry 2016-20



**OL Mike Remmers** 2013 Game Man. Coord. Dan Shamash2017-21

**DB Adrian Phillips** 2014-19

DL Davon Godchaux

WR DeVante Parker

LB Raekwon McMillan

2017-20 2017-19

S Will Parks 2021 OL/Run Game John Benton 2014-15 Sen. Def. Asst/CB Tony Oden 2018-19

**DB Jabrill Peppers** 2019-21 Off. Asst./QB Joe Judge 2020-21



**OL Mike Remmers** 2019 Asst. OL Ben Wilkerson 2018-21

2015-21

WR Nelson Agholor 2015-19 DB Jalen Mills 2016-20



EAGLES DL Vinny Curry 2012-17, 2019-20 OL Nate Herbig 2019-21 S Will Parks 2020 GM Joe Douglas 2016-18 DB/S Coach Marquand Manuel 2020

FRANCIS

WR Kendrick Bourne 2017-20 OL Trent Brown 2015-17 RB Coach Vinnie Sunseri 2016

CO 49ER LB Kwon Alexander 2019-20 CB D.J. Reed 2018-19 **DL Solomon Thomas** 2017-20 G Laken Tomlinson 2017-21 HC Robert Saleh 2017-20 WR Coach Miles Austin 2019 OL/Run Game John Benton2017-20 RB Coach Taylor Embree 2017-19 OC Mike LaFleur 2017-20 Def. Asst. Ricky Manning Jr. 2018 Sen. Def. Asst/CB Tony Oden 2020 LB Coach Mike Rutenberg 2020

K Nick Folk 2017



LB Kwon Alexander 2015-18

DL Coach Aaron Whitecotton

ENNESSEE TITANS

TE Jonnu Smith 2017-20



WR Corey Davis 2017-20

\* - Won a Super Bowl 15 player

^ - Preseason/Practice Squad Only Bold - Coach was **₩** @PATRIOTS

2020

Ucla

DL Carl Davis Jr.

DL Lawrence Guy LB Matthew Judon

NYJ

NYJ



### CONNECTIONS

### **JETS TIES TO NEW ENGLAND**

WR Jeff Smith College: Boston College

Sen. Def. Asst/CB Tony Oden Coach: Boston College



### PATRIOT TIES TO NEW YORK/NEW JERSEY

DB Devin McCourty Hometown: Nyack, New York

High School: Saint Joseph's College: Rutgers 2005-09

DB Jabrill Peppers Hometown: Paramus, NJ

S Coach Brian Belichick Hometown: Ridgewood, NJ

LB Coach Steve Belichick Hometown: Ridgewood, NJ College: Rutgers 2008-11

WR Coach Ross Douglas Coached: Rutgers 2018-20

S&C Asst. Deron Mayo College: Hofstra 2007-09

Senior Advisor Matt Patricia Hometown: Sherrill, NY High School: Vernon-Vero

na-Sherrill College: RPI 1992-95

Coached: RPI 1996 Coached: Syracuse 2001-03

CB Coach Mike Pellegrino Hometown: Oakdale, NY

High School: Connetquot HS

Off. Asst. Evan Rothstein Hometown: Merrick, NY

High School: John É Kennedy HS College: SUNY Cortland 2006-09 Coaching: Syracuse 2010-11

Owner Robert Kraft College: Columbia Class of 1963

### **WORTH NOTING**

Jets WR Braxton Berrios was taken in the sixth round of the 2018 NFL draft by the Patriots. He was placed on IR prior to the start of his rookie year and was released before the 2019 season when the Jets claimed him.

Patriots Head Coach Bill Belichick had two stints as the head coach of the Jets without ever coaching a game. In 2000, Robert Kraft and the Patriots agreed to give the Jets a first-round draft pick in the 2000 NFL draft in exchange for the right to hire Relichick



Player WR 2018 **Braxton Berrios** Player WR 2019-Player DL 2016 **Greg Scruggs** Asst. DL Coach 2022-Player RB 2013 **Leon Washington** ST Asst. 2021-





# PATRIOTS WHAT TO LOOK FOR THIS WEEK

### **TEAM NOTES...**

• The Patriots will be looking for their 13th straight victory over the New York Jets.

### PATRIOTS LONGEST WINNING STREAKS

| Win Streak | Opponent           | Date Begun | Date Ended |
|------------|--------------------|------------|------------|
| 15         | Buffalo Bills      | 12/27/03   | 12/26/10   |
| 12         | New York Jets      | 11/27/16   | current    |
| 11         | Buffalo Bills      | 01/02/83   | 12/20/87   |
| 10         | San Diego Chargers | 12/02/73   | 10/14/01   |

### LONGEST CURRENT NFL WINNING STREAKS

| <u>Team</u>                 | Opponent              | Win Streak |
|-----------------------------|-----------------------|------------|
| Kansas City Chiefs          | <b>Denver Broncos</b> | 13         |
| <b>New England Patriots</b> | New York Jets         | 12         |
| Philadelphia Eagles         | New York Jets         | 12         |

### **LONGEST NFL WINNING STREAKS**

| <u>Team</u>                 | Opponent             | Win Streak (Dates) |
|-----------------------------|----------------------|--------------------|
| Miami Dolphins              | Buffalo Bills        | 20 (1970-79)       |
| San Francisco 49ers         | St. Louis Rams       | 17 (1990-98)       |
| Washington                  | <b>Detroit Lions</b> | 16 (1968-97)       |
| <b>New England Patriots</b> | <b>Buffalo Bills</b> | 15 (2003-10)       |
| Green Bay Packers Ch        | nicago Cardinals     | 15 (1937-46)       |

• Since the Patriots franchise began play in 1960, the Patriots have the fourth-most wins with 569 total victories. A victory this week can move the Patriots into a tie with Green Bay for the third-most overall wins since 1960.

# MOST WINS IN PRO FOOTBALL SINCE 1960 (INCLUDING PLAYOFFS)

| Team                 | W   | L   | <u>T</u> |
|----------------------|-----|-----|----------|
| Pittsburgh Steelers  | 579 | 426 | 11       |
| Dallas Cowboys       | 578 | 434 | 6        |
| Green Bay Packers    | 570 | 425 | 15       |
| New England Patriots | 569 | 437 | 9        |

# **HEAD COACH** BILL BELICHICK

Bill Belichick enters this week tied with former Chicago Bears legendary head coach and Pro
Football Hall of Famer George Halas for second place among all NFL coaches with 324 total wins.
A win this week over the New York Jets will give Belichick his 325th overall win and sole possession of second place, just 22 wins behind the 347 total wins by Don Shula.

### MOST WINS AMONG NFL COACHES (INCLUDING POSTSEASON)

| Head Coach     | Team (s) | Years            | W   | L   | <u></u> |
|----------------|----------|------------------|-----|-----|---------|
| Don Shula      | BLT/MIA  | 1963-95          | 347 | 173 | 6       |
| Bill Belichick | CLE/NE   | 1991-95, 2000-22 | 324 | 160 | 0       |
| George Halas   | Chicago  | 1920-29, 33-41,  | 324 | 151 | 31      |
| · ·            | · ·      | 46-55, 58-67     |     |     |         |
| Tom Landry     | Dallas   | 1960-88          | 270 | 178 | 6       |



 With a win this week against the New York Jets, Belichick will move ahead of Don Shula (Miami) into sole possession of second place for most regular season wins with one team with 258, behind the 318 regular season wins by George Halas (Chicago).

### NFL COACHES WITH THE MOST REGULAR SEASON WINS WITH ONE TEAM

| Head Coach     | Team        | W   | L   | <u></u> |
|----------------|-------------|-----|-----|---------|
| George Halas   | Chicago     | 318 | 148 | 31      |
| Bill Belichick | New England | 257 | 103 | 0       |
| Don Shula      | Miami       | 257 | 133 | 2       |
| Tom Landry     | Dallas      | 250 | 162 | 6       |
| Curly Lambeau  | Green Bay   | 209 | 104 | 21      |



# PATRIOTS WHAT TO LOOK FOR THIS WEEK

# **LB** MATTHEW JUDON

### WHAT TO LOOK FOR...

- LB Matthew Judon is leading the NFL with 8 1/2 sacks in 2022 and is inching closer to his second straight double-digit sack total. He led the team with a career-high 12 1/2 sacks in 2021 and can become the fourth Patriots player with back-to-back 10-plus sack totals, joining Garin Veris (10 in 1985 and 11 in 1986), Andre Tippett (18 1/2 in 1984 and 16 1/2 in 1985) and Tony McGee (12 in 1977, 11 1/2 in 1978 and 10 1/2 in 1979). Judon can join Tippett (3), McGee (3), Veris (2) and Jones (2) as the only Patriots to register more than one double-digit sack total.
- Judon had 2  $\frac{1}{2}$  sacks last week vs. Chicago for his 10th game with at least 2 sacks and second 2-sack game of the 2022 season. Trey Flowers was the last Patriots player with back-to-back games with two sacks in 2016 at Buffalo (10/30) and vs. Seattle (11/13).





# **DB** JALEN MILLS

### WHAT TO LOOK FOR...

 DB Jalen Mills has two interceptions so far in 2022. He needs one more interception this year to match his career-high of three interceptions that he had in 2017 with Philadelphia.

# **DL** DEATRICH WISE JR.

### WHAT TO LOOK FOR...

DL Deatrich Wise Jr. has 5 sacks so far in 2022 to tie his career high of 5 sacks set as a rookie in 2017. With one more sack he will establish a new single-season career high.





# **RB** RHAMONDRE STEVENSON

### WHAT TO LOOK FOR...

RB Rhamondre Stevenson has averaged 6.0 yards per carry in two games so far in 2022 with a 6.1 average (12-73) vs. Baltimore (9/25) and a 6.4 average (25-161) vs. Detroit (10/9). The last Patriots player to have three games averaging 6 yards per carry in a single season was Dion Lewis in 2017. The most games in a season for the Patriots with a 6.0-yard average is RB Carl Garrett with four games in 1969.



# PATRIOTS WHAT TO LOOK FOR THIS WEEK



# **WR** TYQUAN THORNTON

### WHAT TO LOOK FOR...

WR Tyquan Thornton scored on a 19-yard touchdown run at Cleveland on Oct. 16, 2022. He is
the sixth Patriots wide receiver to score on a touchdown run and first since Cordarrelle Patterson in 2018. If Thornton has a rushing touchdown this week he will become the first Patriots
wide receiver with two rushing touchdowns in the same season and would join Darryl Stingley
as the only other Patriots wide receiver with two rushing touchdowns for his Patriots career.

### RUSHING TOUCHDOWNS BY A PATRIOTS RECEIVER (REGULAR SEASON)

Tyquan Thornton – 19-yard run at Cleveland on Oct. 16, 2022

Cordarrelle Patterson – 5-yard touchdown run vs. Green Bay on Nov. 4, 2018 David Patten – 29-yard touchdown run at Indianapolis on Oct. 21, 2001 Irving Fryar – 8-yard touchdown run at Seattle on Nov. 17, 1985 Darryl Stingley – 34-yard touchdown run vs. Kansas City on Sept. 18, 1977 Darryl Stingley – 23-yard touchdown run vs. Baltimore on Oct. 6, 1974

# **DB** DEVIN MCCOURTY

### WHAT TO LOOK FOR...

DB Devin McCourty is one of four active players with at least 30 interceptions. He has 31 career
picks and needs one more to tie Baltimore's Marcus Peters for the most interceptions among all
active players with 32 picks. McCourty, Peters, Harrison Smith (Minnesota) and Patrick Peterson
(Arizona and Minnesota) are the only active players with at least 30 interceptions.

### MOST INTERCEPTIONS AMONG ACTIVE PLAYERS

| INOLI IIOINO AII | OITO AOIIT    |
|------------------|---------------|
| <u>Player</u>    | Interceptions |
| Marcus Peters    | 32            |
| Devin McCourty   | 31            |
| Harrison Smith   | 31            |
| Patrick Peterson | 30            |





# **WR** DEVANTE PARKER

### WHAT TO LOOK FOR...

WR DeVante Parker is second in the NFL with a 21.4-yard average per reception. Buffalo's Gabe Davis
is first with a 27.4-yard average. The last Patriots player to average over 20 yards a reception was
Rob Gronkowski in 2016 with a 21.6-yard average. The highest average in a single season for New
England was Stanley Morgan in 1978 with a 24.1-yard average. Parker's best average was in 2015 as a
rookie in Miami when he averaged 19.0 yards per reception.

### **CHICAGO 33, NEW ENGLAND 14**

|                      | 1  | 2  | 3 | 4 | Final |
|----------------------|----|----|---|---|-------|
| Chicago Bears        | 10 | 10 | 6 | 7 | 33    |
| New England Patriots | Ο  | 14 | Ω | Ο | 14    |

# **TEAM NOTES**

### PATRIOTS HAVE THIRD 4-SACK GAME OF THE 2022 SEASON

The Patriots registered four sacks against Chicago. It was the second straight week and the third time in 2022 that the Patriots had four sacks in game. The Patriots also had four sacks vs. Baltimore (9/25) and at Cleveland (10/16).

# INDIVIDUAL NOTES

### JUDON HAS SECOND TWO-SACK GAME OF 2022:

LB Matthew Judon had his 10th career game with at least two sacks and second two-sack game of the 2022 season after 2  $\frac{1}{2}$  sacks in the second quarter. He also had a two-sack game vs. Detroit on Oct. 9. It is the third time in his career that he has had two two-sack games in a season. He also accomplished the feat in 2017 with Baltimore and in 2021 with New England. He has had two sacks in the two games that he has played against Chicago (10/15/97).

### JUDON'S TWO-SACK GAMES

|       | 201121110     | SHOIL SHILL |
|-------|---------------|-------------|
| 3     | Oakland       | 11/25/2018  |
| 2 1/2 | Chicago       | 10/24/2022  |
| 2 1/2 | New Orleans   | 09/26/2021  |
| 2     | at N.Y. Jets  | 10/23/2016  |
| 2     | Chicago       | 10/15/2017  |
| 2     | at Green Bay  | 11/19/2017  |
| 2     | Houston       | 11/17/2019  |
| 2     | at Washington | 10/04/2020  |
| 2     | at Houston    | 10/10/2021  |
| 2     | Detroit       | 10/9/2022   |

### **JUDON INCREASES 2022 TOTAL TO 8 1/2 SACKS**

Judon split a 9-yard sack with Mack Wilson in the second quarter and then had a 0-yard sack and an 8-yard sack in the second quarter to increase his season total to 8  $\frac{1}{2}$  sacks. He is inching closer to his second straight double-digit sack total. He led the team with a career-high 12.5 sacks in 2021 and can become the fourth Patriots player with back-to-back 10-plus sack totals, joining Garin Veris (10 in 1985 and 11 in 1986), Andre Tippett (18  $\frac{1}{2}$  in 1984 and 16  $\frac{1}{2}$  in 1985) and Tony McGee (12 in 1977, 11  $\frac{1}{2}$  in 1978 and 10  $\frac{1}{2}$  in 1979). Judon can join Tippett (3), McGee (3), Veris (2) and Jones (2) as the only Patriots to register more than one double-digit sack total.

### SLATER PLAYS IN 213TH GAME

Matthew Slater played in his in 213th career regular season game with New England to move out of a tie with Bruce Armstrong for the second-most games played all-time with the Patriots, behind the 285 games played in a New England uniform by Tom Brady.

### MOST GAMES PLAYED IN PATRIOTS HISTORY

| O/              |              |
|-----------------|--------------|
| <u>Player</u>   | Games Played |
| Tom Brady       | 285          |
| Matthew Slater  | 213          |
| Bruce Armstrong | 212          |
| Julius Adams    | 206          |

### **MEYERS RECORDS CAREER LONG TO RECEPTION**

WR Jakobi Meyers caught a 30-yard touchdown pass from QB Bailey Zappe in the second quarter, the longest touchdown reception of his career. His previous best was the 24-yard touchdown pass from Zappe vs. Detroit on Oct. 9.

### **MYLES BRYANT HAS FIRST PICK OF 2022**

DB Myles Bryant had his first interception of the season when he picked off a pass that was tipped by LB Matthew Judon in the second quarter. It was Bryant's third career interception after recording one in 2020 and one in 2021.

### BENTLEY HAS SEVENTH 10-TACKLE GAME OF HIS CAREER

LB Ja'Whaun Bentley led the team with 10 total tackles. It is his seventh career 10-tackle game and second of the 2022 season. He had 10 total tackles at Green Bay on Oct. 2.

### JAMIE COLLINS SR. STARTS IN 2022 DEBUT

LB Jamie Collins Sr. was elevated to the active roster from the practice squad and started in his first game in 2022. Collins is one of 27 players to have had at least two stints with New England since 2000 (on the active roster with the Patriots for at least one game in each stint; on the active roster with another team for at least one game in between). Collins has had three stints with the Patriots (2013-16, 2019, 2021-22). Collins and Brian Hoyer are the only two Patriots with three different stints with the team.

### JENNINGS HAS CONSEUCTIVE GAME WITH A SACK

After registering his first career sack at Cleveland (10/16), Jennings followed with a second sack when he forced a fumble on a 13-yard sack in the second quarter.

### **LINEUP NOTES**

- QB Mac Jones returned to action and was in the starting lineup after missing three games due to injury.
- WR Tyquan Thornton made his first NFL start.
- Carl Davis Jr. started in place of Christian Barmore, who
  was out with an injury.
- OL Marcus Cannon made his first start of the season at right tackle. He made two other starts in a jumbo formation.
- LB Jamie Collins Sr. was elevated to the active roster and was in the starting lineup.
- OL Bill Murray was elevated to the active roster and dressed, but did not play.
- DL Lawrence Guy returned to play after missing three games due to injury and was in the starting lineup.
- WR Nelson Agholor, RB Damien Harris and DB Jonathan Jones returned to action after missing the game at Cleveland.
- WR Raleigh Webb made his debut in a New England uniform after being signed to the 53-man roster from the Baltimore practice squad.
- OL James Ferentz saw his first action at center on the last series after David Andrews left with an injury.



# PATRIOTS PROJECTED CONTRIBUTORS: DEFENSE



### DEATRICH WISE JR. | 6-5 | 275 | ARKANSAS

- Named a defensive team captain for the first time in his career in 2022.
- Named the 2022 Ron Burton Award winner.
- Selected in the fourth round of the 2017 NFL Draft by the Patriots and re-signed with New England in 2021.
- Has two brothers who play football, Daniel (DT, Washington Commanders) and Solomon (DB. Philadelphia Stars of the USFL).

Signed with the Patriots prior to the 2021 season after spending his first five years with Philadelphia



- Totaled nine tackles and two passes defended in Super Bowl LII against the Patri-
- Nicknamed the Green Goblin.
- Wears No. 2 to honor his late uncle Uhkoto



### LAWRENCE GUY SR. |6-4 | 315 | ARIZONA STATE

- Twelve-year NFL veteran with stints with the Packers, Colts, Chargers and Ravens.
- Three-time honorable mention All-Pac-10 selection at Arizona State.
- Was named to the Patriots All-Decade team for the 2010's.
- Was named the 2021 Ron Burton Award winner



### **DAVON GODCHAUX | 6-3 | 311**

- Fifth-round pick by the Dolphins out of LSU.
- Calls former Patriots nose tackle Vince Wilfork a "mentor" after training with him this offseason in South Florida.
- His hometown of Plaguemine, Louisiana honored him in 2017 by making May 9th "Davon Godchaux Dav"
- Started his own clothing brand called, Chauxdown, built around fitness and street fashion.



### CHRISTIAN BARMORE | 6-5 | 310 | ALABAMA

- Drafted by the Patriots in the second round (38th overall) of the 2021 NFL Draft out of Alabama.
- Was selected to the PFWA All-Rookie Team.
- Played in all 17 games with two starts and recorded 46 total tackles in 2021



### MATT JUDON | 6-23 | 261 | GRAND VALLEY STATE

- Drafted by the Ravens in the fifth round of the 2016 NFL Draft out of Grand Valley State.
- Selected to the Pro Bowl each of the last three seasons.
- Signed with the Patriots in 2021 an unrestricted free agent.
- Chose number 9 in New England to represent his nine siblings.
- Set new single-season personnel career in total tackles (60) and sacks (12 1/2)



### JA'WHAUN BENTLEY | 6-2 | 244 | PURDUE

- Drafted by the Patriots in the fifth round of the 2018 NFL draft and was re-signed this offseason.
- Set new single-season personnel career-high in total tackles (108) and forced fumbles (3) in 2021.
- Was the first three-time captain in Purdue history. Named a defensive team captain for the second time in 2022 after also serving as a captain in 2020.



### JAHLANI TAVAI | 6-2 | 246 | HAWAII

- Originally drafted by Detroit in the second round of the 2019 NFL draft out of Hawaii.
- Was signed to the New England Patriots 53-man roster in October of the 2021 season after spending time on the practice squad.
- Comes from an athletic family: older brother J.R. is a former Tennessee Titans linebacker and younger brother, Justis plays along the defensive line for Hawaii. Also has multiple cousins playing professional rugby



### **DEVIN McCOURTY | 5-10 | 195 | RUTGERS**

- Named captain every year since 2011, his second season in the NFL.
- Was named to the Patriots 2010's All-Decade team as a safety.
- Has started every game he has played in since entering the NFL.
- Returned two kickoffs last season for the first time since 2017.



### ADRIAN PHILLIPS | 5-11 | 210 | TEXAS

- Led the team in tackles in 2021 (107), his first season with the Patriots.
- An extremely versatile defensive player, Phillips made the Pro Bowl as a special teamer in 2018 with the Chargers.
- Scored his first career touchdown in 2021 after returning an interception 26 vards against the Los Angeles Chargers.
- Phillips' wife, Camille, is a pediatrician, joining Shahrzad Slater, wife of Matthew Slater, and Michelle Powell, wife of Devin McCourty, as other Patriots wives in the medical field.

### **JONATHAN JONES | 5-10 | 190**

### 31

Has emerged as a top slot cornerback after originally signing in New England as a



- rookie free agent in 2016 out of Auburn. Played 71% of defensive snaps and 42%
- of special teams snaps in 2020 Played in all 19 games of the 2016 and
- 2018 Super Bowl Championship seasons.
- Established the Jonathan Jones Next Step Foundation Inc. which aims to empower the youth

### MYLES BRYANT | 5-9 | 185

Originally signed by



the Patriots as a rookie free agent in 2020. This year marks his

- first starting the season on the 53-man roster
- Has one interception in each of his first three seasons in the league. Walked on at Washington but quickly
- found a role on the team playing in 11 games his true freshman season.



# PATRIOTS PROJECTED CONTRIBUTORS: OFFENSE

**QB** 10



### **MAC JONES | 6-3 | 214 | ALABAMA**

- Was the Patriots first-round draft pick in the 2021 NFL Draft out of Alabama.
   Jones led all rookie quarterbacks with 3,801 passing yards in 2021, the fifth-highest total by a rookie quarterback.
- Jones' 10 wins are the most in a season by a Patriots rookie quarterback.
- Jones was named an offensive team captain in 2022.
- · Jones was named to the PFWA All-Rookie Team as well as his first Pro Bowl.

**RB 37** 



### DAMIEN HARRIS | 5-11 | 213 | ALABAMA

- · Third-round draft pick out of Alabama in 2019.
- Harris had a team-leading 15 rushing touchdowns in 2021. That tied for second in the NFL for most rushing touchdowns.
- Harris had 929 yards rushing with 15 TDs in 2021, moving past the 641 yards and 5 TDs he had in 2020.

**RB 38** 



### RHAMONDRE STEVENSON | 6-0 | 230 | OKLAHOMA

- Played in 12 games with two starts and finished with 606 rushing yards on 133 attempts with five touchdowns and 14 receptions for 123 yards.
- Scored his first NFL touchdown on a 1-yard run vs. Dallas (10/17).
- Compiled two 100-yard performances against Cleveland and Jacksonville. He scored two touchdowns in each game.

T 76



### ISAIAH WYNN | 6-2 | 310 | GEORGI*A*

- Drafted 23rd overall in 2018, but missed his rookie season after he was placed on IR.
- Played in 16 games with 15 starts at left tackle last season.
- Helped an offensive line that produced the eighth ranked rushing attack.

**G** 71



### MIKE ONWENU | 6-3 | 350 | MICHIGAN

- Selected in the sixth round of the 2020 NFL Draft and started all 16 games.
   Earned a spot on the PFWA All-Rookie Team and Pro Football Focus ranked him as the eighth-best tackle in the NFL.
- Played in 16 of the 17 regular season games with eight starts last season, four at left guard, three at right tackle and one at tackle eligible

**C** 60



### DAVID ANDREWS | 6-3 | 300 | GEORGIA

- Signed as a rookie free agent in 2015 and has played in 96 games and started 93 at center.
- · Two-time Super Bowl winner with the Patriots.
- Has been named team captain the last six seasons (2017-22).
- Was named to the Patriots All-Decade 2010's team at center.
- Led the team in snaps last season (1040).

G 69



### COLE STRANGE | 6-5 | 305 | CHATTANOOGA

- Was the Patriots first-round draft pick in 2022 NFL Draft out of Chattanooga. 2021 All-America First Team: Stats Perform, AFCA, Walter Camp, HERO
- 2021 All-America First Team: Stats Perform, AFCA, Walter Camp, HERO Sports & Phil Steele.
   Part of an offensive line that tied the school record with only nine sacks
- allowed.
- The first Patriots player drafted out of Chattanooga since 1996. Also the highest drafted player from Chattanooga.

T 77



### TRENT BROWN | 6-8 | 370 | FLORIDA

- Has 76 total career starts 51 at right tackle and 25 at left tackle.

  Won Super Bowl LIIII with the Patriots as the team's starting left tackle.
- Traded to New England prior to last season for the second time in his career and is the starting right tackle.

**TE 85** 



### HUNTER HENRY | 6-5 | 250 | ARKANSAS

- Signed with the Patriots prior to the 2021 season as an unrestricted free agent after spending the first five years of his career in Los Angeles with the Chargers.
- Set a single season career-high mark with 9 receiving touchdowns in 2021. He tied for the NFL lead among tight ends.
- Coach Belichick has been following Henry's career since the tight end was in high school at Pulaski Academy in Little Rock, Ark., from 2009 to 2013. Belichick has a relationship with Henry's former high school coach, Kevin Kelley.
- Henry wears No. 85, which is a tribute to his former teammate and legendary tight end. Antonio Gates.

### JAKOBI MEYERS | 6-2 | 200

### WR 16

Signed by New England as an undrafted free agent out North
Carolina State University in 2019.



- Coming off his best season to date, Meyers set new career highs for receptions (83), receiving yards (866), touchdowns (2), and longest reception (39).
- He has led the team in receptions and receiving yards for the past two seasons. In 2020 he had 59 receptions and 729 receiving yards.
- Played quarterback in high school and threw two touchdown passes in 2020.
   He also completed two passes for 45 yards last season.

### NELSON AGHOLOR | 6-0 | 198

### WR 15

 Born in Lagos, Nigeria; one of only nine active Nigerian-born players in the NFL.



- Spent four seasons in Philadelphia after being selected by the Eagles in the first round of the 2015 NFL Draft and one season with Las Vegas in 2020.
- Recorded nine receptions for 84 yards for the Eagles in Philadelphia's Super Bowl LII victory over New England.
- Played in 15 games with 13 starts and recorded 37 receptions for 473 receiving yards and three touchdown receptions in 2021.

### DEVANTE PARKER | 6-3 | 219

### WR 80

 1st-round pick (14th overall) by Miami in the 2015 NFL Draft.



- Acquired by New England in a trade with the Dolphins on April 5, 2022.
- His best statistical season was in 2019 when he finished with 72 receptions for 1,202 yards and nine touchdowns. Last season, Parker started eight of the 10 games that he played and finished with 40 receptions for 515 yards with two touchdowns.

### JONNU SMITH | 6-3 | 248

**TE 81** 



- 100th pick in the 2017 NFL Draft by the Tennessee Titans out of Florida International.
- Had 28 receptions for 294 yards and one touchdown in 2021.
- Played a major role in the blocking game last season. Including serving as a blocker for three of the Patriots four rushing touchdowns against Jacksonville (1/2).
- In 2020 he had his best NFL season with 41 receptions for 448 yards and eight touchdowns.
   PATRIOTS





# INDIVIDUAL AND TEAMNOTES



# ROBERT KRAFT CHAIRMAN 8 CEO

6

10

SUPER BOWL WINS

CONFERENCE TITLES

THE MOST BY ANY SINGLE OWNER IN PRO FOOTBALL HISTORY

FASTEST OWNER IN NFL HISTORY TO REACH

**300 WINS** 

**23-YEAR** 

SEASON TICKET HOLDER
BEFORE BUYING THE TEAM IN 1994

Under Kraft's leadership since he purchased the team in 1994, the Patriots have experienced one of the most dramatic turnarounds in the history of sports.

Kraft has led the two most dominant decades in NFL history in terms of overall wins – 141 (2010-19) and 126 (2000-09).

Kraft is the most successful owner since he purchased the team in 1994 in terms of wins (344), division titles (19), winning percentage (.681), playoff wins (33) and playoff seasons (22).



Since Robert Kraft purchased the team in 1994, the Patriots have experienced one of the most dramatic turnarounds in the history of sports. In his 28 seasons of ownership, he has transformed one of the league's least successful clubs into what many observers view as a model NFL franchise. In the five seasons immediately preceding his purchase (1989-93), the Patriots were a moribund team, winning just 19 of 80 games (.238 pct.), the worst record in the NFL over that span. When he bought the franchise on Jan. 21, 1994, Kraft announced his intention



to bring a championship to New England, a tall order considering the team's previous success rate. But under Kraft's leadership, the Patriots have won more division titles (19), conference crowns (10) and Super Bowl championships (6) than any other NFL team. Additionally, the Patriots have achieved the most winning seasons (24) and are tied with Pittsburgh for the fewest losing seasons (3) since Kraft assumed ownership beginning in 1994. Super Bowl LIII was the 10th Super Bowl appearance since Kraft purchased the team, a period during which no other team has appeared in more than four Super Bowls. In Kraft's 28 seasons, the Patriots have qualified for the playoffs 22 times, more than doubling the franchise's accomplishments during its first 34 seasons, and finished with a winning record 24 times.

# SINCE ROBERT KRAFT PURCHASED THE TEAM IN 1994

|   | TEAM   |                                   |                  |   |
|---|--|-----------------------------------|------------------|---|
| TOTAL VICTORIES SINC  | E 1994 (R  | EGULAF                            | SEASO            | N)  |
| New England Patriots  |  |                                   |                  |   |
| Green Bay Packers<br>Pittsburgh Steelers  |  |                                   |                  |   |
| · ·   |  |                                   |                  |   |
| TOTAL VICTORIES SINC  |  |                                   |                  |   |
| New England Patriots  |  |                                   |                  |   |
| Green Bay Packers<br>Pittsburgh Steelers  |  |                                   |                  |   |
| Indianapolis Colts  |  |                                   |                  |   |
| ·   |  |                                   |                  |   |
| MOST HOME VICTORIES   |  | ,                                 |                  |   |
| New England Patriots<br>Green Bay Packers   |  |                                   |                  |   |
| Pittsburgh Steelers   |  |                                   |                  |   |
| Denver Broncos  |  |                                   |                  |   |
| VINNING PERCENTAGE  | SINCE 19   | 994 (INC                          | L. POST          | SEASON  |
| TEAM  | W  | L                                 | T                | Pct.  |
| New England Patriots  | 344  | 161                               | 0                | .681  |
| Green Bay Packers   | 313  | 182                               | 2                | .632  |
| Pittsburgh Steelers   | 305  | 184                               | 3                | .623  |
| Indianapolis Colts  | 280  | 207                               | 1                | .575  |
| PLAYOFF WINNING PER   | CENTAGI  | E SINCE                           | 1994             |   |
| TEAM  | W  | L                                 | T                | Pct.  |
| New England Patriots Los Angeles Rams   | <b>33</b><br>13  | <b>16</b><br>7                    | 0                | .673  |
| Denver Broncos  | 13<br>14   | 9                                 | 0<br>0           | .650<br>.609                                    |
| Baltimore Ravens  | 16   | 11                                | Ö                | .593  |
| San Francisco 49ers   | 16   | 11                                | 0                | .593  |
|   | ONSHIPS  | SINCE 1                           | 994              | 2<br>2<br>2                                     |
| Pittsburgh Steelers  N.Y. Giants Tampa Bay Buccaneers  CONFERENCE CHAMPIC  New England Patriots  Pittsburgh Steelers  Denver Broncos  Los Angeles Rams  Green Bay Packers   | ONSHIPS  | SINCE 1                           | 994              | 2<br>2<br>2<br>2<br>10                          |
| Pittsburgh Steelers  N.Y. Giants Tampa Bay Buccaneers  CONFERENCE CHAMPIC  New England Patriots  Pittsburgh Steelers  Denver Broncos  Los Angeles Rams  | ONSHIPS  | SINCE 1                           | 994              |   |
| Pittsburgh Steelers  N.Y. Giants  Tampa Bay Buccaneers  CONFERENCE CHAMPIC  New England Patriots  Pittsburgh Steelers  Denver Broncos  Los Angeles Rams  Green Bay Packers  N.Y. Giants   | ONSHIPS  | SINCE 1                           | 994              |   |
| Pittsburgh Steelers  N.Y. Giants  Tampa Bay Buccaneers  CONFERENCE CHAMPIC  New England Patriots  Pittsburgh Steelers  Denver Broncos  Los Angeles Rams  Green Bay Packers  N.Y. Giants  San Francisco 49ers  Seattle Seahawks  | ONSHIPS  | SINCE 1                           | 994              |   |
| Pittsburgh Steelers  N.Y. Giants Tampa Bay Buccaneers  CONFERENCE CHAMPIC  New England Patriots  Pittsburgh Steelers  Denver Broncos  Los Angeles Rams  Green Bay Packers  N.Y. Giants  San Francisco 49ers  Seattle Seahawks  DIVISION CHAMPIONSE  | ONSHIPS  | SINCE 1                           | 994              |   |
| Pittsburgh Steelers  N.Y. Giants  Tampa Bay Buccaneers  CONFERENCE CHAMPIC  New England Patriots  Pittsburgh Steelers  Denver Broncos  Los Angeles Rams  Green Bay Packers  N.Y. Giants  San Francisco 49ers  Seattle Seahawks  DIVISION CHAMPIONSE  New England Patriots  Green Bay Packers  | ONSHIPS<br>HIPS SINC   | SINCE 1                           | 994              |   |
| Pittsburgh Steelers N.Y. Giants Tampa Bay Buccaneers  CONFERENCE CHAMPIC  New England Patriots  Denver Broncos Los Angeles Rams  Green Bay Packers  N.Y. Giants San Francisco 49ers Seattle Seahawks  DIVISION CHAMPIONSE  New England Patriots  Green Bay Packers  Pittsburgh Steelers   | ONSHIPS<br>HIPS SINC   | SINCE 1                           | 994              |   |
| Pittsburgh Steelers N.Y. Giants Tampa Bay Buccaneers  CONFERENCE CHAMPIC  New England Patriots Pittsburgh Steelers Denver Broncos Los Angeles Rams Green Bay Packers N.Y. Giants San Francisco 49ers Seattle Seahawks  DIVISION CHAMPIONSI- New England Patriots Green Bay Packers Pittsburgh Steelers Indianapolis Colts/Kansas  | ONSHIPS  HIPS SINC   | SINCE 1                           | 994              |   |
| Pittsburgh Steelers N.Y. Giants Tampa Bay Buccaneers  CONFERENCE CHAMPIC  New England Patriots Pittsburgh Steelers Denver Broncos Los Angeles Rams Green Bay Packers N.Y. Giants San Francisco 49ers Seattle Seahawks  DIVISION CHAMPIONSP New England Patriots Green Bay Packers Pittsburgh Steelers Indianapolis Colts/Kansas   | City Chiefs  | SINCE 1                           | 994              |   |
| Pittsburgh Steelers N.Y. Giants Tampa Bay Buccaneers  CONFERENCE CHAMPIC  New England Patriots Pittsburgh Steelers Denver Broncos Los Angeles Rams Green Bay Packers N.Y. Giants San Francisco 49ers Seattle Seahawks  DIVISION CHAMPIONSI- New England Patriots Green Bay Packers Pittsburgh Steelers Indianapolis Colts/Kansas  PLAYOFF VICTORIES SII New England Patriots  | City Chiefs  | SINCE 1                           | 994              |   |
| Pittsburgh Steelers  N.Y. Giants Tampa Bay Buccaneers  CONFERENCE CHAMPIC  New England Patriots  Pittsburgh Steelers  Denver Broncos  Los Angeles Rams  Green Bay Packers  N.Y. Giants  San Francisco 49ers  Seattle Seahawks  DIVISION CHAMPIONSE  New England Patriots  Green Bay Packers  Pittsburgh Steelers  Indianapolis Colts/Kansas  PLAYOFF VICTORIES SII  New England Patriots  Green Bay Packers  PLAYOFF VICTORIES SII  New England Patriots  Green Bay Packers   | ONSHIPS HIPS SINC  | SINCE 1                           | 994              |   |
| Pittsburgh Steelers N.Y. Giants Tampa Bay Buccaneers  CONFERENCE CHAMPIC  New England Patriots Pittsburgh Steelers Denver Broncos Los Angeles Rams Green Bay Packers N.Y. Giants San Francisco 49ers Seattle Seahawks  DIVISION CHAMPIONSI- New England Patriots Green Bay Packers Pittsburgh Steelers Indianapolis Colts/Kansas  PLAYOFF VICTORIES SII New England Patriots  | DINSHIPS  HIPS SINC  City Chiefs                                     | SINCE 1                           | 994              |   |
| Pittsburgh Steelers N.Y. Giants Tampa Bay Buccaneers  CONFERENCE CHAMPIC  New England Patriots Pittsburgh Steelers Denver Broncos Los Angeles Rams Green Bay Packers N.Y. Giants San Francisco 49ers Seattle Seahawks  DIVISION CHAMPIONSI- New England Patriots Green Bay Packers Pittsburgh Steelers Indianapolis Colts/Kansas  PLAYOFF VICTORIES SII New England Patriots Green Bay Packers Pittsburgh Steelers Pittsburgh Steelers Baltimore/San Francisco  | City Chiefs  | SINCE 1                           | 994              |   |
| Pittsburgh Steelers N.Y. Giants Tampa Bay Buccaneers  CONFERENCE CHAMPIC  New England Patriots Pittsburgh Steelers Denver Broncos Los Angeles Rams Green Bay Packers N.Y. Giants San Francisco 49ers Seattle Seahawks  DIVISION CHAMPIONSE New England Patriots Green Bay Packers Pittsburgh Steelers Indianapolis Colts/Kansas  PLAYOFF VICTORIES SII New England Patriots Green Bay Packers Pittsburgh Steelers Pittsburgh Steelers Pittsburgh Steelers Pittsburgh Steelers Baltimore/San Francisco  PLAYOFF VICTORIES AL   | City Chiefs  | SINCE 1                           | 994              |   |
| Pittsburgh Steelers  N.Y. Giants Tampa Bay Buccaneers  CONFERENCE CHAMPIC  New England Patriots Pittsburgh Steelers Denver Broncos Los Angeles Rams Green Bay Packers N.Y. Giants San Francisco 49ers Seattle Seahawks  DIVISION CHAMPIONSINES PACKERS Pittsburgh Steelers Indianapolis Colts/Kansas  PLAYOFF VICTORIES SII New England Patriots Green Bay Packers Pittsburgh Steelers Playoff VICTORIES SII New England Patriots Green Bay Packers Pittsburgh Steelers Baltimore/San Francisco  PLAYOFF VICTORIES AL Rooney Family, Pittsburgh   | City Chiefs NCE 1994 L TIME (1933-pres                               | SINCE 1                           | 994              |   |
| Pittsburgh Steelers N.Y. Giants Tampa Bay Buccaneers  CONFERENCE CHAMPIC  New England Patriots Pittsburgh Steelers Denver Broncos Los Angeles Rams Green Bay Packers N.Y. Giants San Francisco 49ers Seattle Seahawks  DIVISION CHAMPIONSE New England Patriots Green Bay Packers Pittsburgh Steelers Indianapolis Colts/Kansas  PLAYOFF VICTORIES SII New England Patriots Green Bay Packers Pittsburgh Steelers Pittsburgh Steelers Playoff Victories Alleres Baltimore/San Francisco  PLAYOFF VICTORIES AL   | City Chiefs NCE 1994 L TIME (1933-pres                               | SINCE 1                           | 994              |   |
| Pittsburgh Steelers N.Y. Giants Tampa Bay Buccaneers  CONFERENCE CHAMPIC  New England Patriots Pittsburgh Steelers Denver Broncos Los Angeles Rams Green Bay Packers N.Y. Giants San Francisco 49ers Seattle Seahawks  DIVISION CHAMPIONSE New England Patriots Green Bay Packers Pittsburgh Steelers Indianapolis Colts/Kansas PLAYOFF VICTORIES SII New England Patriots Green Bay Packers Pittsburgh Steelers Baltimore/San Francisco PLAYOFF VICTORIES AL Rooney Family, Pittsburgh Green Bay Packers (1919-p Robert Kraft, New Englan  | City Chiefs  NCE 1994  L TIME (1933-presoresent)d Patriots           | SINCE 1  CE 1994  ent)            | 994              |   |
| Pittsburgh Steelers N.Y. Giants Tampa Bay Buccaneers  CONFERENCE CHAMPIC  New England Patriots Pittsburgh Steelers Denver Broncos Los Angeles Rams Green Bay Packers N.Y. Giants San Francisco 49ers Seattle Seahawks  DIVISION CHAMPIONSE  New England Patriots Green Bay Packers Pittsburgh Steelers Indianapolis Colts/Kansas  PLAYOFF VICTORIES SII  New England Patriots Green Bay Packers PILAYOFF VICTORIES SII  Rooney Family, Pittsburgh Green Bay Packers (1919-p Robert Kraft, New Englan  PLAYOFF GAMES PLAYE   | City Chiefs NCE 1994 L TIME (1933-pres present)d Patriots            | SINCE 1  SE 1994  ent)  (1994-pre | 994<br>          |   |
| Pittsburgh Steelers N.Y. Giants Tampa Bay Buccaneers  CONFERENCE CHAMPIC  New England Patriots Pittsburgh Steelers Denver Broncos Los Angeles Rams Green Bay Packers N.Y. Giants San Francisco 49ers Seattle Seahawks  DIVISION CHAMPIONSI New England Patriots Green Bay Packers Pittsburgh Steelers Indianapolis Colts/Kansas PLAYOFF VICTORIES SII New England Patriots Green Bay Packers PITTSBURGH Steelers PITTSBURGH STEELERS Baltimore/San Francisco PLAYOFF VICTORIES AL Rooney Family, Pittsburgh Green Bay Packers (1919-p Robert Kraft, New Englan PLAYOFF GAMES PLAYE New England Patriots   | City Chiefs NCE 1994 L TIME (1933-presoresent)d Patriots             | SINCE 1  EE 1994  ent)            | <b>994</b> sent) |   |
| Pittsburgh Steelers N.Y. Giants Tampa Bay Buccaneers  CONFERENCE CHAMPIC  New England Patriots Pittsburgh Steelers Denver Broncos Los Angeles Rams Green Bay Packers N.Y. Giants San Francisco 49ers Seattle Seahawks  DIVISION CHAMPIONSE  New England Patriots Green Bay Packers Pittsburgh Steelers Indianapolis Colts/Kansas  PLAYOFF VICTORIES SII  New England Patriots Green Bay Packers PILAYOFF VICTORIES SII  Rooney Family, Pittsburgh Green Bay Packers (1919-p Robert Kraft, New Englan  PLAYOFF GAMES PLAYER  | City Chiefs NCE 1994 L TIME (1933-presoresent)d Patriots             | SINCE 1  CE 1994  ent)            | 994<br>          |   |
| Pittsburgh Steelers N.Y. Giants Tampa Bay Buccaneers  CONFERENCE CHAMPIC New England Patriots Pittsburgh Steelers Denver Broncos Los Angeles Rams Green Bay Packers N.Y. Giants San Francisco 49ers Seattle Seahawks  DIVISION CHAMPIONSI New England Patriots Green Bay Packers Pittsburgh Steelers Indianapolis Colts/Kansas  PLAYOFF VICTORIES SII New England Patriots Green Bay Packers Pittsburgh Steelers Baltimore/San Francisco  PLAYOFF VICTORIES AL Rooney Family, Pittsburgh Green Bay Packers (1919-p Robert Kraft, New Englan  PLAYOFF GAMES PLAYE New England Patriots Green Bay Packers PITTS GRAMES PLAYE New England Patriots Green Bay Packers Pittsburgh Steelers Pittsburgh Steelers | City Chiefs NCE 1994 L TIME (1933-pres present)d Patriots            | SINCE 1  CE 1994  ent)            | 994<br>          | 22 20 36 36 36 36 36 36 36 36 36 36 36 36 36    |
| Pittsburgh Steelers N.Y. Giants   | City Chiefs NCE 1994 L TIME (1933-pres present)d Patriots of         | SINCE 1  SE 1994  ent)            | <b>994</b> sent) | 22 20 20 36 36 36 36 36 36 36 36 36 36 36 36 36 |
| Pittsburgh Steelers N.Y. Giants Tampa Bay Buccaneers  CONFERENCE CHAMPIC New England Patriots Pittsburgh Steelers Denver Broncos Los Angeles Rams Green Bay Packers N.Y. Giants San Francisco 49ers Seattle Seahawks  DIVISION CHAMPIONSI New England Patriots Green Bay Packers Pittsburgh Steelers Indianapolis Colts/Kansas  PLAYOFF VICTORIES SII New England Patriots Green Bay Packers Pittsburgh Steelers Baltimore/San Francisco  PLAYOFF VICTORIES AL Rooney Family, Pittsburgh Green Bay Packers (1919-p Robert Kraft, New Englan  PLAYOFF GAMES PLAYE New England Patriots Green Bay Packers PITTS GRAMES PLAYE New England Patriots Green Bay Packers Pittsburgh Steelers Pittsburgh Steelers | City Chiefs NCE 1994 L TIME (1933-pres present)d Patriots ED SINCE   | SINCE 1  SE 1994  ent)  (1994-pre | <b>994</b> sent) | 22 2 2 2 2 2 2 2 2 2 2 2 2 2 2 2 2 2 2          |
| Pittsburgh Steelers N.Y. Giants   | City Chiefs NCE 1994  L TIME (1933-pres present) d Patriots ED SINCE | SINCE 1  SE 1994  ent)            | 994<br>sent)     |   |

### **DYNASTY VS. DYNASTY**

Of all the great teams throughout the Super Bowl era, the New England Patriots and the San Francisco 49ers have set a standard of extended excellence above all of the others.

| 49ERS (1981-98) |                          | PATRIOTS (2001-2019) |
|-----------------|--------------------------|----------------------|
| 5               | Super Bowl Appearances   | 9                    |
| 5               | Super Bowl Titles        | 6                    |
| 10 in 18 years  | Conference Title Games . | 13 in 19 years       |
| 22-11 (.667)    | Playoff Record           | 30-11 (.732)         |
| 13              | Division Titles          | 17                   |
| 16              | Playoff Seasons          | 17                   |
| 207-72-1 (.741) | Regular Season Record    | 232-72 (.763)        |
| 108             | Pro Bowl Selections      | 94                   |
| 21 in 18 years  | Home Playoff Games       | 24 in 19 years       |
| 13 in 18 years  | First-Round Byes         | 13 in 19 years       |
| 4 in 18 years   | Playoff One-and-Dones    | 3 in 19 years        |
| 122 (1990-99)   | Most Wins in a Decade    | 141 (2010-19)        |

|                     | Pre-Kraft | Pre-Kraft | Kraft Era |
|---------------------|-----------|-----------|-----------|
|                     | 1960-93   | 1989-93   | 1994-21   |
| Overall Record      | 225-276-9 | 19-61     | 344-161   |
| Winning Pct.        | .450      | .238      | .681      |
| Super Bowl Titles   | 0         | 0         | 6         |
| Conference Titles   | 1         | 0         | 10        |
| Division Titles     | 3         | 0         | 19        |
| Playoff Seasons     | 6         | 0         | 22        |
| Playoff Record      | 4-6       |           | 33-16     |
| Home Playoff Games  | 1         | 0         | 27        |
| Home Playoff Record | 0-1       |           | 23-4      |
|                     |           |           |           |

### WHAT TO KNOW

Robert Kraft has 33 career postseason wins as an owner, third most in NFL history behind the Rooney Family in Pittsburgh (36) and the Green Bay Packers (36). Kraft needs three postseason wins to match the Rooney family and the Green Bay Packers for the most postseason wins in NFL history.

The 2022 Week 2 game at Pittsburgh was Kraft's 500th game as owner of the New England Patriots.





### TEN CONFERENCE TITLES

The 2018 AFC Championship marked the 10th conference championship for Robert Kraft as Patriots owner. His 10 conference crowns are more than any other owner in the Super Bowl Era (since 1966).

### MOST CONFERENCE CHAMPIONSHIPS BY AN OWNER IN SUPER BOWL ERA

| <b>Owner</b><br>Robert Kraft | <i>TEAM</i><br>New England | <i>#</i><br>10 | <b>SEASONS</b><br>1996, 2001, 2003, 2004, 2007 | SUPER BOWL APPEARANCES XXXI, XXXVI, XXXVIII, XXXIX, |
|------------------------------|----------------------------|----------------|--|---|
|                              |                            |                | 2011, 2014, 2016, 2017, 2018                   | XLII, XLVI, XLIX, LI, LII, LIII                     |
| Pat Bowlen                   | Denver                     | 7              | 1986, 1987, 1989, 1997, 1998,                  | XXI, XXII, XXIV, XXXII,                             |
|                              |                            |                | 2013, 2015                                     | XXXIII, XLVIII, 50                                  |
| Jack Kent Cooke              | Washington                 | 5              | 1972, 1982, 1983, 1987, 1991                   | VII, XVII, XVIII, XXII, XXVI                        |
| Al Davis                     | Oakland/L.A. Raiders       | 5              | 1967, 1976, 1980, 1983, 2002                   | II, XI, XV, XVIII, XXXVII                           |
| Eddie DeBartolo              | San Francisco              | 5              | 1981, 1984, 1988, 1989, 1994                   | XVI, XIX, XXIII, XXIV, XXIX                         |
| Clint Murchison              | Dallas                     | 5              | 1970, 1971, 1975, 1977, 1978                   | V, VI, X, XII, XIII                                 |
| Packers Stockholders         | Green Bay                  | 5              | 1966, 1967, 1996, 1997, 2010                   | I, II, XXXI, XXXII, XLV                             |
| Joe Robbie                   | Miami                      | 5              | 1971, 1972, 1973, 1982, 1984                   | VI, VII, VIII, XVII, XIX                            |

### A WINNING TRADITION I

Robert Kraft won his 300th game overall as owner of the New England Patriots against Miami on Sept. 30, 2018. Kraft reached the milestone in his 25th NFL season and in his 432nd game, the fastest an owner has reached the milestone. Al Davis of the Raiders accomplished the feat in 495 games (31 seasons) while Pat Bowlen of Denver reached 300 career wins in 501 games (30 seasons).

### A WINNING TRADITION II

Kraft's winning percentage with the Patriots (.681) since taking over the team in 1994 is the highest among all owners/ownership groups with at least 200 wins (regular and postseason) with one team. He is one of just four owners with at least 200 wins and a winning percentage over .600.

| Owner                | Team            | Years        | Winning Pct. |
|----------------------|-----------------|--------------|--------------|
| Robert Kraft         | <b>Patriots</b> | 1994-present | .681         |
| Eddie DeBartolo, Jr. | 49ers           | 1977-1999    | .636         |
| Clint Murchison, Jr. | Cowboys         | 1960-1983    | .634         |
| Joe Robbie           | Dolphins        | 1966-1989    | .609         |
| Pat Bowlen           | Broncos         | 1984-2018    | .596         |

### **ALL-TIME POSTSEASON WINS**

Robert Kraft has 33 career postseason wins, which are the third-most in NFL history.

| OWNERSHIP  | YEARS | WINS |
|--|-------|------|
| The Rooney Family, Pittsburgh (1933-present)     | 89    | 36   |
| Green Bay Packers (1919-present)                 | 103   | 36   |
| Robert Kraft, New England (1994-present)         | 28    | 33   |
| The Mara Family, N.Y. Giants (1925-present)      | 97    | 24   |
| Eddie DeBartolo, Jr., San Francisco (1977-1999). | 23    | 22   |
| Al Davis, Oakland/Los Angeles (1972-2011)        | 40    | 21   |
| Pat Bowlen, Denver (1984-2018)                   | 35    | 21   |

### **KRAFT PASSES OTHER OWNERS**

The Patriots have 344 wins overall under Robert Kraft. He has produced more victories than every other Patriots owner combined. Under Kraft, the Patriots are 344-161 overall since he purchased the team in 1994. Kraft's predecessors in the owner's office went 225-276-9 in the 34 years prior to his purchase of the team.

### **CONTINUITY BREEDS SUCCESS**

New England is the first team in NFL history to win six Super Bowls with the same owner (Robert Kraft), head coach (Bill Belichick) and quarterback (Tom Brady).

### **PATRIOTS IN THE PLAYOFFS**

The Patriots have qualified for the playoffs 28 times in their 62-year history. Twenty-two of those playoff berths have come in the 28 seasons since Robert Kraft purchased the team in 1994, a dramatic contrast to the six total playoff berths the team earned in its first 34 years of existence. The Patriots have won 22 division crowns.

### **PATRIOTS PLAYOFF SEASONS (28)**

| Year  | How Qualified      | Seed | Rec. | Result                |
|-------|--------------------|------|------|-----------------------|
| 2021  | Wild Card          | 6    | 0-1  | Wild Card Round       |
| 2019  | Division Champions | 3    | 0-1  | Wild Card Round       |
| 2018  | Division Champions | 2    | 3-0  | Super Bowl Champions  |
| 2017  | Division Champions | 1    | 2-1  | AFC Champions         |
| 2016  | Division Champions | 1    | 3-0  | Super Bowl Champions  |
| 2015  | Division Champions | 2    | 1-1  | AFC Championship Game |
| 2014  | Division Champions | 1    | 3-0  | Super Bowl Champions  |
| 2013  | Division Champions | 2    | 1-1  | AFC Championship Game |
| 2012  | Division Champions | 2    | 1-1  | AFC Championship Game |
| 2011  | Division Champions | 1    | 2-1  | AFC Champions         |
| 2010  | Division Champions | 1    | 0-1  | AFC Divisional Round  |
| 2009  | Division Champions | 3    | 0-1  | Wild Card Round       |
| 2007  | Division Champions | 1    | 2-1  | AFC Champions         |
| 2006  | Division Champions | 4    | 2-1  | AFC Championship Game |
| 2005  | Division Champions | 4    | 1-1  | AFC Divisional Round  |
| 2004  | Division Champions | 2    | 3-0  | Super Bowl Champions  |
| 2003  | Division Champions | 1    | 3-0  | Super Bowl Champions  |
| 2001  | Division Champions | 2    | 3-0  | Super Bowl Champions  |
| 1998  | Wild Card          | 6    | 0-1  | Wild Card Round       |
| 1997  | Division Champions | 3    | 1-1  | AFC Divisional Round  |
| 1996  | Division Champions | 2    | 2-1  | AFC Champions         |
| 1994  | Wild Card          | 5    | 0-1  | Wild Card Round       |
| 1986  | Division Champions | 3    | 0-1  | AFC Divisional Round  |
| 1985  | Wild Card          | 5    | 3-1  | AFC Champions         |
| 1982* | 16-Team Format     | 7    | 0-1  | First Round           |
| 1978  | Division Champions | 2    | 0-1  | AFC Divisional Round  |
| 1976  | Wild Card          | 4    | 0-1  | AFC Divisional Round  |
| 1963  | Division Champions |      | 1-1  | AFL Championship Game |

\*-Strike Year | Bold indicates Kraft era

37-22 Record

Now England

### A MODEL OF CONSISTENCY

Since Kraft took ownership of the team in 1994, the Patriots have had just three head coaches - Bill Parcells (1994-96), Pete Carroll (1997-99) and current head coach Bill Belichick (2000-present). The only team with fewer head coaches since 1994 is the Pittsburgh Steelers, who have had two: Bill Cowher (1992-2006) and Mike Tomlin (2007-present).

### **FEWEST HEAD COACHES SINCE 1994**

| Pittsburgh        | 2   |
|-------------------|-----|
| New England       |     |
| Baltimore Ravens* | 3   |
| NFL average       | 8.3 |

### AFC EAST HEAD COACHES SINCE 1994

| New Eligialiu | , J |
|---------------|-----|
| N.Y. Jets     | 10  |
| Buffalo       | 10  |
| Miami         | 13  |

\*Since 1996



# PATRIOTS POINTS OF INTEREST 2022

### **PATRIOTS**

- The New England Patriots are tied with the Pittsburgh Steelers for the most Super Bowl wins in the NFL with six.
- The Patriots have played in 11 Super Bowls, the most by any team in NFL history. Dallas, Denver and Pittsburgh have played in eight.
- The Patriots are third in NFL history with 15 Conference Championship Game appearances, one behind the 16 by Pittsburgh and San Francisco
- The New England Patriots have 37 postseason victories, the most in NFL history. Pittsburgh and Green Bay are second with 36 playoff wins all-time.
- The New England Patriots have earned seven No. 1 seeds, behind San Francisco (9) and Denver (8) since playoff seeding began in 1975.
- The Patriots have earned a first-round playoff bye an NFL-best 14 times since 1990. Pittsburgh and San Francisco are second with nine byes since 1990. New England is the only team in NFL history with nine straight first-round byes (2010-18).
- The Patriots have played in 59 postseason games, fourth-most in NFL history behind Dallas (64), Pittsburgh (63) and Green Bay (61).
   The Patriots need to play in one more postseason game in 2022 to become the fourth NFL team to play in 60 postseason games.
- The Patriots are second with 13 seasons of 12 wins since 1970, behind San Francisco's 14 seasons with 12 victories
- New England has won 13 games in a single season seven times in franchise history. Only San Francisco has more 13-win seasons with 10
- The New England Patriots have won 14 or more games in a season five times, most in NFL history. San Francisco is second with four 14-win seasons.
- New England has 28 undefeated months since 2000, most in the NFL over that span. Green Bay is second with 20 undefeated months during that time.
- The Patriots have 35 winning seasons since 1970, second all-time behind Pittsburgh's 38



- The Patriots have 569 total victories, the fourth-most wins since 1960, behind the 579 wins by Pittsburgh, the 578 wins by Dallas and the 570 wins by Green Bay.
- New England (1,015) played their 1,000th game in franchise history (regular season and playoffs combined) against Cleveland on Nov. 14, 2021 and became the first original AFL team to play in 1,000 games.
- With rookie free agents DL DaMarcus Mitchell and DB Brenden Schooler making the initial 53-man roster in 2022, the Patriots have now had a rookie free agent make the opening day roster for 19 straight seasons, tied with Denver for the longest streak in the NFL
- The Patriots have finished in the top 10 for fewest points allowed in each of the last 10 seasons (2012-2021) to tie Tampa Bay, who became the last team to reach 10 straight seasons (1996-2005) for the fewest points allowed. The 2021 Patriots finished second in the NFL with 17.8 points allowed per game. Buffalo finished first with 17.0 points allowed per game.





# PATRIOTS THROWING IT BACK TO THE FUTURE

The Patriots announced the return of the red throwback uniforms late in the spring. The team wore the uniform vs. Detroit on Oct. 9 and will wear it again vs. Buffalo on Dec. 1. The uniform's design, a red jersey with timeless blue and white stripes across the sleeves and white numbers outlined in blue, is based on the uniform worn from 1984-1992 and sporadically worn from 1994-2012 as an alternate uniform. In 2013, the NFL announced a rule mandating every club stick to one helmet all season. Unfortunately for the Patriots, this meant sidelining the throwback uniforms as the silver helmet with the modern-day logo did not feel right to blend with the classic throwback threads. In June of 2021, a memo was sent to teams announcing the approval of a second helmet for the following season. The rule change allowed the Patriots to complete the throwback uniforms with a white helmet, white face mask and the Pat the Patriot logo to officially revive the red throwback uniforms for the upcoming season. The announcement of the long-awaited revival included the original Delorean from the Back to the Future movie franchise and players repping the throwback threads. The social media posts instantly generated national attention as fans and media alike welcomed back the beloved red







### PATRIOTS IN THROWBACKS (10-3)

W 31-28 9-18-94..... white jersey at Cincinnati W 17-16 10-2-94..... white jersey vs. Green Bay 10-16-94 ..... white jersey at N.Y. Jets L 17-24 11-28-02 .....red jersey at Detroit W 20-12 9-14-09....red jersey vs. Buffalo W 25-24 10-11-09 ..... white jersey at Denver L 17-20 10-18-09 .....red jersey vs. Tennessee W 59-0 12-06-09 ..... red jersey at Miami L 21-22 10-31-10 .....red jersey vs. Minn. W 28-14 11-25-10 .....red jersey at Detroit W 45-24 10-09-11 ..... red jersey vs. N.Y. Jets W 30-21 W 29-26 OT 10-21-12 ..... red jersey vs. N.Y. Jets 10-09-22 .....red jersey vs. Detroit W 29-0



# **2022 TEAM NOTES**



### 2022 TEAM CAPTAINS WERE ELECTED BY TEAMMATES

### **OFFENSE**

· C David Andrews and QB Mac Jones

### **DEFENSE**

DB Devin McCourty, LB Ja'Whaun Bentley and DL Deatrich Wise Jr.

### SPECIAL TEAMS

· WR Matthew Slater

McCourty and Slater were chosen as captains for the 12th consecutive season. Andrews is a captain for the sixth straight year. Bentley is a captain for the second time after also serving as a captain in 2020. Jones and Wise are first time captains.

### **DIFFERENT POSITIONS**

The Patriots have nine players on the roster that have played different positions in during their career.

**CHASEN HINES -** Began his college career as a defensive lineman before be switched to the offensive line.

**MARCUS JONES -** Played defensive back and wide receiver in college.

**JAKOBI MEYERS** – Moved from a quarterback during his first year at North Carolina State to a wide receiver.

**MIKE ONWENU** – Onwenu began his collegiate career at Michigan as a defensive lineman before switching to offensive line following his freshman season.

**DAMARCUS MITCHELL** – Played linebacker and defensive end during his college career.

**TY MONTGOMERY II**— Has played both running back and wide receiver in college and the NFL.

**JABRILL PEPPERS** – Played wide receiver, running back and defensive back in college.

**RONNIE PERKINS** – Perkins moved from a defensive lineman at Oklahoma to an NFL linebacker.

**BRENDEN SCHOOLER -** Played defensive back and wide receiver in college.

### **GONE AND BACK**

27 players have had at least two stints with New England since 2000 (on the active roster with the Patriots for at least one game in each stint; on the active roster with another team for at least one game in between). The Patriots current roster has three such players returning for at least a second stint on the 53-man roster: Trent Brown, Marcus Cannon and Brian Hoyer (3 stints). The 27 players is tied with Pittsburgh for second in that category, behind the 28 players by Seattle. LB Jamie Collins (3 stints) and LB Calvin Munson are on the practice

### PLAYERS WITH MULTIPLE STINTS IN NEW ENGLAND

| Player   | Years   |
|--|---|
| Tully Banta-Cain   | 2003-06, 2009-10  |
| Caleb Benenoch   | 2019, 2020  |
| Martelllus Bennett   | 2016, 2017  |
| LeGarrette Blount  | 2013, 2014-16   |
| Brandon Bolden   | 2012-17, 2019-21  |
| Deion Branch   | 2002-05, 2010-12  |
| Chad Brown   | 2005, 2007  |
| Trent Brown  | 2018, 2021-22   |
| Marcus Cannon  | 2011-19, 2022   |
| Andre Carter   |   |
| Patrick Chung  | 2009-12, 2014-19  |
| Thomas Clayton   | 2010, 2010  |
| Michael Cloud  | 2003, 2005  |
|  |   |
| Jamie Collins Sr   | 2013-16, 2019, 2021-22  |
| Jonathan Freeny  | 2015-16, 2017   |
|  | 2015-16, 2017   |
| Jonathan Freeny  | 2015-16, 2017<br>2009-11, 2017-18, 2020-22  |
| Jonathan Freeny<br>Brian Hoyer   | 2015-16, 2017<br>2009-11, 2017-18, 2020-22<br>2016-19, 2021   |
| Jonathan Freeny<br>Brian Hoyer<br>Ted Karras   | 2015-16, 2017<br>2009-11, 2017-18, 2020-22<br>2016-19, 2021<br>2017, 2021-22  |
| Jonathan Freeny<br>Brian Hoyer<br>Ted Karras<br>Harvey Langi   | 2015-16, 2017<br>2009-11, 2017-18, 2020-22<br>2016-19, 2021<br>2017, 2021-22<br>2010, 2014  |
| Jonathan Freeny  Brian Hoyer  Ted Karras  Harvey Langi  Steve Maneri   | 2015-16, 2017<br>2009-11, 2017-18, 2020-22<br>2016-19, 2021<br>2017, 2021-22<br>2010, 2014<br>2015-17, 2019   |
| Jonathan Freeny  Brian Hoyer  Ted Karras  Harvey Langi  Steve Maneri  Jordan Richards  | 2015-16, 2017<br>2009-11, 2017-18, 2020-22<br>2016-19, 2021<br>2017, 2021-22<br>2010, 2014<br>2015-17, 2019<br>2012, 2012                             |
| Jonathan Freeny  Brian Hoyer  Ted Karras  Harvey Langi  Steve Maneri  Jordan Richards  Mike Rivera  Guss Scott  Donté Stallworth | 2015-16, 2017<br>2009-11, 2017-18, 2020-22<br>2016-19, 2021<br>2017, 2021-22<br>2010, 2014<br>2015-17, 2019<br>2012, 2012<br>2005, 2006<br>2007, 2012 |
| Jonathan Freeny  Brian Hoyer   | 2015-16, 20172009-11, 2017-18, 2020-222016-19, 20212017, 2021-222010, 20142015-17, 20192012, 20122005, 20062007, 2012                                 |
| Jonathan Freeny  Brian Hoyer   |   |
| Jonathan Freeny  Brian Hoyer   |   |



### **500TH GAME FOR KRAFT**

The game at Pittsburgh (9/18) was the 500th game of the Robert Kraft era. Kraft is the most successful owner since he purchased the team in 1994 in terms of Super Bowl wins (6), overall wins (344), division titles (19), winning percentage (.683), playoff wins (33) and playoff seasons (22).

# PATRIOTS RUN OFF FINAL 6:33 TO SECURE THE VICTORY

The Patriots offense was holding a 17-14 lead when Pittsburgh punted the ball to the Patriots with 6:33 left in the game at Pittsburgh (9/18). Despite the Steelers still having all three timeouts, the Patriots were able to run out the clock on a 13-play, 56-yard drive.

### **COLLEGE TEAMMATES REUNITING**

The Patriots drafted two players from Alabama (QB Mac Jones and DL Christian Barmore) with their first two picks and drafted two players from Oklahoma with their next two picks (LB Ronnie Perkins and RB Rhamondre Stevenson) in the 2021 NFL Draft. Since 1970, the only other team to have two picks from one school followed by their next two picks from one school was the 1992 Los Angeles Rams who drafted DE Sean Gilbert (Pittsburgh) in the first round followed by DB Steve Israel (Pittsburgh) in the second round and then used two third-round picks for DL Marc Boutte (LSU) and WR Todd Kinchen (LSU).

### **KEEPING UP WITH THE JONES'**

The Patriots have four players with the last name Jones with QB Mac Jones, DB Jonathan Jones, DB Jack Jones and DB Marcus Jones.

It is the second time in team history that the team has had four players with the same last name. In 2000, the Patriots had four players with the last name Johnson with LB Ted Johnson, LB Olrick Johnson, P Lee Johnson and NT Garrett Johnson.

### **25TH ROOKIE**

2022 first-round draft pick, OL Cole Strange, started at left guard in the season-opener at Miami (9/11) and became the 25th Patriots rookie under Bill Belichick to start on opening day. Strange joins five other current Patriots to start as a rookie on opening day, joining Mac Jones (2021), Mike Onwenu (2020), Ja'Whaun Bentley (2018), David Andrews (2015) and Devin McCourty (2010).

### ROOKIES IN THE STARTING LINEUP UNDER BILL BELI-CHICK WITH THE PATRIOTS

### 2022 - OL Cole Strange (first-round)

2021 – QB Mac Jones (first-round)

2020 - OL Mike Onwenu (sixth-round)

2018 - LB Ja'Whaun Bentley (fifth-round)

2016- OL Joe Thuney (third-round), WR Malcolm Mitchell (fourth-round) and OL Ted Karras (sixth-round)

2015 – DL Malcom Brown (first-round), OL Tre Jackson (fourth-round) and OL David Andrews (rookie free agent)

2013 - WR Kenbrell Thompkins (rookie free agent)

2012 - DL Chandler Jones (first-round) and LB Dont'a Hightower (first-round)

2011 – OL Nate Solder (first-round) and DB Ras-I Dowling (second-round)

2010- DB Devin McCourty (first-round), TE Rob Gronkowski (second-round) and TE Aaron Hernandez (fourth-round)

2008- LB Jerod Mayo (first-round)

2006 - OL Ryan O'Callaghan (fifth-round)

2005 -OL Logan Mankins (first-round)

2004 – DL Vince Wilfork (first-round) and TE Ben Watson (first-round)

2002- TE Daniel Graham (first-round)

2001 DL Jace Salyer (rookie free agent)

# PATRIOTS ARE PERFECT WHEN WEARING THROWBACKS AT HOME

The Patriots are now 7-0 when wearing throwback uniforms at home after a 29-0 win vs. Detroit (10/9). New England has worn uniforms featuring the old "Pat Patriot" logo at home seven times since switching to the current logo in 1993.

### PATRIOTS AT HOME IN THROWBACK JERSEYS (7-0)

| Date     | Opponent  | W/L  | Score |
|----------|-----------|------|-------|
| 10/02/94 | Green Bay | W    | 17-16 |
| 09/14/09 | Buffalo   | W    | 25-24 |
| 10/18/09 | Tennessee | W    | 59-0  |
| 10/31/10 | Minnesota | W    | 28-14 |
| 10/09/11 | N.Y. Jets | W    | 30-21 |
| 10/21/12 | N.Y. Jets | W ot | 29-26 |
| 10/09/22 | Detroit   | W    | 29-0  |

# PATRIOTS EARN 31ST SHUTOUT IN TEAM HISTORY: 14TH UNDER BELICHICK

The Patriots earned their 31st shutout in franchise history and the 14th under Bill Belichick with the 29-0 victory vs. Detroit (10/9). It was the team's first shutout since a 25-0 win at Atlanta on Nov. 18, 2021. It was the first shutout at Gillette Stadium since a 27-0 win vs. Houston on Sept. 22, 2016.

# SECOND STRAIGHT VISIT BY DETROIT WITH A TOP RANKED UNIT

Detroit (10/9) entered the game with the top ranked offense averaging an NFL-high 35 points per game and 437 yards per game and were held to 0 points and 312 total yards. It was the second straight time the Lions traveled to New England with a top ranked unit. When the Lions last played at Gillette Stadium on Nov. 23, 2014, the Patriots rolled to a 34-9 win against the Lions' top ranked defense. Detroit scored at least 24 points in each of their first four games this season.

# PATRIOTS SCORE ON DEFENSE FOR SECOND STRAIGHT WEEK

The Patriots defense scored a touchdown for the second straight week after LB Matthew Judon forced a fumble on a 13-yard sack in the second quarter vs. Detroit (10/9) that was recovered and returned 59 yards for a touchdown by S Kyle Dugger. Rookie DB Jack Jones intercepted a QB Aaron Rodgers pass at Green Bay (10/2) and returned it 40 yards for a touchdown. It was the first fumble returned for touchdown by New England since LB Dont'a Hightower returned a fumble 26 yards for a touchdown vs. Cleveland on Oct. 27, 2019. In 2021 the Patriots defense scored three times with three interceptions returned for touchdowns, including one in back-to-back weeks – At L.A. Chargers (10/31) and at Carolina (11/7).

# PATRIOTS HAVE NOT ALLOWED AN OPPONENT RUNNING BACK TO SCORE IN FIRST SIX GAMES

The Patriots have allowed just two rushing touchdowns in the first six games, but none of those rushing touchdowns have been by an opponent's running back. QB Lamar Jackson scored on a touchdown run vs. Baltimore and WR Christian Watson scored on a run at Green Bay. The longest the Patriots have gone without allowing a running back to score on a touchdown run is eight games in 2019.

# 100-YARD RUSHER AND A 100-YARD RECEIVER IN THE SAME GAME FOR FIRST TIME SINCE 2014

RB Rhamondre Stevenson had 161 yards rushing and WR Jakobi Meyers had 111 receiving yards vs. Detroit (10/9). It is the first time the Patriots had a 100-yard rusher and 100-yard receiver in the same game since Oct. 5, 2014 when RB Stevan Ridley had 113 yards rushing and TE Rob Gronkowski had 100 yards receiving.

# PATRIOTS STOP DETROIT ON ALL 6 FOURTH DOWN ATTEMPTS

The Patriots defense forced six unsuccessful fourth down attempts vs. Detroit (10/9). It is the most since New England was held to 0-for-5 on fourth down attempts on Oct. 8, 1995 vs. Denver. The previous best for the Patriots defense was stopping an opponent on all four attempts, which they had done twice before, vs. Denver (11/2/14) and vs. Tampa Bay (9/22/13).

# PATRIOTS AVERAGE 5-YARDS PER CARRY FOR THIRD STRAIGHT GAME

The Patriots gained 176 yards rushing on 35 attempts for a 5.0-yards per carry vs Detroit (10/9). It is the third straight week that they have averaged at least 5 yards per carry. They averaged 5.2-yards per carry vs. Baltimore on Sept. 25 and 5.1-yard per carry at Green Bay on Oct. 2. he Patriots have had three 3-game stretches averging 5-yards per carry in a game (1977, 2020 and 2022)

# PATRIOTS HAVE FIRST ROOKIE-TO-ROOKIE TD CONNECTION SINCE 1993

QB Bailey Zappe's 2-yard touchdown pass to WR Tyquan Thornton in the third quarter at Clevelend (10/16) marked the first time the Patriots have had a rookie-to-rookie touchdown connection since the season finale of the 1993 season when QB Drew Bledsoe threw an 11-yard touchdown pass to WR Vincent Brisby in the third quarter vs. Miami on Jan. 2. 1994.

# PATRIOTS DEFENSE IS FIRST TO HOLD CLEVELAND UNDER 170 RUSHING YARDS

Cleveland (10/16)entered the game with the top ranked rushing attack, posting five consecutive games of 170 rushing yards and was averaging 192.4-yards per game. Nick Chubb had rushed for 100 yards in four of the first five games and had 100 scrimmage yards in all five games. Cleveland rushed for 70 yards and Chubb had 70 yards from scrimmage (56 rushing yards and 14 receiving yards)

### PATRIOTS DEFENSE EXTENDED MARK TO SEVEN STRAIGHT STOPS ON FOURTH DOWN

The Patriots stopped Cleveland (10/16) on a 4th-and-1 situation in the second quarter for their seventh straight hold on fourth down. The Patriots stopped Detroit on six fourth-down attempts the week before. The last team with at least seven straight fourth-down stops was Denver with eight straight in 2021. Cleveland converted on fourth down late in the fourth quarter to end the streak.

### **STRONG BACK-TO-BACK GAMES**

The Patriots had two strong weeks going against two top ranked teams. Detroit (10/9) entered the game with the top ranked offense and was averaging 35 points a game in a 29-0 shutout and Cleveland (10/16) entred with the top ranked rushing attack (192.4) and were held to 70 yards.

# **ARCHIVED TEAM NOTES**

### TWO DECADES OF DOMINANCE

The Patriots finished the 2010s with 125 regular season and 16 postseason wins (141 total), the most ever in a single decade.

### **TEAMS OF THE DECADES**

| Team          | Years   | Reg. Season   | Postseasor  | n Total       |
|---------------|---------|---------------|-------------|---------------|
| New England   | 2010-19 | 125-35 (.781) | 16-7 (.696) | 141-42 (.770) |
| New England   | 2000-09 | 112-48 (.700) | 14-4 (.778) | 126-52 (.708) |
| Indianapolis  | 2000-09 | 115-45 (.719) | 9-8 (.529)  | 124-53 (.701) |
| San Francisco | 1990-99 | 113-47 (.706) | 9-7 (.563)  | 122-54 (.693) |

### **TRIUMPH IN THE 2000S**

The Patriots record of 287-115 (.714) since Bill Belichick became head coach in 2000 is the best in the NFL over that span.

### BEST RECORDS SINCE 2000 (INCLUDING POSTSEASON)

| Team         | W   | L   | <b>T</b> | Pct. |
|--------------|-----|-----|----------|------|
| New England  | 287 | 115 | 0        | .714 |
| Pittsburgh   | 243 | 141 | 3        | .632 |
| Green Bay    | 240 | 147 | 2        | .620 |
| Indianapolis | 233 | 153 | 1        | .603 |
| Baltimore    | 229 | 158 | 0        | .592 |

### **AFC EAST SUPREMACY**

The New England Patriots own a 97-32 (.752) record in regular season AFC East games since the beginning of the 2001 season, compiling the best intra-division record of any team in the NFL.

### **NFL'S TOP DIVISIONAL RECORDS SINCE 2001**

| Team         | W  | L  | <b>T</b> | Pct. |
|--------------|----|----|----------|------|
| New England  | 97 | 32 | 0        | .752 |
| Pittsburgh   | 91 | 40 | 1        | .693 |
| Green Bay    | 88 | 40 | 2        | .685 |
| Indianapolis | 87 | 45 | 1        | .658 |

### **AFC EAST DIVISIONAL RECORDS SINCE 2001**

| Team        | W  | L  | T | Pct. | Div. Titles | Years              |
|-------------|----|----|---|------|-------------|--------------------|
| New England | 97 | 32 | 0 | .752 | 17          | 2001, 03-07, 09-19 |
| Miami       | 58 | 73 | 0 | .443 | 1           | 2008               |
| Buffalo     | 54 | 75 | 0 | .419 | 2           | 2020-21            |
| N.Y. Jets   | 51 | 78 | Ω | 395  | 1           | 2002               |

The New England Patriots have won 16 division titles and have 17 playoff berths since realignment in 2002, most in the NFL.

### MOST DIVISION TITLES SINCE 2002 REALIGNMENT

| Team         | Division Titles | Playoff Berths |
|--------------|-----------------|----------------|
| New England  | 16              | 17             |
| Green Bay    | 12              | 15             |
| Indianapolis | 9               | 14             |
| Seattle      | 9               | 14             |
| Pittsburgh   | 9               | 13             |
| Philadelphia | 8               | 12             |
| Kansas City  | 8               | 11             |
| ,            |                 |                |

### **MOST DIVISION TITLES IN A DECADE**

The New England Patriots won 10 division titles in the 2010s, the most ever by a team in a single decade. The Patriots also won 11 straight division crowns overall from 2009-19, an NFL record.

### **MOST DIVISION TITLES IN A DECADE**

| Team          | Decade  | <b>Division Titles</b> |
|---------------|---------|------------------------|
| New England   | 2010-19 | 10                     |
| Minnesota     | 1970-79 | 8                      |
| New England   | 2000-09 | 7                      |
| San Francisco | 1980-89 | 7                      |
| Dallas        | 1970-79 | 7                      |
| L.A. Rams     | 1970-79 | 7                      |
| Pittsburgh    | 1970-79 | 7                      |
| •             |         | 7                      |



### **ALL-TIME WINNING SEASONS**

The Patriots have 35 seasons since the 1970 merger in which the team has finished above .500, second only to the Pittsburgh Steelers (38). New England also had 19 consecutive winning seasons from 2001-19, the second longest streak in NFL history.

### MOST WINNING SEASONS SINCE THE 1970 MERGER

| Team        | Seasons |
|-------------|---------|
| Pittsburgh  | 38      |
| New England | 35      |
| Dallas      | 34      |
| Miami       | 32      |
| Minnesota   | 31      |
| Denver      | 29      |

### **MOST WINNING SEASONS SINCE 2001**

| Team         | Seasons |
|--------------|---------|
| New England  | 20      |
| Green Bay    | 16      |
| Pittsburgh   | 16      |
| Indianapolis | 15      |
| Seattle      | 15      |
| Baltimore    | 14      |
| Philadelphia | 14      |

### **MOST CONSECUTIVE SEASONS AT .500**

# MOST CONSECUTIVE SEASONS WITH A .500 RECORD OR BETTER

| Team        | Seasons      | Consecutive Seasons |
|-------------|--------------|---------------------|
| Dallas      | 1965-85      | 21                  |
| New England | 2001-19      | 19                  |
| Pittsburgh  | 2004-present | 18                  |
| Cleveland   | 1957-73      | 17                  |

### **17 STRAIGHT 10-WIN SEASONS**

New England reached at least 10 regular season wins for 17 consecutive seasons (2003-19), most in the NFL since the 1970 merger.

### **MOST CONSECUTIVE 10-WIN SEASONS**

| Team          | Years   | Consec. Seasons w/10+ Wins |
|---------------|---------|----------------------------|
| New England   | 2003-19 | 17                         |
| San Francisco | 1983-18 | 16                         |
| Indianapolis  | 2002-10 | 9                          |
| Kansas City   | 2015-21 | 7                          |
| Dallas        | 1975-81 | 7                          |

### **15 WINNING STREAKS OF 6 OR MORE**

The Patriots won their seventh game in a row at Buffalo (12/6/21) last season and now have 15 winning streaks of six or more games in a season since 2001, the most in the NFL.

| Team         | Winning Streaks of<br>at least 6 games |
|--------------|--|
| New England  | 15                                     |
| Green Bay    | 8                                      |
| Indianapolis | 7                                      |
| New Orleans  | 7                                      |
| Philadelphia | 6                                      |
| Pittsburgh   | 6                                      |

### **MOST 11-WIN SEASONS**

The Patriots have won 11 games 21 times in team history, including an NFL record 10 consecutive seasons from 2010-19. The Patriots have had 11 or more wins 17 times in Robert Kraft's 28 seasons of ownership after having only four 11-win seasons prior to Kraft purchasing the team (1976, '78, '85 & '86).

### **MOST 11-WIN SEASONS SINCE 1970 MERGER**

| Team       | 11+ Win | Seasons |
|------------|---------|---------|
| New Engla  | and     | 21      |
| Pittsburgh |         | 18      |
| Dallas     |         | 18      |
| San Franci | isco    | 16      |
| Denver     |         | 15      |

### **TEN STRAIGHT 11-WIN SEASONS**

### **MOST CONSECUTIVE 11-WIN SEASONS**

| Team          | Years       | Consec. Seasons w/11+ Wins |
|---------------|-------------|----------------------------|
| New England   | . 2010-19 . | 10                         |
| Indianapolis  | 2003-09     | 7                          |
| Dallas        | 1976-81.    | 6                          |
| San Francisco | 1994-98.    | 5                          |

### **SEASONS WITH A DOZEN W'S**

The Patriots have 13 seasons of 12 or more wins since 1970, including an NFL-record of eight straight 12-win seasons from 2010-17.

### **MOST 12-WIN SEASONS SINCE 1970 MERGER**

| Team          | 12+ Win Seasons |
|---------------|-----------------|
| San Francisco | 14              |
| New England   | 13              |
| Dallas        | 13              |
| Denver        | 11              |
| Pittsburgh    | 11              |

### **FLOATING ABOVE .500**

Since 2001, the New England Patriots have held a record below .500 for only 33 weeks, fewest in the NFL over that span.

### **FEWEST WEEKS UNDER .500 SINCE 2001**

| Team        | Weeks Under .500 |
|-------------|------------------|
| New England | 34               |
| Baltimore   | 69               |
| Pittsburgh  | 71               |
| Green Bay   | 73               |
| Denver      | 98               |

### **MOST WINS AMONG ORIGINAL AFL TEAMS**

The Patriots have the most overall wins among the original eight AFL teams.

# OVERALL VICTORY TOTAL OF ORIGINAL AFL TEAMS (INCLUDING PLAYOFFS)

| Team          | W   | L   | <b>T</b> |
|---------------|-----|-----|----------|
| New England   | 569 | 437 | 9        |
| Kansas City   | 529 | 453 | 12       |
| Denver        | 520 | 468 | 10       |
| Las Vegas     | 518 | 471 | 11       |
| L.A. Chargers | 484 | 491 | 11       |
| Tennessee     | 484 | 505 | 6        |
| Buffalo       | 471 | 512 | 8        |
| N.Y. Jets     | 431 | 542 | 8        |

### **TOP 4 IN WINS SINCE 1960**

Since the Patriots franchise began play in 1960, they have the fourth-most wins.

### MOST WINS IN PRO FOOTBALL SINCE 1960 (INCLUDING PLAYOFFS)

| Team                 | W   | L .             | T  |
|----------------------|-----|-----------------|----|
| Pittsburgh Steelers  | 579 | <u>-</u><br>426 | 11 |
| Dallas Cowboys       | 578 | 434             | 6  |
| Green Bay Packers    | 570 | 425             | 15 |
| New England Patriots | 569 | 437             | 9  |

### **NFL'S BEST AT HOME**

Since Gillette Stadium opened in 2002, the Patriots own the NFL's best home record. The Patriots hold a 131-33 (.799) record at home in regular season games and a 150-37 (.802) record including playoffs. The Patriots are an NFL-best 194-61 at home since 1994, the year Robert Kraft purchased the team.

# BEST HOME RECORDS SINCE 2002 (INCLUDING PLAYOFFS)

| Team        | W   | L  | T | Pct  |
|-------------|-----|----|---|------|
| New England | 150 | 37 | 0 | .802 |
| Green Bay   | 125 | 51 | 2 | .708 |
| Pittsburgh  | 123 | 51 | 2 | .705 |
| Seattle     | 121 | 54 | 0 | .691 |

### **ROAD WARRIORS**

Since the start of the 1994 season when Robert Kraft purchased the team, the Patriots have the best regular season road record in the NFL. New England has finished undefeated on the road twice (2007 and 2016).

### **BEST ROAD RECORDS SINCE 1994**

| Team         | W   | L   | <b>T</b> | Pct  |
|--------------|-----|-----|----------|------|
| New England  | 140 | 88  | 0        | .614 |
| Pittsburgh   | 124 | 103 | 1        | .546 |
| Green Bay    | 118 | 110 | 0        | .518 |
| Indianapolis | 116 | 111 | 1        | .511 |
| New Orleans  | 116 | 112 | 0        | .509 |

### WINNING THE CLOSE ONES

Since 2001, New England owns the NFL's best record (including postseason) in games decided by three points or fewer. New England is 7-2 in those close games in the playoffs.

# BEST RECORD IN GAMES DECIDED BY 3 POINTS OR FEWER SINCE 2001 (INCLUDING PLAYOFFS)

| Team         | W  | L  | <b>T</b> | Win Pct |
|--------------|----|----|----------|---------|
| New England  | 47 | 23 | 0        | .671    |
| Indianapolis | 52 | 31 | 1        | .625    |
| N.Y. Jets    | 39 | 30 | 0        | .565    |
| Tennessee    | 53 | 41 | 0        | .564    |
| Pittsburgh   | 50 | 39 | 3        | .560    |
| Seattle      | 49 | 39 | 1        | .556    |
| Las Vegas    | 45 | 37 | 0        | .549    |

### **INTER-CONFERENCE RECORD**

The New England Patriots own a 62-22 (.738) record vs. NFC teams since realignment in 2002, the best inter-conference record in the NFL during that time.

### **NFL'S BEST INTER-CONFERENCE RECORD SINCE 2002**

| Team         | W  | L  | <b>T</b> | Pct. |
|--------------|----|----|----------|------|
| New England  | 62 | 22 | 0        | .738 |
| Pittsburgh   | 54 | 26 | 2        | .671 |
| Indianapolis | 51 | 30 | 0        | .630 |
| Baltimore    | 50 | 32 | 0        | .610 |

### **MODEL OF CONSISTENCY**

The New England Patriots have had only one head coach since 2000, showing a level of stability unparalleled in the AFC East.

### **HEAD COACHES IN AFC EAST SINCE 2000**

| Team        | Head Coaches |
|-------------|--------------|
| New England | 1            |
| N.Y. Jets   | 7            |
| Buffalo     | 10           |
| Miami       | 11           |

### **DECADES OF VICTORY**

The Patriots own nine of the ten highest winning percentages in any 10 consecutive seasons since 1970.

### HIGHEST WINNING PERCENTAGE IN 10 CONSECUTIVE SEASONS (SINCE 1970)

| Winning Percentage | Team            | Years   |
|--------------------|-----------------|---------|
| .788               | <b>Patriots</b> | 2003-12 |
| .788               | <b>Patriots</b> | 2007-16 |
| .781               | <b>Patriots</b> | 2010-19 |
| .775               | <b>Patriots</b> | 2004-13 |
| .775               | <b>Patriots</b> | 2006-15 |
| .769               | <b>Patriots</b> | 2002-11 |
| .769               | <b>Patriots</b> | 2008-17 |
| .769               | <b>Patriots</b> | 2009-18 |
| .769               | 49ers           | 1989-98 |
| .763               | Patriots        | 2005-14 |

### OFFENSE

### **PUT A RUSH ON THAT**

The Patriots have had a strong running game in two consecutive seasons. The Patriots finished fourth in the NFL with 2,346 rushing yards in 2020, the fourth-highest single-season rushing total in team history. The 2021 Patriots finished 8th in rushing with 2,151 yards.

### MOST RUSHING YARDS IN A SEASON IN PATRIOTS HISTORY

| Season | Attempts | Yards | Average/Gm |
|--------|----------|-------|------------|
| 1978   | 671      | 3,165 | 197.8      |
| 1976   | 591      | 2,948 | 184.3      |
| 1983   | 538      | 2,605 | 162.8      |
| 2020   | 502      | 2,346 | 146.6      |
| 1985   | 565      | 2,331 | 145.7      |
| 1977   | 603      | 2,303 | 164.5      |

### **2 PLAYERS WITH 2**

The Patriots have had three games in their history where two different running backs scored two rushing touchdowns each in a single game with two players doing so in 2021.

### Patriots vs. Jaguars on Jan. 2, 2022

Damien Harris with two rushing touchdowns Rhamondre Stevenson with two rushing touchdowns

### Patriots vs. Jets on Oct. 24, 2021

Damien Harris with two rushing touchdowns J.J. Taylor with two rushing touchdowns

### Patriots vs. Jets on Oct. 29, 1978

Horace Ivory with two rushing touchdowns James McAlister with two rushing touchdowns

### **20 AND 20**

The Patriots scored 20 rushing touchdowns in back-to-back seasons for the first time in team history with 20 in 2020 and 24 in 2021. The 24 rushing touchdowns were second in 2021 to the 25 by Philadelphia.

### MOST RUSHING TDS IN A SEASON IN TEAM HISTORY

| Season | Rush TDs |
|--------|----------|
| 1978   | 30       |
| 2012   | 25       |
| 2021   | 24       |
| 1976   | 24       |
| 1981   | 23       |
| 2008   | 21       |
| 1974   | 21       |
| 2020   | 20       |
| 2006   | 20       |



### **PENALTY-FREE FOOTBALL**

The Patriots committed an NFL-low 62 penalties in 2020, tied for sixth-fewest in a 16-game season.

### **FEWEST PENALTIES IN A 16-GAME SEASON**

| Season | Team                 | Penalties |
|--------|----------------------|-----------|
| 2012   | Atlanta Falcons      | 55        |
| 2008   | New England Patriots | 57        |
| 2010   | Atlanta Falcons      | 58        |
| 2007   | Seattle Seahawks     | 59        |
| 1992   | New Orleans Saints   | 60        |
| 2020   | New England Patriots | 62        |
| 2001   | New York Jets        | 62        |
| 1991   | Miami Dolphins       | 62        |

### **400-POINT SEASONS**

The Patriots set an NFL record with 13 straight seasons of at least 400 total points (2007-19). The Chargers previously held the record by scoring at least 400 points in eight consecutive seasons from 2004-11.

### **PROTECTING THE BALL**

Since 2008, the Patriots are second to Green Bay with 89 regular season games without turning the ball over. The Patriots are 78-11 in those games.

# ZERO TURNOVER GAMES (SINCE 2008)

| Green Bay     | 9 <sup>,</sup> |
|---------------|----------------|
| New England   | 89             |
| Kansas City   | 77             |
| Seattle       | 72             |
| Indianapolis  | 68             |
| San Francisco | 66             |

### **BALL SECURITY PAYS OFF**

Since 2001, the Patriots are an NFL-best 154-29 when not throwing an interception.

### **ZERO INT GAMES**

| Team         | Games with No Ints | W-L-T      | Win Pct. |
|--------------|--------------------|------------|----------|
| New England  | 183                | .154-29-0  | 842      |
| Green Bay    | 174                | . 140-32-2 | 810      |
| Kansas City  | 169                | 118-51-0   | 698      |
| Seattle      | 166                | 118-47-1   | 714      |
| Jacksonville | 158                | 87-71-0    | 551      |

### **RUSH TO VICTORY**

Since 2000, New England is 58-6 in the regular season when a Patriot reaches 100 yards rushing. The only losses during the Bill Belichick era came in a 29-28 loss at Miami (12/20/04) when Corey Dillon rushed for 121 yards, at Kansas City (10/05/20) when Damien Harris had 100 yards rushing in a 26-10 loss, a 24-21 defeat at Buffalo (11/01/20) when Harris had 102 yards rushing vs. Miami (9/12/21) when Harris had 100 yards, vs. Dallas (10/17/21) when Harris had 101 yards, and vs. Buffalo (12/26) when Harris had 103 yards.

# **DEFENSE**

### **FORCING THE ISSUE**

The Patriots lead the NFL with a plus-233 turnover margin since 1994.

### **NFL TURNOVER MARGIN SINCE 1994**

| New England | +233  |
|-------------|-------|
| Kansas City |       |
| Green Bay   | .+126 |

### **LIMITING OFFENSES**

The 2021 New England Patriots finished 2nd in the NFL for fewest points allowed with 17.8 points allowed per game. The Patriots have finished in the top 10 in fewest points allowed in each of the last 10 seasons, which is the longest current streak. The last team to do that in 10 consecutive seasons was Tampa Bay (10 straight from 1996 to 2005).

### **GETTING DEFENSIVE**

The 2021 Patriots finished second in the NFL, allowing 17.8 points per game. Since 2001, the Patriots have recorded 14 seasons of 20.0 points allowed or fewer, tied with Baltimore for the most in the NFL. The Patriots are currently tied for 7th in the NFI, allowing 18.8 points per game.

### SEASONS ALLOWING 20 POINTS PER GAME OR FEWER SINCE 2001


| Team         | Seasons | Years                             |
|--------------|---------|-----------------------------------|
| New England  | 14      | 2001, 03-04, 06-10, 14-17, 19, 21 |
| Baltimore    | 14      | 2001, 03-06, 08-11, 14, 17-20     |
| Pittsburgh   | 13      | 2001, 04-08, 10-12, 15, 17, 20    |
| Denver       | 9       | 2003-06, 12, 15-16, 19, 21        |
| Miami        | 8       | 2001-03, 05-06, 08, 11-12         |
| Chicago      | 8       | 2001, 2005-06, 10, 12, 17-19      |
| Seattle      | 8       | 2005, 07, 11-16                   |
| Jacksonville | 8       | 2001-02 04-07 17-18               |

# **SPECIAL TEAMS**

### **BLOCKED KICKS SINCE 2014**

The Patriots are second to Philadelphia for the NFL lead with 20 blocked kicks since 2014.

| Philadelphia | 2                           |
|--------------|-----------------------------|
| New England  | 20 (9 FGs, 3 XPs & 8 Punts) |
| Denver       | 19                          |
| Miami        | 18                          |
| Baltimore    |                             |





### **REGULAR SEASON HOME RECORD SINCE 2002**

| Team         | W   | L  | T | Pct. |
|--------------|-----|----|---|------|
| New England  | 131 | 33 | 0 | .799 |
| Green Bay    | 118 | 44 | 2 | .726 |
| Baltimore    | 118 | 47 | 0 | .715 |
| Pittsburgh   | 116 | 46 | 2 | .713 |
| Indianapolis | 112 | 52 | 0 | .683 |

### **HOME PLAYOFF RECORD SINCE 2002**

| Team          | W  | L | Pct. |
|---------------|----|---|------|
| Seattle       | 10 | 2 | .833 |
| San Francisco | 5  | 1 | .833 |
| New England   | 19 | 4 | .826 |
| Indianapolis  | 8  | 3 | .727 |
| New Orleans   | 7  | 3 | .700 |

# HOME RECORD SINCE 2002 (INCLUDING PLAYOFFS)

| Team         | W   | L  | <b>T</b> | Pct. |
|--------------|-----|----|----------|------|
| New England  | 150 | 37 | 0        | .802 |
| Green Bay    | 125 | 51 | 2        | .708 |
| Pittsburgh   | 123 | 51 | 2        | .705 |
| Baltimore    | 120 | 51 | 0        | .702 |
| Seattle      | 121 | 54 | 0        | .691 |
| Indianapolis | 120 | 55 | 0        | .686 |

# HOME RECORD AFTER HALLOWEEN SINCE 2002 (INCLUDING PLAYOFFS)

| Team         | W  | L  | <b>T</b> | Pct. |
|--------------|----|----|----------|------|
| New England  | 86 | 21 | 0        | .804 |
| Pittsburgh   | 72 | 28 | 2        | .716 |
| Baltimore    | 72 | 29 | 0        | .713 |
| Indianapolis | 72 | 30 | 0        | .706 |
| Seattle      | 73 | 32 | Ο        | 695  |

### **HOME RECORD VS. NFC SINCE 2002**

| Team        | W  | L  | <b>T</b> | Pct. |
|-------------|----|----|----------|------|
| Pittsburgh  | 32 | 8  | 2        | .786 |
| Baltimore   | 31 | 10 | 0        | .756 |
| New England | 31 | 12 | 0        | .721 |
| Kansas Citv | 30 | 11 | 0        | .732 |

### **HOME RECORD VS. DIVISIONAL OPPONENTS SINCE 2002**

| Team         | W  | L  | T | Pct. |
|--------------|----|----|---|------|
| New England  | 49 | 11 | 0 | .817 |
| Indianapolis | 47 | 15 | 0 | .758 |
| Pittsburgh   | 45 | 15 | 0 | .750 |
| Green Bay    | 44 | 15 | 2 | .738 |
| Seattle      | 42 | 19 | 0 | .689 |
| Baltimore    | 42 | 20 | 0 | .677 |

# POINT DIFFERENTIAL AT HOME SINCE 2002 (INCLUDING PLAYOFFS)

| Team        | Point Differential |
|-------------|--------------------|
| New England | 1,952              |
| Green Bay   | 1,318              |
| Baltimore   | 1,225              |
| Seattle     | 1,141              |
| Pittsburgh  | 1,132              |

# POINTS ALLOWED PER GAME AT HOME SINCE 2002 (INCLUDING PLAYOFFS)

| Team         | Point Average |
|--------------|---------------|
| Baltimore    | 17.6          |
| New England  | 17.7          |
| Seattle      | 19.1          |
| Pittsburgh   | 19.2          |
| Green Bay    | 19.4          |
| Philadelphia | 19.8          |

# POINTS SCORED PER GAME AT HOME SINCE 2002 (INCLUDING PLAYOFFS)

| Team        | Point Average |
|-------------|---------------|
| New England | 28.3          |
| New Orleans | 27.7          |
| Green Bay   | 26.8          |
| Seattle     | 25.6          |
| Pittsburgh  | 25.6          |



#### TEAM

2

The Patriots have two Cliff Harris Award winners on the roster with DB Kyle Dugger (2019) and DL Sam Roberts (2021). The award is given to the best defensive player from a small school and is named after Dallas Pro Football Hall of Famer Cliff Harris. The Patriots are the third team to have at least two Cliff Harris Award winners on the same team since the award was first handed out in 2013, joining the 2021 Chicago Bears with DB Marqui Christian (2015) and DB Michael Joseph (2017) and the 2020 New York Jets with DB Marqui Christian (2015), DB Corey Ballentine (2018) and DB Pierre Desir (2013).

2

The Patriots play two opponents in 2022 whose head coaches were drafted by New England - Kliff Kingsbury (6th round pick in 2002) at Arizona on Dec. 12 and Kevin O'Connell (3rd round pick in 2008) at Minnesota on Nov. 24. The last team to face two drafted players as a head coach was Chicago in 2014 (Jim Harbaugh and Ron Rivera).

3

The Patriots have three sets of twins on the team with Kyle Dugger (Kaelyn), Davon Godchaux (Devin) and Devin McCourty (Jason). Jason played 13 years int he NFL, including two with the Patriots.

4

The 2022 Patriots have a stretch of four straight primetime games for the first time in team history. In 2007, the Patriots had three straight primetime games. New England will be just the third team since 2000 to play four consecutive primetime games, joining the 2017 Pittsburgh Steelers and the 2016 Dallas Cowboys.

6

The Patriots will play on Thanksgiving for the sixth time in team history when they travel to play at Minnesota on Nov. 24.

10

The Patriots have finished in the top 10 in fewest points allowed in each of the last 10 seasons, which is the longest current streak in the NFL. The last team to do that in 10 consecutive seasons was Tampa Bay (10 straight from 1996 to 2005).

19

The Patriots have had a rookie free agent make the team for 19 straight seasons with DL DaMarcus Mitchell and DB Brenden Schooler making the initial 53-man roster in 2022.

19

Mac Jones completed 19 straight passes vs. Tampa Bay on Oct. 3, 2021, tying Tom Brady for the longest streak in Patriots history.

19

The Patriots went 19 straight seasons (2001-19) without being swept in a series by a division opponent, the longest such streak since the 1970 NFL merger.

36

K Nick Folk finished tied for second in the NFL with 36 field goals in 2021 and set a single-season personal high. He had 33 field goals in 2013 with the NY Jets.

36

Folk set a franchise-record with 36 straight field goals, tied for the sixth longest in NFL history.

70

Mac Jones became the first NFL quarterback to start his career with two straight 70-plus completion percentage games (74.4) and (73.3).

107-3

The Patriots are 107-3 all-time at Gillette Stadium in the regular season when leading at halftime.

2,522

The Patriots have 2,522 total touchdowns since 1960, the fourthmost in the NFL since 1960, behind the L.A. Chargers (2,526), Green Bay (2,528) and Dallas (2,554).

# **ROBERT KRAFT**

6

The number of Super Bowl championships the Patriots have won since Robert Kraft purchased the team in 1994, twice as many as any other team. In the 56-year history of the Super Bowl, no franchise has won more than six.

10

The number of conference championships the Patriots have won since Robert Kraft purchased the team in 1994, the NFL record for most conference championships as an owner.

19

The number of division championships won by the Patriots since Kraft purchased the team in 1994.

22

The number of playoff berths earned by the Patriots in the 28 seasons since Robert Kraft purchased the team.

49

The number of playoff games the Patriots have appeared in since 1994, the most in the NFL. Green Bay is second with 41.

344

The number of games the Patriots have won, including playoffs, since Robert Kraft purchased the franchise in 1994. Prior to Kraft's ownership, the team had won 225 total games in its entire 34-year history from 1960-93.

### **BILL BELICHICK**

2

Bill Belichick's 324 wins (regular season and playoffs combined) are tied with George Halas for second among all-time NFL head coaches, behind Don Shula (347).

4

Belichick is the first head coach to lead his team to four 500-point seasons (2007, 10-12).

6

Belichick has won six Super Bowls as a head coach, the most Super Bowl wins by a head coach in NFL history.

7

The number of 13-win seasons by Bill Belichick, the most among all NFL coaches.

9

Belichick has the most conference championships by a head coach with nine

12

Super Bowl LIII was Belichick's 12th Super Bowl overall, including nine as a head coach and three as an assistant coach.

19

Bill Belichick led the Patriots to 19-straight seasons with a winning record (2001-19), second all-time behind Tom Landry, whose Dallas Cowboys accomplished the feat 20 straight seasons from 1966-85.

31


Bill Belichick has the most postseason victories by an NFL coach with 31. Tom Landry is second with 20 postseason wins.

50

Bill Belichick has won at least one game in 50 different stadiums, including the postseason. The only two current stadiums where he hasn't recorded a win are Allegiant Stadium and U.S. Bank Stadium, which are both on the 2022 schedule.



# BILL BELICHICK NEWS 8 NOTES



# **BELICHICK BY THE NUMBERS**

48<sup>TH</sup> COACHING SEASON 48<sup>TH</sup> NFL SEASON
23<sup>RD</sup> SEASON AS PATRIOTS HEAD COACH
28<sup>TH</sup> HEAD COACHING SEASON

# **SUPER BOWL WINS (8):**

'86 | '90 | '01 | '03 | '04 | '14 | '16 | '18

### **CONFERENCE TITLES (12):**

'86 | '90 | '96 | '01 | '03 | '04 | '07 | '11 | '14 | '16 | '17 | '18

### **DIVISION TITLES (24):**

'75 | '78 | '86 | '89 | '90 | '96 | '98 | '01 | '03 | '04 | '05 | '06 | '07 | '09 | '10 | '11 | '12 | '13 | '14 | '15 | '16 | '17 | '18 | '19

CAREER RECORD: **324-160 (.669)**REGULAR SEASON: **293-147 (.666)**POSTSEASON: **31-13 (.705)**PATRIOTS RECORD: **287-115 (.714)** 

Bill Belichick is the only head coach in NFL history to win six Super Bowl titles. He won more games overall (141) during a 10-year stretch (2010-19) than any other coach in NFL history. In 2007, Belichick led the Patriots to the fourth undefeated and untied regular season in NFL history and the first since the NFL established a 16-game schedule in 1978. His 48 consecutive years as an NFL coach are most in NFL history. The only other NFL coaches with at least 40 consecutive NFL coaching seasons are Dick LeBeau (45) and Tom Moore (41).



- Bill Belichick has an NFL-best six Super Bowl championships as a head coach, joining George Halas and Curly Lambeau as the only NFL coaches with six championships since the league began postseason play in 1933.
- Belichick is third all-time with 293 career regular season wins, behind Don Shula (328) and George Halas (318).
- Belichick has 324 total victories (regular season and playoffs combined), tied with George Halas for second all-time behind Don Shula (347).
- Belichick's 17 division titles are the most by a head coach in NFL history. Don Shula and Tom Landry are tied for second with 13.
- Belichick owns the NFL record with 17 seasons of 11 wins in the regular season. Don Shula and Andy Reid are second with 13.
- Belichick has the NFL record with 13 seasons with 12 regular season victories. Don Shula is second with eight.
- Belichick is in his 23rd season as the head coach of the New England Patriots to tie Chuck Noll (23 with Pittsburgh) and Steve Owen (23 with N.Y. Giants) for the fourth-longest tenure with one team as a head

# **BELICHICK POINTS OF INTEREST**

- Belichick is the only head coach in NFL history with seven seasons of 13-plus wins. George Seifert is second with four 13-win seasons.
- Belichick has five 14-win seasons. George Seifert is second with three 14-win seasons.
- Belichick has led his teams to 19 postseason berths as a head coach, tied with Don Shula for the most among NFL head coaches all-time.
   He needs to lead his team to a postseason berth in 2022 to break the tie for the most postseason berths by a head coach in NFL history.
- The 2022 season is Belichick's 48th consecutive NFL season as a coach, the most consecutive coaching seasons in NFL history.
- Belichick has 257 regular season wins with the Patriots to tie Don Shula (257) for second, behind George Halas (318). He is the fourth coach with at least 250 career regular season wins with one team.
- Belichick has coached teams that have won in 50 different stadiums, the only coach to reach that mark. The only two stadiums where he hasn't recorded a win are Allegiant Stadium in Las Vegas and U.S. Bank Stadium in Minnesota - both of which are on the 2022 schedule.

### **ACCOMPLISHMENTS**

- Belichick (4 games) coached in his 455th game at the L.A. Chargers (12/06/20), moving past Tom Landry for the third-most games coached, behind the 526 by Don Shula and the 506 by George Halas.
- Belichick has 21 winning seasons, behind George Halas (34) and Don Shula (27) and Curly Lambeau (27).
- Belichick is in his 28th season as a head coach in 2022, the fifth-most seasons as a head coach, behind George Halas (40), Don Shula (33), Curly Lambeau (33) and Tom Landry (29).

# THE SECOND HIGHEST WINNING PCT.

Bill Belichick's 324 career wins as a head coach are tied for the second-most in NFL history and his career winning percentage of .669 is second in NFL history.

# TOP WINNING PERCENTAGE AMONG HEAD COACHES WITH AT LEAST 160 WINS (INCL. POSTSEASON)

|                |         | ,                |     |     |    | ,    |
|----------------|---------|------------------|-----|-----|----|------|
| Head Coach     | Team(s) | Years            | W   | L   | T  | Pct. |
| George Halas   | Chicago | 1920-29, 33-41,  | 324 | 151 | 31 | .682 |
|                |         | 46-55, 58-67     |     |     |    |      |
| Bill Belichick | CLE/NE  | 1991-95, 2000-22 | 324 | 160 | 0  | .669 |
| Don Shula      | BLT/MIA | 1963-95          | 347 | 173 | 6  | .666 |
|                |         |                  |     |     |    |      |

**NOTE:** Winning percentage calculated using current NFL rules, counting a tie as a half-win, half-loss.

### **MOVING ON UP**

Bill Belichick is tied for second with 324 career wins.

### MOST WINS BY NFL COACHES (INCL. POSTSEASON)

| Head Coach     | Team(s)    | Years            | W   | L   | T  |
|----------------|------------|------------------|-----|-----|----|
| Don Shula      | BLT/MIA    | 1963-95          | 347 | 173 | 6  |
| Bill Belichick | CLE/NE     | 1991-95, 2000-22 | 324 | 160 | 0  |
| George Halas   | Chicago    | 1920-29, 33-41,  | 324 | 151 | 31 |
|                |            | 46-55, 58-67     |     |     |    |
| Tom Landry     | Dallas     | 1960-88          | 270 | 178 | 6  |
| Andy Reid      | PHI/KC     | 1999-2022        | 257 | 153 | 1  |
| Curly Lambeau  | GB/CHI/WAS | 1921-53          | 229 | 134 | 22 |
|                |            |                  |     |     |    |

### **SUPER SUCCESS**

Bill Belichick has won six Super Bowls, the most by a head coach.

#### MOST SUPER BOWL VICTORIES

| , 14, 16, 18 |
|--------------|
| 79           |
|              |
|              |
| •            |

**NOTE:** Sorted by most recent championship. Super Bowls have determined the NFL champion since 1966.

#### **ELITE COMPANY**

Bill Belichick joined George Halas and Curly Lambeau as the only coaches with six NFL championships.

#### HEAD COACHES WITH FOUR OR MORE NFL TITLES

| Coach          | NFL Titles | Championship Teams                    |
|----------------|------------|---------------------------------------|
| Bill Belichick | 6          | New England (SB XXXVI, XXXVIII,       |
|                |            | XXXIX, XLIX, LI and LIII)             |
| George Halas   | 6          | Chicago (1921, 33, 40, 41, 46 & 63)   |
| Curly Lambeau  | 6          | Green Bay (1929, 30, 31, 36, 39 & 44) |
| Vince Lombardi | 5          | Green Bay (1961, 62, 65, SB I & II)   |
| Chuck Noll     | 4          | Pittsburgh (SB IX, X, XII, XIV)       |

### **12 SUPER BOWL APPEARANCES**

Super Bowl LIII was Bill Belichick's 12th career Super Bowl appearance, the most appearances by a coach who eventually became a head coach.

# MOST SUPER BOWL APPEARANCES AS A HEAD COACH (INCLUDING YEARS AS AN ASSISTANT)

| Bill Belichick | 12 (nine as a head coach) |
|----------------|---------------------------|
| Dan Reeves     | 7 (four as a head coach)  |
| Don Shula      | 6 (six as head coach)     |
| Tom Landry     | 5 (five as a head coach)  |
| Chuck Noll     | 5 (four as a head coach)  |
| Marv Levy      | 5 (four as a head coach)  |
| Andy Reid      | 5 (three as a head coach) |

# NINE CONFERENCE TITLES ARE THE MOST IN SUPER BOWL ERA

The 2018 AFC Championship was Bill Belichick's ninth conference championship, the most in NFL history during the Super Bowl era (since 1966).

# MOST CONFERENCE CHAMPIONSHIPS BY A HEAD COACH IN SUPER BOWL ERA

| HEAD COACH     | TEAM            | # | SEASONS   | SUPER BOWL APPEARANCES                                    |
|----------------|-----------------|---|---|---|
| Bill Belichick | New England     | 9 | 2001, 2003, 2004, 2007,<br>2011, 2014, 2016, 2017, 2018 | XXXVI, XXXVIII, XXXIX, XLII,<br>XLVI, XLIX, LI, LII, LIII |
| Don Shula      | Baltimore/Miami | 6 | 1968, 1971, 1972, 1973, 1982, 1984                      | III, VI, VII, VIII, XVII, XIX                             |
| Tom Landry     | Dallas          | 5 | 1970, 1971, 1975, 1977, 1978                            | V, VI, X, XII, XIII                                       |
| Joe Gibbs      | Washington      | 4 | 1982, 1983, 1987, 1991                                  | XVII, XVIII, XXII, XXVI                                   |
| Bud Grant      | Minnesota       | 4 | 1969, 1973, 1974, 1976                                  | IV, VII, IX, XI   |
| Marv Levy      | Buffalo         | 4 | 1990, 1991, 1992, 1993                                  | XXV, XXVI, XXVII, XXVIII                                  |
| Chuck Noll     | Pittsburgh      | 4 | 1974, 1975, 1978, 1979                                  | IX, X, XIII, XIV  |
| Dan Reeves     | Denver/Atlanta  | 4 | 1986, 1987, 1989, 1998                                  | XXI, XXII, XXIV, XXIII                                    |

#### **POSTSEASON COACHING MARK**

Bill Belichick coached in his NFL-record 37th postseason game in the 2017 AFC Divisional Playoff against Tennessee, moving past Tom Landry and Don Shula for the most in NFL history. He has now coached in 44 postseason games.

#### MOST POSTSEASON GAMES AS A HEAD COACH

| Head Coach     | Team(s)                  | Games |
|----------------|--------------------------|-------|
| Bill Belichick | Cleveland/New England    | 44    |
| Tom Landry     | Dallas                   | 36    |
| Don Shula      | Baltimore/Miami          | 36    |
| Andy Reid      | Philadelphia/Kansas City | 35    |
| Chuck Noll     | Pittsburgh               | 24    |
| Mike Holmgren  | Green Bay/Seattle        | 24    |
| Joe Gibbs      | Washington               | 24    |

#### 13 CONFERENCE CHAMPIONSHIP GAME APPEARANCES

Coach Belichick reached his 13th conference championship game as a head coach in 2018, extending his record for the most since the 1970 merger.

# MOST CONFERENCE CHAMPIONSHIP GAMES AS A HEAD COACH

| Head Coach     | Conference Championship Games |
|----------------|-------------------------------|
| Bill Belichick | 13                            |
| Tom Landry     | 10                            |
| Andy Reid      | 9                             |
| Don Shula      | 7                             |
| Chuck Noll     | 7                             |
| John Madden    | 6                             |
| Bill Cowher    | 6                             |

#### **MOST POSTSEASON WINS**

Coach Belichick earned his NFL-record 21st postseason victory after the Patriots defeated the Indianapolis Colts in the 2014 AFC Championship Game. He now has 31 career postseason victories.

### MOST PLAYOFF WINS BY AN NFL HEAD COACH

| COACH          | TEAM(s)    | WINS |
|----------------|------------|------|
| Bill Belichick | CLE/NE     | 31   |
| Tom Landry     | Dallas     | 20   |
| Andy Reid      | KC/PHIL    | 19   |
| Don Shula      | BLT/MIA    | 19   |
| Joe Gibbs      | Washington | 17   |
| Chuck Noll     | Pittsburgh | 16   |

# BEST NFL POSTSEASON WIN PERCENTAGE (MINIMUM 10 GAMES)

| HEAD COACH     | TEAM          | W  | L  | PCT. |
|----------------|---------------|----|----|------|
| Vince Lombardi | GB/WAS        | 9  | 1  | .900 |
| Tom Flores     | Oakland       | 8  | 3  | .727 |
| Bill Walsh     | San Francisco | 10 | 4  | .714 |
| Joe Gibbs      | Washington    | 17 | 7  | .708 |
| Bill Belichick | CLE/NE        | 31 | 13 | .705 |
| Sean McVay     | L.A. Rams     | 7  | 3  | .700 |
| Jimmy Johnson  | DAL/MIA       | 9  | 4  | .6   |

#### **DIVISION TITLES RECORD**

Coach Belichick 17 division titles are the most by a head coach in NFL history. Don Shula and Tom Landry are second with 13 titles.

#### **POSTSEASON BERTHS**

Bill Belichick has led his teams to 19 postseason berths, tied for first all-time among NFL head coaches.

# NFL HEAD COACHES WITH THE MOST POSTSEASON BERTHS

| <b>Head Coach</b> | Postseason Appearances |
|-------------------|------------------------|
| Bill Belichick    | 19                     |
| Don Shula         | 19                     |
| Tom Landry        | 18                     |
|                   | 17                     |

#### **MOST CONSECUTIVE DIVISION TITLES**

Coach Belichick is the first NFL coach to lead his team to 11 consecutive division titles, after claiming the AFC East crown in 2019. Andy Reid (2016-21), Paul Brown (1950-55), Tom Landry (1966-71), Bud Grant (1973-78) and Chuck Noll (1974-79) led their teams to six straight titles.

# NFL COACHES WITH THE MOST CONSECUTIVE DIVISION TITLES

| Head Coach     | Team        | Consec. Div. Titles |
|----------------|-------------|---------------------|
| Bill Belichick | New England | 11 (2009-19)        |
| Andy Reid      | Kansas City | 6 (2016-21)         |
| Paul Brown     | Cleveland   | 6 (1950-55)         |
| Tom Landry     | Dallas      | 6 (1966-71)         |
| Bud Grant      | Minnesota   | 6 (1973-78)         |
| Chuck Noll     | Pittsburgh  | 6 (1974-79)         |

#### **CAREER MILESTONE**

Coach Belichick is the third NFL head coach to reach 290 career regular season victories. His 293 regular season wins are third-most all-time.

### MOST REGULAR SEASON WINS, NFL HEAD COACHES

| Head Coach     | Team(s)    | W   | L   | <b>T</b> |
|----------------|------------|-----|-----|----------|
| Don Shula      | BLT/MIA    | 328 | 156 | 6        |
| George Halas   | Chicago    | 318 | 148 | 31       |
| Bill Belichick | CLE/NE     | 293 | 147 | 0        |
| Tom Landry     | Dallas     | 250 | 162 | 6        |
| Andy Reid      | PH/KC      | 238 | 137 | 1        |
| Curly Lambeau  | GB/CHI/WAS | 226 | 132 | 22       |

#### **CLIMBING THE WINS LADDER**

Belichick has 257 career regular season wins with the Patriots are tied for the second-most regular season wins with one team among head coaches.

# NFL HEAD COACHES WITH THE MOST REGULAR SEASON WINS WITH ONE TEAM

| Coach          | Team        | W   | L   | <b>T</b> |
|----------------|-------------|-----|-----|----------|
| George Halas   | Chicago     | 318 | 148 | 31       |
| Bill Belichick | New England | 257 | 103 | 0        |
| Don Shula      | Miami       | 257 | 133 | 2        |
| Tom Landry     | Dallas      | 250 | 162 | 6        |
| Curly Lambeau  | Green Bay   | 209 | 104 | 21       |

### **3X COACH OF THE YEAR**

The Associated Press named Bill Belichick the NFL's Coach of the Year in 2003, 2007 and 2010. He joined Don Shula (four-time winner) and Chuck Knox as the only three-time winners.



#### PATRIOTS RENAISSANCE

Once head coach Bill Belichick implemented his coaching design on the Patriots, his approach has given him the best record of any NFL head coach since 2001 (including the postseason).

# NFL COACHES RECORDS SINCE 2001 (MINIMUM 70 GAMES)

| Coach          | Team(s)       | W   | L   | T | Pct. |
|----------------|---------------|-----|-----|---|------|
| Bill Belichick | New England   | 282 | 104 | 0 | .731 |
| Tony Dungy     | TB/IND        | 101 | 41  | 0 | .711 |
| Jim Harbaugh   | San Francisco | 49  | 22  | 1 | .688 |
| Sean McVay     | L.A. Rams     | 65  | 32  | 0 | .670 |
| Bill Cowher    | Pittsburah    | 70  | 35  | 1 | .665 |

#### ABOVE THE CENTURY MARK

Bill Belichick has an overall record of 324-160, 164 games above the .500 mark. Belichick, Don Shula, George Halas and Andy Reid are the only coaches with 100 more wins than losses.

#### **COACHES WITH 100 OR MORE WINS THAN LOSSES**

| <b>Head Coach</b> | Team(s) | W   | L   | <b>T</b> | Wins above .500 |
|-------------------|---------|-----|-----|----------|-----------------|
| Don Shula         | BLT/MIA | 347 | 173 | 6        | 174             |
| George Halas      | Chicago | 324 | 151 | 31       | 173             |
| Bill Belichick    | CLE/NE  | 324 | 160 | 0        | 164             |
| Andy Reid         | PHI/KC  | 257 | 153 | 1        | 104             |

#### **500+ FOR 3 STRAIGHT YEARS**

Coach Belichick became the first head coach in NFL history to lead his team to three straight 500-point seasons (2010-12) and four overall (2007-589, 2010-518, 2011-513 and 2012-557). St. Louis was the only other team to have done it three times (1999-526, 2000-540, 2001-503).

#### **BILL BELICHICK'S 500-POINT SEASONS**

| BILL BLEIGHICK S SOC I SHITI SEASON |               |
|-------------------------------------|---------------|
| Season                              | Points Scored |
| 2007                                | 589           |
| 2010                                | 518           |
| 2011                                | 513           |
| 2012                                | 557           |

### TWO DECADES WITH THE PATRIOTS

The 2022 season is Bill Belichick's 23rd year as head coach of the New England Patriots. He is one of seven to coach one team for at least 20 years.

### 20 YEAR HEAD COACHES WITH ONE TEAM

| Head Coach     | Years with Team     |
|----------------|---------------------|
| George Halas   | 40 with Chicago     |
| Curly Lambeau  | 29 with Green Bay   |
| Tom Landry     | 29 with Dallas      |
| Don Shula      | 26 with Miami       |
| Bill Belichick | 23 with New England |
| Chuck Noll     | 23 with Pittsburgh  |
| Steve Owen     | 23 with N.Y. Giants |

### BELICHICK HAS 21 WINNING SEASON AS A HEAD COACH

Bill Belichick secured his 21st winning season as a head coach in 2021, including his 20th winning season as the head coach of the Patriots.

| Head coach     | Winning Seasons |
|----------------|-----------------|
| George Halas   | 34              |
| Don Shula      | 27              |
| Curly Lambeau  | 27              |
| Bill Belichick | 21              |
| Tom Landry     | 20              |

#### **BETTER THAN AVERAGE**

Coach Belichick led the Patriots to 19 straight seasons with a winning record (2001-19), second all-time behind Tom Landry, whose Dallas Cowboys accomplished the feat 20 straight seasons.

# MOST CONSECUTIVE SEASONS WITH A WINNING RECORD

| Head Coach     | Team        | Years        |
|----------------|-------------|--------------|
| Tom Landry     | Dallas      | 20 – 1966-85 |
| Bill Belichick | New England | 19 – 2001-19 |
| Curly Lambeau  | Green Bay   | 14 – 1934-47 |
| Curly Lambeau  | Green Bay   | 12 – 1921-32 |
| George Halas   | Chicago     | 10 – 1933-42 |
| John Madden    | Oakland     | 10 – 1969-78 |

#### **DOUBLE-DIGIT WINS**

Coach Belichick led New England to 17 consecutive seasons with at least 10 wins, an NFL record.

### **MOST CONSECUTIVE 10-WIN SEASONS**

| Team          | Years   | Consec. Seasons w/10+ Wins |
|---------------|---------|----------------------------|
| New England   | 2003-19 | 17                         |
| San Francisco | 1993-98 | 16                         |
| Indianapolis  | 2002-10 | 9                          |
| Dallas        | 1975-81 | 7                          |
| Kansas City   | 2015-21 | 7                          |

#### **DIVISIONAL SUCCESS**

# HIGHEST WIN PCT. VS. DIVISION OPPONENTS (SINCE 1970 - MINIMUM 60 GAMES)

| Head Coach     | Team(s)    | W   | L  | T | Win Pct. |
|----------------|------------|-----|----|---|----------|
| George Allen   | LAR/WAS    | 42  | 18 | 2 | .700     |
| Bud Grant      | Minnesota  | 69  | 31 | 1 | .688     |
| Mike Tomlin    | Pittsburgh | 62  | 28 | 1 | .687     |
| Tom Landry     | Dallas     | 101 | 46 | 0 | .687     |
| Bill Belichick | CLE/NE     | 114 | 55 | 0 | .674     |

### **MOST WINS VS. DIVISION OPPONENTS SINCE 1970**

| Head Coach           | Team(s)   | Wins vs. Div. Opponents |
|----------------------|-----------|-------------------------|
| Don Shula            | Miami     | 132                     |
| Bill Belichick       | CLE/NE    | 114                     |
| Tom Landry           | Dallas    | 101                     |
| Dan Reeves           | DEN/NYG/  | ATL95                   |
| Marty Schottenheimer | CLE/KC/SI | D/WAS95                 |

# BELICHICK COACHES IN 400TH GAME OVERALL AS HEAD COACH OF THE PATRIOTS

Belichic is the fourth NFL head coach to reach 400 games coached with one team, joining George Halas (506 with Chicago), Tom Landry (454 with Dallas) and Don Shula (422 with Miami).

# MOST GAMES COACHING WITH ONE TEAM (INCLUDING POSTSEASON)

| Coach          | Total Games | <u>Team</u> |
|----------------|-------------|-------------|
| George Halas   | 506         | Chicago     |
| Tom Landry     | 454         | Dallas      |
| Don Shula      | 422         | Miami       |
| Bill Belichick | 402         | New England |





#### A DEEP THREAT

WR Nelson Agholor finished second in the NFL in 2020 by averaging a career-high 18.7 yards per reception.

# 2020 NFL YARDS PER RECEPTION LEADERS (MINIMUM 30 RECEPTIONS)

| Player                 | Team      | Rec. | Yds.  | Avg. |
|------------------------|-----------|------|-------|------|
| 1. M. Valdes-Scantling | Green Bay | 33   | 690   | 20.9 |
| 2. Nelson Agholor      | Las Vegas | 48   | 896   | 18.7 |
| 3. DJ Moore            | Carolina  | 66   | 1,193 | 18.1 |
| 4. Gabriel Davis       | Buffalo   | 35   | 599   | 17.1 |
| 5. Breshad Perriman    | N.Y. Jets | 30   | 505   | 16.8 |



# WR KENDRICK BOURNE COMPLETES FIRST NFL PASS FOR A TOUCHDOWN

 WR Kendrick Bourne completed his first NFL pass attempt for a 25yard touchdown pass to WR Nelson Agholor in the first quarter vs. New York Jets on Oct. 24, 2021, giving him a perfect passer rating of 158.3.

### **BOURNE 10-YARD RUNS**

 Prior to the 2021 season, Bourne never had a rushing attempt in his NFL career. He had six 10-yard runs in 2021, including a 16-yard run on his first ever rushing attempt at the New York Jets on Sept. 19. He had three 10-yard runs vs. Cleveland on Nov. 14, 2021 with a 15-yard run in the first quarter, an 11-yard run in the second quarter and a 17yard run in the third quarter.

#### **BOURNE FINISHES WITH 43 YARDS RUSHING**

 Bourne finished the game against Cleveland (11/14/21) with 43 yards rushing on three carries. His 43 yards rushing are the fifth-best rushing total by a Patriots wide receiver in a game.

# MOST RUSHING YARDS BY A PATRIOTS WIDE RECEIVER IN A GAME

| Date       | Player                | Yards | Орр.             |
|------------|-----------------------|-------|------------------|
| 12/23/2018 | Cordarrelle Patterson | 66    | Buffalo          |
| 11/04/2018 | Cordarrelle Patterson | 61    | Green Bay        |
| 10/03/1976 | Darryl Stingley       | 48    | vs. Oakland      |
| 11/18/2012 | Julian Edelman        | 47    | vs. Indianapolis |
| 11/14/2021 | Kendrick Bourne       | 43    | vs. Cleveland    |
| 10/29/2019 | Cordarrelle Patterson | 38    | vs. Buffalo      |

#### **BOURNE HAS CAREER-HIGH IN RECEIVING YARDS**

 Bourne caught 4 passes for a career-high 98 yards against Cleveland (11/14/21). His previous best was 96 yards vs. New Orleans on Sept. 26, 2021.

#### **BOURNE HAS SECOND CAREER TWO-TD GAME**

Bourne scored on a 4-yard touchdown pass in the first quarter and a 41-yard touchdown pass in the third quarter vs. Tennessee (11/28/21). It was his second career two-touchdown game. He had two touchdowns at New Orleans on Dec. 8, 2019 when he played for San Francisco.

# BOURNE TIES HIS CAREER HIGH FOR RECEIVING TOUCHDOWNS IN A SEASON

 Bourne increased his 2021 totals to five receiving touchdowns with his two against Tennessee (11/28/21) to match his career high. He had five receiving touchdowns in 2019 with San Francisco.

# BOURNE SETS SINGLE-SEASON HIGH IN RECEPTIONS AND YARDS

Bourne set a single-season high with 800 receiving yards and 55 receptions in 2021. His previous high was 667 yards on 47 receptions in 2020 with San Francisco.



#### **BACK TO NEW ENGLAND**

 When the Patriots acquired OL Trent Brown in 2021 via trade for the second time, he became the fourth NFL player since 1980 to be traded to the same team multiple times.

# PLAYERS TRADED MULTIPLE TIMES TO SAME TEAM (SINCE 1980)

| PLAYER          | TEAM         | TRADE #1 | TRADE #2 |
|-----------------|--------------|----------|----------|
| Walter White    | Arizona      | 1980     | 1980     |
| Mark Hermann    | Indianapolis | 1983     | 1988     |
| Jerome Harrison | Philadelphia | 2010     | 2011     |
| Trent Brown     | New England  | 2018     | 2021     |



### **WHAT TO LOOK FOR IN 2022**

- RB Damien Harris has 1,897 career rushing yards and needs 1,020 rushing yards to move into the all-time Top-10 in team history.
- Harris had a team-leading 15 rushing touchdowns in 2021 and looks to become the fourth Patriots player to have consecutive seasons with 10 or more touchdowns, joining Curtis Martin (14 in 1995 and 14 in 1996), Corey Dillon (12 in 2004, 12 in 2005 and 13 in 2006) and BenJarvus Green-Ellis (13 in 2010 and 11 in 2011).



- Harris had 15 rushing touchdowns in 2021 and has 3 in 2022. He will look to set the team record for most rushing touchdowns in consecutive seasons set by Curtis Martin with 28 (14-1995 and 14-1996).
- Harris enters the 2022 season with eight career 100-yard rushing games and needs two more to become the fifth New England running back to reach at least 10 career 100-yard rushing games, joining Jim Nance (17), Curtis Martin (14), Corey Dillon (11) and Sam Cunningham (11).

#### **2022 ACCOMPLISHMENTS**

 Harris scored his 20th rushing touchdown at Green Bay (10/2/22) and became the 14th Patriots player to reach 20 career rushing touchdowns and needs three more to move into the Top-10 in team history.

#### **BACK-TO-BACK RUSHING AVERAGE**

 Harris averaged 5.04 yards per carry in 2020 and 4.6 yards per carry in 2021 for a two-year total of 4.8 yards per carry. That total matches Craig James' mark of 4.8 from 1984-1985 for the best backto-back average in team history.

#### **BETTER THAN AVERAGE**

Harris averaged 5.04-yards per carry (137 rushing attempts for 691 yards) in 2020. Four other Patriots have finished with at least a 5.0-yard average (minimum 100 attempts) in a single season. Harris finished 2020 with the fourth-highest single-season rushing average in team history.

# HIGHEST RUSH AVERAGE IN A SEASON/PATRIOTS HISTORY (MINIMUM 100 ATTEMPTS)

| Player            | Season | Attempts | Yards | Average |
|-------------------|--------|----------|-------|---------|
| Don Calhoun       | 1976   | 129      | 721   | 5.59    |
| Mosi Tatupu       | 1983   | 106      | 578   | 5.45    |
| LeGarrette Blount | 2013   | 153      | 772   | 5.05    |
| Damien Harris     | 2020   | 137      | 691   | 5.04    |
| Carl Garrett      | 1969   | 137      | 691   | 5.04    |

# HARRIS SETS CAREER HIGH

 Harris had 929 yards rushing with 15 TDs in 2021, moving past the 641 yards and 5 TDs he had in 2020. He tied for second in the NFL with the 15 touchdowns in 2021.

# HARRIS SCORES ON A CAREER-LONG TOUCHDOWN RUN

Harris scored on a career-long 64-yard touchdown run in the first quarter at Buffalo (12/6/21). Harris's previous long was a 41-yard run on Oct. 5, 2020 at Kansas City. It is the longest run and longest touchdown run by the Patriots in the regular season since a 70-yard touchdown run by Curtis Martin on Sept. 21, 1997 vs. Chicago. LeGarrette Blount had a 73yard touchdown run vs. Indianapolis on Jan. 11, 2014 in an AFC Divisional Playoff Game.

#### FOURTH-HIGHEST RUSHING AVERAGE IN A SINGLE GAME

Harris finished with 111 yards on 10 carries for an 11.1-yard average at Buffalo (12/6/21). Harris' 11.1 average is the fourth-highest among all Patriots running backs in a single game with at least 10 rushing attempts.

#### HARRIS REACHES DOUBLE-DIGIT RUSHING TOUCHDOWNS

Harris had 15 rushing touchdowns in 2021 to become the 12th New England player to reach double-digit rushing touchdowns in a season. He joined LeGarrette Blount, Curtis Martin, Corey Dillon, BenJarvus Green-Ellis, Steve Grogan, Cam Newton, Stevan Ridley, Antowain Smith, Horace Ivory, Jim Nance and Tony Collins. It was the first time a Patriots running back reached double-digit rushing touchdowns since LaGarrette Blount with 18 in 2016.

# MOST RUSHING TDS/SEASON IN PATRIOTS HISTORY

| TD | s Player, Year           |
|----|--------------------------|
| 18 | LeGarrette Blount , 2016 |
| 15 | Damien Harris, 2021      |
| 14 | Curtis Martin, 1996      |
| 14 | Curtis Martin, 1995      |

#### **MOST RUSHING TDS IN 2021**

| <u>Player</u>   | Tds |
|-----------------|-----|
| Jonathan Taylor |     |
| Damien Harris   | 15  |
| James Conner    | 15  |



#### HUNTER HENRY SCORES ON LONGEST TOUCHDOWN PASS OF HIS CAREER

TE Hunter Henry scored his first touchdown of the 2022 season on a 31-yard touchdown pass from QB Bailey Zappe in the third quarter at Cleveland on Oct. 16, 2022, his longest touchdown reception of his career. His previous best was a 30-yard touchdown pass at Jacksonville on Dec. 8, 2019 when he played for the Chargers. In 2021.

#### **SINGLE-SEASON CAREER HIGH IN TDS**

 TE Hunter Henry set a single season career-high mark with 9 receiving touchdowns in 2021. He tied for the NFL lead among tight ends.

# MOST RECEIVING TOUCHDOWNS BY TIGHT ENDS IN 2021

| <u>Player</u> | <u>TeamRecei</u> | ving TDs |
|---------------|------------------|----------|
| Hunter Henry  | New England      | 9        |
| Mark Andrews  | Baltimore        | 9        |
| Travis Kelce  | Kansas City      | 9        |
| Dawson Knox   | Buffalo          | 9        |







#### WHAT TO LOOK FOR IN 2022

- QB Mac Jones has highest completion percentage in team history at 67.1
- Jones needs eight games with a passer rating of 100-or-higher to become
  the fifth quarterback all-time to have 15 such games in his first two seasons,
  joining Russell Wilson (17), Dak Prescott (16), Justin Herbert (15), and Dan
  Marino (15). Jones had seven games with a passer rating of 100-or-higher
  as a rookie in 2021.
- Jones (419) also needs 281 completions to become the third quarterback with at least 700 completions in his first two career seasons all-time, joining Justin Herbert (839 completions) and Kyler Murray (724). Jones has 394 career completions.

#### **2022 ACCOMPLISHMENTS**

 Jones moved into 7th place on the Patriots all-time passing list in Week 3 vs. Baltimore (9/25) now has 4,600 career passing yards. Jim Plunkett is in 6th place on the list with 9,932 passing yards.

#### JONES BECOMES 12TH ROOKIE QUARTERBACK TO LEAD TEAM TO WINNING RECORD

 Jones is the 12th rookie quarterback to lead his team to a winning record and the eighth to lead his team to 10 or more wins during his rookie season.

### **MOST WINS BY A ROOKIE QUARTERBACK (SINCE 1970)**

| PLAYER             | YEAR | WINS |
|--------------------|------|------|
| Dak Prescott       | 2016 | 13   |
| Ben Roethlisberger | 2004 | 13   |
| Andrew Luck        | 2012 | 11   |
| Russell Wilson     | 2012 | 11   |
| Matt Ryan          | 2008 | 11   |
| Joe Flacco         | 2008 | 11   |
| Mac Jones          | 2021 | 10   |
| Kyle Orton         | 2005 | 10   |
| Robert Griffin III | 2012 | 9    |
| Andy Dalton        | 2011 | 9    |
| Chris Chandler     | 1988 | 9    |
| Joe Ferguson       | 1973 | 9    |
|                    |      |      |

### JONES HAS MOST WINS BY A PATRIOTS ROOKIE QB

 Jones' 10 wins are the most in a season by a Patriots rookie quarterback, surpassing the six wins by Jim Plunkett in 1971 and the five by Drew Bledsoe in 1993. Jones notched 10 wins while the rest of the 2021 rookie quarterback class won a combined 10 games.

# JONES FINISHED ROOKIE NFL SEASON LEADING ROOKIE QBS IN PASSING YARDS

 Jones led all rookie quarterbacks with 3,801 passing yards in 2021, the fifth-highest total by a rookie quarterback

### MOST PASSING YARDS BY ROOKIE QUARTERBACKS IN 2021

| <u>Player</u>   | Passing Yards |
|-----------------|---------------|
| Mac Jones       | 3,801         |
| Trevor Lawrence | 3,641         |
| Davis Mills     | 2.664         |

#### MOST PASSING YARDS IN A SEASON BY A ROOKIE QB

| Passing Yds | Player – Team                  | <u>Year</u> |
|-------------|--------------------------------|-------------|
| 4,374       | Andrew Luck – Indianapolis     | 2012        |
| 4,336       | Justin Herbert – LA Chargers   | 2020        |
| 4,051       | Cam Newton – Carolina          | 2011        |
| 4,042       | Jameis Winston – Tampa Bay     | 2015        |
| 3,801       | Mac Jones – New England        | 2021        |
| 3,782       | Carson Wentz – Philadelphia    | 2016        |
| 3,739       | Peyton Manning – Indianapolis  | 1998        |
| 3,725       | Baker Mayfield – Cleveland     | 2018        |
| 3,722       | Kyler Murray – Arizona         | 2019        |
| 3,667       | Dak Prescott – Dallas          | 2016        |
| 3,641       | Trevor Lawrence - Jacksonville | 2021        |

#### JONES FINISHED SEASON WITH 22 TOUCHDOWNS

 Jones finished with 22 touchdowns in 2021, the eighth-highest ever for a rookie quarterback.

# MOST TOUCHDOWNS BY ROOKIE QUARTERBACKS IN 2021

| Player          | TDs |
|-----------------|-----|
| Mac Jones       | 22  |
| Davis Mills     | 16  |
| Trevor Lawrence | 12  |

# MOST PASSING TOUCHDOWNS BY A ROOKIE QB IN NFL HISTORY

| Player (Team)               | Tds | Year |
|-----------------------------|-----|------|
| Justin Herbert (Chargers)   | 31  | 2020 |
| Baker Mayfield (Browns)     | 27  | 2018 |
| Peyton Manning (Colts)      | 26  | 1988 |
| Russell Wilson (Seahawks)   | 26  | 2012 |
| Daniel Jones (Giants)       | 24  | 2019 |
| Dak Prescott (Cowboys)      | 23  | 2016 |
| Andrew Luck (Colts)         | 23  | 2012 |
| Mac Jones (Patriots)        | 22  | 2021 |
| Jameis Winston (Buccaneers) | 22  | 2015 |

### PASS COMPLETIONS AMONG ROOKIE QUARTERBACK

Jones completed 352 passes in 2021, the fifth-best for a rookie quarterback.

# MOST COMPLETIONS IN A SEASON BY A ROOKIE QUARTERBACK

| Player                            | Completions |
|-----------------------------------|-------------|
| Justin Herbert (Chargers in 2020) | 396         |
| Carson Wentz (Eagles in 2016)     | 379         |
| Trevor Lawrence (Jaguars in 2021) | 359         |
| Sam Bradford (Rams in 2010)       | 354         |
| Mac Jones (Patriots in 2021)      | 352         |
| Kyler Murray (Cardinals in 2019)  | 349         |
| Derek Carr (Raiders in 2014)      | 348         |

#### JONES RECORDS SECOND BEST COMPLETION PERCENTAGE FOR A ROOKIE IN THE NFL

Jones' completion percentage of 67.6 in 2021 was the second-best for a rookie quarterback. The best completion percentage for a season by a rookie quarterback belongs to Dak Prescott at 67.7 percent in 2016. It was also second best in team history to the Tom Brady (68.7 in 2007).

# HIGHEST PASS COMPLETION PERCENTAGE BY A ROOKIE QB

| Comp. Pct | Player, Team, Year                 |
|-----------|------------------------------------|
| 67.7      | Dak Prescott, Dallas 2016          |
| 67.6      | Mac Jones, New England 2021        |
| 66.6      | Justin Herbert LA Chargers 2020    |
| 66.4      | Ben Roethlisberger Pittsburgh 2004 |



#### JONES WINS FIRST SIX ROAD GAMES

 Jones won his first six road games, joining Dak Prescott (6 in 2016) and Ben Roethlisberger (6 in 2004) as the only rookie quarterbacks to win each of their first six road games in league annals.

# JONES IS FOURTH ROOKIE QB TO LEAD HIS TEAM TO A 7-GAME WINNING STREAK OR MORE

 Jones helped lead the Patriots to seven straight wins in 2021. He is the fourth rookie quarterback in the Super Bowl era to lead his team to win at least seven consecutive games.

#### **ROOKIE QBS TO WIN 6+ CONSECUTIVE GAMES / SB ERA**

| PLAYER                          | YEAR | WINNING STREAK |
|---------------------------------|------|----------------|
| Ben Roethlisberger (Pittsburgh) | 2004 | 13             |
| Dak Prescott (Dallas)           | 2016 | 11             |
| Kyle Orton (Chicago)            | 2005 | 8              |
| Mac Jones (New England)         | 2021 | 7              |
| Mike Kruczek (Pittsburgh)       | 1976 | 6              |
| Vince Young (Tennessee)         | 2006 | 6              |
| Robert Griffin III (Washington) | 2012 | 6              |
|                                 |      |                |

#### HIGH COMPLETION PCT.

 Jones made his first NFL start in the season-opener vs. Miami on Sept. 12, 2021 and completed 29-of-39 passes for 281 yards with one touch-down for a completion percentage of 74.4. That is the fourth-highest completion percentage by a rookie in Week 1 since 1970 (min. 10 attempts).

| Date       | Player                         | Att. | Comp. | PCT. |
|------------|--------------------------------|------|-------|------|
| 09/08/2019 | Gardner Minshew (Jacksonville) | 25   | 22    | .880 |
| 09/13/2015 | Marcus Mariota (Tennessee)     | 15   | 13    | .867 |
| 09/10/2018 | Sam Darnold (New York Jets)    | 21   | 16    | .762 |
| 09/12/2021 | Mac Jones (New England)        | 39   | 29    | .744 |
| 09/05/1993 | Rick Mirer (Seattle)           | 27   | 20    | .741 |

### JONES - FIRST NFL QB WITH 70-PLUS COMPLETION PER-CENTAGE IN FIRST TWO GAMES

Jones followed a 74.4 completion percentage in the opener against Miami by completing 73.3 percent of his passes (22-of-30 passes) for 186 yards at the N.Y. Jets (9/19). He is the first quarterback with a 70-plus completion percentage in each of his first two games (min. 10 attempts in each game). He completed over 70 percent of his passes in nine of his first 17 NFL games. He tied Dak Prescott for the most such games by a rookie quarterback in a season.

# JONES COMPLETES 19 CONSECUTIVE PASSES TO TIE TEAM MARK

Jones completed 19 straight passes during a stretch from the second quarter to the fourth quarter vs. Tampa Bay on Oct. 3, tied for the longest streak in team history. Tom Brady had a streak of 19 consecutive completions in Week 1 of the 2015 season vs. Pittsburgh. The streak of 19 consecutive completions is the most by a rookie in at least the last 40 years.

# JONES BECOMES 13TH ROOKIE QUARTERBACK TO REACH 300 COMPLETIONS

 Jones became the 13th rookie quarterback to reach 300 completions in a season and finished with 352 completions

### JONES TIES RECORD FOR MOST COMPLETIONS BY A ROOK-IE IN FIRST FIVE STARTS

Jones tied Joe Burrow (135 completions in 2020) for the most completions by a rookie quarterback in his first five starts in NFL history.

# ROOKIE QUARTERBACKS WITH THE MOST COMPLE-TIONS IN THEIR FIRST FIVE STARTS

| Player         | Team          | Season | Completions |
|----------------|---------------|--------|-------------|
| Mac Jones      | New England   | 2021   | 135         |
| Joe Burrow     | Cincinnati    | 2020   | 135         |
| Kyler Murray   | Arizona       | 2019   | 126         |
| Justin Herbert | L.A. Chargers | 2020   | 124         |

# JONES FINISHES WITH AN 80 PERCENT PASS COMPLETION FOR SECOND STRAIGHT WEEK

• Jones completed 22-of-26 passes for an .846 pass completion percentage at Atlanta (11/18/21). It is tied for the fourth-best in team history. Jones was 19-of-23 for an .826 completion percentage vs. Cleveland on Nov. 14, the sixth-highest in team history. Jones is the first rookie quarterback in NFL history and the first New England player to ever complete at least 80 percent of his passes in back-to-back games (min. 20 attempts). The NFL record for most 80 percent completion games (min. 20 attempts) in a season is four by Drew Brees in 2018 and Kirk Cousins in 2019.

#### **3-TOUCHDOWN PERFORMANCE**

Jones had his first career three-touchdown performance against Cleveland on Nov. 14 and also had three touchdowns vs. Jacksonville (01/02). He had seven games in 2021 with at least two touchdowns. The NFL record for most games with at least two touchdown passes by a rookie quarterback is Justin Herbert of the Los Angeles Chargers with 10 games in 2020.

# JONES BECOMES 15TH ROOKIE QUARTERBACK TO REACH 3.000 PASSING YARDS AND 20 TDS

 Jones is the 15th rookie quarterback to reach 3,000 passing yards and 20 touchdown passes and now has 3,801 passing yards with 22 touchdowns.

### **OFFENSIVE ROOKIE OF THE MONTH**

Jones was named Offensive Rookie of the Month for November by the National Football League. Jones is the first Patriots rookie to receive a rookie of the month honor since DL Chandler Jones in September of the 2012 season. Jones led the Patriots to a perfect record in November, completing 76-of-99 passes for 854 yards and seven touchdown passes. He completed 76.8 percent of his passes and had a quarterback rating of 117.2.



### **WHAT TO LOOK FOR IN 2022**

- WR Jakobi Meyers has scored on three two-point plays and needs one more two-point score to tie Julian Edelman and Gino Cappelletti with four for the most in team history.
- Meyers (194 receptions for 2,309 yards) has the most career receptions and receiving yards by any undrafted Patriots receiver that began his career with the team. His 59 receptions for 729 yards in 2020 were also the most in a single season by a rookie free agent that was originally signed by the team. He surpassed that number with 83 receptions and 866 receiving yards in 2021 for the best statistical receiving season for an undrafted Patriots receiver.

#### A SPECIAL BIRTHDAY PERFORMANCE

Meyers set career highs on his 24th birthday (11/09/20) with 12 receptions for 169 yards in a win over the New York Jets. The 12 receptions were the most by a Patriot since Julian Edelman caught 13 passes at Miami on Dec. 15, 2013.

#### **MEYERS MAKES HIS MARK**

 Meyers has the most receptions and receiving yards of any undrafted player who signed with the Patriots as an undrafted free agent.

# MOST RECEPTIONS & YARDS BY AN UNDRAFTED PATRIOT (SINCE 1970)

| (011102 1570)      |             |      |       |      |             |  |
|--------------------|-------------|------|-------|------|-------------|--|
| Player             | Seasons     | Rec. | Yds   | Avg. | <i>TD</i> s |  |
| Jakobi Meyers      | 2019-22     | 192  | 2,309 | 11.9 | 4           |  |
| Brandon Bolden     | 2012-17, 19 | 56   | 484   | 8.6  | 3           |  |
| Will Moore         | 1995-96     | 46   | 539   | 11.7 | 1           |  |
| Ray Crittenden     | 1993-94     | 44   | 672   | 15.3 | 4           |  |
| Kenbrell Thompkins | 2013-14     | 38   | 519   | 13.7 | 4           |  |

# MOST RECEPTIONS & YARDS BY AN UNDRAFTED PATRIOT (SINGLE SEASON SINCE 1970)

| Player             | Season | Rec. | Yds | Avg. | TDs |
|--------------------|--------|------|-----|------|-----|
| Jakobi Meyers      | 2021   | 83   | 866 | 10.4 | 2   |
| Jakobi Meyers      | 2020   | 59   | 729 | 12.4 | 0   |
| Will Moore         | 1995   | 43   | 502 | 11.7 | 1   |
| Kenbrell Thompkins | 2013   | 32   | 466 | 14.6 | 4   |
| Ray Crittenden     | 1994   | 28   | 379 | 13.5 | 3   |
| Jakobi Meyers      | 2019   | 26   | 359 | 13.8 | 0   |

#### **MEYERS JOINS ELITE CLUB**

 Meyers, who threw touchdown passes in Weeks 10 and 17 in 2020, became the fourth wide receiver with two touchdown passes in a single season in the Super Bowl era, joining Rod Gardner (2003), Antwaan Randle El (2010) and Odell Beckham Jr. (2018).

#### **MEYERS COMPLETES TWO PASSES IN ONE GAME**

• Meyers completed two passes vs. Tampa Bay on Oct. 3, 2021. He caught a backwards pass from QB Mac Jones and then threw across the field to RB Brandon Bolden, who managed a 15-yard gain in the second quarter. He completed a 30-yard pass to WR Nelson Agholor in the fourth quarter on a flea flicker. The only other wide receiver to complete two passes in single game for New England was Julian Edelman vs. Denver on Oct. 18, 2020. The only other non-quarterbacks to complete two passes in a game for New England were running backs – Dick Christy on Nov. 18, 1960 vs. Dallas Texans and Andy Johnson on Sept. 6, 1981 vs. Baltimore Colts.

### PERFECT PASSER RATING

 Meyers has completed 4-of-4 passes for 88 yards with two touchdown passes for a perfect 158.3 passer rating in his career.

#### **MEYERS PASSES - REGULAR SEASON**

- Nov. 15, 2020 vs. Baltimore 1-for-1 for a 24-yard touchdown to RB Rex Burkhead (second quarter)
- Jan. 3, 2021 vs. N.Y. Jets 1-for-1 for a 19-yard touchdown to QB Cam Newton (third quarter)
- Oct. 3, 2021 vs. Tampa Bay 2-for-2 for 45 yards (15 yards to RB Brandon Bolden (second quarter) and 30-yards to WR Nelson Agholor (fourth quarter).

#### **POSITIONAL SWITCH AND A CHANCE MEETING**

Meyers and Cam Newton were teammates in 2020, but the wide receiver and former quarterback looked up to Newton and had a chance meeting with him while at an impressionable age. "When I was younger in high school, I made [Newton's] 7-on-7 team – his all-star team – and we traveled to Florida to play in a league," Meyers said. "We ended up losing, but it was still a great experience. It was a good experience to meet Cam when I was very young. A lot of guys where I come from look up to him, so that was definitely a once-in-a lifetime opportunity for me."

#### **MEYERS SCORES FIRST NFL RECEIVING TOUCHDOWN**

 Meyers has thrown for two touchdown passes but scored his first NFL receiving touchdown on an 11-yard pass from QB Brian Hoyer in the fourth quarter against Cleveland (11/14/21).

#### **MEYERS USING HIS ARM**

Meyers threw two touchdown passes in 2020. He completed a 24-yard touchdown pass to RB Rex Burkhead vs. Baltimore (11/15) and a 19-yard touchdown pass to QB Cam Newton vs. N.Y. Jets (1/3). Overall, Patriots wide receivers completed four passes in 2020. WR Julian Edelman also completed two passes. The four pass completions by wide receivers are the most in team history. They had three in 2021.

#### **MULTIPLE TDS FROM JAKOBI**

Meyers (two touchdown passes) became the third Patriots wide receiver to throw a touchdown pass under head coach Bill Belichick. David Patten threw a 60-yard touchdown pass on Oct. 21, 2001, at Indianapolis and WR Julian Edelman threw a 15-yard touchdown pass to WR Phillip Dorsett at Philadelphia on Nov. 17, 2019. Kendrick Bourne became the fourth to do so with a 25-yard touchdown pass to WR Nelson Agholor vs. N.Y. Jets on Oct. 24, 2021.



#### RHAMONDRE STEVENSON'S STORY

"I have a very special story, I feel like," Rhamondre Stevenson told the Boston Globe recently. "Thinking about it is kind of crazy, because of all the hardships I've been through. Some of it was just my fault, but it's crazy being where I am now compared to where I came from."

### **DEDICATION TO HIS GOALS**

While in high school, Stevenson started gaining attention for the impressive stats he posted as a junior. Unfortunately, due to his grades, Stevenson was academically ineligible to receive a football scholarship despite being recruited. Following his senior year of high school, Stevenson took a year off from football working part-time jobs at Wal-Mart and Jimmy John's. But after a year away, he decided to follow a group of his friends and enroll in Cerritos Community College. During his time at Cerritos, he shared a two-bedroom apartment with up to six other guys at times and rode his bicycle 20 minutes to and from practice every day. After putting up monster stats in his second season at Cerriots, he committed to Oklahoma. Oklahoma led him to the 2021 NFL Draft where in the fourth round on the third day the Patriots selected Stevenson. In addition he worked on his academics and made the Dean's List while at Oklahoma.

### RHAMONDRE STEVENSON HAS CAREER LONG RUNS

RB Rhamondre Stevenson had a career-long 49 yard run in the first quarter vs. Detroit on Oct. 9, 2022. His previous long was a 21-yard run on Nov. 18, 2021 at Atlanta. It is the longest run by a Patriots running back since RB Damien Harris scored on a 64-yard run at Buffalo on Dec. 6, 2021. Stevenson broke free for a 31-yard touchdown run at Cleveland on Oct. 16, 2022.

#### STEVENSON HAS THIRD CAREER 100-YARD GAME

Stevenson had a career-high 161 yards rushing for his third career 100-yard rushing game vs. Detroit on Oct. 9, 2022. His previous high was 107 rushing yards vs. Jacksonville on Jan. 2, 2022. The 161 yards rushing was the most by a Patriots running back since Jonas Gray rushed for 201 yards at Indianapolis (11/16/14). Today's effort is the 13th time in franchise history that a Patriots player has rushed for 160 yards or more.

#### STEVENSON RECORDS THIRD CAREER GAME WITH A 6.0-YARD AVERAGE PER CARRY

Stevenson finished with 25 rushing attempts for 161 yards for a 6.4-yard average vs. Detroit on Oct. 9, 2022. It is the third time in his career and second time in 2022 he has finished with a 6.0-yard average. He had a 6.1-yard average vs. Baltimore (9/25/22). As a rookie in 2021, he had 10 carries for 62 yards for 6.2-yard average at Carolina on Nov. 7, 2021.

#### **MOST TOUCHES**

 Stevenson had 27 overall offensive touches with 25 rushing attempts and two receptions vs. Detroit (on Oct. 9, 2022. It is the most offensive touches since RB Dion Lewis had 32 offensive touches with 26 rushing attempts and 6 receptions on Dec. 31, 2017 vs. the New York Jets.



#### STRANGE FACEMASK

2022 first-round draft pick OL Cole Strange started wearing the vertical bar facemask his senior season at Chattanooga. The idea started when the veteran offensive line group, who had been together for four years, wanted to do something different to finish out their final season playing alongside each other. So they decided to all wear the same facemask and landed on the vertical bar. Strange brought the bar with him to the NFL and is one of only three NFL regulars to sport the vertical bar in their facemask.





# 2022 SECOND-ROUND PICK TYQUAN THORNTON SCORES FIRST NFL TOUCHDOWN

 2022 second-round draft pick WR Tyquan Thornton scored his first NFL touchdown on a 2-yard pass from QB Bailey Zappe in the third quarter at Cleveland on Oct. 16, 2022.

# THORNTON SCORES SECOND TOUCHDOWN OF THE DAY ON A 19-YARD RUN

Thornton scored his second touchdown of the day on a 19-yard touchdown run in the fourth quarter at Cleveland on Oct. 16. He is the sixth Patriots wide receiver to score on a touchdown run and first since Cordarrelle Patterson in 2018. Thornton is the first Patriots wide receiver with a rushing touchdown and a receiving touchdown in the same game since David Patten at Indianapolis on Oct. 21, 2001.

# RUSHING TOUCHDOWNS BY A PATRIOTS RECEIVER (REGULAR SEASON)

### **Tyquan Thornton**

19-yard run at Cleveland on Oct. 16, 2022

Cordarrelle Patterson

5-yard touchdown run vs. Green Bay on Nov. 4, 2018 David Patten

29-yard touchdown run at Indianapolis on Oct. 21, 2001 Irving Fryar

8-yard touchdown run at Seattle on Nov. 17, 1985

**Darryl Stingley** 

34-yard touchdown run vs. Kansas City on Sept. 18, 1977 Darryl Stingley  $\,$ 

23-yard touchdown run vs. Baltimore on Oct. 6, 1974

### (postseason)

Deion Branch

23-yard touchdown run in AFC Championship at Pittsburgh Jan. 23, 2005



#### FROM HOUSTON BAPTIST, TO WESTERN KENTUCKY, TO NEW ENGLAND

2022 fourth-round draft pick QB Bailey Zappe played his first four college seasons at Houston Baptist before playing at Western Kentucky in 2021. While at Western Kentucky, Zappe set new all-time single season FBS records with 5,987 yards and 62 touchdown passes. He moved past Texas Tech's B.J. Symons (5,833 in 2013) and Joe Burrow (60 touchdown passes in 2019).

#### BAILEY ZAPPE THROWS FOR OVER 300 YARDS

• QB Bailey Zappe made his second straight start of the season at Cleveland on Oct. 16, 2022 and finished 24-of-34 for 309 yards with two touchdown passes en route to a 38-15 victory. He became the first Patriots rookie quarterback to win in his first home and first road games after starting in the 29-0 victory at home against Detroit on Oct. 9. Zappe had a passer rating of 118.4 against the Browns. He is the first rookie quarterback to win and record a 100-plus passer rating in his first two starts since Sonny Jurgensen in 1957. Zappe had a passer rating of 100 in his first start against the Lions.





### NEWLY ENSHRINED PRO FOOTBALL HALL OF FAMER RICHARD SEYMOUR SEES GREATNESS AHEAD FOR CHRISTIAN BARMORE

- For a defensive lineman, if Patriots and Pro Football Hall of Famer Richard Seymour's is in your corner, there are few better compiments or endorsements.
- "I think he has a ton of ability, natural ability, and he plays hard," Seymour told the Herald recently. "I think he's going to be a problem for (opposing teams) for a long time to come. Hopefully he stays healthy and continues on the path he's on. I think he has a really bright future."

#### SECOND-MOST QUARTERBACK PRESSURES

 Barmore posted the second-most quarterback pressures for a first-year defensive tackle since 2006, according to Pro Football Focus. His 48 pressures were two more than Aaron Donald had during his rookie season.



### **2021 ACCOMPLISHMENTS**

LB Ja'Whaun Bentley set single-season career-highs with 91 tackles and 1½ sacks in 2020. He surpassed that total with 108 total tackles in 2021.



Ja'Whaun and his family were homeless starting his freshman year of high school, living with one set of grandparents, then the other, then an aunt. Ja'Whaun and his brother slept on couches and floors at times over the course of several years. Once Ja'Whaun entered the NFL, he was able to secure permanent housing for his family.



# S KYLE DUGGER SCORES ON A 59-YARD FUMBLE RETURN

 S Kyle Dugger recovered a fumblevs. Deroit (10/9/22) that was forced on a 13-yard sack by LB Matthew Judon and returned the ball 59 yards for a touchdown in the second quarter. It is the fourth-longest fumble return in team history. It is Dugger's first career touchdown.

#### LONGEST FUMBLE RETURNS IN TEAM HISTORY

| <u>Player</u>  | Game                         | Fumble Return     |
|----------------|------------------------------|-------------------|
| Shea McClellin | at Miami (Jan. 1, 2017)      | 69-yard return    |
| Richard Seymou | r at Buffalo (Oct. 3, 2004)  | 68-yard TD return |
| Rob Ninkovich  | at San Diego (Oct. 24, 2010) | 63-yard TD        |
| Kyle Dugger    | vs. Detroit (Oct. 9, 2022)   | 59-yard TD return |





#### A PICK SIX AND A FORCED FUMBLE IN NFL STARTING DEBUT

Patriots 2022 fourth-round pick Jack Jones was in the starting lineup at cornerback at Green Bay on Oct. 2, 2021 in place of the injured Jalen Mills. It was Jones's first NFL start. He forced and recovered a fumble on WR Romeo Doubs in the first quarter to give the Patriots a first down at the 50-yard line. Later in the second quarter he intercepted a QB Aaron Rodgers pass and returned it 40 yards for a touchdown. It was only the second time that Rodgers has had an interception returned for a touchdown at Lambeau Field (3,511 pass attempts). Jones is the first rookie in NFL history with a forced fumble, a fumble recover and an interception returned for a touchdown in a single game.

### JACK JONES HAS SECOND STRAIGHT GAME WITH A PICK

 Jones intercepted a QB Jared Goff vs. Detroit (10/9/22) pass at the New England 3-yard line in the first quarter for his second straight game with a pick. At Green Bay he intercepted QB Aaron Rodgers and returned it 40 yards for a touchdown. Jones is the first New England rookie with a pick in back-to-back games since 2013 when Logan Ryan and Duron Harmon each had games with back-to-back interceptions.



#### **WHAT TO LOOK FOR IN 2022**

LB Matthew Judon led the team with a career-high 12 1/2 sacks in 2021 and can become the fourth Patriots player with back-to-back 10-plus sack totals, joining Garin Veris (10 in 1985 and 11 in 1986), Andre Tippett (18 1/2 in 1984 and 16 1/2 in 1985) and Tony McGee (12 in 1977, 11 1/2 in 1978 and 10 1/2 in 1979). Judon can join Tippett (3), McGee (3), Veris (2) and Jones (2) as the only Patriots to register more than one double-digit sack total. He leds the NFL with 8 1/2 sacks so far in 2022.

#### **2022 ACCOMPLISHMENTS**

 Judon registered a sack in each of the first five games of the 2022 season. He is the first New England player to start a season with at least one sack in each of the first five games to start a season. Patriots and Pro Football Hall of Famer Andre Tippett began the 1986 season with one sack in each of the first four games.

# **WEEK 5 AFC DEFENSIVE PLAYER OF THE WEEK**

Judon was named AFC Defensive Player of the Week by the National Football League for his performance in the Patriots 29-0 shutout victory over the Detroit Lions on Oct. 9, 2022. Detroit entered the game with the top ranked defense and was averaging 35 points per game. It is the second Player of the Week Award for Judon in his career. He earned AFC Defensive Player of the Week honors following a Week 11 performance in 2017



while with Baltimore. Judon had a 9-yard sack of QB Jared Goff in the second quarter and then forced a fumble on a 13-yard sack later in the second quarter that was returned for a 59-yard touchdown.

#### JUDON HAS 10TH TWO-SACK GAME; FOUR WITH PATS

Judon had his 9th career game with at least two sacks vs. Detroit (10/9/22) and his 10th with 2  $\frac{1}{2}$  vs. Chicago (10/24/22). He had 2  $\frac{1}{2}$  sacks vs. New Orleans (9/26) and 2 sacks at Houston (10/10) last season with New England.

### **JUDON'S TWO-SACK GAMES**

| Sacks | Opponent      | <u>Date</u> |
|-------|---------------|-------------|
| 3     | Oakland       | 11/25/2018  |
| 2 1/2 | Chicago       | 10/24/2022  |
| 2 1/2 | New Orleans   | 9/26/2021   |
| 2     | at N.Y. Jets  | 10/23/2016  |
| 2     | Chicago       | 10/15/2017  |
| 2     | at Green Bay  | 11/19/2017  |
| 2     | Houston       | 11/17/2019  |
| 2     | at Washington | 10/04/2020  |
| 2     | at Houston    | 10/10/2021  |
| 2     | Detroit       | 10/9/2022   |

#### **JUDON IS ONE OF 12 ACTIVE LB WITH 50 CAREER SACKS**

Judon's sack of Lamar Jackson vs. Baltimore (9/25/21) was his 50th career sack. He is one of 10 active linebacker with 50 career sacks.

#### MOST SACKS AMONG ACTIVE LINEBACKERS

| Player            | Team  |
|-------------------|-------|
| Von Miller        | 121.5 |
| Justin Houston    | 106.0 |
| Jason Pierre-Paul | 92.5  |
| Khalil Mack       | 82.5  |
| T.J. Watt         | 73.0  |
| Danielle Hunter   | 63.5  |
| Matthew Judon     | 55.5  |
| Shaquil Barrett   | 53.5  |
| Melvin Ingram II  | 53.0  |
| Preston Smith     | 53.0  |
| Bruce Irvin       | 52.0  |
| Za'Darius Smith   | 50.0  |

#### JUDON HITS THE QB

Judon is one of five NFL players with at least 100 quarterback hits since

### **MOST QUARTERBACK HITS SINCE 2018**

| <u>Player</u> | Team        | QB Hits |
|---------------|-------------|---------|
| T.J. Watt     | Pittsburgh  | 138     |
| Aaron Donald  | LA Rams     | 124     |
| Matthew Judon | Patriots    | 114     |
| Myles Garrett | Cleveland   | 105     |
| Chris Jones   | Kansas Citv | 102     |

#### REPRESENTING FAMILY

- Judon wore jersey #99 during his five seasons with the Baltimore Ravens but chose jersey #9 upon joining New England in 2021.
- Said Judon, "I'm one of 10 children, so I got nine siblings. Every time I go
  out there, I represent them. I like nine. That's one of the reasons I rock it.
  Ninety-nine was taken, so I chose to use the new rule and getting on it."



# JUDON SETS TEAM RECORD FOR MOST SACKS IN FIRST FIVE GAMES

Judon set a team record with 6 ½ sacks through the first five games in 2021. The previous record was 5 ½ sacks by Chandler Jones in 2015 and Andre Tippett in 1984.

# JUDON SETS CAREER-HIGH BY REACHING DOUBLE-DIGIT SACKS

• Judon reached double-digit sacks for the first time in his career after a 9-yard sack of QB Matt Ryan in the second quarter at Atlanta (11/18/21) pushed his season total to 10 ½ sacks. It is the 17th time that the Patriots have had a player reach 10 or more sacks in a season. Judon's previous best was 9 ½ in 2019 with Baltimore. He finished the year with 12 ½ sacks and is tied with Chandler Jones (2015) and Mike Vrabel (2007) for the most sacks in a season by a Patriots player under Bill Belichick.



# PATRIOTS DEFENSIVE NOTES

### **PATRIOTS 10-PLUS SACK SEASONS**

| Sacks | Player                | Year |
|-------|-----------------------|------|
| 12.0  | Tony McGee            | 1977 |
| 10.0  | <b>Bobby Hamilton</b> | 1977 |
| 11.5  | Tony McGee            | 1978 |
| 10.5  | Tony McGee            | 1979 |
| 18.5  | Andre Tippett         | 1984 |
| 16.5  | Andre Tippett         | 1985 |
| 10.0  | Garin Veris           | 1985 |
| 11.0  | Garin Veris           | 1986 |
| 12.5  | Andre Tippett         | 1987 |
| 11.0  | Willie McGinest       | 1995 |
| 12.5  | Mike Vrabel           | 2007 |
| 10.0  | Tully Banta-Cain      | 2009 |
| 10.0  | Mark Anderson         | 2011 |
| 10.0  | Andre Carter          | 2011 |
| 11.5  | Chandler Jones        | 2013 |
| 12.5  | Chandler Jones        | 2015 |
| 12.5  | Matthew Judon         | 2021 |



#### **WHAT TO LOOK FOR IN 2022**

- Devin McCourty enters the 2022 season tied with Ty Law for the second-most Pro Bowl invitations as a Patriots defensive back with four.
   Only CB Mike Haynes (6) had more Pro Bowl nods as a Patriots defensive back.
- McCourty (31) became the third Patriots player to reach 30 interceptions with his pick at Atlanta on Nov. 18, 2021. He is third on the all-time interception, behind Ty Law (36) and Raymond Clayborn (36).
- McCourty has played in 195 career regular season games, tied for the 6th-most games in New England history. If he plays in all 17 games in 2022 he will have played in the 5th-most games in New England history with 205.
- McCourty has 515 interception return yards in his regular season career and became the third Patriot with 500 return yards at the NY Jets (9/19 behind Ty Law (583) and Raymond Clayborn (555).
- McCourty tied Brett Favre and Gene Upshaw for the fourth-most postseason starts in NFL history with 24 after starting in the 2022 Wild Card game at Buffalo.

#### MOST POSTSEASON STARTS IN NFL HISTORY

| Player         | Team/s      | Starts |
|----------------|-------------|--------|
| Tom Brady      | NE/TB       | 47     |
| Jerry Rice     | SF/OAK/SEA  | 29     |
| Peyton Manning | IND/DEN     | 27     |
| Devin McCourty | New England | 24     |
| Brett Favre    | GB/MIN      | 24     |
| Gene Upshaw    | Oakland     | 24     |
| Joe Montana    | SF/KC       | 23     |
| Larry Cole     | Dallas      | 23     |

 McCourty has 195 starts, third in team history to the 283 by Tom Brady and 212 by Bruce Armstrong. With 6 more starts, he will become the third Patriots player to start in 200 career games. Entering 2022, only 89 players in NFL history have 200 starts.

#### **INCHING CLOSER**

- Devin McCourty is fourth all-time in New England history with 37 total takeaways. He needs three total takeaways to join Raymond Clayborn (44), Fred Marion (42) and Ty Law (40) as the only players in team history with 40 total takeaways.
- McCourty tied for fourth in the NFL with five interceptions in 2019, his third career season with five-plus interceptions. That mark tied Marcus Peters and Earl Thomas for most seasons with five-plus interception seasons since 2010. Additionally, McCourty's 31 regular season interceptions since he entered the league in 2010 are tied for the third-most in the NFL over that span.

# **NFL INTERCEPTION LEADERS SINCE 2010**

| Player           | Team(s)             | Interceptions |
|------------------|---------------------|---------------|
| Richard Sherman  | SEA/SF/TB           | 37            |
| Marcus Peters    | KC/LAR/BAL          | 32            |
| Devin McCourty   | New England         | 31            |
| Reggie Nelson    | CIN/OAK             | 31            |
| Harrison Smith   | Minnesota           | 31            |
| Earl Thomas III  | SEA/BAL             | 30            |
| Patrick Peterson | . Arizona/Minnesota | 30            |
| Joe Haden        | CLE/PIT             | 29            |

# MOST TAKEAWAYS IN PATRIOTS HISTORY

| Player           | Total Takeaways         |
|------------------|-------------------------|
| Raymond Clayborn | 44 (36 INT, 8 opp rec)  |
| Fred Marion      | 42 (29 INT, 13 opp rec) |
| Ty Law           | 40 (36 INT, 4 opp rec)  |
| Devin McCourty   | 37 (31 INT, 6 opp rec)  |
| Roland James     | 36 (29 INT, 7 opp rec)  |
| Mike Haynes      | 35 (28 INT, 7 opp rec)  |

#### THE MOST IMPORTANT ABILITY IS AVAILABILITY

 McCourty has played in the most defensive snaps since he entered the NFL in 2010 with 11,873 defensive snaps. Malcolm Jenkins (New Orleans and Philadelphia) is second with 11,407 defensive snaps.

### McCOUR-TD

 McCourty has four career touchdowns following a return of a blocked field goal for a touchdown at L.A. Chargers (12/6/20) and his 43-yard interception return for a touchdown at Seattle (9/20/20). McCourty also had an 84-yard interception return for a touchdown at Buffalo in 2018 and a 104-yard kickoff return vs. N.Y. Jets in 2012.

#### **IN GOOD COMPANY**

 McCourty earned Associated Press All-Pro Second Team honors at safety in 2013 and 2016. He also earned Second Team All-Pro Honors as a rookie in 2010 when he played cornerback. McCourty joined Pro Football Hall of Famers Rod Woodson and Ronnie Lott as the only NFL players to earn All-Pro honors at both safety and cornerback.







#### THE RISE OF THE GREEN GOBLIN

- DB Jalen Mills has embraced his nickname "The Green Goblin." The
  origins of the nickname started out as a joke during his rookie season
  with Philadelphia when he dyed his hair green. Mills is not sure whether it was a coach or the media but the spiderman villain nickname was
  inspired and took off with the fans.
- Said Mills, "It just kind of came from my rookie year and then just throughout my years playing for the Eagles, my style of play. That's what I get it from. It's kind of something that I stuck with."

#### A NUMBER CHANGE WITH A STORY

Late in the Eagles' eventual Super Bowl-winning season, Jalen's Uncle Uhkoto lost his battle with cancer. The once-close relatives had long since drifted apart and fallen out of touch. As a result, only in the wake of Uhkoto's death did Jalen learn that his uncle – a man who otherwise shunned sports – could quote his nephew's NFL statistics chapter and verse: every pass breakup, every interception, every tackle, every game, Uhkoto was keeping track of Jalen. The discovery left him with a heavy heart.

"It kind of broke me down," Jalen revealed, "because we had grown apart. We were close at one point in time. It took that moment for me to realize, this is a man I looked up to as a younger kid, and now he was looking up to me, keeping up with sports that he didn't even care about. So, I wanted to honor him in my own quiet way."

In 2021, Mills would get that opportunity. After signing his free-agent contract with New England this past spring, Jalen learned that the NFL would relax its jersey number restrictions, allowing certain positions beyond kicker, punter, and quarterback to wear single-digits on their uniforms.

Mills, who wore 31 and 21 at times as an Eagle, chose No. 2 here in New England. You see, almost no one ever called Uhkoto – pronounced uh-COO-too– by his full name. They preferred his shortened nickname: Two.



#### **VERSATILITY**

- "I'm one of the guys that when you ask me what position I play, I say 'defense.' I want to be able to line up everywhere, and most importantly, I want to be able to produce everywhere."
- Began his career in 2014 in San Diego focusing on special teams and was selected to his first Pro Bowl in 2018 as a special teamer. His 2018 Pro Bowl berth was the only one that Matthew Slater did not get voted to since 2011.
- Started all 16 games at safety in 2020 for the Patriots and led the team in tackles with a career-high 107.

#### ADRIAN PHILLIPS HAS FIRST CAREER PICK SIX

Phillips picked off a fourth quarter pass from QB Justin Herbert and returned it 26 yards for a touchdown at the L.A. Chargers on Oct. 31, 2021. It was Phillips' first career touchdown. It is the Patriots first interception returned for a touchdown since DB Devin McCourty returned a pick 43 yards for a touchdown at Seattle on Sept. 20, 2020. He was named AFC Defensive Player of the Week for his performance.

#### PHILLIPS HAS FIRST CAREER TWO-INTERCEPTION GAME

 Phillips finished with two interceptions against the Chargers. He also picked off Herbert in the second quarter. He earned AFC Defensive Player of the Week honors for his effort.



#### FIRST TIME TEAM CAPTAIN

 Deatrich Wise Jr. was named a team captain for the first time in his career in 2022.

#### DEATRICH WISE JR. RECORDS THREE SACKS IN THE FIRST HALF

Wise had his first career three-sack game after a 3-yard sack in the first quarter and an 8-yard sack and a 1-yard sack in the second quarter vs. Baltimore on Sept. 25, 2022. His previous best was 1½ sacks, which he accomplished three times – vs. Buffalo (12/24/17), vs. Houston (9/9/18) and vs. Cleveland (11/14/21). Wise is the first Patriots player to record three sacks in a game since DE Chandler Jones had three sacks at Buffalo on Sept. 20, 2015.

# WISE IS THE FOURTH PATRIOTS PLAYER TO RECORD THREE SACKS IN A HALF

Wise is the fourth Patriots player to register three sacks in a half. DL Henry Thomas had three sacks in the first half at St. Louis on Dec. 13, 1998. LB Tully Banta-Cain had three sacks in the second half at Buffalo on Dec. 20, 2009 and DL Jarvis Green had three sacks in the second half at Cincinnati on Oct. 1, 2006.

# PATRIOTS SPECIAL TEAMS NOTES



#### **BAILEY SETS TEAM RECORD**

P Jake Bailey finished first in the NFL with 45.6 net yards per punt in 2020, a new single-season team record. The previous record was 41.5 by Zoltan Mesko in 2011. His gross punt average of 48.7 is also a team record, besting the 46.5 gross average by Mesko in 2011. His 45.6 net yards per punt is second all-time in NFL history in a single season to the 46.0 net average by Johnny Hekker in 2016 with the Rams.

#### **DIMINISHING [PUNT] RETURNS**

 Bailey's punting in 2020 allowed a total of just 71 punt return yards on 12 returns. It is the fewest punt return yards allowed by the Patriots in team history and the seventh-fewest punt return yards allowed in a season in NFL history. The 12 punt returns allowed are third in NFL history and second in team history to the 11 by New England in 2008.

#### **FEWEST PUNT RETURN YARDS (SEASON)**

| Season | Team        | PR Yards Allowed |
|--------|-------------|------------------|
| 2020   | New Orleans | 46               |
| 2008   | Atlanta     | 49               |
| 1991   | Buffalo     | 53               |
| 1997   | Atlanta     | 55               |
| 2021   | L.A. Rams   | 60               |
| 2018   | New Orleans | 60               |
| 2020   | New England | 71               |

### **FEWEST PUNT RETURN YARDS (TEAM HISTORY)**

| Season | PR Yards Allowed |
|--------|------------------|
| 2020   | 71               |
| 2007   | 75               |
| 2017   | 105              |
| 2001   | 124              |
| 2016   | 134              |
| 1973   | 152              |


#### FEWEST PUNT RETURNS ALLOWED (SEASON)

| FEWEST FORT RETORNS ALLOWED (SEASO) |        |             |                             |
|-------------------------------------|--------|-------------|-----------------------------|
|                                     | Season | Team        | <b>Punt Returns Allowed</b> |
|                                     | 2021   | L.A. Rams   | 9                           |
|                                     | 2008   | New England | 11                          |
|                                     | 2020   | New England | 12                          |
|                                     | 2018   | New Orleans | 12                          |
|                                     | 2018   | L.A. Rams   | 12                          |
|                                     | 2007   | New England | 14                          |



#### DAVIS IN DOUBLE-DIGIT SPECIAL TEAMS TACKLES

- Cody Davis had a single-season personal high with a team-leading 15 special teams tackles, tied for the third-most in 2021. It is the third time in his career that he has reached double-digit special teams tackles. Davis had 10 special teams tackles in 2015 with St. Louis and 10 special teams tackles in 2018 with Jacksonville. He is tied for second in 2022 with 6 special teams tackles.
- Davis launched a program in partnership with Boston Children's Hospital called Cody's Gamers. Once a month, Cody sends a Nintendo Switch to a young patient. He then sets up a Zoom call to talk to the patient while they play a video game together. After each gaming session, Cody sends a personalized gift basket to the patient with items based on what the patient likes or mementos from games played during their Zoom call. For this work, Cody was named the Week Three NFLPA Community MVP.





### **WHAT TO LOOK FOR IN 2022**

- K Nick Folk is in eighth place on the New England all-time scoring list with 359 total points and needs 50 total points to move past Stanley Morgan (408) into seventh place. Folk is also in sixth place on the New England all-time field goal list with 86 field goals and needs 8 field goals to move past Tony Franklin (93) into fifth place.
- Folk finished tied for first in the NFL in 2021 with Daniel Carlson of the Raiders with 150 points, and tied for second in the NFL with Chris Boswell of Pittsburgh with 36 field goals, behind the 40 by Carlson.
- Folk is one of 12 NFL players to have at least four seasons with 30 field goals.



#### 2022 ACCOMPLISHMENTS

 Folk extended his NFL record to 64 consecutive regular season field goals made under 50 yards at Cleveland on Oct. 16, 2022 before the streak ended on a missed 45-yard field goal in the fourth quarter. He moved past K Ryan Succop of Tennessee (56 straight - 2014-17).



### **MOST SEASONS WITH 30 FIELD GOALS**

| Player             | Season |
|--------------------|--------|
| Justin Tucker      | 7      |
| Stephen Gostkowski | 5      |
| Robbie Gould       | 5      |
| John Carney        | 5      |
| David Akers        | 5      |
| Nick Folk          | 4      |
| Graham Gano        | 4      |
| Adam Vinatieri     | 4      |
| Matt Prater        | 4      |
| Jay Feely          | 4      |
| Matt Stover        | 4      |
| Matt Bryant        | 4      |

#### **LOCAL LINEAGE**

 Folk's mother is a direct descendant of William Bradford, a founder, settler and longtime governor of the Plymouth Colony settlement. Bradford was also a passenger on the Mayflower's original voyage to America.

#### **FOLK HERO**

Folk kicked his second game-winning field goal as time expired in 2020, connecting on a 50-yard field goal against Arizona (11/29/20) to give the Patriots a 20-17 win. He had a 51-yard game-winning field goal as time expired at the New York Jets on Nov. 9, 2020 to give the Patriots a 30-27 victory. He is the first NFL kicker with two game-winning field goals as time expired in a single season. Overall, he has three game-winning field goals as time expired. He also kicked a 53-yard game-winning field goal as time expired at Buffalo on Oct. 8, 2007, when he was a rookie with the Dallas Cowboys.

#### **FOLK DIGS THE LONG BALL**

Folk owns the record for the two longest field goals as time expired in franchise history with a 50-yard game-winning field goal vs. Arizona (11/29/20) and a 51-yarder he hit at N.Y. Jets (11/9). The previous long was 48 yards by Adam Vinatieri in Super Bowl XXXVI vs. the St. Louis Rams

#### FOLK SETS TEAM RECORD FOR CONSECUTIVE FIELD GOALS

Folk set the team record with 33 consecutive field goals after connecting on field goals of 46, 49, 32 and 26 yards at the New York (9/19/21) and extended that mark to 36 straight field with a 27-yarder vs. Tampa Bay before missing a 56-yarder in the fourth quarter. He passed Stephen Gostkowski, who connected on 31 straight field goals. After missing his first two field goals of the 2020 season, he kicked 36 straight field goals. Folk's previous longest streak was 23 straight field goals in 2013 when he played for the New York Jets. The NFL record is 44 straight field goals by Adam Vinatieri.

#### MOST CONSECUTIVE FIELD GOALS/PATRIOTS HISTORY

| LITELD COALS/IF   |
|-------------------|
| Nick Folk         |
| Stephen Gostkowsk |
| Adam Vinatieri    |
| Adam Vinatieri    |
| Stephen Gostkowsk |
|                   |

#### MOST CONSECUTIVE FIELD GOALS/NFL HISTORY

| Field Goals | Player         | Team            | Year      |
|-------------|----------------|-----------------|-----------|
| 44          | Adam Vinatieri | Indianapolis    | 2015-16   |
| 42          | Mike Vaderjagt | Indianapolis    | 2002-04   |
| 40          | Gary Anderson  | SF/MIN          | 1997-98   |
| 37          | Graham Gano    | New York Giants | 2020-2021 |
| 37          | Jason Myers    | Seattle         | 2019-2021 |
| 36          | Nick Folk      | Patriots        | 2020-2021 |
| 36          | Matt Stover    | Baltimore       | 2005-2006 |
| 35          | Justin Tucker  | Baltimore       | 2015-16   |
| 35          | Adam Vinatieri | Indianapolis    | 2013-14   |
| 33          | Robbie Gould   | San Francisco   | 2017-18   |
| 33          | Justin Tucker  | Baltimore       | 2013      |

### FOLK DRILLS TWO 52-YARD FIELD GOALS LONGEST FIELD GOALS AS A MEMBER OF THE PATRIOTS

Folk drilled a 52-yard field goal in the second quarter and 52-yard field goal in the third quarter at Houston (10/10/21), his longest field goals as a member of the Patriots. His longest to that point as a Patriots was a 51-yard field goal on Dec. 21, 2019 vs. Buffalo and a 51-yard field goal at the New York Jets on Nov. 9, 2020. His career-long is a 56-yard field goal on Oct. 17, 2010 at Denver when he played for the New York Jets.

# FOLK HAS SECOND NFL GAME WITH TWO 50-YARD FIELD GOALS

Folk had his second NFL game with two 50-yard field goals at Houston (10/10/21). He had two 51-yard field goals on Nov. 18, 2012 at St. Louis as a member of the New York Jets.

# FOLK BECOMES SECOND PATS PLAYER TO CONNECT ON TWO 50-YARD FIELD GOALS IN ONE GAME

 Folk is the second Patriots player to have two 50-yard field goals in one game after he drilled two 52-yard field goals at Houston on Oct. 10, 2021.
 K Stephen Gostkowski accomplished the feat three times, with the most recent happening against Oakland on Nov. 19, 2017 in Mexico City.

#### FOLK 4-FOR-4 ON FIELD GOALS IN FOUR 2021 ROAD GAME

Folk connected on all four field goals (52, 52, 32 and 21) at Houston on Oct. 10, 2021 and was named AFC Special Teams Player of the Week. He connected on four field goals in four of the eight 2021 road games - at the N.Y. Jets (9/19), at LA Chargers (10/31) and at Atlanta (11/18). Overall he has had at least four field goals in a game 15 times and seven times as a member of the Patriots. He has connected on five field goals in a game four times, including making five field goals vs. Tennessee (11/28/21) and vs. Detroit (10/9/22) with the Patriots.

# **FOLK CONNECTS ON HIS 300TH CAREER FIELD GOAL**

 Folk (330) is one of 36 NFL players to reach 300 career field goals and one of six active kicker to reach 300 career field goals, joining Robbie Gould (429), Mason Crosby (377), Matt Prater (357), Justin Tucker (340) and Ryan Succop (305).



#### FOLK MAKES 5TH 50-YARD FIELD GOAL OF THE 2021 SEASON

 Folk connected on a 52-yard field goal vs. Tennessee on Nov. 28, 2021 in the fourth quarter. It was his fifth 50-yard field goal of the 2021 season to tie the team record for most 50-yard field goals in one season. Stephen Gostkowski had five 50-yard field goals in 2013.

#### HISTORICALLY ACCURATE

 Folk posted the third-best field goal percentage in New England history in 2020. He was 36-of-39 (92.3) in 2021.

### HIGHEST FIELD GOAL PERCENTAGE IN SEASON/PATRIOTS

 Player
 Field Goal Percentage

 Stephen Gostkowski
 94.6 (35-of-37) in 2014

 Adam Vinatieri
 93.9 (31-of-33) in 2004

 Nick Folk
 92.9 (26-of-28) in 2020

 Stephen Gostkowski
 92.7 (38-of-41) in 2013

#### **FOLK HITS 30 FIELD GOAL MARK**

Folk had a career high with 36 field goals in 2021, tied for the third-most in
a single season in team history. Folk reached 30 field goals in season for
the fourth time in his career (30 in 2010, 33 in 2013), (32 in 2014 and 36 n
2021). The Patriots have now had a player reach 30 field goals in a season
nine times.

# PATRIOTS RECORD FOR MOST FIELD GOALS IN A SEASON

| Player             | Field Goals |
|--------------------|-------------|
| Stephen Gostkowski | 38 in 2013  |
| Stephen Gostkowski | 37 in 2017  |
| Nick Folk          | 36 in 2021  |
| Stephen Gostkowski | 36 in 2008  |
| Stephen Gostkowski | 35 in 2014  |
| Stephen Gostkowski | 33 in 2015  |
| Tony Franklin      | 32 in 1986  |
| Adam Vinatieri     | 31 in 1998  |
| Adam Vinatieri     | 31 in 2004  |



#### ROOKIE BRENDEN SCHOOLER RECOVERS SECOND FUMBLE

 Rookie Brenden Schooler recovered his second fumble on the punt return team when he a recovered a muffed punt return by WR Chester Rogers in the fourth quarter at Cleveland (10/16). Schooler also recovered a muffed punt at Pittsburgh (9/18).



#### 2022 ACCOMPLISHMENTS

• Matthew Slater played in his 213th regular season game vs. Chicago (10/24/22) to move past Bruce Armstong for second place on the New England all-time list, behind the 285 games by Tom Brady. If he plays in all 17 games in 2022 he will move into second place with 223 games played in a Patriots uniform.

#### **WHAT TO LOOK FOR IN 2022**

- Slater earned his 10th Pro Bowl invitation in 2021, extending his NFL record for most Pro Bowl selections as a special teamer. Slater has the second-most Pro Bowl selections as a Patriot with 10. Tom Brady holds the franchise record with 14. He is one of three active players to be selected to 10 Pro Bowls, joining Tom Brady (15) and Aaron Rodgers (10).
- Slater is in his 15th season with the Patriots in 2022, tied with Troy Brown and Julius Adams, behind only the 20 by Tom Brady and the 16 by Steve Grogan.
- Slater has played in 105 games at Gillette Stadium, the second-most games played at Gillette as a member of the Patriots, behind Tom Brady (134).
- Slater enters the 2022 season having played in 25 postseason games, tied for the eighth-most postseason games played in NFL history.

#### REGARDED HIGHLY BY HEAD COACH BILL BELICHICK

ESPN Patriots beat writer Mike Reiss reported Bill Belichick complimenting Slater on being one of the best in special teams. "[He] will go up there, in the kicking game, with [Tom] Brady on offense and [Lawrence] Taylor on defense. So I feel very, very fortunate to have the opportunity to coach all the players, but I'd say those three in particular."

#### SLATER REACHES 200 GAMES

 Slater played in his 200th career regular season game against the Atlanta Falcons (11/18/21). He is the fifth Patriots player to reach 200 regular season games.

#### MOST REGULAR SEASON GAMES PLAYED

| 285 | Tom Brady          |
|-----|--------------------|
| 213 | Matthew Slater     |
| 212 | Bruce Armstrong    |
| 206 | Julius Adams       |
| 204 | Stephen Gostkowski |
|     |                    |

Slater became the third Patriots player to play in 100 career regular season games at Gillette Stadium in the game vs. Tennessee on Nov. 28, 2021.

# MOST REGULAR SEASON GILLETTE STADIUM GAMES PLAYED FOR THE PATRIOTS

| 134 | Tom Brady          |
|-----|--------------------|
| 105 | Matthew Slater     |
| 102 | Stephen Gostkowski |



#### LIKE FATHER LIKE SON

 Slater is one of 10 sons of Hall of Fame members to be drafted in NFL history.

# HALL OF FAME FATHERS WITH SONS DRAFTED IN THE NFL

Jackie Slater (class of 2001) – son, Matthew Slater (NE) Bobby Bell (class of 1983) – son, Bobby Bell (NYJ)

Tony Dorsett (class of 1994) – son, Anthony Dorsett (HOU)
Bob Griese (class of 1990) – son, Brian Griese (DEN)
Russ Grimm (class of 2010) – son, Cody Grimm (TB)
Howie Long (class of 2000) – sons Chris Long (STL) and Kyle Long (CHI)
Bruce Matthews (class of 2007) – son, Jake Matthews (ATL)
Don Shula (class of 1997) – son, Mike Shula (TB)
Kellen Winslow (class of 1995) – son, Kellen Winslow (CLE)

#### **ELECTED TEAM LEADER**

- Slater has been named to 10 Pro Bowls for his special teams work, but perhaps more revealing of his value to New England is the fact that he was elected a captain by his teammates for the 12th straight season in 2022
- He shared what it means to be a captain in a story published by The Boston Globe. "You have to be able to put others before yourself. Being a captain and leadership is about serving, and to me, that means a great deal of sacrifice putting aside personal agendas for the greater common goal. Leadership is equated with sacrifice. I think you have to be willing to do whatever it takes for the unit to succeed. I think you need to lead by example. A lot of times, it's about what you do, not what you say."



### **PRO BOWL RECORD**



Slater has earned 10 Pro Bowl invitations (2011-17, 19-21) as a special teams player. Steve Tasker (1987, 90-95) has the second-most with seven Pro Bowl selections. Slater is also the only special teams player to earn seven consecutive Pro Bowls, which he did from 2011-17.

#### **ALL-STAR COMBINATION**

• Slater was voted to the Pro Bowl for seven straight seasons from 2011-17 and three more from 2019-21. Those 10 selections are three more than the seven that his father earned with the L.A. Rams. The Slater family's 17 combined Pro Bowls are the second-most among father-son contingents to have been voted to at least one Pro Bowl each.

| MOST FATHER AND SON PRO BOWL SE             | LECTIONS  |
|---|-----------|
| Players                                     | Pro Bowls |
| Archie (2), Peyton (14) and Eli Manning (4) | 20        |
| Jackie (7) and Matthew Slater (10)          | 17        |

#### SLATER'S EMERGENCE WAS SPECIAL

• Bill Belichick acknowledged Matthew Slater's role as a gunner on special teams: "Matt is one of the best in the league," Belichick said. "Any time the punt return team has to double somebody, that makes it one less guy they can use somewhere else in the return. He almost always draws two guys out there unless they're in an eight-man rush. Most of the time, there's two guys out there — fourth-and-short, where they're trying to protect the box — but he draws a lot of double teams, and deservedly so. He does an outstanding job of covering punts."

#### **SLATER'S SCORE**

During a 2007 game against Arizona State, UCLA's Matthew Slater returned a kickoff 89 yards for the final touchdown of his collegiate career. In the Patriots 16-10 win over Buffalo on Sept. 29, 2019, DB J.C. Jackson blocked a punt, which Slater returned 11 yards for his first NFL touchdown, 12 seasons after his last touchdown.

#### SLATER IS THE PATRIOTS ALL-TIME SPECIAL TEAMS LEADER

Slater is the team's all-time leader in special teams tackles with 161.
 Since 1994, Slater is third among all NFL players, behind only Larry Izzo (205) and Keith Burns (197).

#### MOST REGULAR SEASON SPECIAL TEAMS TACKLES

| 161 | Matthew Slate |
|-----|---------------|
| 143 | Larry Izzo    |
| 91  | Nate Ebner    |

#### SLATER EXTENDS HIS SPECIAL TEAMS LEAD

Slater added two special teams tackles in the 2021 postseason and now has 23 total postseason special teams tackles, the most postseason special teams tackles since the statistic was tracked beginning in 1994.

# PATRIOTS ALL-TIME LEADING POSTSEASON SPECIAL TEAMS TACKLES

| <u>Player</u>  | Special Teams Tackles |
|----------------|-----------------------|
|                | 23                    |
| Larry Izzo     | 17                    |
| Eric Alexander | 13                    |
| Matt Chatham   | 13                    |
| Je'Rod Cherry  | 12                    |

# MOST POSTSEASON SPECIAL TEAMS TACKLES IN NFL HISTORY (SINCE 1994)

| <u>Player</u>      | Special Teams Tackles |
|--------------------|-----------------------|
| Matthew Slater     | 23                    |
| Larry Izzo         | 21                    |
| Brendon Ayanbadejo | 16                    |
| Mark Pike          | 16                    |

# PATRIOTS PLAYER FOUNDATION WORK



From Sickle Cell to Education to Criminal Justice to Healthcare Equity, Devin's work is prolific. He has steered the New England Patriots' Players Social Justice Fund since it was established at the end of the 2018 season, and has served as a Players Coalition Task Force Member and Chair of its Education & Economic Advancement Committee since its founding in 2018. Devin serves as a member of the Board of Boston Medical Center and on the Advisory Board of Boston Uncornered, which redirects gang-involved individuals from violence and incarceration to education and careers. Devin is an advocate for a number of other issues that affect the community. His positive and meaningful impact on others has been immeasurable.



- The Josh Uche Foundation was created to empower and provide at-risk youth with educational advancement, resource programming, mentorship, and mental health empowerment.
- Josh plans to start an annual football camp that incorporates yoga and athletic mobility to show young athletes that there's more to physical fitness than just lifting weights and running fast.
- On top of the introduction of the football camps, Josh Uche is currently in the process of developing a mental health app for athletes.



The Chauxdown Foundation empowers at-risk youth through fitness, literacy and educational programming. The foundation has helped serve and impact over 2,000 youth in the Miami, Florida and Plaquemine, Louisiana communities. Chauxdown has impacted the community in a variety of ways, from giving children toys to play with, to making sure they have the proper school supplies to receive proper education at school.



- Wise Up & Co. is a foundation started by Patriots defensive lineman Deatrich Wise Jr. and his brothers, Daniel and Solomon Wise. The brothers started the foundation to leverage their name off the field with the aim to have a positive impact on the community.
- Deatrich has been a community pillar by supporting organizations that share the same mission, to assist youth, fight hunger, and celebrate individuality. He has been involved with Big Brothers, Big Sisters and on a yearly basis, runs a Thanksgiving and Christmas drive to support those in the local Massachusetts community.
- To support the Wise Up & Co. Foundation or to find out more, scan the QR code.



- The Lawrence Guy Family Foundation is a 501c(3) organization that provides resources and opportunities for financially disadvantaged families. Lawrence and his wife, Andrea Guy, established the foundation in 2019 with the goal to inspire and help families to achieve their full potential.
- The Guy family hosted their 11th annual "Guy Family Thanksgiving Giveaway" event at Orchard Gardens Boys & Girls Club of Boston on Tuesday, November 16, 2021. The foundation partnered with Roche Bros. Supermarkets to provide 150 families in need with groceries for their Thanksgiving meals. Each family received a turkey, fresh vegetables, sides, and fixings.
- On Tuesday, November 23, 2021 Lawrence & Andrea Guy donated 400 turkeys and Thanksgiving dinners to the students and families of the Martin Luther King School in Dorchester, MA.



- The Nu Family Foundation Inc. empowers at-risk youth and families in need through resource driven programming, faith based mentorship, educational advancement, and overall wellness.
- The Foundation teamed up with Albertsons Market in an effort to adopt 40 families in need within the greater Boston community. Jonnu was on hand to engage with the families and their youth and was able to present each with a food security gift card, and a special gift for each child.





- Founded by Carl Davis of the New England Patriots, Trenchwork Foundation, Inc. focuses on revitalizing Carl's hometown of Detroit, Michigan through construction of new and renovation of existing homes. The Trenchwork Foundation will help create opportunities for the children of our future.
- To support the Trenchwork Foundation or to find out more, scan the QR code
- On top of the Trenchwork Foundation, Carl partnered up with his aunt, Pazzella Colston Bonner, to fight homelessness among military veterans through the creation of a non-profit organization - Homes for Heroic Forgotten Veterans.



The mission of the Jonathan Jones Next Step Foundation, Inc. is to educate youth on practical life application, to encourage professional development and to empower them through education and mentorship. Established in 2019, the idea was born from Jones' love and recognition for developing youth; whether it is by way of football camps, meal distributions or fundraisers, and to pour back into them. However, he was no stranger to volunteerism; growing up, he would volunteer in the community at a local soup kitchen and became a change agent at a young age. He knew that when he became a professional football player, he would then have the vehicle and platform to give back on a larger scale.



- The mission of TB77 Cares is To change lives of under privileged youth by providing effective means and tools that will advance their opportunities and inspire hope.
- During the offseason, Trent visited the Old Colony YMCA for their final Digital Design Class put on in partnership with Ticker and Create. TB77 Cares sponsored the event where students learned how to use the game development platform, The Unreal Engine, to design their own 2D and 3D games.
- Over 450 kids in the Auburn City Schools District face food insecurity
  in the summer months. Trent was asked by his former professor at
  Florida if he wanted to be part of the event run by the Auburn College
  of Human Sciences. Trent agreed to match dollar for dollar of all donations to the Summer Sustenance Project that helped kids get their
  proper nutrition. Kids were able to pick up a week's worth of food and
  snacks each week throughout the summer.



- The Children's Tumor Foundation has a special place in Patriots kicker Nick Folk's heart. His cousin, Blake, has neurofibromatosis (NF), a genetic disorder that causes tumors to grow on nerves throughout the body. The term NF represents three distinct disorders: NF1, NF2 and schwannomatosis. For Blake, his NF impacts him most where his optic nerves cross in his brain. He currently has 5 brain tumors.
- Though NF affects over 2.5 million people worldwide, it is still relatively unknown in the general public. The Children's Tumor Foundation's MAKE NF VISIBLE campaign brings awareness and inclusion to all NF patients. Those with visible signs of NF struggle to be seen as more than just their NF, while patients whose NF is invisible struggle to make others understand. MAKE NF VISIBLE is about seeing NF, and seeing the person living with it. Learn more at makenfvisible.org.



- The Slater Family Foundation was established in 2020 by Matthew Slater and his wife Dr. Shahrzad Slater. The Foundation aims at empowering individuals, churches, schools, and community groups in all aspects of health and well-being including: spiritual, relational, medical, educational, economical, environmental and to the Glory of God.
- In addition to the Foundation, Matthew and Shahrzad have over the years supported a range of non-profit organizations including; International Justice Mission, Compassion International, Ron Burton Training Village, World Vision, the ELISHA Project, Barnabas Fund, Voice of the Martyrs, and Open Doors.
- Despite building a Foundation of their own, the Slaters hope to continue to work alongside non-profits, bringing attention to multiple causes and organizations.

# **ALL-TIME PLAYOFF RESULTS**

The Patriots have compiled a 37-22 record in their 59 playoff games and their .627 playoff winning percentage is the best in NFL history among teams that have played at least 15 postseason games.

#### PATRIOTS PLAYOFF RECORD BY ROUND

| Round            | Record |
|------------------|--------|
| First Round*     | 0-1    |
| Wild Card Round  | 4-5    |
| Divisional Round | 16-6   |
| AFC Championship | 11-4   |
| AFL Championship | 0-1    |
| Super Bowl       | 6-5    |
| Total            | 37-22  |

\*1982 Strike Season

# ALL-TIME BEST NFL PLAYOFF RECORDS (MINIMUM 15 POSTSEASON GAMES)

| Wins | Losses                           | Win Pct.   |
|------|----------------------------------|--|
| 37   | 22                               | .627   |
| 34   | 22                               | .607   |
| 16   | 11                               | .593   |
| 36   | 25                               | .590   |
| 36   | 27                               | .571   |
| 25   | 20                               | .556   |
| 23   | 19                               | .548   |
|      | 37<br>34<br>16<br>36<br>36<br>25 | 37 22<br>34 22<br>16 11<br>36 25<br>36 27<br>25 20 |

### MOST POSTSEASON WINS ALL-TIME

| Team .               | Wins |
|----------------------|------|
| New England Patriots | 37   |
| Green Bay Packers    | 36   |
| Pittsburgh Steelers  | 36   |
| Dallas Cowboys       | 35   |
| San Francisco 49ers  | 34   |
| Los Angeles Rams     | 26   |

### **PATRIOTS IN THE PLAYOFFS**

The Patriots have qualified for the playoffs 28 times in their 62-year history. Twenty-two of those playoff berths have come in the 28 seasons since Robert Kraft purchased the team in 1994, a dramatic contrast to the six total playoff berths the team earned in its first 34 years of existence. The Patriots have won 22 division crowns - 19 since Robert Kraft's purchase in 1994 and 17 in the last 21 seasons.

# **PATRIOTS PLAYOFF SEASONS (28)**

|       | PATRIOTS PLATOFF SEASONS (20) |      |      |                       |  |
|-------|-------------------------------|------|------|-----------------------|--|
| Year  | How Qualified                 | Seed | Rec. | Result                |  |
| 2021  | Wild Card                     | 6    | 0-1  | Wild Card Round       |  |
| 2019  | Division Champions            | 3    | 0-1  | Wild Card Round       |  |
| 2018  | Division Champions            | 2    | 3-0  | Super Bowl Champions  |  |
| 2017  | Division Champions            | 1    | 2-1  | AFC Champions         |  |
| 2016  | Division Champions            | 1    | 3-0  | Super Bowl Champions  |  |
| 2015  | Division Champions            | 2    | 1-1  | AFC Championship Game |  |
| 2014  | Division Champions            | 1    | 3-0  | Super Bowl Champions  |  |
| 2013  | Division Champions            | 2    | 1-1  | AFC Championship Game |  |
| 2012  | Division Champions            | 2    | 1-1  | AFC Championship Game |  |
| 2011  | Division Champions            | 1    | 2-1  | AFC Champions         |  |
| 2010  | Division Champions            | 1    | 0-1  | AFC Divisional Round  |  |
| 2009  | Division Champions            | 3    | 0-1  | Wild Card Round       |  |
| 2007  | Division Champions            | 1    | 2-1  | AFC Champions         |  |
| 2006  | Division Champions            | 4    | 2-1  | AFC Championship Game |  |
| 2005  | Division Champions            | 4    | 1-1  | AFC Divisional Round  |  |
| 2004  | Division Champions            | 2    | 3-0  | Super Bowl Champions  |  |
| 2003  | Division Champions            | 1    | 3-0  | Super Bowl Champions  |  |
| 2001  | Division Champions            | 2    | 3-0  | Super Bowl Champions  |  |
| 1998  | Wild Card                     | 6    | 0-1  | Wild Card Round       |  |
| 1997  | Division Champions            | 3    | 1-1  | AFC Divisional Round  |  |
| 1996  | Division Champions            | 2    | 2-1  | AFC Champions         |  |
| 1994  | Wild Card                     | 5    | 0-1  | Wild Card Round       |  |
| 1986  | Division Champions            | 3    | 0-1  | AFC Divisional Round  |  |
| 1985  | Wild Card                     | 5    | 3-1  | AFC Champions         |  |
| 1982* | 16-Team Format                | 7    | 0-1  | First Round           |  |
| 1978  | Division Champions            | 2    | 0-1  | AFC Divisional Round  |  |
| 1976  | Wild Card                     | 4    | 0-1  | AFC Divisional Round  |  |
| 1963  | Division Champions            |      | 1-1  | AFL Championship Game |  |

\*-Strike Year | Bold indicates Kraft era

37-22 Record

# **PLAYOFF BERTHS UNDER KRAFT**

New England has qualified for the playoffs 28 times in the team's 62-year history. The Patriots have earned 22 of those playoff berths

in the 28 seasons since Robert Kraft purchased the team in 1994. New England has won 22 division crowns overall (21 AFC East crowns) and has qualified as a Wild Card team on five occasions (1976, '85, '94, '98 and 2021). The Patriots also qualified for the playoffs in 1982 as part of a 16-team tournament following a players' strike.



### **ANNUAL ACHIEVEMENT**

The Patriots are also the only team to win more than half of their games in 19 straight seasons since the 1970 AFL-NFL merger, more than the 49ers (16 straight from 1983-98) and the Cowboys (16 straight from 1970-85).

The Patriots have now won nine or more games in 24 of the 28 seasons Robert Kraft has owned the team.

# MOST CONSECUTIVE WINNING SEASONS (SINCE 1970 NFL MERGER)

| Team          | Years   | Winning Seasons |
|---------------|---------|-----------------|
| New England   | 2001-19 | 19              |
| San Francisco | 1983-98 | 16              |
| Dallas        | 1970-85 | 16              |
| Oakland       | 1970-80 | 11              |

#### MOST CONSECUTIVE WINNING SEASONS ALL-TIME

| Team          | Years   | Winning Seasons |
|---------------|---------|-----------------|
| Dallas        | 1966-85 | 20              |
| New England   | 2001-19 | 19              |
| San Francisco | 1983-98 | 16              |
| Oakland       | 1965-80 | 16              |
| Chicago       | 1930-44 | 15              |
| Green Bay     | 1934-47 | 14              |
| Cleveland     | 1957-69 | 13              |

# **CONTINUED ADVANCEMENT**

# TEAMS TO WIN AT LEAST ONE PLAYOFF GAME IN CONSECUTIVE SEASONS

| Team         | Years   | Consec. Seasons | Wins |
|--------------|---------|-----------------|------|
| New England  | 2011-18 | 8               | 16   |
| Dallas       | 1991-96 | 6               | 12   |
| Seattle      | 2012-16 | 5               | 8    |
| New England  | 2003-07 | 5               | 11   |
| Baltimore    | 2008-12 | 5               | 9    |
| Philadelphia | 2000-04 | 5               | 7    |
| Green Bay    | 1993-97 | 5               | 9    |
| Oakland      | 1973-77 | 5               | 7    |

# **AFC EAST CHAMPIONS**

The New England Patriots claimed the AFC East Division title for the 11th consecutive season and for the 19th time under Robert Kraft in 2019. New England joined the Atlanta Braves as the only franchises from the NFL, NBA, MLB or NHL to win at least 10 straight division titles. Atlanta won 14 consecutive division championships from 1991-2005.

### **DIVISION CHAMPIONSHIPS SINCE 1994**

| New England  | 19 |
|--------------|----|
| Green Bay    | 15 |
| Pittsburgh   | 14 |
| Indianapolis | 10 |

WWW.PATRIOTS.COM 58 @PATRIOTS

# **PLAYOFF TRENDS SINCE 1970**

### PATRIOTS PLAYOFF TRENDS (SINCE 1970 NFL MERGER)

| All-Time (36-21)                      | Record |
|---------------------------------------|--------|
| vs. AFC                               | 30-16  |
| vs. NFC                               | 6-5    |
| Home                                  | 23-5   |
| Away                                  | 7-11   |
| Neutral                               | 6-5    |
| Leading at Halftime                   | 27-4   |
| Trailing at Halftime                  | 6-15   |
| Tied at Halftime                      | 3-2    |
| Leading After 3 Quarters              | 26-4   |
| Tied After 3 Quarters                 |        |
| Trailing After 3 Quarters             |        |
| Decided by 7 Points or Fewer          | 15-10  |
| Decided by 3 Points or Fewer          |        |
| When Scoring First                    | 27-8   |
| When Not Scoring First                |        |
| Positive Turnover Ratio               |        |
| Even Turnover Ratio                   |        |
| Negative Turnover Ratio               | 8-15   |
| Winning or Even Penalty Ratio         |        |
| Losing Penalty Ratio                  |        |
| With a 100-Yard Rusher                |        |
| Without a 100-Yard Rusher             |        |
| With a 100-Yard Receiver              |        |
| Without a 100-Yard Receiver           |        |
| When Allowing a 100-Yard Rusher       |        |
| When Not Allowing a 100-Yard Rusher   |        |
| When Allowing a 100-Yard Receiver     |        |
| When Not Allowing a 100-Yard Receiver |        |
| With a 300-Yard Passer                |        |
| Without a 300-Yard Passer             |        |
| Allowing a 300-Yard Passer            |        |
| Not Allowing a 300-Yard Passer        | 28-17  |

# **RECORD PLAYOFF PARTICIPATION**

The Patriots played at least one postseason game for 11 straight seasons from 2009-19, the most consecutive seasons participating in a postseason game in NFL history.

# MOST CONSECUTIVE SEASONS PARTICIPATING IN A PLAYOFF GAME

| Team          | Consec. Seasons (Yrs) |
|---------------|-----------------------|
| New England   | 11 (2009-19)          |
| Dallas        | 9 (1975-83)           |
| Indianapolis  | 9 (2002-10)           |
| Dallas        | 8 (1966-73)           |
| Green Bay     | 8 (2009-16)           |
| L.A. Rams     | 8 (1973-80)           |
| Pittsburgh    | 8 (1972-79)           |
| San Francisco | 8 (1983-90)           |

### **MOST PLAYOFF WINS IN A DECADE**

The Patriots won 16 playoff games in the 2010's, a new record for the most playoff victories by any NFL team in a decade.

### **MOST PLAYOFF VICTORIES IN A DECADE**

| Team          | Decade | Playoff Wins | Championships     |
|---------------|--------|--------------|-------------------|
| New England   | 2010s  | 16           | 2014, 16, 18      |
| New England   | 2000s  | 14           | 2001, 03, 04      |
| Dallas        | 1970s  | 14           | 1971, 77          |
| Pittsburgh    | 1970s  | 14           | 1974-75, 1978-79  |
| San Francisco | 1980s  | 13           | 1981, 84, 1988-89 |
| Dallas        | 1990s  | 12           | 1992-93, 95       |
| Washington    | 1980s  | 11           | 1982, 87          |
| Buffalo       | 1990s  | 10           |                   |
| Philadelphia  | 2000s  | 10           | -                 |
| Pittsburgh    | 2000s  | 10           | 2005, 08          |

# **SUSTAINED PLAYOFF SUCCESS**

The Patriots won 12 playoff games from 2014-18, the NFL's highest playoff victory total over a five-season span.

#### MOST PLAYOFF VICTORIES IN A FIVE-YEAR SPAN

| Team        | 5-Year Span | Playoff Wins | SB Wins |
|-------------|-------------|--------------|---------|
| New England | 2014-18     | 12           | 3       |
| New England | 2003-07     | 11           | 2       |
| Dallas      | 1991-95     | 11           | 3       |
| Dallas      | 1992-96     | 11           | 3       |
| New England | 2013-17     | 10           | 2       |
| New England | 2001-05     | 10           | 3       |
| Pittsburgh  | 1974-78     | 10           | 3       |
| Pittsburgh  | 1975-79     | 10           | 3       |

# **PATS REACH 50 PLAYOFF GAMES**

The Patriots are one of six NFL teams with 50 or more postseason games played in their franchise's history.

### **MOST POSTSEASON GAMES PLAYED**

| Team          | Games Played |
|---------------|--------------|
| Dallas        | 64           |
| Pittsburgh    | 63           |
| Green Bay     | 61           |
| New England   | 59           |
| San Francisco | 56           |
| L.A. Rams     | 52           |
| Minnesota     | 51           |

### PATRIOTS AT HOME IN THE PLAYOFFS

The Patriots are 23-5 (.821) at home in the playoffs in their history. Twenty-seven of the franchise's 28 home playoff games have taken place since Robert Kraft purchased the team in 1994. After Kraft bought the team, the Patriots won 11 consecutive home playoff games before experiencing a home loss.

### PATRIOTS AT HOME IN THE PLAYOFFS (23-5)

| Date     | Round            | Opponent      | W/L | Score      |
|----------|------------------|---------------|-----|------------|
| 01/04/20 | AFC Wild Card    | Tennessee     | L   | 13-20      |
| 01/13/19 | AFC Divisional   | L.A. Chargers | W   | 41-28      |
| 01/21/18 | AFC Championship | Jacksonville  | W   | 24-20      |
| 01/13/18 | AFC Divisional   | Tennessee     | W   | 35-14      |
| 01/22/17 | AFC Championship | Pittsburgh    | W   | 36-17      |
| 01/14/17 | AFC Divisional   | Houston       | W   | 34-16      |
| 01/16/16 | AFC Divisional   | Kansas City   | W   | 27-20      |
| 01/18/15 | AFC Championship | Indianapolis  | W   | 45-7       |
| 01/10/15 | AFC Divisional   | Baltimore     | W   | 35-31      |
| 01/11/14 | AFC Divisional   | Indianapolis  | W   | 43-22      |
| 01/20/13 | AFC Championship | Baltimore     | L   | 13-28      |
| 01/13/13 | AFC Divisional   | Houston       | W   | 41-28      |
| 01/22/12 | AFC Championship | Baltimore     | W   | 23-20      |
| 01/14/12 | AFC Divisional   | Denver        | W   | 45-10      |
| 01/16/11 | AFC Divisional   | N.Y. Jets     | L   | 21-28      |
| 01/10/10 | AFC Wild Card    | Baltimore     | L   | 14-33      |
| 01/20/08 | AFC Championship | San Diego     | W   | 21-12      |
| 01/12/08 | AFC Divisional   | Jacksonville  | W   | 31-20      |
| 01/07/07 | AFC Wild Card    | N.Y. Jets     | W   | 37-16      |
| 01/07/06 | AFC Wild Card    | Jacksonville  | W   | 28-3       |
| 01/16/05 | AFC Divisional   | Indianapolis  | W   | 20-3       |
| 01/18/04 | AFC Championship | Indianapolis  | W   | 24-14      |
| 01/10/04 | AFC Divisional   | Tennessee     | W   | 17-14      |
| 01/19/02 | AFC Divisional   | Oakland       | W   | 16-13 (OT) |
| 12/28/97 | AFC Wild Card    | Miami         | W   | 17-3       |
| 01/12/97 | AFC Championship | Jacksonville  | W   | 20-6       |
| 01/05/97 | AFC Divisional   | Pittsburgh    | W   | 28-3       |
| 12/31/78 | AFC Divisional   | Houston       | L   | 14-31      |

### **CONSECUTIVE SEASONS AT .500**

The Patriots have 35 seasons in which the team has finished above .500 since the 1970 merger. New England also led the NFL with 19 consecutive winning seasons (2001-19).

#### MOST CONSECUTIVE SEASONS AT .500 OR BETTER

| Team        | Seasons | Consecutive Seasons |
|-------------|---------|---------------------|
| Dallas      | 1965-85 | 21                  |
| New England | 2001-19 | 19                  |
| Pittsburgh  | 2004-21 | 18                  |
| Cleveland   | 1957-73 | 17                  |

### STRONG IN THE SECOND HALF

Since 2001, the Patriots have done a remarkable job of finishing the season strong, compiling an NFL-best 120-42 (.741) record in games on or after Thanksgiving.

### PATRIOTS BEFORE AND AFTER THANKSGIVING SINCE 2001

|        | 311401                  | _ 2001            |         |
|--------|-------------------------|-------------------|---------|
| Season | <b>Pre-Thanksgiving</b> | Post-Thanksgiving | Overall |
| 2001   | 5-5 (.500)              | 9-0 (1.000)       | 14-5*   |
| 2002   | 6-5 (.545)              | 3-2 (.600)^       | 9-7     |
| 2003   | 9-2 (.818)              | 8-0 (1.000)       | 17-2*   |
| 2004   | 9-1 (.900)              | 8-1 (.889)        | 17-2*   |
| 2005   | 6-4 (.600)              | 5-3 (.625)        | 11-7*   |
| 2006   | 7-3 (.700)              | 7-2 (.778)        | 14-5*   |
| 2007   | 10-0 (1.000)            | 8-1 (.889)        | 18-1*   |
| 2008   | 7-4 (.636)              | 4-1 (.800)        | 11-5    |
| 2009   | 7-3 (.700)              | 3-4 (.429)        | 10-7*   |
| 2010   | 8-2 (.800)              | 6-1 (.857)^       | 14-3*   |
| 2011   | 7-3 (.700)              | 8-1 (.889)        | 15-4*   |
| 2012   | 7-3 (.700)              | 6-2 (.750)^       | 13-5*   |
| 2013   | 8-3 (.727)              | 5-2 (.714)        | 13-5*   |
| 2014   | 9-2 (.818)              | 6-2 (.750)        | 15-4*   |
| 2015   | 10-0 (1.000)            | 3-5 (.375)        | 13-5*   |
| 2016   | 8-2 (.800)              | 9-0 (1.000)       | 17-2*   |
| 2017   | 8-2 (.800)              | 7-2 (.778)        | 15-4*   |
| 2018   | 7-3 (.700)              | 7-2 (.778)        | 14-5*   |
| 2019   | 10-1 (.909)             | 2-4 (.333)        | 12-5*   |
| 2020   | 4-6 (.400)              | 3-3 (.500)        | 7-9     |
| 2021   | 7-4 (.636)              | 3-4 (.429)        | 10-8    |
| Totals | 159-58 (.733)           | 120-42 (.741)     | 279-100 |

<sup>\*-</sup>Includes playoffs ^Includes games played on Thanksgiving

# BEST RECORDS ON OR AFTER THANKSGIVING SINCE 2001 (INCLUDING PLAYOFFS)

| Team         | W   | L  | T | Pct. |
|--------------|-----|----|---|------|
| New England  | 120 | 42 | 0 | .741 |
| Green Bay    | 96  | 54 | 0 | .640 |
| Pittsburgh   | 95  | 54 | 0 | .638 |
| Philadelphia | 87  | 60 | 0 | .592 |
| Baltimore    | 84  | 60 | 0 | .583 |

# **FORCING THE ISSUE**

The Patriots lead the NFL with a plus-233 turnover margin since 1994.

#### **NFL TURNOVER MARGIN SINCE 1994**

| New England | +233   |
|-------------|--------|
| Kansas City | . +164 |
| Green Bay   | . +126 |

### **SHARP AT GILLETTE**

The Patriots not only have the second-best home record at their home stadium in the NFL since 1970, but the club also owns three 20-plus home win streaks in Gillette Stadium history: a 20-game regular season win streak from 2008-11 and two 21-game win streaks that includes the playoffs.

# Gillette STADIUM

# HIGHEST HOME WINNING PERCENTAGE SINCE 1970 (MINIMUM 25 GAMES)

| Team        | Stadium              | W-L-T    | Win Pct. |
|-------------|----------------------|----------|----------|
| Miami       | Orange Bowl          | 101-22-1 | .819     |
| New England | Gillette Stadium     | 131-33-0 | .799     |
| Minnesota   | Metropolitan Stadium | 64-23-1  | .733     |
| Pittsburgh  | Acrisure Stadium     | 122-47-2 | .721     |
| Pittsburgh  | Three Rivers Stadium | 169-67-0 | .716     |
| Denver      | Mile High Stadium    | 167-66-4 | .715     |
| Baltimore   | MT&T Bank Stadium    | 138-59-0 | .700     |
| Seattle     | Lumen Field          | 111-52-0 | .681     |

# LONGEST HOME WINNING STREAK/PATRIOTS HISTORY (REGULAR SEASON ONLY)

| Streak | First Win      | Last Win      |
|--------|----------------|---------------|
| 20     | Dec. 21, 2008  | Oct. 16, 2011 |
| 18     | Oct. 22, 2017  | Nov. 24, 2019 |
| 18     | Dec. 29, 2002  | Sept. 8, 2005 |
| 16     | Dec. 30, 2012  | Dec. 28, 2014 |
| 12     | Nov. 26, 2006  | Sept. 7, 2008 |
| 10     | Sept. 18, 1976 | Oct. 30, 1977 |

# LONGEST HOME WINNING STREAK/NFL HISTORY (REGULAR SEASON)

| Streak | ieam                  |
|--------|-----------------------|
| 27     | Miami (1971-74)       |
| 25     | Green Bay (1995-98)   |
| 24     | Denver (1996-98)      |
| 20     | New England (2008-11) |
| 20     | Green Bay (1928-32)   |

# LONGEST HOME WINNING STREAK/PATRIOTS HISTORY (REGULAR SEASON AND POSTSEASON)

| Streak | First Win     | Last Win      |
|--------|---------------|---------------|
| 21     | Oct. 22, 2017 | Nov. 24, 2019 |
| 21     | Dec 29 2002   | Sent 8 2005   |

# LONGEST HOME WINNING STREAK/NFL HISTORY (REGULAR SEASON AND POSTSEASON)

| Streak | Team                  |
|--------|-----------------------|
| 31     | Miami (1971-74)       |
| 29     | Green Bay (1995-98)   |
| 21     | New England (2017-19) |
| 21     | New England (2002-05) |
| 20     | Green Bay (1929-32)   |

# **TOP OFFENSE**

The Patriots finished in the top-10 in offense for seven straight seasons (2007-13), third behind the San Francisco 49ers with 15 (1982-96) and the 11 straight by New Orleans (2006-16).

#### **TOP-10 OFFENSE**

Since the 1970 merger, the Patriots offense has finished with a top-10 ranking 23 times, including 13 times under Bill Belichick.

### **TOP-10 OFFENSE UNDER BILL BELICHICK**

| Year | Rank | Yards per Game |
|------|------|----------------|
| 2018 | 5    | 393.4          |
| 2017 | 1    | 394.2          |
| 2016 | 4    | 386.3          |
| 2015 | 6    | 374.4          |
| 2013 | 7    | 384.5          |
| 2012 | 1    | 427.9          |
| 2011 | 2    | 428.0          |
| 2010 | 8    | 363.8          |
| 2009 | 3    | 397.3          |
| 2008 | 5    | 365.4          |
| 2007 | 1    | 411.3          |
| 2005 | 7    | 352.0          |
| 2004 | 7    | 411.3          |

# **BEND DON'T BREAK**

The Patriots finished first in the NFL in total defense for the first time in team history in 2019 and first in points allowed for the third time in team history.

#### PATRIOTS DEFENSIVE RANKINGS SINCE 2000

| Year | Avg. Points Allowed | Avg. Yds Allowed |
|------|---------------------|------------------|
| 2022 | 20.8.(14T)          | 341.1 (15)       |
| 2021 | 17.8 (2)            | 310.8 (4)        |
| 2020 | 22.1 (7)            | 353.8 (15)       |
| 2019 | 14.0 (1)            | 275.9 (1)        |
| 2018 | 20.3 (7)            | 359.1 (21)       |
| 2017 | 18.5 (5)            | 366.0 (29)       |
| 2016 | 15.6 (1)            | 326.4 (8)        |
| 2015 | 19.7 (10)           | 339.4 (9)        |
| 2014 | 19.5 (8)            | 344.1 (13)       |
| 2013 | 21.1 (10)           | 373.1 (26)       |
| 2012 | 20.7 (9t)           | 373.3 (25)       |
| 2011 | 21.4 (15)           | 411.1 (31)       |
| 2010 | 19.6 (8)            | 365.5 (25)       |
| 2009 | 17.8 (5)            | 320.2 (11)       |
| 2008 | 19.3 (8)            | 309.0 (10)       |
| 2007 | 17.1 (4)            | 288.3 (4)        |
| 2006 | 14.8 (2)            | 294.4 (6)        |
| 2005 | 21.1 (17)           | 330.2 (26)       |
| 2004 | 16.3 (2t)           | 310.6 (9)        |
| 2003 | 14.9 (1)            | 291.6 (7)        |
| 2002 | 21.6 (17)           | 336.1 (23)       |
| 2001 | 17.0 (6)            | 334.5 (24)       |
| 2000 | 21.1 (17)           | 334.6 (20)       |

# IN A RUSH FOR THE END ZONE

Since 2003, the Patriots and Saints are the only teams to average at least one rushing touchdown per game. The Patriots have 348 rushing touchdowns in 312 games.

# MOST RUSHING TOUCHDOWNS SINCE 2003 (REGULAR SEASON ONLY)

| Team        | Rush TDs since 2003 |
|-------------|---------------------|
| New England |                     |
|             | 313                 |

# **HISTORIC SCORING CLIP**

The Patriots had a historic scoring output over a three-game span in October and November 2014. New England tied a team record by scoring 40 or more points in three consecutive games from Oct. 26 to Nov. 16. The Patriots also scored 40 or more in three straight games in 2007. The Patriots have scored 40 or more points 71 times in team history, including 44 times since Bill Belichick became head coach in 2000, and 28 times since 2010.

#### MOST CONSECUTIVE GAMES WITH 40+ POINTS IN PATRIOTS HISTORY

| Gm | Year | Game 1                  | Game 2                    | Game 3                 |
|----|------|-------------------------|---------------------------|------------------------|
| 3  | 2014 | 10/26/14 (51-23 v. CHI) | 11/02/14 (43-21 v. DEN)   | 11/16/14 (42-20 @ IND) |
| 3  | 2007 | 10/14/07 (48-27 @ DAL)  | 10/21/07 (49-28 @ MIA)    | 10/28/07 (52-7 v. WAS) |
| 2  | 1962 | 09/21/62 (41-16 v. DEN) | 10/06/62 (43-14 @ NYT)    |                        |
| 2  | 2002 | 09/15/02 (44-7 @ NYJ)   | 09/22/02 (41-38 v. KC)    |                        |
| 2  | 2008 | 12/14/08 (49-26 @ OAK)  | 12/21/08 (47-7 v. ARZ)    |                        |
| 2  | 2010 | 11/25/10 (45-24 @ DET)  | 12/06/10 (45-3 v. NYJ)    |                        |
| 2  | 2012 | 11/18/12 (59-24 v. IND) | 11/22/12 (49-19 @ NYJ)    |                        |
| 2  | 2015 | 09/20/15 (40-32 @ BUF)  | 09/27/15 (51-17 vs. JACK) |                        |

# **SCORING FLURRY**

The Patriots scored three touchdowns in a 57-second span during the final two minutes of the first half against Chicago on Oct. 26, 2014, turning a 17-7 lead into a 38-7 cushion. It was the fastest three-touchdown flurry in the NFL since the Patriots had three touchdowns in 52 seconds against the New York Jets on Nov. 22, 2012. The Patriots are one of three teams to score three touchdowns in under a minute since the 1970 merger, and are the only team to have achieved the feat twice.

#### NFL TEAMS TO SCORE THREE TDS IN LESS THAN ONE MINUTE

| Team        | Opponent  | Date     |
|-------------|-----------|----------|
| New England | Chicago   | 10/26/14 |
| New England | N.Y. Jets | 11/22/12 |
| Seattle     | Minnesota | 09/29/02 |
| Atlanta     | Carolina  | 10/04/98 |

# **COMEBACKS FOR THE AGES**

The Patriots have staged two historic come-from-behind victories over the past several seasons:

Bill Belichick coached the Patriots back from a 25-point deficit to win Super Bowl LI. A comeback of that magnitude is extremely rare. There had been 2,656 games in which a team led by 25 points or more in NFL history, including the postseason. Teams leading by 25 had recorded 2,647 wins, seven losses and two ties, a winning percentage of .997.

New England came back from a 24-point deficit to defeat the Broncos, 34-31, in overtime in a Sunday Night Football matchup on Nov. 24, 2013, marking the largest regular season comeback win in team history, after trailing 24-0 at halftime.

New England's previous best comeback win was from a 23-0 deficit to win, 38-23, vs. Seattle (09/16/84). The Patriots also came back from 22 points down to win at the New York Giants, 23-22 (12/21/96). The Patriots have come from 21 points down to win four times, most recently vs. Buffalo (01/01/12).

The Patriots Football Network (PFN) is the full portfolio of media offerings from the six-time Super Bowl Champion New England Patriots. PFN provides Patriots content produced both in-house and with media partners spanning print, television, radio and the Internet.

# PATRIOTS ALL ACCESS

The Emmy Award-winning "Patriots All-Access" airs weekly throughout the season on WBZ-TV Channel 4 in Boston and regional affiliates throughout New England. "Patriots All-Access" features exclusive behind-the-scenes access and in-depth weekly features on Patriots players and personnel. Hosted by WBZ's Steve Burton, the show features weekly sit-downs with Bill Belichick, including the popular "Belestrator" segment where the coach breaks down upcoming opponents with Scott Zolak. T "Patriots All-Access" airs Fridays from 7-8 p.m. on WBZ-TV and Sunday from 9-10 a.m. on myTV38 in Boston. Check local listings for airtime.

### **PATRIOTS THIS WEEK**

Insider information. Passionate debate. Timely analysis. That's what "Patriots This Week" delivers. The show is hosted by Bob Socci and features former Patriots QB Scott Zolak and Levin Reid for this fast-paced, half-hour of football talk. The show airs on Friday at 8:00 p.m. on TV-38.

#### PATRIOTS.COM

#### **NEWS**

Patriots.com features daily updates and exclusive content offering everything from breaking news to player features and the popular "Unfiltered Mailbaq" postings.

#### **VIDEO**

The Patriots offer video ready for any device with a screen. Live video includes every Bill Belichick and Mac Jones press conference, the Dunkin Pregame Show and the Postgame Show presented by Cyberseason, along with other events such as special episodes of Patriots All Access and the Patriots Hall of Fame induction ceremony. On demand video ranges from daily news updates, special features, player interviews, game highlights and Patriots Cheerleaders. Video offerings also include exclusive content such as postgame locker room celebrations and the "Belichick Breakdown" where Coach gives his unique insight into opponents and plays.

#### **AUDIO**

Live, original radio shows and on demand podcasts produced from the studios at Gillette Stadium are available on Patriots.com, the Patriots app, iTunes, Spotify and other podcast platforms. The line-up includes "Patriots Unfiltered," the team's flagship show featuring the content producers from Patriots.com and "Patriots Playbook" with John Rooke. New for 2022: Find Patriots radio programming on SiriusXM's Patriots channel! Also, Patriots Senior Editor, Paul Perillo and Executive Producer Matt Smith, team up to host "Pats From the Past,", sitting down for extended conversations with former Patriots. Perillo and Smith's combined 40 years of experience with the team makes for great interviews with fan favorites over the decades. Additional audio content includes video conferences and conference calls, player interviews, Training Camp-cast, Patriots Prospect Reports and special live NFL Draft shows. Patriots audio ... anytime, anywhere. Check Patriots.com for in-season and offseason schedules.

#### **PHOTOS**

The Patriots in-house photographers produce the largest selection of Patriots game action and behind-the-scenes photos in the world. Hundreds of player and cheerleader galleries will keep you clicking!

### **PATRIOTS SOCIAL MEDIA**

The Patriots social media accounts bring the fans closer to the team with unmatched behind-the-scenes access. From press releases and roster transactions to action photos and exclusive videos, Patriots social media is a must follow for all Patriots fans. The Patriots are active on multiple platforms, providing on-field statistics and milestones, off-the-field lifestyle content as well as information, news and updates. Follow the team's official accounts: Facebook (NewEnglandPatriots), Twitter (@patriots), Instagram (@patriots), Snapchat ('patriots), YouTube (patriots), TikTok (@patriots) and Pinterest (patriots).

#### **PATRIOTS MONDAY ON WEEK**

WEEI Sports Radio broadcasts Patriots Monday each week, offering fans unique insight and analysis from Bill Belichick and Patriots players. WEEI will broadcast Patriots Monday each Monday, kicking off with The Greg Hill Morning Show at 6 a.m., followed by Andy Gresh and Rich Keefe at 10 a.m. and Lou Merloni, Christian Fauria and Meghan Ottolini from 2 to 6 p.m.

# PATRIOTS FRIDAY ON WEEL

WEEI also broadcasts Patriots Friday each week, offering fans a look ahead at the weekend's game, match ups and rivalries. Various Patriots players will be featured on air. WEEI will broadcast Patriots Fridays each week throughout the season with.

# 98.5 THE SPORTS HUB PATRIOTS RADIO NETWORK





#### FLAGSHIP STATION OF THE NEW ENGLAND PATRIOTS

98.5 The Sports Hub is the Patriots flagship station, broadcasting every Patriots game across its radio network and featuring broadcasting duo Bob Socci and Scott Zolak. Three hours prior to kickoff, during halftime and after the game, Marc Bertrand and Chris Gasper will be serving up all the timely news and notes, while Jim Murray will join Joe Murray for the postgame news, including live sound from the postgame press conferences.

| will join J | oe Murray f | ,       | jame nev | notes, while Jir<br>vs, including liv | ,        |
|-------------|-------------|---------|----------|---------------------------------------|----------|
| FLAGSF      | HP STATIO   | N       |          |                                       |          |
| WBZ-FM      | Boston      | 98.5 FM | NEW !    | HAMPSHIRE                             |          |
|             |             |         | WFNQ     | Nashua                                | 106.3 FI |
| MASSAC      | CHUSETTS    |         | WPKQ     | North Conway                          | 103.7 FI |
| MD7 EM      | Poston      | OO E EM | WSAK     | Hampton                               | 102.1 FM |

| WBZ-FM | Boston           | 98.5 FM     |
|--------|------------------|-------------|
| WAQY   | Springfield      | 102.1 FM    |
| WBEC   | Pittsfield       | 1420 AM     |
| WPKZ   | Fitchburg 1280   | AM/105.3 FM |
| WNAW   | North Adams      | 1230 AM     |
| WBSM   | New Bedford      | 1420 AM     |
| WPVQ   | Greenfield       | 95.3 FM     |
| WSAR   | Fall River       | 1480 AM     |
| WXTK   | Hyannis          | 95.1 FM     |
| WMRC   | Milford 103.1 Fl | M/1490 AM   |
| WTAG   | Worcester 94.9   | FM/580 AM   |

| ~   | <br>0 110 1 111/ 000 7 1111 |
|-----|-----------------------------|
|     |                             |
|     |                             |
|     |                             |
| INE |                             |
|     |                             |

102.9 FM

| WEBB | Augusta      | 98.5 FM  |
|------|--------------|----------|
| WWMJ | Bangor       | 92.9 FM  |
| WOZI | Presque Isle | 101.9 FM |

#### CONNECTICUT

WBLM Portland

MΔ

| WTIC | Hartford     | 1080 AM      |
|------|--------------|--------------|
| WINY | Putnam       | 1350 AM      |
| WGCH | Greenwich149 | 90AM/105 5EN |

| WFNQ | Nashua       |       | 106.3  | ΗM  |
|------|--------------|-------|--------|-----|
| WPKQ | North Conv   | vay   | 103.7  | FM  |
| WSAK | Hampton      |       | 102.1  | FΜ  |
| WSHK | Portsmouth/I | Dover | 105.3  | FM  |
| WNNH | Concord      |       | 99.1   | FM  |
| WLNH | Laconia      |       | 98.3   | FM  |
| WINQ | Keene        |       | 98.7   | FM  |
| WTSV | Claremont    | 94.3  | , 94.5 | FM/ |
|      |              |       | 1230   | ΑM  |
|      |              |       |        |     |

#### **VERMONT**

| WCPV | Burlington   | 101.3 FM   |
|------|--------------|------------|
| WDEV | Waterbury550 | AM/96.1 FM |
| WDVT | Rutland      | 94.5 FM    |
| WINQ | Brattleboro  | 1490 AM    |

#### RHODE ISLAND

| WPRO | Providence | 630, 790 AM |
|------|------------|-------------|
| WPRO | Providence | 99.7 FM     |

#### **NEW YORK**

| WHTK | Rochester | 1280 AN |
|------|-----------|---------|
|      |           |         |



# WINNINGEST MEN'S PRO SPORTS TEAMS SINCE 1994

### PATRIOTS ARE WINNINGEST MEN'S PRO SPORTS FRANCHISE SINCE 1994

Since the 1994 season, the Patriots have won 68.2 percent of their regular season games (311-145), which is the highest winning percentage in men's major American professional sports over that period. Since 1994, there have been 148 franchises that have fielded teams in the five major American sports leagues (NFL, MLB, NBA, NHL and MLS) and completed more than two full seasons of competition. On the women's side the Toronto Six (20-4-1) and the Boston Pride (81-27-9) of the PHF hold the two highest winning percentages of all women's professional sports teams.

#### HIGHEST WINNING PERCENTAGE IN MEN'S MAJOR AMERICAN PROFESSIONAL SPORTS, 1994-PRESENT

(Regular Season - Includes National ey League and Major League Soccer)

| Rk | Records updated through games of<br>Records since 1994 | comple | ted on (<br>W | Octobei<br>L | r <b>24, 20</b> 2<br>T/OTL | PCT.  |
|----|--|--------|---------------|--------------|----------------------------|-------|
| 1  | New England Patriots                                   | NFL    | 311           | 145          | 0                          | 0.682 |
| 2  | San Antonio Spurs                                      | NBA    | 1471          | 760          | 0                          | 0.659 |
| 3  | Green Bay Packers                                      | NFL    | 291           | 163          | 2                          | 0.640 |
| 4  | Pittsburgh Steelers                                    | NFL    | 285           | 168          | 3                          | 0.628 |
| 5  | Vegas Golden Knights                                   | NHL    | 220           | 127          | 32                         | 0.623 |
| 6  | Los Angeles FC   | MLS    | 79            | 43           | 36                         | 0.614 |
| 7  | Detroit Red Wings                                      | NHL    | 1129          | 689          | 296                        | 0.604 |
| 8  | New York Yankees                                       | MLB    | 2659          | 1866         | 0                          | 0.588 |
| 9  | Utah Jazz  | NBA    | 1312          | 925          | 0                          | 0.586 |
| 10 | Boston Bruins  | NHL    | 1087          | 730          | 304                        | 0.584 |
| 11 | Dallas Stars   | NHL    | 1095          | 742          | 282                        | 0.583 |
| 12 | St. Louis Blues  | NHL    | 1094          | 744          | 287                        | 0.582 |
| 13 | Indianapolis Colts                                     | NFL    | 265           | 190          | 1                          | 0.582 |
| 15 | Pittsburgh Penguins                                    | NHL    | 1107          | 761          | 250                        | 0.582 |
| 14 | Colorado Avalanche/Quebec Nordiques                    | NHL    | 1112          | 765          | 257                        | 0.581 |
| 16 | Washington Capitals                                    | NHL    | 1086          | 758          | 270                        | 0.578 |
| 17 | Seattle Sounders FC                                    | MLS    | 211           | 141          | 104                        | 0.577 |
| 18 | Philadelphia Flyers                                    | NHL    | 1041          | 746          | 313                        | 0.570 |
| 19 | Los Angeles Lakers                                     | NBA    | 1269          | 961          | 0                          | 0.569 |
| 22 | New York City FC                                       | MLS    | 117           | 82           | 62                         | 0.567 |
| 20 | Miami Heat   | NBA    | 1270          | 970          | 0                          | 0.567 |
| 25 | Nashville FC   | MLS    | 33            | 21           | 37                         | 0.566 |
| 21 | New Jersey Devils                                      | NHL    | 1052          | 775          | 285                        | 0.566 |
| 24 | Kansas City Chiefs                                     | NFL    | 257           | 199          | 0                          | 0.564 |
| 23 | Denver Broncos   | NFL    | 256           | 200          | 0                          | 0.561 |
| 27 | Baltimore Ravens                                       | NFL    | 237           | 186          | 1                          | 0.560 |
| 26 | Nashville Predators                                    | NHL    | 899           | 683          | 232                        | 0.560 |
| 28 | San Jose Sharks  | NHL    | 1043          | 799          | 278                        | 0.558 |
| 29 | Atlanta Braves   | MLB    | 2523          | 2003         | 0                          | 0.557 |
| 30 | Minnesota Wild   | NHL    | 815           | 628          | 217                        | 0.556 |
| 31 | Oklahoma City/Seattle Thunder                          | NBA    | 1241          | 990          | 0                          | 0.556 |
| 32 | Los Angeles Dodgers                                    | MLB    | 2515          | 2015         | 0                          | 0.555 |
| 36 | Philadelphia Eagles                                    | NFL    | 250           | 202          | 2                          | 0.553 |
| 33 | Houston Rockets  | NBA    | 1233          | 998          | 0                          | 0.553 |
| 35 | Dallas Mavericks                                       | NBA    | 1242          | 1009         | 0                          | 0.552 |
| 37 | Seattle Seahawks                                       | NFL    | 251           | 204          | 1                          | 0.552 |
| 34 | Atlanta United FC                                      | MLS    | 83            | 64           | 46                         | 0.549 |
| 38 | Los Angeles Galaxy                                     | MLS    | 377           | 297          | 180                        | 0.547 |
| 39 | Boston Red Sox   | MLB    | 2473          | 2055         | 0                          | 0.546 |
| 41 | Dallas Cowboys   | NFL    | 249           | 207          | 0                          | 0.546 |
| 42 | New York Rangers                                       | NHL    | 1033          | 847          | 254                        | 0.544 |
| 43 | St. Louis Cardinals                                    | MLB    | 2459          | 2066         | 0                          | 0.543 |
| 44 | Toronto Maple Leafs                                    | NHL    | 1017          | 833          | 271                        | 0.543 |
| 40 | Indiana Pacers   | NBA    | 1216          | 1025         | 0                          | 0.543 |
| 46 | Minnesota Vikings                                      | NFL    | 246           | 207          | 14                         | 0.542 |
| 45 | Vancouver Canucks                                      | NHL    | 994           | 830          | 282                        | 0.539 |
| 47 | Anaheim Ducks  | NHL    | 989           | 828          | 297                        | 0.538 |
| 49 | Portland Trail Blazers                                 | NBA    | 1200          | 1033         | 0                          | 0.537 |
| 40 | M 1 10 "   | NII II | 070           | 004          | 000                        | 0.507 |

NOTES: This analysis uses NFL rules when calculating winning percentage, counting ties as a half-win and a half-loss. For NHL teams, overtime losses (OTL) and ties from 2001-2004 (the NHL abolished ties in 2005-2006 and instituted a shootout system) are counted as ties when calculating winning percentage.

NHL

979

824

830

286

0.537

Montreal Canadiens

Chicago Blackhawks

#### HIGHEST WINNING PERCENTAGE AMONG BOSTON-AREA MAJOR PROFESSIONAL SPORTS TEAMS, 1994-PRESENT

(Rankings listed below are each team's overall ranking among the 148 men's major American pro sports teams that have completed more than two full seasons of competition)

### Records updated through games completed on October 24, 2022

| Rank | Team                   | Lg. | W    | L    | T/OTL | Pct.  |
|------|------------------------|-----|------|------|-------|-------|
| 1    | New England Patriots   | NFL | 311  | 145  | 0     | 0.682 |
| 10   | Boston Bruins          | NHL | 1087 | 730  | 304   | 0.584 |
| 39   | Boston Red Sox         | MLB | 2473 | 2055 | 0     | 0.546 |
| 59   | Boston Celtics         | NBA | 1176 | 1078 | 0     | 0.522 |
| 96   | New England Revolution | MLS | 324  | 344  | 188   | 0.488 |