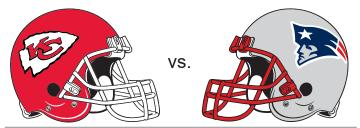




CHIEFS TAKE ON PATRIOTS AT ARROWHEAD STADIUM



The Kansas City Chiefs return to Arrowhead Stadium after back-to-back road wins to face the New England Patriots on Sunday, Oct. 4. Kickoff on CBS is slated for 3:25 p.m. CT. On Monday, the Chiefs defeated the Ravens 34-20 at M&T Bank Stadium. Kansas City's offense racked up a season-high 517 total yards while the defense only allowed Baltimore 228 total yards. QB Patrick Mahomes tallied 385 passing yards, four passing TDs and one rushing TD in the contest.

The Chiefs enter Sunday's game riding a franchise record 12-game win streak (including playoffs). KC's last loss was at the Titans in Week 10 (32-35). For the first time in 50 years, the 2019 Kansas City Chiefs returned to the Super Bowl, defeating the San Francisco 49ers 31-20 in Super Bowl LIV in Miami on Feb. 2, 2020. The Chiefs were crowned AFC Champions after a 35-24 victory over the Tennessee Titans at Arrowhead Stadium, earning the Lamar Hunt Trophy for the first time in franchise history. The Chiefs have hosted the conference title game the last two seasons. KC has qualified for the postseason six out of seven seasons under Head Coach Andy Reid and have won four-consecutive AFC West titles. KC has tallied a 33-10 (.767) mark against AFC West opponents since 2013, including victories in 28 of the last 30 meetings (.933). The Chiefs hold a 49-14 (.778) record against AFC opponents dating back to 2015.

Chiefs Head Coach Andy Reid owns 225 career victories (regular and postseason combined). He ranks sixth on the NFL's all-time wins list. In eight seasons with the club, Reid has tallied 80 regular season wins. NFL/ Super Bowl MVP QB Patrick Mahomes has recorded 10,310 yards, 85 touchdowns and only 18 INTs (+67 TD/INT differential) in his career. In 34 games, he's notched 19 300+ passing yard performances. Mahomes only threw five INTs last season in 484 pass attempts. TE Travis Kelce owns 19 games with 100+ receiving yards and has caught at least one pass in 98 consecutive games. Kelce eclipsed 1,000 receiving yards again last year, becoming the first tight end in NFL history to do so in four-straight seasons. Since entering the league in 2016, WR Tyreek Hill is tied for first among all NFL pass catchers with 55 receptions of 25+ yards. In his seventh NFL season, WR Sammy Watkins has averaged 14.7 yards per catch in his career.

Defensively, the Chiefs are the only team in the NFL to not give up more than 20 points in their first three games this season. KC ranks second in the AFC and sixth in the NFL this season in sacks (10.0). Last year the Chiefs added several new faces, including Defensive Coordinator Steve Spagnuolo, S Tyrann Mathieu and DE Frank Clark. Mathieu recorded four INTs, 12 passes defensed and 2.0 sacks last season and Clark had one interception, 8.0 sacks, three forced fumbles and one fumble recovery. DT Chris Jones led the team with 9.0 sacks. The Chiefs had 45.0 sacks last season, 16 INTs, and 12 forced fumbles. KC forced 23 turnovers in 2019 (16 INTs, seven fumble recoveries). On special teams, K Harrison Butker has made 101 of his 113 career field goal attempts (89.4%) and 146 of 155 PATs (94.2%).

Kansas City Chiefs (3-0) vs. New England Patriots (2-1) Sunday, October 4, 2020 • 3:25 p.m. CT • CBS Arrowhead Stadium • Kansas City, Missouri

| Date | Practice | <u>Coach</u> | Media | Players_ |
|---------------------|-----------------|--------------|---------------|------------|
| Tuesday, Sept. 29 | No Media Av | ailability | | |
| Wednesday, Sept. 30 | 1:20 p.m. | Reid | 11:45 a.m. | 11:45 a.m. |
| Thursday, Oct. 1 | 1:20 p.m. | Assts. | 11:45 a.m. | 11:45 a.m. |
| Friday, Oct. 2 | 11:45 a.m. | Reid | 1:00 p.m. | 1:00 p.m. |
| Saturday, Oct. 3 | No Media Av | ailability | | |
| Sunday, Oct. 4 | KC vs. NE - | Arrowhead | d Stadium - 3 | 3:25 p.m. |

* All times are approximate and subject to change with little or no notice. All availabilities will be held via Zoom.

• Chiefs assistant coaches will be made available to the Kansas City media on Thursday.

| • 1 | | | 7 . 1 | | | 6 I. | <u> </u> | / 1 | 1 - | · • • | 1.0 | 7 1 | / 1 | Ζ. | ι. | | · · · | | |
|-----|-----|--------|--------------|---|---|------|----------|-----|-----|--------|-------|-----|-----|----|----|---|-------|-----|-----|
| • 1 | - 1 | | 41 | | 9 | 4. | 5 | 11 | | | / . 1 | | 71 | | | | | 1.1 | · / |
| | _ | \sim | | _ | - | | _ | | _ | \sim | | - | - | | - | _ | - | - | - |

Chiefs Radio Network

Color: Danan Hughes

Sideline: Josh Klingler

Play-by-Play: Mitch Holthus

Chiefs Pregame & Postgame Show WDAF (106.5 FM) & KCSP (610 AM)

Hosts: Art Hains and Dan Israel

Chiefs Twitter Accounts: @Chiefs

National Radio Broadcast

@KCChiefs Matt @ChiefsPR

WDAF (106.5 FM)

TV Coverage CBS (KCTV5 Local)

Play-by-Play: Jim Nantz Analyst: Tony Romo Sideline: Tracy Wolfson

Tico Sports (Kansas City) Real Country 1030 AM (KCWJ) Spanish Radio Broadcast

Play-by-Play: Enrique Morales Color: Oscar Monterroso Sideline: Hannah Bassham

CHIEFS MEDIA WEBSITE INFORMATION

Sports USA

The Kansas City Chiefs 2020 Media Guide is available on the Chiefs media information website, NFLOMG.com. In 2015, the club introduced an improved interactive online media guide that features an in-game statistics monitoring platform, in addition to the weekly press materials such as transcripts, weekly releases, bios, additional stats and more. The club's guide is updated weekly throughout the season to reflect the most up-to-date information. Media members can also access the Chiefs credential application through the site. To login, the username is **chiefsmedia** and the password is **chiefs**.

DID YOU KNOW?

Last week, after a 385-yard passing performance against the Ravens, Chiefs QB Patrick Mahomes became the fastest player in NFL history to eclipse 10,000 passing yards. It took Mahomes 34 career games to hit the mark, surpassing Pro Football Hall of Famer Kurt Warner who accomplished it in 36 games.

CHIEFS COMMUNICATIONS STAFF CONTACT INFORMATION

Ted Crews Brad Gee Luke Shanno Cydney Ricker Jordan Trgovac Jordan Colquitt Tristan Vitale Vice President of Communications Director of Football Communications Corporate Communications Manager Manager of Football Comm. & Admin. Communications Assistant Communications Seasonal Assistant Communications Seasonal Assistant

| (8 | 16) | 920-4359 | |
|----|-----|----------|--|
| (8 | 16) | 920-4349 | |
| | | 920-4351 | |
| | | 920-4352 | |
| | | 920-4353 | |
| | | 920-4403 | |
| (8 | 16) | 920-4355 | |

tcrews@chiefs.nfl.com bgee@chiefs.nfl.com Ishanno@chiefs.nfl.com cricker@chiefs.nfl.com jtrgovac@chiefs.nfl.com jcolquitt@chiefs.nfl.com tvitale@chiefs.nfl.com



CHIEFS VS. PATRIOTS TEAM COMPARISONS

| ζ ι | Chiefs | Patriots |
|----------------------------|------------|------------|
| Record | | 2-1 |
| Division Standing | 1st (AFCW) | 2nd (AFCE) |
| Turnover Margin (NFL Rank) | +2 (T-9th) | +4 (T-2nd) |

Offense (NFL Rank)

| Net Yards Per Game | 433.3 (5th) | 409.0 (8th) |
|----------------------------|----------------|---------------|
| Yards Per Play | 6.2 (7th) | 6.1 (8th) |
| Points Per Game | 30.3 (T-4th) | 29.0 (T-11th) |
| Possession Average | 31:03 (11th) | 32:43 (6th) |
| Net Rushing Yards Per Game | 141.0 (9th) | 178.0 (1st) |
| Net Passing Yards Per Game | 292.3 (4th) | 231.0 (22nd) |
| Had Intercepted/Yards | 0/0 | |
| Sacks Allowed/Yards | 2/-21 (T-1st) | |
| Fumbles/Lost | 1/1 | 2/1 |
| Third Down Pct. | 58.5% (1st) | 45.5% (11th) |
| Red Zone TD Pct | 70.0% (T-10th) | 60.0% (18th) |
| Giveaways | 1 (T-2nd) | 3 (T-9th) |

Defense (NFL Rank)

| <u> </u> | | |
|----------------------------|----------------|----------------|
| Net Yards Per Game | 355.7 (11th) | 357.7 (T-12th) |
| Yards Per Play | 5.6 (16th) | 6.2 (25th) |
| Points Per Game | 20.0 (6th) | 22.0 (11th) |
| Net Rushing Yards Per Game | 153.0 (27th) | 122.3 (19th) |
| Net Passing Yards Per Game | 202.7 (4th) | 235.3 (11th) |
| Intercepted By/Yards | 2/39 | 4/63 |
| Sacks For/Yards | 10/-53 (6th) | 5/-34 (T-22nd) |
| Opponent Fumbles/Lost | 4/1 | 4/3 |
| Third Down Pct. | 40.6% (13th) | 37.0% (7th) |
| Red Zone TD Pct | 60.0% (T-12th) | 55.6% (9th) |
| Takeaways | 3 (T-18th) | 7 (T-1st) |
| | | |

Special Teams (NFL Rank)

| Punts-Average Yards (Gross) | . 46.1 (17th) | 46.7 (14th) |
|----------------------------------|----------------|--------------|
| Punts-Average Yards (Net) | . 37.4 (29th) | 44.3 (7th) |
| Punt Returns-Average Per | . 11.5 (8th) | 3.7 (26th) |
| Punt Returns-Average Per Allowed | . 12.7 (26th) | 8.5 (17th) |
| Kickoff Returns-Average Per | . 24.5 (11th) | 23.2 (13th) |
| Kickoff Returns-Avg. Per Allowed | . 30.0 (28th) | 24.6 (21st) |
| Field Goals Made/Attempted | . 5/6 (T-17th) | 4/6 (T-28th) |
| | | |

Penalties (NFL Rank)

| Penalties Against/Yards | 18/133 | (T-16th) | 7/92 (1st) |
|----------------------------|--------|----------|----------------|
| Opp. Penalties Against/Yds | 17/122 | (T-19th) | 19/143 (T-9th) |

CHIEFS VS. PATRIOTS IND. COMPARISONS

| Chiefs | Patriots |
|---------------------------------------|--------------------------|
| PASSING | |
| Mahomes | Newton |
| | |
| RUSHING | |
| Edwards-Helaire240 | Michel 173 |
| Mahomes80 | Newton 149 |
| Hill | Burkhead83 |
| Thompson32 | Taylor70 |
| RECEIVIN | G YARDS |
| Kelce | Edelman 259 |
| Hill222 | Harry 145 |
| Watkins155 | Byrd |
| Hardman117 | Burkhead96 |
| POINTS | SCORED |
| Butker23 | Newton |
| Hill | Folk |
| Kelce12 | Burkhead |
| Hardman8 | Four Tied6 |
| | |
| Sneed2 | |
| Sheed2 | Phillips1 |
| | Gilmore1 D. McCourty1 |
| | J. Jackson 1 |
| | |
| SAC | |
| Jones | Rivers 1.5 |
| Clark2.0 | Calhoun |
| Four Tied1.0 | Winovich |
| | Wise0.8 |
| | E TACKLES |
| Hitchens21 | Phillips |
| Mathieu18 | Jones |
| Wilson17 | Bentley |
| Jones12 | Simon 14 |
| KICKOFF RET | |
| Hardman3 (23.3) | Taylor3 (23.0) |
| Watts1 (28.0) | Dugger2 (23.5) |
| PUNT RETU | IRNS (AVG.) |
| Hardman2 (11.5) | Byrd2 (0.0) |
| · · · · · · · · · · · · · · · · · · · | Taylor1 (11.0) |
| | GOALS |
| Butker | Folk4/6 (66.7%) |
| | |
| PUNTS (GRO | |
| Townsend | Bailey |

CHIEFS VS. PATRIOTS SERIES HISTORY

• For the fourth-consecutive season, the Kansas City Chiefs and New England Patriots will meet in a regular season tilt. The matchup between two charter AFL franchises will be the 39th all-time (reg. and postseason) meeting between the two clubs, in a

series that dates back each team's AFL inception in 1960.

• Kansas City holds a 19-16-3 (.540) all-time advantage over the Patriots, including a 19-14-3 (.569) mark in regular season matchups. The Chiefs have an all-time regular season record of 11-3-1 (.767) against the Patriots at home, including a 5-1 (.833) record at Arrowhead Stadium.

• Dating back to 2014, Head Coach Andy Reid's first game against the Patriots while at the helm of the Chiefs, KC has scored an average of 32.8 points in six games (reg. and postseason) against NE, having scored 40 points or more on three occasions.

CHIEFS VS. PATRIOTS SERIES HISTORY (LAST 10 GAMES)

| Date | Result | Of Note |
|--------------|--------------|---|
| 11/22/2004* | L. 19-27 | NE: Brady: 315 pass. yards; Branch: 105 rec. yds., 1 TD. |
| 11/27/2005* | W, 26-16 | KC: Johnson: 119 yards and 1 TD; Tynes: 4 FGs made. |
| 9/7/2008 | L, 10-17 | NE: Moss: 6 catches for 116 yards and 1 rec. TD. |
| 11/21/2011 | L, 3-34 | NE: Gronkowski: 2 receiving TDs; Arrington: 2 INTs. |
| 9/29/2014* | W, 41-14 | KC: Charles: 3 total TDs; Abdullah: 39-yard INT ret. TD. |
| 1/16/2016^ | L, 20-27 | NE: Brady: 302 pass. yds. and 2 TDs; Edelman: 10 rec. |
| 9/7/2017 | W, 42-27 | KC: Smith: 4 passing TDs; Hunt: 246 scrim. yds., 3 TDs. |
| 10/14/2018 | L, 40-43 | KC: Hill: 142 rec. yards and 3 TDs; Hunt: 185 scrim. yds. |
| 1/20/2019*! | L, 31-37 OT | NE: Michel: 113 rushing yards and 2 TDs, GW TD in OT. |
| 12/8/2019 | W, 23-16 | KC: Hardman: 48-yd. TD catch; Kelce: 4-yd. rush. TD |
| *at Arrowhea | ad Stadium 1 | AFC Divisional Playoff Game IAFC Championship Game |



CHIEFS HEAD COACH ANDY REID



Reid is in his 29th NFL season, 22nd as a head coach and eighth with the Chiefs. In his eighth season with the club, he's tallied 80 wins, more victories than any other head coach in franchise history in that timeframe. In 2019, Reid led the Chiefs to their first Super Bowl appearance and victory in 50 years, bringing the Lombardi Trophy back to Kansas City for the first time since 1969. Additionally, the Chiefs 35-24 victory over the Tennessee Titans in the

AFC Championship game brought the Lamar Hunt Trophy to Kansas City for the first time. Under Reid, the Chiefs have made the playoffs six of seven seasons, including a 12-4 record, the number two seed and a bye in 2019.

The Chiefs have played in two-consecutive AFC Championship home games. The club earned four straight AFC West titles (2016-19) for the first time in franchise history. In 2015, the Chiefs won their first playoff game since 1994, defeating the Texans 30-0. The team finished 11-5 after a 1-5 start in 2015. It was the greatest turnaround in a single-season in NFL history. In 2013, Reid led the Chiefs to an 11-5 record marking the greatest singleseason turnaround in franchise history after the team finished 2-14 in 2012.

Prior to joining the Chiefs, Reid led the Eagles to a 130-93-1 (.583) regular season record during his 14 seasons as head coach. He led the Eagles franchise to one Super Bowl appearance. When you include his time as an NFL assistant coach, his teams have made the playoffs 21 times (24-19 record), and he has coached in four Super Bowls, eight NFC Championships and two AFC Championships.

Reid spent seven seasons as an assistant coach with the Green Bay Packers under Head Coach Mike Holmgren. Prior to joining the NFL ranks, Reid's final collegiate stop was the University of Missouri (1989-91). Prior to his stint with the Tigers, Reid spent two years working with the offensive line at the University of Texas - El Paso, and before that, he held the same position with Northern Arizona. In 1983, Reid took the position of offensive coordinator and offensive line coach at San Francisco State (1983-85).

A tackle/guard at Brigham Young University from 1979-81, Reid entered the coaching ranks as a graduate assistant at BYU in 1982.

| NFL Head Coa | ch: 22nd Year | Record w/ KC: | 80-35 (.696) |
|--------------|-------------------|----------------|-----------------|
| NFL Coach Ov | verall: 29th Year | Record w/ PHI: | 130-93-1 (.583) |
| NFL Overall: | 225-142-1 (.613) | Record vs. NE: | 4-4 (.500) |
| Reg. Season: | 210-128-1 (.621) | College: | BYU ('81) |
| Postseason: | 15-14 (.517) | Hometown: | Los Angeles |

ANDY REID'S CAREER PATH

| 1979-82 | BYUTackle/Guard ('79-81) |
|---------|--|
| 1983-85 | Graduate Assistant ('82) San Francisco State Offensive Coordinator/ |
| 1903-05 | Offensive Line |
| 1986 | Northern Arizona Offensive Line |
| 1987-88 | Texas-El PasoOffensive Line |
| 1989-91 | MissouriOffensive Line |
| 1992-98 | Green Bay Packers Tight Ends / Offensive Line ('92-96) |
| | Quarterbacks ('97-98) |
| 1999-12 | Philadelphia Eagles |
| | HC/Exec. V.P. Football Ops ('01-12) |
| 2013-20 | Kansas City Chiefs Head Coach |



ANDY REID'S HARDWARE

97

10

01

16

02

17

18

19



PATRIOTS HEAD COACH BILL BELICHICK



Bill Belichick enters his 46th season as an NFL coach and his 21st season as head coach of the New England Patriots in 2020. Belichick became the Patriots 14th head coach in franchise history on Jan. 7, 2000. In 2019, Belichick led New England to a 12-4 record and thier 11th-consecutive AFC East division title.

In 19 seasons with the Patriots, he has delivered six Super Bowl championships, nine conference titles, 17 division crowns and 31 playoff victories. In 2016, Belichick won his fifth Super Bowl as head coach of the Patriots, surpassing Pittsburgh's Chuck Noll for most Super Bowl wins by a head coach. He entered 2020 with the most wins among all active coaches and is currently third all-time with 302 victories as a head coach. Belichick's recent accomplishments are the latest triumphs in an NFL coaching career that began in 1975, during which he has helped produce eight Super Bowl titles, 12 conference championships and 24 division titles. Belichick's coaching journey includes one other stint as a head coach with the Cleveland Browns, where at 38 he became the NFL's youngest head coach at the time.

Prior to joining the Patriots in 2000, Belichick spent 12 seasons with the New York Giants (1979-90) in multiple roles before becoming the head coach of the Browns. He later joined Bill Parcells for several seasons as the assistant head coach/secondary with New England (1996) and held the York same role with the New Jets (1997-99)


Belichick lettered in football, lacrosse and squash while attending college at Wesleyan University. He was inducted into the Wesleyan University Athletics Hall of Fame as part of its inaugural class in 2008. Belichick was raised in Annapolis, Md., where his father, Steve Belichick, a former fullback for the Detroit Lions, coached for 33 years at the Naval Academy.

| NFL Head Coach: | 26th Year | Record w/ NE: | 239-84 (.740) |
|---------------------|--------------|----------------|----------------|
| NFL Coach Overall: | 46th Year | Record vs. KC: | 9-5 (.643) |
| NFL Overall: 306- | -140 (.686) | College: | Wesleyan ('75) |
| Regular Season: 275 | 5-128 (.682) | Hometown: | Annapolis, Md. |
| Postseason: 3 | 1-12 (.721) | | |

BILL BELICHICK'S CAREER PATH

| 1971-74 | Wesleyan University | Center/Tight End |
|---------|------------------------|--|
| 1975 | Baltimore Colts | Special Assistant |
| 1976-77 | Detroit Lions | Asst. Special Teams ('76) |
| | | Asst. Special Teams/TEs/WRs ('77) |
| 1978 | Denver BroncosAsst. Sp | pecial Teams/Asst. to Defensive Coord. |
| 1979-90 | New York Giants | Special Teams ('79-80) |
| | | Special Teams/Linebackers ('81-82) |
| | | Linebackers ('83-84) |
| | | Defensive Coordinator ('85-88) |
| | | Def. Coordinator/Secondary ('89-90) |
| 1991-95 | Cleveland Browns | Head Coach |
| 1996 | New England Patriots | Asst. Head Coach/Secondary |
| 1997-99 | New York Jets | Asst. Head Coach/Secondary |
| 2000-20 | New England Patriots | Head Coach |
| · | | |





CHIEFS VS. PATRIOTS CONNECTIONS

Professional

• Patriots **QB Cam Newton** and Chiefs **OL Mike Remmers** were teammates on the Carolina Panthers from 2014-16. They both started on offense for the Panthers in Super Bowl 50.

• Patriots **RB Brandon Bolden's** grandfather, Frank Pitts, was a WR for the Chiefs from 1965-70, contributing to the club's Super Bowl IV championship.

• Patriots **DB Justin Bethel** was teammates with Chiefs **FB Anthony Sherman** in 2012 on the Arizona Cardinals, before being joined in the Cardinals secondary by Chiefs **S Tyrann Mathieu** in 2013. The trio of **Mathieu**, **Bethel** and Chiefs **DE Alex Okafor** were all members of Arizona's defense from 2013-16.

• Chiefs WR Sammy Watkins was teammates with Patriots CB Stephon Gilmore on the Buffalo Bills in 2016.

• Chiefs C Austin Reiter and Patriots CB Jason McCourty were teammates on the Cleveland Browns in 2017.

Former Patriots

• Chiefs **WR Coach Greg Lewis** was acquired by the Patriots via trade following the 2008 season and spent the 2009 offseason with the club. Chiefs **QBs Coach/Passing Game Coordinator Mike Kafka** also spent a portion of the 2013 offseason in New England.

• Chiefs Run Game Coordinator/DL Coach Brendan Daly spent five seasons as a member of the Patriots' coaching staff (2014-18), contributing to three Super Bowl-winning campaigns in NE.

• Chiefs Vice President of Sports Medicine and Performance Rick Burkholder first gained NFL experience serving as a summer intern with the New England Patriots training staff in 1986.

Chiefs **DT Mike Pennel** spent the 2019 training camp with the New England Patriots.

College

• Patriots **RB Sony Michel** and **OL Isaiah Wynn** were teammates with Chiefs **WR Mecole Hardman** at Georgia from 2016-17. In the 2017 season, they helped the Bulldogs to a victory in the Rose Bowl and an appearance in the CFP National Championship Game.

• Chiefs **DE Taco Charlton** and Patriots **DL Chase Winovich** were teammates along the defensive line at Michigan from 2015-16. In those two seasons, they helped the Wolverines to a Citrus Bowl victory (2015) and an Orange Bowl appearance (2016). Patriots **OL Mike Onwenu**, Patriots **LB Josh Uche** and Chiefs **DE Mike Danna** were also all teammates at Michigan in 2019.

• Chiefs **Director of Football Operations Mike Borgonzi** and **President Mark Donovan** are both graduates of Brown University (Providence, R.I.) and former members of the Brown Bears football team.

• Chiefs Asst. Director of Player Personnel Ryan Poles (OT) and National Scout Trey Koziol (TE) played for Boston College from 2003-07. Poles later joined BC's staff as a Recruiting Assistant in 2008. Chiefs Football Operations Counsel & Personnel Executive Chris Shea is also a graduate of BC and served as a Recruiting Assistant in 1998.

• Patriots **Offensive Coordinator Josh McDaniels** was a GA at Michigan State in 1999, the same time that Chiefs **LBs Coach Matt House** was enrolled at Michigan State.

Hometown

• Chiefs **Defensive Coordinator Steve Spagnuolo** is a native of Whitinsville, Mass., and a graduate of Springfield (Mass.) College. **Spagnuolo's** coaching career began in 1981 with a GA position at UMass.

• Chiefs **FB** Anthony Sherman is a native of North Attleborough, Mass., and was named the 2006 Massachusetts Gatorade Player of the Year, garnering First-Team All-Massachusetts honors at LB as a senior.

WHAT TO WATCH FOR...

• As a unit, the Kansas City Chiefs will aim to achieve the franchise's fifth -consecutive AFC West Division title in 2020, potentially extending a club record for consecutive division titles since the team's inception in 1960.

• Kansas City will look to start the 2020 regular season 4-0 for the fourthconsecutive year with a victory in Week 4 against the Patriots. By starting this season 4-0, the 2020 Chiefs would extend their franchise record for consecutive seasons with a 4-0 start.

• The Chiefs aim for their 13th-consecutive win (regular and postseason) against the Patriots, extending their streak for the most consecutive wins in franchise history. The Chiefs now have nine-consecutive regular season wins, tied for the second-longest regular season streak in franchise history.

• **QB Patrick Mahomes** needs 15 touchdown passes in his next nine games to become the fastest quarterback in NFL history to reach the milestone of 100 touchdown passes (Dan Marino; 44). In Week 3, **Mahomes** became the fastest quarterback in NFL history to reach the milestone of 10,000 passing yards (34 games).

• **Mahomes** aims for his third-consecutive game with 300+ passing yards. Mahomes owns 19 games with at least 300 passing yards for his career, the second-most in Chiefs history (QB Trent Green; 24).

• **Mahomes** looks for his third game this season with at least three passing touchdowns. In Week 3, he logged his 17th-career game with three or more touchdown passes, moving past QBs Peyton Manning (16) and Dak Prescott (16) for the third-most such games in a player's first four seasons in NFL history.

• With 100 receiving yards in Week 4, **TE Travis Kelce** would tally his 20thcareer game with 100 yards receiving, which would tie Chiefs Hall of Fame WR Otis Taylor for the second-most in club history (TE Tony Gonzalez; 26).

• **Kelce** looks to extend his streak to 99-consecutive games with a reception, the second-longest streak in franchise history and fifth-longest active streak in the NFL.

• With 528 career receptions, **Kelce** needs five more receptions to pass WR Dwayne Bowe (532) for the second-most pass receptions in franchise history.

• WR Tyreek Hill looks for his fourth-consecutive game with a touchdown reception. Hill is only the third player in Chiefs history with at least one receiving touchdown in each of the team's first three games of the season, and the first to do so since TE Willie Frazier in 1972. WR Chris Burford (1962) is the only other player in franchise history to accomplish the feat.

• **Hill** also looks for his third-consecutive game with a touchdown reception of at least 20 yards. Since the start of 2018, **Mahomes** and **Hill** have linked up for 10 touchdowns thrown 20+ yards downfield, the most by any QB-WR duo in that span.

• **FB Anthony Sherman** aims to play in his 116th-consecutive game, the longest active streak among fullbacks or running backs in the NFL. In Week 3, Sherman scored his fifth-career touchdown on a five-yard underhand shovel pass from Mahomes.

• **T Mitchell Schwartz** aims to continue his streak of 131-consecutive games started, which is tied for the second-longest active streak among all offensive players. Only Russell Wilson (131) and Philip Rivers (227) have started as many consecutive games.

• K Harrison Butker has 449 career points, the sixth-most points all-time in Chiefs history. He needs 14 points to pass TE Tony Gonzalez (462) for fifth-most points scored all-time in franchise history.

• **DE Chris Jones** aims for his third game this season with at least 1.5 sacks. **Jones** is tied for the AFC lead with 3.5 sacks in 2020.

• CB L'Jarius Sneed looks for his third interception this season. He is tied for the NFL lead with two interceptions in 2020.



2020 AFC WEST STANDINGS

| <u>Team</u> Kansas City Chiefs | <u>W</u> 3 | <u>L</u> 0 | <u>Pct.</u> 1.000 | <u>PF</u> 91 | <u>PA</u> 60 | <u>Streak</u> Won 3 |
|-----------------------------------|---------------|---------------|----------------------|-----------------|-----------------|------------------------|
| Las Vegas Raiders | 2 | 1 | .667 | 88 | 90 | Lost 1 |
| Los Angeles Chargers | 1 | 2 | .333 | 52 | 57 | Lost 2 |
| Denver Broncos | 0 | 3 | .000 | 45 | 70 | Lost 3 |

CHIEFS 2020 SCHEDULE & RESULTS

| Date | <u>Opponent</u> | Time | <u>Network</u> |
|----------|-------------------------|------------|----------------|
| Sept. 10 | Houston Texans | 7:20 p.m. | W, 34-20 |
| Sept. 20 | at Los Angeles Chargers | 3:25 p.m. | W, 23-20 |
| Sept. 28 | at Baltimore Ravens | 7:15 p.m. | W, 34-20 |
| Oct. 4 | New England Patriots | 3:25 p.m. | CBS |
| Oct. 11 | Las Vegas Raiders* | 12:00 p.m. | CBS |
| Oct. 15 | at Buffalo Bills | 7:20 p.m. | FOX/NFLN |
| Oct. 25 | at Denver Broncos* | 3:25 p.m. | CBS |
| Nov. 1 | New York Jets* | 12:00 p.m. | CBS |
| Nov. 8 | Carolina Panthers* | 12:00 p.m. | FOX |
| Nov. 15 | BYE WEEK | | |
| Nov. 22 | at Las Vegas Raiders* | 7:20 p.m. | NBC |
| Nov. 29 | at Buccaneers* | 3:25 p.m. | CBS |
| Dec. 6 | Denver Broncos* | 7:20 p.m. | NBC |
| Dec. 13 | at Miami Dolphins* | 12:00 p.m. | CBS |
| Dec. 20 | at New Orleans Saints* | 3:25 p.m. | CBS |
| Dec. 27 | Atlanta Falcons* | 12:00 p.m. | FOX |
| Jan. 3 | Los Angeles Chargers* | 12:00 p.m. | CBS |

"Flexible scheduling" will be used in Weeks 11-17. Additionally, in Weeks 5-10, flexible scheduling may be used in no more than two weeks. In Weeks 5-16, the schedule lists the games tentatively set for Sunday Night Football on NBC. Only Sunday afternoon games are eligible to be moved to Sunday night, in which case the tentatively scheduled Sunday night game would be moved to an afternoon start time. A flexible scheduling move would be announced at least 12 days before the game. Flexibility for Saturday games is also a part of the 2020 schedule. For Week 17, the Sunday night game will be announced no later than six days prior to the final Sunday of regular season play. The schedule does not list a Sunday night game in Week 17, but an afternoon game with playoff implications will be moved to that time slot. Flexible scheduling will not be applied to games airing on Thursday or Monday nights.



CHIEFS ALL-TIME VS. AFC WEST OPPONENTS

| OVERALL (REG. SEASON) | | | | | | |
|-----------------------|---------|------|--------------------|--|--|--|
| <u>Team</u> | Record | Pct. | Longest Win Streak | | | |
| Denver | 65-54-0 | .546 | 11 (1964-1969) | | | |
| LA Chargers | 64-55-1 | .538 | 9 (2014-2018) | | | |
| Las Vegas | 65-52-2 | .555 | 9 (2003-2007) | | | |

| AT HOME (REG. SEASON) | | | | | | | |
|-----------------------|---------------|------|--------------------|--|--|--|--|
| <u>Team</u> | Record | Pct. | Longest Win Streak | | | | |
| Denver | 40-19-0 | .678 | 14 (1960-1973) | | | | |
| LA Chargers | 36-24-0 | .600 | 7 (1997-2003) | | | | |
| Las Vegas | 35-24-1 | .592 | 10 (1989-1998) | | | | |

| ON THE ROAD (REG. SEASON) | | | | | | |
|---------------------------|---------|------|-----------------------------|--|--|--|
| <u>Team</u> | Record | Pct. | Longest Win Streak | | | |
| Denver | 25-35-0 | .417 | 5 (2015-Current, 1965-1969) | | | |
| LA Chargers | 28-31-1 | .475 | 7 (2014-Current) | | | |
| Las Vegas | 30-28-1 | .517 | 7 (2003-2009) | | | |

2019 FINAL AFC WEST STANDINGS

| <u>Team</u> z - Kansas City Chiefs | <u>W</u> 12 | <u>L</u> 4 | <u>Pct.</u> .750 | <u>PF</u> 451 | <u>PA</u> 308 | <u>Streak</u> Won 6 |
|---------------------------------------|----------------|---------------|---------------------|------------------|------------------|------------------------|
| Denver Broncos | 7 | 9 | .438 | 282 | 316 | Won 2 |
| Oakland Raiders | 7 | 9 | .438 | 313 | 419 | Lost 1 |
| Los Angeles Chargers | 5 | 11 | .313 | 337 | 345 | Lost 3 |

MAHOMES' SPOT IN NFL RECORD BOOKS

Chiefs QB Patrick Mahomes has already made an impact in league annals through just 34 career games played. After finishing 2018 with 5,097 passing yards and 50 passing TDs, the signal-caller entered the 2019 season and picked up right where he left off. He made history again in 2020 becoming the fastest QB in the NFL to reach 10,000 passing yards.

NFL RECORD

FASTEST TO 9,000 PASSING YARDS AND 75 PASSING TDS:

| <u>Rk.</u> | Name | <u>Years</u> | <u>Games</u> |
|------------|-----------------|--------------|--------------|
| 1. | Patrick Mahomes | 2017-19 | 30 |
| 2. | Dan Marino | 1983-85 | 34 |
| 3 | Kurt Warner | 1998-01 | 35 |

NFL RECORD

MOST CONSECUTIVE 300-YARD GAMES (SINGLE SEASON):

| <u>Rk.</u> 1t. | <u>Name</u> Patrick Mahomes | <u>Year</u> 2018 | <u>Games</u> 8 |
|-------------------|--------------------------------|---------------------|-------------------|
| | Andrew Luck | 2014 | 8 |
| 3t. | Rich Gannon | 2002 | 6 |
| | Kurt Warner | 2000 | 6 |
| | Steve Young | 1998 | 6 |

NFL RECORD

FASTEST TO 10,000 PASSING YARDS:

| | <u>Name</u> Patrick Mahomes | <u>Years</u> 2017-20 | |
|----|--------------------------------|-------------------------|----|
| 2. | Kurt Warner | 1998-01 | 36 |
| 3. | Matthew Stafford | 2009-12 | 37 |

MCCULLOUGH'S AMAZING STORY

Kansas City Chiefs Running Backs Coach Deland McCullough was featured on ESPN's E:60, highlighting his inspirational journey to discovering his birth parents.

The feature, which aired on Sunday, Sept. 2, 2018, documents the life of McCullough, who was adopted at birth, and his search for his biological parents that spanned more than 40 years. That alone makes for a powerful story, but as it turns out, McCullough was already plenty familiar with his biological father – a man he had known since he was a kid, a man that was a mentor and father-figure who goes by the name of Sherman Smith. It's a story that defies the odds as his father was unaware that he had a son, but still served as an instrumental figure throughout McCullough's life.

"If you would have told me to pick who my father was, there's no way I would have picked him because I might have thought I wasn't worthy for him to be my father," McCullough said. "I felt like my blessings came full circle because I'd always wanted to be somebody like him."



THE BEST IN CHIEFS HISTORY

Now in his eighth season as head coach in Kansas City. Andv Reid is the club's third-longest tenured head coach trailing only Pro Football Hall of Fame Coach Hank Stram (15 years) and Marty Schottenheimer (10 years). In his first eight seasons as Head Coach of the Chiefs, Reid has coached the team to a 80-35 record in 115 regular season games. His 69.6 winning percentage is the top mark in franchise history for any coach in his first eight seasons leading the club. Marty Schottenheimer is second on that list, leading his Chiefs teams to a 75-39-1 (65.7%) record in his first eight seasons. In Reid's 115 total games with the Chiefs, he has registered a 42-15 (73.7%) record at home and a 38-20 (65.5%) record on the road.

MOST REGULAR SEASON WINS, FIRST 8 YEARS WITH CHIEFS

| | <u>Name</u> Reid | | | | | | | | | <u>Tot. Rec.</u> 80-35 | <u>Pct.</u> .696 |
|----|---------------------|-------|------|------|-------|------|-------|--------|-----|---------------------------|---------------------|
| 2. | Schottenheimer | 8-7-1 | 11-5 | 10-6 | 10-6 | 11-5 | 9-7 | 13-3 | 3-0 | 75-39-1 | .657 |
| 3. | Stram | 8-6 | 6-8 | 11-3 | 5-7-2 | 7-7 | 7-5-2 | 11-2-1 | 1-2 | 57-39-5 | .589 |
| 4. | Vermeil | 6-10 | 8-8 | 13-3 | 7-9 | 10-6 | | | | 44-36 | .550 |

Amongst active NFL head coaches with their current team, Reid is the sixth-longest tenured coach and his 69.6 regular season win percentage is second only to NE's Bill Belichick (74.0%) amongst head coaches with at least three seasons at the helm.



HE WINS AT HOME AND ON THE ROAD

No matter where his team is playing, home or away, Chiefs Head Coach Andy Reid is consistent. Through 22 seasons and 339 games, Coach Reid has a similar record on the road as he does at home.

| Home Record | Road Record | <u>Total</u> |
|---------------|-----------------|------------------|
| 107-62 (.633) | 103-66-1 (.609) | 210-128-1 (.620) |

KEYS TO SUCCESS

During the 2018 season, Kansas City had 539 successful plays out of 988 overall attempts for a 54.6 percent success rate on offense, which ranked tied for second in the National Football League. The Chiefs continued the trend in 2019, ranking fourth in the AFC for percentage of successful plays.

2019 AFC LEADERS SUCCESSFUL PLAYS

| <u>Rk.</u> | <u>Team</u> | Successful Play Pct. |
|------------|-------------|----------------------|
| 1. | BAL | 54.4% |
| 2. | OAK | 51.9% |
| 3. | HOU | 51.3% |
| 4. | KC | 51.2% |
| 5. | LAC | 49.8% |
| | | |

HIGH EFFICIENCY

The Chiefs offense under Reid has been efficient in producing quality yardage with their time of possession. In 2018, the Kansas City offense led the league with an average of 6.84 yards per play, 1.24 yards greater than the league average. Last season, the Chiefs offense finished ranked second in the NFL (first in the AFC) in yards per play.

2019 NFL LEADERS, YARDS PER PLAY

| <u>Rk.</u> | <u>Team</u> | Off. Yds/Play |
|------------|-------------|---------------|
| 1. | DAL | 6.46 |
| 2. | KC | 6.22 |
| 3. | BAL | 6.13 |
| 4. | TEN | 6.12 |
| 5. | SF | 6.02 |

CHIEFS ASSISTANT COACHES

OFFENSIVE STAFF Eric Bieniemy Offensive Coordinator

Joe Bleymaier Pass Game Analyst/Assistant Quarterbacks

Andy Heck Offensive Line

Mike Kafka Quarterbacks/Pass Game Coordinator

Greg Lewis Wide Receivers

Corey Matthaei Assistant Offensive Line

Deland McCullough Running Backs

> Tom Melvin Tight Ends

Porter Ellett Offensive Quality Control

David Girardi Offensive Quality Control

DEFENSIVE STAFF

Steve Spagnuolo Defensive Coordinator

Matt House Linebackers

Brendan Daly Run Game Coordinator/Defensive Line

Britt Reid Linebackers/Outside Linebackers

Dave Merritt Defensive Backs

Sam Madison Defensive Backs/Cornerbacks

Terry Bradden Defensive Quality Control

Alex Whittingham Defensive Quality Control

Connor Embree **Defensive Assistant**

SPECIAL TEAMS STAFF

Dave Toub Assistant Head Coach/Special Teams Coordinator

Andy Hill Assistant Special Teams

MISCELLANEOUS

Barry Rubin Head Strength and Conditioning

Travis Crittenden Assistant Strength and Conditioning

Ryan Reynolds Assistant Strength and Conditioning/Sport Science

Greg Carbin Assistant Strength and Conditioning

Mike Frazier Statistical Analysis Coordinator


Dan Williams Assistant to the Head Coach

2020 CHIEFS OFFENSIVE RANKINGS

| Category | NFL Rank | Value |
|--|----------|----------------|
| 10-Play Drives | T-4th | 8 drives |
| 1st and Goal Inside 5 Yard Giveaways | T-1st | 0 giveaways |
| 2nd Down Conversion Pct. | 9th | 39.4% |
| 3 and Out Pct. | 5th | 6.9% |
| 3rd Down Conversion Pct. | 1st | 58.5% |
| 3rd and 10+ Conversion Pct. | T-2nd | 37.5% |
| 3rd and >6 Yard Conversion Pct. | T-2nd | 46.2% |
| 3rd and 4-6 Yard Conversion Pct. | 2nd | 68.4% |
| Avg. Margin of Victory | 10th | 10.33 points |
| Avg. Length of Scoring Drives | 5th | 9.06 plays |
| Avg. Yards to Go on 2nd Down | 5th | 7.06 yards |
| Points on 1st Off. Poss. of 2nd Half | T-7th | 7 points |
| Avg. Starting Field Position - Home | 5th | 37.2 yard line |
| Total First Downs | 5th | 80 first downs |
| Fumbles Lost | T-9th | 1 fumble lost |
| Giveaway Points Allowed | T-4th | 3 points |
| Total Giveaways | T-2nd | 1 giveaway |
| Goal-to-Go Drives | T-7th | 7 drives |
| Goal-to-Go Giveaways | T-1st | 0 giveaways |
| Goal-to-Go Touchdown Efficiency | T-10th | 85.7% |
| Inside 30 Passer Rating | 6th | 126.9 rating |
| Inside 30 Touchdown Efficiency | T-5th | 64.3% |
| Pct. of 20+ Yard Kickoff Returns | T-8th | 75.0% |
| Net Passing Yards per Game | 4th | 292.3 yards |
| Offensive Points Scored | 4th | 91 points |
| Offensive Scoring Efficiency | T-2n | 55.2% |
| Opp. Fumble Returns of 20+ Yards | T-1st | 0 returns |
| Opp. Interception Returns of 20+ Yds | T-1st | 0 returns |
| Off. Turnovers | T-2nd | 1 turnover |
| Overall Passer Rating | 5th | 114.3 rating |
| Yards per Game | 5th | 433.3 yards |
| Passing First Downs Made | T-2nd | 53 first downs |
| Plays of 10+ Yards | T-3rd | 53 plays |
| Points on Poss. After Takeaways | T-10th | 15 points |
| Punt Return Avg. | 8th | 11.5 yards |
| Turnover Pct. on Drives of <4 Plays | T-1st | 0.0% |
| Red Zone 3rd Down Conversion Pct. | 4th | 71.4% |
| Red Zone Giveaways | T-1st | 0 giveaways |
| Red Zone Touchdown Efficiency | T-10th | 70.0% |
| Avg. Rushes and Completions | 6th | 56.3 advances |
| Rushing Plays of 10+ Yards | T-8th | 13 rushes |
| Rushing Plays of 20+ Yards | T-6th | 3 rushes |
| Avg. Rushing Yards per Game | 9th | 141.0 yards |
| Total Points Scored | T-4th | 91 points |
| Scoring Differential | 5th | +31 points |
| Points Scored Outside the Red Zone | 2nd | 35 points |
| Offensive Touchdowns | T-4th | 11 touchdowns |
| Drives Starting Inside Opp. 20-Yd Line | T-2nd | 1 drive |
| Successful Play Pct. | 6th | 55.5% |
| Times Sacked | T-1st | 2 sacks |
| Points Per Game | T-4th | 30.3 points |
| Total Points in Last 8 Games | T-4th | 91 points |
| Touchdown Drives | T-4th | 11 drives |
| Turnover Differential | T-9th | +2 |
| Two-Point Conversion Pct. | T-1st | 100.0% |
| Yards per Game | 5th | 433.3 yards |
| - | | |
| Yards per Play | 7th | 6.19 yards |

2020 CHIEFS DEFENSIVE RANKINGS

| Category | NFL Rank | Value |
|---|----------|----------------|
| Opp. Passer Rating in Blitz Situations | 10th | 72.57 rating |
| Opp. Possessions | T-2nd | 29 possessions |
| Fumble Returns of 20+ Yards | T-4th | 0 returns |
| Goal-to-Go Takeaways | T-4th | 0 takeaways |
| Interception Returns of 20+ Yards | T-4th | 1 return |
| Offensive Points Allowed | 3rd | 53 points |
| Opp. Avg. Starting Field Position | 7th | 24.6 yard line |
| Opp. Avg. Starting Field Pos Away | 6th | 25.6 yard line |
| Opp. Avg. Starting Field Pos Home | 6th | 22.3 yard line |
| Opp. Punt Returns of 20+ Yards | T-1st | 0 returns |
| Offensive Touchdowns Allowed | T-4th | 6 touchdowns |
| Opp. Two-Point Conversion Pct. | T-1st | 0.0% |
| Opp. 1st and Goal inside 5 TD Eff. | T-5th | 50.0% |
| Opp. 3rd and >6 Conversion Pct. | T-4th | 15.4% |
| Opp. 4th and >6 Conversion Pct. | 10th | 50.0% |
| Opp. Completions of 20+ Yards | T-9th | 8 completions |
| Opp. Rushing Plays of 50+ Yards | T-1st | 0 rushes |
| Opp. Points Outside the Red Zone | T-1st | 3 points |
| Opp. Avg. First Down Yardage | 8th | 5.14 yards |
| Opp. 1st and Goal Inside the 5 Drives | T-4th | 2 drives |
| Opp. First Downs | T-10th | 65 first downs |
| Opp. Goal to Go Drives | T-10th | 5 drives |
| Opp. Net Passing Yards per Game | 4th | 202.7 yards |
| Opp. Passer Rating on 21+ Air Yd Atts. | 9th | 59.7 rating |
| Opp. Plays of 10+ Yards | 9th | 39 plays |
| Opp. Plays of 20+ Yards | T-5th | 10 plays |
| Opp. Plays of 20+ Yards (past 8 games) | T-5th | 10 plays |
| Opp. Gross Punting Avg. | 10th | 44.6 yards |
| Opp. Points on Drives of <4 Plays | T-1st | 0 points |
| Opp. Red Zone Drives | T-8th | 10 drives |
| Opp. Avg. Rushes and Completions | T-7th | 48.0 advances |
| Total Points Allowed | 6th | 60 points |
| Opp. Touchdown Efficiency | 8th | 34.5% |
| Opp. Touchdown Drives | T-4th | 6 drives |
| Opp. Passer Rating | 6th | 84.6 rating |
| Opp. Passer Rating on 1st Down | 1st | 70.7 rating |
| Passing First Downs Allowed | 4th | 32 first downs |
| Points Allowed on Poss. After Turnovers | | 3 points |
| Points Allowed at End of the Half | T-1st | 0 points |
| Sacks | 6th | 10 sacks |
| Opp. Drives Starting Inside KC 20 | T-1st | 0 drives |
| Opp. Drives Starting Inside KC 50 | T-3rd | 1 drive |
| Total Points Allowed | 6th | 60 points |
| Total Points Allowed (past 8 games) | 6th | 60 points |
| Points Allowed in Two Minute Defense | T-1st | 0 points |



CHIEFS

HEAD COACH ANDY REID NOTES



• Career record of 210-128-1 in the regular season, as well as a 15-14 postseason record. Reid's 225 combined wins rank sixth-most in NFL history and second among active coaches in regular season and postseason wins. He has defeated all 32 NFL teams as a head coach. Reid owns a .621 regular season winning percentage.

• His 80 regular season wins in his first eight seasons with Kansas City are more than any other head coach in franchise history. The Chiefs won four-straight AFC West titles in 2016, 2017, 2018 and 2019 for the first time in franchise history. KC finished with a 12-4 record for the second year in a row, earning the number one seed in the AFC Playoffs in 2018 and the number two seed in 2019. The Chiefs defeated the Colts, 31-13, on Jan. 12, 2019 to advance to the AFC title game in 2018. The Chiefs defeated the Texans, 51-31, on Jan. 12, 2020 to advance and host the AFC title game for the second year in a row for the first time in franchise history. KC defeated the Titans on Jan. 19 to advance to Super Bowl LIV. The Chiefs defeated the 49ers in Super Bowl LIV for Reid's first Super Bowl victory as a head coach and KC's first SB victory in 50 years.

• The Chiefs finished 12-4 in 2016, earning the number two seed and a first-round bye in the playoffs. Reid guided Kansas City to it's first playoff win in 22 years in 2015. The club finished 11-5 after a 1-5 start, the greatest turnaround in a single season in NFL history.

• The 2013 Chiefs, led by Head Coach Andy Reid, orchestrated the greatest single-season turnaround in franchise history after an 11-5 finish. In 2012, the team finished 2-14, a +9 turnaround in his first season with the club. During Reid's 14 seasons in Philadelphia, his teams made the postseason nine times, which ranked third in the NFL behind Indianapolis' 12 and New England's 10.

Including his time as an assistant coach, Reid's teams have now made 21 playoff appearances, as well as four Super Bowl appearances after playing in a combined eight NFC Championships and two AFC Championships. He has four career Super Bowl appearances, won Super Bowl XXXI as an assistant in Green Bay and Super Bowl LIV as a head coach. Reid owns three NFC titles, one AFC title and 13 division titles in his career dating back to his days as an assistant. He mentored Hall of Fame quarterback Brett Favre while with the Packers along with QB Donovan McNabb with the Eagles.

REID VIA THE NFL DRAFT - HIS 1ST ROUND PICKS

Chiefs Head Coach Andy Reid has had 17 first-round selections as a head coach in the NFL. Prior to 2013, Reid's team selected as high as second overall (1999) and as late as 31st overall (2005) in the first round.

| <u>Yr.</u> | <u>No. (Overall)</u> | Selection (School) |
|------------|----------------------|---|
| 1999 | 2 | QB Donovan McNabb (Syracuse) |
| 2000 | 6 | DT Corey Simon (Florida State) |
| 2001 | 25 | WR Freddie Mitchell (UCLA) |
| 2002 | 26 | CB Lito Sheppard (Florida) |
| 2003 | 15 | DE Jerome McDougle (Miami) |
| 2004 | 16 | T Shawn Andrews (Arkansas) |
| 2005 | 31 | DT Mike Patterson (Southern California) |
| 2006 | 14 | DT Brodrick Bunkley (Florida State) |
| 2007 | | No First-Round Selection |
| 2008 | | No First-Round Selection |
| 2009 | 19 | WR Jeremy Maclin (Missouri) |
| 2010 | 13 | DE Brandon Graham (Michigan) |
| 2011 | 21 | G Danny Watkins (Baylor) |
| 2012 | 12 | DT Fletcher Cox (Mississippi State) |
| 2013 (K | C) 1 | T Eric Fisher (Central Michigan) |
| 2014 | 23 | LB Dee Ford (Auburn) |
| 2015 | 18 | CB Marcus Peters (Washington) |
| 2016 | | No First-Round Selection |
| 2017 | 10 | QB Patrick Mahomes (Texas Tech) |
| 2018 | | No First-Round Selection |
| 2019 | | No First-Round Selection |
| 2020 | 32 | RB Clyde Edwards-Helaire (LSU) |
| | RE | D'S COACHING TREE |

Throughout his time in the NFL, Andy Reid has constructed quality coaching staffs to assist him. A number of those assistants have since gone on to coordinator or head coaching responsibilities for other NFL franchises. Below is a list of notable coaches who have come from Andy Reid's Philadelphia or Kansas City staffs.

| Coach | Team | Years | Position/Former Position |
|-----------------|------|--------------|--------------------------|
| John Harbaugh | BAL | 2008-present | Head Coach |
| Doug Pederson | PHI | 2016-present | Head Coach |
| Sean McDermott | BUF | 2017-present | Head Coach |
| Matt Nagy | CHI | 2018-present | Head Coach |
| Ron Rivera | WAS | 2020-present | Head Coach |
| Brad Childress | CHI | 2018-2019 | Former MIN HC |
| Leslie Frazier | BUF | 2018-present | Former MIN HC |
| Steve Spagnuolo | KC | 2019-present | Former STL HC |
| Steve Spagnuolo | KC | | Former STL HC |
| Todd Bowles | TB | | Former NYJ HC |
| Pat Shurmur | DEN | | Former NYG HC |

| ANDY REID'S HEAD COACHING RECORD | | | | | |
|----------------------------------|-------------|-------|------------|-----------|---|
| Year | Reg. Season | Pct. | Postseason | Overall | Result |
| 1999 | 5-11 | .313 | 0-0 | 5-11 | 5th in NFC East |
| 2000 | 11-5 | .688 | 1-1 | 12-6 | 2nd in NFC East; reached divisional playoffs |
| 2001 | 11-5 | .688 | 2-1 | 13-6 | 1st in NFC East; reached NFC Championship Game |
| 2002 | 12-4 | .750 | 1-1 | 13-5 | 1st in NFC East; reached NFC Championship Game |
| 2003 | 12-4 | .750 | 1-1 | 13-5 | 1st in NFC East; reached NFC Championship Game |
| 2004 | 13-3 | .813 | 2-1 | 15-4 | 1st in NFC East; reached Super Bowl XXXIX |
| 2005 | 6-10 | .375 | 0-0 | 6-10 | 4th in NFC East |
| 2006 | 10-6 | .625 | 1-1 | 11-7 | 1st in NFC East; reached divisional playoffs |
| 2007 | 8-8 | .500 | 0-0 | 8-8 | 4th in NFC East |
| 2008 | 9-6-1 | .594 | 2-1 | 11-7-1 | 2nd in NFC East; reached NFC Championship Game |
| 2009 | 11-5 | .688 | 0-1 | 11-6 | 2nd in NFC East; reached wild card round |
| 2010 | 10-6 | .625 | 0-1 | 10-7 | 1st in NFC East; reached wild card round |
| 2011 | 8-8 | .500 | 0-0 | 8-8 | 2nd in NFC East |
| 2012 | 4-12 | .250 | 0-0 | 4-12 | 4th in NFC East |
| 2013 | 11-5 | .688 | 0-1 | 11-6 | 2nd in AFC West; reached wild card round |
| 2014 | 9-7 | .563 | 0-0 | 9-7 | 2nd in AFC West |
| 2015 | 11-5 | .688 | 1-1 | 12-6 | 2nd in AFC West; reached divisional playoffs |
| 2016 | 12-4 | .750 | 0-1 | 12-5 | 1st in AFC West; reached divisional playoffs |
| 2017 | 10-6 | .625 | 0-1 | 10-7 | 1st in AFC West; reached wild card round |
| 2018 | 12-4 | .750 | 1-1 | 13-5 | 1st in AFC West; reached AFC Championship Game |
| 2019 | 12-4 | .750 | 3-0 | 15-4 | 1st in AFC West; Super Bowl LIV Champions |
| <u>2020</u> | 3-0 | 1.000 | 0-0 | 3-0 | TBD |
| TOTALS | 210-128-1 | .621 | 15-14 | 225-142-1 | 15 Playoff Berths, 10 Div. Titles, 1 NFC Title, 1 AFC Title, 1 SB |



REID AS A HEAD COACH VS. THE NFL

Below is Chiefs Head Coach Andy Reid's record against the NFL as a head coach. He is 210-128-1 in the regular season, as well as 15-14 in the postseason. Reid has 225 total career wins as a head coach.

| <u>Opponent</u> | <u>Reg. Season</u> | Postseason | <u>Total</u> |
|--|--------------------|------------|----------------|
| vs. Denver Broncos | 10-6 | 0-0 | 10-6 |
| vs. Kansas City Chiefs | 3-0 | 0-0 | 3-0 |
| vs. Las Vegas Raiders | 13-4 | 0-0 | 13-4 |
| vs. Los Angeles Chargers | 14-4 | 0-0 | 14-4 |
| vs. AFC West | 40-14 | 0-0 | 40-14 |
| vs. Baltimore Ravens | 6-1 | 0-0 | 6-1 |
| | 2-3-1 | 0-0 | 2-3-1 |
| vs. Cincinnati Bengals vs. Cleveland Browns | 2-3-1 7-0 | 0-0 | Z-3-1 7-0 |
| vs. Pittsburgh Steelers | 4-5 | 0-0 | 7-0 4-6 |
| vs. AFC North | 4-5 19-9-1 | 0-1 0-1 | 4-0 19-10-1 |
| VS. AFC NORTH | 19-9-1 | 0-1 | 19-10-1 |
| vs. Houston Texans | 7-2 | 2-0 | 9-2 |
| vs. Indianapolis Colts | 2-5 | 1-1 | 3-6 |
| vs. Jacksonville Jaguars | 5-2 | 0-0 | 5-2 |
| vs. Tennessee Titans | 1-7 | 1-1 | 2-8 |
| vs. AFC South | 15-16 | 4-2 | 19-18 |
| vs. Buffalo Bills | 5-3 | 0-0 | 5-3 |
| vs. Miami Dolphins | 5-1 | 0-0 | 5-1 |
| vs. New England Patriots | 4-4 | 0-3 | 4-7 |
| vs. New York Jets | 5-1 | 0-0 | 5-1 |
| vs. AFC East | 19-9 | 0-3 | 19-12 |
| | | | |
| vs. Dallas Cowboys | 18-12 | 0-1 | 18-13 |
| vs. New York Giants | 16-14 | 2-1 | 18-15 |
| vs. Washington Football Tn | n. 19 - 11 | 0-0 | 19-11 |
| vs. Philadelphia Eagles | 2-0 | 0-0 | 2-0 |
| vs. NFC East | 55-37 | 2-2 | 57-39 |
| vs. Arizona Cardinals | 6-7 | 0-1 | 6-8 |
| vs. San Francisco 49ers | 7-4 | 1-0 | 8-4 |
| vs. Seattle Seahawks | 4-4 | 0-0 | 4-4 |
| vs. Los Angeles Rams | 6-3 | 0-1 | 6-4 |
| vs. NFC West | 23-18 | 1-2 | 24-20 |
| | | | |
| vs. Atlanta Falcons | 7-3 | 2-0 | 9-3 |
| vs. Carolina Panthers | 5-2 | 0-1 | 5-3 |
| vs. Tampa Bay Buccaneers | | 2-1 | 6-5 |
| vs. New Orleans Saints | 4-3 | 0-1 | 4-4 |
| vs. NFC South | 20-12 | 4-3 | 24-15 |
| vs. Chicago Bears | 6-5 | 1-0 | 7-5 |
| vs. Detroit Lions | 5-1 | 0-0 | 5-1 |
| vs. Green Bay Packers | 4-5 | 1-1 | 5-6 |
| vs. Minnesota Vikings | 4-2 | 2-0 | 6-2 |
| vs. NFC North | 19-13 | 4-1 | 23-14 |

MOST OVERALL WINS; ACTIVE NFL HEAD COACHES

Andy Reid is one of five active NFL head coaches with over 140 victories. He has 225 overall wins and is one of four active coaches with 10 or more postseason victories (John Harbaugh has 10).

| <u>Rk,</u> 1. | <u>Coach</u> Bill Belichick. NE/CLE | <u>Reg.</u> 275 | <u>Post</u> 31 | <u>Total</u> 306 |
|------------------|--|--------------------|-------------------|---------------------|
| 2. | Andy Reid, KC/PHI | 210 | 15 | 225 |
| 3. | Pete Carroll, SEA/NYJ/NE | 136 | 11 | 147 |
| 4. | Mike Tomlin, PIT | 136 | 8 | 144 |
| 5. | Sean Payton, NO | 132 | 8 | 140 |

Reid defeated the Tennessee Titans in 2013, giving him wins against all 32 NFL teams. He became only the sixth head coach in NFL history to accomplish that feat. Below is a look at all the coaches who have done it.

| Bill Belichick (NE) | Bill Parcells (Retired) |
|-------------------------|-------------------------|
| Tony Dungy (Retired) | Andy Reid (KC) |
| Mike Shanahan (Retired) | John Fox (Retired) |

HEAD COACHES ALL-TIME WINS CHART

| <u>Rk.</u> | <u>Head Coach</u> | <u>Win Total</u> |
|------------|----------------------|------------------|
| 1. | Don Shula | 347 |
| 2. | George Halas | 324 |
| 3. | Bill Belichick | 306 |
| 4. | Tom Landry | 270 |
| 5. | Curly Lambeau | 229 |
| 6. | Andy Reid | 225 |
| 7. | Chuck Noll | 209 |
| 8. | Marty Schottenheimer | 205 |
| 9. | Dan Reeves | 201 |
| 10. | Chuck Knox | 193 |
| 11. | Bill Parcells | 183 |
| 12. | Tom Coughlin | 182 |
| 13t. | Jeff Fisher | 178 |
| | Mike Shanahan | 178 |
| 15. | Mike Holmgren | 174 |
| 16. | Joe Gibbs | 171 |
| 17. | Paul Brown | 170 |
| 18. | Bud Grant | 168 |
| 19. | Bill Cowher | 161 |
| 20. | Marv Levy | 154 |
| 21. | Steve Owen | 153 |
| 22. | Tony Dungy | 148 |
| 23. | Pete Carroll | 147 |
| 24. | Mike Tomlin | 144 |
| 25. | John Fox | 141 |
| | | |

- Playoffs Included

* Bold Denotes Active NFL Coaches



HEAD COACH ANDY REID'S RECORD WHEN..

Having a 100+ yard rusher: 59-29

- Scoring first: 136-45
- Leading at half: 172-32
- Leading after three quarters: 171-30

• Scoring on opening drive: 101-33

- Winning time of possession: 130-40-1
- Winning turnover battle: 130-31
- Out-rushing opponent: 128-51-1
- Out-passing opponent: 126-57-1
- Out-gaining opponent: 143-47-1 • 40%+ 3rd down conversions: 116-43
- 50%+ 3rd down conversions: 70-19
- 50%+ 51d down conversions. 70
- Not throwing an INT: 121-47
- Having a 300-yard passer: 52-29-1

- Having a 100+ yard receiver: 80-35
- Having two 100+ yard receivers: 10-16
- Having no turnovers: 64-30
- Scoring 20+ points: 183-47
- Scoring 30+ points: 96-16
- Rushing for 150+ yards: 62-26
- Having 20+ first downs: 130-50
- Not allowing a sack: 23-21
- Allowing two or fewer sacks: 140-60-1
- Recording 2+ INTs: 81-27
- Recording 3+ turnovers: 79-21
- Opp. less than 40% on 3rd down: 155-56-1

- Opp. less than 30% on 3rd down: 95-26-1
- Scoring a defensive TD: 51-19
- Recording 3+ sacks: 123-38-1
- Recording 5+ sacks: 48-16-1
- Allowing 17 or fewer points: 137-30-1
- Not allowing a 100-yard rusher: 173-89-1
- Not allowing a 100-yard receiver: 146-87
- Not allowing a 300-yard passer: 187-95-1
- Not allowing a rushing TD: 137-50-1
- Not allowing a passing TD: 61-27
- Not allowing an offensive TD: 35-13
- Having a KR or PR TD: 18-16

CHIEFS GENERAL MANAGER BRETT VEACH



QUICK FACTS ON CHIEFS GM BRETT VEACH

• Brett Veach was named the seventh general manager in Kansas City Chiefs history on July 10, 2017. Veach is in his fourth season as an NFL general manager and his 14th year in the National Football League. Prior to being elevated, he previously served as the Chiefs Co-Director of Player Personnel.

• In hist first three seasons as the GM, Veach helped the team earn a Super Bowl victory in Super Bowl LIV, one AFC Championship and AFC West titles in 2017, 2018 and 2019, as well as the number one seed in the AFC in 2018 and number two seed in 2019. The Chiefs defeated the Colts, 31-13, to advance to the AFC title game in 2018. KC defeated the Texans, 51-31, to advance and host the AFC title game for the second year in a row in 2019. The Chiefs defeated the Titans on Jan. 19, to advance to Super Bowl LIV.

 Veach reports directly to Chiefs Chairman & CEO Clark Hunt, who had this to say upon hiring him; "Brett has a sharp football mind, a tremendous work ethic and a keen eye for finding talent. He's played a critical role in building our football team."

• He is in his eighth season with the Chiefs after originally joining the club in 2013. He was promoted to Co-Director of Player Personnel prior to the 2015 season after serving two seasons as the club's Pro and College Personnel Analyst (2013-14).

• The Mount Carmel, Pennsylvania, native served as a Southeast Regional Scout for the Philadelphia Eagles (2011-12) after originally joining Philadelphia's Player Personnel Department as a Pro and College Scout in 2010. Prior to entering the scouting department, Veach was the Assistant to Head Coach Andy Reid for three seasons in Philadelphia (2007-09).

• Before joining the Eagles, Veach was the Supervisor of Intercollegiate Athletic Events at his alma mater, the University of Delaware (2005-06). He was a four-year letterman as a wide receiver for the Blue Hens, catching 99 passes for 1,470 yards (14.8 avg.). He left Delaware as the school's all-time leader in kickoff return yards with 1,558 yards. He was a standout running back for Mount Carmel High School. Wife - Alison; Children - twin sons, Elijah and Wylan, and a daughter, Ella.

VEACH IN THE NFL DRAFT AS PERSONNEL MAN

Since entering the NFL, Chiefs GM Brett Veach has been a part of personnel staffs that have drafted the below first-round picks.

| <u>Yr. No.</u> | (Overall) | Selection (School) |
|----------------|-----------|-------------------------------------|
| 2007 (PHI) | | No First-Round Selection |
| 2008 | | No First-Round Selection |
| 2009 | 19 | WR Jeremy Maclin (Missouri) |
| 2010 | 13 | DE Brandon Graham (Michigan) |
| 2011 | 21 | G Danny Watkins (Baylor) |
| 2012 | 12 | DT Fletcher Cox (Mississippi State) |
| 2013 (KC) | 1 | T Eric Fisher (Central Michigan) |
| 2014 | 23 | LB Dee Ford (Auburn) |
| 2015 | 18 | CB Marcus Peters (Washington) |
| 2016 | | No First-Round Selection |
| 2017 | 10 | QB Patrick Mahomes (Texas Tech) |
| 2018 | | No First-Round Selection |
| 2019 | | No First-Round Selection |
| 2020 | 32 | RB Clyde Edwards-Helaire (LSU) |

NOTABLE TRANSACTIONS

After being named the new GM of the Chiefs on July 10, 2017, Brett Veach immediately started making moves. In his time as a GM, Veach has made a number of significant moves that have contributed to KC's success.

| Name | Date | How Acquired |
|----------------------|---------|--------------|
| K Harrison Butker | 9/26/17 | FA - 17 |
| WR Sammy Watkins | 3/15/18 | FA - 18 |
| LB Anthony Hitchens | 3/15/18 | FA - 18 |
| CB Charvarius Ward | 8/31/18 | T - 18 (DAL) |
| S Tyrann Mathieu | 3/14/19 | FA - 19 |
| DE Frank Clark | 4/24/19 | T - 19 (SEA) |
| CB Antonio Hamilton | 3/21/20 | FA - 20 |
| T Mike Remmers | 3/21/20 | FA - 20 |
| TE Ricky Seals-Jones | 4/5/20 | FA - 20 |
| TE Ricky Seals-Jones | 4/5/20 | FA - 20 |
| DE Taco Charlton | 5/2/20 | FA - 20 |
| G Kelechi Osemele | 7/27/20 | FA - 20 |



| VEACH'S NFL RECORD | | | | | |
|--------------------|-------------|-------|----------|----------|---|
| Year | Reg. Season | Pct. | Playoffs | Overall | Result |
| 2007 | 8-8 | .500 | 0-0 | 8-8 | 4th in NFC East |
| 2008 | 9-6-1 | .594 | 2-1 | 11-7-1 | 2nd in NFC East; Reached NFC Championship Game |
| 2009 | 11-5 | .688 | 0-1 | 11-6 | 2nd in NFC East; Reached Wild Card Playoffs |
| 2010 | 10-6 | .625 | 0-1 | 10-7 | 1st in NFC East; Reached Wild Card Playoffs |
| 2011 | 8-8 | .500 | 0-0 | 8-8 | 2nd in NFC East |
| 2012 | 4-12 | .250 | 0-0 | 4-12 | 4th in NFC East |
| 2013 | 11-5 | .688 | 0-1 | 11-6 | 2nd in AFC West; Reached Wild Card Playoffs |
| 2014 | 9-7 | .563 | 0-0 | 9-7 | 2nd in AFC West |
| 2015 | 11-5 | .688 | 1-1 | 12-6 | 2nd in AFC West; Reached Divisional Playoffs |
| 2016 | 12-4 | .750 | 0-1 | 12-5 | 1st in AFC West; Reached Divisional Playoffs |
| 2017 | 10-6 | .625 | 0-1 | 10-7 | 1st in AFC West; Reached Wild Card Playoffs |
| 2018 | 12-4 | .750 | 1-1 | 13-5 | 1st in AFC West; Reached AFC Championship Game |
| 2019 | 12-4 | .750 | 3-0 | 15-4 | 1st in AFC West; Super Bowl LIV Champions |
| <u>2020</u> | 3-0 | 1.000 | 0-0 | 3-0 | TBD |
| TOTALS | 130-80-1 | .618 | 7-8 | 137-88-1 | 9 Playoff Appearances, 5 Div. Titles, 1 AFC Title, 1 SB Title |

CHIEFS QUARTERBACK PATRICK MAHOMES



MAHOMES STARTS HOT

Chiefs QB Patrick Mahomes earned the NFL's MVP award in 2018. His 50 TD passes in 2018 tied for the second-best mark in NFL history.

MOST TD PASSES SINGLE SEASON

| <u>Rk.</u> 1. 2t. | <u>Name</u> Peyton Manning Patrick Mahomes | <u>Team</u> DEN KC | <u>TDS</u> 55 50 | <u>Year</u> 2013 2018 |
|-------------------------|---|--------------------------|-------------------------------|------------------------------------|
| | Tom Brady | NE | 50 | 2007 |
| 4. | Peyton Manning | IND | 49 | 2004 |

MAHOMES IN CHIEFS RECORD BOOK

Chiefs QB Patrick Mahomes has already cracked into the Chiefs record books with only 34 games under his belt. Below is a look at different categories where Mahomes cemented his name in Chiefs history.

CHIEFS RECORD FOR MOST TD PASSES IN SINGLE GAME

| Rk. | <u>Name</u> | <u>TDS</u> | <u>Opp.</u> | <u>Date</u> |
|-----|-----------------|------------|-------------|----------------|
| 1t. | Patrick Mahomes | 6 | at PIT | Sept. 16, 2018 |
| | Patrick Mahomes | 6 | at LAR | Nov. 19, 2018 |
| | Len Dawson | 6 | DEN | Nov. 1, 1964 |

CHIEFS RECORD FOR TD PASSES IN A SEASON

CHIEFS RECORD FOR HIGHEST PASSER RATING IN SINGLE GAME

| <u>Rk.</u> | Name | <u>Rtg.</u> | <u>Opp.</u> | Date |
|------------|-----------------|-------------|-------------|----------------|
| 1. | Alex Smith | 158.3 | at OAK | Dec. 15, 2013 |
| 2. | Steve Bono | 156.6 | at SEA | Sept. 3, 1995 |
| 3. | Patrick Mahomes | 154.8 | at PIT | Sept. 16, 2018 |

MAHOMES AMONG 2018-20 PASSING LEADERS

2018-20 PASSING YARDS

| <u>Rk.</u> | Name | <u>Team</u> | <u>Yards</u> |
|------------|-----------------|-------------|--------------|
| 1. | Matt Ryan | ATL | 10,351 |
| 2. | Jared Goff | LAR | 10,189 |
| 3. | Patrick Mahomes | KC | 10,026 |
| 4. | Dak Prescott | DAL | 9,975 |
| 5. | Philip Rivers | LAC/IND | 9,717 |

2018-20 PASSING TOUCHDOWNS

| <u>Rk.</u> | <u>Name</u> | <u>Team</u> | <u>TDs</u> |
|------------|-----------------|-------------|------------|
| 1. | Patrick Mahomes | KC | 85 |
| 2. | Russell Wilson | SEA | 80 |
| 3. | Matt Ryan | ATL | 68 |
| 4. | Drew Brees | NO | 65 |
| 5. | Kirk Cousins | MIN | 61 |

2018-20 TOUCHDOWN-TO-INTERCEPTION DIFFERENTIAL

| <u>Rk.</u> | Name | <u>Team</u> | TDS | INTS | Diff. |
|------------|-----------------|-------------|-----|------|-------|
| 1. | Patrick Mahomes | KC | 85 | 17 | +68 |
| 2. | Russell Wilson | SEA | 80 | 13 | +67 |
| 4. | Drew Brees | NO | 65 | 10 | +55 |
| 3. | Aaron Rodgers | GB | 60 | 6 | +54 |
| 5. | Kirk Cousins | MIN | 61 | 22 | +39 |

2018-20 PASSER RATING

| <u>Rk.</u> | <u>Name</u> | <u>Team</u> | <u>Rating</u> |
|------------|-----------------|-------------|---------------|
| 1. | Drew Brees | NO | 114.9 |
| 2. | Russell Wilson | SEA | 112.0 |
| 3. | Patrick Mahomes | KC | 110.4 |
| 4. | Lamar Jackson | BAL | 105.6 |
| 5. | Ryan Tannehill | MIA/TEN | 105.4 |

2018-20 YARDS PER ATTEMPT (MIN. 10 GP)

| <u>Rk.</u> | <u>Name</u> | <u>Team</u> | <u>Y/A</u> |
|------------|-----------------|-------------|------------|
| 1. | Patrick Mahomes | KC | 8.46 |
| 2. | Nick Mullens | SF | 8.38 |
| 3. | Ryan Tannehill | MIA/TEN | 8.33 |
| 4. | Jimmy Garoppolo | SF | 8.28 |
| 5. | Philip Rivers | LAC/IND | 8.16 |

2018-20 YARDS PER COMPLETION (MIN. 10 GP)

| <u>Rk.</u> 1. | <u>Name</u> Jameis Winston | <u>Team</u> TB/NO | <u>Y/C</u> 12.98 |
|------------------|-------------------------------|----------------------|----------------------------|
| 2. | Nick Mullens | SF | 12.88 |
| 3. | Patrick Mahomes | KC | 12.79 |
| 4. | Jared Goff | LAR | 12.41 |
| 5. | Ryan Tannehill | MIA/TEN | 12.37 |

2018-20 TD PERCENTAGE

| <u>Rk.</u> | <u>Name</u> | <u>Team</u> | <u>TD %</u> |
|------------|-----------------|-------------|-------------|
| 1. | Russell Wilson | SEA | 7.6 |
| 2. | Lamar Jackson | BAL | 7.3 |
| 3. | Patrick Mahomes | KC | 7.2 |
| 4 | Ryan Tannehill | MIA/TEN | 6.8 |
| 5. | Drew Brees | NO | 6.7 |

2018-20 PASS PLAYS OF 25+ YARDS

| <u>Rk.</u> | <u>Name</u> | Team | 25+ Yard Comp. |
|------------|-----------------|---------|----------------|
| 1. | Patrick Mahomes | KC | 90 |
| 2. | Jared Goff | LAR | 85 |
| 3. | Aaron Rodgers | GB | 80 |
| 4t. | Philip Rivers | LAC/IND | 75 |
| | Russell Wilson | SEA | 75 |

2018-20 PASSING FIRST DOWNS

| <u>Rk.</u> | <u>Name</u> | <u>Team</u> | First Downs |
|------------|-----------------|-------------|-------------|
| 1. | Matt Ryan | ATL | 515 |
| 2. | Jared Goff | LAR | 497 |
| 3. | Philip Rivers | LAC/IND | 468 |
| 4. | Dak Prescott | DAL | 467 |
| 5. | Patrick Mahomes | KC | 466 |

2018-20 REDZONE PASSING TDs (ACTIVE)

| <u>Rk.</u> | <u>Name</u> | <u>Team</u> | <u>RZ TDs</u> |
|------------|-----------------|-------------|---------------|
| 1. | Russell Wilson | SEA | 55 |
| 2. | Patrick Mahomes | KC | 52 |
| 3. | Matt Ryan | ATL | 48 |
| 4. | Drew Brees | NO | 45 |
| 5. | Jared Goff | LAR | 44 |

BY THE NUMBERS - PATRICK MAHOMES VS. THE NFL

Chiefs quarterback Patrick Mahomes is in his fourth NFL season and third as the team's full-time signal-caller. Mahomes led the Chiefs to a 12-4 record in 2018 and the top seed in the AFC. Mahomes had 5,097 yards through the air in the 2018 season, the most in a season in franchise history, and his 50 passing touchdowns are tied for the second most all-time in a season in NFL history. In 33 career games played, Mahomes has accumulted 9,925 career passing yards and 81 career passing TDs (Below are regular season totals).

| AFC West | | | | | | | | |
|---|---|--|--|---|--|---|---|--|
| Team | G | Att. | Comp. | Yds. | TD | Int. | Pct. | Rtg. |
| | 5 | 159 | | 1,307 | | 3 | 69.8 | 103.4 |
| Broncos | 5 | | 111 | | 8 | | | |
| Chargers | 5 | 165 | 101 | 1,157 | 10 | 2 | 61.2 | 97.5 |
| Chiefs | 0 | 0 | 0 | 0 | 0 | 0 | 0 | 0 |
| Raiders | 4 | 135 | 82 | 1,194 | 11 | 1 | 60.7 | 113.6 |
| Total | 14 | 459 | 294 | 3,658 | 29 | 6 | 63.9 | 104.8 |
| | | | | | | | | |
| AFC East | | | | | | | | |
| Team | G | Att. | Comp. | Yds. | TD | Int. | Pct. | Rtg. |
| Bills | 0 | 0 | • | 0 | 0 | 0 | 0 | 0 |
| | | | 0 | | | | | |
| Dolphins | 0 | 0 | 0 | 0 | 0 | 0 | 0 | 0 |
| Jets | 0 | 0 | 0 | 0 | 0 | 0 | 0 | 0 |
| Patriots | 2 | 76 | 49 | 635 | 5 | 3 | 64.5 | 96.1 |
| Total | 2 | 76 | 49 | 635 | 5 | 3 | 64.5 | 96.1 |
| | | | | | | | | |
| AFC North | | | | | | | | |
| Team | G | Att. | Comp. | Yds. | TD | Int. | Pct. | Rtg. |
| Bengals | 1 | 39 | 28 | 358 | 4 | 1 | 71.8 | 123.7 |
| | | | | | | | | |
| Browns | 1 | 32 | 23 | 375 | 3 | 1 | 71.9 | 129.0 |
| Ravens | 3 | 132 | 93 | 1,136 | 9 | 1 | 70.5 | 116.2 |
| Steelers | 1 | 28 | 23 | 326 | 6 | 0 | 82.1 | <u> </u> |
| Total | 6 | 231 | 167 | 2,195 | 22 | 3 | 74.1 | 130.9 |
| | | | | | | | | |
| AFC South | | | | | | | | |
| Team | G | Att. | Comp. | Yds. | TD | Int. | Pct. | Rtg. |
| Colts | 1 | 39 | 22 | 321 | 1 | 0 | 56.4 | 91.9 |
| Jaguars | 2 | 71 | 47 | 691 | 3 | 2 | 66.2 | 100.1 |
| | 2 | | | | | | | |
| Texans | 2 | 67 | 43 | 484 | 6 | 1 | 64.2 | 109.3 |
| Titans | 1 | 50 | 36 | 446 | 3 | 0 | 72.0 | 119.3 |
| Total | 5 | 227 | 148 | 1,942 | 13 | 3 | 65.2 | 102.0 |
| | | | | | | | | |
| AFC | G | Att. | Comp. | Yds. | TD | Int. | Pct. | Rtg. |
| Total | 28 | 993 | 658 | 8,430 | 69 | 15 | 66.3 | 109.5 |
| | | | | | | | | |
| NFC East | | | | | | | | |
| INFC East | | | | | | | | |
| | G | Δtt | Comp | Vde | тр | Int | Pct | Rta |
| Team | G | Att. | Comp. | Yds. | TD | Int. | Pct. | Rtg. |
| Team Cowboys | 0 | 0 | 0 | 0 | 0 | 0 | 0 | 0 |
| Team Cowboys Eagles | 0 0 | 0 0 | 0 | 0 0 | 0 0 | 0 0 | 0 0 | 0 0 |
| Team Cowboys Eagles Giants | 0 0 0 | 0 0 0 | 0 0 0 | 0 0 0 | 0 0 0 | 0 0 0 | 0 0 0 | 0 0 0 |
| Team Cowboys Eagles | 0 0 0 0 | 0 0 0 0 | 0 0 0 0 | 0 0 0 0 | 0 0 0 0 | 0 0 0 0 | 0 0 0 0 | 0 0 0 0 |
| Team Cowboys Eagles Giants | 0 0 0 | 0 0 0 | 0 0 0 | 0 0 0 | 0 0 0 | 0 0 0 | 0 0 0 | 0 0 0 |
| Team Cowboys Eagles Giants Washington FB Team | 0 0 0 0 | 0 0 0 0 | 0 0 0 0 | 0 0 0 0 | 0 0 0 0 | 0 0 0 0 | 0 0 0 0 | 0 0 0 0 |
| Team Cowboys Eagles Giants Washington FB Team | 0 0 0 0 | 0 0 0 0 | 0 0 0 0 | 0 0 0 0 | 0 0 0 0 | 0 0 0 0 | 0 0 0 0 | 0 0 0 0 |
| Team Cowboys Eagles Giants <u>Washington FB Team</u> Total | 0 0 0 0 0 | 0 0 0 0 0 | 0 0 0 0 0 | 0 0 0 0 0 | 0 0 0 0 0 | 0 0 0 0 0 | 0 0 0 0 0 | 0 0 0 0 0 |
| Team Cowboys Eagles Giants Washington FB Team Total NFC North Team | 0 0 0 0 G | 0 0 0 0 0 Att. | 0 0 0 0 Comp. | 0 0 0 0 Yds. | 0 0 0 0 TD | 0 0 0 0 0 | 0 0 0 0 Pct. | 0 0 0 0 0 Rtg. |
| Team Cowboys Eagles Giants Washington FB Team Total NFC North Team Bears | 0 0 0 0 6 1 | 0 0 0 0 Att. 33 | 0 0 0 0 0 0 0 0 0 0 0 0 | 0 0 0 0 Yds. 251 | 0 0 0 0 0 TD 2 | 0 0 0 0 Int. 0 | 0 0 0 0 Pct. 69.7 | 0 0 0 0 0 Rtg. 112.1 |
| Team Cowboys Eagles Giants <u>Washington FB Team</u> Total NFC North Team Bears Lions | 0 0 0 0 0 0 0 1 1 | 0 0 0 0 0 Att. 33 42 | 0 0 0 0 0 0 0 0 0 0 0 0 0 0 0 0 0 0 0 | 0 0 0 0 Yds. 251 315 | 0 0 0 0 0 2 0 | 0 0 0 0 0 0 0 0 | 0 0 0 0 Pct. 69.7 57.1 | 0 0 0 0 0 Rtg. 112.1 81.0 |
| Team Cowboys Eagles Giants <u>Washington FB Team</u> Total NFC North Team Bears Lions Packers | 0 0 0 0 6 1 1 1 0 | 0 0 0 0 0 0 0 0 0 0 0 0 | 0 0 0 0 0 0 0 0 0 0 0 0 0 0 0 0 0 0 | 0 0 0 0 Yds. 251 315 0 | 0 0 0 0 0 7 0 2 0 0 0 | 0 0 0 0 0 0 0 0 0 0 | 0 0 0 0 Pct. 69.7 57.1 0 | 0 0 0 0 0 8 112.1 81.0 0 |
| Team Cowboys Eagles Giants <u>Washington FB Team</u> Total NFC North Team Bears Lions Packers Vikings | 0 0 0 0 0 0 0 0 0 0 | 0 0 0 0 0 0 0 0 0 0 0 | 0 0 0 0 0 0 0 0 0 0 0 0 0 | 0 0 0 0 0 7ds. 251 315 0 0 | 0 0 0 0 0 0 2 0 0 0 0 | 0 0 0 0 0 0 0 0 0 0 0 | 0 0 0 0 Pct. 69.7 57.1 0 0 | 0 0 0 0 0 0 0 0 0 0 0 0 |
| Team Cowboys Eagles Giants <u>Washington FB Team</u> Total NFC North Team Bears Lions Packers | 0 0 0 0 6 1 1 1 0 | 0 0 0 0 0 0 0 0 0 0 0 0 | 0 0 0 0 0 0 0 0 0 0 0 0 0 0 0 0 0 0 | 0 0 0 0 Yds. 251 315 0 | 0 0 0 0 0 7 0 2 0 0 0 | 0 0 0 0 0 0 0 0 0 0 | 0 0 0 0 Pct. 69.7 57.1 0 | 0 0 0 0 0 8 112.1 81.0 0 |
| Team Cowboys Eagles Giants Washington FB Team Total NFC North Team Bears Lions Packers Vikings Total | 0 0 0 0 0 0 0 0 0 0 | 0 0 0 0 0 0 0 0 0 0 0 | 0 0 0 0 0 0 0 0 0 0 0 0 0 | 0 0 0 0 0 7ds. 251 315 0 0 | 0 0 0 0 0 0 2 0 0 0 0 | 0 0 0 0 0 0 0 0 0 0 0 | 0 0 0 0 Pct. 69.7 57.1 0 0 | 0 0 0 0 0 0 0 0 0 0 0 0 |
| Team Cowboys Eagles Giants Washington FB Team Total NFC North Team Bears Lions Packers Vikings Total NFC South | 0 0 0 0 1 1 1 0 0 2 | 0 0 0 0 0 0 0 0 75 | 0 0 0 0 0 0 0 0 23 24 0 0 0 47 | 0 0 0 0 7 4 5 5 6 6 | 0 0 0 0 2 0 0 0 2 | 0 0 0 0 0 0 0 0 0 0 | 0 0 0 0 0 0 0 0 0 57.1 0 0 62.6 | 0 0 0 0 0 0 0 0 0 94.64 |
| Team Cowboys Eagles Giants Washington FB Team Total NFC North Team Bears Lions Packers Vikings Total | 0 0 0 0 0 0 0 0 0 0 | 0 0 0 0 0 0 0 0 0 0 0 | 0 0 0 0 0 0 0 0 0 0 0 0 0 | 0 0 0 0 0 7ds. 251 315 0 0 | 0 0 0 0 0 0 2 0 0 0 0 | 0 0 0 0 0 0 0 0 0 0 0 | 0 0 0 0 Pct. 69.7 57.1 0 0 | 0 0 0 0 0 0 0 0 0 0 0 0 |
| Team Cowboys Eagles Giants Washington FB Team Total NFC North Team Bears Lions Packers Vikings Total NFC South | 0 0 0 0 1 1 1 0 0 2 | 0 0 0 0 0 0 0 0 75 | 0 0 0 0 0 0 0 0 23 24 0 0 0 47 | 0 0 0 0 0 2 566 | 0 0 0 0 2 0 0 0 2 | 0 0 0 0 0 0 0 0 0 0 | 0 0 0 0 0 0 0 0 0 57.1 0 0 62.6 | 0 0 0 0 0 0 0 0 0 94.64 |
| Team Cowboys Eagles Giants Washington FB Team Total NFC North Team Bears Lions Packers Vikings Total NFC South Team | 0 0 0 0 1 1 1 0 0 2 6 | 0 0 0 0 0 0 4tt. 33 42 0 0 0 75 75 4tt. 0 | 0 0 0 0 0 0 0 0 0 23 24 0 0 0 47 Comp. 23 24 0 0 0 47 | 0 0 0 0 7 4 5 1 5 1 5 6 6 5 6 6 7 4 5. | 0 0 0 0 0 2 0 2 7 D | 0 0 0 0 0 0 0 0 0 0 0 0 0 | 0 0 0 0 0 0 0 0 0 57.1 0 0 62.6 Pct. | 0 0 0 0 0 0 0 0 94.64 Rtg. |
| Team Cowboys Eagles Giants Washington FB Team Total NFC North Team Bears Lions Packers Vikings Total NFC South Team Buccaneers Falcons | 0 0 0 0 0 0 0 2 0 0 0 0 0 0 | 0 0 0 0 0 0 Att. 33 42 0 0 0 75 75 Att. 0 0 | 0 0 0 0 0 0 0 0 0 23 24 0 0 0 47 Comp. 23 24 0 0 0 0 0 | 0 0 0 0 7ds. 251 315 0 0 566 Yds. 0 0 | 0 0 0 0 2 0 0 0 2 TD 2 TD 0 0 0 0 0 | 0 0 0 0 0 0 0 0 0 0 0 0 0 0 0 0 | 0 0 0 0 Pct. 69.7 57.1 0 0 62.6 Pct. 0 0 | 0 0 0 0 0 0 0 0 0 94.64 Rtg. 0 0 0 |
| Team Cowboys Eagles Giants Washington FB Team Total NFC North Team Bears Lions Packers Vikings Total NFC South Team Buccaneers Falcons Panthers | 0 0 0 0 0 0 0 1 1 1 0 0 2 2 6 0 0 0 0 0 | 0 0 0 0 0 0 0 75 Att. 0 0 0 75 | 0 0 0 0 0 0 0 0 0 23 24 0 0 0 47 Comp. 23 24 0 0 0 47 | 0 0 0 0 7ds. 251 315 0 0 566 7ds. 0 0 0 | 0 0 0 0 1 1 2 0 0 0 0 2 1 1 1 1 1 1 1 1 1 1 | 0 0 0 0 0 0 0 0 0 0 0 0 0 0 0 0 0 0 0 | 0 0 0 0 Pct. 69.7 57.1 0 0 62.6 Pct. 0 0 0 | 0 0 0 0 0 0 0 0 0 0 94.64 Rtg. 0 0 0 0 |
| Team Cowboys Eagles Giants Washington FB Team Total NFC North Team Bears Lions Packers Vikings Total NFC South Team Buccaneers Falcons Panthers Saints | 0 0 0 0 0 0 1 1 1 0 0 2 2 6 0 0 0 0 0 0 0 | 0 0 0 0 0 0 0 0 75 75 Att. 0 0 0 0 0 0 0 0 0 0 0 0 | 0 0 0 0 0 0 0 23 24 0 0 47 Comp. 0 47 Comp. 0 0 0 0 0 0 0 0 | 0 0 0 0 Vds. 251 315 0 0 566 Yds. 0 0 0 0 0 0 0 | 0 0 0 0 1 1 2 0 0 0 0 2 1 1 1 1 1 1 1 1 1 1 | 0 0 0 0 0 0 0 0 0 0 0 0 0 0 0 0 0 0 0 | 0 0 0 0 Pct. 69.7 57.1 0 0 62.6 Pct. 0 0 0 0 | 0 0 0 0 0 0 0 0 0 0 94.64 Rtg. 0 0 0 0 0 0 |
| Team Cowboys Eagles Giants Washington FB Team Total NFC North Team Bears Lions Packers Vikings Total NFC South Team Buccaneers Falcons Panthers | 0 0 0 0 0 0 0 1 1 1 0 0 2 2 6 0 0 0 0 0 | 0 0 0 0 0 0 0 75 Att. 0 0 0 75 | 0 0 0 0 0 0 0 0 0 23 24 0 0 0 47 Comp. 23 24 0 0 0 47 | 0 0 0 0 7ds. 251 315 0 0 566 7ds. 0 0 0 | 0 0 0 0 1 1 2 0 0 0 0 2 1 1 1 1 1 1 1 1 1 1 | 0 0 0 0 0 0 0 0 0 0 0 0 0 0 0 0 0 0 0 | 0 0 0 0 Pct. 69.7 57.1 0 0 62.6 Pct. 0 0 0 | 0 0 0 0 0 0 0 0 0 0 94.64 Rtg. 0 0 0 0 |
| Team Cowboys Eagles Giants Washington FB Team Total NFC North Team Bears Lions Packers Vikings Total NFC South Team Buccaneers Falcons Panthers Saints Total | 0 0 0 0 0 0 1 1 1 0 0 2 2 6 0 0 0 0 0 0 0 | 0 0 0 0 0 0 0 0 75 75 Att. 0 0 0 0 0 0 0 0 0 0 0 0 | 0 0 0 0 0 0 0 23 24 0 0 47 Comp. 0 47 Comp. 0 0 0 0 0 0 0 0 | 0 0 0 0 Vds. 251 315 0 0 566 Yds. 0 0 0 0 0 0 0 | 0 0 0 0 1 1 2 0 0 0 0 2 1 1 1 1 1 1 1 1 1 1 | 0 0 0 0 0 0 0 0 0 0 0 0 0 0 0 0 0 0 0 | 0 0 0 0 Pct. 69.7 57.1 0 0 62.6 Pct. 0 0 0 0 | 0 0 0 0 0 0 0 0 0 0 94.64 Rtg. 0 0 0 0 0 0 |
| Team Cowboys Eagles Giants Washington FB Team Total NFC North Team Bears Lions Packers Vikings Total NFC South Team Buccaneers Falcons Panthers Saints Total NFC West | 0 0 0 0 1 1 1 0 0 2 2 6 0 0 0 0 0 0 0 0 | 0 0 0 0 0 0 0 0 75 75 Att. 0 0 0 0 0 0 0 0 0 0 0 | 0 0 0 0 0 0 0 23 24 0 0 47 Comp. 0 47 Comp. 0 0 0 0 0 0 0 0 | 0 0 0 0 1 1 1 1 5 6 6 5 6 6 1 1 1 1 1 1 1 1 1 1 | 0 0 0 0 2 0 2 2 TD 0 0 0 0 0 0 0 0 0 0 0 0 0 0 0 0 0 0 | 0 0 0 0 0 0 0 0 0 0 0 0 0 0 0 0 0 0 0 | 0 0 0 0 0 0 0 0 62.6 Pct. 0 0 0 0 0 0 0 0 | 0 0 0 0 0 0 0 0 0 94.64 Rtg. 0 0 0 0 0 0 0 0 0 0 |
| Team Cowboys Eagles Giants Washington FB Team Total NFC North Team Bears Lions Packers Vikings Total NFC South Team Buccaneers Falcons Panthers Saints Total NFC West Team | 0 0 0 0 1 1 1 0 0 2 2 6 0 0 0 0 0 0 0 0 0 0 0 0 0 0 0 | 0 0 0 0 0 0 0 0 75 75 75 75 75 75 75 75 75 0 0 0 0 | 0 0 0 0 0 23 24 0 0 47 Comp. 0 0 47 Comp. 0 0 0 0 0 0 0 0 0 | 0 0 0 0 7 7 7 7 7 7 7 7 7 7 | 0 0 0 0 2 0 0 0 2 7 0 0 0 0 0 0 0 0 0 0 | 0 0 0 0 0 0 0 0 0 0 0 0 0 0 0 0 0 0 0 | 0 0 0 0 0 0 0 0 62.6 62.6 Pct. 0 0 0 0 0 0 0 0 0 0 | 0 0 0 0 0 0 0 0 94.64 Rtg. 0 0 94.64 Rtg. 0 0 0 0 0 0 0 0 0 0 |
| Team Cowboys Eagles Giants Washington FB Team Total NFC North Team Bears Lions Packers Vikings Total NFC South Team Buccaneers Falcons Panthers Saints Total NFC West Team 49ers | 0 0 0 0 0 0 1 1 1 0 0 2 2 6 0 0 0 0 0 0 0 0 0 0 0 0 0 0 0 | 0 0 0 0 0 0 0 0 75 75 75 75 75 75 75 75 75 75 75 75 75 | 0 0 0 0 0 0 0 0 0 47 Comp. 0 0 0 0 0 0 0 0 0 0 0 0 0 0 0 0 0 0 0 | 0 0 0 0 7 7 7 7 7 7 7 7 7 7 | 0 0 0 0 2 0 0 0 2 7 0 0 0 0 0 0 0 0 0 0 | 0 0 0 0 0 0 0 0 0 0 0 0 0 0 0 0 0 0 0 | 0 0 0 0 0 0 0 0 62.6 6 7 57.1 0 0 62.6 7 62.6 0 0 0 0 0 0 0 0 0 0 | 0 0 0 0 0 0 0 0 0 94.64 Rtg. 0 0 0 0 0 0 0 0 0 0 0 0 0 0 0 0 0 0 0 |
| Team Cowboys Eagles Giants Washington FB Team Total NFC North Team Bears Lions Packers Vikings Total NFC South Team Buccaneers Falcons Panthers Saints Total NFC West Team | 0 0 0 0 1 1 1 0 0 2 2 6 0 0 0 0 0 0 0 0 0 0 0 0 0 0 0 | 0 0 0 0 0 0 0 0 75 75 75 75 75 75 75 75 75 0 0 0 0 | 0 0 0 0 0 0 0 0 0 47 47 47 Comp. 0 0 0 0 0 0 0 0 0 0 0 0 0 0 0 0 0 0 0 | 0 0 0 0 7 7 7 7 7 7 7 7 7 7 | 0 0 0 0 2 0 0 0 2 7 7 0 0 0 0 0 0 0 0 0 | 0 0 0 0 0 0 0 0 0 0 0 0 0 0 0 0 0 0 0 | 0 0 0 0 0 0 0 0 62.6 62.6 Pct. 0 0 0 0 0 0 0 0 0 0 | 0 0 0 0 0 0 0 0 94.64 Rtg. 0 0 94.64 Rtg. 0 0 0 0 0 0 0 0 0 0 |
| Team Cowboys Eagles Giants Washington FB Team Total NFC North Team Bears Lions Packers Vikings Total NFC South Team Buccaneers Falcons Panthers Saints Total NFC West Team 49ers | 0 0 0 0 0 0 1 1 1 0 0 2 2 6 0 0 0 0 0 0 0 0 0 0 0 0 0 0 0 | 0 0 0 0 0 0 0 0 75 75 75 75 75 75 75 75 75 75 75 75 75 | 0 0 0 0 0 0 0 0 0 47 Comp. 0 0 0 0 0 0 0 0 0 0 0 0 0 0 0 0 0 0 0 | 0 0 0 0 7 7 7 7 7 7 7 7 7 7 | 0 0 0 0 2 0 0 0 2 7 0 0 0 0 0 0 0 0 0 0 | 0 0 0 0 0 0 0 0 0 0 0 0 0 0 0 0 0 0 0 | 0 0 0 0 0 0 0 0 62.6 6 7 57.1 0 0 62.6 7 62.6 0 0 0 0 0 0 0 0 0 0 | 0 0 0 0 0 0 0 0 0 94.64 Rtg. 0 0 0 0 0 0 0 0 0 0 0 0 0 0 0 0 0 0 0 |
| Team Cowboys Eagles Giants Washington FB Team Total NFC North Team Bears Lions Packers Vikings Total NFC South Team Buccaneers Falcons Panthers Saints Total NFC West Team 49ers Cardinals Rams | 0 0 0 0 0 0 2 2 6 0 0 0 0 0 0 0 0 0 0 0 | 0 0 0 0 0 0 0 0 75 75 75 75 75 75 75 75 75 75 75 75 75 | 0 0 0 0 0 0 0 0 0 47 Comp. 0 0 0 0 0 0 0 0 0 0 0 0 0 0 0 0 0 0 0 | 0 0 0 0 7 7 7 7 7 7 7 7 7 7 | 0 0 0 0 2 0 0 0 2 TD 0 0 0 0 0 0 0 0 0 0 0 0 0 0 0 0 0 0 0 | 0 0 0 0 0 0 0 0 0 0 0 0 0 0 0 0 0 0 0 | 0 0 0 0 0 0 0 0 62.6 62.6 62.6 0 0 0 0 0 0 0 0 0 0 0 0 0 0 0 0 0 0 0 | 0 0 0 0 0 0 0 0 0 0 0 0 0 0 0 0 0 0 0 |
| Team Cowboys Eagles Giants Washington FB Team Total NFC North Team Bears Lions Packers Vikings Total NFC South Team Buccaneers Falcons Panthers Saints Total NFC West Team 49ers Cardinals Rams Seahawks | 0 0 0 0 1 1 1 0 0 2 2 6 0 0 0 0 0 0 0 0 0 0 0 0 0 0 0 | 0 0 0 0 0 0 0 7 5 75 75 75 75 75 75 75 75 75 75 75 75 | 0 0 0 0 0 0 0 0 0 47 Comp. 0 0 47 Comp. 0 0 0 0 0 0 0 0 0 0 0 0 0 0 0 0 0 0 0 | 0 0 0 0 0 7ds. 251 315 0 0 566 7ds. 0 0 0 0 0 0 0 0 0 0 0 0 0 | 0 0 0 0 2 0 0 0 2 7 7 0 0 0 0 0 0 0 0 0 | 0 0 0 0 0 0 0 0 0 0 0 0 0 0 0 0 0 0 0 | 0 0 0 0 0 0 0 0 62.6 62.6 62.6 0 0 0 0 0 0 0 0 0 0 0 0 0 0 0 0 0 0 0 | 0 0 0 0 0 0 0 0 0 0 0 0 0 0 0 0 0 0 0 |
| Team Cowboys Eagles Giants Washington FB Team Total NFC North Team Bears Lions Packers Vikings Total NFC South Team Buccaneers Falcons Panthers Saints Total NFC West Team 49ers Cardinals Rams | 0 0 0 0 0 0 2 2 6 0 0 0 0 0 0 0 0 0 0 0 | 0 0 0 0 0 0 0 0 75 75 75 75 75 75 75 75 75 75 75 75 75 | 0 0 0 0 0 0 0 0 0 47 Comp. 0 0 0 0 0 0 0 0 0 0 0 0 0 0 0 0 0 0 0 | 0 0 0 0 7 7 7 7 7 7 7 7 7 7 | 0 0 0 0 2 0 0 0 2 TD 0 0 0 0 0 0 0 0 0 0 0 0 0 0 0 0 0 0 0 | 0 0 0 0 0 0 0 0 0 0 0 0 0 0 0 0 0 0 0 | 0 0 0 0 0 0 0 0 62.6 62.6 62.6 0 0 0 0 0 0 0 0 0 0 0 0 0 0 0 0 0 0 0 | 0 0 0 0 0 0 0 0 0 0 0 0 0 0 0 0 0 0 0 |
| Team Cowboys Eagles Giants Washington FB Team Total NFC North Team Bears Lions Packers Vikings Total NFC South Team Buccaneers Falcons Panthers Saints Total NFC West Team 49ers Cardinals Rams Seahawks Total | 0 0 0 0 1 1 1 0 0 2 2 6 0 0 0 0 0 0 0 0 0 0 0 0 0 0 0 | 0 0 0 0 0 0 0 0 75 75 75 75 75 75 75 75 75 75 75 75 75 | 0 0 0 0 0 0 0 0 0 47 Comp. 0 0 0 0 0 0 0 0 0 0 0 0 0 0 0 0 0 0 0 | 0 0 0 0 0 1 1 1 1 1 1 1 1 1 1 | 0 0 0 0 2 0 0 0 2 7 7 0 0 0 0 0 0 0 0 0 | 0 0 0 0 0 0 0 0 0 0 0 0 0 0 0 0 0 0 0 | 0 0 0 0 0 0 0 0 62.6 62.6 62.6 0 0 0 0 0 0 0 0 0 0 0 0 0 0 0 0 0 0 0 | 0 0 0 0 0 0 0 0 0 94.64 Rtg. 0 0 0 0 0 0 0 0 0 0 0 0 0 0 0 0 0 0 0 |
| Team Cowboys Eagles Giants Washington FB Team Total NFC North Team Bears Lions Packers Vikings Total NFC South Team Buccaneers Falcons Panthers Saints Total NFC West Team 49ers Cardinals Rams Seahawks Total NFC | 0 0 0 0 0 0 2 2 6 0 0 0 0 0 0 0 0 0 0 0 | 0 0 0 0 0 0 0 0 75 75 75 75 75 75 75 75 75 75 75 75 75 | 0 0 0 0 0 0 0 0 23 24 0 0 47 47 Comp. 0 0 0 0 0 0 0 0 0 0 0 0 0 0 0 0 0 0 0 | 0 0 0 0 0 1 Yds. 251 315 0 0 566 Yds. 0 0 0 0 0 0 0 0 1 Yds. 314 249 478 273 1,314 | 0 0 0 0 0 2 0 0 0 2 2 7 0 0 0 0 0 0 0 0 | 0 0 0 0 0 0 0 0 0 0 0 0 0 0 0 0 0 0 0 | 0 0 0 0 0 0 0 0 62.6 62.6 62.6 Pct. 0 0 0 0 0 0 0 0 0 0 0 0 0 0 0 0 0 0 0 | 0 0 0 0 0 0 0 0 0 94.64 Rtg. 0 0 0 0 0 0 0 0 0 0 0 0 0 0 0 0 0 0 0 |
| Team Cowboys Eagles Giants Washington FB Team Total NFC North Team Bears Lions Packers Vikings Total NFC South Team Buccaneers Falcons Panthers Saints Total NFC West Team 49ers Cardinals Rams Seahawks Total | 0 0 0 0 1 1 1 0 0 2 2 6 0 0 0 0 0 0 0 0 0 0 0 0 0 0 0 | 0 0 0 0 0 0 0 0 75 75 75 75 75 75 75 75 75 75 75 75 75 | 0 0 0 0 0 0 0 0 0 47 Comp. 0 0 0 0 0 0 0 0 0 0 0 0 0 0 0 0 0 0 0 | 0 0 0 0 0 1 1 1 1 1 1 1 1 1 1 | 0 0 0 0 2 0 0 0 2 7 7 0 0 0 0 0 0 0 0 0 | 0 0 0 0 0 0 0 0 0 0 0 0 0 0 0 0 0 0 0 | 0 0 0 0 0 0 0 0 62.6 62.6 62.6 0 0 0 0 0 0 0 0 0 0 0 0 0 0 0 0 0 0 0 | 0 0 0 0 0 0 0 0 0 94.64 Rtg. 0 0 0 0 0 0 0 0 0 0 0 0 0 0 0 0 0 0 0 |

QUARTERBACK PATRICK MAHOMES - NFL MVP SEASON (2018)

In his first season as the team's starting QB, Patrick Mahomes left his mark in both NFL and Chiefs record books each week. Below is a list of milestones he reached throughout the 2018 season.

Week 1 at Los Angeles Chargers (W, 38-28)

- 15 of 27 (55.5%) for 256 yards, 4 TD, 127.5 QB rating
- Earned AFC Offensive Player of the Week

Week 2 at Pittsburgh Steelers (W, 42-37)

- 23 of 28 (82.1%) for 326 yards, 6 TD, 154.8 QB rating
- Chiefs Record: 6 TD passes in a single game
- Tied QB Len Dawson's record set in 1964
- Chiefs Record: 10 TD passes in first 2 games of season
- Passed QB Len Dawson's record of 7 TDs set in 1963
- NFL Record: 10 TD passes in first 2 games of season
 Passed QBs Peyton Manning (2013), Drew Brees
- (2009) Charley Johnson (1965) who all had 9 • Youngest player in NFL History to pass for 6 TDs
- AFC Offensive Player of the Week

Week 3 vs. San Francisco 49ers (W, 38-27)

- 24 of 38 (63.2%) for 314 yards, 3 TD, 115.5 QB rating
- NFL Record: 13 TD passes through first 3 weeks of season
- Passed QB Tom Brady's 12 TD mark set in 2013

Week 4 at Denver Broncos (W, 27-23)

- 28 of 45 (62.2%) for 304 yards, 1 TD, 89.5 QB rating
- Chiefs Record: 1,200 passing yards through Week 4
- Passed Alex Smith's mark of 1,110 passing yards set in 2015
- AFC Offensive Player of the Month

Week 5 vs. Jacksonville Jaguars (W, 30-14)

- 22 of 38 (57.9%) for 313 yards, 0 TD, 62.7 QB rating
- Chiefs Record: 1,513 passing yards through Week 5
- Passed Alex Smith's mark of 1,391 passing yards set in 2015

Week 6 at New England Patriots (L, 43-40)

- 23 of 36 (63.9%) 352 yards, 4 TD, 110.0 QB rating
- Chiefs Record: 5 consecutive games with 300+ passing yards
- Passed QBs Trent Green (2004) and Bill Kenney's (1983) mark of four consecutive games of 300+ passing yards
- Chiefs Record: 1,865 passing yards through Week 6
- Passed Alex Smith's mark of 1,637 passing yards set in 2017

Week 7 vs. Cincinnati Bengals (W, 45-10)

- 28 of 39 (71.8%) for 358 yards, 4 TD, 123.7 QB rating
- NFL Record: 22 passing TDs through first 8 career games.
- Passed QB Kurt Warner's mark of 21 TDs (1998-99)
- Chiefs Record: 6 consecutive games with 300+ passing yards
- Passed Trent Green's mark of 4 consecutive games (2004)
- Chiefs Record: 2,223 passing yards through Week 7
- Passed Alex Smith's mark of 1,979 passing yards set in 2017
- FedEx Air NFL Player of the Week

Week 8 vs. Denver Broncos (W, 30-23)

- 24 of 34 (70.6%) for 303 yards, 4 TD, 125.0 QB rating
- NFL Record: 26 TD through first 9 career games
- Passed QB Kurt Warner's mark of 24 TDs (1998-99)
- NFL Record: 2,810 passing yards through first 9 career games
- Passed Andrew Luck's mark of 2,631 passing yards (2012)
- Chiefs Record: 7 consecutive games with 300+ passing yards
- Extends his franchise record

CHIEFS

FedEx Air NFL Player of the Week

Week 9 at Cleveland Browns (W, 37-21)

- 23 of 32 (71.9%) for 375 yards, 3 TD, 129.0 QB rating
- NFL Record: 29 TD through first 10 career games
- Passed QB Kurt Warner's mark of 24 TDs (1998-99).
- NFL Record: 3,185 passing yards through first 10 career games
- Passed Andrew Luck's mark of 2,965 passing yards (2012)
- Chiefs Record: 8 consecutive games with 300+ passing yards

Week 10 vs. Arizona Cardinals (W, 26-14)

- 21 of 28 (75.0%) for 249 yards, 2 TD, 125.4 QB rating
- NFL Record: 31 TD through first 11 career games
- Passed QB Kurt Warner's mark of 27 TDs (1998-99)
- NFL Record: 3,434 passing yards through first 11 career games
- Passed QB Andrew Luck's mark of 3,205 passing yards (2012)
- Chiefs Record: 31 TD passes in single season
- Passed QB L. Dawson's single-season record 30 TD passes (1964)

Week 11 at Los Angeles Rams (L, 54-51)

- 33 of 46 (71.7%) for 478 yards, 6 TD, 117.6 QB rating
- Chiefs Record: 9 games in single season with 300+ passing yards
- Passed QB Trent Green's mark of 8 games in 2004
- Chiefs Record: 6 TD passes in single game
- Tied his own franchise record set at Pittsburgh (9/16/18)
- Chiefs Record: 37 TD passes in single season
- Extends franchise record

Week 13 at Oakland Raiders (W, 40-33)

- 23 of 38 (60.5%) for 295 yards, 4 TD, 120.0 QB rating
- NFL Record: Fastest player to 4,000 passing yds (4,207 in 13 games)
- Chiefs Record: 10 games of 100.0+ passer rating in single season
- Tied QB Steve DeBerg's mark set in 1990
- Chiefs Record: 41 TD passes in single season
- Extends franchise record

Week 14 vs. Baltimore Ravens (W, 27-24)

- 35 of 53 (66.0%) for 377 yards, 2 TD, 91.5 QB rating
- Chiefs Record: 43 TD passes in single season
- Extends franchise record
- Chiefs Record: 10 games in a single season with 300+ passing yds.
- Extends franchise record

Week 15 vs. Los Angeles Chargers (L, 29-28)

- 24 of 34 (70.6%) for 243 yards, 2 TD, 110.3 rating
- Chiefs Record: 45 TD passes in single season
- Extends franchise record
- Chiefs Record: 11 games of 100.0+ passer rating in single season
- Passed QB Steve DeBerg's mark of 10 set in 1990

Week 16 at Seattle Seahawks (L, 38-31)

Week 17 vs. Oakland Raiders (W, 35-3)

- 23 of 40 (57.5%) for 273 yards, 3 TD, 103.4 rating
- Chiefs Record: 48 TD passes in single season
- Extends franchise record
- Chiefs Record: 12 games of 100.0+ passer rating in single season

Chiefs Record: 13 games of 100.0+ passer rating in single season

· Helped advance Chiefs to first home AFC Championship appearance.

• Extends franchise record

• Extends franchise record

· Extends franchise record

• Extends franchise record

Chiefs Record: 4,816 passing yards in single season
Passed QB Trent Green's mark of 4,591 yards set in 2004

NFL Record: 31 TDs in road games in single season
Passed QB Tom Brady's mark of 29 set in 2007

14 of 24 (58.3%) for 281 yards, 2 TD, 109.9 rating
Chiefs Record: 50 TD passes in single season

Chiefs Record: 5,097 passing yards in single season

Passed QB Trent Green's mark of 369 set in 2004

AFC Divisional Playoffs vs. Indianapolis Colts (W, 31-13)
 27 of 41 (65.8%) for 278 yards, 1 Rushing TD, 85.2 rating
 Led Chiefs to first home playoff win since 1993 season.

· Chiefs Record: 383 passes completed in a single season

AFC Championship Game vs. New England Patriots (L, 31-37) • 16 of 31 (51.6%) for 295 yards, 3 TDs, 117.0 rating

• Fourth-most passing yards in postseason game in team history

· Second-most TD passes in a single postseason game in club history

13

QUARTERBACK PATRICK MAHOMES - SUPER BOWL MVP SEASON (2019)

In his second season as the Chiefs full-time signal-caller, QB Patrick Mahomes continued his trend of performing at a high level. Below is a gameby-game breakdown of the accolades that Mahomes reached on his path to a Super Bowl title.

Week 1 at Jacksonville Jagurs (W, 40-26)

- Completed 25-of-33 passes (75.8%) for 378 yards, three TDs and a 143.2 passer rating, along with zero INTs.
- 211 first-half passing yards were most in NFL since QB Peyton Manning in 2004.
- Passed Pro Football HOF QB Kurt Warner for most passing yards in first 20 career games (5,759).

Week 2 at Oakland Raiders (W, 28-10)

- Completed 30-of-44 passes (68.2%) for 443 yards, four TDs and a 131.2 passer rating, along with zero INTs.
- 278 passing yards (NFL record) and four passing TDs in the second quarter broke a franchise mark.
- Guided offense to record-breaking 20th straight 26-point output.
- 821 passing yards from Week 1 to Week 2 set the franchise record for most passing yards in the first two weeks to being a season, also ranking fifth all-time in NFL history in the same category.
- Named AFC Offensive Player of the Week.
- Named FedEx Air & Ground's "Air" Player of the Week.

Week 3 vs. Baltimore Ravens (W, 33-28)

- Completed 27-of-37 passes (73.0%) for 374 yards, three TDs and a 132.0 passer rating, along with zero INTs.
- Passed Pro Football HOF QB Kurt Warner for most 300-yard passing games in a QB's first 20 career games in the Super Bowl era (13).
- 1,195 passing yards ranks through the first three games ranks fourth all-time in NFL history.
- Named FedEx Air & Ground's "Air" Player of the Week for second consecutive week.

Week 4 at Detroit Lions (W, 34-30)

- Completed 24-of-42 (57.1%) for 315 yards and zero INTs.
- Ranked third in NFL history with 1,510 passing yards through the first four games.
- Threw for at least 300 yards in 14th career game, the third most in franchise history.
- Became just the fourth QB in NFL history to throw for at least 300 yards in each of the first four games to begin a season.
- · Named AFC Offensive Player of the Month (September).

Week 5 vs. Indianapolis Colts (L, 13-19)

- Completed 22-of-39 (56.4%) for 321 yards, one TD and zero INTs.
- Broke the NFL record for most passing yards without throwing an INT to being a season (Peyton Manning, 2013; 1,744).
- Recorded 300-plus passing yards for 15th career time, tying the franchise record for the second-most career 300-yard passing games in club history (Bill Kenney).

Week 6 vs. Houston Texans (L, 24-31)

- Completed 19-of-35 (52.7%) for 273 yards, three TDs and one INT.
 Recorded his 14th career outing of throwing for at least three TDs,
- ranking third in team history for most games with three or more TD passes. • Threw first INT of the season in the second quarter after accumulating
- 1,896 passing yards on the season, advancing his NFL-record to 2,027 passing yards thrown without an INT to begin a season.

Week 7 at Denver Broncos (W, 30-6)

- Completed 10-of-19 (52.6%) for 117 yards, one TD and zero INTs.
- Surpassed 7,500 career passing yards, setting a new NFL record (24 games).

Week 10 at Tennessee Titans (L, 32-35)

- Completed 36-of-50 (72.0%) for 446 yards, three TDs and zero INTs.
- With a passer rating of 119.2, accumulated his fifth outing with at least a 115.0 passer rating this season, marking just the fourth time

that a QB in their first three seasons has been able to do so in a team's first 10 games to begin a season.

 Marked his 16th career 300-yard passing performance, the second most in franchise history and third-most in NFL history in a QB's first three seasons.

Week 11 at Los Angeles Chargers (W, 24-17)

- Completed 19-of-32 (59.4%) for 182 yards and one TD.
- Rushed for a career-high 59 yards, tallying three rushing first downs.

Week 13 vs. Oakland Raiders (W, 40-9)

- Completed 15-of-29 passes (51.7%) for 175 yards and one TD.
- Rushed for at least 25 yards in second consecutive game, recording his first rushing TD of the season on a 13-yard carry.

Week 14 at New England Patriots (W, 23-16)

- Completed 26-of-40 passes (65.0%) for 283 yards with one TD and one INT.
- Became the first starting QB under the age of 25 to beat the Patriots in Foxborough, Mass., since 2011 (Jets QB Mark Sanchez).

Week 15 vs. Denver Broncos (W, 23-3)

- Completed 27-of-24 passes (79.4%) for 340 yards with one TD and one INT.
- Tied Kurt Warner's record for second-most 300-yard passing games in a QB's first three NFL seasons (17 games).
- Recorded second-highest pass-completion percentage outing of career (79.4%).

Week 16 at Chicago Bears (W, 26-3)

- Completed 23-of-33 passes (69.7%) for 251 yards with two passing TDs and zerio INTs.
- Became the fastest QB in NFL history to throw for 9,000 career passing yards and 75 career passing TDs (30th career game).
- Tied a single-season career-best with second rushing TD of the year.

Week 17 vs. Los Angeles Chargers (W, 31-21)

- Completed 16-of-25 passes (64.0%) for 174 yards, one passing TD and one INT.
- Added 21 rushing yards, taking his season total to 218 rushing yards.
 Guided the Chiefs offense to over 30 points scored for the unit's
- seventh time this season, helping secure the No. 2 seed in the AFC Playoffs.

AFC Divisional Round vs. Houston Texans (W, 51-31)

- Completed 23-of-35 passes (65.7%) for 321 yards and a franchiserecord five TD passes.
- Guided the Chiefs to the franchise's largest comeback (24 pts)
- Recorded a 134.6 passer rating, becoming the first QB since Nick Foles (2017) to record a passer rating of over 134.5 in the postseason.
- His five TD passes were the most by a QB since Ben Roethlisberger recorded five TD throws in the 2017 postseason.

AFC Championship vs. Tennessee Titans (W, 35-24)

- Completed 23-of-35 passes (65.7%) for 294 yards, three passing TDs and zero INTs.
- Finished the game with a passer rating of 120.4, his second-highest single-game passer rating in a playoff game.
- Broke the franchise record for most career passing TDs in the postsea son (11).
- Rushed for a team-best 53 yards with a postseason career-long TD rush of 27 yards.

Super Bowl LIV vs. San Francisco (W, 31-20)

- Completed 26-of-42 passes (78.1%) for 286 yards, two passing TDs and two INTs.
- Earned the Super Bowl LIV MVP Award after leading the Chiefs to 21 unanswered points in the game's final quarter.
- Rushed for a one-yard TD in the first quarter.

A HOT START FOR THE YOUNG QUARTERBACK

With 34 games under his belt as a starting quarterback in the National Football League, Chiefs Quarterback Patrick Mahomes has performed at a recordsetting pace thus far. The below chart compares Mahomes' first 34 games of his career to some of the game's greatest quarterbacks in their first 34 starts.

Listed are Pro Football HOF QBs Brett Favre, Kurt Warner, Dan Marino, John Elway, Joe Montana, Joe Namath, Troy Aikman, Jim Kelly, Steve Young and Johnny Unitas, along with modern-era QBs Peyton Manning, Tom Brady, Drew Brees and Aaron Rodgers. Among the group, there are 10 Pro Football Hall of Famers, 12 NFL MVP Award winners, 12 Super Bowl champions and 10 Super Bowl MVPs.

PASSING YARDS (THROUGH FIRST 34 STARTS)

| <u>Name</u> Patrick Mahomes | <u>Team</u> KC | <u>Yards</u> 10,310 |
|--------------------------------|-------------------|------------------------|
| Kurt Warner* | STL | 9,946 |
| Dan Marino* | MIA | 9,323 |
| Aaron Rodgers | GB | 8,915 |
| Joe Namath* | NYJ | 8,521 |
| Peyton Manning | IND | 8,514 |
| Jim Kelly* | BUF | 7,872 |
| Joe Montana* | SF | 7,628 |
| Brett Favre* | ATL/GB | 7,595 |
| Tom Brady | NE | 7,409 |
| Johnny Unitas* | BAL | 6,914 |
| Drew Brees | SD | 6,708 |
| Troy Aikman* | DAL | 6,642 |
| John Elway* | DEN | 6,453 |
| Steve Young* | TB/SF | 6,199 |

PASSING TOUCHDOWNS (THROUGH FIRST 34 STARTS)

| <u>Name</u> Patrick Mahomes | <u>Team</u> KC | <u>TDs</u> 85 |
|--------------------------------|-------------------|------------------|
| Dan Marino* | MIA | 78 |
| Kurt Warner* | STL | 75 |
| Johnny Unitas* | BAL | 63 |
| Aaron Rodgers | GB | 62 |
| Peyton Manning | IND | 56 |
| Joe Namath* | NYJ | 53 |
| Tom Brady | NE | 51 |
| Joe Montana* | SF | 46 |
| Jim Kelly* | BUF | 46 |
| Brett Favre* | ATL/GB | 43 |
| John Elway* | DEN | 38 |
| Drew Brees | SD | 37 |
| Steve Young* | TB/SF | 31 |
| Troy Aikman* | DAL | 29 |



PASS COMPLETIONS (THROUGH FIRST 34 STARTS)

| <u>Name</u> Patrick Mahomes | <u>Team</u> KC | <u>Comp.</u> 806 |
|--------------------------------|-------------------|---------------------|
| Kurt Warner* | STL | 740 |
| Aaron Rodgers | GB | 729 |
| Brett Favre* | ATL/GB | 722 |
| Tom Brady | NE | 716 |
| Peyton Manning | IND | 712 |
| Dan Marino* | MIA | 707 |
| Joe Montana* | SF | 678 |
| Jim Kelly* | BUF | 649 |
| Drew Brees | SD | 641 |
| Joe Namath* | NYJ | 576 |
| Troy Aikman* | DAL | 548 |
| John Elway* | DEN | 519 |
| Steve Young* | TB/SF | 487 |
| Johnny Unitas* | BAL | 476 |

PASSER RATING (THROUGH FIRST 34 STARTS)

| Name | Team | Rating |
|-----------------|--------|--------|
| Patrick Mahomes | KC | 109.4 |
| Kurt Warner* | STL | 102.8 |
| Aaron Rodgers | GB | 98.3 |
| Dan Marino* | MIA | 97.0 |
| Joe Montana* | SF | 86.4 |
| Johnny Unitas* | BAL | 86.4 |
| Tom Brady | NE | 84.4 |
| Jim Kelly* | BUF | 82.1 |
| Peyton Manning | IND | 81.5 |
| Brett Favre* | ATL/GB | 79.0 |
| Steve Young* | TB/SF | 77.3 |
| Drew Brees | SD | 76.9 |
| Troy Aikman* | DAL | 69.1 |
| John Elway* | DEN | 68.6 |
| Joe Namath* | NYJ | 65.5 |

INTERCEPTIONS (THROUGH FIRST 34 STARTS)

| <u>Team</u> KC | <u>INTs</u> 18 |
|-------------------|--|
| GB | 22 |
| SF | 28 |
| TB/SF | 30 |
| NE | 33 |
| MIA | 34 |
| SD | 34 |
| BUF | 35 |
| STL | 39 |
| BAL | 39 |
| ATL/GB | 41 |
| DEN | 41 |
| DAL | 43 |
| IND | 46 |
| NYJ | 66 |
| | KC GB SF TB/SF NE MIA SD BUF STL BAL ATL/GB DEN DAL IND |

* Denotes Pro Football Hall of Famer

COMEBACK KINGDOM

QB Patrick Mahomes has led his team to an NFL-QB record six straight come-from-behind wins, each after being down by at least 10 points. He also came back from 10 points down against Denver on 10/1/18.

| <u>Date</u> | <u>Team</u> | <u>Deficit</u> | Final Score |
|-------------|-------------|----------------|-------------|
| 9/20/20 | at LAC | 6-17 (11) | 23-20 OT |
| 2/2/20* | vs. SF | 10-20 (10) | 31-20 |
| 1/19/20* | vs. TEN | 7-17 (10) | 35-24 |
| 1/12/20* | vs. HOU | 0-24 (24) | 51-31 |
| 9/15/19 | at OAK | 0-10 (10) | 28-10 |
| 9/29/19 | at DET | 0-10 (10) | 34-30 |
| 10/1/18 | at DEN | 13-23 (10) | 27-23 |

Mahomes also owns five wins in games his team enters the fourth quarter either trailing or tied.

| Date 9/20/20 2/2/20* 9/29/19 | Team at LAC vs. SF at DET | Deficit Entering Q4 9-17 (8) 10-20 (10) | Final Score 23-30 31-20 34-30 |
|---------------------------------------|------------------------------------|---|--|
| 12/9/18 10/1/18 | vs. BAL at DEN | 20-23 (3) 17-17 (0) 13-20 (7) | 27-24 OT 27-23 |



MISC. OFFENSIVE NOTES

KELCE LOGS NFL RECORD

Chiefs TE Travis Kelce recorded 103 receptions for 1,336 yards in 2018, which stood as an NFL record for single-season receiving yards by a tight end until later that day when San Francisco TE George Kittle broke his record. Kelce now owns the second-most receiving yards in a single season by a tight end in NFL history.

NFL Leaders

Single-Season Receiving Yards by a Tight End

| <u>Rk.</u> | <u>Tm.</u> | Name <u>N</u> | <u>(ear</u> | Rec. | <u>Yards</u> | <u>Avg.</u> |
|------------|------------|----------------|-------------|------|--------------|-------------|
| 1. | SF | George Kittle | 2018 | 88 | 1,377 | 15.6 |
| 2. | KC | Travis Kelce | 2018 | 103 | 1,336 | 13.0 |
| 3. | NE | Rob Gronkowski | 2011 | 90 | 1,327 | 14.7 |
| 4. | NO | Jimmy Graham | 2011 | 99 | 1,310 | 13.2 |
| 5. | SD | Kellen Winslow | 1980 | 89 | 1,290 | 14.5 |



ROOKIE HARDMAN RANKS AMONG LEAGUE'S BEST

Rookie WR Mecole Hardman ranked sixth among all NFL rookies with six receiving TDs in 2019. Hardman's Week 14 receiving score at NE placed him tied for first in Chiefs history for receiving TDs by a rookie.

NFL LEADERS: ROOKIE REC. TDs

| <u>Rk.</u> | <u>Player</u> | <u>Team</u> | Rec. TDs |
|------------|----------------|-------------|----------|
| 1t. | A.J. Brown | TEN | 8 |
| | Darius Slayton | NYG | 8 |
| 3t. | Marquise Brown | BAL | 7 |
| | Terry McLaurin | WAS | 7 |
| | D.K. Metcalf | SEA | 7 |
| 6. | Mecole Hardman | KC | 6 |

CHIEFS RECORD BOOK: ROOKIE RECEIVING TDS

| <u>Rk.</u> 1t. | <u>TDs</u> 6 6 | <u>Player</u> Mecole Hardman Fred Arbanas Stephone Paige | <u>Year</u> 2019 1962 1983 |
|-------------------|----------------------|---|-------------------------------------|
| | 6 | Tyreek Hill | 2016 |
| 5t. | 5 5 | Chris Burford Otis Taylor | 1960 1965 |
| | 5 | Bill Jones | 1990 |
| | 5 | Tim Barnett | 1991 |
| | 5 | Dwayne Bowe | 2007 |

Hardman led in the NFL for yards per reception among all NFL WRs with at least 20 receptions in 2019.

NFL LEADERS: REC. AVG. (MIN. 20 REC.)

| <u>Rk.</u> 1. | <u>Player</u> Mecole Hardman | <u>Team</u> KC | <u>Rec. Avg.</u> 20.7 |
|------------------|---------------------------------|-------------------|--------------------------|
| 2. | Mike Williams | LAC | 20.4 |
| 4. | A.J. Brown | TEN | 20.2 |
| 3. | Kenny Golladay | DET | 18.3 |
| 5. | John Ross III | CIN | 18.1 |

KELCE JOINS THE 6,000 CLUB - REC. STREAK

With 92 receiving yards in Kansas City's Week 11 game against the Chargers (11/18/19), TE Travis Kelce became just the seventh pass catcher in franchise history to cross the 6,000-yard plateau for their career, now owning 6,605 career receiving yards. He had five 100-yard receiving games in 2018 and two in 2019.

Chiefs Record Book - Most Receiving Yards, Career

| <u>Rk.</u> | Yards | <u>Player</u> | Pos. | <u>Seasons</u> |
|------------|--------|----------------|------|----------------|
| 1. | 10,940 | Tony Gonzalez | TE | 1997-2008 |
| 2. | 7,306 | Otis Taylor | WR | 1965-75 |
| 3. | 7,155 | Dwayne Bowe | WR | 2007-14 |
| 4. | 6,605 | Travis Kelce | TE | 2013-20 |
| 5. | 6,545 | Henry Marshall | WR | 1976-87 |

TE Travis Kelce has recorded at least one pass reception in 98 consecutive games from Week 1 of the 2014 season (Sept. 7, 2014) through Week 3 of the 2020 season, which is good enough for the second-longest streak in franchise history.

Chiefs Record Book - Consecutive Games with Reception

| <u>Rk.</u> | <u>Games</u> | <u>Player</u> | <u>Years</u> |
|------------|--------------|----------------|--------------------------------|
| 1. | 131 | Tony Gonzalez | Dec. 4, 2000 – Dec. 28, 2008 |
| 2. | 98 | Travis Kelce | Sept. 7, 2014 – Present |
| 3. | 83 | Stephone Paige | Nov. 17, 1985 – Sept. 29, 1991 |

KELCE YARDS AFTER CATCH

Since entering the NFL in 2013, Chiefs TE Travis Kelce ranks first among all tight ends in yards after catch. He spent 2013 on IR.

| <u>Rk.</u> | <u>Pos.</u> | <u>Name</u> | <u>Rec.</u> | <u>Yards</u> | <u>YAC</u> |
|------------|-------------|----------------|-------------|----------------|----------------|
| 1. | TE | Travis Kelce | 528 | 6,692 | 3,187 |
| 2 | TF | Rob Gronkowski | 342 | 5.257 | 2,085 |
| 2. 3. | TE | Jimmy Graham | 342 444 | 5,237 5,338 | 2,085 2,048 |
| 4. | TE | Zach Ertz | 540 | 5,873 | 1,921 |
| 5. | TE | Greg Olsen | 419 | 5,165 | 1,805 |

FASTEST TO 450 RECEPTIONS & 6,000 YARDS

With 92 receiving yards in Week 11 of the 2019 season, TE Travis Kelce passed the 6,000-career receiving yards plateau. In Week 8 of the 2019 season, Kelce passed the 450-career receptions mark. With 473 receptions and 6,069 receiving yards in 91 career NFL games, Kelce became the fastest tight end in NFL history to reach 450+ receptions and 6,000+ receiving yards.

| Tight End | Rec. | <u>Yards</u> | <u>Games</u> |
|----------------|------|--------------|--------------|
| Travis Kelce | 473 | 6,069 | 91 |
| Kellen Winslow | 471 | 6,022 | 94 |
| Rob Gronkowski | 451 | 6,797 | 98 |
| Jimmy Graham | 485 | 6,063 | 100 |
| Antonio Gates | 467 | 6,069 | 105 |

KELCE OFF THE CHARTS

Chiefs TE Travis Kelce ranks first among all tight ends in receiving yards since Week 1 of the 2016 season and fifth among all players. Kelce logged 2,565 receiving yards in the 2018 & 2019 seasons, the franchises' second-best mark in consecutive seasons.

NFL Leaders (Since Week 1 - 2016) Receiving Yards

| Pos. | Name | Rec. | <u>Yards</u> | Avg. |
|------|----------------------|--|--|---|
| TE | Travis Kelce | 389 | 4,955 | 12.7 |
| TE | Zach Ertz | 371 | 3,849 | 10.4 |
| TE | George Kittle | 220 | 2,989 | 13.6 |
| TE | Jared Cook | 204 | 2,780 | 13.6 |
| TE | Jimmy Graham | 225 | 2,629 | 11.7 |
| | TE TE TE TE | TETravis KelceTEZach ErtzTEGeorge KittleTEJared Cook | TETravis Kelce389TEZach Ertz371TEGeorge Kittle220TEJared Cook204 | TE Travis Kelce 389 4,955 TE Zach Ertz 371 3,849 TE George Kittle 220 2,989 TE Jared Cook 204 2,780 |



MISC. OFFENSIVE NOTES

RELIABILITY WITH KELCE

Chiefs TE Travis Kelce's 98 consecutive games with a reception rank tied for fifth among all active NFL players. Kelce's achievement also ranks as the longest consecutive game mark by a TE in the National Football League.

| <u>Rk.</u> 1. 2. 3. 4. 5t. | Name Larry Fitzgerald Julio Jones Golden Tate DeAndre Hopkins Travis Kelce Jarvis Landry | <u>Team</u> ARI ATL NYG HOU KC CLE | <u>Games</u> 247 120 117 113 98 98 | Date Nov. 7, 2004 – Present Dec. 4, 2011 – Present Oct. 28, 2012 – Present Sept. 9, 2013 – Present Sept. 7, 2014 – Present Sept. 14, 2014 – Present |
|--|---|---|---|---|
| 5t. 7. | Jarvis Keice Jarvis Landry Julian Edelman | | | Sept. 7, 2014 – Present Sept. 14, 2014 – Present Nov. 18, 2012 – Present |

PUT IT ON THE BOARD

Since 2018, the Chiefs rank first in the NFL in points scored per game (31.6). The club also ranked first in the NFL in first quarter points scored in 2019 (237), 21 more points than the next closest team.

NFL LEADERS - POINTS PER GAME (2018-20)

| <u>Rk.</u> | <u>Team</u> | Points Per Game |
|------------|-------------|-----------------|
| 1. | KC | 31.6 |
| 2. | NO | 30.0 |
| ТЗ. | BAL | 28.9 |
| ТЗ. | LAR | 28.9 |
| 5. | SEA | 27.0 |

NFL LEADERS - 1Q PTS SCORED (2019)

| <u>Rk.</u> | <u>Team</u> | <u>1st Q Pts</u> |
|------------|-------------|------------------|
| 1. | KC | 237 |
| 2. | BAL | 216 |
| 3. | NE | 206 |
| 4. | GB | 183 |
| | | |

DOMINATING THE SECOND QUARTER

Kansas City also lead the National Football League with 177 second-quarter points in 2019, eight more than any other team in the NFL.

NFL LEADERS: 2Q POINTS SCORED

| <u>Team</u> | 2nd Q Pts |
|-------------|---|
| Kansas City | 177 |
| Tampa Bay | 169 |
| Baltimore | 156 |
| LA Rams | 146 |
| New Orleans | 140 |
| Dallas | 139 |
| | Kansas City Tampa Bay Baltimore LA Rams New Orleans |

RACKING UP THE POINTS

Since Andy Reid was named Head Coach in 2013, the Chiefs have had at least four games each season where they've scored 30 or more points. In 2018, the club scored at least 30 points 12 times, which ranked first in franchise history. Kansas City's output of at least 30 points in seven games in 2019 ranked tied for third in club history. In 2020, the Chiefs have scored at least 30 points in two of their first three games.

CHIEFS RECORD BOOK: MOST 30-POINT GAMES, SEASON

| <u>Rk.</u> | <u>Games</u> | <u>Seasons</u> |
|------------|--------------|---|
| 1. | 12 | 2018 |
| 2. | 8 | 1966, 2002, 2004 |
| 3. | 7 | 1999, 2003, 2019 |
| 4. | 6 | 1960, 1967, 2010 |
| 5. | 5 | 1962, 1965, 1968, 1983, 1994, 2005, 2006, 2015, 2016, |
| | | 2017 |

MITCHELL SCHWARTZ ON A STREAK

Chiefs T Mitchell Schwartz ranks first among active offensive linemen with 131 consecutive games started in his career. Until the second quarter of KC's Week 10 game at Tennessee, Schwartz had not missed a single offensive snap in his NFL career, dating back to his rookie season in 2012. According to STATS research, Schwartz had accumulated 7,849 consecutive offensive snaps played, the most by any active player in the NFL.

| <u>Games</u> | <u>Player</u> | <u>Team</u> | <u>Cons. Snaps</u> |
|--------------|-------------------|-------------|--------------------|
| 131 | Mitchell Schwartz | CLE/KC | 7,894 |
| | ANTHONY SHEP | | STDEAK |

Chiefs FB Anthony Sherman has been one of the most consistent players in the NFL. Sherman ranks first among all active fullbacks and running backs in the NFL for consecutive games played.

NFL LEADERS, CONSECUTIVE GAMES PLAYED, FB/RB

| <u>Rk.</u> | <u>Games</u> | <u>Player</u> | <u>Team</u> |
|------------|--------------|-----------------|-------------|
| 1. | 115 | Anthony Sherman | Chiefs |
| 2. | 67 | Derek Watt | Steelers |

SCRIMMAGE YARDS PER GAME LEADERS

Over the last three seasons, the Chiefs rank first in the NFL in net scrimmage yards per game.

2018-20 NFL LEADERS - SCRIMMAGE YARDS PER GAME

| <u>Rk.</u> | <u>Team</u> | Scrimmage Yards Per Game |
|------------|-------------|--------------------------|
| 1. | KC | 416.0 |
| 2. | TB | 415.9 |
| 3. | LAR | 414.4 |
| 4. | DAL | 411.8 |
| 5. | ATL | 406.3 |
| | | |

FIVE NAMED TO NFL'S TOP 100 ALL-TIME TEAM

In celebration and honor of the NFL's 100th season, the National Football League selected a blue-ribbon panel consisting of former players, league personnel and media members to vote on the best 100 players to play the game over the last 100 years of professional football. The Kansas City Chiefs, who did not join the National Football League until the 1970 AFL-NFL Merger, landed five players on the All-Time Team.LB Bobby Bell (1983), DT Buck Buchanan (1990), LB Willie Lanier (1986), K Jan Stenerud (1991) and TE Tony Gonzalez (2019) headlined a Chiefs class that was named to the NFL's 100th Anniversary All-Time Team. Gonzalez was named to the NFL's 2000's All-Decade Team and his 14 career Pro Bowl selections tie for the most by a single player in NFL history. Lanier and Stenerud were named to the NFL's 75th Anniversary Team in

Lanier and Stenerud were named to the NFL's 75th Anniversary Team in 1994, while Bell was named to the NFL's 1970's All-Decade Team and was voted NFL Defensive Player of the Year in 1969.

Bell, Buchanan, Lanier and Stenerud were members of the club's Super Bowl IV team, who defeated the Minnesota Vikings to claim the franchise's first Super Bowl victory. Super Bowl IV served as the final AFL-NFL World Championship Game and the Chiefs' final game as members of the AFL. QB Joe Montana and C Mike Webster, who spent time towards the end of their careers on the Kansas City Chiefs, were also named to the NFL's 100th Anniversary All-Time Team.



MISC. OFFENSIVE NOTES

HILL FINDING THE ENDZONE

Chiefs WR Tyreek Hill ranks first among all NFL receivers in overall touchdowns since the start of the 2016 season. Hill has three receiving touchdowns in 2020.

NFL Leaders (2016-20)

| Overall Touchdowns by a WR | | | |
|----------------------------|-----------------|-------------------|--|
| <u>Rk.</u> | <u>Name</u> | Touchdowns | |
| 1. | Tyreek Hill | 44 | |
| 2. | Davante Adams | 42 | |
| 3. | Mike Evans | 38 | |
| 3. | Antonio Brown | 37 | |
| 4. | DeAndre Hopkins | 36 | |



CHEETAH'S ROOKIE SEASON

Rookie WR Tyreek Hill had six receiving touchdowns in 16 games ranking him tied for first in franchise history for most receiving touchdowns by a rookie. Below is a look at the Chiefs rookie record book for receiving TDs.

| <u>Rk.</u> 1t. | <u>Player</u> Tyreek Hill Mecole Hardman | <u>TD</u> 6 6 | <u>Season</u> 2016 2019 |
|-------------------|--|---------------------|-------------------------------|
| | Fred Arbanas | 6 | 1962 |
| | Stephone Paige | 6 | 1983 |
| 4t. | Chris Burford | 5 | 1960 |
| | Otis Taylor | 5 | 1965 |
| | Bill Jones | 5 | 1990 |
| | Tim Barnett | 5 | 1991 |
| | Dwayne Bowe | 5 | 2007 |

Hill found a knack for returning punts early in his career. Through 16 games, the newcomer led the NFL in punt return yards with 592 total yards.

| <u>Rk.</u> 1 | <u>Player</u> Tyreek Hill | <u>Team</u> KC | <u>Ret.</u> 39 | <u>Yards</u> 592 | <u>Avg.</u> 15.2 |
|-----------------|------------------------------|-------------------|-------------------|---------------------|---------------------|
| 2 | Tavon Austin | | 44 | 364 | 8.3 |
| 2. 3 | Jamison Crowder | WAS | 27 | 328 | 12 1 |
| 4. | Jalen Richard | OAK | 34 | 306 | 9.0 |
| | | BUF | ÷ · | 301 | 9.0 11.6 |
| 5. | Brandon Tate | BUF | 26 | 301 | 11.0 |

• According to ESPN Stats & Info, Hill became the first player with a rushing TD, receiving TD and kick return TD in a single game since Gale Sayers (1965 Bears against Vikings) with his performance against the Denver Broncos on Nov. 27, 2016.

• According to the National Football League, during Hill's kickoff return touchdown vs. Denver on Nov. 27, Hill reached a maximum speed of 22.77 miles per hour on his TD run, the fastest by a ball carrier in the NFL in 2016. Hill was clocked at 23.24 MPH in a kickoff return against Houston on Sept. 18, 2016, but the play was nulified by penalty.

HILL'S 50+ PRODUCTION

WR Tyreek Hill owns 20 plays of at least 50-yards with all but two resulting in a touchdown, including five return TDs (4 PR, 1 KR), 11 receiving TDs and two rushing TDs. Below is a list of his 50+ yard plays.

| Date | Орр. | 50+ Yard Play |
|----------------|-------|----------------------|
| Jan. 1, 2017 | @ SD | 95-yard PR TD |
| Sept. 9, 2018 | @ LAC | 91-yard PR TD |
| Nov. 27, 2016 | @ DEN | 86-yard KR TD |
| Oct. 8, 2017 | @ HOU | 82-yard PR TD |
| Dec. 3, 2017 | @ NYJ | 79-yard TD reception |
| Dec. 8, 2016 | OAK | 78-yard PR TD |
| Oct. 14, 2018 | @ NE | 75-yard TD reception |
| Sept. 7, 2017 | @ NE | 75-yard TD reception |
| Nov. 19, 2018 | @ LAR | 73-yard TD reception |
| Dec. 25, 2016 | DEN | 70-yard TD rush |
| Dec. 18, 2016 | TEN | 68-yard TD rush |
| Dec. 30, 2018 | OAK | 67-yard TD reception |
| Oct. 19, 2017 | @ OAK | 64-yard TD reception |
| Dec. 16, 2017 | LAC | 64-yard TD reception |
| Sept. 9, 2018 | @ LAC | 58-yard TD reception |
| Oct. 17, 2019 | @DEN | 57-yard TD reception |
| Nov. 5, 2017 | @ DAL | 56-yard TD reception |
| Sept. 20, 2020 | @ LAC | 54-yard TD reception |
| Dec. 24, 2017 | MIA | 52-yard reception |
| Oct. 16, 2016 | @ OAK | 50-yard PR |
| | | |

• The Chiefs are 13-6 in games that Hill records a play of 50+ yards.

• Hill has had one game with two plays of 50+ yards both resulting in touchdowns. In the club's 2018 season opener at Los Angeles, Hill recorded a 91-yard punt return and a 58-yard TD reception. Hill joined Pro Football Hall of Famer Bob Hayes (December 8, 1968 vs. Pittsburgh) and Tavon Austin (November 10, 2013 at Indianapolis) as the only players in NFL history to record a 50+ yard touchdown catch and a 90+ yard punt-return touchdown in a single game. (Credit NFL Stats)

• His 95- and 91-yard punt returns rank first and fourth, respectively, in franchise history. Hill's four career punt return TDs (all were 50+ yards) rank tied for second place in franchise history.

SAMMY WATKINS RECEIVING AVG.

Since entering the NFL in 2014, WR Sammy Watkins ranks eighth in yards per catch among all active wide receivers with 200+ receptions.

| | | _ | | _ |
|------------|------------------|-------------|--------------|------------|
| <u>Rk.</u> | <u>Name</u> | <u>Rec.</u> | <u>Yards</u> | <u>Avg</u> |
| 1. | DeSean Jackson | 252 | 4,424 | 17.6 |
| 2. | T.Y. Hilton | 430 | 6,787 | 15.8 |
| 3. | Mike Evans | 472 | 7,368 | 15.6 |
| 4. | Kenny Stills | 272 | 4,109 | 15.1 |
| 5. | Julio Jones | 634 | 9,569 | 15.1 |
| 6. | John Brown | 297 | 4,442 | 15.0 |
| 7. | Marvin Jones Jr. | 289 | 4,263 | 14.8 |
| 8. | Sammy Watkins | 299 | 4,399 | 14.7 |



CHIEFS DEFENSIVE NOTES

CHIEFS TAKEAWAYS UNDER REID

Dating back to 2013 when Chiefs Head Coach Andy Reid arrived in Kansas City, the Chiefs defense ranks first in the AFC and is third in the NFL when it comes to forcing opponent turnovers, tallying 191 total takeaways.

| <u>Rk.</u> | <u>Team</u> | <u>Games</u> | <u>Takeaways</u> |
|------------|-------------|--------------|------------------|
| 1. | SEA | 115 | 194 |
| 2. | CAR | 115 | 193 |
| 3. | KC | 115 | 191 |
| 4. | NE | 115 | 187 |
| 5t. | LAR | 115 | 185 |
| | ТВ | 115 | 185 |

POINTS PER GAME ALLOWED

Dating back to 2013, Kansas City's defense ranks tied for fourth in the NFL in allowing opposing teams to score just 20.1 points per game.

| Rk. 1. 2. | <u>Team</u> New England Patriots Seattle Seahawks | PPG 18.5 19.3 | |
|------------------------|---|----------------------------|--|
| 3. | Baltimore Ravens | 20.0 | |
| 4. | Kansas City Chiefs | 20.1 | |
| 5. | Pittsburgh Steelers | 21.0 | |
| | | | |

PASSES DEFENSED

Going back to 2013, the club ranks first in the NFL for most passes defensed with 592 passes defensed.

| <u>Rk.</u> 1. 2. 3. 4. | <u>Team</u> Kansas City Chiefs Philadelphia Eagles Buffalo Bills Cincinnati Bengals | PD 592 589 586 583 |
|--|---|---------------------------------------|
| | 0 | |
| 5. | Denver Broncos | 582 |

OPPONENT COMPLETION PERCENTAGE

Dating back to 2013, Kansas City's pass defense is allowing opposing quarterbacks to complete just 59.0 percent of passes, ranking first in the NFL.

| <u>Rk.</u> | <u>Comp. %</u> | <u>Team</u> |
|------------|----------------|----------------------|
| 1. | 59.0 | Kansas City Chiefs |
| 2. | 60.2 | New England Patriots |
| 3. | 60.7 | Buffalo Bills |
| 4. | 60.8 | Baltimore Ravens |
| 5. | 60.9 | Denver Broncos |

2020 CHIEFS PRO BOWL PLAYERS & AWARDS

The National Football League announced on Dec. 17, 2019 that six members of the Chiefs were selected to participate in the 2020 NFL Pro Bowl.

Frank Clark (Defensive End) – 1st Nomination Mecole Hardman (Returner) – 1st Nomination Tyreek Hill (Wide Receiver) – 4th Nomination Chris Jones (Defensive Tackle) – 1st Nomination Travis Kelce (Tight End) – 5th Nomination Patrick Mahomes (Quarterback) – 2nd Nomination

2020 IN-SEASON AWARDS

Week 1 RB Clyde Edwards-Helaire – FedEx Ground Player of the Week

Week 2 K Harrison Butker – AFC Special Teams Player of the Week

INTS SINCE 2013

The Chiefs rank third in the NFL with 116 interceptions since 2013, returning those interceptions for a league-best 1,992 yards and 18 TDs.

| Rk. 1. 2. 3. 4. | <u>INTs</u> 121 117 116 115 | <u>Team</u> Buffalo Bills New England Patriots Kansas City Chiefs Cincinnati Bengals |
|---|--|---|
| 4. | 115 | Cincinnati Bengals |
| 5 | 114 | Carolina Panthers |

INT RETURN TDS SINCE 2013

The Chiefs have returned 18 of their 116 interceptions for touchdowns since 2013, the most in the NFL over that span.

| <u>Rk.</u> | INT TDs | <u>Team</u> |
|------------|---------|----------------------|
| 1. | 18 | Kansas City Chiefs |
| 2t. | 15 | Chicago Bears |
| | 15 | Houston Texans |
| 4t. | 14 | Arizona Cardinals |
| | 14 | Denver Broncos |
| | 14 | Los Angeles Rams |
| | 14 | Tampa Bay Buccaneers |

OPPONENT PASSER RATING

Since 2013, the Chiefs are holding opposing teams to a 82.4 passer rating, placing the unit fourth in the NFL during that time span.

| <u>Rk.</u> | Passer Rtg | <u>Team</u> |
|------------|------------|----------------------|
| 1. | 80.0 | Buffalo Bills |
| 2. | 81.4 | Seattle Seahawks |
| 3. | 82.4 | Kansas City Chiefs |
| 3. | 82.5 | New England Patriots |
| 5. | 84.0 | Cincinnati Bengals |

SACK NATION

Since the arrival of Defensive Coordinator Steve Spagnuolo in 2019, the defensive unit has sacked the opposing quarterback 55.0 times, which ranks second in the AFC.

| <u>Rk.</u> | <u>Team</u> | Sacks |
|------------|-------------|-------|
| 1. | PIT | 69.0 |
| 2. | KC | 55.0 |

2019-20 Chiefs Sack Leaders

| DT Chris Jones | 12.5 |
|---------------------|------|
| DE Frank Clark | 10.0 |
| DE Alex Okafor | 5.5 |
| DE Tanoh Kpassagnon | 4.0 |
| LB Anthony Hitchens | 2.0 |
| S Tyrann Mathieu | 2.0 |
| LB Damien Wilson | 1.5 |
| DT Mike Pennel | 1.0 |
| LB Dorian O'Daniel | 1.0 |
| S Armani Watts | 1.0 |
| DT Derrick Nnadi | 1.0 |
| DT Khalen Saunders | 1.0 |
| DE Mike Danna | 1.0 |
| DE Taco Charlton | 1.0 |
| I B Ben Niemann | 10 |



CHIEFS DEFENSIVE NOTES

CHIEFS DEFENSE NO STRANGER TO END ZONE

Below is a look at Kansas City's most recent defensive touchdowns. Kansas City is 121-30-2 (.797) when producing a defensive score. KC is 112-27-1 (.804) when scoring a defensive TD and 14-3-1 (.806) when recording a safety. Kansas City's defense ranks third in the NFL in scoring defense since 2013.

Defensive Scores Under Head Coach Andy Reid

| <u>Date</u> | <u>Opponent</u> | Defensive Score | <u>Result</u> |
|-------------|-----------------|-------------------------------------|---------------|
| 12/1/19 | OAK | S Juan Thornhill 46-yd INT return | W, 40-9 |
| 10/17/19 | @ DEN | LB Reggie Ragland 5-yd fum return | W, 30-6 |
| 9/29/19 | @ DET | CB B. Breeland 100-yd fum. return | W, 34-30 |
| 12/30/18 | OAK | S Dan Sorensen 54-yd INT return | W, 35-3 |
| 11/19/18 | @ LAR | DE Allen Bailey 2-yd fum. return | L, 51-54 |
| 10/21/18 | CIN | S Ron Parker 33-yd INT return | W, 45-10 |
| 10/7/18 | JAX | DL Chris Jones 20-yd INT return | W, 30-14 |
| 12/31/17 | @ DEN | LB Ramik Wilson 11-yd fum. return | W, 27-24 |
| 10/30/17 | DEN | CB Marcus Peters 45-yd fum. return | W, 29-19 |
| 10/2/17 | WAS | LB Justin Houston 13-yd fum. return | W, 29-20 |
| 12/4/16 | @ ATL | S Eric Berry 37-yd INT return | W, 29-28 |
| 11/27/16 | @ DEN | LB Justin Houston safety (R. Okung) | W, 30-27 |
| 11/13/16 | @ CAR | S Eric Berry 42-yd INT return | W, 20-17 |
| 10/23/16 | NO | S Daniel Sorensen 48-yd INT return | W, 27-21 |
| 9/25/16 | NYJ | LB Derrick Johnson 55-yd INT return | W, 24-3 |
| 12/20/15 | @ BAL | CB Marcus Peters 90-yd INT return | W, 34-14 |
| 12/20/15 | @ BAL | S Tyvon Branch 73-yd fumble return | W, 34-14 |
| 12/6/15 | @ OAK | S Tyvon Branch 38-yd INT return | W, 34-20 |
| 11/22/15 | SD | LB Justin Houston 17-yd INT return | W, 33-3 |
| 10/11/15 | CHI | LB Ramik Wilson FR in endzone | L, 18-17 |
| 9/17/15 | DEN | CB Marcus Peters 55-yd INT return | L, 31-24 |
| 9/29/14 | NE | S Husain Abdullah 39-yd INT return | W, 41-14 |
| 12/15/13 | @ OAK | S Eric Berry 47-yard INT return | W, 56-31 |
| 11/3/13 | @ BUF | LB Tamba Hali 11-yard fumble return | W, 23-13 |
| 11/3/13 | @ BUF | CB Sean Smith 100-yd INT return | W, 23-13 |
| 10/13/13 | OAK | S Husain Abdullah 44-yd INT return | W, 24-7 |
| 9/19/13 | @ PHI | S Eric Berry 38-yd INT return | W, 26-16 |
| 9/8/13 | @ JAX | LB Tamba Hali 10-yd INT return | W, 28-2 |

DEFENSIVE TO LEADERS SINCE 2015

Since the start of the 2015 season, the Chiefs defensive unit is the leagueleader in defensive TDs scored. The Chiefs defense has recorded an NFLbest 12 INT return TDs and ranks fourth in the league with nine fumbles returned for a TD.

The Chiefs defense ranked tied for third in the NFL with two fumble return TDs in 2019 and recorded an INT return TD vs. Oakland in Week 13.

NFL LEADERS: TOTAL DEF. TDs (SINCE 2015)

| <u>Rk.</u> | <u>Team</u> | <u>Total TDs</u> | INT TDs | <u>Fum TDs</u> |
|------------|-------------|------------------|---------|----------------|
| 1. | KC | 21 | 12 | 9 |
| 2. | ТВ | 19 | 8 | 11 |
| 3. | BAL | 18 | 6 | 12 |
| 4. | DEN | 16 | 11 | 5 |
| 5. | LAR | 15 | 9 | 6 |

DL LEADS THE LEAGUE IN PASSES DEFENSED

In 2019, the Chiefs defensive line unit ranked first in the NFL for passes defensed by a DL unit.

NFL LEADERS: PASSES DEFENSED (DL)

| <u>Rk.</u> | <u>Team</u> | PD |
|------------|-------------|----|
| 1. | Kansas City | 16 |
| 2. | Oakland | 15 |
| 3t. | Denver | 14 |
| | Seattle | 14 |
| | Buffalo | 14 |

CHIEFS EXCEL WHEN SACKING THE QB

The Chiefs have placed an emphasis on putting pressure on opposing quarterbacks. Kansas City has recorded 6.0 or more team sacks 60 times in team history. In those 60 games, Kansas City has a 54-5-1 (.908) record and has outscored its opponents 1,759-725.

Record When Recording 6.0 or More Team Sacks

| Date | Opponent | Sacks | Yds | <u>Result</u> |
|------------|-----------------|-------|-----|---------------|
| 12/4/1960 | Houston | 7.0 | 54 | W, 24-0 |
| 12/18/1960 | Buffalo | 6.0 | 37 | W, 24-7 |
| | | | | , |
| 9/23/1962 | @ Oakland | 6.0 | 67 | W, 26-16 |
| 12/8/1963 | Denver | 6.0 | 47 | W, 52-21 |
| 12/14/1963 | Boston | 6.0 | 54 | W, 35-3 |
| 11/8/1964 | Oakland | 7.0 | 65 | W, 42-7 |
| 10/31/1965 | Oakland | 6.0 | 62 | W, 14-7 |
| 10/8/1967 | Miami | 7.0 | 77 | W, 41-0 |
| 9/28/1968 | @ Miami | 6.0 | 55 | W, 48-3 |
| 11/10/1968 | @ Cincinnati | 6.0 | 35 | W, 16-9 |
| | 0 | | | , |
| 12/8/1968 | @ San Diego | 6.0 | 61 | W, 40-3 |
| 12/14/1968 | @ Denver | 7.0 | 78 | W, 30-7 |
| 10/26/1969 | Cincinnati | 6.0 | 23 | W, 42-22 |
| 11/2/1969 | @ Buffalo | 9.0 | 93 | W, 29-7 |
| 9/28/1970 | @ Baltimore | 7.0 | 73 | W, 44-24 |
| 12/6/1970 | Denver | 6.0 | 45 | W, 16-0 |
| 10/1/1972 | @ Denver | 8.0 | 63 | W, 45-24 |
| 11/12/1973 | Chicago | 6.0 | 64 | W, 19-7 |
| | 0 | | | |
| 12/2/1973 | Cleveland | 7.0 | 50 | T, 20-20 |
| 9/23/1979 | Oakland | 7.0 | 55 | W, 35-7 |
| 10/5/1980 | @ Oakland | 6.0 | 54 | W, 31-17 |
| 11/13/1983 | Cincinnati | 7.0 | 49 | W, 20-15 |
| 11/27/1983 | @ Seattle | 6.0 | 40 | L, 48-51 (OT) |
| 9/30/1984 | Cleveland | 11.0 | 78 | W, 10-6 |
| 12/8/1985 | Atlanta | 7.0 | 53 | W, 38-10 |
| 9/21/1986 | Houston | 7.0 | 42 | W, 27-13 |
| | | | | |
| 9/23/1990 | @ Green Bay | 6.0 | 35 | W, 17-3 |
| 10/7/1990 | @ Indianapolis | 7.0 | 62 | L, 19-23 |
| 11/11/1990 | Seattle | 9.0 | 70 | L, 16-17 |
| 12/2/1990 | @ New England | 6.0 | 44 | W, 37-7 |
| 10/7/1991 | Buffalo | 6.0 | 43 | W, 33-6 |
| 11/17/1991 | Denver | 6.0 | 47 | L, 20-24 |
| 10/11/1992 | Philadelphia | 6.0 | 39 | W, 24-17 |
| 11/8/1992 | San Diego | 6.0 | 56 | W, 16-14 |
| 12/27/1992 | Denver | 6.0 | 56 | W, 42-20 |
| | | | | , |
| 10/3/1993 | LA Raiders | 6.0 | 46 | W, 24-9 |
| 10/17/1994 | @ Denver | 6.0 | 30 | W, 31-28 |
| 10/1/1995 | @ Arizona | 7.0 | 68 | W, 24-3 |
| 9/15/1996 | @ Seattle | 7.0 | 18 | W, 35-17 |
| 11/16/1997 | Denver | 6.0 | 38 | W, 24-22 |
| 12/7/1997 | Oakland | 6.0 | 45 | W, 30-0 |
| 12/14/1997 | @ San Diego | 7.0 | 34 | W 29-7 |
| 9/6/1998 | Oakland | 10.0 | 58 | W, 28-8 |
| 12/26/1998 | @ Oakland | 6.0 | 44 | W, 31-24 |
| 9/17/2000 | San Diego | 6.0 | 31 | W, 42-10 |
| | - | | | |
| 11/26/2000 | @ San Diego | 6.0 | 28 | L, 16-17 |
| 12/10/2000 | Carolina | 6.0 | 18 | W, 15-14 |
| 12/8/2002 | St. Louis | 7.0 | 49 | W, 49-10 |
| 12/4/2011 | Chicago | 7.0 | 45 | W, 10-3 |
| 9/8/2013 | @ Jacksonville | 6.0 | 50 | W, 28-2 |
| 9/19/2013 | @ Philadelphia | 6.0 | 34 | W, 26-16 |
| 10/13/2013 | Oakland | 9.0 | 63 | W, 24-7 |
| 12/8/2013 | @ Washington | 6.0 | 31 | W, 45-10 |
| 10/26/2014 | St. Louis | 7.0 | 44 | W, 34-7 |
| | | | | , |
| 12/28/2014 | San Diego | 7.0 | 42 | W, 19-7 |
| 11/1/2015 | Detroit | 6.0 | 32 | W, 45-10 |
| 1/3/2016 | Oakland | 6.0 | 37 | W, 23-17 |
| 10/30/2016 | @ Indianapolis | 6.0 | 38 | W, 30-14 |
| 9/17/2017 | Philadelphia | 6.0 | 34 | W, 27-20 |
| 10/17/2019 | @ Denver | 9.0 | 79 | W, 30-6 |
| | | | | |



SPECIAL TEAMS NOTES

BUTKER'S BOOTS

K Harrison Butker's 147 points scored led all NFL players in 2019, while the third-year K also broke his own franchise record for the most points scored by a K in a single season. Butker's 147 points rank second in club history for the most points scored by any player in a single season (Priest Holmes, 2003; 162).

<u>NFL LEADERS</u> POINTS SCORED (2019)

| <u>Rk.</u> 1 | <u>Pts.</u> 147 | <u>Player</u> Harrison Butker | <u>Team</u> KC |
|-----------------|--------------------|----------------------------------|-------------------|
| •• | | | |
| 2. | 144 | Wil Lutz | NO |
| 3. | 141 | Justin Tucker | BAL |
| 4. | 127 | Zane Gonzalez | ARI |
| 5. | 124 | Matt Gay | TB |

CHIEFS MOST POINTS, SEASON

| <u>Rk.</u> | <u>Pts.</u> | <u>Player</u> | Year |
|------------|-------------|-----------------|------|
| 1. | 162 | Priest Holmes | 2003 |
| 2. | 147 | Harrison Butker | 2019 |
| 3. | 144 | Priest Holmes | 2002 |
| 4. | 142 | Harrison Butker | 2017 |
| 5. | 139 | Nick Lowery | 1990 |
| 6. | 137 | Harrison Butker | 2018 |

BUTKER KEEPING PACE

K Harrison Butker owns 449 points in 48 career games, which is the most in NFL history through a kicker's first 48 games.

NFL RECORD BOOK: POINTS SCORED, FIRST 48 GAMES

| <u>Rk.</u> | <u>Player</u> | Points | <u>Team</u> |
|------------|--------------------|--------|-------------|
| 1. | Harrison Butker | 449 | KC |
| 2. | Wil Lutz | 409 | NO |
| 3. | Justin Tucker | 397 | BAL |
| 4. | Mason Crosby | 390 | GB |
| 5. | Stephen Gostkowski | 388 | NE |

QUALITY SPECIAL TEAMS PLAY

Over the past eight seasons (2013-20) under Special Teams Coordinator Dave Toub, the Chiefs special teams units have performed consistently. In fact, over that span, the club leads the league in kick return average and ranks second in punt return average. Additionally, the Chiefs have a combined 12 return touchdowns, which also ranks first in the NFL.

| <u>Rk.</u> | <u>Team</u> | KR | Yds. | Avg. | <u>TDs</u> |
|-------------------------------|--|---------------------------------|----------------------------|--|------------|
| 1. | Kansas City | 298 | 7,531 | 25.3 | 5 |
| 2. | Baltimore | 244 | 6,107 | 25.0 | 4 |
| 3. | Minnesota | 267 | 6,638 | 24.9 | 5 |
| 4. | Cincinnati | 281 | 6,926 | 24.6 | 1 |
| 5. | Detroit | 218 | 5,211 | 23.9 | 2 |
| <u>Rk.</u> | <u>Team</u> | PR | <u>Yds.</u> | Avg. | <u>TDs</u> |
| 1. | Baltimore | 243 | 2,579 | 10.6 | 4 |
| 2. | Kansas City | 285 | 2,973 | 10.4 | 7 |
| 3. | Minnesota | 213 | 2,175 | 10.2 | 4 |
| 4. | Detroit | 217 | 2,100 | 9.7 | 6 |
| 5. | Chicago | 197 | 1,878 | 9.5 | 4 |
| <u>Rk.</u> 1. 2. 3t. | Team Kansas City Minnesota Baltimore Detroit Philadelphia | PR TDs 7 4 4 6 4 | KR TDs 5 4 2 4 | <u>Tot TDs</u> 12 9 8 8 8 | i |

CONSISTENT COVERAGE WITH TOUB

Since his arrival in 2013, Chiefs Special Teams Coordinator/Assistant Head Coach Dave Toub has had tremendous success with his coverage units.

FEWEST RETURN TDS ALLOWED SINCE 2013

| <u>Rk.</u> | <u>Team</u> | PR/KR TDs |
|------------|-------------|-----------|
| 1. | Atlanta | 0 |
| 2t. | Kansas City | 1 |
| | Dallas | 1 |
| | New England | 1 |

Toub's two return TDs allowed since the 2010 season ranks second among all active Special Teams Coordinators who have led special teams units since the 2010 season.

FEWEST RETURN TDS ALLOWED SINCE 2010 (ACTIVE STC)

| STC Keith Armstrong Dave Toub Danny Crossman | Team TB/ATL KC/CHI MIA/BUF/DET | <u>TDs</u> 1 2 4 |
|---|---|---|
| Chris Tabor | CHI/CLE | 6 |
| | Keith Armstrong Dave Toub Danny Crossman | Keith ArmstrongTB/ATLDave ToubKC/CHIDanny CrossmanMIA/BUF/DET |

TOUB - RETURN TDS ALLOWED SINCE 2004 (FEWEST IN NFL)

| <u>Date</u> | <u>Type</u> | <u>Opponent</u> |
|-------------|-------------|-----------------|
| 12/25/05 | PR | Green Bay |
| 9/30/07 | KR | Detroit |
| 9/19/10 | PR | Dallas |
| 9/29/20 | KR | Baltimore |
| | | |



HILL MAKING HISTORY

Chiefs wide receiver and return specialist Tyreek Hill has a knack for finding the end zone when teams kick to him. In 62 career games played, he has returned five kicks for scores. Below is where he ranks in team history.

CHIEFS RECORD BOOK: CAREER RETURNS FOR TDS

| <u>Rk.</u> | <u>Player</u> | <u>PR</u> | <u>KR</u> | <u>Total</u> |
|------------|------------------|-----------|-----------|--------------|
| 1. | Dante Hall | 5 | 6 | 11 |
| 2. | Tamarick Vanover | 4 | 4 | 8 |
| 3 | Tyreek Hill | 4 | 1 | 5 |
| 4. | J.T. Smith | 4 | 0 | 4 |
| 5. | Dexter McCluster | 3 | 0 | 3 |



2020 OFFSEASON NOTES

MAHOMES SIGNS DECADE-LONG EXTENSION

CHIEFS EXTEND JONES AND KELCE

The Kansas City Chiefs made several moves in the offseason to keep key members of the Super Bowl team in the Kingdom long-term, starting with signing quarterback and MVP of Super Bowl LIV Patrick Mahomes to a 10-year contract extension.

At 24 years and 138 days, Mahomes became the third-youngest player and youngest quarterback in NFL history to be named Super Bowl MVP. He is also the youngest player to ever win an NFL MVP and a Super Bowl title. In 31-career games, Mahomes has completed 724-of-1,099 passes (65.9%) for 9,412 yards and 76 touchdowns. He is the fastest quarterback in NFL history to reach the milestones of 9,000+ career passing yards and 75+ passing touchdowns, doing so in his first 30 games. Mahomes also ranks first in career postseason passing touchdowns (13) and second in career postseason passing yards (1,474) in franchise history. The 10-year extension now brings Mahomes under contract in Kansas City for the next 12 seasons.

"This is a significant moment for our franchise and for the Chiefs Kingdom," Chiefs Chairman and CEO Clark Hunt said. "Since he joined the Chiefs just a few years ago, Patrick has developed into one of the most prolific athletes in all of sports. With his dynamic play and infectious personality, he is one of the most recognized and beloved figures to put on the Chiefs uniform. He's an extraordinary leader and a credit to the Kansas City community, and I'm delighted that he will be a member of the Chiefs for many years to come."

"Getting this deal done has been a priority for us for quite a while now," Chiefs General Manager Brett Veach said. "I'd like to thank Chris Cabott and Leigh Steinberg for their efforts and patience, along with Brandt Tilis and Chris Shea on my staff. I'd also like to recognize Clark Hunt, Mark Donovan and Coach Reid who have all been incredibly supportive while we've worked though the details. I've said from the beginning that Patrick is one of the most impressive players I've ever scouted, but I don't think anyone could have envisioned everything he's brought to our football team and community. His abilities are so rare, and to couple that with an incredible personality is outstanding. We're going to continue to do everything we can to surround him with talent, and this deal provides us more flexibility to do that. He's obviously an integral part to our success and we're thrilled he's going to be the quarterback of the Kansas City Chiefs for a long time."

"I've had the privilege of coaching a lot of incredible athletes and special people in my career, and Patrick is without question on that list of players." Chiefs Head Coach Andy Reid said. "The best part is he's still early in his career. He's a natural leader and always grinding, whether that's on the field, in the weight room or watching film, he wants to be the best. He's a competitor and his teammates feed off his energy. He makes us all better as an organization and we are blessed he's going to be our quarterback for years to come."

"The support Chiefs Kingdom has shown me has been tremendous since the day I got drafted. The fact that they've been behind me and supported me has been truly special and it's a one-of a-kind-thing. I knew the moment I stepped on Arrowhead's field that this was the place I wanted to be for my entire career," Mahomes said. "I think I've reiterated that my entire career that I've been here and can't wait."



The Kansas City Chiefs locked up two more central pieces of the Super Bowl squad by reaching agreements to extend the contracts of both DT Chris Jones and TE Travis Kelce. Jones is now under contract for the next four seasons and Kelce will be a member of the Chiefs for the next six.

Entering his fifth season in the NFL, Jones has made his mark as one of the premier defensive linemen in the league and a focal point of the Chiefs defense. In 2019, Jones registered 9.0 sacks to lead the Chiefs defense for the second-consecutive season and was selected to the Pro Bowl for the first time in his career.

"I'd like to thank Chris and his representatives, Jason and Michael Katz for their efforts in getting this deal done," Chiefs GM Brett Veach said. "Chris is an elite defensive tackle in our league, and there is no better example of that than his impact in our Super Bowl LIV victory. He's a passionate player and guy who loves Kansas City. He wanted to be here with us, and it was a priority for us to keep him here. We're really excited to lock him up for years to come."



Entering his eighth season in the NFL and with the Chiefs, the All-Pro TE Kelce has already cemented himself as one of the most prolific offensive weapons in franchise history and is on his way to becoming one of the greatest tight ends to ever play the game. His 6,465 receiving yards are the most for any tight end through their first seven seasons in the league. He's also the fastest tight end in NFL history to 500 catches – doing so in just 95 games – and with another 1,000-yard campaign in 2019, Kelce became the only tight end in history to reach the milestone in four-straight seasons.

Following the deal, Andy Reid made note of Kelce's growth both on the field and as a leader in the locker room. "Just the fact that he's been voted a playoff captain the last couple of years - three years I think - probably says everything," Reid said. "Everyone here has watched him grow before their eyes - fans included. Still though, he comes to work every day wanting to get better, so you love that part of him. He brings energy every day. I've been lucky enough coaching his brother and they're both that way. They're wired where they want to be the best, but yet they enjoy playing the game like no other—like you're playing in the backyard type-thing."

"It's a beautiful thing when you have ownership that trusts in you and wants to make change with you in terms of the season and the community," Kelce said. "On top of that, going out there and playing football with guys that come to work every single day and fight their tail off for you. It's a beautiful thing. This community - Kansas City - I love you, and I'm thankful I'm going to be here for the next six years."



2020 KANSAS CITY CHIEFS DRAFT CLASS

RB Clyde Edwards-Helaire was selected by the Chiefs as the final pick of the first round of the 2020 NFL Draft (32nd overall) out of Louisiana State University. In his final season at LSU, Edwards-Helaire tallied 1,414 yards and 16 touchdowns plus another 453 yards through the air in 2019, averaging 6.58 yards-per-rush while racking up seven 100-yard rushing games on the team's journey to an undefeated national championship season. He was a 2019 Paul Hornung Award finalist and was named firstteam All-SEC as a running back and second-team as a returner.


LB Willie Gay was taken in the second round as the 63rd overall selection out of Mississippi State to bolster the Chiefs defense. The six-footone, 243-pound Gay tallied 76 tackles and 9.0 tackles-for-loss over his last two seasons for the Bulldogs (18 games), contributing to a takeaway in seven of his final nine contests between 2018-19.

OL Lucas Niang rounded out the Day 2 picks for the Chiefs, as Kansas City selected Niang in the third round with the 96th overall selection out of Texas Christian University. The six-foot-six, 315-pound Niang was a three-year starter at right tackle for the Horned Frogs and never allowed a sack in his 27 career starts, earning Second-Team All-Big 12 honors in 2018. Niang elected to opt out of the 2020 season.

DB L'Jarius Sneed was selected in the fourth round as the 138th overall pick out of Louisiana Tech University. The six-foot-tall, 192-pound Sneed was a three-year starter for the Bulldogs, tallying 28 passes-defensed, eight interceptions and three pick-sixes during his career. He moved from corner to safety for the 2019 season and received second-team All-Conference USA recognition.

DE Mike Danna was chosen by the Chiefs with the 177th overall pick in the fifth round out of the University of Michigan. Danna tallied 104 tackles, 28 tackles-for-loss and four forced fumbles across three seasons at Central Michigan before transferring to Michigan in 2019. He went on to record 38 tackles, three tackles-for-loss and a forced fumble for the Wolverines.

CB BoPete Keyes was selected with the 237th overall pick as the Chiefs traded back into the seventh round to acquire the Tulane University product. Keyes was a two-year starter at Tulane, tallying 85 tackles, 18 passes defensed and two interceptions in 24 games (23 starts) over the last two seasons. The six-foot-one, 202-pound defensive back was an All-American Athletic Conference Honorable Mention selection in 2019, posting a career-high 47 tackles and six pass-breakups.



CONTINUITY IN THE KINGDOM

The Kansas City Chiefs are set to return 18-of-22 starters from Super Bowl LIV for the Run It Back Tour in the 2020-21 season. This marks the most continuity by a defending Super Bowl championship team since 2000 when the Rams returned 18 starters from their Super Bowl XXXIV campaign.

The eight returning starters on offense are: QB Patrick Mahomes, FB Anthony Sherman, WR Tyreek Hill, WR Sammy Watkins, TE Travis Kelce, T Eric Fisher, C Austin Reiter and T Mitchell Schwartz.

The ten returning starters on defense are: DE Tanoh Kpassagnon, DT Chris Jones, DT Derrick Nnadi, DE Frank Clark, LB Anthony Hitchens, LB Damien Wilson, CB Charvarius Ward, CB Bashaud Breeland, S Daniel Sorensen and S Tyrann Mathieu.

CHIEFS KINGDOM FIGHTS FOR ITS RIGHT TO PARTY

The Kansas City Chiefs celebrated their Super Bowl LIV win with their fans in a parade through downtown Kansas City followed by a rally at Union Station in February.



It was a glorious day for Chiefs Kingdom filled with confetti and cheers, and a day which Chiefs Chairman and CEO Clark Hunt said in his ring ceremony speech that he would "always remember as one of the greatest days of my life."



Thousands of fans embraced the winter weather in the spirit of TE Travis Kelce's famous words after winning the AFC Championship Game, quoting the Beastie Boys, "You've gotta fight for your right to party!" After the Super Bowl victory in Miami, he ammended that to "You've gotta fight for your right to Lombardi!" which became a motto for the parade.



NEW TO THE KINGDOM

Since the beginning of 2020, the Kansas City Chiefs signed a number of players to bolster the roster heading into the regular season.

| Pos. | <u>Name</u> | Last Team | How Acquired |
|------|-------------------|---------------|--------------|
| S | Tedric Thompson | Seattle | Signed |
| G | Kelechi Osemele | N.Y. Jets | Signed |
| DE | Taco Charlton | Miami | Signed |
| Р | Tommy Townsend | UDFA | Signed |
| ΤE | Ricky Seals-Jones | Cleveland | Signed |
| CB | Antonio Hamilton | N.Y. Giants | Signed |
| Т | Mike Remmers | N.Y. Giants | Signed |
| OL | Yasir Durant | UDFA | Signed |
| DT | Tershawn Wharton | UDFA | Signed |
| С | Daniel Kilgore | San Francisco | Signed |



CHIEFS ALL-TIME YEAR-BY-YEAR RESULTS

| YEAR | | REG. SEASON | |
|--------------|-----|-------------|----------------|
| 1960 | | 8-6 | |
| 1961 1962 | | 6-8 11-3 | |
| 1962 | | | |
| 1964 | | | |
| 1965 | | | |
| 1966 | 4-0 | 11-2-1 | 1-1(S.B. loss) |
| 1967 | | 9-5 | |
| 1968 | | | |
| 1969 | | | |
| 1970 1971 | | 7-5-2 | |
| 1972 | | | |
| 1973 | | | |
| 1974 | | 5-9 | |
| 1975 | | 5-9 | |
| 1976 | | 5-9 | |
| 1977 | | 2-12 | |
| 1978 | | | |
| 1979 1980 | | 7-9 | |
| 1980 | | | |
| 1982 | | | |
| 1983 | | 6-10 | |
| 1984 | | | |
| 1985 | 3-1 | 6-10 | 0-0 |
| 1986 | | 10-6 | |
| 1987 | | | |
| 1988 | | | |
| 1989 | | | |
| 1990 1991 | | | |
| 1992 | | | |
| 1993 | | | |
| 1994 | 2-3 | 9-7 | 0-1 |
| 1995 | | 13-3 | |
| 1996 | | 9-7 | |
| 1997 | | | |
| 1998 | | 7-9 9-7 | |
| 1999 2000 | | 9-7 7-9 | |
| 2000 | | 6-10 | |
| 2002 | | | |
| 2003 | 3-2 | 13-3 | 0-1 |
| 2004 | | 7-9 | |
| 2005 | | | |
| 2006 | | 9-7 4-12 | |
| 2007 2008 | | 4-12 | |
| 2009 | | 4-12 | |
| 2010 | | | |
| 2011 | | 7-9 | |
| 2012 | 1-3 | 2-14 | 0-0 |
| 2013 | | 11-5 | |
| 2014 | | | |
| 2015 | | | |
| 2016 | | | |
| 2017 2018 | | 10-6 | |
| 2018 | | | |
| 2020 | | | . , |
| | | | |

OWNERSHIP OF 50+ YEARS

The Chiefs are one of only six current NFL franchises that have been owned by the same individual family for over 50 years.

| <u>Ownership</u> | <u>Franchise</u> | Years |
|------------------|---------------------|-------|
| Halas Family | Chicago Bears | 99 |
| Bidwill Family | Arizona Cardinals | 88 |
| Rooney Family | Pittsburgh Steelers | 87 |
| Hunt Family | Kansas City Chiefs | 61 |
| Adams Family | Tennessee Titans | 61 |
| Ford Family | Detroit Lions | 57 |



THE FIRST LADY OF FOOTBALL

Norma Hunt continues to play an integral part of the Chiefs in Kansas City. She owns the distinction of being the only woman known to have attended all 54 Super Bowls and was selected to preside over the coin toss at Super Bowl XLI along with Pro Football Hall of Fame quarterback Dan Marino. She is involved in numerous philanthropic and civic efforts in Kansas City and Texas. Her late husband, Lamar Hunt, was the guiding force behind the formation of the Kansas City Chiefs and the American Football League and was inducted into the Pro Football Hall of Fame in 1972. He, with the help of his family, coined the term "Super Bowl."

Hunt, along with her daughter-in-law Tavia Hunt and granddaughters Gracie and Ava Hunt, all participate in the NFL Women's Apparel advertising campaigns. The Hunts have been featured alongside other female NFL leaders such as Charlotte Jones Anderson (Dallas Cowboys Executive Vice President/Chief Brand Officer and NFL Foundation chair), Suzanne Johnson (wife of New York Jets owner Woody Johnson) and Tanya Snyder (wife of Washington Redskins owner Dan Snyder).



THIS IS OUR HOUSE



CHIEFS FANS SET WORLD RECORD



On Monday, Sept. 29, 2014, Kansas City defeated the New England Patriots 41-14, and Chiefs fans set a Guinness World Record for Loudest Crowd Roar at a Sports Stadium (Outdoors). Chiefs fans reached a peak decibel reading of 142.2 as Guinness World Records adjudicator Philip Robertson monitored the sound levels. The mark was set early in the contest while the club was on defense. The Arrowhead Stadium record passed the old record of 137.5 decibels and broke Seattle's record of 137.6. The Chiefs still hold the record five years later.



TOP CROWDS AT ARROWHEAD

(Regular Season and Playoffs)

| Date | Opponent | Attendance |
|----------------|---------------|------------|
| Oct. 2, 2000 | Seattle | 82,893* |
| Nov. 5, 1972 | Oakland | 82,094 |
| Sept. 11, 1994 | San Francisco | 79,907 |
| Sept. 17, 1972 | Miami | 79,829 |
| Nov. 23, 2006 | Denver | 79,484 |
| Sept. 22, 1996 | Denver | 79,439 |
| Oct. 26, 1998 | Pittsburgh | 79,431 |
| Oct. 9, 1995 | San Diego | 79,288 |
| Sept. 8, 1996 | Oakland | 79,281 |
| Nov. 10, 1996 | Green Bay | 79,281 |
| Oct. 7, 1996 | Pittsburgh | 79,189 |
| Jan. 11, 2004 | Indianapolis | 79,159 |

THE ARROWHEAD ADVANTAGE

"The fans, they're phenomenal. 142.2 decibels, I never thought I would be fired up (for) decibel levels but I'm fired up for them. My ears are still ringing, I mean it was loud, loud down there. Like incredibly loud."

- Chiefs Head Coach Andy Reid

"One hundred percent. Whenever you can go out in pregame warmups and feed on the energy because the fans are there packing the stadium that early, it truly is special. We feed off that the entire game. There's not an empty seat in the stands and I know there won't be an empty seat in Arrowhead this week. I'm excited just to be in front of that crowd playing this AFC Championship."

- Chiefs QB Patrick Mahomes

"A legendary environment like that at Arrowhead Stadium is something else. We're excited about it, we respect it, we realize that the environment is an issue and an element of play and it's something that we need to be prepared for and ultimately combat."

- Steelers Head Coach Mike Tomlin



MATHIEU HOSTS "FLEX YOUR FREEDOM" EVENT



On Tuesday, Sept. 22, which happened to be National Voter Registration Day and the day that in-person absentee voting began in Missouri, S Tyrann Mathieu's foundation, the Tyrann Mathieu Foundation, partnered with the Kansas City Board of Elections and Rock the Vote to host the "Flex Your Freedom" event at Union Station in downtown Kansas City.

The event allowed attendees to register to vote, cast an absentee ballot, and apply for mail-in ballots, as well as provided additional voting resources. Harvesters - The Community Food Network, was also on-site for a food distribution that coincided with the voter registration event.

The Tyrann Mathieu Foundation works to make an impact in the lives of financially disadvantaged children and youth through encouragement, opportunities and resources to achieve their dreams. The foundation focuses its work in Kansas City, and Mathieu's hometown of New Orleans.



The Kansas City Chiefs have announced the Hunt Family Foundation 50/50 Raffle will continue to take place at Arrowhead Stadium for all Chiefs home games in 2020, and has expanded its online presence to allow purchasers in the state of Kansas to purchase raffle tickets, in addition to fans in Missouri.

At the stadium, tickets will continue to be sold during pregame and throughout the game until the end of the third quarter at in-person kiosks. Credit cards will be the only form of payment accepted at 50/50 Raffle kiosks. Fans who are not at Arrowhead Stadium can also participate in the Hunt Family Foundation 50/50 Raffle by visiting www.chiefs.com/ fans/5050raffle or through the Chiefs Mobile app to purchase tickets.

This marks the first year that fans located in the state of Kansas are eligible to join fans in the state of Missouri in purchasing online raffle tickets. Participants must be in one of the two states at the time of purchase. The winning ticket will be announced in-stadium and posted online during the fourth quarter of each home game. Winners do not need to be present to win and have 30 days to claim their prize. All fans must be 18 or older to participate. For a complete set of rules for the Hunt Family Foundation 50/50 Raffle, please visit www.chiefs.com/fans/5050raffle.

Since its introduction in 2013, the Hunt Family Foundation 50/50 Raffle has raised more than \$4 million, with half of that money going to charity and the other half going to winning ticket holders.

TEAMS JOIN UNITED WAY FOR VOTER EVENT



The Kansas City Chiefs, Kansas City Royals and United Way of Greater Kansas City, along with other community groups, held a voter registration and food distribution event at the Truman Sports Complex on Tuesday, September 29th from 11 a.m. to 3 p.m.

The drive-through event allowed anyone from Missouri or Kansas to register to vote in time for the November 3rd election. Harvesters - The Community Food Network was on-site for a community food distribution as well. The event received additional support from the Kansas City Election Board, Jackson County Sports Complex Authority, League of Women Voters and the Local Investment Commission (LINC).

"It's great to see the Chiefs and Royals, along with other key community organizations, lend their support to combine our efforts at keeping households fed and engaged in the upcoming election. United Way has always helped to address food insecurity and we are excited to now lead voter engagement efforts," said Brent Stewart, President and CEO United Way of Greater Kansas City.

"We are excited to join these great community partners for a unique and important event on Tuesday," Chiefs President Mark Donovan said in advance of the event. "In collaboration with our players, we have placed a priority on voter registration efforts and we are excited to help ensure that all Kansas Citians – whether they live in Missouri or Kansas – are engaged in the voting process and are prepared to exercise their right to vote."

The Chiefs organization, including its players, have supported voter registration efforts with public service announcements and a link on the team's website, www.chiefs.com/vote, to help voters register and get additional information on voting, including how to register and details on absentee voting and vote-by-mail.

The Kansas City Election Board has announced that Arrowhead Stadium will be a central polling place for the upcoming November 3rd election for voters registered with the Kansas City Election Board.

COACHES OF THE WEEK

The Chiefs have announced their Coach of the Week honors for the first two weeks of the 2020 season. The awards for Week 1 went to Liberty High School coach Chad Frigon (Missouri) and Lansing High School coach Dylan Brown (Kansas). For Week 2, the awards went to St. Pius High School coach Anthony Simone (Missouri) and Blue Valley Northwest High School coach Clint Rider.

For winning, all schools received a \$500 player health and safety grant from the Hunt Family Foundation. Additionally, all of the coaches were presented congratulatory footballs autographed by Chiefs Head Coach Andy Reid and a certificate recognizing their selection. All of the coaches are now qualified for the Eric Driskell Coach of the Year Award, which will be voted on later this fall by a panel comprised of the Missouri and Kansas Boards from the Greater Kansas City Football Coaches Association.

The High School Coach of the Week program is in its 24th season and is a joint initiative of the Chiefs and the NFL. It is designed to recognize and reward Kansas City area high school coaches for superior performance on a weekly basis while honoring individuals who are shaping today's youth and tomorrow's leaders. The Chiefs partner with PrepsKC to select Coaches of the Week from Missouri and Kansas each week.



THE ORIGIN OF SUPER BOWL & SUPER BOWL IV

Lamar Hunt left an indelible mark on professional football. While Hunt made many lasting contributions to the game, part of his legacy will be his "accidental" naming of pro football's most important contest, the Super Bowl. As the story has been told and retold over the years, some of the facts have gotten lost along the way. Here are some of the most important elements of the tale in how the Super Bowl got its name...



- After the AFL-NFL merger was announced in June of 1966, Commissioner Pete Rozelle appointed a committee consisting of himself, Lamar Hunt (Kansas City), Tex Schramm (Dallas) and two other owners from each league (AFL & NFL) to firm up the details of the merger agreement.
- At one of those initial merger meetings, there was a discussion about the date of the game. As the committee discussed the championship game (which ultimately became referenced as the Super Bowl), there was some confusion on whether the parties were discussing the respective AFL and NFL title games or the game between the two leagues. It was then that Hunt first recalled saying, "You know, the last game, the final game . . . the Super Bowl."
- The "inspiration" for Hunt's whimsical suggestion was the high-bouncing "Super Ball" produced by the Wham-O company. Lamar's wife, Norma, had previously purchased one for each of the Hunt children (Lamar Jr., Clark and Sharron) and the toy had become somewhat of a craze in the Hunt household and many other homes across the country.
- Hunt was later quoted as saying, "Nobody ever said let's make that the name of the game. Far from it, we all agreed it was far too corny to be the name of the new title game."
- In a letter from Hunt to Rozelle on July 25, 1966, Hunt urged the commissioner to "coin a phrase" for the title game between the two leagues. In the letter, Hunt said, "I have kiddingly called it the Super Bowl, which can obviously be improved upon."
- Rozelle agreed with Hunt's suggestion since he had a particular disdain for the term "super." According to longtime NFL executive Don Weiss, Rozelle was a former PR man who had a keen appreciation of grammar. In Rozelle's book, "super" was the equivalent of "gee whiz" or "neat." He believed that the term "Super Bowl" had no sophistication whatsoever.
- Rozelle was initially inclined to call the game the "Pro Bowl," but that moniker was already assigned to the NFL's annual all-star contest.
- In the years leading up to the merger, many members of the media had billed a possible championship match-up between the two rival leagues as a "World Series of Football," but Rozelle clearly did not want to have his game associated with baseball.
- After much consternation and debate, Rozelle eventually dubbed the title contest between the two leagues as "The AFL-NFL World Championship Game." However, Hunt's whimsical, off-the-cuff comment had taken root. In the weeks leading up to the game, headline writers had already adapted Hunt's two-word title over the much more verbose official moniker for the game. The TV networks billed the game as "Super Sunday" and even NFL Films tagged their film reels as being designated for the "Super Bowl."
- After the first two "AFL-NFL World Championship Games," the term "Super Bowl" was officially adopted by Commissioner Rozelle and the NFL. The first game to officially be designated as the Super Bowl at the time it was played was Super Bowl III between the AFL's Jets and the NFL's Colts. The first two championship games were retroactively named Super Bowls I & II.

CHIEFS HOFERS FROM SB IV

Prior to Super Bowl LIV, it had been 50 years since the Kansas City Chiefs played in a Super Bowl (IV). That game served as the final AFL-NFL World Championship Game in the history of professional football. The spectacle at Tulane Stadium in New Orleans, La., helped pave the way for the eventual AFL-NFL merger later that year (1970).

In all, 17 members from both the Chiefs and the Vikings that took part in Super Bowl IV were later inducted into the Pro Football Hall of Fame in Canton, Ohio, including both head coaches, Hank Stram and Bud Grant, as well as Chiefs Founder Lamar Hunt and Vikings General Manager Jim Finks. For the Chiefs, 10 members of the Super Bowl IV Championship were later enshrined into the hallowed halls in Canton.

- LB/DE Bobby Bell
- DT Buck Buchanan
- DT Curley Culp
- QB Len Dawson
- LB Willie Lanier
- S Johnny Robinson
- K Jan Stenerud
- CB Emmitt Thomas
 Head Coach Hank Stram
- Chiefs Founder Lamar Hunt
- official founder Earliar Fluitt



A LIFETIME OF SUNDAYS

The National Football League celebrated its 100th season in 2019, marking a century of thrills, unforgettable moments and a cultural phenomenon that has evolved into America's favorite sport. And through it all – from the AFL-NFL merger back in 1966 to Super Bowl LIV – four incredible women have been there every step of the way. That's the focus of NFL Films' documentary "A Lifetime of Sundays," which traces the rich history of the league through the perspectives of four female owners integral to the sport's growth: the Kansas City Chiefs' Norma Hunt, the Chicago Bears' Virginia Halas McCaskey, the Detroit Lions' Martha Ford and the Pittsburgh Steelers' Patricia Rooney. It's a one-of-a-kind glimpse into the lives of those who helped make the NFL what it is today.

"This whole process over the last year and a half has been so special," said Chiefs Chairman & CEO Clark Hunt. "I'm so glad for my mom and the other three women that these stories are being told, because each one of them has a unique perspective on the history and the development of the National Football League."





2020 NFL STANDINGS

| | | | | | | AFC Ea | st | | | | | |
|-----------------------------|-------------|----------|--------|---------------|-----------|-----------|----------------|----------------|----------------|----------------|----------------|------------------|
| Team | W | L | Т | РСТ | PF | PA | Home | Road | AFC | NFC | DIV | Streak |
| Buffalo | 3 | 0 | 0 | 1.000 | 93 | 77 | 2-0-0 | 1-0-0 | 2-0-0 | 1-0-0 | 2-0-0 | Won 3 |
| New England | 2 | 1 | 0 | .667 | 87 | 66 | 2-0-0 | 0-1-0 | 2-0-0 | 0-1-0 | 1-0-0 | Won 1 |
| Miami | 1 | 2 | 0 | .333 | 70 | 65 | 0-1-0 | 1-1-0 | 1-2-0 | 0-0-0 | 0-2-0 | Won 1 |
| N.Y. Jets | 0 | 3 | 0 | .000 | 37 | 94 | 0-1-0 | 0-2-0 | 0-2-0 | 0-1-0 | 0-1-0 | Lost 3 |
| | | | | | | AFC Nor | th | | | | | |
| Team | W | L | Т | PCT | PF | PA | Home | Road | AFC | NFC | DIV | Streak |
| Pittsburgh | 3 | 0 | 0 | 1.000 | 80 | 58 | 2-0-0 | 1-0-0 | 2-0-0 | 1-0-0 | 0-0-0 | Won 3 |
| Baltimore | 2 | 1 | 0 | .667 | 91 | 56 | 1-1-0 | 1-0-0 | 2-1-0 | 0-0-0 | 1-0-0 | Lost 1 |
| Cleveland | 2 | 1 | 0 | .667 | 75 | 88 | 2-0-0 | 0-1-0 | 1-1-0 | 0-1-0 | 1-1-0 | Won 2 |
| Cincinnati | 0 | 2 | 1 | .167 | 66 | 74 | 0-1-0 | 0-1-1 | 0-2-0 | 0-0-1 | 0-1-0 | Tied 1 |
| | | | | | | AFC Sou | ıth | | | | | |
| Team | W | L | Т | PCT | PF | PA | Home | Road | AFC | NFC | DIV | Streak |
| Tennessee | 3 | 0 | 0 | 1.000 | 80 | 74 | 1-0-0 | 2-0-0 | 2-0-0 | 0-0-0 | 1-0-0 | Won 3 |
| Indianapolis | 2 | 1 | 0 | .667 | 84 | 45 | 2-0-0 | 0-1-0 | 1-1-0 | 0-1-0 | 0-1-0 | Won 2 |
| Jacksonville | 1 0 | 2 3 | 0 0 | .333 .000 | 70 57 | 84 05 | 1-1-0 | 0-1-0 | 1-2-0 0-3-0 | 0-0-0 | 1-1-0 0-0-0 | Lost 2 |
| Houston | 0 | 3 | 0 | .000 | 57 | 95 | 0-1-0 | 0-2-0 | 0-3-0 | 0-0-0 | 0-0-0 | Lost 3 |
| | | | | | | AFC We | | | | | | |
| Team | W | L | Т | PCT | PF | PA | Home | Road | AFC | NFC | DIV | Streak |
| Kansas City | 3 | 0 | 0 | 1.000 | 91 | 60 | 1-0-0 | 2-0-0 | 3-0-0 | 0-0-0 | 1-0-0 | Won 3 |
| Las Vegas | 2 | 1 | 0 | .667 | 88 | 90 | 1-0-0 | 1-1-0 | 0-1-0 | 2-0-0 | 0-0-0 | Lost 1 |
| L.A. Chargers Denver | 1 0 | 2 3 | 0 0 | .333 .000 | 52 45 | 57 70 | 0-2-0 0-2-0 | 1-0-0 0-1-0 | 1-1-0 0-2-0 | 0-1-0 0-1-0 | 0-1-0 0-0-0 | Lost 2 Lost 3 |
| | 0 | 5 | 0 | .000 | 45 | 70 | 0-2-0 | 0-1-0 | 0-2-0 | 0-1-0 | 0-0-0 | LUSI J |
| | | | | | | NFC Ea | | | | | | |
| Team | W | L | Т | PCT | PF | PA | Home | Road | NFC | AFC | DIV | Streak |
| Washington | 1 | 2 | 0 | .333 | 62 | 81 | 1-0-0 | 0-2-0 | 1-1-0 | 0-1-0 | 1-0-0 | Lost 2 |
| Dallas Dhiladalahia | 1 | 2 | 0 | .333 | 88 50 | 97 97 | 1-0-0 | 0-2-0 | 1-2-0 | 0-0-0 | 0-0-0 | Lost 1 |
| Philadelphia N.Y. Giants | 0 0 | 2 3 | 1 0 | .167 .000 | 59 38 | 87 79 | 0-1-1 0-2-0 | 0-1-0 0-1-0 | 0-2-0 0-2-0 | 0-0-1 0-1-0 | 0-1-0 0-0-0 | Tied 1 Lost 3 |
| | 0 | 5 | 0 | .000 | 50 | 13 | 0-2-0 | 0-1-0 | 0-2-0 | 0-1-0 | 0-0-0 | 2031.0 |
| _ | | | | | | NFC Nor | | | | | | _ |
| Team | W | L | T | PCT | PF | PA | Home | Road | NFC | AFC | DIV | Streak |
| Green Bay | 3 | 0 | 0 | 1.000 | 122 | 85 | 1-0-0 | 2-0-0 | 3-0-0 | 0-0-0 | 2-0-0 | Won 3 |
| Chicago Detroit | 3 1 | 0 2 | 0 0 | 1.000 .333 | 74 70 | 62 92 | 1-0-0 0-1-0 | 2-0-0 1-1-0 | 3-0-0 1-2-0 | 0-0-0 0-0-0 | 1-0-0 0-2-0 | Won 3 Won 1 |
| Minnesota | 0 | 2 | 0 | .000 | 75 | 92 102 | 0-1-0 | 0-1-0 | 0-1-0 | 0-0-0 | 0-2-0 | Lost 3 |
| | 0 | | | .000 | | 102 | 020 | 010 | 0.0 | 020 | 010 | |
| - | | | | 507 | | NFC Sou | | _ . | | | 5.14 | |
| Team | W | L | T | PCT | PF | PA 61 | Home | Road | NFC | | | Streak |
| Tampa Bay New Orleans | 2 1 | 1 2 | 0 0 | .667 .333 | 82 88 | 61 94 | 1-0-0 1-1-0 | 1-1-0 0-1-0 | 1-1-0 1-1-0 | 1-0-0 0-1-0 | 1-1-0 1-0-0 | Won 2 Lost 2 |
| Carolina | 1 | 2 | 0 | .333 | 68 | 94 81 | 0-1-0 | 1-1-0 | 0-1-0 | 0-1-0 | 0-1-0 | Won 1 |
| Atlanta | 0 | 3 | 0 | .000 | 90 | 108 | 0-2-0 | 0-1-0 | 0-3-0 | 0-0-0 | 0-0-0 | Lost 3 |
| | <u> </u> | <u> </u> | ~ | | | | <i></i> | | | | | |
| T a ana | 147 | | - | DOT | 55 | NFC We | | Decil | | 4 5 0 | | 04 |
| Team Soottlo | W 2 | L | T | PCT | PF | PA | Home | Road | NFC | AFC | | Streak |
| Seattle Arizona | 3 2 | 0 1 | 0 0 | 1.000 .667 | 111 77 | 86 61 | 2-0-0 1-1-0 | 1-0-0 1-0-0 | 2-0-0 2-1-0 | 1-0-0 0-0-0 | 0-0-0 1-0-0 | Won 3 Lost 1 |
| AIIZUIIA | | 1 | 0 | .007 | 11 | 01 | 1-1-0 | 1-0-0 | 2-1-0 | 0-0-0 | 1-0-0 | LUSLI |
| I A Rams | | 1 | 0 | 667 | 89 | 71 | | 1-0-0 | 2-0-0 | 0-1-0 | 0-0-0 | |
| L.A. Rams San Francisco | 2 2 2 | 1 1 | 0 0 | .667 .667 | 89 87 | 71 46 | 1-0-0 0-1-0 | 1-0-0 2-0-0 | 2-0-0 1-1-0 | 0-1-0 1-0-0 | 0-0-0 0-1-0 | Lost 1 Won 2 |

CHIEFS CLAIM LAMAR HUNT TROPHY FOR FIRST TIME IN FRANCHISE HISTORY



CHIEFS CLAIM LAMAR HUNT TROPHY, SUPER BOWL BOUND: For the first time in franchise history, the Chiefs secured the Lamar Hunt Trophy as the AFC champions. In doing so, Kansas City advances to the Super Bowl for the third time in franchise annals. It marks the first time since the 1969 season that the team will play in the NFL's championship game.

COLD KICKOFF: Sunday's kickoff temperature of 17 degrees was the fifthcoldest kickoff temp at Arrowhead Stadium since 1994. The kickoff wind chill was 5 degrees, tying for the sixth-coldest wind chill at kickoff at Arrowhead since 1994.

CHIEFS RECORD BOOK

COLDEST KICKOFF TEMPS, ARROWHEAD STADIUM, SINCE 1994

| 1. | 1 | Dec. 18, 2016 vs. Tennessee | L | 17-19 |
|----|----|-----------------------------|---|-------|
| 2. | 9 | Dec. 17, 2000 vs. Denver | W | 20-7 |
| 3. | 10 | Dec. 21, 2008 vs. Miami | L | 31-38 |
| 4. | 15 | Dec. 19, 2004 vs. Denver | W | 45-17 |
| 5. | 17 | Jan. 19, 2020 vs. Tennessee | W | 35-24 |

MAHOMES MOVES UP POSTSEASON CHARTS: QB Patrick Mahomes finished the game with 23 completions on 35 attempts for 294 passing yards and three passing touchdowns, good for a 120.4 passer rating.

Mahomes now has 1,188 passing yards in four postseason contests, moving him into third place on the Chiefs all-time postseason passing chart. According to ESPN Stats & Info, Mahomes is the first player in Chiefs franchise history to ever record multiple passing touchdowns and a rushing touchdown in a postseason game.

Mahomes owns 11 career postseason passing touchdowns, the most in franchise history. His three touchdown passes against Tennessee are tied for third in the Chiefs postseason record book for touchdowns in a single game (Joe Montana three vs. Houston, Jan. 16, 1994; Patrick Mahomes three vs. New England, Jan. 20, 2019). His 23 completions tonight give him 89 career postseason completions while his 35 attempts give him 142 career postseason attempts, both ranking third in franchise history.

CHIEFS RECORD BOOK

MOST PASSING YARDS, POSTSEASON, CAREER

| 1. | 1,497 | Len Dawson (8 games) | 1962-75 |
|----|-------|---------------------------|---------|
| 2. | 1,250 | Alex Smith (5 games) | 2013-17 |
| 3. | 1,188 | Patrick Mahomes (4 games) | 2017-19 |
| 4. | 1,014 | Joe Montana (4 games) | 1993-94 |
| 5. | 454 | Dave Krieg (4 games) | 1992-93 |

CHIEFS RECORD BOOK

MOST TOUCHDOWN PASSES, POSTSEASON, CAREER

| 1. | 11 | Patrick Mahomes (4 games) | 2017-19 |
|-----|----|---------------------------|---------|
| 2. | 9 | Alex Smith (5 games) | 2013-17 |
| 3. | 7 | Len Dawson (8 games) | 1962-75 |
| 4. | 6 | Joe Montana (4 games) | 1993-94 |
| 5t. | 2 | Steve DeBerg (3 games) | 1988-91 |
| | 2 | Dave Krieg (4 games) | 1992-93 |
| | 2 | Trent Green (2 games) | 2001-06 |
| | | | |

CHIEFS RECORD BOOK

MOST PASSES COMPLETED, POSTSEASON, CAREER

| 10001 | TAGOL | | OAILEIL |
|-------|-------|---------------------------|---------|
| 1. | 120 | Alex Smith (5 games) | 2013-17 |
| 2. | 107 | Len Dawson (8 games) | 1962-75 |
| 3. | 89 | Patrick Mahomes (4 games) | 2017-19 |
| 4. | 85 | Joe Montana (4 games) | 1993-94 |
| 5 | 33 | Dave Krieg (4 games) | 1002-03 |

5. 'e Krieg (4 games)

CHIEFS RECORD BOOK

MOST PASS ATTEMPTS, POSTSEASON, CAREER

| 1. | 188 | Len Dawson (8 games) | 1962-75 |
|----|-----|---------------------------|---------|
| 2. | 185 | Alex Smith (5 games) | 2013-17 |
| 3. | 142 | Patrick Mahomes (3 games) | 2017-19 |
| 4. | 141 | Joe Montana (4 games) | 1993-94 |
| 5. | 64 | Dave Krieg (4 games) | 1992-93 |

MAHOMES SCRAMBLES TO THE ENDZONE: QB Patrick Mahomes scored his second-career postseason rushing touchdown in Sunday's game on a 27-yard scramble. Mahomes scored a career tying high two



AFC CHAMPIONSHIP GAME NOTES: TENNESSEE TITANS

rushing touchdowns in the regular season. He rushed for a team-high 53 yards and one rushing touchdown in Sunday's game.

HILL FINDS THE ENDZONE TWICE: WR Tyreek Hill recorded his first multi-touchdown game in the postseason against the Titans, scoring on eight- and 20-yard passes from QB Patrick Mahomes. Hill owns three career postseason touchdowns (two receiving, one rushing). With 67 receiving yards in Sunday's game, Hill now has 303 receiving yards and 25 receptions in the postseason, both ranking as the fourth-most in Chiefs postseason history. Hill finished the game with five receptions for 67 yards and two receiving touchdowns. With his two receiving touchdowns coming in the first half of Sunday's AFC Championship Game, Hill and TE Travis Kelce (three TDs in first half vs. Houston, 1/12/20) become the first pair of teammates to each record a playoff game with multiple first-half receiving touchdowns in a single postseason since Colts wide receivers Marvin Harrison and Brandon Stokley accomplished the feat in the 2003 NFL postseason

CHIEFS RECORD BOOK

MOST RECEIVING YARDS, POSTSEASON, CAREER

| 1. | 589 | Travis Kelce (8 games) | 2013-19 |
|----|-----|------------------------|---------|
| 2. | 481 | Otis Taylor (7 games) | 1965-75 |
| 3. | 363 | J.J. Birden (8 games) | 1990-94 |
| 4. | 303 | Tyreek Hill (6 games) | 2016-19 |
| 5. | 266 | Keith Cash (6 games) | 1992-96 |

CHIEFS RECORD BOOK

| MOST PASS RECEPTIONS | , POSTSEASON, CAREER |
|----------------------|----------------------|
|----------------------|----------------------|

| 1. | 46 | Travis Kelce (8 games) | 2013-19 |
|-----|----|------------------------|---------|
| 2t. | 27 | Otis Taylor (7 games) | 1965-75 |
| | 27 | J.J. Birden (8 games) | 1990-94 |
| 4. | 25 | Tyreek Hill (6 games) | 2016-19 |
| 5. | 21 | Keith Cash (6 games) | 1992-96 |

WILLIAMS RUSHES IN: RB Damien Williams scored his third rushing touchdown of the 2019 postseason and fifth-career postseason rushing touchdown on a three-yard rush in Sunday's game. Williams owns four total touchdowns (three rushing, one receiving) in the 2019 postseason and eight total postseason touchdowns (five rushing, three receiving) with the Chiefs. His eight total touchdowns in the postseason are the most in team history, while his five rushing touchdowns in the postseason are also the most in franchise history. With 45 rushing yards in Sunday's game, Williams now owns 251 career postseason rushing yards, the second-most in Chiefs history. His 48 postseason points are the most in team annals. Williams finished the game with 17 rushes for 45 rushing yards and five receptions for 44 receiving yards with one rushing touchdown.

CHIEFS RECORD BOOK

MOST TOUCHDOWNS, POSTSEASON, CAREER

| 1. | 8 | Damien Williams (4 games) | 2018-19 |
|-----|---|---------------------------|---------|
| 2. | 5 | Travis Kelce (8 games) | 2013-19 |
| 3t. | 3 | Marcus Allen (6 games) | 1993-97 |
| | 3 | Mike Garrett (6 games) | 1966-70 |
| | 3 | Knile Davis (3 games) | 2013-16 |

CHIEFS RECORD BOOK

MOST RUSHING TOUCHDOWNS, POSTSEASON, CAREER 14/:11:-

| 1. | 5 | Damien vviillams (4 games) | 2018-19 |
|-----|---|----------------------------|---------|
| 2t. | 3 | Marcus Allen (6 games) | 1993-97 |
| | 3 | Mike Garrett (6 games) | 1966-70 |

CHIEFS RECORD BOOK

MOST RUSHING YARDS GAINED. POSTSEASON. CAREER

| | | | · · • • · · , · · · · · · · · |
|----|-----|---------------------------|-------------------------------|
| 1. | 386 | Marcus Allen (6 games) | 1993-97 |
| 2. | 251 | Damien Williams (4 games) | 2018-19 |
| 2. | 208 | Wendell Hayes (5 games) | 1968-74 |
| 4. | 197 | Barry Word (4 games) | 1990-92 |
| 5. | 186 | Mike Garrett (6 games) | 1966-70 |
| | | | |

CHIEFS RECORD BOOK

MOST POINTS, POSTSEASON, CAREER

| 1. | 48 | Damien Williams (4 games – 8 TDs) | 2018-19 |
|----|----|--|---------|
| 2. | 37 | Nick Lowery (8 games – 8 FGs, 13 PATs) | 1980-93 |
| 3. | 35 | Jan Stenerud (5 games – 9 FGs, 8 PATs) | 1967-79 |
| 4. | 31 | Harrison Butker (5 games – 3 FGs, 22 PATs) | 2017-19 |
| 5. | 30 | Travis Kelce (8 games – 5 TDs) | 2018-19 |

WATKINS HAULS IN LONG TOUCHDOWN: WR Sammy Watkins hauled in a 60-yard touchdown pass from QB Patrick Mahomes, marking his firstcareer postseason touchdown. Watkins notched is second-career 100-yard receiving postseason game Sunday, logging 114 receiving yards on seven receptions. His 114 receiving yards ties his postseason single-game high (114 vs. New England, 1/20/19). He joins TE Travis Kelce as the only other Chiefs player in franchise history to record multiple 100-yard receiving dames.

KPASSAGNON TAKES DOWN TANNEHILL TWICE: DE Tanoh Kpassagnon recorded his first-career postseason sacks in Sunday's game, taking down Titans QB Ryan Tannehill for a losses of eight and two yards. He finished the game with two solo tackles for loss, two quarterback hits and one pass defensed in addition to his 2.0 sacks.

CLARK SACKS TANNEHILL: DE Frank Clark took down Titans QB Ryan Tannehill for a loss of 17 yards in Sunday's game, marking his fourth sack of the 2019 postseason. Clark's 4.0 sacks with the Chiefs in the postseason are tied for the fourth-most in franchise history with LB Justin Houston. Clark finished Sunday's game with four tackles (one solo), one tackle for loss and one quarterback hit in addition to his sack.

CHIEFS RECORD BOOK

MOST SACKS, POSTSEASON, CAREER

| 1t. | 6.5 | Derrick Thomas (10 games) | 1989-99 |
|-----|-----|---------------------------|---------|
| | 6.5 | Neil Smith (9 games) | 1988-96 |
| 3. | 5.0 | Aaron Brown (6 games) | 1966-72 |
| 4t. | 4.0 | Frank Clark (2 games) | 2019 |
| | 4.0 | Justin Houston (7 games) | 2011-19 |
| 6. | 3.0 | Albert Lewis (6 games) | 1983-93 |
| | | | |

COLQUITT SETS CHIEFS POSTSEASON RECORD: With his appearance in Sunday's game, P Dustin Colquitt has played in 11 career postseason games with Kansas City, the most in franchise history. He punted three times for 122 yards (40.7 gross, 31.0 net). Colquitt owns the most punts in the postseason and the top punting average in team history for punters with at least 20 postseason punts with 1,838 punting yards on 41 punts, good for a 44.8 average.

CHIEFS RECORD BOOK

MOST GAMES PLAYED, POSTSEASON, CAREER

| 1. | 11 | Dustin Colquitt | 2005-19 |
|----|----|-----------------|---------|
| 2. | 10 | John Alt | 1984-96 |
| | | Tim Grunhard | 1990-00 |
| | | Dave Szott | 1990-00 |
| | | Derrick Thomas | 1989-99 |

CHIEFS RECORD BOOK

| MOST PUNTS, POSTSEASON, CAREER | MOST | PUNTS, | POSTSEASON, | CAREER |
|--------------------------------|------|--------|-------------|--------|
|--------------------------------|------|--------|-------------|--------|

| 1. | 41 | Dustin Colquitt (11 games) | 2005-19 |
|----|----|----------------------------|---------|
| 2. | 39 | Jerrel Wilson (7 games) | 1963-77 |
| 3. | 38 | Bryan Barker (7 games) | 1990-93 |
| 4. | 11 | Louie Aguiar (3 games) | 1994-98 |

CHIEFS RECORD BOOK

HIGHEST PUNTING AVERAGE, POSTSEASON, CAREER (20 PUNTS)

| 1. | 44.8 | Dustin Colquitt (11 games: 1,838-41) | 2005-19 |
|----|------|--------------------------------------|---------|
| 2. | 44.6 | Jerrel Wilson (7 games: 1,693-39) | 1963-77 |
| 3. | 42.4 | Bryan Barker (7 games: 1,613-38) | 1990-93 |

CHIEFS SCORING POSTSEASON POINTS: With 35 points in Sunday's game, the Chiefs become the first team since the 2017 Philadelphia Eagles to score at least 35 points in multiple playoff games in a single postseason run. The last team to accomplish the feat prior to the 2017 Eagles was the 2003 Indianapolis Colts.



SUPER BOWL LIV CHAMPIONS



CHIEFS WIN SUPER BOWL LIV: For the second time in franchise history, the Chiefs secured the Lombardi Trophy as Super Bowl champions. The 31-20 Super Bowl LIV victory over the San Francisco 49ers marked the first time the Chiefs have clinched the Lombardi Trophy since the 1969 season when Kansas City beat the Minnesota Vikings 23-7.

MAHOMES WINS SUPER BOWL LIV MVP: QB Patrick Mahomes finished the game with 26 completions on 42 attempts for 286 passing yards and two touchdowns, good for a 78.1 passer rating. Mahomes now has 1,474 passing yards in five postseason contests, moving him into second place on the Chiefs all-time postseason passing chart. Mahomes owns 13 career postseason passing touchdowns, the most in franchise history. Mahomes added a one-yard rushing touchdown in the first quarter of the game, marking the Chiefs first score of Super Bowl LIV. Mahomes owns two rushing touchdowns for the 2019 postseason and three for his postseason career. His three-career postseason rushing touchdowns are tied for the third-most postseason rushing touchdowns in franchise history with RBs Marcus Allen and Mike Garrett and are also tied for third-most overall touchdowns in Chiefs history. Mahomes finished the game with 29 rushing yards on nine attempts.

CHIEFS RECORD BOOK

MOST PASSING YARDS, POSTSEASON, CAREER

| 1. | 1,497 Len Dawson (8 games) | 1962-75 |
|----|---------------------------------|---------|
| 2. | 1,474 Patrick Mahomes (5 games) | 2017-19 |
| 2. | 1,250 Alex Smith (5 games) | 2013-17 |
| 4. | 1,014 Joe Montana (4 games) | 1993-94 |
| 5. | 454 Dave Krieg (4 games) | 1992-93 |

CHIEFS RECORD BOOK

| MOST TOUCHDOWN PASSES, POSTSEASON, CAREER | | | | | |
|---|----|---------------------------|---------|--|--|
| 1. | 13 | Patrick Mahomes (5 games) | 2017-19 | | |
| 2. | 9 | Alex Smith (5 games) | 2013-17 | | |
| 3. | 7 | Len Dawson (8 games) | 1962-75 | | |
| 4. | 6 | Joe Montana (4 games) | 1993-94 | | |
| 5t. | 2 | Steve DeBerg (3 games) | 1988-91 | | |
| | 2 | Dave Krieg (4 games) | 1992-93 | | |
| | 2 | Trent Green (2 games) | 2001-06 | | |

CHIEFS RECORD BOOK

MOST RUSHING TOUCHDOWNS, POSTSEASON, CAREER

| 1. | 6 | Damien Williams (5 games) | 2018-19 |
|-----|---|---------------------------|---------|
| 2t. | 3 | Patrick Mahomes (5 games) | 2017-19 |
| 3 | | Marcus Allen (6 games) | 1993-97 |
| | 3 | Mike Garrett (6 games) | 1966-70 |

CHIEFS RECORD BOOK

MOST TOUCHDOWNS, POSTSEASON, CAREER

| 1. | 10 | Damien Williams (5 games) | 2018-19 |
|-----|----|---------------------------|---------|
| 2. | 5 | Travis Kelce (8 games) | 2013-19 |
| 3t. | 3 | Patrick Mahomes (5 games) | 2017-19 |
| | 3 | Marcus Allen (6 games) | 1993-97 |
| | 3 | Mike Garrett (6 games) | 1966-70 |
| | 3 | Knile Davis (3 games) | 2013-16 |
| | 3 | Tyreek Hill (6 games) | 2016-19 |

WILLIAMS FINDS THE ENDZONE TWICE: RB Damien Williams scored twice in the Super Bowl LIV victory, the first coming on a five-yard pass from QB Patrick Mahomes and again in the final minutes of the game on a 38-yard touchdown run that sealed the win. Williams owns six total touch-

downs for the 2019 postseason (four rushing, two receiving) and 10 overall postseason touchdowns for his career with Kansas City (six rushing, four receiving). His 10 total touchdowns in the postseason are the most in team history, while his six rushing touchdowns in the postseason are also the most in franchise history. His four receiving touchdowns in the postseason with Kansas City are second-most in Chiefs history. With 104 rushing yards in the game, Williams now owns 355 career postseason rushing yards, the second-most in Chiefs history. Williams becomes the only Chiefs player in franchise history to record multiple 100-yard rushing games in the postseason. His 60 postseason points are the most in team annals. He added four receptions for 29 receiving yards.

CHIEFS RECORD BOOK

MOST TOUCHDOWNS, POSTSEASON, CAREER

| 1. | 10 | Damien Williams (5 games) | 2018-19 |
|-----|----|---------------------------|---------|
| 2. | 5 | Travis Kelce (9 games) | 2013-19 |
| 3t. | 3 | Patrick Mahomes (5 games) | 2017-19 |
| | 3 | Marcus Allen (6 games) | 1993-97 |
| | 3 | Mike Garrett (6 games) | 1966-70 |
| | 3 | Knile Davis (3 games) | 2013-16 |
| | 3 | Tyreek Hill (6 games) | 2016-19 |

CHIEFS RECORD BOOK

MOST RUSHING TOUCHDOWNS, POSTSEASON, CAREER

| 1. | 6 | Damien Williams (5 games) | 2018-19 |
|-----|---|---------------------------|---------|
| 2t. | 3 | Patrick Mahomes (5 games) | 2017-19 |
| | 3 | Marcus Allen (6 games) | 1993-97 |
| | 3 | Mike Garrett (6 games) | 1966-70 |

CHIEFS RECORD BOOK

| MOST RECEIVING TOUCHDOW | /NS, POSTSEASON, CAREER |
|-------------------------|-------------------------|
|-------------------------|-------------------------|

- 6 Travis Kelce (9 games) 2013-19 1 2. 4 Damien Williams (5 games) 2018-19
- CHIEFS RECORD BOOK

MOST RUSHING YARDS GAINED, POSTSEASON, CAREER

| INIO3 | I KUSI | TING TARDS GAINED, PUSTSE | ASUN, CAREE |
|-------|--------|---------------------------|-------------|
| 1. | 386 | Marcus Allen (6 games) | 1993-97 |
| 2. | 355 | Damien Williams (5 games) | 2018-19 |
| 3. | 208 | Wendell Hayes (5 games) | 1968-74 |
| 4. | 197 | Barry Word (4 games) | 1990-92 |
| 5. | 186 | Mike Garrett (6 games) | 1966-70 |
| | | | |

CHIEFS RECORD BOOK

3.

MOST POINTS, POSTSEASON, CAREER

| 1. | 60 | Damien Williams (5 games – 10 TDs) | 2018-19 |
|----|----|--|---------|
| 2. | 38 | Harrison Butker (6 games – 4 FGs, 26 PATs) | 2017-19 |

- 37 Nick Lowery (8 games – 8 FGs, 13 PATs) 1980-93
- 36 Travis Kelce (9 games – 6 TDs) 2018-19
- 4. 5. 35 Jan Stenerud (5 games – 9 FGs, 8 PATs) 1967-79

BREELAND TAKES IT AWAY: CB Bashaud Breeland recorded his firstcareer postseason interception in the game, picking off 49ers QB Jimmy Garoppolo at the 43-yard line and returning it one yard. Breeland's interception marked the Chiefs first interception of the 2019 postseason. He finished the game with a team-high seven tackles (six solo), including two for loss, one pass defensed and one interception.

KELCE FINDS THE ENDZONE: TE Travis Kelce scored his fourth receiving touchdown of the 2019 postseason on a one-yard pass from QB Patrick



SUPER BOWL LIV CHAMPIONS



Mahomes. Kelce owns six career-receiving touchdowns in the postseason, the most in franchise history. His six touchdowns in the postseason are the second-most overall touchdowns in postseason history. Kelce owns 36 total postseason points, the fourth-most in franchise history. He finished the game with 43 receiving yards on six receptions with one touchdown.

CHIEFS RECORD BOOK

| I RECE | EIVING TOUCHDOWNS, POSTSE | ASON, CARE | ER |
|--------|---|---|---|
| 6 | Travis Kelce (9 games) | 2013-19 | |
| 4 | Damien Williams (5 games) | 2018-19 | |
| | | | |
| FS RE | CORD BOOK | | |
| Γ ΤΟυς | CHDOWNS, POSTSEASON, CAR | EER | |
| 10 | Damien Williams (5 games) | 2018-19 | |
| 6 | Travis Kelce (9 games) | 2013-19 | |
| 3 | Patrick Mahomes (5 games) | 2017-19 | |
| | Marcus Allen (6 games) | 1993-97 | |
| 3 | Mike Garrett (6 games) | 1966-70 | |
| 3 | Knile Davis (3 games) | 2013-16 | |
| 3 | Tyreek Hill (6 games) | 2016-19 | |
| | | | |
| | | | |
| | | | 2018-19 |
| | | | |
| | | , | 2017-19 |
| | , | 13 PATs) | 1980-93 |
| 36 | Travis Kelce (9 games – 6 TDs) | | 2018-19 |
| 35 | Jan Stenerud (5 games – 9 FGs | , 8 PATs) | 1967-79 |
| | | rank Clark not | shad his fifth |
| | 6 4 FS RE TOU 6 3 3 3 3 SFS RE FOIN 60 38 37 36 35 | 6 Travis Kelce (9 games) 4 Damien Williams (5 games) 4 Damien Williams (5 games) FS RECORD BOOK 10 Damien Williams (5 games) 6 Travis Kelce (9 games) 3 Patrick Mahomes (5 games) 6 Marcus Allen (6 games) 3 Mike Garrett (6 games) 3 Knile Davis (3 games) 3 Tyreek Hill (6 games) 3 Tyreek Hill (6 games) 5 RECORD BOOK FPOINTS, POSTSEASON, CAREER 60 Damien Williams (5 games – 10 38 Harrison Butker (6 games – 4 FG 37 Nick Lowery (8 games – 8 FGs, 36 Travis Kelce (9 games – 6 TDs) 35 Jan Stenerud (5 games – 9 FGs | 4Damien Williams (5 games)2018-19FS RECORD BOOK TOUCHDOWNS, POSTSEASON, CAREER10Damien Williams (5 games)2018-196Travis Kelce (9 games)2013-193Patrick Mahomes (5 games)2017-19Marcus Allen (6 games)1993-973Mike Garrett (6 games)1966-703Knile Davis (3 games)2013-163Tyreek Hill (6 games)2016-19FS RECORD BOOK T POINTS, POSTSEASON, CAREER60Damien Williams (5 games – 10 TDs)38Harrison Butker (6 games – 4 FGs, 26 PATs)37Nick Lowery (8 games – 8 FGs, 13 PATs)36Travis Kelce (9 games – 6 TDs) |

CLARK TAKES DOWN GAROPPOLO: DE Frank Clark notched his fifth sack of the postseason in the win, taking down 49ers QB Jimmy Garoppolo for a loss of nine yards. Clark's 5.0 career sacks with Kansas City in the postseason are tied for the third-most in Chiefs history with DE Aaron Brown. Clark finished game with one tackle for loss, two quarterback pressures and 1.0 sack.

FULLER TAKES IT AWAY: CB Kendall Fuller recorded his first-career postseason interception in the game, picking off 49ers QB Jimmy Garoppolo at the Kansas City 41-yard line to seal the Chiefs Super Bowl LIV victory. Fuller finished the game with four tackles (three solo), two passes defensed and one interception.

COLQUITT CONTINUES POSTSEASON APPEARANCE CLIME: With his appearance in Super Bowl LIV, P Dustin Colquitt has played in 12 career postseason games with Kansas City, the most in franchise history. He punted two times for 100 yards (50.0 gross, 40.0 net). Colquitt owns the most punts in the postseason and the top punting average in team history for punters with at least 20 postseason punts with 1,938 punting yards on 43 punts, good for a 45.1 average.

CHIEFS RECORD BOOK

| MOST | Г GAM | ES PLAYED, POSTSE | ASON, CAREER |
|------|-------|-------------------|--------------|
| 1. | 12 | Dustin Colquitt | 2005-19 |
| 2t. | 10 | John Alt | 1984-96 |
| | | Tim Grunhard | 1990-00 |
| | | Dave Szott | 1990-00 |
| | | Derrick Thomas | 1989-99 |
| 6t. | 9 | Dan Saleaumua | 1989-96 |
| | | Tracy Simien | 1991-97 |
| | | Neil Smith | 1988-96 |
| | | Travis Kelce | 2013-19 |
| | | Daniel Sorensen | 2014-19 |
| | | | |

MOST PUNTS, POSTSEASON, CAREER

| 1. | 43 | Dustin Colquitt (12 games) | 2005-19 |
|----|----|----------------------------|---------|
| 2. | 39 | Jerrel Wilson (7 games) | 1963-77 |
| 3. | 38 | Bryan Barker (7 games) | 1990-93 |
| 4. | 11 | Louie Aguiar (3 games) | 1994-98 |
| | | | |

CHIEFS RECORD BOOK

4

HIGHEST PUNTING AVERAGE, POSTSEASON, CAREER (20 PUNTS)

| 1. | 45.1 | Dustin Colquitt (12 games: 1,938-43) | 2005-19 |
|----|------|--------------------------------------|---------|
| 2. | 44.6 | Jerrel Wilson (7 games: 1,693-39) | 1963-77 |
| 3. | 42.4 | Bryan Barker (7 games: 1,613-38) | 1990-93 |

BUTKER SETS PERSONAL POSTSEASON RECORD: With seven points (one FG, four PATs) in the game, K Harrison Butker owns 21 points for the 2019 postseason, the most of his career. He owns 38 total postseason

points, the second-most in Chiefs postseason history. His 26 PATs are the most in franchise history.

CHIEFS RECORD BOOK

MOST POINTS, POSTSEASON, CAREER

- 1. 60 Damien Williams (5 games 10 TDs) 2018-19
- 2. 38 Harrison Butker (6 games 4 FGs, 26 PATs) 2017-19
- 3. 37 Nick Lowery (8 games 8 FGs, 13 PATs) 1980-93
- 4.
 36
 Travis Kelce (9 games 6 TDs)
 2018-19

 5.
 35
 Jan Stenerud (5 games 9 FGs, 8 PATs)
 1967-79
- 5.000 = 5103, 01713 = 1001-10

CHIEFS RECORD BOOK

MOST POINTS AFTER TOUCHDOWN, POSTSEASON, CAREER

| 1. | 26 | Harrison Butker (6 games – 27 att.) | 2017-19 |
|----|----|-------------------------------------|---------|
| 2. | 13 | Nick Lowery (8 games – 14 att.) | 1980-93 |
| 3. | 8 | Jan Stenerud (5 games – 8 att.) | 1967-79 |
| 4. | 6 | Ryan Succop (2 games – 8 att.) | 2009-13 |
| | | Cairo Santos (3 games – 6 att.) | 2014-17 |



THE CROWN JEWEL OF CHIEFS KINGDOM



The Chiefs 2019 World Championship ring, produced by Jostens for Super Bowl LIV, is full of symbolism, as well as nods to the team's history, in addition to highlighting the club's title journey last season.

Made out of 10 karat white and yellow gold, there are a total of 255 diamonds and 36 genuine rubies for a total of 10.5 carats of gemstones.



AFL titles, among other features.

CHIEFS IN THE POSTSEASON

CHIEFS PLAYOFF APPEARANCES BY THE NUMBERS

| World Championships | |
|-------------------------|-----------|
| | |
| AFC Championships | |
| | |
| | |
| Total Playoff Games | |
| All-Time Playoff Record | |
| | |
| | ances |
| | pearances |
| | |





| GAME-E | SY-GAME RE S | SULTS | |
|----------|---------------------|-----------------------------|-----------------|
| DATE | OPPONENT | GAME | RESULT |
| 12/23/62 | Houston | 1962 AFL Championship | W, 20-17 (OT) |
| 1/1/67 | Buffalo | 1966 AFL Championship | W, 31-7 |
| 1/15/67 | Green Bay | Super Bowl I | L, 10-35 |
| 12/22/68 | Oakland | 1968 AFL Divisional | L, 6-41 |
| 12/20/69 | N.Y. Jets | 1969 AFL Divisional | W, 13-6 |
| 1/4/70 | Oakland | 1969 AFL Championship | W, 17-7 |
| 1/11/70 | Minnesota | Super Bowl IV (New Orleans) | W, 23-7 |
| 12/25/71 | Miami | 1971 AFC Divisional | L, 24-27 (2 OT) |
| 12/28/86 | N.Y. Jets | 1986 AFC Wild Card | L, 15-35 |
| 1/5/91 | Miami | 1990 AFC Wild Card | L, 16-17 |
| 12/28/91 | L.A. Raiders | 1991 AFC Wild Card | W, 10-6 |
| 1/5/92 | Buffalo | 1991 AFC Divisional | L, 14-37 |
| 1/2/93 | San Diego | 1992 AFC Wild Card | L, 0-17 |
| 1/8/94 | Pittsburgh | 1993 AFC Wild Card | W, 27-24 (OT) |
| 1/16/94 | Houston | 1993 AFC Divisional | W, 28-20 |
| 1/23/94 | Buffalo | 1993 AFC Championship | L, 13-30 |
| 12/31/94 | Miami | 1994 AFC Wild Card | L, 17-27 |
| 1/7/96 | Indianapolis | 1995 AFC Divisional | L, 7-10 |
| 1/4/98 | Denver | 1997 AFC Divisional | L, 10-14 |
| 1/11/04 | Indianapolis | 2003 AFC Divisional | L, 31-38 |
| 1/6/07 | Indianapolis | 2006 AFC Wild Card | L, 8-23 |
| 1/9/11 | Baltimore | 2010 AFC Wild Card | L, 7-30 |
| 1/4/14 | Indianapolis | 2013 AFC Wild Card | L, 44-45 |
| 1/9/16 | Houston | 2015 AFC Wild Card | W, 30-0 |
| 1/16/16 | New England | 2015 AFC Divisional | L, 20-27 |
| 1/15/17 | Pittsburgh | 2016 AFC Divisional | L, 16-18 |
| 1/6/18 | Tennessee | 2017 AFC Wild Card | L, 21-22 |
| 1/12/19 | Indianapolis | 2018 AFC Divisional | W, 31-13 |
| 1/20/19 | New England | 2018 AFC Championship | L, 31-37 (OT) |
| 1/12/20 | Houston Texans | 2019 AFC Divisional | W, 51-31 |
| 1/19/20 | Tennessee Titans | 2019 AFC Championship | W, 35-24 |
| 2/2/20 | San Francisco 49ers | Super Bowl LIV (Miami) | W, 31-20 |

- Bold Denotes Home Games

HOME RECORD IN POSTSEASON: 5-8 (Last Win Jan. 19, 2020 vs. Titans) AWAY RECORD IN POSTSEASON: 6-10 (Last Win Jan. 9, 2016 at Houston) SUPER BOWLS (NEUTRAL SITE): 2-1 (Last Win Feb. 2, 2020 in Miami) *The Chiefs franchise was located in Dallas and known as the Texans from 1960-62.

RECORD VS. ALL PLAYOFF OPPONENTS

| TEAM | RECORD | LAST MEETING | RESULT |
|--------------------|--------|----------------------|---------------|
| Baltimore | 0-1 | '10 AFC Wild Card | L, 7-30 |
| Buffalo | 1-2 | '93 AFC Championship | L, 30-13 |
| Denver | 0-1 | '97 AFC Divisional | L, 10-14 |
| Green Bay | 0-1 | Super Bowl I | L, 10-35 |
| Oilers/Titans | 3-1 | '19 AFC Championship | W, 35-24 |
| Houston Texans | 2-0 | '19 AFC Divisional | W, 51-31 |
| Indianapolis | 1-4 | '18 AFC Divisional | W, 31-13 |
| Miami | 0-3 | '94 AFC First Round | L, 27-17 |
| Minnesota | 1-0 | Super Bowl IV | W, 23-7 |
| New England | 0-2 | '18 AFC Championship | L, 31-37 (OT) |
| N.Y. Jets | 1-1 | '86 AFC Wild Card | L, 35-15 |
| Oakland/LA Raiders | 2-1 | '91 AFC First Round | W, 10-6 |
| Pittsburgh | 1-1 | '16 AFC Divisional | L, 16-18 |
| San Diego | 0-1 | '92 AFC First Round | L, 17-0 |
| San Francisco | 1-0 | Super Bowl LIV | W, 31-20 |





CUMULATIVE STATS & GAME SUMMARIES

KANSAS CITY CHIEFS / WEEK 3 / THROUGH MONDAY, SEPTEMBER 28, 2020

| | | | * DUQUENO | |
|-----------------------------------|--------------------------|------------|------------------------------|--|
| WON 3, LOST 0 09/10 W 34-20 | Houston | 15 895 | * RUSHING Edwards-Helaire | No. Yds Avg Long TD 55 240 4.4 27t 1 |
| | at L.A. Chargers | | Mahomes | |
| 09/28 W 34-20 | at Baltimore | | T. Hill | 3 34 11.3 22 0 |
| 10/04 | New England | | D. Thompson | 6 32 5.3 14 0 |
| 10/11 | Las Vegas | | Darre. Williams | 9 29 3.2 7 0 |
| 10/15 | at Buffalo | | Hardman | 1 3 3.0 3 0 |
| 10/25 | at Denver | | Watkins | 1 3 3.0 3 0 |
| 11/01 | N.Y. Jets | | Sherman | 2 2 1.0 2 0 |
| 11/08 | Carolina at Las Vegas | | TEAM OPPONENTS | 87 423 4.9 27t 2 87 459 5.3 30 3 |
| 11/22 11/29 | at Tampa Bay | | * RECEIVING | No. Yds Avg Long TD |
| 12/06 | Denver | | Kelce | 21 227 10.8 29 2 |
| 12/13 | at Miami | | T. Hill | 15 222 14.8 54t 3 |
| 12/20 | at New Orleans | | Watkins | 15 155 10.3 19 1 |
| 12/27 | Atlanta | | Edwards-Helaire | 11 102 9.3 24 0 |
| 01/03 | L.A. Chargers | | Hardman | 7 117 16.7 49t 1 |
| | | Opp. | Robinson | 6 48 8.0 14 0 |
| TOTAL FIRST DOWN | | 65 | Darre. Williams | 5 20 4.0 12 0 |
| Rushing | 22 53 | 29 32 | Sherman Fisher | 1 5 5.0 5t 1 1 2 2.0 2t 1 |
| Passing Penalty | 5 | 4 | TEAM | 82 898 11.0 54t 9 |
| 3rd Down: Made | | 13/32 | OPPONENTS | 57 661 11.6 35 3 |
| 3rd Down Pct. | 58.5 | 40.6 | * INTERCEPTIONS | No. Yds Avg Long TD |
| 4th Down: Made | | 2/4 | Sneed | 2 39 19.5 39 0 |
| 4th Down Pct. | 50.0 | 50.0 | TEAM | 2 39 19.5 39 0 |
| POSSESSION AVG. | 31:03 | 28:57 | OPPONENTS | 0 0 0 |
| TOTAL NET YARDS | 1300 | 1067 | * PUNTING | No. Yds Avg Net TB In Lg B |
| Avg. Per Game | 433.3 | 355.7 | Townsend | 9 415 46.1 37.4 2 3 58 0 |
| Total Plays | 210 6.2 | 190 5.6 | TEAM OPPONENTS | 9 415 46.1 37.4 2 3 58 0 9 401 44.6 42.0 0 4 61 0 |
| Avg. Per Play NET YARDS RUSHIN | | 459 | * PUNT RETURNS | 9 401 44.6 42.0 0 4 61 0 Ret FC Yds Avg Long TD |
| Avg. Per Game | 141.0 | 153.0 | Hardman | 2 4 23 11.5 16 0 |
| Total Rushes | 87 | 87 | TEAM | 2 4 23 11.5 16 0 |
| NET YARDS PASSIN | G 877 | 608 | OPPONENTS | 3 2 38 12.7 19 0 |
| Avg. Per Game | 292.3 | 202.7 | * KICKOFF RETURNS | No. Yds Avg Long TD |
| Sacked/Yards L | | 10/53 | Hardman | 3 70 23.3 31 0 |
| Gross Yards | 898 | 661 | Watts | 1 28 28.0 28 0 |
| Att./Completio | | 93/57 | TEAM | 4 98 24.5 31 0 9 270 30.0 93t 1 |
| Completion Pct Had Intercepte | | 61.3 2 | OPPONENTS * FIELD GOALS | 9 270 30.0 93t 1 1-19 20-29 30-39 40-49 50+ |
| PUNTS/AVERAGE | 9/46.1 | 9/44.6 | Butker | 1/1 $1/1$ $1/1$ $1/1$ $0/1$ $2/2$ |
| NET PUNTING AVG. | | 9/42.0 | TEAM | 1/1 $1/1$ $1/1$ $0/1$ $2/2$ |
| PENALTIES/YARDS | 18/133 | 17/122 | OPPONENTS | 0/0 2/2 0/0 2/2 0/1 |
| FUMBLES/BALL LOS | T 1/1 | 4/1 | Butker: (29G,19G)(| 58G,30G,58G)(42N) |
| TOUCHDOWNS | 11 | 7 | OPP: (51N)(41G,23G |)(26G,42G) |
| Rushing | 2 | 3 | | |
| Passing | 9 | 3 | | |
| Returns | | 1 | | |
| * SCORE BY PERIO TEAM | DS Q1 Q2 Q3 6 44 10 | 28 3 91 | | |
| OPPONENTS | 17 14 6 | 23 0 60 | | |
| | D-Ru-Pa-Rt K-PAT | FG S PTS | | |
| | 0 0 0 0 8/10 | 5/6023 | | |
| | 3 0 3 0 | 0 18 | | |
| Kelce | 2 0 2 0 | 0 12 | | |
| | 1 0 1 0 | 0 8 | | |
| Edwards-Helaire Fisher | 1 1 0 0 1 0 1 0 | 06 | | |
| | 1 1 0 0 | 0 6 | | |
| | 1 0 1 0 | 0 6 | | |
| | 1 0 1 0 | 0 6 | | |
| | 1 2 9 0 8/10 | 5/6091 | | |
| | | 4/5060 | | |
| | an, TM 1-1, OPP 0 | | | |
| | , Clark 2, Charlt | | | |
| | 1, O'Daniel 1, O | KaIOr U.5, | | |
| TM 10, OPP 2 FUM/LOST: D. Tho | $m_{DSOD} 1/1$ | | | |
| 7 0 M LOOI • D. 1110 | ""POOII 1/1 | | | |
| * PASSING | Att Cmp | Yds Cmp% | Yds/Att TD TD% I | nt Int% Long Sack/Lost Rating |
| Mahomes | | 2 898 67.8 | | |
| TEAM | | 2 898 67.8 | | |
| OPPONENTS | 93 5 | 7 661 61.3 | 3 7.11 3 3.2 | 2 2.2 35 10/ 53 84.6 |
| | | | | |

DEFENSIVE STATS

| | | | (Tł | IROUGI | WE | EK 3) | | | | | |
|------|-------------------|----------|----------------|--------|------------|----------------------|-----------|------|------|-----------|----|
| POS. | PLAYER | SOLO | | TOTAL | | | DS. PR | | FF | INT./YDS. | PD |
| LB | A. Hitchens | 11 | 10 | 21 | 0 | 0.0/0.0 | | 0 | 0 | 0/0 | 1 |
| LB | D. Wilson | 11 | 7 | 18 | 1 | 0.0/0.0 | - | 0 | 1 | 0/0 | 1 |
| S | T. Mathieu | 10 | 8 | 18 | 0 | 0.0/0.0 | 2 | 0 | 0 | 0/0 | 1 |
| DT | C. Jones | 8 | 4 | 12 | 0 | 3.5/11.0 | | 0 | 2 | 0/0 | 0 |
| S | D. Sorensen | 10 | 1 | 11 | 0 | 0.0/0.0 | 1 | 0 | 0 | 0/0 | 0 |
| LB | B. Niemann | 7 | 4 | 11 | 1 | 1.0/8.0 | 1 | 1 | 0 | 0/0 | 0 |
| S | J. Thornhill | 7 | 4 | 11 | 0 | 0.0/0.0 | 1 | 0 | 0 | 0/0 | 0 |
| DT | D. Nnadi | 1 | 10 | 11 | 0 | 0.0/0.0 | 0 | 0 | 0 | 0/0 | 0 |
| CB | L. Sneed | 9 | 1 | 10 | 0 | 0.0/0.0 | 0 | 0 | 0 | 2/39 | 3 |
| СВ | R. Fenton | 7 | 2 | 9 | 0 | 0.0/0.0 | 0 | 0 | 0 | 0/0 | 0 |
| DE | M. Danna | 6 | 2 | 8 | 1 | 1.0/14.0 |) 1 | 0 | 0 | 0/0 | 0 |
| S | T. Thompson | 6 | 2 | 8 | 0 | 0.0/0.0 | 0 | 0 | 0 | 0/0 | 0 |
| DT | T. Wharton | 5 | 2 | 7 | 1 | 0.0/0.0 | 0 | 0 | 0 | 0/0 | 0 |
| DE | F. Clark | 4 | 2 | 6 | 2 | 2.0/12.0 |) 1 | 0 | 0 | 0/0 | 0 |
| DE | T. Kpassagnon | 3 | 2 | 5 | 0 | 0.0/0.0 | 1 | 0 | 0 | 0/0 | 1 |
| СВ | A. Hamilton | 3 | 0 | 3 | 0 | 0.0/0.0 | 0 | 0 | 0 | 0/0 | 0 |
| LB | D. O'Daniel | 2 | 0 | 2 | 1 | 1.0/5.0 | 1 | 0 | 0 | 0/0 | 0 |
| СВ | C. Ward | 2 | 0 | 2 | 0 | 0.0/0.0 | 0 | 0 | 0 | 0/0 | 1 |
| DE | T. Charlton | 1 | 1 | 2 | 1 | 1.0/1.0 | 2 | 0 | 0 | 0/0 | 0 |
| LB | W. Gay | 0 | 1 | 1 | 0 | 0.0/0.0 | 0 | 0 | 0 | 0/0 | 0 |
| DE | A. Okafor | 0 | 1 | 1 | 0 | 0.5/2.0 | 2 | 0 | 0 | 0/0 | 0 |
| DT | M. Pennel | 0 | 1 | 1 | 0 | 0.0/0.0 | 0 | 0 | 0 | 0/0 | 0 |
| | TOTALS | 113 | 65 | 178 | 8 | 10.0/53. | 0 19 | 1 | 3 | 2/39 | 8 |
| 2020 | REGULAR SEASON CH | IIEFS SP | ECIAL T | EAMS S | TATS | | DEFEN | SIVE | SCOP | RES | |
| POS. | PLAYER | ТК | | | TAL | INT (0) | | | | | |
| LB | O'Daniel, Dorian | 3 | | | 5 | FR (0) Safety (0) | | | | | |
| RB | Thompson, Darwin | 2 | | | 2 | - | SPECIAL T | FΔMS | BIG | ΡΙΔΥς | |
| TE | Keizer, Nick | 1 | | | 2 | FR (0) | | | | | |
| WR | Kemp, Marcus | 1 | | | 2 | | | | | | |
| LB | Gay, Willie | 1 | | | 1 | | | | | | |
| S | Thompson, Tedric | 1 | | | 1 | | | | | | |
| | TOTALS | 9 | | 4 1 | L 3 | | | | | | |

2020 REGULAR SEASON KANSAS CITY CHIEFS DEFENSIVE STATS (THROUGH WEEK 3)

\$

Regular Season defensive and special teams statistics are based on press box statistics.

| WF WF | EK 1: |
|---|---|
| | Texans 20 |
| | rowhead Stadium • 15,895 🛛 💓 🛛 |
| Houston Texans | 7 0 0 13 — 20 |
| Kansas City Chiefs | 0 17 7 10 — 34 |
| HOU — Da.Johnson 19 yd. run (K.Fairbairn kick) (9-80, 5:12) KC — T.Kelce 6 yd. pass from P.Mahomes (H.Butker kick) | RUSHING |
| (11-75, 5:41) | KC — C. Edwards-Helaire 25-138, TD; D. Williams 7-23; S. Watkins 1-3; A. Sherman 1-2 |
| KC – S.Watkins 2 yd. pass from P.Mahomes (H.Butker kick) (16-91, 9:04) | HOU — D. Johnson 11-77, TD; D. Watson 6-27, TD; D. Johnson 5-14 |
| KC H.Butker 29 yd. Field Goal (4-48, 0:25) KC C.Edwards-Helaire 27 yd. run (H.Butker kick) (7-75, 4:07) | RECEIVING |
| KC – C.Edwards-helding 27 yd. run (h.Butker kick) $(775, 4:07)$ KC – T.Hill 3 yd. pass from P.Mahomes (H.Butker kick) (6-17, 2:50) | KC — S. Watkins 7-82, TD; T. Kelce 6-50, TD; T. Hill 5-46, TD; D. Robinson 3-20; D. Williams 2-7; M. Hardman 1-6 HOU — W. Fuller V 8-112; J. Akins 2-39, TD; D. Johnson 3-32; R. |
| HOU – J.Akins 19 yd. pass from D.Watson (pass failed) (10-75, 4:10) | Cobb 2-23; B. Cooks 2-20; D. Fells 2-19; D. Carter 1-8 PASSING |
| HOU – D.Watson 1 yd. run (K.Fairbairn kick) (7-65, 2:51) | KC — P. Mahomes 32-24-211, 3 TDs, 0 INT |
| KC— H.Butker 19 yd. Field Goal (6-19, 2:08)TEAM STATISTICSTEXANSCHIEFS | HOU — D. Watson 32-20-253, TD, 1 INT INTERCEPTIONS |
| First Downs | KC – L. Sneed 1 |
| Total Net Yards 360 369 Purpos (Net Yords 22/118 24/166 | HOU – None |
| Rushes/Net Yards 34/166 Net Passing 242 203 | SACKS KC — C. Jones 1.5; F. Clark 1.0; D. O'Daniel 1.0; A. Okafor 0.5 |
| Pass Attempts/Completions 32/20 32/24 | HOU – J. Martin 1.0 |
| Had Intercepted 1 0 | FIELD GOALS |
| Sacked/Yards Lost 4/11 1/8 | KC — H. Butker (29) (19) |
| Punts/Average 3/41.0 3/45.3 Penalties/Yards 5/37 1/5 | HOU — K. Fairbairn 51WR |
| Fumbles/Lost | |
| Possession Time | |
| Possession nine | |
| WEEK | 2: |
| WEEK Chiefs 23, Ch | argers 20 🦯 🦳 |
| WEEK | argers 20 🦯 🦳 |
| WEEK Chiefs 23, Ch September 20, 2020 Kansas City Chiefs | argers 20 Image: SoFi Stadium • 0 Image: SoFi Stadium • 0 Image: SoFi Stadium • 0 |
| WEEK Chiefs 23, Ch September 20, 2020 • Kansas City Chiefs Los Angeles Chargers | argers 20 Image: SoFi Stadium • 0 Image: SoFi Stadium • 0 Image: SoFi Stadium • 0 |
| WEEK Chiefs 23, Ch September 20, 2020 Kansas City Chiefs Los Angeles Chargers LAC – J.Herbert 4 yd. run (M.Badgley kick) (8-79, 3:37) KC – T.Kelce 10 yd. pass from P.Mahomes (kick blocked) (10-73, | argers 20 SoFi Stadium • 0 0 6 3 11 3 - 23 7 7 3 3 0 - 20 RUSHING KC - P. Mahomes 6-54; C. Edwards-Helaire 10-38; D. Thompson |
| WEEK Chiefs 23, Ch September 20, 2020 • Kansas City Chiefs Los Angeles Chargers LAC – J.Herbert 4 yd. run (M.Badgley kick) (8-79, 3:37) | argers 20 SoFi Stadium • 0 0 6 3 11 3 - 23 7 7 3 3 0 - 20 RUSHING |
| WEEK Chiefs 23, Ch September 20, 2020 Kansas City Chiefs Los Angeles Chargers LAC – J.Herbert 4 yd. run (M.Badgley kick) (8-79, 3:37) KC – T.Kelce 10 yd. pass from P.Mahomes (kick blocked) (10-73, 4:36) LAC – J.Guyton 14 yd. pass from J.Herbert (M.Badgley kick) (11-71, 6:21) LAC – M.Badgley 41 yd. Field Goal (12-57, 4:50) | argers 20 SoFi Stadium • 0 0 6 3 11 3 - 23 7 7 3 3 0 - 20 RUSHING KC - P. Mahomes 6-54; C. Edwards-Helaire 10-38; D. Thompson 4-21; T. Hill 1-9; M. Hardman 1-3 LAC - A. Ekeler 16-93; J. Kelley 23-64; J. Herbert 4-18, TD; J. Reed 1-8 RECEIVING |
| WEEK Chiefs 23, Ch September 20, 2020 Kansas City Chiefs Los Angeles Chargers LAC – J.Herbert 4 yd. run (M.Badgley kick) (8-79, 3:37) KC – T.Kelce 10 yd. pass from P.Mahomes (kick blocked) (10-73, 4:36) LAC – J.Guyton 14 yd. pass from J.Herbert (M.Badgley kick) (11-71, 6:21) LAC – M.Badgley 41 yd. Field Goal (12-57, 4:50) KC – T.Hill 54 yd. pass from P.Mahomes (P.Mahomes-M.Hardman | argers 20 SoFi Stadium • 0 0 6 3 11 3 - 23 7 7 3 3 0 - 20 RUSHING KC - P. Mahomes 6-54; C. Edwards-Helaire 10-38; D. Thompson 4-21; T. Hill 1-9; M. Hardman 1-3 LAC - A. Ekeler 16-93; J. Kelley 23-64; J. Herbert 4-18, TD; J. Reed 1-8 RECEIVING KC - T. Hill 5-99, TD; T. Kelce 9-90, TD; C. Edwards-Helaire 6-32; M. Hardman 2-30; D. Robinson 3-28; D. Williams 1-12; S. |
| WEEK Chiefs 23, Ch September 20, 2020 Kansas City Chiefs Los Angeles Chargers LAC – J.Herbert 4 yd. run (M.Badgley kick) (8-79, 3:37) KC – T.Kelce 10 yd. pass from P.Mahomes (kick blocked) (10-73, 4:36) LAC – J.Guyton 14 yd. pass from J.Herbert (M.Badgley kick) (11-71, 6:21) LAC – M.Badgley 41 yd. Field Goal (12-57, 4:50) KC – H.Butker 58 yd. Field Goal (9-35, 4:56) | argers 20 SoFi Stadium • 0 0 6 3 11 3 - 23 7 7 3 3 0 - 20 RUSHING KC - P. Mahomes 6-54; C. Edwards-Helaire 10-38; D. Thompson 4-21; T. Hill 1-9; M. Hardman 1-3 LAC - A. Ekeler 16-93; J. Kelley 23-64; J. Herbert 4-18, TD; J. Reed 1-8 RECEIVING KC - T. Hill 5-99, TD; T. Kelce 9-90, TD; C. Edwards-Helaire 6-32; |
| WEEK Chiefs 23, Ch September 20, 2020 Kansas City Chiefs Los Angeles Chargers LAC – J.Herbert 4 yd. run (M.Badgley kick) (8-79, 3:37) KC – T.Kelce 10 yd. pass from P.Mahomes (kick blocked) (10-73, 4:36) LAC – J.Guyton 14 yd. pass from J.Herbert (M.Badgley kick) (11-71, 6:21) LAC – M.Badgley 41 yd. Field Goal (12-57, 4:50) KC – H.Butker 58 yd. Field Goal (9-35, 4:56) KC – T.Hill 54 yd. pass from P.Mahomes (P.Mahomes-M.Hardman pass) (6-95, 2:31) LAC – M.Badgley 23 yd. Field Goal (17-82,10:21) KC – H.Butker 30 yd. Field Goal (12-63, 2:27) | argers 20 SoFi Stadium • 0 0 6 3 11 3 - 23 7 7 3 3 0 - 20 RUSHING KC - P. Mahomes 6-54; C. Edwards-Helaire 10-38; D. Thompson 4-21; T. Hill 1-9; M. Hardman 1-3 LAC - A. Ekeler 16-93; J. Kelley 23-64; J. Herbert 4-18, TD; J. Reed 1-8 RECEIVING KC - T. Hill 5-99, TD; T. Kelce 9-90, TD; C. Edwards-Helaire 6-32; M. Hardman 2-30; D. Robinson 3-28; D. Williams 1-12; S. Watkins 1-11 LAC - K. Allen 7-96; H. Henry 6-83; A. Ekeler 4-55; J. Kelley 2-49; M. Williams 2-14; J. Guyton 1-14, TD |
| WEEK Chiefs 23, Ch September 20, 2020 Kansas City Chiefs Los Angeles Chargers LAC – J.Herbert 4 yd. run (M.Badgley kick) (8-79, 3:37) KC – T.Kelce 10 yd. pass from P.Mahomes (kick blocked) (10-73, 4:36) LAC – J.Guyton 14 yd. pass from J.Herbert (M.Badgley kick) (11-71, 6:21) LAC – M.Badgley 41 yd. Field Goal (12-57, 4:50) KC – H.Butker 58 yd. Field Goal (9-35, 4:56) KC – T.Hill 54 yd. pass from P.Mahomes (P.Mahomes-M.Hardman pass) (6-95, 2:31) LAC – M.Badgley 23 yd. Field Goal (17-82,10:21) KC – H.Butker 30 yd. Field Goal (12-63, 2:27) KC – H.Butker 58 yd. Field Goal (13-39, 5:52) | argers 20 SoFi Stadium • 0 0 6 3 11 3 - 23 7 7 3 3 0 - 20 RUSHING KC - P. Mahomes 6-54; C. Edwards-Helaire 10-38; D. Thompson 4-21; T. Hill 1-9; M. Hardman 1-3 LAC - A. Ekeler 16-93; J. Kelley 23-64; J. Herbert 4-18, TD; J. Reed 1-8 RECEIVING KC - T. Hill 5-99, TD; T. Kelce 9-90, TD; C. Edwards-Helaire 6-32; M. Hardman 2-30; D. Robinson 3-28; D. Williams 1-12; S. Watkins 1-11 LAC - K. Allen 7-96; H. Henry 6-83; A. Ekeler 4-55; J. Kelley 2-49; M. Williams 2-14; J. Guyton 1-14, TD PASSING |
| WEEK Chiefs 23, Ch September 20, 2020 Kansas City Chiefs Los Angeles Chargers LAC – J.Herbert 4 yd. run (M.Badgley kick) (8-79, 3:37) KC – T.Kelce 10 yd. pass from P.Mahomes (kick blocked) (10-73, 4:36) LAC – J.Guyton 14 yd. pass from J.Herbert (M.Badgley kick) (11-71, 6:21) LAC – M.Badgley 41 yd. Field Goal (12-57, 4:50) KC – H.Butker 58 yd. Field Goal (9-35, 4:56) KC – T.Hill 54 yd. pass from P.Mahomes (P.Mahomes-M.Hardman pass) (6-95, 2:31) LAC – M.Badgley 23 yd. Field Goal (17-82,10:21) KC – H.Butker 58 yd. Field Goal (12-63, 2:27) KC – H.Butker 58 yd. Field Goal (13-39, 5:52) TEAM STATISTICS CHIEFS CHARGERS | argers 20 SoFi Stadium • 0 0 6 3 11 3 - 23 7 7 3 3 0 - 20 RUSHING KC - P. Mahomes 6-54; C. Edwards-Helaire 10-38; D. Thompson 4-21; T. Hill 1-9; M. Hardman 1-3 LAC - A. Ekeler 16-93; J. Kelley 23-64; J. Herbert 4-18, TD; J. Reed 1-8 RECEIVING KC - T. Hill 5-99, TD; T. Kelce 9-90, TD; C. Edwards-Helaire 6-32; M. Hardman 2-30; D. Robinson 3-28; D. Williams 1-12; S. Watkins 1-11 LAC - K. Allen 7-96; H. Henry 6-83; A. Ekeler 4-55; J. Kelley 2-49; M. Williams 2-14; J. Guyton 1-14, TD |
| WEEK Chiefs 23, Ch September 20, 2020 Kansas City Chiefs Los Angeles Chargers LAC – J.Herbert 4 yd. run (M.Badgley kick) (8-79, 3:37) KC – T.Kelce 10 yd. pass from P.Mahomes (kick blocked) (10-73, 4:36) LAC – J.Guyton 14 yd. pass from J.Herbert (M.Badgley kick) (11-71, 6:21) LAC – M.Badgley 41 yd. Field Goal (12-57, 4:50) KC – H.Butker 58 yd. Field Goal (9-35, 4:56) KC – T.Hill 54 yd. pass from P.Mahomes (P.Mahomes-M.Hardman pass) (6-95, 2:31) LAC – M.Badgley 23 yd. Field Goal (17-82,10:21) KC – H.Butker 30 yd. Field Goal (12-63, 2:27) KC – H.Butker 58 yd. Field Goal (13-39, 5:52) | argers 20 SoFi Stadium • 0 0 6 3 11 3 - 23 7 7 3 3 0 - 20 RUSHING KC - P. Mahomes 6-54; C. Edwards-Helaire 10-38; D. Thompson 4-21; T. Hill 1-9; M. Hardman 1-3 LAC - A. Ekeler 16-93; J. Kelley 23-64; J. Herbert 4-18, TD; J. Reed 1-8 RECEIVING KC - T. Hill 5-99, TD; T. Kelce 9-90, TD; C. Edwards-Helaire 6-32; M. Hardman 2-30; D. Robinson 3-28; D. Williams 1-12; S. Watkins 1-11 LAC - K. Allen 7-96; H. Henry 6-83; A. Ekeler 4-55; J. Kelley 2-49; M. Williams 2-14; J. Guyton 1-14, TD PASSING KC - P. Mahomes 47-27-302, 2 TDs, 0 INT |
| WEEK Chiefs 23, Ch September 20, 2020 Kansas City Chiefs Los Angeles Chargers LAC – J.Herbert 4 yd. run (M.Badgley kick) (8-79, 3:37) KC C T.Kelce 10 yd. pass from P.Mahomes (kick blocked) (10-73, 4:36) LAC – J.Guyton 14 yd. pass from J.Herbert (M.Badgley kick) (11-71, 6:21) LAC – M.Badgley 41 yd. Field Goal (12-57, 4:50) KC – T.Hill 54 yd. pass from P.Mahomes (P.Mahomes-M.Hardman pass) (6-95, 2:31) LAC – M.Badgley 23 yd. Field Goal (17-82,10:21) KC – H.Butker 58 yd. Field Goal (12-63, 2:27) KC – H.Butker 58 yd. Field Goal (13-39, 5:52) TEAM STATISTICS CHIEFS CHARGERS First Downs 23 28 Total Net Yards 23 28 Total Net Yards 22/125 44/183 | argers 20 SoFi Stadium • 0 0 6 3 11 3 - 23 7 7 3 3 0 - 20 RUSHING KC - P. Mahomes 6-54; C. Edwards-Helaire 10-38; D. Thompson 4-21; T. Hill 1-9; M. Hardman 1-3 LAC - A. Ekeler 16-93; J. Kelley 23-64; J. Herbert 4-18, TD; J. Reed 1-8 RECEIVING KC - T. Hill 5-99, TD; T. Kelce 9-90, TD; C. Edwards-Helaire 6-32; M. Hardman 2-30; D. Robinson 3-28; D. Williams 1-12; S. Watkins 1-11 LAC - K. Allen 7-96; H. Henry 6-83; A. Ekeler 4-55; J. Kelley 2-49; M. Williams 2-14; J. Guyton 1-14, TD PASSING KC - P. Mahomes 47-27-302, 2 TDs, 0 INT LAC - J. Herbert 33-22-311, TD, 1 INT INTERCEPTIONS KC - L. Sneed 1 |
| WEEK Chiefs 23, Ch September 20, 2020 Kansas City Chiefs Los Angeles Chargers LAC – J.Herbert 4 yd. run (M.Badgley kick) (8-79, 3:37) KC T.Kelce 10 yd. pass from P.Mahomes (kick blocked) (10-73, 4:36) LAC – J.Guyton 14 yd. pass from J.Herbert (M.Badgley kick) (11-71, 6:21) LAC – M.Badgley 41 yd. Field Goal (12-57, 4:50) KC – T.Hill 54 yd. pass from P.Mahomes (P.Mahomes-M.Hardman pass) (6-95, 2:31) LAC – M.Badgley 23 yd. Field Goal (17-82,10:21) KC – H.Butker 30 yd. Field Goal (12-63, 2:27) KC – H.Butker 58 yd. Field Goal (13-39, 5:52) TEAM STATISTICS CHARGERS First Downs 23 28 Total Net Yards 414 479 Rushes/Net Yards 22/125 44/183 Net Passing 289 296 | argers 20 SoFi Stadium • 0 0 6 3 11 3 - 23 7 7 3 3 0 - 20 RUSHING KC - P. Mahomes 6-54; C. Edwards-Helaire 10-38; D. Thompson 4-21; T. Hill 1-9; M. Hardman 1-3 LAC - A. Ekeler 16-93; J. Kelley 23-64; J. Herbert 4-18, TD; J. Reed 1-8 RECEIVING KC - T. Hill 5-99, TD; T. Kelce 9-90, TD; C. Edwards-Helaire 6-32; M. Hardman 2-30; D. Robinson 3-28; D. Williams 1-12; S. Watkins 1-11 LAC - K. Allen 7-96; H. Henry 6-83; A. Ekeler 4-55; J. Kelley 2-49; M. Williams 2-14; J. Guyton 1-14, TD PASSING KC - P. Mahomes 47-27-302, 2 TDs, 0 INT LAC - J. Herbert 33-22-311, TD, 1 INT INTERCEPTIONS KC - L. Sneed 1 LAC - None |
| WEEK Chiefs 23, Ch September 20, 2020 Kansas City Chiefs Los Angeles Chargers LAC – J.Herbert 4 yd. run (M.Badgley kick) (8-79, 3:37) KC – T.Kelce 10 yd. pass from P.Mahomes (kick blocked) (10-73, 4:36) LAC – J.Guyton 14 yd. pass from J.Herbert (M.Badgley kick) (11-71, 6:21) LAC – M.Badgley 41 yd. Field Goal (12-57, 4:50) KC – T.Hill 54 yd. pass from P.Mahomes (P.Mahomes-M.Hardman pass) (6-95, 2:31) LAC – M.Badgley 23 yd. Field Goal (17-82,10:21) KC – H.Butker 30 yd. Field Goal (12-63, 2:27) KC – H.Butker 58 yd. Field Goal (13-39, 5:52) TEAM STATISTICS CHARGERS First Downs 23 28 Total Net Yards 414 479 Rushes/Net Yards 22/125 44/183 Net Passing 289 296 Pass Attempts/Completions 47/27 33/22 | argers 20 SoFi Stadium • 0 0 6 3 11 3 – 23 7 7 3 3 0 – 20 RUSHING KC – P. Mahomes 6-54; C. Edwards-Helaire 10-38; D. Thompson 4-21; T. Hill 1-9; M. Hardman 1-3 LAC – A. Ekeler 16-93; J. Kelley 23-64; J. Herbert 4-18, TD; J. Reed 1-8 RECEIVING KC – T. Hill 5-99, TD; T. Kelce 9-90, TD; C. Edwards-Helaire 6-32; M. Hardman 2-30; D. Robinson 3-28; D. Williams 1-12; S. Watkins 1-11 LAC – K. Allen 7-96; H. Henry 6-83; A. Ekeler 4-55; J. Kelley 2-49; M. Williams 2-14; J. Guyton 1-14, TD PASSING KC – P. Mahomes 47-27-302, 2 TDs, 0 INT LAC – J. Herbert 33-22-311, TD, 1 INT INTERCEPTIONS KC – L. Sneed 1 |
| WEEK Chiefs 23, Ch September 20, 2020 Kansas City Chiefs Los Angeles Chargers LAC – J.Herbert 4 yd. run (M.Badgley kick) (8-79, 3:37) KC – T.Kelce 10 yd. pass from P.Mahomes (kick blocked) (10-73, 4:36) LAC – J.Guyton 14 yd. pass from J.Herbert (M.Badgley kick) (11-71, 6:21) LAC – M.Badgley 41 yd. Field Goal (12-57, 4:50) KC – T.Hill 54 yd. pass from P.Mahomes (P.Mahomes-M.Hardman pass) (6-95, 2:31) LAC – M.Badgley 23 yd. Field Goal (17-82,10:21) KC – H.Butker 30 yd. Field Goal (12-63, 2:27) KC – H.Butker 58 yd. Field Goal (13-39, 5:52) TEAM STATISTICS CHARGERS First Downs 23 28 Total Net Yards 22/125 44/183 Net Passing 289 296 Pass Attempts/Completions 47/27 33/22 | argers 20 SoFi Stadium • 0 0 6 3 11 3 - 23 7 7 3 3 0 - 20 RUSHING KC - P. Mahomes 6-54; C. Edwards-Helaire 10-38; D. Thompson 4-21; T. Hill 1-9; M. Hardman 1-3 LAC - A. Ekeler 16-93; J. Kelley 23-64; J. Herbert 4-18, TD; J. Reed 1-8 RECEIVING KC - T. Hill 5-99, TD; T. Kelce 9-90, TD; C. Edwards-Helaire 6-32; M. Hardman 2-30; D. Robinson 3-28; D. Williams 1-12; S. Watkins 1-11 LAC - K. Allen 7-96; H. Henry 6-83; A. Ekeler 4-55; J. Kelley 2-49; M. Williams 2-14; J. Guyton 1-14, TD PASSING KC - P. Mahomes 47-27-302, 2 TDs, 0 INT LAC - J. Herbert 33-22-311, TD, 1 INT INTERCEPTIONS KC - L. Sneed 1 LAC - None SACKS KC - T. Charlton 1.0; M. Danna 1.0 LAC - J. Bosa 1.0 |
| WEEK Chiefs 23, Ch September 20, 2020 Kansas City Chiefs Los Angeles Chargers LAC – J.Herbert 4 yd. run (M.Badgley kick) (8-79, 3:37) KC – T.Kelce 10 yd. pass from P.Mahomes (kick blocked) (10-73, 4:36) LAC – J.Guyton 14 yd. pass from J.Herbert (M.Badgley kick) (11-71, 6:21) LAC – M.Badgley 41 yd. Field Goal (12-57, 4:50) KC – H.Butker 58 yd. Field Goal (9-35, 4:56) KC – H.Butker 58 yd. Field Goal (17-82,10:21) KC – H.Butker 30 yd. Field Goal (12-63, 2:27) KC – H.Butker 58 yd. Field Goal (13-39, 5:52) TEAM STATISTICS CHARGERS First Downs 23 28 Total Net Yards 22/125 44/183 Net Passing 289 296 Pass Attempts/Completions 47/27 33/22 Had Intercepted 0 1 Sacked/Yards Lost 1/13 2/15 Punts/Average 5/44.2 3/43.7 | argers 20 SoFi Stadium • 0 0 6 3 11 3 - 23 7 7 3 3 0 - 20 RUSHING KC - P. Mahomes 6-54; C. Edwards-Helaire 10-38; D. Thompson 4-21; T. Hill 1-9; M. Hardman 1-3 LAC - A. Ekeler 16-93; J. Kelley 23-64; J. Herbert 4-18, TD; J. Reed 1-8 RECEIVING KC - T. Hill 5-99, TD; T. Kelce 9-90, TD; C. Edwards-Helaire 6-32; M. Hardman 2-30; D. Robinson 3-28; D. Williams 1-12; S. Watkins 1-11 LAC - K. Allen 7-96; H. Henry 6-83; A. Ekeler 4-55; J. Kelley 2-49; M. Williams 2-14; J. Guyton 1-14, TD PASSING KC - P. Mahomes 47-27-302, 2 TDs, 0 INT LAC - J. Herbert 33-22-311, TD, 1 INT INTERCEPTIONS KC - L. Sneed 1 LAC - None SACKS KC - T. Charlton 1.0; M. Danna 1.0 LAC - J. Bosa 1.0 FIELD GOALS |
| WEEK Chiefs 23, Ch September 20, 2020 Kansas City Chiefs Los Angeles Chargers LAC – J.Herbert 4 yd. run (M.Badgley kick) (8-79, 3:37) KC C – J.Herbert 4 yd. run (M.Badgley kick) (8-79, 3:37) KC LAC – J.Herbert 4 yd. run (M.Badgley kick) (8-79, 3:37) KC C – T.Kelce 10 yd. pass from P.Mahomes (kick blocked) (10-73, 4:36) LAC – J.Guyton 14 yd. pass from J.Herbert (M.Badgley kick) (11-71, 6:21) LAC – M.Badgley 41 yd. Field Goal (12-57, 4:50) KC H.Butker 58 yd. Field Goal (12-57, 4:50) KC – H.Butker 58 yd. Field Goal (12-63, 2:27) KC – H.Butker 58 yd. Field Goal (12-63, 2:27) KC – H.Butker 58 yd. Field Goal (12-63, 2:27) KC – H.Butker 58 yd. Field Goal (12-63, 2:27) KC – H.Butker 58 yd. Field Goal (12-63, 2:27) KC – H.Butker 58 yd. Field Goal (12-63, 2:27) KC – H.Butker 58 yd. Field Goal (12-63, 2:27) KC – H.Butker 58 yd. Field Goal (12-63, 2:27) KC – H.Butker 58 yd. Field Goal (12-63, 2:27) KC – H.Butker 58 yd. Field Goal (12-63, 2:27) KC – H.Butker 58 yd. Field Goal (12-63, 2:27) KC – H.Butker 58 yd. Field Goal (12-63, 2:27) | argers 20 SoFi Stadium • 0 0 6 3 11 3 - 23 7 7 3 3 0 - 20 RUSHING KC - P. Mahomes 6-54; C. Edwards-Helaire 10-38; D. Thompson 4-21; T. Hill 1-9; M. Hardman 1-3 LAC - A. Ekeler 16-93; J. Kelley 23-64; J. Herbert 4-18, TD; J. Reed 1-8 RECEIVING KC - T. Hill 5-99, TD; T. Kelce 9-90, TD; C. Edwards-Helaire 6-32; M. Hardman 2-30; D. Robinson 3-28; D. Williams 1-12; S. Watkins 1-11 LAC - K. Allen 7-96; H. Henry 6-83; A. Ekeler 4-55; J. Kelley 2-49; M. Williams 2-14; J. Guyton 1-14, TD PASSING KC - P. Mahomes 47-27-302, 2 TDs, 0 INT LAC - J. Herbert 33-22-311, TD, 1 INT INTERCEPTIONS KC - L. Sneed 1 LAC - None SACKS KC - T. Charlton 1.0; M. Danna 1.0 LAC - J. Bosa 1.0 FIELD GOALS KC - H. Butker (58) (30) (58) |
| WEEK Chiefs 23, Ch September 20, 2020 Kansas City Chiefs Los Angeles Chargers LAC – J.Herbert 4 yd. run (M.Badgley kick) (8-79, 3:37) KC – T.Kelce 10 yd. pass from P.Mahomes (kick blocked) (10-73, 4:36) LAC – J.Guyton 14 yd. pass from J.Herbert (M.Badgley kick) (11-71, 6:21) LAC – M.Badgley 41 yd. Field Goal (12-57, 4:50) KC – H.Butker 58 yd. Field Goal (9-35, 4:56) KC – H.Butker 58 yd. Field Goal (17-82,10:21) KC – H.Butker 30 yd. Field Goal (12-63, 2:27) KC – H.Butker 58 yd. Field Goal (13-39, 5:52) TEAM STATISTICS CHARGERS First Downs 23 28 Total Net Yards 22/125 44/183 Net Passing 289 296 Pass Attempts/Completions 47/27 33/22 Had Intercepted 0 1 Sacked/Yards Lost 1/13 2/15 Punts/Average 5/44.2 3/43.7 | argers 20 SoFi Stadium • 0 0 6 3 11 3 - 23 7 7 3 3 0 - 20 RUSHING KC - P. Mahomes 6-54; C. Edwards-Helaire 10-38; D. Thompson 4-21; T. Hill 1-9; M. Hardman 1-3 LAC - A. Ekeler 16-93; J. Kelley 23-64; J. Herbert 4-18, TD; J. Reed 1-8 RECEIVING KC - T. Hill 5-99, TD; T. Kelce 9-90, TD; C. Edwards-Helaire 6-32; M. Hardman 2-30; D. Robinson 3-28; D. Williams 1-12; S. Watkins 1-11 LAC - K. Allen 7-96; H. Henry 6-83; A. Ekeler 4-55; J. Kelley 2-49; M. Williams 2-14; J. Guyton 1-14, TD PASSING KC - P. Mahomes 47-27-302, 2 TDs, 0 INT LAC - J. Herbert 33-22-311, TD, 1 INT INTERCEPTIONS KC - L. Sneed 1 LAC - None SACKS KC - T. Charlton 1.0; M. Danna 1.0 LAC - J. Bosa 1.0 FIELD GOALS |



WEEK 3: Chiefs 34, Ravens 20 September 28, 2020 • M&T Bank Stadium • 0

| | 2020 | | | | | | | · · · · | |
|--|----------------|---|---------|----------|----------|---------|----------|------------------------------|--|
| Kansas City Chie Baltimore Raver | | | 21 7 | 0 3 | 7 7 | Ξ | 34 20 | | |
| BAL — J.Tucker 26 yd. Field Goal (11-67, 5:40) | | | | | | RUS | HING | | |
| KC – P.Mahomes 3 yd. run (kick failed, wl) (6-75, 2:3 | 37) | кс | — C. F | dwards | Helaire | | | omes 4-26, TD; T. Hill 2-25; | |
| KC — A.Sherman 5 yd. pass from P.Mahomes (H.Butk | (er kick) | | | | | | | 6; A. Sherman 1-(0) | |
| (13-68, 6:20) | | BAL | — L. Ja | ckson 9 | -83; G. | Edward | ls 4-39; | M. Ingram II 7-30; J. | |
| BAL – D.Duvernay 93 yd. kickoff return (J.Tucker kick) |) (0-0, 0:12) | | Dob | bins 1-6 | 5 | | | | |
| KC — T.Hill 20 yd. pass from P.Mahomes (H.Butker ki | ck) (6-73, | | | | | RECE | IVING | | |
| 3:26) | | кс | | | | | | TD; T. Hill 5-77, TD; C. | |
| KC — M.Hardman 49 yd. pass from P.Mahomes (H.Bu | itker kick) | | | | | | | 7-62; A. Sherman 1-5, TD; | |
| (7-84, 2:51) | | DAL | | isher 1- | | | | ; M. Brown 2-13; M. Boykin | |
| BAL — J.Tucker 42 yd. Field Goal (12-55, 6:43) BAL — N.Boyle 5 yd. pass from L.Jackson (J.Tucker kicl | k) (6 40 2.02) | DAL | | | | | | 5, TD; W. Snead IV 2-4 | |
| KC = E.Fisher 2 yd. pass from P.Mahomes (H.Butker | | | 10, | D. Duv | citicy 2 | | SING | 5, 1D, W. Shedd IV 2 4 | |
| 6:41) | KICK) (13-73, | кс | — P. M | ahome | \$ 42-31 | | | INT | |
| TEAM STATISTICS CHIEFS | RAVENS | KC — P. Mahomes 42-31-385, 4 TDs, 0 INT BAL — L. Jackson 28-15-97, TD, 0 INT | | | | | | | |
| First Downs 29 | 16 | INTERCEPTIONS | | | | | | | |
| Total Net Yards 517 | 228 | кс | — Non | e | | | | | |
| Rushes/Net Yards 31/132 | 21/158 | BAL | — Non | e | | | | | |
| Net Passing 385 | 70 | | | | | SA | скѕ | | |
| Pass Attempts/Completions 42/31 | 28/15 | кс | — C. Jo | ones 2.0 | ; F. Cla | rk 1.0; | B. Niem | ann 1.0 | |
| Had Intercepted0 | 0 | BAL | - Non | e | | | | | |
| Sacked/Yards Lost 0/0 | 4/27 | | | | | FIELD | GOALS | 5 | |
| Punts/Average 1/58.0 | 3/49.0 | кс | — Н. В | utker 4 | 2WL | | | | |
| Penalties/Yards 6/38 | 6/45 | BAL | — Ј. Ти | icker (2 | 6) (42) | | | | |
| Fumbles/Lost 1/1 | 3/1 | | | | | | | | |
| Possession Time 33:56 | 26:04 | | | | | | | | |



ROSTER, DEPTH & TRANSACTIONS

2020 KANSAS CITY CHIEFS NUMERICAL ROSTER (As of September 29, 2020)

| | | | | | | or ocpre | amber 29, 2020) | | |
|--------------------|-------------------------------------|----------|-------------|------------|----------|----------|--------------------------------|----------------------|--|
| NO. | NAME | POS. | НТ. | WT. | AGE | EXP. | COLLEGE | HOW ACQ. | HOMETOWN |
| 4 | Chad Henne | QB | 6-3 | 222 | 35 | 13 | Michigan | UFA-18 | West Lawn, Pa. |
| 5 | Tommy Townsend | Р | 6-2 | 176 | 23 | R | Florida | CFA-20 | Orlando, Fla |
| 7 | Harrison Butker | к | 6-4 | 205 | 25 | 4 | Georgia Tech | FA-17 | Decatur, Ga. |
| 10 | Tyreek Hill | WR | 5-10 | 185 | 26 | 5 | West Alabama | D5b-16 | Pearson, Ga. |
| 11 | Demarcus Robinson | WR | 6-1 | 203 | 26 | 5 | Florida | D4c-16 | Fort Valley, Ga. |
| 13 | Byron Pringle | WR | 6-1 | 203 | 26 | 3 | Kansas State | CFA-18 | Tampa, Fla. |
| 14 | Sammy Watkins | WR | 6-1 | 211 | 27 | 7 | Clemson | UFA-18 | Fort Myers, Fla. |
| 15 | Patrick Mahomes | QB | 6-3 | 230 | 25 | 4 | Texas Tech | D1-17 | Tyler, Texas |
| 17 | Mecole Hardman | WR | 5-10 | 187 | 22 | 2 | Georgia | D2a-19 | Bowman, Ga. |
| 19 20 | Marcus Kemp | WR CB | 6-4 6-0 | 210 195 | 25 | 2 5 | Hawaii South Carolina State | CFA-17 | Layton, Utah |
| 20 | Antonio Hamilton Juan Thornhill | S | 6-0 | 205 | 27 24 | 2 | Virginia | FA-20 D2b-19 | Johnston, S.C. Altavista, Va. |
| 22 | Armani Watts | S | 5-11 | 205 | 24 | 3 | Texas A&M | D20-19 D4-18 | Forney, Texas |
| 24 | Tedric Thompson | S | 6-0 | 203 | 25 | 4 | Colorado | FA-20 | Inglewood, Calif. |
| 25 | Clyde Edwards-Helaire | RB | 5-8 | 209 | 21 | R | LSU | D1-20 | Baton Rouge, La. |
| 27 | Rashad Fenton | CB | 5-11 | 188 | 23 | 2 | South Carolina | D6a-19 | Miami, Fla. |
| 29 | BoPete Keyes | CB | 6-1 | 200 | 22 | R | Tulane | D7-20 | Laurel, Miss. |
| 31 | Darrel Williams | RB | 5-11 | 224 | 25 | 3 | LSU | CFA-18 | Marrero, La. |
| 32 | Tyrann Mathieu | S | 5-9 | 190 | 28 | 8 | LSU | UFA-19 | New Orleans, La. |
| 34 | Darwin Thompson | RB | 5-8 | 200 | 23 | 2 | Utah State | D6b-19 | Tulsa, Okla. |
| 35 | Charvarius Ward | CB | 6-1 | 198 | 24 | 3 | Middle Tennessee State | T (DAL)-18 | McCombs, Miss. |
| 38 41 | L'Jarius Sneed | CB LS | 6-1 6-3 | 193 240 | 23 31 | R 6 | LA Tech Oklahoma | D4-20 FA-15 | Minden, La. |
| 41 | James Winchester Anthony Sherman | FB | 5-10 | 240 | 31 | 10 | Connecticut | T (ARI)-13 | Washington, Okla. North Attleborough, Mass. |
| 44 | Dorian O'Daniel | LB | 6-1 | 220 | 26 | 3 | Clemson | D3b-18 | Olney, Md. |
| 48 | Nick Keizer | TE | 6-4 | 251 | 25 | 1 | Grand Valley State | FA-19 | Kalamazoo, Mich. |
| 49 | Daniel Sorensen | S | 6-2 | 208 | 30 | 7 | BYU | CFA-14 | Colton, Calif. |
| 50 | Willie Gay | LB | 6-1 | 243 | 22 | R | Mississippi State | D2-20 | Starkville, Miss. |
| 51 | Mike Danna | DE | 6-2 | 261 | 22 | R | Michigan | D5-20 | Detroit, Mich. |
| 52 | Demone Harris | DE | 6-4 | 272 | 24 | 2 | Buffalo | FA-19 | Buffalo, N.Y. |
| 53 | Anthony Hitchens | LB | 6-0 | 235 | 28 | 7 | lowa | UFA-18 | Lorain, Ohio |
| 54 | Damien Wilson | LB | 6-0 | 245 | 27 | 6 | Minnesota | UFA-19 | Gloster, Miss. |
| 55 | Frank Clark | DE | 6-3 | 260 | 27 | 6 | Michigan | T (SEA)-19 | Cleveland, Ohio |
| 56 57 | Ben Niemann | LB DE | 6-2 6-4 | 235 261 | 25 | 3 8 | lowa Texas | CFA-18 | Sycamore, III. Dallas, Texas |
| 62 | Alex Okafor Austin Reiter | C | 6-3 | 300 | 29 28 | 5 | South Florida | UFA-19 W (CLE)-18 | Bradenton, Fla. |
| 64 | Mike Pennel | DT | 6-4 | 330 | 20 | 7 | Colorado State-Pueblo | FA-19 | Aurora, Colo. |
| 67 | Daniel Kilgore | C | 6-3 | 291 | 32 | 10 | Appalachian State | FA-20 | Kingsport, Tenn. |
| 70 | Kelechi Osemele | G | 6-5 | 330 | 31 | 9 | lowa State | FA-20 | Houston, Texas |
| 71 | Mitchell Schwartz | т | 6-5 | 320 | 31 | 9 | California | UFA-16 | Pacific Palisades, Calif. |
| 72 | Eric Fisher | Т | 6-7 | 315 | 29 | 8 | Central Michigan | D1-13 | Rochester, Mich. |
| 73 | Nick Allegretti | G | 6-4 | 320 | 24 | 2 | Illinois | D7-19 | Frankfort, III. |
| 75 77 | Mike Remmers | T G | 6-5 6-6 | 308 | 31 | 8 3 | Oregon State | FA-20 | Portland, Ore. |
| 79 | Andrew Wylie Yasir Durant | OL | 6-0 6-7 | 309 330 | 26 22 | R | Eastern Michigan Missouri | FA-17 CFA-20 | Midland, Mich. Philadelphia, Pa. |
| 82 | Deon Yelder | TE | 6-4 | 255 | 25 | 3 | Western Kentucky | FA-18 | Louisville, Ky. |
| 83 | Ricky Seals-Jones | TE | 6-5 | 243 | 25 | 4 | Texas A&M | FA-20 | Sealy, Texas |
| 87 | Travis Kelce | TE | 6-5 | 260 | 30 | 8 | Cincinnati | D3a-13 | Cleveland Heights, Ohio |
| 91 | Derrick Nnadi | DT | 6-1 | 312 | 24 | 3 | Florida State | D3a-18 | Virginia Beach, Va. |
| 92 | Tanoh Kpassagnon | DE | 6-7 | 289 | 26 | 4 | Villanova | D2-17 | Kalamazoo, Mich. |
| 94 | Taco Charlton | DE | 6-6 | 270 | 25 | 4 | Michigan | FA-20 | Pickerington, Ohio |
| 95 | Chris Jones | DT | 6-6 | 310 | 26 | 5 | Mississippi State | D2-16 | Houston, Miss. |
| 98 | Tershawn Wharton | DT | 6-4 | 255 | 22 | R | Missouri S&T | CFA-20 | University City, Mo. |
| | tice Squad | 00 | <u> </u> | 040 | ~~ | 40 | One war State | EA 40 | Ver News Oalif |
| 8 9 | Matt Moore | QB | 6-3 | 219 | 36 | 13 | Oregon State | FA-19 | Van Nuys, Calif. |
| 9 12 | Jordan Ta'amu Gehrig Dieter | QB WR | 6-3 6-3 | 221 207 | 22 27 | 1 2 | Mississippi Alabama | FA-20 CFA-17 | Pearl City, Hawaii South Bend, Ind. |
| 30 | DeAndré Washington | RB | 5-8 | 210 | 27 | 5 | Texas Tech | FA-20 | Missouri City, Texas |
| 39 | Lavert Hill | CB | 5-11 | 182 | 21 | R | Michigan | CFA-20 | Detroit, Mich. |
| 40 | Rodney Clemons | DB | 6-0 | 205 | 23 | R | SMU | CFA-20 | Katy, Texas |
| 45 | Chris Lammons | CB | 5-10 | 190 | 24 | 2 | South Carolina | FA-19 | Lauderhill, Fla. |
| 47 | Darius Harris | LB | 6-2 | 238 | 24 | 1 | Middle Tennessee State | CFA-19 | Horn Lake, Miss. |
| 59 | Omari Cobb | LB | 6-4 | 223 | 23 | R | Marshall | CFA-20 | Port St. Lucie, Fla. |
| 61 | Darryl Williams | OL | 6-3 | 310 | 23 | R | Mississippi State | CFA-20 | Bessemer, Ala. |
| 65 | Danny Isidora | G | 6-3 | 306 | 26 | 4 | Miami | FA-20 | Weston, Fla. |
| 81 | Kalija Lipscomb | WR | 6-1 | 201 | 22 | R | Vanderbilt | CFA-20 | New Orleans, La. |
| 88 | Jody Fortson | WR | 6-6 | 230 | 24 | 1 | Valdosta State | CFA-19 | Buffalo, N.Y. |
| 89 | Maurice Ffrench | WR | 5-11 | 200 | 22 | R | Pittsburgh | CFA-20 | New Brunswick, N.J. |
| 90 | Tim Ward | DE | 6-6 | 255 | 23 | 1 | Old Dominion | CFA-19 | High Point, N.C. |
| 96 | Braxton Hoyett | DT | 6-2 | 302 | 24 | 1 | Mississippi State | FA-19 | Pelham, Ala. |
| | erve/Injured | | | 170 | ~ 1 | | | FA 40 | |
| 30 | Alex Brown | DB | 5-11 6.0 | 170 324 | 24 | 1 | South Carolina State | FA-19 | Holly Hill, S.C. St. Louis, Mo. |
| 99 R ose | Khalen Saunders erve/PUP | DT | 6-0 | 324 | 24 | 2 | Western Illinois | D3-19 | St. Louis, Mo. |
| 74 | Martinas Rankin | т | 6-5 | 311 | 25 | 3 | Mississippi State | T (HOU)-19 | Mendenhall, Miss. |
| | erve/Suspended | | | 0.1 | 20 | 5 | 1.6 | | , |
| 21 | Bashaud Breeland | CB | 5-11 | 195 | 28 | 7 | Clemson | UFA-19 | Allendale, S.C. |
| Rese | erve/Voluntary Opt-Out | | | | | | | | |
| 26 | Damien Williams | RB | 5-11 | 224 | 28 | 7 | Oklahoma | UFA-18 | San Diego, Calif. |
| 67 | Lucas Niang | OL | 6-7 | 328 | 22 | R | TCU | D3-20 | New Canaan, Conn. |
| 76 | Laurent Duvernay-Tardif | G | 6-5 | 321 | 29 | 7 | McGill | D6b-14 | Montreal, Quebec |
| | | | | | | | | | |

HEAD COACH: Andy Reid

OFFENSE: Eric Bieniemy (Offensive Coordinator); Joe Bleymaier (Pass Game Analyst/Asst. QBs); Porter Ellett (Offensive Quality Control); David Girardi (Offensive Quality Control); Andy Heck (Offensive Line); Mike Kafka (QBs/Pass Game Coordinator); Greg Lewis (Wide Receivers); Corey Matthaei (Asst. Offensive Line); Deland McCullough (Running Backs); Tom Melvin (Tight Ends).

DEFENSE: Steve Spagnuolo (Defensive Coordinator); Terry Bradden (Defensive Quality Control); Brendan Daly (Run Game Coordinator/Defensive Line); Connor Embree (Defensive Assistant); Matt House (Linebackers); Sam Madison (Defensive Backs/Cornerbacks); Dave Merritt (Defensive Backs); Britt Reid (Linebackers/Outside Linebackers); Alex Whittingham (Defensive Quality Control).

SPECIALISTS: Dave Toub (Assistant Head Coach/Special Teams Coordinator); Andy Hill (Asst. Special Teams).

MISCELLANEOUS: Barry Rubin (Head Strength & Conditioning); Greg Carbin (Asst. Strength & Conditioning); Travis Crittenden (Asst. Strength & Conditioning); Ryan Reynolds (Asst. Strength & Conditioning/Sport Science); Mike Frazier (Statistical Analysis Coordinator); Dan Williams (Senior Asst. to Head Coach).

2020 KANSAS CITY CHIEFS ALPHABETICAL ROSTER (As of September 29, 2020)

| | | | | | (AS C | or Septe | mber 29, 2020) | | |
|----------|---|----------|-------------|------------|----------|----------|---|-----------------|--------------------------------------|
| NO. | NAME | POS. | HT. | WT. | AGE | EXP. | COLLEGE | HOW ACQ. | HOMETOWN |
| 73 | Allegretti, Nick | G | 6-4 | 320 | 24 | 2 | Illinois | D7-19 | Frankfort, III. |
| 7 | Butker, Harrison | K | 6-4 | 205 | 25 | 4 | Georgia Tech | FA-17 | Decatur, Ga. |
| 94 | Charlton, Taco | DE | 6-6 | 270 | 25 | 4 | Michigan | FA-20 | Pickerington, Ohio |
| 55 | Clark, Frank | DE | 6-3 | 260 | 27 | 6 | Michigan | T (SEA)-19 | Cleveland, Ohio |
| 51 | Danna, Mike | DE | 6-2 | 261 | 22 | R | Michigan | D5-20 | Detroit, Mich. |
| 79 | Durant, Yasir | OL | 6-7 | 330 | 22 | R | Missouri | CFA-20 | Philadelphia, Pa. |
| 25 | Edwards-Helaire, Clyde | RB | 5-8 | 209 | 21 | R | LSU | D1-20 | Baton Rouge, La. |
| 27 | Fenton, Rashad | CB | 5-11 | 188 | 23 | 2 | South Carolina | D6a-19 | Miami, Fla. |
| 72 50 | Fisher, Eric | T LB | 6-7 6-1 | 315 243 | 29 22 | 8 R | Central Michigan | D1-13 D2-20 | Rochester, Mich. |
| 20 | Gay, Willie Hamilton, Antonio | CB | 6-0 | 243 195 | 22 | 5 | Mississippi State South Carolina State | FA-20 | Starkville, Miss. Johnston, S.C. |
| 17 | Hardman, Mecole | WR | 5-10 | 187 | 22 | 2 | Georgia | D2a-19 | Bowman, Ga. |
| 52 | Harris, Demone | DE | 6-4 | 272 | 24 | 2 | Buffalo | FA-19 | Buffalo, N.Y. |
| 4 | Henne, Chad | QB | 6-3 | 222 | 35 | 13 | Michigan | UFA-18 | West Lawn, Pa. |
| 10 | Hill, Tyreek | WR | 5-10 | 185 | 26 | 5 | West Alabama | D5b-16 | Pearson, Ga. |
| 53 | Hitchens, Anthony | LB | 6-0 | 235 | 28 | 7 | Iowa | UFA-18 | Lorain, Ohio |
| 95 | Jones, Chris | DT | 6-6 | 310 | 26 | 5 | Mississippi State | D2-16 | Houston, Miss. |
| 48 | Keizer, Nick | TE | 6-4 | 251 | 25 | 1 | Grand Valley State | FA-19 | Kalamazoo, Mich. |
| 87 | Kelce, Travis | TE | 6-5 | 260 | 30 | 8 | Cincinnati | D3a-13 | Cleveland Heights, Ohio |
| 19 | Kemp, Marcus | WR | 6-4 | 210 | 25 | 2 | Hawaii | CFA-17 | Layton, Utah |
| 29 | Keyes, BoPete | CB | 6-1 | 200 | 22 | R | Tulane | D7-20 | Laurel, Miss. |
| 67 92 | Kilgore, Daniel Kpassagnon, Tanoh | C DE | 6-3 6-7 | 291 289 | 32 26 | 10 4 | Appalachian State Villanova | FA-20 D2-17 | Kingsport, Tenn. Kalamazoo. Mich. |
| 92 15 | Mahomes, Patrick | QB | 6-3 | 230 | 20 25 | 4 | Texas Tech | D1-17 | Tyler, Texas |
| 32 | Mathieu, Tyrann | S | 5-9 | 190 | 28 | 8 | LSU | UFA-19 | New Orleans, La. |
| 56 | Niemann, Ben | LB | 6-2 | 235 | 25 | 3 | lowa | CFA-18 | Sycamore, III. |
| 91 | Nnadi, Derrick | DT | 6-1 | 312 | 24 | 3 | Florida State | D3-18 | Virginia Beach, Va. |
| 44 | O'Daniel, Dorian | LB | 6-1 | 220 | 26 | 3 | Clemson | D3b-18 | Olney, Md. |
| 57 | Okafor, Alex | DE | 6-4 | 261 | 29 | 8 | Texas | UFA-19 | Dallas, Texas |
| 70 | Osemele, Kelechi | G | 6-5 | 330 | 31 | 9 | Iowa State | FA-20 | Houston, Texas |
| 64 | Pennel, Mike | DT | 6-4 | 330 | 29 | 7 | Colorado State-Pueblo | FA-19 | Aurora, Colo. |
| 13 | Pringle, Byron | WR | 6-1 | 203 | 26 | 3 | Kansas State | CFA-18 | Tampa, Fla. |
| 62 | Reiter, Austin | С | 6-3 | 300 | 28 | 5 | South Florida | W (CLE)-18 | Bradenton, Fla. |
| 75 | Remmers, Mike | Т | 6-5 | 308 | 31 | 8 | Oregon State | FA-20 | Portland, Ore. |
| 11 | Robinson, Demarcus | WR | 6-1 | 203 | 26 | 5 | Florida | D4c-16 | Fort Valley, Ga. |
| 71 | Schwartz, Mitchell | Т | 6-5 | 320 | 31 | 9 | California | UFA-16 | Pacific Palisades, Calif. |
| 83 | Seals-Jones, Ricky | TE | 6-5 | 243 | 25 | 4 | Texas A&M | FA-20 | Sealy, Texas |
| 42 | Sherman, Anthony | FB | 5-10 | 242 | 31 | 10 | Connecticut | T (ARI)-13 | North Attleborough, Mass. |
| 38 | Sneed, L'Jarius | CB | 6-1 | 193 | 23 | R | LA Tech | D4-20 | Minden, La. |
| 49 | Sorensen, Daniel | S | 6-2 | 208 | 30 | 7 | BYU Utab State | CFA-14 | Colton, Calif. |
| 34 | Thompson, Darwin | RB | 5-8 6-0 | 200 204 | 23 | 2 | Utah State | D6b-19 | Tulsa, Okla. |
| 24 22 | Thompson, Tedric Thornhill, Juan | S S | 6-0 6-0 | 204 | 25 24 | 4 2 | Colorado Virginia | FA-20 D2b-19 | Inglewood, Calif. Altavista, Va. |
| 5 | Townsend, Tommy | P | 6-2 | 176 | 24 | R | Florida | CFA-20 | Orlando, Fla |
| 35 | Ward, Charvarius | СB | 6-1 | 198 | 23 | 3 | Middle Tennessee State | T (DAL)-18 | McCombs, Miss. |
| 14 | Watkins, Sammy | WR | 6-1 | 211 | 27 | 7 | Clemson | UFA-18 | Fort Myers, Fla. |
| 23 | Watts, Armani | S | 5-11 | 205 | 24 | 3 | Texas A&M | D4-18 | Forney, Texas |
| 98 | Wharton, Tershawn | DT | 6-4 | 255 | 22 | R | Missouri S&T | CFA-20 | University City, Mo. |
| 31 | Williams, Darrel | RB | 5-11 | 224 | 25 | 3 | LSU | CFA-18 | Marrero, La. |
| 54 | Wilson, Damien | LB | 6-0 | 245 | 27 | 6 | Minnesota | UFA-19 | Gloster, Miss. |
| 41 | Winchester, James | LS | 6-3 | 240 | 31 | 6 | Oklahoma | FA-15 | Washington, Okla. |
| 77 | Wylie, Andrew | G | 6-6 | 309 | 26 | 3 | Eastern Michigan | FA-17 | Midland, Mich. |
| 82 | Yelder, Deon | TE | 6-4 | 255 | 25 | 3 | Western Kentucky | FA-18 | Louisville, Ky. |
| Prac | tice Squad | | | | | | | | |
| 40 | Clemons, Rodney | DB | 6-0 | 205 | 23 | R | SMU | CFA-20 | Katy, Texas |
| 59 | Cobb, Omari | LB | 6-4 | 223 | 23 | R | Marshall | CFA-20 | Port St. Lucie, Fla. |
| 12 | Dieter, Gehrig | WR | 6-3 | 207 | 27 | 2 | Alabama | CFA-17 | South Bend, Ind. |
| 89 | Ffrench, Maurice | WR | 5-11 | 200 | 22 | R | Pittsburgh | CFA-20 | New Brunswick, N.J. |
| 88 | Fortson, Jody | WR | 6-6 | 230 | 24 | 1 | Valdosta State | CFA-19 | Buffalo, N.Y. |
| 47 | Harris, Darius | LB | 6-2 | 238 | 24 | 1 | Middle Tennessee State | CFA-19 | Horn Lake, Miss. |
| 39 96 | Hill, Lavert | DB DT | 5-11 6-2 | 182 302 | 21 | R 1 | Michigan Mississippi State | CFA-20 FA-19 | Detroit, Mich. Pelham, Ala. |
| 90 65 | Hoyett, Braxton | | | | 24 | 4 | | | Weston, Fla. |
| | Isidora, Danny | G | 6-3 | 306 | 26 | | Miami | FA-20 | |
| 45 | Lammons, Chris | CB | 5-10 | 190 | 24 | 2 | South Carolina | FA-19 | Lauderhill, Fla. |
| 81 8 | Lipscomb, Kalija Moore, Matt | WR QB | 6-1 6-3 | 201 219 | 22 36 | R 13 | Vanderbilt Oregon State | CFA-20 FA-19 | New Orleans, La. Van Nuys, Calif. |
| o 9 | Ta'amu, Jordan | QB | 6-3 | 219 | 36 22 | 13 | Mississippi | FA-19 FA-20 | Pearl City, Hawaii |
| 9 90 | Ward, Tim | DE | 6-3 6-6 | 255 | 22 | 1 | Old Dominion | CFA-19 | High Point, N.C. |
| 30 | Washington, DeAndré | RB | 5-8 | 233 | 27 | 5 | Texas Tech | FA-20 | Missouri City, Texas |
| 61 | Washington, DeAndre Williams, Darryl | OL | 6-3 | 310 | 23 | R | Mississippi State | CFA-20 | Bessemer, Ala. |
| | erve/Injured | 01 | 00 | 0.0 | 20 | | ooloolppi olulo | 0 | 2000001, / 00. |
| 30 | Brown, Alex | DB | 5-11 | 170 | 24 | 1 | South Carolina State | FA-19 | Holly Hill, S.C. |
| 99 | Saunders, Khalen | DT | 6-0 | 324 | 24 | 2 | Western Illinois | D3-19 | St. Louis, Mo. |
| | erve/PUP | 51 | | | | - | | | |
| 74 | Rankin, Martinas | Т | 6-5 | 311 | 25 | 3 | Mississippi State | T (HOU)-19 | Mendenhall, Miss. |
| | erve/Suspended | | | | | | | . , | |
| 21 | Breeland, Bashaud | CB | 5-11 | 195 | 28 | 7 | Clemson | UFA-19 | Allendale, S.C. |
| | erve/Voluntary Opt-Out | | | | | | | | |
| 76 | Duvernay-Tardif, Laurent | G | 6-5 | 321 | 29 | 7 | McGill | D6b-14 | Montreal, Quebec |
| 67 | Niang, Lucas | OL | 6-7 | 328 | 22 | R | TCU | D3-20 | New Canaan, Conn. |
| 26 | Williams, Damien | RB | 5-11 | 224 | 28 | 7 | Oklahoma | UFA-18 | San Diego, Calif. |
| | | | | | | | | | |

HEAD COACH: Andy Reid

OFFENSE: Eric Bieniemy (Offensive Coordinator); Joe Bleymaier (Pass Game Analyst/Asst. QBs); Porter Ellett (Offensive Quality Control); David Girardi (Offensive Quality Control); Andy Heck (Offensive Line); Mike Kafka (QBs/Pass Game Coordinator); Greg Lewis (Wide Receivers); Corey Matthaei (Asst. Offensive Line); Deland McCullough (Running Backs); Tom Melvin (Tight Ends).

DEFENSE: Steve Spagnuolo (Defensive Coordinator); Terry Bradden (Defensive Quality Control); Brendan Daly (Run Game Coordinator/Defensive Line); Connor Embree (Defensive Assistant); Matt House (Linebackers); Sam Madison (Defensive Backs/Cornerbacks); Dave Merritt (Defensive Backs); Britt Reid (Linebackers/Outside Linebackers); Alex Whittingham (Defensive Quality Control).

SPECIALISTS: Dave Toub (Assistant Head Coach/Special Teams Coordinator); Andy Hill (Asst. Special Teams).

MISCELLANEOUS: Barry Rubin (Head Strength & Conditioning); Greg Carbin (Asst. Strength & Conditioning); Travis Crittenden (Asst. Strength & Conditioning); Ryan Reynolds (Asst. Strength & Conditioning/Sport Science); Mike Frazier (Statistical Analysis Coordinator); Dan Williams (Senior Asst. to Head Coach).

2020 KANSAS CITY CHIEFS POSITION-BY-POSITION ROSTER (As of September 29, 2020)

| | | | | | Q | UARTE | RBACKS (2) | | |
|--|---|--|---|--|---|---|---|--|---|
| NO. | NAME | POS. | HT. | WT. | AGE | EXP. | COLLEGE | HOMETOWN | HOW ACQ. |
| _ | Henne, Chad | QB | 6-3 | 222 | 35 | 13 | Michigan | West Lawn, Pa. | UFA-18 |
| 5 | Mahomes, Patrick | QB | 6-3 | 230 | 25 | 4 | Texas Tech | Tyler, Texas | D1-17 |
| 0. | NAME | POS. | HT. | WT. | AGE | EXP. | BACKS (4) COLLEGE | HOMETOWN | HOW ACQ. |
| 5. 5 | | RB | הו. 5-8 | 209 | | | LSU | | D1-20 |
| 2 | Edwards-Helaire, Clyde Sherman, Anthony | FВ | 5-8 5-10 | 209 242 | 21 31 | R 10 | Connecticut | Baton Rouge, La. North Attleborough, Mass. | T (ARI)-13 |
| <u>-</u> 1 | Thompson, Darwin | RB | 5-8 | 242 | 23 | 2 | Utah State | Tulsa, Okla. | D6b-19 |
| + 1 | Williams, Darrel | RB | 5-11 | 200 | 23 25 | 3 | LSU | Marrero, La. | CFA-18 |
| | Williams, Barrer | I LO | 011 | | | | CEIVERS (6) | Maricio, La. | 017710 |
| 0. | NAME | POS. | HT. | WT. | AGE | EXP. | COLLEGE | HOMETOWN | HOW ACQ. |
| , | Hardman, Mecole | WR | 5-10 | 187 | 22 | 2 | Georgia | Bowman, Ga. | D2a-19 |
|) | Hill, Tyreek | WR | 5-10 | 185 | 26 | 5 | West Alabama | Pearson, Ga. | D5b-16 |
|) | Kemp, Marcus | WR | 6-4 | 210 | 25 | 2 | Hawaii | CFA-17 | Layton, Utah |
| | Pringle, Byron | WR | 6-1 | 203 | 26 | 3 | Kansas State | Tampa, Fla. | CFA-19 |
| | Robinson, Demarcus | WR | 6-1 | 203 | 26 | 5 | Florida | Fort Valley, Ga. | D4c-16 |
| | Watkins, Sammy | WR | 6-1 | 211 | 27 | 7 | Clemson | Fort Myers, Fla. | UFA-18 |
| | | | | | | | ENDS (4) | | |
|). | NAME | POS. | HT. | WT. | AGE | EXP. | COLLEGE | HOMETOWN | HOW ACQ. |
| | Keizer, Nick | TE | 6-4 | 251 | 25 | 1 | Grand Valley State | Kalamazoo, Mich. | FA-19 |
| | Kelce, Travis | TE | 6-5 | 260 | 28 | 8 | Cincinnati | Cleveland Heights, Ohio | D3a-13 |
| | Seals-Jones, Ricky | TE | 6-5 | 243 | 25 | 4 | Texas A&M | Sealy, Texas | FA-20 |
| | Yelder, Deon | TE | 6-4 | 255 | 25 | 3 | Western Kentucky | Louisville, Ky. | FA-18 |
|). | NAME | POS. | UT | WT. | | EXP. | IVE LINE (9) COLLEGE | HOMETOWN | HOW ACQ. |
| | Allegretti, Nick | G | НТ. 6-4 | 320 | AGE 24 | ехр. 2 | Illinois | Frankfort, III. | D7-19 |
| | Durant, Yasir | OL | 6-4 6-7 | 330 | 24 22 | R | Missouri | Philadelphia, Pa. | CFA-20 |
| | Fisher, Eric | T | 6-7 6-7 | 330 315 | 22 29 | 8 | Central Michigan | Rochester, Mich. | D1-13 |
| | Kilgore, Daniel | ċ | 6-3 | 291 | 32 | 10 | Appalachian State | Kingsport, Tenn. | FA-20 |
| | Osemele, Kelechi | G | 6-5 | 330 | 31 | 9 | Iowa State | Houston, Texas | FA-20 |
| | Reiter, Austin | c | 6-3 | 300 | 28 | 5 | South Florida | Bradenton, Fla. | W (CLE)-18 |
| | Remmers, Mike | T | 6-5 | 308 | 31 | 8 | Oregon State | Portland, Ore. | FA-20 |
| | Schwartz, Mitchell | Ť | 6-5 | 320 | 31 | 9 | California | Pacific Palisades, Calif. | UFA-16 |
| , | Wylie, Andrew | G | 6-6 | 309 | 26 | 3 | Eastern Michigan | Midland, Mich. | FA-17 |
| | | | | | DI | EFENSI | VE LINE (10) | | |
| 0. | NAME | POS. | HT. | WT. | AGE | EXP. | COLLEGE | HOMETOWN | HOW ACQ. |
| | Charlton, Taco | DE | 6-6 | 270 | 25 | 4 | Michigan | Pickerington, Ohio | FA-20 |
| | Clark, Frank | DE | 6-3 | 260 | 27 | 6 | Michigan | Cleveland, Ohio | T (SEA)-19 |
| | Danna, Mike | DE | 6-2 | 261 | 22 | R | Michigan | Detroit, Mich. | D5-20 |
| | Harris, Demone | DE | 6-4 | 272 | 24 | 2 | Buffalo | Buffalo, N.Y. | FA-19 |
| | Jones, Chris | DT | 6-6 | 310 | 26 | 5 | Mississippi State | Houston, Miss. | D2-16 |
| 2 | Kpassagnon, Tanoh | DE | 6-7 | 289 | 26 | 4 | Villanova | Kalamazoo, Mich. | D2-17 |
| | Nnadi, Derrick | DT | 6-1 | 312 | 24 | 3 | Florida State | Virginia Beach, Va. | D3-18 |
| | Okafor, Alex | DE | 6-4 | 261 | 29 | 8 | Texas | Dallas, Texas | UFA-19 |
| | Pennel, Mike | DT | 6-4 | 330 | 29 | 7 | Colorado State-Pueblo | Aurora, Colo. | FA-19 |
| | Wharton, Tershawn | DT | 6-4 | 255 | 22 | R | Missouri S&T CKERS (5) | University City, Mo. | CFA-20 |
| Э. | NAME | POS. | | WT. | | | COLLEGE | | |
| | | | | | | | | | |
| | Gay Willie | | HT. 6-1 | | AGE | EXP. | | HOMETOWN Starkville Miss | HOW ACQ. |
| | Gay, Willie Hitchens, Anthony | LB | 6-1 | 243 | 22 | R | Mississippi State | Starkville, Miss. | D2-20 |
| | Hitchens, Anthony | LB LB | 6-1 6-0 | 243 235 | 22 28 | R 7 | Mississippi State Iowa | Starkville, Miss. Lorain, Ohio | D2-20 UFA-18 |
| | Hitchens, Anthony Niemann, Ben | LB LB LB | 6-1 6-0 6-2 | 243 235 235 | 22 28 25 | R 7 3 | Mississippi State Iowa Iowa | Starkville, Miss. Lorain, Ohio Sycamore, III. | D2-20 UFA-18 CFA-18 |
| | Hitchens, Anthony Niemann, Ben O'Daniel, Dorian | LB LB | 6-1 6-0 6-2 6-1 | 243 235 235 220 | 22 28 25 26 | R 7 3 3 | Mississippi State Iowa Iowa Clemson | Starkville, Miss. Lorain, Ohio Sycamore, III. Olney, Md. | D2-20 UFA-18 CFA-18 D3b-18 |
| | Hitchens, Anthony Niemann, Ben | LB LB LB LB | 6-1 6-0 6-2 | 243 235 235 | 22 28 25 26 27 | R 7 3 3 6 | Mississippi State Iowa Iowa Clemson Minnesota | Starkville, Miss. Lorain, Ohio Sycamore, III. | D2-20 UFA-18 CFA-18 |
| | Hitchens, Anthony Niemann, Ben O'Daniel, Dorian | LB LB LB LB | 6-1 6-0 6-2 6-1 | 243 235 235 220 | 22 28 25 26 27 | R 7 3 3 6 | Mississippi State Iowa Iowa Clemson | Starkville, Miss. Lorain, Ohio Sycamore, III. Olney, Md. | D2-20 UFA-18 CFA-18 D3b-18 |
| 0. | Hitchens, Anthony Niemann, Ben O'Daniel, Dorian Wilson, Damien | LB LB LB LB LB | 6-1 6-0 6-2 6-1 6-0 | 243 235 235 220 245 | 22 28 25 26 27 DEI | R 7 3 6 FENSIV | Mississippi State Iowa Iowa Clemson Minnesota E BACKS (10) | Starkville, Miss. Lorain, Ohio Sycamore, III. Olney, Md. Gloster, Miss. | D2-20 UFA-18 CFA-18 D3b-18 UFA-19 |
| D. | Hitchens, Anthony Niemann, Ben O'Daniel, Dorian Wilson, Damien NAME | LB LB LB LB POS. | 6-1 6-0 6-2 6-1 6-0 <i>HT.</i> | 243 235 235 220 245 WT. | 22 28 25 26 27 DE AGE | R 7 3 6 FENSIV EXP. | Mississippi State Iowa Iowa Clemson Minnesota (E BACKS (10) COLLEGE | Starkville, Miss. Lorain, Ohio Sycamore, III. Olney, Md. Gloster, Miss. HOMETOWN | D2-20 UFA-18 CFA-18 D3b-18 UFA-19 <i>HOW ACQ</i> . |
| D . | Hitchens, Anthony Niemann, Ben O'Daniel, Dorian Wilson, Damien NAME Fenton, Rashad | LB LB LB LB B POS. CB | 6-1 6-0 6-2 6-1 6-0 <i>HT.</i> 5-11 | 243 235 235 220 245 WT. 188 | 22 28 25 26 27 DE AGE 23 | R 7 3 6 ENSIV EXP. 2 | Mississippi State Iowa Iowa Clemson Minnesota E BACKS (10) COLLEGE South Carolina | Starkville, Miss. Lorain, Ohio Sycamore, III. Olney, Md. Gloster, Miss. HOMETOWN Miami, Fla. | D2-20 UFA-18 CFA-18 D3b-18 UFA-19 HOW ACQ. D6a-19 |
| D . | Hitchens, Anthony Niemann, Ben O'Daniel, Dorian Wilson, Damien NAME Fenton, Rashad Hamilton, Antonio | LB LB LB LB POS. CB CB | 6-1 6-0 6-2 6-1 6-0 HT. 5-11 6-0 | 243 235 225 220 245 WT. 188 195 | 22 28 25 26 27 DE AGE 23 27 | R 7 3 6 ENSIV EXP. 2 5 | Mississippi State Iowa Iowa Clemson Minnesota E BACKS (10) COLLEGE South Carolina South Carolina State | Starkville, Miss. Lorain, Ohio Sycamore, III. Olney, Md. Gloster, Miss. HOMETOWN Miami, Fla. Johnston, S.C. | D2-20 UFA-18 CFA-18 D3b-18 UFA-19 HOW ACQ. D6a-19 FA-20 |
| D . | Hitchens, Anthony Niemann, Ben O'Daniel, Dorian Wilson, Damien NAME Fenton, Rashad Hamilton, Antonio Keyes, BoPete | LB LB LB CB CB CB CB | 6-1 6-0 6-2 6-1 6-0 HT. 5-11 6-0 6-1 | 243 235 220 245 WT. 188 195 200 | 22 28 25 26 27 DE AGE 23 27 22 | R 7 3 6 ENSIV EXP. 2 5 R | Mississippi State Iowa Iowa Clemson Minnesota E BACKS (10) COLLEGE South Carolina South Carolina State Tulane | Starkville, Miss. Lorain, Ohio Sycamore, III. Olney, Md. Gloster, Miss. HOMETOWN Miami, Fla. Johnston, S.C. Laurel, Miss. | D2-20 UFA-18 CFA-18 D3b-18 UFA-19 HOW ACQ. D6a-19 FA-20 D7-20 |
| 0. 0. | Hitchens, Anthony Niemann, Ben O'Daniel, Dorian Wilson, Damien NAME Fenton, Rashad Hamilton, Antonio Keyes, BoPete Mathieu, Tyrann | LB LB LB LB CB CB CB CB S | 6-1 6-0 6-1 6-0 HT. 5-11 6-0 6-1 5-9 | 243 235 220 245 WT. 188 195 200 190 | 22 28 25 26 27 DE 23 23 27 22 28 | R 7 3 6 ENSIV 2 5 R 8 | Mississippi State Iowa Iowa Clemson Minnesota E BACKS (10) COLLEGE South Carolina South Carolina State Tulane LSU | Starkville, Miss. Lorain, Ohio Sycamore, III. Olney, Md. Gloster, Miss. HOMETOWN Miami, Fla. Johnston, S.C. Laurel, Miss. New Orleans, La. | D2-20 UFA-18 CFA-18 D3b-18 UFA-19 HOW ACQ. D6a-19 FA-20 D7-20 UFA-19 |
| 0.)) | Hitchens, Anthony Niemann, Ben O'Daniel, Dorian Wilson, Damien NAME Fenton, Rashad Hamilton, Antonio Keyes, BoPete Mathieu, Tyrann Sneed, L'Jarius | LB LB LB LB CB CB CB CB S CB | 6-1 6-0 6-2 6-1 6-0 HT. 5-11 6-0 6-1 5-9 6-1 | 243 235 235 220 245 WT. 188 195 200 190 193 | 22 28 25 26 27 DE 23 27 22 28 28 23 | R 7 3 6 FENSIV EXP. 2 5 R 8 R | Mississippi State Iowa Iowa Clemson Minnesota E BACKS (10) COLLEGE South Carolina South Carolina State Tulane LSU LA Tech | Starkville, Miss. Lorain, Ohio Sycamore, III. Olney, Md. Gloster, Miss. HOMETOWN Miami, Fla. Johnston, S.C. Laurel, Miss. New Orleans, La. Minden, La. | D2-20 UFA-18 CFA-18 D3b-18 UFA-19 HOW ACQ. D6a-19 FA-20 D7-20 UFA-19 D4-20 |
| } ↓ ↓ ↓ ↓ | Hitchens, Anthony Niemann, Ben O'Daniel, Dorian Wilson, Damien NAME Fenton, Rashad Hamilton, Antonio Keyes, BoPete Mathieu, Tyrann Sneed, L'Jarius Sorensen, Daniel | LB LB LB LB CB CB CB CB S CB S CB S | 6-1 6-0 6-2 6-1 6-0 HT. 5-11 6-0 6-1 5-9 6-1 6-2 | 243 235 235 220 245 WT. 188 195 200 190 193 208 | 22 28 25 26 27 DE AGE 23 27 22 28 23 30 | R 7 3 6 FENSIV EXP. 2 5 R 8 R 7 | Mississippi State Iowa Iowa Clemson Minnesota E BACKS (10) COLLEGE South Carolina South Carolina State Tulane LSU LA Tech BYU | Starkville, Miss. Lorain, Ohio Sycamore, III. Olney, Md. Gloster, Miss. HOMETOWN Miami, Fla. Johnston, S.C. Laurel, Miss. New Orleans, La. Minden, La. Colton, Calif. | D2-20 UFA-18 CFA-18 D3b-18 UFA-19 HOW ACQ. D6a-19 FA-20 D7-20 UFA-19 D4-20 CFA-14 |
| 3 ↓ ↓ 0. 7 | Hitchens, Anthony Niemann, Ben O'Daniel, Dorian Wilson, Damien NAME Fenton, Rashad Hamilton, Antonio Keyes, BoPete Mathieu, Tyrann Sneed, L'Jarius Sorensen, Daniel Thompson, Tedric | LB LB LB LB CB CB CB CB CB S CB S S S | 6-1 6-0 6-2 6-1 6-0 HT. 5-11 6-0 6-1 5-9 6-1 6-2 6-0 | 243 235 220 245 WT. 188 195 200 190 193 208 204 | 22 28 25 26 27 DE 23 27 22 28 23 30 25 | R 7 3 6 ENSIV 2 5 R 8 R 7 4 | Mississippi State Iowa Iowa Clemson Minnesota E BACKS (10) COLLEGE South Carolina South Carolina State Tulane LSU LA Tech BYU Colorado | Starkville, Miss. Lorain, Ohio Sycamore, III. Olney, Md. Gloster, Miss. HOMETOWN Miami, Fla. Johnston, S.C. Laurel, Miss. New Orleans, La. Minden, La. Colton, Calif. Inglewood, Calif. | D2-20 UFA-18 CFA-18 D3b-18 UFA-19 HOW ACQ. D6a-19 FA-20 D7-20 UFA-19 D4-20 CFA-14 FA-20 |
| 3 5 4 4 0. 7 0 0 2 3 0 4 2 5 1 | Hitchens, Anthony Niemann, Ben O'Daniel, Dorian Wilson, Damien NAME Fenton, Rashad Hamilton, Antonio Keyes, BoPete Mathieu, Tyrann Sneed, L'Jarius Sorensen, Daniel Thompson, Tedric Thornhill, Juan | LB LB LB LB CB CB CB CB CB S CB S S S S | 6-1 6-0 6-2 6-1 6-0 HT. 5-11 6-0 6-1 5-9 6-1 6-2 6-0 6-0 6-0 | 243 235 220 245 WT. 188 195 200 190 193 208 204 205 | 22 28 25 26 27 DE 23 27 22 28 23 30 25 24 24 24 | R 7 3 6 ENSIV 2 5 R 8 R 7 4 2 3 3 | Mississippi State Iowa Iowa Clemson Minnesota EBACKS (10) COLLEGE South Carolina South Carolina State Tulane LSU LA Tech BYU Colorado Virginia Middle Tennessee State Texas A&M | Starkville, Miss. Lorain, Ohio Sycamore, III. Olney, Md. Gloster, Miss. HOMETOWN Miami, Fla. Johnston, S.C. Laurel, Miss. New Orleans, La. Minden, La. Colton, Calif. Inglewood, Calif. Altavista, Va. | D2-20 UFA-18 CFA-18 D3b-18 UFA-19 HOW ACQ. D6a-19 FA-20 D7-20 UFA-19 D4-20 CFA-14 FA-20 D2b-19 |
| 0. | Hitchens, Anthony Niemann, Ben O'Daniel, Dorian Wilson, Damien NAME Fenton, Rashad Hamilton, Antonio Keyes, BoPete Mathieu, Tyrann Sneed, L'Jarius Sorensen, Daniel Thompson, Tedric Thornhill, Juan Ward, Charvarius Watts, Armani | LB LB LB LB CB CB CB CB CB CB S CB S CB | 6-1 6-0 6-2 6-1 6-0 HT. 5-11 6-0 6-1 6-2 6-0 6-0 6-1 5-11 | 243 235 220 245 WT. 188 195 200 190 193 208 204 205 198 205 | 22 28 25 26 27 DE 23 27 22 28 23 30 25 24 24 24 24 | R 7 3 6 ENSIV 2 5 R 8 R 7 4 2 3 3 SPECI | Mississippi State Iowa Iowa Clemson Minnesota E BACKS (10) COLLEGE South Carolina South Carolina State Tulane LSU LA Tech BYU Colorado Virginia Middle Tennessee State Texas A&M ALISTS (3) | Starkville, Miss. Lorain, Ohio Sycamore, III. Olney, Md. Gloster, Miss. HOMETOWN Miami, Fla. Johnston, S.C. Laurel, Miss. New Orleans, La. Minden, La. Colton, Calif. Inglewood, Calif. Altavista, Va. McCombs, Miss. Forney, Texas | D2-20 UFA-18 CFA-18 D3b-18 UFA-19 HOW ACQ. D6a-19 FA-20 D7-20 UFA-19 D4-20 CFA-14 FA-20 D2b-19 T (DAL)-18 D4-18 |
| D. | Hitchens, Anthony Niemann, Ben O'Daniel, Dorian Wilson, Damien NAME Fenton, Rashad Hamilton, Antonio Keyes, BoPete Mathieu, Tyrann Sneed, L'Jarius Sorensen, Daniel Thompson, Tedric Thornhill, Juan Ward, Charvarius Watts, Armani | LB LB LB LB CB CB CB CB CB S CB S CB S C | 6-1 6-0 6-2 6-1 6-0 HT. 5-11 6-0 6-1 5-9 6-1 6-2 6-0 6-0 6-1 5-11 HT. | 243 235 220 245 WT. 188 195 200 190 193 208 204 205 198 205 WT. | 22 28 25 26 27 DE 23 27 22 28 23 30 25 24 24 24 24 24 | R 7 3 6 ENSIV 2 5 R 8 R 7 4 2 3 3 SPECI EXP. | Mississippi State Iowa Iowa Clemson Minnesota E BACKS (10) COLLEGE South Carolina South Carolina State Tulane LSU LA Tech BYU Colorado Virginia Middle Tennessee State Texas A&M ALISTS (3) COLLEGE | Starkville, Miss. Lorain, Ohio Sycamore, III. Olney, Md. Gloster, Miss. HOMETOWN Miami, Fla. Johnston, S.C. Laurel, Miss. New Orleans, La. Minden, La. Colton, Calif. Inglewood, Calif. Altavista, Va. McCombs, Miss. Forney, Texas HOMETOWN | D2-20 UFA-18 CFA-18 D3b-18 UFA-19 HOW ACQ. D6a-19 FA-20 D7-20 UFA-19 D4-20 CFA-14 FA-20 D2b-19 T (DAL)-18 D4-18 D4-18 |
| 3 5 4 4 7 7 7 9 9 4 2 5 5 3 0. | Hitchens, Anthony Niemann, Ben O'Daniel, Dorian Wilson, Damien NAME Fenton, Rashad Hamilton, Antonio Keyes, BoPete Mathieu, Tyrann Sneed, L'Jarius Sorensen, Daniel Thompson, Tedric Thornhill, Juan Ward, Charvarius Watts, Armani NAME Butker, Harrison | LB LB LB LB CB CB CB CB CB CB CB S CB S | 6-1 6-0 6-2 6-1 6-0 HT. 5-11 6-0 6-1 5-11 6-2 6-0 6-1 5-11 HT. 6-4 | 243 235 220 245 WT. 188 195 200 190 193 208 204 205 198 204 205 WT. 205 | 22 28 25 26 27 DE 23 27 22 28 23 30 25 24 24 24 24 24 25 | R 7 3 6 ENSIV EXP. 2 5 R 8 R 7 4 2 3 3 SPECI EXP. 4 | Mississippi State Iowa Iowa Clemson Minnesota E BACKS (10) COLLEGE South Carolina South Carolina State Tulane LSU LA Tech BYU Colorado Virginia Middle Tennessee State Texas A&M ALISTS (3) COLLEGE Georgia Tech | Starkville, Miss. Lorain, Ohio Sycamore, III. Olney, Md. Gloster, Miss. HOMETOWN Miami, Fla. Johnston, S.C. Laurel, Miss. New Orleans, La. Minden, La. Colton, Calif. Inglewood, Calif. Altavista, Va. McCombs, Miss. Forney, Texas HOMETOWN Decatur, Ga. | D2-20 UFA-18 CFA-18 D3b-18 UFA-19 HOW ACQ. D6a-19 FA-20 D7-20 UFA-19 D4-20 CFA-14 FA-20 D2b-19 T (DAL)-18 D4-18 HOW ACQ. FA-17 |
| 0 3 3 6 4 4 7 0 9 2 8 9 4 2 5 3 0 1 | Hitchens, Anthony Niemann, Ben O'Daniel, Dorian Wilson, Damien NAME Fenton, Rashad Hamilton, Antonio Keyes, BoPete Mathieu, Tyrann Sneed, L'Jarius Sorensen, Daniel Thompson, Tedric Thornhill, Juan Ward, Charvarius Watts, Armani | LB LB LB LB CB CB CB CB CB S CB S CB S C | 6-1 6-0 6-2 6-1 6-0 HT. 5-11 6-0 6-1 5-9 6-1 6-2 6-0 6-0 6-1 5-11 HT. | 243 235 220 245 WT. 188 195 200 190 193 208 204 205 198 205 WT. | 22 28 25 26 27 DE 23 27 22 28 23 30 25 24 24 24 24 24 | R 7 3 6 ENSIV 2 5 R 8 R 7 4 2 3 3 SPECI EXP. | Mississippi State Iowa Iowa Clemson Minnesota E BACKS (10) COLLEGE South Carolina South Carolina State Tulane LSU LA Tech BYU Colorado Virginia Middle Tennessee State Texas A&M ALISTS (3) COLLEGE | Starkville, Miss. Lorain, Ohio Sycamore, III. Olney, Md. Gloster, Miss. HOMETOWN Miami, Fla. Johnston, S.C. Laurel, Miss. New Orleans, La. Minden, La. Colton, Calif. Inglewood, Calif. Altavista, Va. McCombs, Miss. Forney, Texas HOMETOWN | D2-20 UFA-18 CFA-18 D3b-18 UFA-19 HOW ACQ. D6a-19 FA-20 D7-20 UFA-19 D4-20 CFA-14 FA-20 D2b-19 T (DAL)-18 D4-18 D4-18 |

2020 KANSAS CITY CHIEFS UNOFFICIAL DEPTH CHART (As of September 29, 2020)

OFFENSE

| | | | OFFENSE | | |
|-----|--------------------------|----------------------|--------------|-----------------------------|----------------|
| WR | 10 Tyreek Hill | 17 Mecole Hardman | | 19 Marcus Kemp | |
| LT | 72 Eric Fisher | 75 Mike Remmers | | | |
| LG | 70 Kelechi Osemele | 73 Nick Allegretti | | | |
| С | 62 Austin Reiter | 67 Daniel Kilgore | | | |
| RG | 77 Andrew Wylie | 79 Yasir Durant | | | |
| RT | 71 Mitchell Schwartz | 75 Mike Remmers | | | |
| TE | 87 Travis Kelce | 48 Nick Keizer | | 83 Ricky Seals-Jones | 82 Deon Yelder |
| WR | 14 Sammy Watkins | 11 Demarcus Robinson | | 13 Byron Pringle | |
| QB | 15 Patrick Mahomes | 4 Chad Henne | | | |
| RB | 25 Clyde Edwards-Helaire | 31 Darrel Williams | | 34 Darwin Thompson | |
| FB | 42 Anthony Sherman | | | | |
| | | | | | |
| | | | DEFENSE | | |
| LDE | 92 Tanoh Kpassagnon | 57 Alex Okafor | | <u>51</u> <u>Mike Danna</u> | |
| LDT | 95 Chris Jones | 98 Tershawn Wharton | | | |
| RDT | 91 Derrick Nnadi | 64 Mike Pennel | | 50 D | |
| RDE | 55 Frank Clark | 94 Taco Charlton | | 52 Demone Harris | |
| LB | 53 Anthony Hitchens | 56 Ben Niemann | | 44 Dorian O'Daniel | |
| LB | 54 Damien Wilson | 50 <u>Willie Gay</u> | | | |
| LCB | 35 Charvarius Ward | 29 BoPete Keyes | | | |
| RCB | 27 Rashad Fenton | 38 L'Jarius Sneed | | | |
| CB | 20 Antonio Hamilton | 27 Rashad Fenton | | | |
| FS | 49 Daniel Sorensen | 22 Juan Thornhill | | 23 Armani Watts | |
| SS | 32 Tyrann Mathieu | 24 Tedric Thompson | | | |
| | | | SPECIALISTS | | |
| Р | 5 Tommy Townsend | | 0. 20.ALIOTO | - | |
| ĸ | 7 Harrison Butker | 5 Tommy Townsend | | | |
| Н | 5 Tommy Townsend | | | | |
| LS | 41 James Winchester | | | | |
| PR | 17 Mecole Hardman | 10 Tyreek Hill | | | |
| KR | 17 Mecole Hardman | 10 Tyreek Hill | | | |
| | | i o i giocik i illi | | | |

Rookies Underlined

PRONUNCIATION GUIDE

| | PRONUNCIATION GUIDE |
|-----------------------|----------------------------|
| Nick Allegretti | al-uh-GRET-ee |
| Yasir Durant | YAH-seer |
| Clyde Edwards-Helaire | EE-lair |
| Mecole Hardman | MUH-cole |
| Tyreek Hill | tie-REEK |
| Travis Kelce | KEL-see |
| Tanoh Kpassagnon | TAWN-o pass-N-yo |
| Tyrann Mathieu | TY-run MATH-you |
| Ben Niemann | NEE-man |
| Derrick Nnadi | NAH-dee |
| Alex Okafor | OH-kuh-for |
| Kelechi Osemele | kah-LETCH-ee oh-SEM-uh-lee |
| Mike Pennel | puh-NELL |
| Austin Reiter | RIGHT-er |
| Charvarius Ward | CHAR-Vair-EE-us |
| Andrew Wylie | WHY-lee |
| | |

| | HOW THE 2020 CHIEFS ROSTER WAS BUILT (As of September 29, 2020) EAR DRAFT FREE AGENTS TRADE/WAIVERS | | | | | | | | | | | |
|-------|--|---|---|--|--|--|--|--|--|--|--|--|
| | | FREE AGENTS | TRADE/WAIVERS | | | | | | | | | |
| 2013 | T Eric Fisher (1) TE Travis Kelce (3a) | | FB Anthony Sherman (T/ARI) | | | | | | | | | |
| 2014 | | S Daniel Sorensen (CFA) | | | | | | | | | | |
| 2015 | | LS James Winchester (FA) | | | | | | | | | | |
| 2016 | DT Chris Jones (2) WR Demarcus Robinson (4c) WR Tyreek Hill (5b) | T Mitchell Schwartz (UFA) | | | | | | | | | | |
| 2017 | QB Patrick Mahomes (1) DE Tanoh Kpassagnon (2) | K Harrison Butker (FA) WR Marcus Kemp (CFA) G Andrew Wylie (FA) | | | | | | | | | | |
| 2018 | DT Derrick Nnadi (3a) LB Dorian O'Daniel (3b) S Armani Watts (4) | QB Chad Henne (UFA) LB Anthony Hitchens (UFA) LB Ben Niemann (CFA) WR Byron Pringle (CFA) WR Sammy Watkins (UFA) RB Darrel Williams (CFA) TE Deon Yelder (FA) | CB Charvarius Ward (T/DAL) C Austin Reiter (W/CLE) | | | | | | | | | |
| 2019 | WR Mecole Hardman (2a) S Juan Thornhill (2b) CB Rashad Fenton (6a) RB Darwin Thompson (6b) G Nick Allegretti (7) | DE Demone Harris (FA) TE Nick Keizer (FA) S Tyrann Mathieu (UFA) DE Alex Okafor (UFA) DT Mike Pennel (FA) LB Damien Wilson (UFA) | DE Frank Clark (T/SEA) | | | | | | | | | |
| 2020 | RB Clyde Edwards-Helaire (1) LB Willie Gay (2) CB L'Jarius Sneed (4) DE Mike Danna (5) CB BoPete Keyes (7) | DE Taco Charlton (FA) OL Yasir Durant (CFA) CB Antonio Hamilton (FA) C Daniel Kilgore (FA) G Kelechi Osemele (FA) T Mike Remmers (FA) TE Ricky Seals-Jones (FA) S Tedric Thompson (FA) P Tommy Townsend (CFA) DT Tershawn Washington (CFA) | | | | | | | | | | |
| ΤΟΤΑΙ | L ROSTER BREAKDOWN | 7 Unrestricted Free Agents | 1 Waiver Claim | | | | | | | | | |
| | 20 Draft Choices | 14 Free Agents 8 College Free Agents | 3 Trades | | | | | | | | | |

2020 CHIEFS ROSTER BY EXPERIENCE (As of September 29, 2020)

<u>13th Year (1)</u> QB Chad Henne

<u>10th Year (2)</u> C Daniel Kilgore FB Anthony Sherman

<u>9th Year (2)</u> G Kelechi Osemele T Mitchell Schwartz

8th Year (5)

T Eric Fisher TE Travis Kelce S Tyrann Mathieu DE Alex Okafor T Mike Remmers

7th Year (4)

LB Anthony Hitchens DT Mike Pennel S Daniel Sorensen WR Sammy Watkins <u>6th Year (3)</u> DE Frank Clark LB Damien Wilson LS James Winchester

5th Year (5)

CB Antonio Hamilton WR Tyreek Hill DT Chris Jones OL Austin Reiter WR Demarcus Robinson

<u>4th Year (6)</u>

K Harrison Butker DE Taco Charlton LB Tanoh Kpassagnon QB Patrick Mahomes TE Ricky Seals-Jones S Tedric Thompson 3rd Year (10) WR Marcus Kemp LB Ben Niemann DT Derrick Nnadi LB Dorian O'Daniel WR Byron Pringle CB Charvarius Ward S Armani Watts RB Darrel Williams G Andrew Wylie TE Deon Yelder

<u>2nd Year (6)</u>

G Nick Allegretti CB Rashad Fenton WR Mecole Hardman DE Demone Harris RB Darwin Thompson S Juan Thornhill

<u>1st Year (1)</u>

TE Nick Keizer

Rookie (8)

DE Mike Danna OL Yasir Durant RB Clyde Edwards-Helaire LB Willie Gay CB BoPete Keyes CB L'Jarius Sneed P Tommy Townsend DT Tershawn Wharton

2020 CHIEFS ROSTER BY DRAFT ROUND

[Overall selection in brackets]

1st Round (5)

[1] T Eric Fisher (2013) [4] WR Sammy Watkins (2014-BUF) [10] QB Patrick Mahomes (2017) [28] DE Taco Charlton (2017-DAL) [32] RB Clyde Edwards-Helaire (2020)

2nd Round (9)

[37] T Mitchell Schwartz (2012-CLE) [37] DT Chris Jones (2016) [56] WR Mecole Hardman (2019) [57] QB Chad Henne (2008)-MIA) [59] DE Tanoh Kpassagnon (2017) [60] Kelechi Osemele (2012-BAL) [63] DE Frank Clark (2015-SEA) [63] S Juan Thornhill (2019) [63] LB Willie Gay (2020)

3rd Round (4)

[63] TE Travis Kelce (2013) [69] S Tyrann Mathieu (2013-ARI) [75] DT Derrick Nnadi (2018) [100] LB Dorian O'Daniel (2018)

4th Round (7)

[103] DE Alex Okafor (2013-ARI) [111] S Tedric Thompson (2017-SEA) [119] LB Anthony Hitchens (2014-DAL) [124] S Armani Watts (2018) [126] WR Demarcus Robinson (2016) [127] LB Damien Wilson (2015-DAL) [138] CB L'Jarius Sneed (2020)

5th Round (4)

[136] FB Anthony Sherman (2011-ARI) [163] C Daniel Kilgore (2011-SF) [165] WR Tyreek Hill (2016) [177] DE Mike Danna (2020)

6th Round (2)

[201] CB Rashad Fenton (2019) [210] RB Darwin Thompson (2019)

7th Round (4)

[216] G Nick Allegretti (2019) [222] C Austin Reiter (2015-CLE) [233] K Harrison Butker (2017-CAR) [237] CB BoPete Keyes (2020)

Undrafted (18)

T Mike Remmers (2012-DEN), LS James Winchester (2013-PHI), DT Mike Pennel (2014-GB), S Daniel Sorensen (2014), CB Antonio Hamilton (2016-OAK), WR Marcus Kemp (2017), TE Ricky Seals-Jones (2017-ARI), G Andrew Wylie (2017-IND), DE Demone Harris, TE Nick Keizer (2018-BAL), LB Ben Niemann (2018), CB Charvarius Ward (2018-DAL), TE Deon Yelder (2018-NO), WR Byron Pringle (2018), (2018-TB), RB Darrel Williams (2018), OL Yasir Durant (2020), P Tommy Townsend (2020), DT Tershawn Wharton (2020)

KANSAS CITY CHIEFS 2020 TRANSACTIONS

(as of 9/29/20)

| Date | Player | Transaction | July 29 | HOYETT, Braxton, DT | Released |
|----------------------|--|----------------------------------|--------------------|----------------------------|---|
| Jan. 8 | LANIER, Anthony, DE | | July 29 | | Released |
| Jan. 9 | MACK, Alize, TE | | July 29 | | Released |
| Jan. 9 | MARSHALL, Marcus, RB | | July 29 | | Released |
| Feb. 4 | FORTSON, Jody, WR | | July 29 | WRIGHT, Bryan, LB | Released |
| Feb. 4 | HOYETT, Braxton, DT | | July 29 | | G Elected to Opt Out |
| Feb. 4 | KEIZER, Nick, TE | | July 29 | | Elected to Opt Out |
| Feb. 4 | LAMMONS, Chris, DB | | July 29 | | Signed |
| Feb. 4 | LAWRENCE, Devaroe, DT | | July 30 | SOROH, Andrew, S | Released |
| Feb. 4 | MCGUIRE, Elijah, RB | | July 30 | | Signed |
| Feb. 4 | SHURMUR, Kyle, QB | 0 | July 31 | HIFO, Aleva, WR | Released |
| Feb. 4 | SMITH, Emmanuel, LB | | Aug 7 | NIANG, Lucas, OL | Elected to Opt Out |
| Feb. 4 | WEBER, Mike, RB | Signed | Aug 7 | HOYEII, Braxton, DI | Signed |
| Mar. 16 | JONES, Chris, DT | | Aug 16 | | |
| Mar. 19 | HENNE, Chad, QB | | Aug 16 | | Signed |
| April 2 | HAMILTON, Antonio, CB | | Aug 16 | | Signed |
| April 2 | REMMERS, Mike, OL | | Aug 19 | BACCELLIA, Andre, WR | Released |
| April 2 | TA'AMU, Jordan, QB | | Aug 19 | | Released |
| April 6 | PENNEL, Mike, DT SHERMAN, Anthony, FB | | Aug 22 | | Released Signed |
| April 6 | ROBINSON, Demarcus, WR | | Aug 22 Aug 27 | SMITH Emmonuol J.P. | Signed Released |
| April 8 | SEALS-JONES, Ricky, TE | | Aug 27 Aug 27 | KILCOPE Daniel C | |
| April 9 April 13 | NEWSOME, Tyler, P | | Sept. 5 | RAPTON Jackson T | Released |
| • | | | Sept. 5 Sept. 5 | | Released |
| April 14 April 15 | BREELAND, Bashaud, CB | | Sept. 5 Sept. 5 | | Released |
| • | EDWARDS-HELAIRE, Clyde, RB. | | Sept. 5 Sept. 5 | | Released |
| April 23 April 24 | GAY, Willie, LB | Drafted in 2 nd Pound | Sept. 5 Sept. 5 | | Released |
| April 24 April 24 | NIANG, Lucas, OL | Drofted in 2 rd Bound | Sept. 5 Sept. 5 | | Released |
| April 24 April 25 | SNEED, L'Jarius, CB | | Sept. 5 Sept. 5 | | Released |
| April 25 | DANNA, Mike, DE | | Sept. 5 Sept. 5 | | |
| April 25 | KEYES, BoPete, CB | | Sept. 5 Sept. 5 | | |
| April 28 | LANIER, Anthony, DE | | Sept. 5 | , , | |
| April 28 | MARSHALL, Marcus, RB | | Sept. 5 | | Released |
| April 28 | SHURMUR, Kyle, QB | Released | Sept. 5 | | Released |
| April 28 | COLQUITT, Dustin, P | | Sept. 5 | | Released |
| April 30 | BACCELLIA, Andre, WR | | Sept. 5 | | Released |
| April 30 | BAILEY, Hakeem, DB | | Sept. 5 | | Released |
| April 30 | CLEMONS, Rodney, DB | | Sept. 5 | | Released |
| April 30 | COBB, Omari, LB | Signed | Sept. 5 | MOORE, Matt, QB | Released |
| April 30 | DAVIS, Javaris, DB | | Sept. 5 | | Released |
| April 30 | DURANT, Yasir, OL | Signed | Sept. 5 | SHELTON-MOSLEY, Justice, \ | NRReleased |
| April 30 | FAIR, Jovahn, OL | | Sept. 5 | | Released |
| April 30 | FFRENCH, Maurice, WR | Signed | Sept. 5 | TA'AMU, Jordan, QB | Released |
| April 30 | HIFO, Aleva, WR | Signed | Sept. 5 | | Released |
| April 30 | HILL, Lavert, DB | | Sept. 5 | WASHINGTON, DeAndré, RB. | Released |
| April 30 | JULIUS, Jalen, DB | | Sept. 5 | | Released |
| April 30 | LIPSCOMB, Kalija, WR | | Sept. 5 | RANKIN, Martinas, T | Placed on Reserve/PUP |
| April 30 | SHELTON-MOSLEY, Justice, WR | | Sept. 5 | | Placed on Reserve/Suspension |
| April 30 | TOWNSEND, Tommy, P | | Sept. 5 | | Placed on Reserve/Suspension |
| April 30 | WHARTON, Tershawn, DE | 0 | Sept. 6 | | Signed to Practice Squad |
| April 30 | WHITE, Cody, WR | | Sept. 6 | | Signed to Practice Squad |
| April 30 | WILLIAMS, Darryl, OL | | Sept. 6 | DIETER, Gehrig, WR | Signed to Practice Squad |
| April 30 | WRIGHT, Bryan, LB | | Sept. 6 | FFRENCH, Maurice, WR | Signed to Practice Squad |
| May 3 | MACK, Alize, TE | | Sept. 6 | | Signed to Practice Squad |
| May 3 | WEBER, Mike, RB | | Sept. 6 | | Signed to Practice Squad |
| May 6 | CHARLTON, Taco, DE | | Sept. 6 | | Signed to Practice Squad |
| May 6 | PATTERSON, Shea, QB | • | Sept. 6 | | |
| June 5 | DAVIS, Felton, WR | | Sept. 6 | | Signed to Practice Squad |
| July 6 | MAHOMES, Patrick, QB | | Sept. 6 | | |
| June 9 | SOROH, Andrew, S | | Sept. 6 | | Signed to Practice Squad |
| July 10 | MOORE, Matt, QB | | Sept. 6 | | Signed to Practice Squad |
| July 10 | PATTERSON, Shea | | Sept. 6 | | Signed to Practice Squad |
| July 15 | JONES, Chris, DT | | Sept. 6 | | |
| July 26 | EDWARDS-HELAIRE, Clyde, RB. | | Sept. 6 | | |
| July 26 | GAY, Willie, LB | | Sept. 8 | | Signed to Practice Squad Placed on Reserve/Injured |
| July 26 | NIANG, Lucas, OL SNEED, L'Jarius, CB | | | | |
| July 26 | | | | | ed from the PS via Standard Elev. |
| July 26 | DANNA, Mike, DE | | Sept. 21 | FEININEL, WIIKE, DI | Suspension Lifted |
| July 26 | KEYES, BoPete, CB | | | | |
| July 26 | DAVIS, Javaris, DB | | | | |
| July 26 | WHITE, Cody, WR HIFO, Aleva, WR | Placed on Pesonya/COV/ID 10 | | | |
| July 26 | | | 1 | | |
| July 29 | FAIR, Jovahn, G | Raiaacod | | | |



ADDITIONAL STATISTICS

GAME-BY-GAME OFFENSE

| | 09/10 | 09/20 | 20 REG 09/28 | 10/04 | 10/11 | 10/15 | 10/25 | 11/01 | | 11/22 | 11/29 | 12/06 | 12/13 | 12/20 | 12/27 | 01/03 | |
|----------------------|-----------|----------|-----------------|-------|-------|----------|----------|-------|-----|---------|---------|-------|----------|---------|-------|-------|--------|
| | HOU | @ LAC | @ BAL | NE | LV | @ BUF | @ DEN | NYJ | CAR | @ LV | @ TB | DEN | @ MIA | @ NO | ATL | LAC | Totals |
| FIRST DOWNS | 1100 | LAC | DAL | | | DOI | DLIN | NIJ | CAN | LV | 10 | DLIN | PILA | NO | AIL | LAC | Totals |
| Total | 28 | 23 | 29 | | | | | | | | | | | | | | 80 |
| Rushing | 9 | 8 | 5 | | | | | | | | | | | | | | 22 |
| Passing | 16 | 15 | 22 | | | | | | | | | | | | | | 53 |
| Penalty | 3 | 0 | 2 | | | | | | | | | | | | | | 5 |
| | 5 | 0 | 2 | | | | | | | | | | | | | | 3 |
| THIRD DOWNS | 10 | 15 | 10 | | | | | | | | | | | | | | 47 |
| Attempts | 13 | 15 | 13 | | | | | | | | | | | | | | 41 |
| Converted | 7 | 7 | 10 | | | | | | | | | | | | | | 24 |
| Percentage | 53.8% | 46.7% | 76.9% | | | | | | | | | | | | | | 58.5% |
| FOURTH DOWNS | | | | | | | | | | | | | | | | | |
| Attempts | 1 | 1 | 2 | | | | | | | | | | | | | | 4 |
| Converted | 1 | 1 | 0 | | | | | | | | | | | | | | 2 |
| Percentage | 100.0% | 100.0% | 0.0% | | | | | | | | | | | | | | 50.0% |
| TOT. OFFENSE | | | | | | | | | | | | | | | | | |
| Net Yards | 369 | 414 | 517 | | | | | | | | | | | | | | 1,300 |
| Plays | 67 | 70 | 73 | | | | | | | | | | | | | | 210 |
| Avg./Play | 5.5 | 5.9 | 7.1 | | | | | | | | | | | | | | 6.2 |
| | 5.5 | | | | | | | | | | | | | | | | |
| RUSHING Not Yords | 166 | 125 | 132 | | | | | | | | | | | | | | 423 |
| Net Yards | | | | | | | | | | | | | | | | | |
| Rush. Att. | 34 | 22 | 31 | | | | | | | | | | | | | | 87 |
| Avg./Att. | 4.9 | 5.7 | 4.3 | | | | | | | | | | | | | | 4.9 |
| PASSING | | | | | | | | | | | | | | | | | |
| Net Yards | 203 | 289 | 385 | | | | | | | | | | | | | | 877 |
| Attempts | 32 | 47 | 42 | | | | | | | | | | | | | | 121 |
| Completions | 24 | 27 | 31 | | | | | | | | | | | | | | 82 |
| Intercepted | 0 | 0 | 0 | | | | | | | | | | | | | | 0 |
| Gross Yards | 211 | 302 | 385 | | | | | | | | | | | | | | 898 |
| Sacked | 1.0 | 1.0 | 0.0 | | | | | | | | | | | | | | 2.0 |
| Yards Lost | 8 | 13 | 0 | | | | | | | | | | | | | | 21 |
| | - | | - | | | | | | | | | | | | | | |
| ADVANCES | 34 | 22 | 31 | | | | | | | | | | | | | | 87 |
| Rushes | | | | | | | | | | | | | | | | | |
| Completions | 24 | 27 | 31 | | | | | | | | | | | | | | 82 |
| Totals | 58 | 49 | 62 | | | | | | | | | | | | | | 169 |
| Total Drives | 9 | 10 | 10 | | | | | | | | | | | | | | 29 |
| PENALTIES | | | | | | | | | | | | | | | | | |
| Number | 1 | 11 | 6 | | | | | | | | | | | | | | 18 |
| Yards | 5 | 90 | 38 | | | | | | | | | | | | | | 133 |
| FUMBLES | | | | | | | | | | | | | | | | | |
| Number | 0 | 0 | 1 | | | | | | | | | | | | | | 1 |
| Lost | 0 | 0 | 1 | | | | | | | | | | | | | | 1 |
| PUNTING | - | - | - | | | | | | | | | | | | | | |
| Net Yards | 136 | 221 | 58 | | | | | | | | | | | | | | 415 |
| | 136 | | 58 1 | | | | | | | | | | | | | | 415 |
| Punts | 3 32.3 | 5 | 1 42.0 | | | | | | | | | | | | | | |
| Net Avg. | | 39.6 | | | | | | | | | | | | | | | 39.1 |
| Gross Avg. | 45.3 | 44.2 | 58.0 | | | | | | | | | | | | | | 46.1 |
| SCORING | | | | | | | | | | | | | | | | | |
| Points | 34 | 23 | 34 | | | | | | | | | | | | | | 91 |
| Q1 | 0 | 0 | 6 | | | | | | | | | | | | | | 6 |
| Q2 | 17 | 6 | 21 | | | | | | | | | | | | | | 44 |
| Q3 | 7 | 3 | 0 | | | | | | | | | | | | | | 10 |
| Q4 | 10 | 11 | 7 | | | | | | | | | | | | | | 28 |
| OT | 0 | 3 | 0 | | | | | | | | | | | | | | 3 |
| TD Rushing | 1 | 0 | 1 | | | | | | | | | | | | | | 2 |
| TD Passing | 3 | 2 | 4 | | | | | | | | | | | | | | 9 |
| TD KO Returns | 0 | 0 | 0 | | | | | | | | | | | | | | ŏ |
| TD Punt Returns | 0 | 0 | 0 | | | | | | | | | | | | | | ŏ |
| | 0 | 0 | 0 | | | | | | | | | | | | | | 0 |
| TD Sp. Teams | | | | | | | | | | | | | | | | | |
| TD Def. Returns | 0 | 0 | 0 | | | | | | | | | | | | | | 0 |
| FG Attempts | 2 | 3 | 1 | | | | | | | | | | | | | | 6 |
| FG Made | 2 | 3 | 0 | | | | | | | | | | | | | | 5 |
| Safety | 0 | 0 | 0 | | | | | | | | | | | | | | 0 |
| 2-Pt Attempts | 0 | 1 | 0 | | | | | | | | | | | | | | 1 |
| 2-Pt Made | 0 | 1 | 0 | | | | | | | | | | | | | | 1 |
| Time of Possession | 34:47 | 28:38 | 33:56 | | | | | | | | | | | | | | 97:21 |

£_____

GAME-BY-GAME DEFENSE

| | 09/10 | 09/20 | 020 REC 09/28 | 10/04 | 10/11 | 10/15 | 10/25 | | 11/08 | 11/22 | 11/29 | 12/06 | 12/13 | 12/20 | 12/27 | 01/03 | |
|---------------------|-----------|-----------|------------------|-------|-------|----------|----------|-------|-------|---------|---------|-------|----------|---------|-------|-------|-----------|
| | HOU | @ LAC | @ BAL | NE | LV | @ BUF | @ DEN | NYJ | CAR | @ LV | @ TB | DEN | @ MIA | @ NO | ATL | LAC | Totals |
| FIRST DOWNS | HOU | LAC | DAL | INE | LV | БОГ | DEN | IN TJ | CAR | LV | ID | DEN | MIA | NU | AIL | LAC | Totals |
| Total | 21 | 28 | 16 | | | | | | | | | | | | | | 65 |
| Rushing | 8 | 13 | 8 | | | | | | | | | | | | | | 29 |
| Passing | 13 | 14 | 5 | | | | | | | | | | | | | | 32 |
| Penalty | 0 | 1 | 3 | | | | | | | | | | | | | | 4 |
| • | Ū | - | 5 | | | | | | | | | | | | | | - |
| THIRD DOWNS | 10 | 13 | 9 | | | | | | | | | | | | | | 32 |
| Attempts | 4 | 6 | 3 | | | | | | | | | | | | | | 13 |
| Converted | 40.0% | 46.2% | 33.3% | | | | | | | | | | | | | | 40.6% |
| Percentage | 40.0% | 40.2 % | 33.370 | | | | | | | | | | | | | | 40.0% |
| FOURTH DOWNS | | - | | | | | | | | | | | | | | | |
| Attempts | 1 | 2 | 1 | | | | | | | | | | | | | | 4 |
| Converted | 1 | 1 | 0 | | | | | | | | | | | | | | 2 |
| Percentage | 100.0% | 50.0% | 0.0% | | | | | | | | | | | | | | 50.0% |
| <u>TOT. OFFENSE</u> | | | | | | | | | | | | | | | | | |
| Net Yards | 360 | 479 | 228 | | | | | | | | | | | | | | 1,067 |
| Plays | 58 | 79 | 53 | | | | | | | | | | | | | | 190 |
| Avg./Play | 6.2 | 6.1 | 4.3 | | | | | | | | | | | | | | 5.6 |
| RUSHING | | | | | | | | | | | | | | | | | |
| Net Yards | 118 | 183 | 158 | | | | | | | | | | | | | | 459 |
| Rush. Att. | 22 | 44 | 21 | | | | | | | | | | | | | | 87 |
| Avg./Att. | 5.4 | 4.2 | 7.5 | | | | | | | | | | | | | | 5.3 |
| PASSING | | | | | | | | | | | | | | | | | |
| Net Yards | 242 | 296 | 70 | | | | | | | | | | | | | | 608 |
| Attempts | 32 | 33 | 28 | | | | | | | | | | | | | | 93 |
| Completions | 20 | 22 | 15 | | | | | | | | | | | | | | 57 |
| | 1 | 1 | 0 | | | | | | | | | | | | | | 2 |
| Intercepted | 253 | 311 | 97 | | | | | | | | | | | | | | 661 |
| Gross Yards | | 2.0 | | | | | | | | | | | | | | | |
| Sacked | 4.0 11 | 2.0 15 | 4.0 27 | | | | | | | | | | | | | | 10.0 |
| Yards Lost | 11 | 15 | 27 | | | | | | | | | | | | | | 53 |
| ADVANCES | | | | | | | | | | | | | | | | | |
| Rushes | 22 | 44 | 21 | | | | | | | | | | | | | | 87 |
| Completions | 20 | 22 | 15 | | | | | | | | | | | | | | 57 |
| Totals | 42 | 66 | 36 | | | | | | | | | | | | | | 144 |
| Total Drives | 9 | 10 | 11 | | | | | | | | | | | | | | 30 |
| PENALTIES | | | | | | | | | | | | | | | | | |
| Number | 5 | 6 | 6 | | | | | | | | | | | | | | 17 |
| Yards | 37 | 40 | 45 | | | | | | | | | | | | | | 122 |
| FUMBLES | | | | | | | | | | | | | | | | | |
| Number | 0 | 1 | 3 | | | | | | | | | | | | | | 4 |
| Lost | 0 | 0 | 1 | | | | | | | | | | | | | | 1 |
| | - | - | _ | | | | | | | | | | | | | | _ |
| PUNTING | 123 | 131 | 147 | | | | | | | | | | | | | | 401 |
| Net Yards | 123 | 3 | 147 3 | | | | | | | | | | | | | | 401 |
| Punts | 3 41.0 | 3 38.3 | 3 46.7 | | | | | | | | | | | | | | 9 40.3 |
| Net Avg. | | | | | | | | | | | | | | | | | |
| Gross Avg. | 41.0 | 43.7 | 49.0 | | | | | | | | | | | | | | 44.6 |
| SCORING | | | | | | | | | | | | | | | | | |
| Points | 20 | 20 | 20 | | | | | | | | | | | | | | 60 |
| Q1 | 7 | 7 | 3 | | | | | | | | | | | | | | 17 |
| Q2 | 0 | 7 | 7 | | | | | | | | | | | | | | 14 |
| Q3 | 0 | 3 | 3 | | | | | | | | | | | | | | 6 |
| Q4 | 13 | 3 | 7 | | | | | | | | | | | | | | 23 |
| ОТ | 0 | 0 | 0 | | | | | | | | | | | | | | 0 |
| TD Rushing | 2 | 1 | 0 | | | | | | | | | | | | | | 3 |
| TD Passing | 1 | 1 | 1 | | | | | | | | | | | | | | 3 |
| TD KO Returns | 0 | 0 | 1 | | | | | | | | | | | | | | 1 |
| TD Punt Returns | 0 | 0 | 0 | | | | | | | | | | | | | | 0 |
| TD Sp. Teams | 0 | 0 | 0 | | | | | | | | | | | | | | 0 |
| TD Def. Returns | 0 | 0 | 0 | | | | | | | | | | | | | | 0 |
| FG Attempts | 1 | 2 | 2 | | | | | | | | | | | | | | 5 |
| FG Made | 0 | 2 | 2 | | | | | | | | | | | | | | 4 |
| Safety | 0 0 | 0 | 0 | | | | | | | | | | | | | | 0 |
| 2-Pt Attempts | 1 | Ő | 0 | | | | | | | | | | | | | | ĩ |
| | 0 | 0 | 0 | | | | | | | | | | | | | | ō |
| 2-Pt Made | 0 | 0 | | | | | | | | | | | | | | | |

£_____

INDIVIDUAL SINGLE-GAME HIGHS

2020 REGULAR SEASON CHIEFS INDIVIDUAL SINGLE-GAME HIGHS

| 2020 REGULAR SEASON CHIEFS IND | | | |
|--------------------------------|-----|----------------------|-------------------|
| Touchdowns | | ric Fisher | at Ravens 09/28 |
| | | lecole Hardman | at Ravens 09/28 |
| | | yreek Hill | at Ravens 09/28 |
| | | atrick Mahomes | at Ravens 09/28 |
| | | nthony Sherman | at Ravens 09/28 |
| | | yreek Hill | at Chargers 09/20 |
| | | ravis Kelce | at Chargers 09/20 |
| | | lyde Edwards-Helaire | |
| | | yreek Hill | vs. Texans 09/10 |
| | | ravis Kelce | vs. Texans 09/10 |
| | | ammy Watkins | vs. Texans 09/10 |
| Passes Attempted | | atrick Mahomes | at Chargers 09/20 |
| Passes Completed | | atrick Mahomes | at Ravens 09/28 |
| Completion Percentage | | atrick Mahomes | vs. Texans 09/10 |
| Passing Yards | | atrick Mahomes | at Ravens 09/28 |
| Yards Per Attempt | | atrick Mahomes | at Ravens 09/28 |
| Touchdown Passes | | atrick Mahomes | at Ravens 09/28 |
| Pass Receptions | | ravis Kelce | at Chargers 09/20 |
| Receiving Yards | | yreek Hill | at Chargers 09/20 |
| Touchdown Receptions | | ric Fisher | at Ravens 09/28 |
| | | lecole Hardman | at Ravens 09/28 |
| | | yreek Hill | at Ravens 09/28 |
| | | nthony Sherman | at Ravens 09/28 |
| | | yreek Hill | at Chargers 09/20 |
| | | ravis Kelce | at Chargers 09/20 |
| | | yreek Hill | vs. Texans 09/10 |
| | | ravis Kelce | vs. Texans 09/10 |
| | | ammy Watkins | vs. Texans 09/10 |
| Rushing Yards | | lyde Edwards-Helaire | |
| Rushing Attempts | | lyde Edwards-Helaire | |
| Rushing Average | | lyde Edwards-Helaire | |
| Rushing Touchdowns | | atrick Mahomes | at Ravens 09/28 |
| | | lyde Edwards-Helaire | |
| Yards From Scrimmage | | lyde Edwards-Helaire | |
| Combined Net Yards | | lyde Edwards-Helaire | |
| Interceptions Made | | Jarius Sneed | at Chargers 09/20 |
| | | Jarius Sneed | vs. Texans 09/10 |
| INT Return Yards | | Jarius Sneed | vs. Texans 09/10 |
| Tackles | | amien Wilson | at Chargers 09/20 |
| Sacks | | hris Jones | at Ravens 09/28 |
| Punts | | ommy Townsend | at Chargers 09/20 |
| Punts Inside the 20 | | ommy Townsend | at Chargers 09/20 |
| Punting Average | | ommy Townsend | at Ravens 09/28 |
| Punt Returns | | lecole Hardman | at Ravens 09/28 |
| | | lecole Hardman | at Chargers 09/20 |
| Punt Return Yards | | lecole Hardman | at Chargers 09/20 |
| Kickoff Returns | | lecole Hardman | at Ravens 09/28 |
| | | lecole Hardman | at Chargers 09/20 |
| | | lecole Hardman | vs. Texans 09/10 |
| | | rmani Watts | vs. Texans 09/10 |
| Kickoff Return Yards | | lecole Hardman | at Chargers 09/20 |
| Field Goals Attempted | | arrison Butker | at Chargers 09/20 |
| Field Goals Made | 3 H | arrison Butker | at Chargers 09/20 |
| | | | |

| 2020 REGULAR SEASON KANSAS CITY CHIEF | S LON | GEST PLAYS | |
|---------------------------------------|-------|----------------------------------|-------|
| Run From Scrimmage | 27 | Clyde Edwards-Helaire vs. Texans | 09/10 |
| Touchdown Run | 27 | Clyde Edwards-Helaire vs. Texans | 09/10 |

INDIVIDUAL SINGLE-GAME HIGHS

| Passing Long | 54 | Patrick Mahomes | at Chargers 09/20 |
|---------------------|--------|-----------------|-------------------|
| Touchdown Pass Long | 54 | Patrick Mahomes | at Chargers 09/20 |
| Pass Reception | 54 | Tyreek Hill | at Chargers 09/20 |
| Touchdown Reception | 54 | Tyreek Hill | at Chargers 09/20 |
| Interception Return | 39 | L'Jarius Sneed | vs. Texans 09/10 |
| Punt Return | 16 | Mecole Hardman | at Chargers 09/20 |
| Kickoff Return | 31 | Mecole Hardman | at Chargers 09/20 |
| Punt | 58 | Tommy Townsend | at Ravens 09/28 |
| Field Goal | 58 (2) | Harrison Butker | at Chargers 09/20 |
| Field Goal Attempt | 58 (2) | Harrison Butker | at Chargers 09/20 |

OPPONENTS INDIVIDUAL SINGLE-GAME HIGHS

2020 REGULAR SEASON OPPONENTS INDIVIDUAL SINGLE-GAME HIGHS

| 2020 REGULAR SEASON OPPONENTS | | | | |
|---------------------------------|----------|-------------------------|-------------|-------|
| Touchdowns | 1 | Nick Boyle | at Ravens | 09/28 |
| | | Jalen Guyton | at Chargers | 09/20 |
| | | Justin Herbert | at Chargers | 09/20 |
| | | Jordan Akins | vs. Texans | 09/10 |
| | | David Johnson | vs. Texans | 09/10 |
| | | Deshaun Watson | vs. Texans | 09/10 |
| Passes Attempted | 33 | Justin Herbert | at Chargers | 09/20 |
| Passes Completed | 22 | Justin Herbert | at Chargers | 09/20 |
| Completion Percentage | 66.6 | Justin Herbert | at Chargers | 09/20 |
| Passing Yards | 311 | Justin Herbert | at Chargers | 09/20 |
| Yards Per Attempt | 9.4 | Justin Herbert | at Chargers | 09/20 |
| Touchdown Passes | 1 | Lamar Jackson | at Ravens | 09/28 |
| | | Justin Herbert | at Chargers | 09/20 |
| | | Deshaun Watson | vs. Texans | 09/10 |
| Pass Receptions | 8 | Will Fuller V | vs. Texans | 09/10 |
| Receiving Yards | 112 | Will Fuller V | vs. Texans | 09/10 |
| Touchdown Receptions | 1 | Nick Boyle | at Ravens | 09/28 |
| | | Jalen Guyton | at Chargers | 09/20 |
| | | Jordan Akins | vs. Texans | 09/10 |
| Rushing Yards | 93 | Austin Ekeler | at Chargers | 09/20 |
| Rushing Attempts | 23 | Joshua Kelley | at Chargers | 09/20 |
| Rushing Average | 9.2 | Lamar Jackson | at Ravens | 09/28 |
| Rushing Touchdowns | 1 | Justin Herbert | at Chargers | 09/20 |
| | - | David Johnson | vs. Texans | 09/10 |
| | | Deshaun Watson | vs. Texans | 09/10 |
| Yards From Scrimmage | 148 | Austin Ekeler | at Chargers | 09/20 |
| Combined Net Yards | 148 | Austin Ekeler | at Chargers | 09/20 |
| Interceptions Thrown | 1 | Justin Herbert | at Chargers | 09/20 |
| | L | Deshaun Watson | vs. Texans | 09/10 |
| Tackles | 10 | Chuck Clark | at Ravens | 09/28 |
| Tackies | 10 | Kenneth Murray | at Chargers | 09/20 |
| Sacks | 1.0 | Joey Bosa | at Chargers | 09/20 |
| Jacks | 1.0 | Jacob Martin | vs. Texans | 09/20 |
| Punts | 3 | Sam Koch | at Ravens | 09/28 |
| Fuilts | J | Ty Long | at Chargers | 09/20 |
| | | Bryan Anger | vs. Texans | 09/20 |
| Punts Inside the 20 | 2 | | vs. Texans | 09/10 |
| | 49.0 | Bryan Anger Sam Koch | at Ravens | 09/10 |
| Punting Average Punt Returns | 49.0 | | at Ravens | |
| Punt Returns | L | James Proche II | | 09/28 |
| | | Desmond King II | at Chargers | 09/20 |
| Dunt Dotum Vorde | 10 | DeAndre Carter | vs. Texans | 09/10 |
| Punt Return Yards | 19 | DeAndre Carter | vs. Texans | 09/10 |
| Kickoff Returns | 4 | Joe Reed | at Chargers | 09/20 |
| Kickoff Return Yards | 119 | Devin Duvernay | at Ravens | 09/28 |
| Field Goals Attempted | 2 | Justin Tucker | at Ravens | 09/28 |
| | - | Michael Badgley | at Chargers | 09/20 |
| Field Goals Made | 2 | Justin Tucker | at Ravens | 09/28 |
| | | Michael Badgley | at Chargers | 09/20 |

|--|

| Run From Scrimmage | 30 | Lamar Jackson | at Ravens | 09/28 |
|---------------------|----|----------------|-------------|-------|
| Touchdown Run | 19 | David Johnson | vs. Texans | 09/10 |
| Passing Long | 35 | Justin Herbert | at Chargers | 09/20 |
| Touchdown Pass Long | 19 | Deshaun Watson | vs. Texans | 09/10 |
| Pass Reception | 35 | Joshua Kelley | at Chargers | 09/20 |
| Touchdown Reception | 19 | Jordan Akins | vs. Texans | 09/10 |
| Punt Return | 19 | DeAndre Carter | vs. Texans | 09/10 |

OPPONENTS INDIVIDUAL SINGLE-GAME HIGHS

| Kickoff Return | 93 | Devin Duvernay | at Ravens | 09/28 |
|--------------------|----|------------------|-------------|-------|
| Punt | 61 | Ty Long | at Chargers | 09/20 |
| Field Goal | 42 | Justin Tucker | at Ravens | 09/28 |
| Field Goal Attempt | 51 | Ka'imi Fairbairn | vs. Texans | 09/10 |

Ę.....

BIG YARDAGE GAMES

PLAYER

9/20 at Chargers Justin Herbert

DATE OPPONENT

| | | 2020 REGULAR S | | | E GAMES | | |
|------|-------------|---------------------------|----------|-----------|---------|-----|----|
| | | 100 | -YARD RU | ISHERS | | | |
| DATE | OPPONENT | PLAYER | ATT. | YDS. | AVG. | LG | TD |
| 9/10 | vs. Texans | Clyde Edwards- Helaire | 25 | 138 | 5.5 | 27T | 1 |
| | | 300 | -YARD PA | SSERS | | | |
| DATE | OPPONENT | PLAYER | ATT. | YDS. | COMP. | LG | TD |
| 9/20 | at Chargers | Patrick Mahomes | 47 | 302 | 27 | 54T | 2 |
| 9/28 | at Ravens | Patrick Mahomes | 42 | 385 | 31 | 49T | 4 |
| | | 2020 OPPONE | | | | | |
| | | 100-YA | RD PASS | RECEIVERS | | | |
| DATE | OPPONENT | PLAYER | ATT. | YDS. | AVG. | LG | TD |
| 9/10 | vs. Texans | Will Fuller V | 8 | 112 | 14.0 | 31 | 0 |
| | | | -YARD PA | SSERS | | | |
| | | | | | | | |

ATT. 33

YDS. 311

COMP.

22

LG 35

TD 1

2020 RECHLAR SEASON RIG VARDAGE CAMES

100.0+ PASSER RATING

| | | | 2020 |) REG | ULAR | SEASO | 100.0 + | PASSER RA | | IG | | | | | |
|------|------------|-----------------|------|-------|------|---------|-----------------|-----------|----|-------|-----|-------|------|-----------|--------|
| | | | | | | CH | IIEFS | | | | | | | | |
| | | | | | | PASSIN | IG GAMES | | | | | | | | |
| DATE | OPPONENT | PLAYER | ATT. | CMP. | YDS. | CMP.% | YDS/ATT. | YDS/CMP. | TD | TD% | INT | INT% | LONG | SACK/LOST | RATING |
| 9/10 | vs. Texans | Patrick Mahomes | 32 | 24 | 211 | 75.00% | 6.59 | 8.79 | 3 | 9.38% | 0 | 0.00% | 19 | 1/8 | 123.30 |
| 9/28 | at Ravens | Patrick Mahomes | 42 | 31 | 385 | 73.81% | 9.17 | 12.42 | 4 | 9.52% | 0 | 0.00% | 49t | 0/0 | 133.50 |
| | | | | | | | | | | | | | | | |
| | | | 2 | 020 O | PPON | IENTS 1 | 00.0+ PA | SSER RATI | ١G | | | | | | |

š.____

PASSING GAMES * No Results *

*Need minimum of 20 attempts to qualify

WEEK-BY-WEEK RANKINGS

| | 2020 REGULAR SEASON | | | | | | | | | | | | | |
|-------|---------------------|---------|------|------|-------------------|-------|------|------|-------------------|--|--|--|--|--|
| | | DEFENSE | | | | | | | | | | | | |
| DATE | OPPONENT | TOTAL | RUSH | PASS | *POINTS SCORED | TOTAL | RUSH | PASS | *POINTS SCORED | | | | | |
| 09/10 | Houston | 15 | 3 | 24 | T-4 | 14 | 15 | 18 | T-11 | | | | | |
| 09/20 | at L.A. Chargers | 13 | 8 | 18 | T-8 | 27 | 27 | 24 | 9 | | | | | |
| 09/28 | at Baltimore | 5 | 9 | 4 | T-4 | 11 | 27 | 4 | 6 | | | | | |

č_____

*Points per game

INDIVIDUAL GXG STATS: PASSING

| | | | 2020 REG | SULAR SEA | SON IND | IVIDUAL G | AME-BY- | GAME STA | TS | | | | |
|------------------------|-----------------|-----|----------|------------------|---------|-----------|---------|----------|-----|------|-----|-------|-------|
| PASSING: | PATRICK MAHOMES | | | | | | | | | | | | |
| DATE OPP. | ATT | СМР | YDS | CMP% | Y/A | Y/C | TD | TD% | INT | INT% | LG | SK/YD | RATE |
| 09/10 Houston | 32 | 24 | 211 | 75.0% | 6.6 | 8.8 | 3 | 9.4% | 0 | 0.0% | 19 | 1/8 | 123.3 |
| 09/20 at L.A. Chargers | 47 | 27 | 302 | 57.4% | 6.4 | 11.2 | 2 | 4.3% | 0 | 0.0% | 54t | 1/13 | 90.9 |
| 09/28 at Baltimore | 42 | 31 | 385 | 73.8% | 9.2 | 12.4 | 4 | 9.5% | 0 | 0.0% | 49t | 0/0 | 133.5 |
| 10/04 New England | | | | | | | | | | | | | |
| 10/11 Las Vegas | | | | | | | | | | | | | |
| 10/15 at Buffalo | | | | | | | | | | | | | |
| 10/25 at Denver | | | | | | | | | | | | | |
| 11/01 N.Y. Jets | | | | | | | | | | | | | |
| 11/08 Carolina | | | | | | | | | | | | | |
| 11/22 at Las Vegas | | | | | | | | | | | | | |
| 11/29 at Tampa Bay | | | | | | | | | | | | | |
| 12/06 Denver | | | | | | | | | | | | | |
| 12/13 at Miami | | | | | | | | | | | | | |
| 12/20 at New Orleans | | | | | | | | | | | | | |
| 12/27 Atlanta | | | | | | | | | | | | | |
| 01/03 L.A. Chargers | | | | | | | | | | | | | |
| TOTALS | 121 | 82 | 898 | 67.8 % | 7.4 | 11.0 | 9 | 7.4% | 0 | 0.0% | 54t | 2/21 | 114.3 |

| PASSING: | | | | | | CH | AD HENI | NE | | | | | |
|------------------------|-----|-----|-----|------|-----|-----|---------|------|-----|------|----|-------|------|
| DATE OPP. | ATT | СМР | YDS | CMP% | Y/A | Y/C | TD | TD% | INT | INT% | LG | SK/YD | RATE |
| 09/10 Houston | | | | | | DIE | NOT PL | AY | | | | | |
| 09/20 at L.A. Chargers | | | | | | DIE | NOT PL | AY | | | | | |
| 09/28 at Baltimore | | | | | | DIE | NOT PL | AY | | | | | |
| 10/04 New England | | | | | | | | | | | | | |
| 10/11 Las Vegas | | | | | | | | | | | | | |
| 10/15 at Buffalo | | | | | | | | | | | | | |
| 10/25 at Denver | | | | | | | | | | | | | |
| 11/01 N.Y. Jets | | | | | | | | | | | | | |
| 11/08 Carolina | | | | | | | | | | | | | |
| 11/22 at Las Vegas | | | | | | | | | | | | | |
| 11/29 at Tampa Bay | | | | | | | | | | | | | |
| 12/06 Denver | | | | | | | | | | | | | |
| 12/13 at Miami | | | | | | | | | | | | | |
| 12/20 at New Orleans | | | | | | | | | | | | | |
| 12/27 Atlanta | | | | | | | | | | | | | |
| 01/03 L.A. Chargers | | | | | | | | | | | | | |
| TOTALS | 0 | 0 | 0 | 0.0% | 0.0 | 0.0 | 0 | 0.0% | 0 | 0.0% | | 0/0 | 0.0 |

| PASSING: | | | | | | <u>M</u> / | ATT MOO | RE | | | | | |
|------------------------|-----|-----|-----|------|-----|------------|----------|------|-----|------|----|-------|------|
| DATE OPP. | ATT | СМР | YDS | CMP% | Y/A | Y/C | TD | TD% | INT | INT% | LG | SK/YD | RATE |
| 09/10 Houston | | | | | | PRAC | CTICE SQ | UAD | | | | | |
| 09/20 at L.A. Chargers | | | | | | PRAC | CTICE SQ | UAD | | | | | |
| 09/28 at Baltimore | | | | | | PRAC | CTICE SQ | UAD | | | | | |
| 10/04 New England | | | | | | | | | | | | | |
| 10/11 Las Vegas | | | | | | | | | | | | | |
| 10/15 at Buffalo | | | | | | | | | | | | | |
| 10/25 at Denver | | | | | | | | | | | | | |
| 11/01 N.Y. Jets | | | | | | | | | | | | | |
| 11/08 Carolina | | | | | | | | | | | | | |
| 11/22 at Las Vegas | | | | | | | | | | | | | |
| 11/29 at Tampa Bay | | | | | | | | | | | | | |
| 12/06 Denver | | | | | | | | | | | | | |
| 12/13 at Miami | | | | | | | | | | | | | |
| 12/20 at New Orleans | | | | | | | | | | | | | |
| 12/27 Atlanta | | | | | | | | | | | | | |
| 01/03 L.A. Chargers | | | | | | | | | | | | | |
| TOTALS | 0 | 0 | 0 | 0.0% | 0.0 | 0.0 | 0 | 0.0% | 0 | 0.0% | | 0/0 | 0.0 |

INDIVIDUAL GXG STATS: PASSING

| PASSING: | | | | | | JOR | DAN TA'A | MU | | | | | |
|------------------------|-----|-----|-----|------|-----|------|----------|------|-----|------|----|-------|------|
| DATE OPP. | ATT | СМР | YDS | CMP% | Y/A | Y/C | TD | TD% | INT | INT% | LG | SK/YD | RATE |
| 09/10 Houston | | | | | | PRAC | TICE SQ | UAD | | | | | |
| 09/20 at L.A. Chargers | | | | | | PRAC | TICE SQ | UAD | | | | | |
| 09/28 at Baltimore | | | | | | PRAC | TICE SQ | UAD | | | | | |
| 10/04 New England | | | | | | | | | | | | | |
| 10/11 Las Vegas | | | | | | | | | | | | | |
| 10/15 at Buffalo | | | | | | | | | | | | | |
| 10/25 at Denver | | | | | | | | | | | | | |
| 11/01 N.Y. Jets | | | | | | | | | | | | | |
| 11/08 Carolina | | | | | | | | | | | | | |
| 11/22 at Las Vegas | | | | | | | | | | | | | |
| 11/29 at Tampa Bay | | | | | | | | | | | | | |
| 12/06 Denver | | | | | | | | | | | | | |
| 12/13 at Miami | | | | | | | | | | | | | |
| 12/20 at New Orleans | | | | | | | | | | | | | |
| 12/27 Atlanta | | | | | | | | | | | | | |
| 01/03 L.A. Chargers | | | | | | | | | | | | | |
| TOTALS | 0 | 0 | 0 | 0.0% | 0.0 | 0.0 | 0 | 0.0% | 0 | 0.0% | | 0/0 | 0.0 |

INDIVIDUAL GXG STATS: RUSHING

| | | | 2020 | REGULA | R SEASO | | IDUAL G | AME-BY- | GAME S | TATS | | | | | |
|------------------------|----------|---------|--------|--------|---------|-----|---------|---------|--------|------|-----|-----|----------|-----------|----|
| RUSHING: | <u>c</u> | LYDE ED | WARDS- | HELAIR | E | | MECO | LE HARD | MAN | | | TY | REEK HII | <u>.L</u> | |
| DATE OPP. | NO. | YDS | AVG | LG | TD | NO. | YDS | AVG | LG | TD | NO. | YDS | AVG | LG | TD |
| 09/10 Houston | 25 | 138 | 5.5 | 27t | 1 | 0 | 0 | 0.0 | | 0 | 0 | 0 | 0.0 | | 0 |
| 09/20 at L.A. Chargers | 10 | 38 | 3.8 | 17 | 0 | 1 | 3 | 3.0 | 3 | 0 | 1 | 9 | 9.0 | 9 | 0 |
| 09/28 at Baltimore | 20 | 64 | 3.2 | 16 | 0 | 0 | 0 | 0.0 | | 0 | 2 | 25 | 12.5 | 22 | 0 |
| 10/04 New England | | | | | | | | | | | | | | | |
| 10/11 Las Vegas | | | | | | | | | | | | | | | |
| 10/15 at Buffalo | | | | | | | | | | | | | | | |
| 10/25 at Denver | | | | | | | | | | | | | | | |
| 11/01 N.Y. Jets | | | | | | | | | | | | | | | |
| 11/08 Carolina | | | | | | | | | | | | | | | |
| 11/22 at Las Vegas | | | | | | | | | | | | | | | |
| 11/29 at Tampa Bay | | | | | | | | | | | | | | | |
| 12/06 Denver | | | | | | | | | | | | | | | |
| 12/13 at Miami | | | | | | | | | | | | | | | |
| 12/20 at New Orleans | | | | | | | | | | | | | | | |
| 12/27 Atlanta | | | | | | | | | | | | | | | |
| 01/03 L.A. Chargers | | | | | | | | | | | | | | | |
| TOTALS | 55 | 240 | 4.4 | 27t | 1 | 1 | 3 | 3.0 | 3 | 0 | 3 | 34 | 11.3 | 22 | 0 |

| RUSHING: | | PATRI | ск мано | OMES | | | ANTHO | NY SHE | RMAN | | | DARW | ін тном | PSON | |
|------------------------|-----|-------|---------|------|----|-----|-------|--------|------|----|-----|------|---------|------|----|
| DATE OPP. | NO. | YDS | AVG | LG | TD | NO. | YDS | AVG | LG | TD | NO. | YDS | AVG | LG | TD |
| 09/10 Houston | 0 | 0 | 0.0 | | 0 | 1 | 2 | 2.0 | 2 | 0 | 0 | 0 | 0.0 | | 0 |
| 09/20 at L.A. Chargers | 6 | 54 | 9.0 | 21 | 0 | 0 | 0 | 0.0 | | 0 | 4 | 21 | 5.3 | 14 | 0 |
| 09/28 at Baltimore | 4 | 26 | 6.5 | 12 | 1 | 1 | 0 | 0.0 | | 0 | 2 | 11 | 5.5 | 10 | 0 |
| 10/04 New England | | | | | | | | | | | | | | | |
| 10/11 Las Vegas | | | | | | | | | | | | | | | |
| 10/15 at Buffalo | | | | | | | | | | | | | | | |
| 10/25 at Denver | | | | | | | | | | | | | | | |
| 11/01 N.Y. Jets | | | | | | | | | | | | | | | |
| 11/08 Carolina | | | | | | | | | | | | | | | |
| 11/22 at Las Vegas | | | | | | | | | | | | | | | |
| 11/29 at Tampa Bay | | | | | | | | | | | | | | | |
| 12/06 Denver | | | | | | | | | | | | | | | |
| 12/13 at Miami | | | | | | | | | | | | | | | |
| 12/20 at New Orleans | | | | | | | | | | | | | | | |
| 12/27 Atlanta | | | | | | | | | | | | | | | |
| 01/03 L.A. Chargers | | | | | | | | | | | | | | | |
| TOTALS | 10 | 80 | 8.0 | 21 | 1 | 2 | 2 | 1.0 | 2 | 0 | 6 | 32 | 5.3 | 14 | 0 |

| RUSHING: | | SAM | | <u>(INS</u> | | | DARR | | AMS | |
|------------------------|-----|-----|-----|-------------|----|-----|------|-----|-----|----|
| DATE OPP. | NO. | YDS | AVG | LG | TD | NO. | YDS | AVG | LG | TD |
| 09/10 Houston | 1 | 3 | 3.0 | 3 | 0 | 7 | 23 | 3.3 | 7 | 0 |
| 09/20 at L.A. Chargers | 0 | 0 | 0.0 | | 0 | 0 | 0 | 0.0 | | 0 |
| 09/28 at Baltimore | 0 | 0 | 0.0 | | 0 | 2 | 6 | 3.0 | 6 | 0 |
| 10/04 New England | | | | | | | | | | |
| 10/11 Las Vegas | | | | | | | | | | |
| 10/15 at Buffalo | | | | | | | | | | |
| 10/25 at Denver | | | | | | | | | | |
| 11/01 N.Y. Jets | | | | | | | | | | |
| 11/08 Carolina | | | | | | | | | | |
| 11/22 at Las Vegas | | | | | | | | | | |
| 11/29 at Tampa Bay | | | | | | | | | | |
| 12/06 Denver | | | | | | | | | | |
| 12/13 at Miami | | | | | | | | | | |
| 12/20 at New Orleans | | | | | | | | | | |
| 12/27 Atlanta | | | | | | | | | | |
| 01/03 L.A. Chargers | | | | | | | | | | |
| TOTALS | 1 | 3 | 3.0 | 3 | 0 | 9 | 29 | 3.2 | 7 | 0 |

INDIVIDUAL GXG STATS: RECEIVING

| | | | 2020 | REGULA | R SEASO | | IDUAL G | AME-BY- | GAME S | TATS | | | | | |
|------------------------|----------|---------|--------|--------|---------|-----|---------|----------|--------|------|-----|------|---------|------------|----|
| RECEIVING: | <u>c</u> | LYDE ED | WARDS- | HELAIR | E | | ER | IC FISHE | R | | | MECO | LE HARD | <u>MAN</u> | |
| DATE OPP. | NO. | YDS | AVG | LG | TD | NO. | YDS | AVG | LG | TD | NO. | YDS | AVG | LG | TD |
| 09/10 Houston | 0 | 0 | 0.0 | | 0 | 0 | 0 | 0.0 | | 0 | 1 | 6 | 6.0 | 6 | 0 |
| 09/20 at L.A. Chargers | 6 | 32 | 5.3 | 10 | 0 | 0 | 0 | 0.0 | | 0 | 2 | 30 | 15.0 | 22 | 0 |
| 09/28 at Baltimore | 5 | 70 | 14.0 | 24 | 0 | 1 | 2 | 2.0 | 2t | 1 | 4 | 81 | 20.3 | 49t | 1 |
| 10/04 New England | | | | | | | | | | | | | | | |
| 10/11 Las Vegas | | | | | | | | | | | | | | | |
| 10/15 at Buffalo | | | | | | | | | | | | | | | |
| 10/25 at Denver | | | | | | | | | | | | | | | |
| 11/01 N.Y. Jets | | | | | | | | | | | | | | | |
| 11/08 Carolina | | | | | | | | | | | | | | | |
| 11/22 at Las Vegas | | | | | | | | | | | | | | | |
| 11/29 at Tampa Bay | | | | | | | | | | | | | | | |
| 12/06 Denver | | | | | | | | | | | | | | | |
| 12/13 at Miami | | | | | | | | | | | | | | | |
| 12/20 at New Orleans | | | | | | | | | | | | | | | |
| 12/27 Atlanta | | | | | | | | | | | | | | | |
| 01/03 L.A. Chargers | | | | | | | | | | | | | | | |
| TOTALS | 11 | 102 | 9.3 | 24 | 0 | 1 | 2 | 2.0 | 2t | 1 | 7 | 117 | 16.7 | 49t | 1 |

| RECEIVING: | | TY | REEK HII | LL | | | TR/ | AVIS KEL | CE | | | DEMAR | CUS ROB | INSON | |
|------------------------|-----|-----|----------|-----|----|-----|-----|----------|----|----|-----|-------|---------|-------|----|
| DATE OPP. | NO. | YDS | AVG | LG | TD | NO. | YDS | AVG | LG | TD | NO. | YDS | AVG | LG | TD |
| 09/10 Houston | 5 | 46 | 9.2 | 15 | 1 | 6 | 50 | 8.3 | 15 | 1 | 3 | 20 | 6.7 | 9 | 0 |
| 09/20 at L.A. Chargers | 5 | 99 | 19.8 | 54t | 1 | 9 | 90 | 10.0 | 20 | 1 | 3 | 28 | 9.3 | 14 | 0 |
| 09/28 at Baltimore | 5 | 77 | 15.4 | 33 | 1 | 6 | 87 | 14.5 | 29 | 0 | 0 | 0 | 0.0 | | 0 |
| 10/04 New England | | | | | | | | | | | | | | | |
| 10/11 Las Vegas | | | | | | | | | | | | | | | |
| 10/15 at Buffalo | | | | | | | | | | | | | | | |
| 10/25 at Denver | | | | | | | | | | | | | | | |
| 11/01 N.Y. Jets | | | | | | | | | | | | | | | |
| 11/08 Carolina | | | | | | | | | | | | | | | |
| 11/22 at Las Vegas | | | | | | | | | | | | | | | |
| 11/29 at Tampa Bay | | | | | | | | | | | | | | | |
| 12/06 Denver | | | | | | | | | | | | | | | |
| 12/13 at Miami | | | | | | | | | | | | | | | |
| 12/20 at New Orleans | | | | | | | | | | | | | | | |
| 12/27 Atlanta | | | | | | | | | | | | | | | |
| 01/03 L.A. Chargers | | | | | | | | | | | | | | | |
| TOTALS | 15 | 222 | 14.8 | 54t | 3 | 21 | 227 | 10.8 | 29 | 2 | 6 | 48 | 8.0 | 14 | 0 |

| RECEIVING: | | ANTHO | ONY SHE | RMAN | | | SAM | | <u> (INS</u> | | | DARR | | AMS | |
|------------------------|-----|-------|---------|------|----|-----|-----|------|--------------|----|-----|------|------|-----|----|
| DATE OPP. | NO. | YDS | AVG | LG | TD | NO. | YDS | AVG | LG | TD | NO. | YDS | AVG | LG | TD |
| 09/10 Houston | 0 | 0 | 0.0 | | 0 | 7 | 82 | 11.7 | 19 | 1 | 2 | 7 | 3.5 | 6 | 0 |
| 09/20 at L.A. Chargers | 0 | 0 | 0.0 | | 0 | 1 | 11 | 11.0 | 11 | 0 | 1 | 12 | 12.0 | 12 | 0 |
| 09/28 at Baltimore | 1 | 5 | 5.0 | 5t | 1 | 7 | 62 | 8.9 | 15 | 0 | 2 | 1 | 0.5 | 5 | 0 |
| 10/04 New England | | | | | | | | | | | | | | | |
| 10/11 Las Vegas | | | | | | | | | | | | | | | |
| 10/15 at Buffalo | | | | | | | | | | | | | | | |
| 10/25 at Denver | | | | | | | | | | | | | | | |
| 11/01 N.Y. Jets | | | | | | | | | | | | | | | |
| 11/08 Carolina | | | | | | | | | | | | | | | |
| 11/22 at Las Vegas | | | | | | | | | | | | | | | |
| 11/29 at Tampa Bay | | | | | | | | | | | | | | | |
| 12/06 Denver | | | | | | | | | | | | | | | |
| 12/13 at Miami | | | | | | | | | | | | | | | |
| 12/20 at New Orleans | | | | | | | | | | | | | | | |
| 12/27 Atlanta | | | | | | | | | | | | | | | |
| 01/03 L.A. Chargers | | | | | | | | | | | | | | | |
| TOTALS | 1 | 5 | 5.0 | 5t | 1 | 15 | 155 | 10.3 | 19 | 1 | 5 | 20 | 4.0 | 12 | 0 |

INDIVIDUAL GXG STATS: PUNTING

| | | 2020 REGUL | AR SEASON INC | DIVIDUAL GAME | -BY-GAME STAT | S | | |
|------------------------|-----|------------|---------------|---------------|---------------|----|------|-----|
| PUNTING: | | | | TOMMY T | OWNSEND | | | |
| DATE OPP. | NO. | YDS | AVG | ТВ | IN 20 | LG | NET | BLK |
| 09/10 Houston | 3 | 136 | 45.3 | 1 | 1 | 54 | 32.3 | 0 |
| 09/20 at L.A. Chargers | 5 | 221 | 44.2 | 1 | 2 | 55 | 39.6 | 0 |
| 09/28 at Baltimore | 1 | 58 | 58.0 | 0 | 0 | 58 | 42.0 | 0 |
| 10/04 New England | | | | | | | | |
| 10/11 Las Vegas | | | | | | | | |
| 10/15 at Buffalo | | | | | | | | |
| 10/25 at Denver | | | | | | | | |
| 11/01 N.Y. Jets | | | | | | | | |
| 11/08 Carolina | | | | | | | | |
| 11/22 at Las Vegas | | | | | | | | |
| 11/29 at Tampa Bay | | | | | | | | |
| 12/06 Denver | | | | | | | | |
| 12/13 at Miami | | | | | | | | |
| 12/20 at New Orleans | | | | | | | | |
| 12/27 Atlanta | | | | | | | | |
| 01/03 L.A. Chargers | | | | | | | | |
| TOTALS | 9 | 415 | 46.1 | 2 | 3 | 58 | 37.4 | 0 |

INDIVIDUAL GXG STATS: FIELD GOALS

| | | 2020 | REGULAR SE | ASON INDIVI | DUAL GAM | E-BY-GAME S | TATS | | | |
|------------------------|------|-------|------------|-------------|----------|-------------|------|-----|--------|----|
| FIELD GOALS: | | | | | HARRISO | N BUTKER | | | | |
| DATE OPP. | 0-19 | 20-29 | 30-39 | 40-49 | 50+ | TOTAL | FGM | FGA | PCT | LG |
| 09/10 Houston | 1/1 | 1/1 | 0/0 | 0/0 | 0/0 | 2/2 | 2 | 2 | 100.0% | 29 |
| 09/20 at L.A. Chargers | 0/0 | 0/0 | 1/1 | 0/0 | 2/2 | 3/3 | 3 | 3 | 100.0% | 58 |
| 09/28 at Baltimore | 0/0 | 0/0 | 0/0 | 0/1 | 0/0 | 0/1 | 0 | 1 | 0.0% | 0 |
| 10/04 New England | | | | | | | | | | |
| 10/11 Las Vegas | | | | | | | | | | |
| 10/15 at Buffalo | | | | | | | | | | |
| 10/25 at Denver | | | | | | | | | | |
| 11/01 N.Y. Jets | | | | | | | | | | |
| 11/08 Carolina | | | | | | | | | | |
| 11/22 at Las Vegas | | | | | | | | | | |
| 11/29 at Tampa Bay | | | | | | | | | | |
| 12/06 Denver | | | | | | | | | | |
| 12/13 at Miami | | | | | | | | | | |
| 12/20 at New Orleans | | | | | | | | | | |
| 12/27 Atlanta | | | | | | | | | | |
| 01/03 L.A. Chargers | | | | | | | | | | |
| TOTALS | 1/1 | 1/1 | 1/1 | 0/1 | 2/2 | 5/6 | 5 | 6 | 83.3% | 58 |

INDIVIDUAL GXG STATS: DEFENSIVE

| | | | 2020 REGULAR SEASON IN TACO CHARLTON | | | | | | | | | | | | | | VIC | DUAL | . DE | FENS | SIVE | GAM | E-B | Y-G | AME | STA | TS | | | | | | | | | | | | | |
|-------|------------------|---|---|----|-----|----|----|-----|------|---|----|----|---|------|---|-----|-----|------|------|------|------|--------|------|-----|------|-----|-----|-----|---|------|---|-------|----|-----|------|-----|---|----|---|----|
| | | | | | | | | | | | | | | | | | | | | EB | RAN | K CLA | | | | | | | | | | | | | DANN | Α | | | | |
| DATE | OPP. | S | Α | тк | TFL | TF | | | | | FR | FF | F | PR P | _ | | | тк | TFL | | _ | SKY | _ | | R FI | _ | | | | A TH | _ | FL TF | | | SKY | INT | | FF | _ | PD |
| 09/10 | Houston | | | | | | IN | AC | TIVE | Ξ | | | | | | 2 | 1 | 3 | 1 | 2 | 1.0 | 2.0 | | | 0 0 | C |) (|) 3 | 3 | 03 | | 0 | 0 | 0.0 | 0.0 | 0 | 0 | 0 | 0 | 0 |
| 09/20 | at L.A. Chargers | 1 | 1 | 2 | 1 | 1 | | 1.0 | 1.0 | 0 | 0 | 0 | | 2 0 |) | 1 | 1 | 2 | 0 | 0 | 0.0 | 0.0 | 0 |) (| 0 0 | 0 |) (|) 2 | 2 | 24 | | 1 1 | L4 | 1.0 | 14.0 | 0 | 0 | 0 | 1 | 0 |
| 09/28 | at Baltimore | 0 | 0 | 0 | 0 | 0 | | 0.0 | 0.0 | 0 | 0 | 0 | | 0 0 |) | 1 | 0 | 1 | 1 | 10 | 1.0 | 0 10.0 | 0 |) (| 0 0 | 1 | 1 0 |) 1 | L | 0 1 | | 0 (| 0 | 0.0 | 0.0 | 0 | 0 | 0 | 0 | 0 |
| 10/04 | New England | | | | | | | | | | | | | | | | | | | | | | | | | | | | | | | | | | | | | | | |
| 10/11 | Las Vegas | | | | | | | | | | | | | | | | | | | | | | | | | | | | | | | | | | | | | | | |
| 10/15 | at Buffalo | | | | | | | | | | | | | | | | | | | | | | | | | | | | | | | | | | | | | | | |
| 10/25 | at Denver | | | | | | | | | | | | | | | | | | | | | | | | | | | | | | | | | | | | | | | |
| 11/01 | N.Y. Jets | | | | | | | | | | | | | | | | | | | | | | | | | | | | | | | | | | | | | | | |
| 11/08 | Carolina | | | | | | | | | | | | | | | | | | | | | | | | | | | | | | | | | | | | | | | |
| 11/22 | at Las Vegas | | | | | | | | | | | | | | | | | | | | | | | | | | | | | | | | | | | | | | | |
| 11/29 | at Tampa Bay | | | | | | | | | | | | | | | | | | | | | | | | | | | | | | | | | | | | | | | |
| 12/06 | Denver | | | | | | | | | | | | | | | | | | | | | | | | | | | | | | | | | | | | | | | |
| 12/13 | at Miami | | | | | | | | | | | | | | | | | | | | | | | | | | | | | | | | | | | | | | | |
| 12/20 | at New Orleans | | | | | | | | | | | | | | | | | | | | | | | | | | | | | | | | | | | | | | | |
| 12/27 | Atlanta | | | | | | | | | | | | | | | | | | | | | | | | | | | | | | | | | | | | | | | |
| 01/03 | L.A. Chargers | | | | | | | | | | | | | | | | | | | | | | | | | | | | | | | | | | | | | | | |
| TOTAL | 5 | 1 | 1 | 2 | 1 | 1 | : | 1.0 | 1.0 | 0 | 0 | 0 | 2 | 0 | 4 | - 2 | 2 | 6 | 2 | 12 | 2.0 |) 12.0 |) () | 0 | 0 | 1 | 0 | 6 | 2 | 8 | 1 | . 1 | 4 | 1.0 | 14.0 | 0 | 0 | 0 | 1 | 0 |

| | | | | | E | RASH | AD FEN | TON | | | | | | | | | W | ILLIE GA | Y | | | | | | | | A | ито | | ILTO | <u>N</u> | | | |
|-------|------------------|---|---|----|-----|------|---------|-----|----|----|----|----|---|---|----|-----|------|----------|-----|----|----|----|----|---|---|----|-----|------|---------|------|----------|----|----|----|
| DATE | OPP. | S | Α | тк | TFL | TFLY | SK SKY | INT | FR | FF | PR | PD | S | Α | тк | TFL | TFLY | SK SKY | INT | FR | FF | PR | PD | S | Α | тк | TFL | TFLY | SK SKY | INT | FR | FF | PR | PD |
| 09/10 | Houston | 2 | 0 | 2 | 0 | 0 | 0.0 0.0 | 0 | 0 | 0 | 0 | 0 | 0 | 0 | 0 | 0 | 0 | 0.0 0.0 | 0 | 0 | 0 | 0 | 0 | 3 | 0 | 3 | 0 | 0 | 0.0 0.0 | 0 | 0 | 0 | 0 | 0 |
| 09/20 | at L.A. Chargers | 2 | 1 | 3 | 0 | 0 | 0.0 0.0 | 0 | 0 | 0 | 0 | 0 | 0 | 1 | 1 | 0 | 0 | 0.0 0.0 | 0 | 0 | 0 | 0 | 0 | 0 | 0 | 0 | 0 | 0 | 0.0 0.0 | 0 | 0 | 0 | 0 | 0 |
| 09/28 | at Baltimore | 3 | 1 | 4 | 0 | 0 | 0.0 0.0 | 0 | 0 | 0 | 0 | 0 | 0 | 0 | 0 | 0 | 0 | 0.0 0.0 | 0 | 0 | 0 | 0 | 0 | 0 | 0 | 0 | 0 | 0 | 0.0 0.0 | 0 | 0 | 0 | 0 | 0 |
| 10/04 | New England | | | | | | | | | | | | | | | | | | | | | | | | | | | | | | | | | |
| 10/11 | Las Vegas | | | | | | | | | | | | | | | | | | | | | | | | | | | | | | | | | |
| 10/15 | at Buffalo | | | | | | | | | | | | | | | | | | | | | | | | | | | | | | | | | |
| 10/25 | at Denver | | | | | | | | | | | | | | | | | | | | | | | | | | | | | | | | | |
| 11/01 | N.Y. Jets | | | | | | | | | | | | | | | | | | | | | | | | | | | | | | | | | |
| 11/08 | Carolina | | | | | | | | | | | | | | | | | | | | | | | | | | | | | | | | | |
| 11/22 | at Las Vegas | | | | | | | | | | | | | | | | | | | | | | | | | | | | | | | | | |
| 11/29 | at Tampa Bay | | | | | | | | | | | | | | | | | | | | | | | | | | | | | | | | | |
| 12/06 | Denver | | | | | | | | | | | | | | | | | | | | | | | | | | | | | | | | | |
| 12/13 | at Miami | | | | | | | | | | | | | | | | | | | | | | | | | | | | | | | | | |
| 12/20 | at New Orleans | | | | | | | | | | | | | | | | | | | | | | | | | | | | | | | | | |
| 12/27 | Atlanta | | | | | | | | | | | | | | | | | | | | | | | | | | | | | | | | | |
| 01/03 | L.A. Chargers | | | | | | | | | | | | | | | | | | | | | | | | | | | | | | | | | |
| TOTAL | S | 7 | 2 | 9 | 0 | 0 | 0.0 0.0 | 0 | 0 | 0 | 0 | 0 | 0 | 1 | 1 | 0 | 0 | 0.0 0.0 | 0 | 0 | 0 | 0 | 0 | 3 | 0 | 3 | 0 | 0 | 0.0 0.0 | 0 | 0 | 0 | 0 | 0 |

| | | | | | A | итно | | CHEN | S | | | | | | | | CH | IRIS | JONE | S | | | | | | | | TA | NOH | I KP | ASSA | GNO | N | | | |
|-------|------------------|----|----|----|-----|------|---------|------|----|----|----|----|---|---|----|-----|------|------|------|---|----|----|----|----|---|---|----|-----|------|------|------|-----|----|----|----|----|
| DATE | OPP. | s | Α | тк | TFL | TFLY | SK SKY | INT | FR | FF | PR | PD | s | Α | тк | TFL | TFLY | | | | FR | FF | PR | PD | s | Α | тк | TFL | TFLY | SK | SKY | INT | FR | FF | PR | PD |
| 09/10 | Houston | 4 | 4 | 8 | 0 | 0 | 0.0 0.0 | 0 | 0 | 0 | 0 | 0 | 3 | 1 | 4 | 0 | 0 | 1.5 | 2.0 | 0 | 0 | 0 | 2 | 0 | 0 | 0 | 0 | 0 | 0 | 0.0 | 0.0 | 0 | 0 | 0 | 1 | 0 |
| 09/20 | at L.A. Chargers | 7 | 2 | 9 | 0 | 0 | 0.0 0.0 | 0 | 0 | 0 | 0 | 0 | 2 | 1 | 3 | 0 | 0 | 0.0 | 0.0 | 0 | 0 | 0 | 2 | 0 | 3 | 1 | 4 | 0 | 0 | 0.0 | 0.0 | 0 | 0 | 0 | 0 | 1 |
| 09/28 | at Baltimore | 0 | 4 | 4 | 0 | 0 | 0.0 0.0 | 0 | 0 | 0 | 0 | 1 | 3 | 2 | 5 | 0 | 0 | 2.0 | 9.0 | 0 | 0 | 2 | 2 | 0 | 0 | 1 | 1 | 0 | 0 | 0.0 | 0.0 | 0 | 0 | 0 | 0 | 0 |
| 10/04 | New England | | | | | | | | | | | | | | | | | | | | | | | | | | | | | | | | | | | |
| 10/11 | Las Vegas | | | | | | | | | | | | | | | | | | | | | | | | | | | | | | | | | | | |
| 10/15 | at Buffalo | | | | | | | | | | | | | | | | | | | | | | | | | | | | | | | | | | | |
| 10/25 | at Denver | | | | | | | | | | | | | | | | | | | | | | | | | | | | | | | | | | | |
| 11/01 | N.Y. Jets | | | | | | | | | | | | | | | | | | | | | | | | | | | | | | | | | | | |
| 11/08 | Carolina | | | | | | | | | | | | | | | | | | | | | | | | | | | | | | | | | | | |
| 11/22 | at Las Vegas | | | | | | | | | | | | | | | | | | | | | | | | | | | | | | | | | | | |
| 11/29 | at Tampa Bay | | | | | | | | | | | | | | | | | | | | | | | | | | | | | | | | | | | |
| 12/06 | Denver | | | | | | | | | | | | | | | | | | | | | | | | | | | | | | | | | | | |
| 12/13 | at Miami | | | | | | | | | | | | | | | | | | | | | | | | | | | | | | | | | | | |
| 12/20 | at New Orleans | | | | | | | | | | | | | | | | | | | | | | | | | | | | | | | | | | | |
| 12/27 | Atlanta | | | | | | | | | | | | | | | | | | | | | | | | | | | | | | | | | | | |
| 01/03 | L.A. Chargers | | | | | | | | | | | | | | | | | | | | | | | | | | | | | | | | | | | |
| TOTAL | 5 | 11 | 10 | 21 | 0 | 0 | 0.0 0.0 | 0 | 0 | 0 | 0 | 1 | 8 | 4 | 12 | 0 | 0 | 3.5 | 11.0 | 0 | 0 | 2 | 6 | 0 | 3 | 2 | 5 | 0 | 0 | 0.0 | 0.0 | 0 | 0 | 0 | 1 | 1 |

| | | | | | 3 | TYRA | NN MAT | HIEU | l | | | | | | | | BEI | | NN | | | | | | | | | DER | RICK NI | IADI | | | | |
|-------|------------------|----|---|----|-----|-------------|---------|------|----|----|----|----|---|---|----|-----|------|---------|-----|----|----|----|----|---|----|----|-----|------|---------|------|----|----|----|----|
| DATE | OPP. | S | Α | тк | TFL | TFLY | SK SKY | INT | FR | FF | PR | PD | s | Α | тк | TFL | TFLY | SK SKY | INT | FR | FF | PR | PD | S | Α | тк | TFL | TFLY | SK SK | INT | FR | FF | PR | PD |
| 09/10 | Houston | 6 | 2 | 8 | 0 | 0 | 0.0 0.0 | 0 | 0 | 0 | 1 | 0 | 0 | 0 | 0 | 0 | 0 | 0.0 0.0 | 0 | 0 | 0 | 0 | 0 | 0 | 1 | 1 | 0 | 0 | 0.0 0.0 | 0 | 0 | 0 | 0 | 0 |
| 09/20 | at L.A. Chargers | 1 | 4 | 5 | 0 | 0 | 0.0 0.0 | 0 | 0 | 0 | 1 | 1 | 5 | 4 | 9 | 0 | 0 | 0.0 0.0 | 0 | 0 | 0 | 0 | 0 | 1 | 8 | 9 | 0 | 0 | 0.0 0.0 | 0 | 0 | 0 | 0 | 0 |
| 09/28 | at Baltimore | 3 | 2 | 5 | 0 | 0 | 0.0 0.0 | 0 | 0 | 0 | 0 | 0 | 2 | 0 | 2 | 1 | 8 | 1.0 8.0 | 0 | 1 | 0 | 1 | 0 | 0 | 1 | 1 | 0 | 0 | 0.0 0.0 | 0 | 0 | 0 | 0 | 0 |
| 10/04 | New England | | | | | | | | | | | | | | | | | | | | | | | | | | | | | | | | | |
| 10/11 | Las Vegas | | | | | | | | | | | | | | | | | | | | | | | | | | | | | | | | | |
| 10/15 | at Buffalo | | | | | | | | | | | | | | | | | | | | | | | | | | | | | | | | | |
| 10/25 | at Denver | | | | | | | | | | | | | | | | | | | | | | | | | | | | | | | | | |
| 11/01 | N.Y. Jets | | | | | | | | | | | | | | | | | | | | | | | | | | | | | | | | | |
| 11/08 | Carolina | | | | | | | | | | | | | | | | | | | | | | | | | | | | | | | | | |
| 11/22 | at Las Vegas | | | | | | | | | | | | | | | | | | | | | | | | | | | | | | | | | |
| 11/29 | at Tampa Bay | | | | | | | | | | | | | | | | | | | | | | | | | | | | | | | | | |
| 12/06 | Denver | | | | | | | | | | | | | | | | | | | | | | | | | | | | | | | | | |
| 12/13 | at Miami | | | | | | | | | | | | | | | | | | | | | | | | | | | | | | | | | |
| 12/20 | at New Orleans | | | | | | | | | | | | | | | | | | | | | | | | | | | | | | | | | |
| 12/27 | Atlanta | | | | | | | | | | | | | | | | | | | | | | | | | | | | | | | | | |
| 01/03 | L.A. Chargers | | | | | | | | | | | | | | | | | | | | | | | | | | | | | | | | | |
| TOTAL | 5 | 10 | 8 | 18 | 0 | 0 | 0.0 0.0 | 0 | 0 | 0 | 2 | 1 | 7 | 4 | 11 | 1 | 8 | 1.0 8.0 | 0 | 1 | 0 | 1 | 0 | 1 | 10 | 11 | 0 | 0 | 0.0 0.0 | 0 | 0 | 0 | 0 | 0 |

INDIVIDUAL GXG STATS: DEFENSIVE

| | | | | | C | ORI | AN O'DA | NIEL | | | | | | | | | AL | х окаг | OR | | | | | | | | | м | IKE | PEN | NEL | | | | |
|-------|------------------|---|---|----|-----|------|---------|------|----|----|----|----|---|---|----|----|--------|---------|------|------|----|----|----|---|---|----|-----|-----|------|------|------|------|------------|----|----|
| DATE | OPP. | S | Α | тк | TFL | TFLY | SK SKY | INT | FR | FF | PR | PD | S | Α | тк | TF | L TFLY | SK SKY | r IN | T FR | FF | PF | PD | S | Α | тк | TFI | TFL | r si | C SK | Y IN | r ff | R FF | PR | PD |
| 09/10 | Houston | 2 | 0 | 2 | 1 | 5 | 1.0 5.0 | 0 | 0 | 0 | 1 | 0 | 0 | 1 | 1 | 0 | 0 | 0.5 2.0 | 0 | 0 | 0 | 2 | 0 | | | | RES | ERV | Έ/L | EAG | UE S | USF | ' . | | |
| 09/20 | at L.A. Chargers | 0 | 0 | 0 | 0 | 0 | 0.0 0.0 | 0 | 0 | 0 | 0 | 0 | | | | | | VACTIV | Е | | | | | | | | RES | ERV | Έ/L | EAG | UE S | SUSF | ·. | | |
| 09/28 | at Baltimore | 0 | 0 | 0 | 0 | 0 | 0.0 0.0 | 0 | 0 | 0 | 0 | 0 | | | | | | VACTIV | Е | | | | | 0 | 1 | 1 | 0 | 0 | 0. | 0.0 | 0 (| 0 | 0 | 0 | 0 |
| 10/04 | New England | | | | | | | | | | | | | | | | | | | | | | | | | | | | | | | | | | |
| 10/11 | Las Vegas | | | | | | | | | | | | | | | | | | | | | | | | | | | | | | | | | | |
| 10/15 | at Buffalo | | | | | | | | | | | | | | | | | | | | | | | | | | | | | | | | | | |
| 10/25 | at Denver | | | | | | | | | | | | | | | | | | | | | | | | | | | | | | | | | | |
| 11/01 | N.Y. Jets | | | | | | | | | | | | | | | | | | | | | | | | | | | | | | | | | | |
| 11/08 | Carolina | | | | | | | | | | | | | | | | | | | | | | | | | | | | | | | | | | |
| 11/22 | at Las Vegas | | | | | | | | | | | | | | | | | | | | | | | | | | | | | | | | | | |
| 11/29 | at Tampa Bay | | | | | | | | | | | | | | | | | | | | | | | | | | | | | | | | | | |
| 12/06 | Denver | | | | | | | | | | | | | | | | | | | | | | | | | | | | | | | | | | |
| 12/13 | at Miami | | | | | | | | | | | | | | | | | | | | | | | | | | | | | | | | | | |
| 12/20 | at New Orleans | | | | | | | | | | | | | | | | | | | | | | | | | | | | | | | | | | |
| 12/27 | Atlanta | | | | | | | | | | | | | | | | | | | | | | | | | | | | | | | | | | |
| 01/03 | L.A. Chargers | | | | | | | | | | | | | | | | | | | | | | | | | | | | | | | | | | |
| TOTAL | 5 | 2 | 0 | 2 | 1 | 5 | 1.0 5.0 | 0 | 0 | 0 | 1 | 0 | 0 | 1 | 1 | 0 | 0 | 0.5 2.0 | 0 | 0 | 0 | 2 | 0 | 0 | 1 | 1 | 0 | 0 | 0. | 0 0. | 0 0 | 0 | 0 | 0 | 0 |

| | | | | | | L'JAF | RIUS SNE | ED | | | | | | | | D | DANI | EL SOREI | NSEN | N | | | | | | | T | EDRI | с тном | PSO | N | | | |
|-------|------------------|---|---|----|-----|-------|----------|-----|----|----|----|----|----|---|----|-----|------|----------|-------------|----|----|----|----|---|---|----|-----|------|---------|-----|----|----|----|----|
| DATE | OPP. | S | Α | тк | TFL | TFLY | SK SKY | INT | FR | FF | PR | PD | S | Α | тк | TFL | TFLY | SK SKY | INT | FR | FF | PR | PD | S | Α | тк | TFL | TFLY | SK SKY | INT | FR | FF | PR | PD |
| 09/10 | Houston | 3 | 0 | 3 | 0 | 0 | 0.0 0.0 | 1 | 0 | 0 | 0 | 2 | 2 | 0 | 2 | 0 | 0 | 0.0 0.0 | 0 | 0 | 0 | 0 | 0 | 2 | 0 | 2 | 0 | 0 | 0.0 0.0 | 0 | 0 | 0 | 0 | 0 |
| 09/20 | at L.A. Chargers | 5 | 1 | 6 | 0 | 0 | 0.0 0.0 | 1 | 0 | 0 | 0 | 1 | 4 | 0 | 4 | 0 | 0 | 0.0 0.0 | 0 | 0 | 0 | 1 | 0 | 2 | 1 | 3 | 0 | 0 | 0.0 0.0 | 0 | 0 | 0 | 0 | 0 |
| 09/28 | at Baltimore | 1 | 0 | 1 | 0 | 0 | 0.0 0.0 | 0 | 0 | 0 | 0 | 0 | 4 | 1 | 5 | 0 | 0 | 0.0 0.0 | 0 | 0 | 0 | 0 | 0 | 2 | 1 | 3 | 0 | 0 | 0.0 0.0 | 0 | 0 | 0 | 0 | 0 |
| 10/04 | New England | | | | | | | | | | | | | | | | | | | | | | | | | | | | | | | | | |
| 10/11 | Las Vegas | | | | | | | | | | | | | | | | | | | | | | | | | | | | | | | | | |
| 10/15 | at Buffalo | | | | | | | | | | | | | | | | | | | | | | | | | | | | | | | | | |
| 10/25 | at Denver | | | | | | | | | | | | | | | | | | | | | | | | | | | | | | | | | |
| 11/01 | N.Y. Jets | | | | | | | | | | | | | | | | | | | | | | | | | | | | | | | | | |
| 11/08 | Carolina | | | | | | | | | | | | | | | | | | | | | | | | | | | | | | | | | |
| 11/22 | at Las Vegas | | | | | | | | | | | | | | | | | | | | | | | | | | | | | | | | | |
| 11/29 | at Tampa Bay | | | | | | | | | | | | | | | | | | | | | | | | | | | | | | | | | |
| 12/06 | Denver | | | | | | | | | | | | | | | | | | | | | | | | | | | | | | | | | |
| 12/13 | at Miami | | | | | | | | | | | | | | | | | | | | | | | | | | | | | | | | | |
| 12/20 | at New Orleans | | | | | | | | | | | | | | | | | | | | | | | | | | | | | | | | | |
| 12/27 | Atlanta | | | | | | | | | | | | | | | | | | | | | | | | | | | | | | | | | |
| 01/03 | L.A. Chargers | | | | | | | | | | | | | | | | | | | | | | | | | | | | | | | | | |
| TOTAL | S | 9 | 1 | 10 | 0 | 0 | 0.0 0.0 | 2 | 0 | 0 | 0 | 3 | 10 | 1 | 11 | 0 | 0 | 0.0 0.0 | 0 | 0 | 0 | 1 | 0 | 6 | 2 | 8 | 0 | 0 | 0.0 0.0 | 0 | 0 | 0 | 0 | 0 |

| | | | | | | JUAN | THORN | HILL | | | | | | | | C | HAR | ARIUS | WA | RD | | | | | | | TE | RSH/ | WN | WHA | ARTO | DN | | | |
|-------|------------------|---|---|----|-----|--------|---------|------|----|----|----|----|---|---|----|-----|------|---------|------|-------|----|----|----|---|---|----|-----|------|-----|-----|------|----|----|----|----|
| DATE | OPP. | S | Α | тк | TFI | L TFLY | SK SKY | INT | FR | FF | PR | PD | S | Α | тк | TFL | TFLY | SK SKY | ' IN | IT FR | FF | PR | PD | S | Α | тк | TFL | TFLY | SK | SKY | INT | FR | FF | PR | PD |
| 09/10 | Houston | 1 | 0 | 1 | 0 | 0 | 0.0 0.0 | 0 | 0 | 0 | 0 | 0 | 1 | 0 | 1 | 0 | 0 | 0.0 0.0 | 0 |) () | 0 | 0 | 0 | 1 | 1 | 2 | 0 | 0 | 0.0 | 0.0 | 0 | 0 | 0 | 0 | 0 |
| 09/20 | at L.A. Chargers | 1 | 3 | 4 | 0 | 0 | 0.0 0.0 | 0 | 0 | 0 | 0 | 0 | | | | | L | VACTIVE | E | | | | | 4 | 1 | 5 | 1 | 0 | 0.0 | 0.0 | 0 | 0 | 0 | 0 | 0 |
| 09/28 | at Baltimore | 5 | 1 | 6 | 0 | 0 | 0.0 0.0 | 0 | 0 | 0 | 1 | 0 | 1 | 0 | 1 | 0 | 0 | 0.0 0.0 | 0 |) () | 0 | 0 | 1 | 0 | 0 | 0 | 0 | 0 | 0.0 | 0.0 | 0 | 0 | 0 | 0 | 0 |
| 10/04 | New England | | | | | | | | | | | | | | | | | | | | | | | | | | | | | | | | | | |
| 10/11 | Las Vegas | | | | | | | | | | | | | | | | | | | | | | | | | | | | | | | | | | |
| 10/15 | at Buffalo | | | | | | | | | | | | | | | | | | | | | | | | | | | | | | | | | | |
| 10/25 | at Denver | | | | | | | | | | | | | | | | | | | | | | | | | | | | | | | | | | |
| 11/01 | N.Y. Jets | | | | | | | | | | | | | | | | | | | | | | | | | | | | | | | | | | |
| 11/08 | Carolina | | | | | | | | | | | | | | | | | | | | | | | | | | | | | | | | | | |
| 11/22 | at Las Vegas | | | | | | | | | | | | | | | | | | | | | | | | | | | | | | | | | | |
| 11/29 | at Tampa Bay | | | | | | | | | | | | | | | | | | | | | | | | | | | | | | | | | | |
| 12/06 | Denver | | | | | | | | | | | | | | | | | | | | | | | | | | | | | | | | | | |
| 12/13 | at Miami | | | | | | | | | | | | | | | | | | | | | | | | | | | | | | | | | | |
| 12/20 | at New Orleans | | | | | | | | | | | | | | | | | | | | | | | | | | | | | | | | | | |
| 12/27 | Atlanta | | | | | | | | | | | | | | | | | | | | | | | | | | | | | | | | | | |
| 01/03 | L.A. Chargers | | | | | | | | | | | | | | | | | | | | | | | | | | | | | | | | | | |
| TOTAL | S | 7 | 4 | 11 | 0 | 0 | 0.0 0.0 | 0 | 0 | 0 | 1 | 0 | 2 | 0 | 2 | 0 | 0 | 0.0 0.0 | 0 | 0 | 0 | 0 | 1 | 5 | 2 | 7 | 1 | 0 | 0.0 | 0.0 | 0 | 0 | 0 | 0 | 0 |

| | | | | | | DAM | IEN | WILS | SON | | | | |
|-------|------------------|----|---|----|-----|-----|-----|------|-----|----|----|----|----|
| | | | | | | TFL | | | | | | | |
| DATE | OPP. | S | Α | тк | TFL | Y | | SKY | INT | FR | FF | PR | PD |
| 09/10 | Houston | 1 | 1 | 2 | 0 | 0 | 0.0 | 0.0 | 0 | 0 | 0 | 0 | 0 |
| 09/20 | at L.A. Chargers | 7 | 5 | 12 | 1 | 1 | 0.0 | 0.0 | 0 | 0 | 0 | 0 | 0 |
| 09/28 | at Baltimore | 3 | 1 | 4 | 0 | 0 | 0.0 | 0.0 | 0 | 0 | 1 | 0 | 1 |
| 10/04 | New England | | | | | | | | | | | | |
| 10/11 | Las Vegas | | | | | | | | | | | | |
| 10/15 | at Buffalo | | | | | | | | | | | | |
| 10/25 | at Denver | | | | | | | | | | | | |
| 11/01 | N.Y. Jets | | | | | | | | | | | | |
| 11/08 | Carolina | | | | | | | | | | | | |
| 11/22 | at Las Vegas | | | | | | | | | | | | |
| 11/29 | at Tampa Bay | | | | | | | | | | | | |
| 12/06 | Denver | | | | | | | | | | | | |
| 12/13 | at Miami | | | | | | | | | | | | |
| 12/20 | at New Orleans | | | | | | | | | | | | |
| 12/27 | Atlanta | | | | | | | | | | | | |
| 01/03 | L.A. Chargers | | | | | | | | | | | | |
| TOTAL | S | 11 | 7 | 18 | 1 | 1 | 0.0 | 0.0 | 0 | 0 | 1 | 0 | 1 |

INDIVIDUAL GXG STATS: SPECIAL TEAMS

| | | 2020 REG | ULAR SEA | SON INDIV | IDUAL SPE | CIAL TEAN | IS GAME-B | Y-GAME S | TATS | | | |
|------------------------|---------|-----------|----------|-----------|-----------|-----------|------------|-----------|------|-----|-----------|------|
| | <u></u> | WILLIE GA | Y | N | ICK KEIZE | <u>R</u> | <u>M</u> / | ARCUS KEI | MP | DOR | IAN O'DAI | VIEL |
| DATE OPP. | TKL | AST | тот | TKL | AST | тот | TKL | AST | тот | TKL | AST | тот |
| 09/10 Houston | 1 | 0 | 1 | 0 | 1 | 1 | 1 | 0 | 1 | 1 | 1 | 2 |
| 09/20 at L.A. Chargers | 0 | 0 | 0 | 1 | 0 | 1 | 0 | 1 | 1 | 1 | 1 | 2 |
| 09/28 at Baltimore | 0 | 0 | 0 | 0 | 0 | 0 | 0 | 0 | 0 | 1 | 0 | 1 |
| 10/04 New England | | | | | | | | | | | | |
| 10/11 Las Vegas | | | | | | | | | | | | |
| 10/15 at Buffalo | | | | | | | | | | | | |
| 10/25 at Denver | | | | | | | | | | | | |
| 11/01 N.Y. Jets | | | | | | | | | | | | |
| 11/08 Carolina | | | | | | | | | | | | |
| 11/22 at Las Vegas | | | | | | | | | | | | |
| 11/29 at Tampa Bay | | | | | | | | | | | | |
| 12/06 Denver | | | | | | | | | | | | |
| 12/13 at Miami | | | | | | | | | | | | |
| 12/20 at New Orleans | | | | | | | | | | | | |
| 12/27 Atlanta | | | | | | | | | | | | |
| 01/03 L.A. Chargers | | | | | | | | | | | | |
| TOTALS | 1 | 0 | 1 | 1 | 1 | 2 | 1 | 1 | 2 | 3 | 2 | 5 |

| | | DARW | /IN ТНОМІ | PSON | TEDR | С ТНОМР | SON |
|-------|------------------|------|-----------|------|------|---------|-----|
| DATE | OPP. | TKL | AST | тот | TKL | AST | тот |
| 09/10 | Houston | 0 | 0 | 0 | 0 | 0 | 0 |
| 09/20 | at L.A. Chargers | 2 | 0 | 2 | 0 | 0 | 0 |
| 09/28 | at Baltimore | 0 | 0 | 0 | 1 | 0 | 1 |
| 10/04 | New England | | | | | | |
| 10/11 | Las Vegas | | | | | | |
| 10/15 | at Buffalo | | | | | | |
| 10/25 | at Denver | | | | | | |
| 11/01 | N.Y. Jets | | | | | | |
| 11/08 | Carolina | | | | | | |
| 11/22 | at Las Vegas | | | | | | |
| 11/29 | at Tampa Bay | | | | | | |
| 12/06 | Denver | | | | | | |
| 12/13 | at Miami | | | | | | |
| 12/20 | at New Orleans | | | | | | |
| 12/27 | Atlanta | | | | | | |
| 01/03 | L.A. Chargers | | | | | | |
| ΤΟΤΑΙ | LS | 2 | 0 | 2 | 1 | 0 | 1 |

INDIVIDUAL GXG STATS: PUNT RETURNS

| | 2 | 020 REGULAR SEASO | N INDIVIDUAL GAME | BY-GAME STATS | | |
|------------------------|-----|-------------------|-------------------|---------------|----|----|
| PUNT RETURNS: | | | MECOLE H | ARDMAN | | |
| DATE OPP. | NO. | YDS | AVG | LG | FC | TD |
| 09/10 Houston | 0 | 0 | 0.0 | | 2 | 0 |
| 09/20 at L.A. Chargers | 1 | 16 | 16.0 | 16 | 1 | 0 |
| 09/28 at Baltimore | 1 | 7 | 7.0 | 7 | 1 | 0 |
| 10/04 New England | | | | | | |
| 10/11 Las Vegas | | | | | | |
| 10/15 at Buffalo | | | | | | |
| 10/25 at Denver | | | | | | |
| 11/01 N.Y. Jets | | | | | | |
| 11/08 Carolina | | | | | | |
| 11/22 at Las Vegas | | | | | | |
| 11/29 at Tampa Bay | | | | | | |
| 12/06 Denver | | | | | | |
| 12/13 at Miami | | | | | | |
| 12/20 at New Orleans | | | | | | |
| 12/27 Atlanta | | | | | | |
| 01/03 L.A. Chargers | | | | | | |
| TOTALS | 2 | 23 | 11.5 | 16 | 4 | 0 |

INDIVIDUAL GXG STATS: KICKOFF RETURNS

| KICKOFF RETURNS: | | | MECOLE H | ARDMAN | | | | | ARMANI | WATTS | | |
|------------------------|-----|-----|----------|--------|----|----|-----|-----|--------|-------|----|----|
| DATE OPP. | NO. | YDS | AVG | LG | FC | TD | NO. | YDS | AVG | LG | FC | TD |
| 09/10 Houston | 1 | 20 | 20.0 | 20 | 0 | 0 | 1 | 28 | 28.0 | 28 | 0 | 0 |
| 09/20 at L.A. Chargers | 1 | 31 | 31.0 | 31 | 0 | 0 | 0 | 0 | 0.0 | | 0 | 0 |
| 09/28 at Baltimore | 1 | 19 | 19.0 | 19 | 0 | 0 | 0 | 0 | 0.0 | | 0 | 0 |
| 10/04 New England | | | | | | | | | | | | |
| 10/11 Las Vegas | | | | | | | | | | | | |
| 10/15 at Buffalo | | | | | | | | | | | | |
| 10/25 at Denver | | | | | | | | | | | | |
| 11/01 N.Y. Jets | | | | | | | | | | | | |
| 11/08 Carolina | | | | | | | | | | | | |
| 11/22 at Las Vegas | | | | | | | | | | | | |
| 11/29 at Tampa Bay | | | | | | | | | | | | |
| 12/06 Denver | | | | | | | | | | | | |
| 12/13 at Miami | | | | | | | | | | | | |
| 12/20 at New Orleans | | | | | | | | | | | | |
| 12/27 Atlanta | | | | | | | | | | | | |
| 01/03 L.A. Chargers | | | | | | | | | | | | |
| TOTALS | 3 | 70 | 23.3 | 31 | 0 | 0 | 1 | 28 | 28.0 | 28 | 0 | 0 |

PLAYER PARTICIPATION

| PLAYERS Allegretti, Nick Breeland, Bashaud | HOU 9/10 P | 9/20 | @ BAL 9/28 | | LV 10/11 | 10/15 | @ DEN 10/25 | | | | | | | | ATL 12/27 | LAC 1/3 | GP | GS | DNP | IN |
|--|------------------|---------|---------------|---|-------------|-------|----------------|---|---|---|---|---|---|---|--------------|------------|----|----|-----|-----|
| 3 · | Р | D | - | | | | | | | | | | | | | | | 00 | | 114 |
| Breeland, Bashaud | | Р | Р | - | - | - | - | - | - | - | - | - | - | - | - | - | 3 | 0 | 0 | 0 |
| | R/SUS | R/SUS | R/SUS | - | - | - | - | - | - | - | - | - | - | - | - | - | 0 | 0 | 0 | 0 |
| Brown, Alex | IR | IR | IR | - | - | - | - | - | - | - | - | - | - | - | - | - | 0 | 0 | 0 | 0 |
| Butker, Harrison | Р | Р | Р | - | - | - | - | - | - | - | - | - | - | - | - | - | 3 | 0 | 0 | 0 |
| Charlton, Taco | * | Р | Р | - | - | - | - | - | - | - | - | - | - | - | - | - | 2 | 0 | 0 | 1 |
| Clark, Frank | RDE | RDE | RDE | - | - | - | - | - | - | - | - | - | - | - | - | - | 3 | 3 | 0 | 0 |
| | PS | PS | PS | - | - | - | - | - | - | - | - | - | _ | - | - | - | 0 | 0 | 0 | 0 |
| Clemons, Rodney | PS | PS | PS | - | - | - | - | - | - | - | - | - | - | - | | - | 0 | 0 | 0 | 0 |
| Cobb, Omari | | | | | | | | | | | | | | | | - | | | | |
| Danna, Mike | P | P | P | - | - | - | - | - | - | - | - | - | - | - | - | - | 3 | 0 | 0 | 0 |
| Dieter, Gehrig | PS | PS | PS | - | - | - | - | - | - | - | - | - | - | - | - | - | 0 | 0 | 0 | 0 |
| Durant, Yasir | * | * | DNP | - | - | - | - | - | - | - | - | - | - | - | - | - | 0 | 0 | 1 | 2 |
| Edwards-Helaire, C. | RB | RB | RB | - | - | - | - | - | - | - | - | - | - | - | - | - | 3 | 3 | 0 | 0 |
| Fenton, Rashad | Р | LCB | RCB | - | - | - | - | - | - | - | - | - | - | - | - | - | 3 | 2 | 0 | 0 |
| Ffrench, Maurice | PS | PS | PS | - | - | - | - | - | - | - | - | - | - | - | - | - | 0 | 0 | 0 | 0 |
| Fisher, Eric | LT | LT | LT | - | - | - | - | - | - | - | - | - | - | - | - | - | 3 | 3 | 0 | 0 |
| Fortson, Jody | PS | PS | PS | - | - | - | - | - | - | - | - | - | - | - | - | - | 0 | 0 | 0 | 0 |
| Gay, Willie | Р | Р | Р | - | - | - | - | - | - | - | - | - | - | - | - | - | 3 | 0 | 0 | 0 |
| Hamilton, Antonio | P | P | P | - | - | - | - | - | - | - | - | - | - | - | - | - | 3 | 0 | 0 | 0 |
| | P | WR | P | - | - | - | - | - | - | - | - | - | - | - | - | - | 3 | 1 | 0 | 0 |
| Hardman, Mecole | PS | PS | PS | | | | | | | | | | | | | | 0 | 0 | 0 | 0 |
| Harris, Darius | * | P5 * | P5 * | - | - | - | - | - | - | - | - | - | - | - | - | - | | | | |
| Harris, Demone | | | | - | - | - | - | - | - | - | - | - | - | - | - | - | 0 | 0 | 0 | 3 |
| Henne, Chad | DNP | DNP | DNP | - | - | - | - | - | - | - | - | - | - | - | - | - | 0 | 0 | 3 | 0 |
| Hill, Lavert | PS | PS | PS | - | - | - | - | - | - | - | - | - | - | - | - | - | 0 | 0 | 0 | 0 |
| Hill, Tyreek | WR | WR | WR | - | - | - | - | - | - | - | - | - | - | - | - | - | 3 | 3 | 0 | 0 |
| Hitchens, Anthony | LB | LB | LB | - | - | - | - | - | - | - | - | - | - | - | - | - | 3 | 3 | 0 | 0 |
| Hoyett, Braxton | PS | Р | PS | - | - | - | - | - | - | - | - | - | - | - | - | - | 1 | 0 | 0 | 0 |
| Isidora, Danny | PS | PS | PS | - | - | - | - | - | - | - | - | - | - | - | - | - | 0 | 0 | 0 | 0 |
| Jones, Chris | LDT | LDT | RDT | - | - | - | - | - | - | - | - | - | - | - | - | - | 3 | 3 | 0 | 0 |
| Keizer, Nick | Р | Р | TE | - | - | - | - | - | - | - | - | - | - | - | - | - | 3 | 1 | 0 | 0 |
| Kelce, Travis | TE | TE | TE | - | - | - | - | - | - | - | - | - | - | - | - | - | 3 | 3 | 0 | 0 |
| Kemp, Marcus | P | P | P | - | - | - | - | - | - | - | - | - | - | - | - | - | 3 | 0 | 0 | 0 |
| • | * | P | * | - | - | - | - | - | _ | - | _ | - | - | - | - | - | 1 | 0 | 0 | 2 |
| Keyes, BoPete | | | | | | | | | | | | | | | | | | | | |
| Kilgore, Daniel | DNP | DNP | DNP | - | - | - | - | - | - | - | - | - | - | - | - | - | 0 | 0 | 3 | 0 |
| Kpassagnon, Tanoh | LDE | LDE | LDE | - | - | - | - | - | - | - | - | - | - | - | - | - | 3 | 3 | 0 | 0 |
| Lammons, Chris | PS | PS | PS | - | - | - | - | - | - | - | - | - | - | - | - | - | 0 | 0 | 0 | 0 |
| Lipscomb, Kalija | PS | PS | PS | - | - | - | - | - | - | - | - | - | - | - | - | - | 0 | 0 | 0 | 0 |
| Mahomes, Patrick | QB | QB | QB | - | - | - | - | - | - | - | - | - | - | - | - | - | 3 | 3 | 0 | 0 |
| Mathieu, Tyrann | CB | SS | SS | - | - | - | - | - | - | - | - | - | - | - | - | - | 3 | 3 | 0 | 0 |
| Moore, Matt | PS | PS | PS | - | - | - | - | - | - | - | - | - | - | - | - | - | 0 | 0 | 0 | 0 |
| Niemann, Ben | Р | LB | LB | - | - | - | - | - | - | - | - | - | - | - | - | - | 3 | 2 | 0 | 0 |
| Nnadi, Derrick | RDT | RDT | LDT | - | - | - | - | - | - | - | - | - | - | - | - | - | 3 | 3 | 0 | 0 |
| O'Daniel, Dorian | Р | Р | Р | - | - | - | - | - | - | - | - | - | - | - | - | - | 3 | 0 | 0 | 0 |
| Okafor, Alex | P | * | * | - | - | - | - | - | - | - | - | - | - | - | - | - | 1 | 0 | 0 | 2 |
| | LG | LG | LG | - | - | - | - | - | - | - | - | - | _ | _ | - | - | 3 | 3 | 0 | 0 |
| Osemele, Kelechi | | | | | - | | | | | - | | | | | | - | | | | 0 |
| Pennel, Mike | R/SUS | R/SUS | P | - | - | - | - | - | - | - | - | - | - | - | - | - | 1 | 0 | 0 | - |
| Pringle, Byron | Р | Р | Р | - | - | - | - | - | - | - | - | - | - | - | - | - | 3 | 0 | 0 | 0 |
| Rankin, Martinas | R/PUP | R/PUP | R/PUP | - | - | - | - | - | - | - | - | - | - | - | - | - | 0 | 0 | 0 | 0 |
| Reiter, Austin | С | С | С | - | - | - | - | - | - | - | - | - | - | - | - | - | 3 | 3 | 0 | 0 |
| Remmers, Mike | DNP | Р | RG | - | - | - | - | - | - | - | - | - | - | - | - | - | 2 | 1 | 1 | 0 |
| Robinson, Demarcus | Р | Р | Р | - | - | - | - | - | - | - | - | - | - | - | - | - | 3 | 0 | 0 | 0 |
| Saunders, Khalen | Р | IR | IR | - | - | - | - | - | - | - | - | - | - | - | - | - | 1 | 0 | 0 | 0 |
| Schwartz, Mitchell | RT | RT | RT | - | - | - | - | - | - | - | - | - | - | - | - | - | 3 | 3 | 0 | 0 |
| Seals-Jones, Ricky | * | * | * | - | - | - | - | - | - | - | - | - | - | - | - | - | 0 | 0 | 0 | 3 |
| Sherman, Anthony | Р | Р | Р | - | - | - | - | - | - | - | - | - | - | - | - | - | 3 | 0 | 0 | 0 |
| Smith, Emmanuel | IR | NOT | NOT | - | - | - | - | - | - | - | - | - | - | - | - | - | 0 | 0 | 0 | 0 |
| | RCB | RCB | LCB | - | - | - | - | - | - | - | - | - | - | - | - | - | 3 | 3 | 0 | 0 |
| Sneed, L'Jarius | | Р | | | | | | | | | | | | | | | | | | |
| Sorensen, Daniel | FS | | FS | - | - | - | - | - | - | - | - | - | - | - | - | - | 3 | 2 | 0 | 0 |
| Ta'amu, Jordan | PS | PS | PS | - | - | - | - | - | - | - | - | - | - | - | - | - | 0 | 0 | 0 | 0 |
| Thompson, Darwin | Р | Р | Р | - | - | - | - | - | - | - | - | - | - | - | - | - | 3 | 0 | 0 | 0 |
| Thompson, Tedric | Р | Р | Р | - | - | - | - | - | - | - | - | - | - | - | - | - | 3 | 0 | 0 | 0 |
| Thornhill, Juan | SS | FS | FS | - | - | - | - | - | - | - | - | - | - | - | - | - | 3 | 3 | 0 | 0 |
| Townsend, Tommy | Р | Р | Р | - | - | - | - | - | - | - | - | - | - | - | - | - | 3 | 0 | 0 | 0 |
| Ward, Charvarius | LCB | * | Р | - | - | - | - | - | - | - | - | - | - | - | - | - | 2 | 1 | 0 | 1 |
| Ward, Tim | PS | PS | PS | - | - | - | - | - | - | - | - | - | - | - | - | - | 0 | 0 | 0 | 0 |
| Washington, DeAndré | PS | PS | PS | - | - | - | - | - | - | - | - | - | - | - | - | - | 0 | 0 | 0 | 0 |
| Watkins, Sammy | WR | WR | WR | - | - | - | - | - | - | - | - | - | - | - | - | - | 3 | 3 | 0 | 0 |
| | P | P | P | - | - | - | - | - | - | - | - | - | - | - | - | - | 3 | 0 | 0 | 0 |
| Watts, Armani | | P | P | | | | | | | | | | | | | | | | | 0 |
| Wharton, Tershawn | P | | | - | - | - | - | - | - | - | - | - | - | - | - | - | 3 | 0 | 0 | |
| Williams, Darrel | P | P | P | - | - | - | - | - | - | - | - | - | - | - | - | - | 3 | 0 | 0 | 0 |
| Williams, Darryl | PS | PS | PS | - | - | - | - | - | - | - | - | - | - | - | - | - | 0 | 0 | 0 | 0 |
| Wilson, Damien | LB | LB | LB | - | - | - | - | - | - | - | - | - | - | - | - | - | 3 | 3 | 0 | 0 |
| | Р | Р | Р | - | - | - | - | - | - | - | - | - | - | - | - | - | 3 | 0 | 0 | 0 |
| Winchester, James | F | · · | | | | | | | | | | | | | | | - | | | |
| Winchester, James Wylie, Andrew | RG | RG | * | - | - | - | - | - | - | - | - | - | - | - | - | - | 2 | 2 | 0 | 1 |

ţ.

LEGEND: Starters indicated by position (Bold), *=Inactive, P=Played, DNP=Did Not Play, NOT=Not on Roster, PS=Practice Squad, R/SUS=Reserve/League Susp., IR=Reserve/Injured, R/PUP=Reserve/Physically-Unable-To-Perform, ^=With Other Team

GAME-BY-GAME STARTERS

| 2020 REGULAR SEASON | | | | | | | | | | | | | |
|---------------------|------------------|---------|-------------|-----------|------------|-----------|------------|-------------|----------|------------|------------|--------------------|-----------|
| OFFENSE | | | | | | | | | | | | | |
| DATE | OPPONENT | WR | WR | LT | LG | С | RG | RT | TE | WR | QB | RB | TE |
| 9/10 | Houston | T. Hill | D. Robinson | E. Fisher | K. Osemele | A. Reiter | A. Wylie | M. Schwartz | T. Kelce | S. Watkins | P. Mahomes | C. Edwards-Helaire | |
| 9/20 | at L.A. Chargers | T. Hill | S. Watkins | E. Fisher | K. Osemele | A. Reiter | | M. Schwartz | T. Kelce | M. Hardman | P. Mahomes | C. Edwards-Helaire | |
| 9/28 | at Baltimore | T. Hill | S. Watkins | E. Fisher | K. Osemele | A. Reiter | M. Remmers | M. Schwartz | T. Kelce | | P. Mahomes | C. Edwards-Helaire | N. Keizer |
| 10/4 | New England | | | | | | | | | | | | |
| 10/11 | Las Vegas | | | | | | | | | | | | |
| 10/15 | at Buffalo | | | | | | | | | | | | |
| 10/25 | at Denver | | | | | | | | | | | | |
| 11/1 | N.Y. Jets | | | | | | | | | | | | |
| 11/8 | Carolina | | | | | | | | | | | | |
| 11/22 | at Las Vegas | | | | | | | | | | | | |
| 11/29 | at Tampa Bay | | | | | | | | | | | | |
| 12/6 | Denver | | | | | | | | | | | | |
| 12/13 | at Miami | | | | | | | | | | | | |
| 12/20 | at New Orleans | | | | | | | | | | | | |
| 12/27 | Atlanta | | | | | | | | | | | | |
| 1/3 | L.A. Chargers | | | | | | | | | | | | |

Ĕ____

| | | | | | 202 | 0 REGULAR | | | | | | | |
|-------|------------------|---------------|----------|----------|----------|-------------|-----------|------------|-----------|-----------|------------|--------------|------------|
| | DEFENSE | | | | | | | | | | | | |
| DATE | OPPONENT | LDE | LDT | RDT | RDE | LB | LB | LB | LCB | RCB | CB | FS | SS |
| 9/10 | Houston | T. Kpassagnon | C. Jones | D. Nnadi | F. Clark | A. Hitchens | D. Wilson | | C. Ward | L. Sneed | T. Mathieu | D. Sorensen | |
| 9/20 | at L.A. Chargers | T. Kpassagnon | C. Jones | D. Nnadi | F. Clark | A. Hitchens | D. Wilson | B. Niemann | R. Fenton | L. Sneed | | J. Thornhill | T. Mathieu |
| 9/28 | at Baltimore | T. Kpassagnon | D. Nnadi | C. Jones | F. Clark | A. Hitchens | D. Wilson | B. Niemann | L. Sneed | R. Fenton | | J. Thornhill | T. Mathieu |
| 10/4 | New England | | | | | | | | | | | | |
| 10/11 | Las Vegas | | | | | | | | | | | | |
| 10/15 | at Buffalo | | | | | | | | | | | | |
| 10/25 | at Denver | | | | | | | | | | | | |
| 11/1 | N.Y. Jets | | | | | | | | | | | | |
| 11/8 | Carolina | | | | | | | | | | | | |
| 11/22 | at Las Vegas | | | | | | | | | | | | |
| 11/29 | at Tampa Bay | | | | | | | | | | | | |
| 12/6 | Denver | | | | | | | | | | | | |
| 12/13 | at Miami | | | | | | | | | | | | |
| 12/20 | at New Orleans | | | | | | | | | | | | |
| 12/27 | Atlanta | | | | | | | | | | | | |
| 1/3 | L.A. Chargers | | | | | | | | | | | | |

GAME-BY-GAME CAPTAINS

| DATE | OPPONENT | OFFENSE | DEFENSE | SPECIAL TEAMS |
|-------|------------------|-----------------|------------------|---------------|
| 9/10 | Houston | Patrick Mahomes | NONE | NONE |
| 9/20 | at L.A. Chargers | NONE | Anthony Hitchens | NONE |
| 9/28 | at Baltimore | NONE | NONE | Marcus Kemp |
| 10/4 | New England | | | |
| 10/11 | Las Vegas | | | |
| 10/15 | at Buffalo | | | |
| 10/25 | at Denver | | | |
| 11/1 | N.Y. Jets | | | |
| 11/8 | Carolina | | | |
| 11/22 | at Las Vegas | | | |
| 11/29 | at Tampa Bay | | | |
| 12/6 | Denver | | | |
| 12/13 | at Miami | | | |
| 12/20 | at New Orleans | | | |
| 12/27 | Atlanta | | | |
| 1/3 | L.A. Chargers | | | |

č _____

GAME-BY-GAME INACTIVES

| 2020 REGULAR SEASON INACTIVES | | | | | | | | |
|-------------------------------|------------------|--|--------------------------------------|--|--|--|--|--|
| DATE | OPPONENT | PL | AYERS | | | | | |
| 09/10 | Houston | Taco Charlton Yasir Durant Demone Harris | BoPete Keyes Ricky Seals-Jones | | | | | |
| 09/20 | at L.A. Chargers | Yasir Durant Demone Harris Alex Okafor | Ricky Seals-Jones Charvarius Ward | | | | | |
| 09/28 | at Baltimore | Demone Harris BoPete Keyes Alex Okafor | Ricky Seals-Jones Andrew Wylie | | | | | |
| 10/04 | New England | | | | | | | |
| 10/11 | Las Vegas | | | | | | | |
| 10/15 | at Buffalo | | | | | | | |
| 10/25 | at Denver | | | | | | | |
| 11/01 | N.Y. Jets | | | | | | | |
| 11/08 | Carolina | | | | | | | |
| 11/22 | at Las Vegas | | | | | | | |
| 11/29 | at Tampa Bay | | | | | | | |
| 12/06 | Denver | | | | | | | |
| 12/13 | at Miami | | | | | | | |
| 12/20 | at New Orleans | | | | | | | |
| 12/27 | Atlanta | | | | | | | |
| 01/03 | L.A. Chargers | | | | | | | |

£_____

TURNOVER CHART

2020 REGULAR SEASON - DEFENSIVE TAKEAWAYS

| DATE OPPONENT | TAKEAWAY | QTR. | SCORE | YD-LINE | RESULT |
|------------------------|-----------------------------|------|-------|---------|-----------|
| 09/10 Houston | L. Sneed INT (D. Watson) | 4 | 24-7 | KC-44 | TD |
| 09/20 at L.A. Chargers | L. Sneed INT (J. Herbert) | 3 | 9-17 | KC-5 | TD |
| 09/28 at Baltimore | B. Niemann FR (C. Jones FF) | 2 | 27-10 | KC-49 | Missed FG |
| 10/04 New England | | | | | |
| 10/11 Las Vegas | | | | | |
| 10/15 at Buffalo | | | | | |
| 10/25 at Denver | | | | | |
| 11/01 N.Y. Jets | | | | | |
| 11/08 Carolina | | | | | |
| 11/22 at Las Vegas | | | | | |
| 11/29 at Tampa Bay | | | | | |
| 12/06 Denver | | | | | |
| 12/13 at Miami | | | | | |
| 12/20 at New Orleans | | | | | |
| 12/27 Atlanta | | | | | |
| 01/03 L.A. Chargers | | | | | |

| 2020 REGULAR SEASON - OFFENSIVE GIVEAWAYS | 2020 REGULAR | SEASON - | - OFFENSIVE GIVEAWAYS |
|---|--------------|----------|-----------------------|
|---|--------------|----------|-----------------------|

| DATE C | OPPONENT | GIVEAWAY | QTR. | SCORE | YD-LINE | RESULT |
|---------|------------------|--|------|--------------|---------|--------|
| 9/10 H | Houston | None | | | | |
| 9/20 a | at L.A. Chargers | None | | | | |
| 9/28 a | at Baltimore | D. Thompson fumble (C. Clark FF; J. Ferguson FR) | 3 | 27-10 | BLT-21 | FG |
| 10/04 N | New England | | | | | |
| 10/11 L | Las Vegas | | | | | |
| 10/15 a | at Buffalo | | | | | |
| 10/25 a | at Denver | | | | | |
| 11/01 N | N.Y. Jets | | | | | |
| 11/08 0 | Carolina | | | | | |
| 11/22 a | at Las Vegas | | | | | |
| 11/29 a | at Tampa Bay | | | | | |
| 12/06 C | Denver | | | | | |
| 12/13 a | at Miami | | | | | |
| 12/20 a | at New Orleans | | | | | |
| 12/27 A | Atlanta | | | | | |
| 01/03 L | L.A. Chargers | | | | | |

2020 REGULAR SEASON - TURNOVERS

| eaway | | | | |
|-----------------|---|--|--|--|
| ts (0 TD, 1 FG) | Ratio | | | |
| | +2 (3 takes, 1 give) | | | |
| , | Points Off Turnovers Ratio | | | |
| | +12 (15 scored, 3 allowed) | | | |
| | eaways ints (2 TD, 0 FG) eaways its (0 TD, 0 FG) eaways its (0 TD, 0 FG) | | | |

INSIDE THE 20

| DATE | OPPONENT | OFFENSE | DEFENSE |
|-------|--|---|--|
| 09/10 | Houston | TD - Pass TD - Pass FG - 29 yards TD - Pass FG - 19 yards | TD - Run TD - Pass TD - Run |
| 09/20 | at L.A. Chargers | TD - Pass FG - 30 yards | TD - Run TD - Pass FG - 23 yards |
| 09/28 | at Baltimore TD - Run TD - Pass TD - Pass TD - Pass | | FG - 26 yards FG - 42 yards TD - Pass Downs |
| 10/04 | New England | | |
| 10/11 | Las Vegas | | |
| 10/15 | at Buffalo | | |
| 10/25 | at Denver | | |
| 11/01 | N.Y. Jets | | |
| 11/08 | Carolina | | |
| 11/22 | at Las Vegas | | |
| 11/29 | at Tampa Bay | | |
| 12/06 | Denver | | |
| 12/13 | at Miami | | |
| 12/20 | at New Orleans | | |
| 12/27 | Atlanta | | |
| 01/03 | L.A. Chargers | | |

OFFENSE DEFENSE

ŧ____

| Inside the 20 | 10 | 10 |
|---------------------|-----|----|
| Scores | 10 | 9 |
| Touchdowns | 7 | 6 |
| Field Goals | 3 | 3 |
| Total Points in 20 | 56 | 50 |
| Fumbles | 0 | 0 |
| Interceptions | 0 | 0 |
| Missed Field Goals | 0 | 0 |
| Lost on Downs | 0 | 1 |
| End of Half/Game | 0 | 0 |
| TDs Outside | 4 | 1 |
| Red Zone Percentage | 100 | 25 |

GOAL TO GO SITUATIONS

| DATE | OPPONENT | OFFENSE | DEFENSE |
|-------|---------------------|--|--|
| 09/10 | Houston | TD - Pass TD - Pass TD - Pass Field Goal - 19 yards | TD - Run |
| 09/20 | at L.A. Chargers | NONE | TD - Run TD - Pass Field Goal - 23 yards |
| 09/28 | at Baltimore | TD - Run TD - Pass TD - Pass | TD - Pass |
| 10/04 | New England | | |
| 10/11 | Las Vegas | | |
| 10/15 | at Buffalo | | |
| 10/25 | at Denver | | |
| 11/01 | N.Y. Jets | | |
| 11/08 | Carolina | | |
| 11/22 | at Las Vegas | | |
| 11/29 | at Tampa Bay | | |
| 12/06 | Denver | | |
| 12/13 | at Miami | | |
| 12/20 | at New Orleans | | |
| 12/27 | Atlanta | | |
| 01/03 | L.A. Chargers | | |

OFFENSE DEFENSE

¢____

| Cool To Co Cituations | - | |
|-----------------------|-----|-----|
| Goal-To-Go Situations | / | 5 |
| Scores | 7 | 5 |
| Touchdowns | 6 | 4 |
| Field Goals | 1 | 1 |
| Total Points | 44 | 31 |
| Fumbles | 0 | 0 |
| Interceptions | 0 | 0 |
| Missed Field Goals | 0 | 0 |
| Lost on Downs | 0 | 0 |
| End of Half/Game | 0 | 0 |
| Goal to Go Percentage | 100 | 100 |

BIG RUN PLAYS (10+ YARDS)

| ATE | OPPONENT | QTR | CHIEFS PLAYER | YDS. | DOWN | RESULT | QTR | OPP. PLAYER | YDS. | DOWN | RESULT |
|-------|--------------|-----|-----------------------|------|-------------|------------|-----|----------------|------|-------------|------------|
| 9/10 | Houston | 1 | Clyde Edwards-Helaire | 18 | 1-10-HOU 39 | Touchdown | 1 | David Johnson | 19T | 2-1-KC 19 | Touchdowr |
| | | 3 | Clyde Edwards-Helaire | 11 | 2-3-KC 32 | Touchdown | 4 | David Johnson | 17 | 2-10-HOU 47 | Touchdowr |
| | | 3 | Clyde Edwards-Helaire | 27T | 2-3-HOU 27 | Touchdown | 4 | Deshaun Watson | 13 | 1-10-HOU 35 | Touchdowr |
| | | 4 | Clyde Edwards-Helaire | 14 | 2-6-HOU 16 | Field Goal | | | | | |
| 9/20 | at L.A. | 1 | Clyde Edwards-Helaire | 17 | 1-10-KC 25 | Punt | 2 | Austin Ekeler | 13 | 1-10-LAC 29 | Touchdowr |
| | Chargers | 2 | Darwin Thompson | 14 | 1-10-KC 39 | Touchdown | 4 | Justin Herbert | 11 | 2-9-KC 15 | Field Goal |
| | | 2 | Patrick Mahomes | 15 | 3-7-LAC 44 | Touchdown | | | | | |
| | | 2 | Patrick Mahomes | 10 | 3-5-LAC 24 | Touchdown | | | | | |
| | | 4 | Patrick Mahomes | 21 | 3-20-LAC 45 | Field Goal | | | | | |
|)9/28 | at Baltimore | 1 | Tyreek Hill | 22 | 1-10-KC 25 | Touchdown | 1 | Lamar Jackson | 30 | 3-2-BAL 33 | Field Goal |
| | | 2 | Clyde Edwards-Helaire | 16 | 2-6-KC 39 | Touchdown | 1 | Mark Ingram II | 11 | 1-10-KC 26 | Field Goal |
| | | 3 | Darwin Thompson | 10 | 2-3-BAL 31 | Fumble | 3 | Lamar Jackson | 18 | 2-10-BAL 32 | Field Goal |
| | | 4 | Patrick Mahomes | 12 | 3-10-BAL 39 | Touchdown | 3 | Lamar Jackson | 11 | 1-10-KC 38 | Field Goal |
| | | | | | | | 3 | Gus Edwards | 24 | 2-5-KC 32 | Touchdowr |
| 0/04 | New | | | | | | | | | | |
| | England | | | | | | | | | | |
| LO/11 | Las Vegas | | | | | | | | | | |
| LO/15 | at Buffalo | | | | | | | | | | |
| 10/25 | at Denver | | | | | | | | | | |
| L1/01 | N.Y. Jets | | | | | | | | | | |
| L1/08 | Carolina | | | | | | | | | | |
| 11/22 | at Las | | | | | | | | | | |
| | Vegas | | | | | | | | | | |
| 11/29 | at Tampa | | | | | | | | | | |
| | Bay | | | | | | | | | | |
| L2/06 | Denver | | | | | | | - | | | |
| L2/13 | at Miami | | | | | | | - | | | |
| 2/20 | at New | | | | | | | | | | |
| | Orleans | | | | | | | | | | |
| 2/27 | Atlanta | | | | | | | | | | |
| 01/03 | L.A. | | | | | | | | | | |
| | Chargers | | | | | | | | | | |

Ĕ_____

BIG PASS PLAYS (20+ YARDS)

| DATE | OPPONENT | QTR | CHIEFS PLAYER | YDS. | DOWN | RESULT | QTR | OPP. PLAYER | YDS. | DOWN | RESULT |
|--------|---------------------|------------------|--|--------------------------------------|--|--|------------------|--|----------------------------|---|--|
| 09/10 | Houston | | NONE | | | | 2 4 4 | Deshaun Watson -> Jordan Akins Deshaun Watson -> Will Fuller V Deshaun Watson -> Will Fuller V | 20 20 31 | 2-10-HOU 47 1-10-HOU 16 1-10-HOU 48 | Missed FG Interception Touchdown |
| 09/20 | at L.A. Chargers | 3 4 4 | Patrick Mahomes -> Travis Kelce Patrick Mahomes -> Mecole Hardman Patrick Mahomes -> Tyreek Hill | 20 22 54T | 2-9-KC 26 1-10-KC 22 2-8-KC 46 | Punt Touchdown Touchdown | 1 2 3 3 | Justin Herbert -> Joshua Kelley Justin Herbert -> Austin Ekeler Justin Herbert -> Keenan Allen Justin Herbert -> Keenan Allen Justin Herbert -> Hunter Henry | 35 22 28 25 22 | 2-10-LAC 39 1-10-KC 48 3-2-KC 47 3-10-LAC 49 2-9-LAC 31 | Touchdown Touchdown End Half Field Goal Interception |
| 09/28 | at Baltimore | 1 2 2 3 | Patrick Mahomes -> Tyreek Hill Patrick Mahomes -> Travis Kelce Patrick Mahomes -> Tyreek Hill Patrick Mahomes -> Mecole Hardman Patrick Mahomes -> Clyde Edwards-Helaire | 33 29 20T 49T 24 | 1-10-BAL 36 1-10-KC 27 2-9-BAL 20 3-14-BAL 49 1-10-KC 20 | Touchdown Touchdown Touchdown Touchdown Fumble | | NONE | | | |
| 10/04 | New England | | | | | | | | | | |
| 10/11 | Las Vegas | | | | | | | | | | |
| 10/15 | at Buffalo | | | | | | | | | | |
| 10/25 | at Denver | | | | | | | | | | |
| 11/01 | N.Y. Jets | | | | | | | | | | |
| 11/08 | Carolina | | | | | | | | | | |
| 11/22 | at Las Vegas | | | | | | | | | | |
| 11/29 | at Tampa Bay | | | | | | | | | | |
| 12/06 | Denver | | | | | | | | | | |
| 12/13 | at Miami | | | | | | | | | | |
| 12/20 | at New Orleans | | | | | | | | | | |
| 12/27 | Atlanta | | | | | | | | | | |
| 01/03 | L.A. Chargers | | | | | | | | | | |
| TOTALS | | 8. | 251 (31.4), 3 TDS | | | | 8. | 203 (25.4), 0 TDS | | | |

E____

ADVANCES CHART

2020 REGULAR SEASON CHIEFS ADVANCESRUSHESCOMPLETIONSADVANCES342458 OPPONENT **DATE** 09/10 OUTCOME W 34-20 Houston W 23-20 OT 27 31 09/20 at L.A. Chargers 22 49 W 34-20 09/28 at Baltimore 31 62 10/04 New England ---------Las Vegas --10/11 -----10/15 at Buffalo ------------10/25 at Denver --11/01 N.Y. Jets ------------11/08 ---Carolina 11/22 at Las Vegas ---------------11/29 at Tampa Bay ------12/06 Denver ---------------12/13 at Miami -----12/20 at New Orleans ---------------12/27 ---Atlanta 01/03 L.A. Chargers --------87 82 169 TOTALS

5

2020 REGULAR SEASON OPPONENT ADVANCES

| DATE | OPPONENT | RUSHES | COMPLETIONS | ADVANCES | OUTCOME |
|--------|------------------|--------|-------------|----------|------------|
| 09/10 | Houston | 22 | 20 | 42 | W 34-20 |
| 09/20 | at L.A. Chargers | 44 | 22 | 66 | W 23-20 OT |
| 09/28 | at Baltimore | 21 | 15 | 36 | W 34-20 |
| 10/04 | New England | | | | |
| 10/11 | Las Vegas | | | | |
| 10/15 | at Buffalo | | | | |
| 10/25 | at Denver | | | | |
| 11/01 | N.Y. Jets | | | | |
| 11/08 | Carolina | | | | |
| 11/22 | at Las Vegas | | | | |
| 11/29 | at Tampa Bay | | | | |
| 12/06 | Denver | | | | |
| 12/13 | at Miami | | | | |
| 12/20 | at New Orleans | | | | |
| 12/27 | Atlanta | | | | |
| 01/03 | L.A. Chargers | | | | |
| TOTALS | | 87 | 57 | 144 | |

| CHIEFS RECORD WHEN: | |
|--------------------------------|-------|
| Having 45 or more advances | 3 - 0 |
| Having 50 or more advances | 2 - 0 |
| Having less than 45 advances | 0 - 0 |
| Having less than 50 advances | 1 - 0 |
| Allowing 45 or more advances | 1 - 0 |
| Allowing 50 or more advances | 1 - 0 |
| Allowing less than 45 advances | 2 - 0 |
| Allowing less than 50 advances | 2 - 0 |

NOTE: Advances equal to all rushing attempts plus completions.

SCORING DRIVES

| | CHIE | FS 20 | 20 R | EGUL | AR SE | ASON | SCORING DRIVES | | |
|------------------------------------|-------------------------|-----------------|----------|----------|--------------------|-------------|--|----------|----------|
| DATE OPPONENT | ACQUIRED | DRIVE | | | | FIRST | SCORING PLAY | кс | ОРР |
| 09/10 Houston | Kickoff Punt | KC 25 KC 9 | 11 16 | 75 91 | Q1 5:41 Q2 9:04 | 6 7 | Q2: T. Kelce: 6-yard pass from P. Mahomes S. Watkins: 2-yard pass from P. Mahomes | 7 14 | 7 7 |
| | Missed FG | KC 41 | 4 | 48 | Q2 0:25 | 4 | H. Butker: 29-yard FG | 17 | 7 |
| | Kickoff Interception | KC 25 HOU 17 | 7 6 | 75 17 | Q3 4:07 Q4 2:50 | 4 2 | C. Edwards-Helaire: 27-yard run T. Hill: 3-yard pass from P. Mahomes | 24 31 | 7 7 |
| | Kickoff | HOU 20 | 6 | 19 | Q4 2:08 | 1 | H. Butker: 19-yard FG | 34 | |
| 09/20 at L.A. Chargers | Punt Kickoff | KC 27 KC 25 | 10 9 | 73 35 | Q2 4:36 Q3 4:56 | 5 | T. Kelce: 10-yard pass from P. Mahomes H. Butker: 58-yard FG | 6 9 | 7 17 |
| | Interception | | 6 | 95 | Q3 2:31 | 3 3 5 | Q4: T. Hill: 54-yard pass from P. Mahomes | 17 | 17 |
| | Kickoff | KC 25 | 12 | 63 | Q4 2:27 | | H. Butker: 30-yard FG | 20 | |
| 00/20 1. 5. 11 | Punt | KC 21 | 13 6 | 39 | OT 5:52 | 3 | H. Butker: 58-yard FG | 23 6 | 20 3 |
| 09/28 at Baltimore | Kickoff Punt | KC 25 KC 32 | 0 13 | 75 68 | Q1 2:37 Q1 6:20 | 5 5 | P. Mahomes: 3-yard run Q2: A. Sherman: 5-yard pass from P. Mahome | - | 3 |
| | Punt | KC 27 | 6 | 73 | Q2 3:26 | 3 | T. Hill: 20-yard pass from P. Mahomes | 20 | |
| | Punt Kickoff | KC 16 KC 25 | 7 13 | 84 75 | Q2 2:51 | 3 6 | M. Hardman: 49-yard pass from P. Mahomes E. Fisher: 2-yard pass from P. Mahomes | 27 34 | 10 20 |
| 10/04 New England | | KC 25 | | | Q4 6:41 | | E. FISHEL: 2-yard pass from P. Manomes | | 20 |
| 10/11 Las Vegas | | | | | | | | | |
| 10/15 at Buffalo | | | | | | | | | |
| 10/25 at Denver | | | | | | | | | |
| 11/01 N.Y. Jets | | | | | | | | | |
| 11/08 Carolina | | | | | | | | | |
| 11/22 at Las Vegas | | | | | | | | | |
| 11/29 at Tampa Bay 12/06 Denver | | | | | | | | | |
| 12/13 at Miami | | | | | | | | | |
| 12/20 at New Orleans | | | | | | | | | |
| 12/27 Atlanta | | | | | | | | | |
| 01/03 L.A. Chargers | | | | | | | | | |
| AVG | | | 9.1 | 62.8 | 4:09.50 | 4.1 | | | |
| TOTALS | | | 145 | 1,005 | 66:32 | 65 | | | |

¢_____

OPPONENTS SCORING DRIVES

| | CHIEFS OPPONENTS 2020 REGULAR SEASON SCORING DRIVES | | | | | | | | | |
|-------|---|--------------------|------------------|----------|----------|--------------------|--------|---|--------|----------|
| | | | DRIVE | | | | FIRST | | | |
| DATE | OPPONENT | ACQUIRED | START P | | | QTIME | DOWNS | SCORING PLAY | | OPP |
| 09/10 | Houston | Punt | HOU 20 | 9 | 80 | Q1 5:12 | 4 | D. Johnson: 19-yard run | 0 | 7 |
| | | Kickoff | HOU 25 | 10 | 75 | Q4 4:10 | 5 | J. Akins: 19-yard pass from D. Watson | 31 | 13 |
| | | Punt | HOU 35 | 7 | 65 | Q4 2:51 | 4 | D. Watson: 1-yard run | 31 | 20 |
| 09/20 | at L.A. Chargers | | LAC 21 | 8 | 79 | Q1 3:37 | 4 | J. Herbert: 4-yard run | 0 | 7 |
| | | Kickoff | LAC 29 | 11 12 | 71 57 | Q2 6:21 | 5 3 | J. Guyton: 14-yard pass from J. Herbert | 6 6 | 14 17 |
| | | Punt Kickoff | LAC 20 LAC 13 | 17 | 82 | Q3 4:50 | | M. Badgley: 41-yard FG | 17 | 20 |
| 00/20 | at Dalting and | | | 11 | 67 | Q4 10:21 | 3 | M. Badgley: 23-yard FG | 0 | 3 |
| 09/28 | at Baltimore | Kickoff Kickoff | BAL 25 0 | 0 | 0 | Q1 5:40 Q2 0:12 | 0 | J. Tucker: 26-yard FG D. Duvernay: 93-yard run | 13 | 10 |
| | | Fumble | BAL 21 | 12 | 55 | Q3 6:43 | 4 | J. Tucker: 42-yard FG | 27 | 13 |
| | | Downs | KC 49 | 6 | 49 | Q3 3:02 | 3 | Q4: N. Boyle: 5-yard pass from L. Jacksor | | 20 |
| 10/04 | New England | | | | | | | | | |
| 10/11 | Las Vegas | | | | | | | | | |
| 10/15 | at Buffalo | | | | | | | | | |
| 10/25 | at Denver | | | | | | | | | |
| 11/01 | N.Y. Jets | | | | | | | | | |
| 11/08 | Carolina | | | | | | | | | |
| 11/22 | at Las Vegas | | | | | | | | | |
| | ae rampa baj | | | | | | | | | |
| | Denver | | | | | | | | | |
| | achinann | | | | | | | | | |
| | at New Orleans | | | | | | | | | |
| | relatica | | | | | | | | | |
| 01/03 | Ell'a chargers | | | | | | | | | |
| | AVG | | | 9.4 | 61.8 | 4:49 | 3.7 | | | |
| | TOTALS | | | 103 | 680 | 52:59 | 41 | | | |

| | | | |) Regular Season September 29, 2020) | | | | |
|-----|------------------------|-------------------|---------------|--|---|--|--|--|
| | | | | PASSING | | | | |
| | | | 40+ | PASS ATTEMPTS | | | | |
| KC | 9/28/2020 | @ Baltimore | 42 att. | Patrick Mahomes | | | | |
| | | vs. L.A. Chargers | 46 att. | Philip Rivers | | | | |
| | | . | | PASS ATTEMPTS | | | | |
| | | @ Tennessee | 50 att. | Patrick Mahomes | | | | |
| Орр | 11/18/2019 | @ L.A. Chargers | 52 att. | Philip Rivers | | | | |
| | 1 | | | YARDS PASSING | | | | |
| | 11/5/2000 | | | Elvis Grbac | | | | |
| Opp | 12/6/1990 | @ Houston Oilers | | Warren Moon YARDS PASSING | | | | |
| KC | 11/10/2010 | @ Tennessee | 400 446 yards | Patrick Mahomes | | | | |
| | | @ L.A. Rams | 413 yards | Jared Goff | | | | |
| opp | 11/13/2010 | | | YARDS PASSING | | | | |
| KC | 9/28/2020 | @ Baltimore | 385 yards | Patrick Mahomes | | | | |
| | | @ L.A. Chargers | 311 yards | Justin Herbert | | | | |
| | 1 | | | OUCHDOWN PASSES | | | | |
| KC | | | | ever Has Happened * | | | | |
| Орр | | | | ever Has Happened * | | | | |
| | a | 1 - • • - | | UCHDOWN PASSES | | | | |
| KC | 11/19/2018 | @ L.A. Rams | 6 tds | Patrick Mahomes: | | | | |
| 0 | | | * N | (25, 21, 8, 4, 73, 10) ever Has Happened * | | | | |
| Орр | | | | OUCHDOWN PASSES | | | | |
| KC | 11/10/2018 | @ L.A. Rams | 6 tds | Patrick Mahomes: | | | | |
| ĸĊ | 11/19/2010 | | 0 103 | (25, 21, 8, 4, 73, 10) | | | | |
| Opp | 10/8/2017 | @ Houston | 5 tds | Deshaun Watson: | | | | |
| | | - | | (6, 9, 48, 34, 1) | | | | |
| | | | | OUCHDOWN PASSES | | | | |
| KC | 9/28/2020 | @ Baltimore | 4 tds | Patrick Mahomes: | | | | |
| 0 | 11/10/2010 | | 4 + | (5, 20, 49, 2) | | | | |
| Opp | 11/19/2018 | @ L.A. Rams | 4 tds | Jared Goff: (7, 4, 7, 40) | | | | |
| | THREE TOUCHDOWN PASSES | | | | | | | |
| KC | 9/28/2020 | @ Baltimore | 4 tds | Patrick Mahomes: | | | | |
| | | C C | | (5, 20, 49, 2) | | | | |
| Орр | 11/3/2019 | vs. Minnesota | 3 tds | Kirk Cousins: | | | | |
| | | | | (4, 16, 3) | | | | |
| | | | | ERCEPTIONS THROWN | | | | |
| | 12/13/2009 | | 4 ints | Matt Cassel | | | | |
| Opp | 11/18/2019 | @ L.A. Chargers | 4 ints | Philip Rivers ERCEPTIONS THROWN | | | | |
| ĸĊ | 11/19/2018 | @ L.A. Rams | 3 ints | Patrick Mahomes | | | | |
| | | @ L.A. Chargers | 4 ints | Philip Rivers | | | | |
| 200 | , _0, 2013 | | | ERCEPTIONS THROWN | L | | | |
| KC | 11/19/2018 | @ L.A. Rams | 3 ints | Patrick Mahomes | | | | |
| | | vs. L.A. Chargers | | Philip Rivers | | | | |
| | · | | | RUSHING | | | | |
| | | | | YARDS RUSHING | | | | |
| KC | | | | ever Has Happened * | | | | |
| Орр | | | | ever Has Happened * | | | | |
| | 10/00/00/- | | | YARDS RUSHING | | | | |
| | | vs. Indianapolis | 226 yards | Jamaal Charles | | | | |
| Upp | 12/20/2009 | vs. Cleveland | 286 yards | Jerome Harrison YARDS RUSHING | L | | | |
| ĸc | 9/10/2020 | vs. Houston | 138 yards | Clyde Edwards-Helaire | | | | |
| | | vs. Oakland | 104 yards | Josh Jacobs | | | | |
| 200 | , -, 2013 | | | JCHDOWNS RUSHING | | | | |
| KC | | | | ever Has Happened * | | | | |
| | 12/7/2003 | @ Denver | 5 tds | Clinton Portis: | | | | |
| | | | | (11, 1, 59, 28, 53) | | | | |
| | | | FOUR TO | UCHDOWNS RUSHING | | | | |

£____



| | | 100. | | | | | | | | |
|----------|---------------------------------|------------------------------------|--|--|--|--|--|--|--|--|
| VC | 9/7/2017 | | | -YARD PASSER, 100-YARD RECEN Kareem Hunt | VER | | | | | |
| KC | 9/7/2017 | @ New England | 148 yards 368 yards 133 yards | Alex Smith Tyreek Hill | | | | | | |
| qqO | 12/1/2013 | vs. Denver | 117 yards | Montee Ball | | | | | | |
| - 1- 1- | | | 403 yards 174 yards | Peyton Manning Eric Decker | | | | | | |
| | | • | , | DEFENSE | | | | | | |
| | | | NTERCEPTED PASS | RETURNED FOR A TOUCHDOWN | | | | | | |
| KC | 12/1/2019 | vs. Oakland | 46 yards | Juan Thornhill | (3:52) (Shotgun) 4-D.Carr pass short right intended for 16-T.Williams INTERCEPTED by 22-J.Thornhill at OAK 46. 22-J.Thornhill for 46 yards, TOUCHDOWN. | | | | | |
| Орр | 11/19/2018 | @ L.A. Rams | 25 yards | Samson Ebukam | (2:24) (Shotgun) 15-P.Mahomes pass short right intended for 84-D.Harris INTERCEPTED by 50-S.Ebukam at KC 25. 50-S.Ebukam for 25 yards, TOUCHDOWN. | | | | | |
| | FUMBLE RETURNED FOR A TOUCHDOWN | | | | | | | | | |
| KC | 10/17/2019 | @ Denver | | Reggie Ragland | (7:17) 5-J.Flacco sacked at DEN 17 for -9 yards (53-A.Hitchens). FUMBLES (53- | | | | | |
| | | | , , | | A.Hitchens) [53-A.Hitchens], RECOVERED by KC-59-R.Ragland at DEN 5. 59- R.Ragland for 5 yards, TOUCHDOWN. | | | | | |
| Орр | 11/10/2019 | @ Tennessee | 53 yards | Rashaan Evans | (6:28) (Shotgun) 26-Dam.Williams up the middle to TEN 45 for -1 yards (51- D.Long). FUMBLES (51-D.Long), RECOVERED by TEN-54-R.Evans at TEN 47. 54-R.Evans for 53 yards, | | | | | |
| | | | S/ | AFETY SCORED | TOUCHDOWN. | | | | | |
| КС | 11/27/2016 | @ Denver | | are if SCORED ian sacked at DEN 0 for -8 yards (50-J.Houston). F ing at DEN -5. 73-R.Okung tackled in End Zone, S | FUMBLES (50-J.Houston) [50-I.Houston]. | | | | | |
| | | - | recovered by DEN-73-R.Oku | ing at DEN -5. 73-R.Okung tackled in End Zone, S iddle tackled in End Zone for -1 yards, SAFETY (2 | SAFETY. | | | | | |
| | | @ Pittsburgh | | SHUTOUT | Э-А.bums, 42-м.bumett). | | | | | |
| | 10/23/2011 | | Kansas City 28, Las Vegas 0 | | | | | | | |
| Орр | 12/16/2012 | @ Oakland | Las Vegas 15, Kansas City 0 | | | | | | | |
| | | | | DRE INTERCEPTION GAME | | | | | | |
| | 9/29/1985 | vs. Seattle | 4 int | Derron Cherry | | | | | | |
| Opp | 10/7/2001 | @ Denver | | Deltha O'Neal | | | | | | |
| 140 | 11/07/0005 | | | NTERCEPTION GAME | | | | | | |
| | | vs. New England | | Greg Wesley | | | | | | |
| Opp | 10/7/2001 | @ Denver | | Deltha O'Neal | | | | | | |
| KC | 12/16/2017 | La LA Chargers | 1 | ITERCEPTION GAME | 1 | | | | | |
| | 9/7/2014 | vs. L.A. Chargers vs. Tennessee | | Marcus Peters Jason McCourty | | | | | | |
| Opp | 9/1/2014 | vs. rennessee | | UR SACK GAME | | | | | | |
| KC | 12/28/2014 | vs. San Diego | - | Justin Houston | | | | | | |
| | | vs. Cleveland | 4.0 sk | Andra Davis | | | | | | |
| Opp | 11/3/2003 | | | REE SACK GAME | | | | | | |
| ĸĊ | 10/28/2018 | vs Denver | | Dee Ford | | | | | | |
| | 9/24/2017 | @ L.A. Chargers | | Melvin Ingram III | | | | | | |
| opp | 5/2 1/201/ | e Line chargers | | VO SACK GAME | | | | | | |
| кс | 9/28/2020 | @ Baltimore | 1 | Chris Jones | | | | | | |
| | 12/15/2019 | • | | Shelby Harris | | | | | | |
| | | 1 | | ECIAL TEAMS | | | | | | |
| | | | | RNED FOR A TOUCHDOWN | | | | | | |
| KC | 12/29/2019 | vs. L.A. Chargers | 104 yards | Mecole Hardman | 1-T.Long kicks 69 yards from LAC 35 to KC -4. 17-M.Hardman for 104 yards, TOUCHDOWN. | | | | | |
| Орр | 9/28/2020 | @ Baltimore | 93 yards | Devin Duvernay | 7-H.Butker kicks 58 yards from KC 35 to BLT 7. 13-D.Duvernay for 93 yards, TOUCHDOWN. | | | | | |
| | | | 1 | NED FOR A TOUCHDOWN | | | | | | |
| | 9/9/2018 | @ L.A. Chargers | 91 yards | Tyreek Hill | (13:24) 8-D.Kaser punts 57 yards to KC 9, Center-47-M.Windt. 10-T.Hill for 91 yards, TOUCHDOWN. | | | | | |
| Орр | 12/9/2012 | @ Cleveland | 93 yards | Travis Benjamin | (15:00) (Punt formation) 2-D.Colquitt punts 41 yards to CLV 7, Center-43- T.Gafford. 80-T.Benjamin for 93 yards, TOUCHDOWN. Longest Punt Return in Cleveland Franchise History | | | | | |
| | | BI | 1 | L RETURNED FOR A TOUCHDOWN | | | | | | |
| - | 12/6/1987 | @ Cincinnati | | Kevin Ross | | | | | | |
| Орр | 11/28/2010 | @ Seattle | (5:08) 6-R.Succop 43 yard fi bounds at SEA 47. Penalty c R.Succop 43 yard field goal D.Colquitt at SEA 38. 2-D.Co of scrim | ield goal is BLOCKED (93-C.Terrill), Center-43-T.C on KC-6-R.Succop, Illegal Touch Kick, declined. Pl is BLOCKED (93-C.Terrill), Center-43-T.Gafford, F olquitt to SEA 38 for no gain (31-K.Chancellor). Cl | afford, Holder-2-D.Colquitt, ball out of ay Challenged by KC and REVERSED. 6- iolder-2-D.Colquitt, recovered by KC-2- hallenge was whether FG att. passed line | | | | | |
| | | | | ETURNED FOR A TOUCHDOWN | | | | | | |
| KC | 9/13/2009 | @ Baltimore | I.McGraw at BLT 0. TOUCHD | 5.Koch punt is BLOCKED by 47-J.McGraw, Center- OOWN. | | | | | | |
| Opp | 11/28/2010 | @ Seattle | (:39) 2-D.Colquitt punt is BL | OCKED by 39-K.Cox. Center-43-T.Gafford. RECO | VERED by SEA-29-E.Thomas at KC 10. 29- | | | | | |
| <u> </u> | _ | 1 | E.Thomas for 10 yards, TOU | AL OF 50 YARDS OR LONGER | | | | | | |
| L | | | MADE HELD GU | AL OF SV TANDS ON LONGER | | | | | | |

| KC | 0/20/2020 | | EQ yeards | Useriase Dutling | (3:17) 7-H.Butker 58 yard field goal is |
|-----|-------------------------|------------------------------------|--|--|--|
| | | @ L.A. Chargers | 58 yards | Harrison Butker | GOOD, Center-41-J.Winchester, Holder-5- T.Townsend. |
| Орр | 9/29/2019 | @ Detroit | 53 yards | Matt Prater | (6:24) 5-M.Prater 53 yard field goal is GOOD, Center-48-D.Muhlbach, Holder-6-S.Martin. |
| | | | BLOC | KED FIELD GOAL | · |
| KC | 11/10/2019 | @ Tennessee | 52 yards | Harrison Butker | (:03) (Field Goal formation) 7-H.Butker 52 yard field goal is BLOCKED (46-J.Kalu), Center-41-J.Winchester, Holder-2- D.Colquitt, RECOVERED by TEN-36-L.Sims at KC 47. 36-L.Sims to KC 33 for 14 yards (42-A.Sherman). |
| Орр | 12/8/2019 | @ New England | 41 yards | Nick Folk | (2:06) 2-N.Folk 41 yard field goal is BLOCKED (92-T.Kpassagnon), Center-49- J.Cardona, Holder-7-J.Bailey, RECOVERED by KC-35-C.Ward at KC 35. 35-C.Ward to |
| | | | R | LOCKED PUNT | KC 42 for 7 yards (58-J.Collins). |
| KC | 12/8/2019 | @ New England | | BLOCKED by 43-N.Ebner, Center-41-J.Winchester | , ball out of bounds at KC 19. |
| Орр | 11/4/2018 | @ Cleveland | (8:10) (Punt formation) 4-B. CLV 21. | Colquitt punt is BLOCKED by 26-Dam. Williams, | Center-47-C.Hughlett, ball out of bounds at |
| | | | | FTER TOUCHDOWN ATTEMPT | |
| | 9/28/2020 | @ Baltimore | | o Good, Wide Left, Center-41-J.Winchester, Holder o Good, Wide Left, Center-48-B.Brinkley, Holder | |
| Орр | 11/10/2019 | @ Tennessee | | JCHDOWN ATTEMPT BLOCKED | -o-d.kem. |
| KC | 12/1/2019 | vs. Oakland | 8-D.Carlson extra point is B ATTEMPT. 35-C.Ward recover | locked (92-T.Kpassagnon), Center-47-T.Sieg, Ho ered the blocked kick. ATTEMPT SUCCEEDS. | |
| Орр | 9/20/2020 | @ L.A. Chargers | | ocked (99-J.Tillery), Center-41-J.Winchester, Holo | der-5-T.Townsend. |
| VC | 10/15/2017 | ve Ditteburgh | | SSFUL ONSIDE KICK from KC 20 to PIT 32. RECOVERED by KC-80-J.Cl | nesson |
| | | vs. Pittsburgh vs. lacksonville | | | |
| Shh | 10/1/2010 | | | rards from JAX 35 to JAX 48. RECOVERED by JAX. was Upheld. The ruling on the field stands. (Tin FIELD GOALS | neout #2.) |
| KC | 12/24/2017 | vs. Miami | 5 fg | Harrison Butker: | |
| | | | - | (31, 32, 21, 29, 49) | |
| Орр | 10/14/2018 | @ New England | 5 fg | Stephen Gostkowski: (48, 24, 39, 50, 28) | |
| | | | FOL | JR FIELD GOALS | · |
| KC | 11/10/2019 | @ Tennessee | 4 fg | Harrison Butker: (30, 41, 43, 39) | |
| Орр | 10/6/2019 | vs. Indianapolis | 4 fg | Adam Vinatieri: (32, 32, 31, 29) | |
| | | | THR | EE FIELD GOALS | 1 |
| KC | 9/20/2020 | @ L.A. Chargers | 3 fg | Harrison Butker: (58, 30, 58) | |
| Орр | 11/18/2019 | @ L.A. Chargers | 3 fg | Michael Badgley: (27, 26, 49) | |
| | | | TEAM/I | MISCELLANEOUS | |
| | | | | L YARDS OF OFFENSE | |
| | | @ Baltimore | Kansas City 517, Baltimore New England 500, Kansas C | | |
| Орр | 10/14/2018 | @ New England | | L YARDS OF OFFENSE | |
| KC | 9/28/2020 | @ Baltimore | Kansas City 517, Baltimore | | |
| | | @ L.A. Chargers | L.A. Chargers 479, Kansas (| City 414 | |
| | | | | NSE, DEFENSE AND SPECIAL TEA | MS |
| KC | 12/4/2016 | @ Atlanta | - | e left end for 3 yards, TOUCHDOWN. rt left to S.Ware for 3 yards, TOUCHDOWN. | |
| | | | | n pass short right intended for T.Gabriel INTERC | EPTED by E.Berry at ATL 37. E.Berry for 37 |
| | | | OFF: (13:02) (Punt formatio | n) A.Wilson right guard for 55 yards, TOUCHDO | WN. |
| 000 | | | | POINT CONVERSION ATTEMPT. M.Ryan pass to A EMPT. E.Berry intercepted the try attempt. ATTI | A.Hooper is incomplete. ATTEMPT FAILS. EMPT SUCCEEDS. |
| Орр | | | | ever Has Happened * O-POINT CONVERSION | |
| KC | 9/20/2020 | @ L.A. Chargers | | T CONVERSION ATTEMPT. 15-P.Mahomes pass to | o 17-M.Hardman is complete. ATTEMPT |
| | | @ L.A. Chargers | | T CONVERSION ATTEMPT. 17-P.Rivers pass to 86 | 5-H.Henry is complete. ATTEMPT |
| | 10/15/201- | | | O-POINT CONVERSION | A Shorman is incomplete ATTEMPT FAUS |
| | 12/15/2019 9/10/2020 | vs. Denver vs. Houston | | CONVERSION ATTEMPT. 2-D.Colquitt pass to 4 T CONVERSION ATTEMPT. 4-D.Watson pass to 1 | |
| | | | | 50 POINTS | |
| | | @ L.A. Rams | L.A. Rams 54, Kansas City 5 L.A. Rams 54, Kansas City 5 | | |
| opp | 11/19/2018 | @ L.A. Rams | Lan. Ruins 34, Railsas City 3 | 40 POINTS | |
| KC | 12/1/2019 | vs. Oakland | Kansas City 40, Las Vegas 9 | | |
| | | | | | |

£_____

| OVERTIME WIN | | | | | | | |
|---------------|--|--|--|--|--|--|--|
| | | | | | | | |
| | | | | | | | |
| OVERTIME LOSS | | | | | | | |
| | | | | | | | |
| | | | | | | | |
| OVERTIME TIE | | | | | | | |
| | | | | | | | |
| | | | | | | | |
| | | | | | | | |

£_____