



NEW ENGLAND PATRIOTS GAME RELEASE





NEW ENGLAND PATRIOTS AT MIAMI DOLPHINS REGULAR SEASON WEEK 8





TABLE OF CONTENTS

NEW ENGLAND PATRIOTS

TEAM INFORMATION

Season Summary	3
Broadcast Information	3
2023 Schedule Results	3
2023 AFC East Standings	3
2023 Season Statistics	4
2023 Participation and Game-by-Game Starters	6
Rosters & Depth Chart	8
Matchup Notes	15
Projected Contributors	19
What to Look For This Week	
Last Week's Game	22

INDIVIDUAL AND TEAM NOTES

Robert Kraft	
Patriots Team Notes	
Home Dominance	37
Inside the Numbers	38
Bill Belichick	39
Patriots Offensive Notes	43
Patriots Defensive Notes	47
Special Teams Notes	52
Patriots Reference Notes	58
Patriots Football Network	60



NEW ENGLAND PATRIOTS



MEDIA SCHEDULE

ALL TIMES ARE APPROXIMATE

WEDNESDAY, OCTOBER 25

9:15	Bill Belichick press conference
11:30-12:15	2-3 players before practice
1:05	Media access at practice
TBD	Open locker room

THURSDAY, OCTOBER 26

	2-3 player before practice
1:05	Media access at practice
TBD	Open locker room

FRIDAY, OCTOBER 27

10:45	Bill Belichick press conference
11:35	Media access at practice
1:15	Patriots player availability

SATURDAY, OCTOBER 28

12 p.m. - Hall of Fame Induction Ceremony

SUNDAY, OCTOBER 29 Patriots at Dolphins - 1:00 p.m. ET

2023 PATRIOTS SCHEDULE

REGULAR SEASON (2-5)

RECOLAR SEASO	14 (£-	5,		
Sun., Sept. 10		Philadelphia	20-25	L
Sun, Sept. 17		Miami	17-24	L
Sun., Sept. 24	at	N.Y. Jets	15-10	w
Sun., Oct. 1	at	Dallas	3-38	L
Sun., Oct. 8		New Orleans	0-34	L
Sun., Oct. 15	at	Las Vegas	17-21	L
Sun., Oct. 22		Buffalo	29-25	w
Sun., Oct. 29	at	Miami	1:00 p.m.	CBS
Sun. Nov. 5		Washington	1:00 p.m.	FOX
#Sun. Nov. 12		Indianapolis	9:30 a.m.	NFLN/
				CBS
Sun., Nov. 19		BYE WEEK		
Sun., Nov. 26	at	N.Y. Giants	1:00 p.m.	FOX
Sun., Dec. 3		L.A. Chargers	1:00 p.m.	CBS
Thurs., Dec. 7	at	Pittsburgh	8:15 p.m.	Prime
Mar. Day 10		Kanada Cita	0.45	Video
Mon., Dec. 18		Kansas City	8:15 p.m.	ESPN
Sun., Dec. 24	at	Denver	8:15 p.m.	NFLN
Sun. Dec. 31	at	Buffalo	1:00 p.m.	CBS
TBD		N.Y. Jets	TBD	TBD

*Kickoff times for all Sunday games after Week 5 are subject to flex scheduling #Frankfurt, Germany

2023 AFC EAST STANDINGS

TEAM	w	L	т	PCT.	PF	PA
Miami Dolphins	5	2	0	.714	240	187
Buffalo Bills	4	3	0	.571	198	118
New York Jets	3	3	0	.500	113	119
NEW ENGLAND	2	5	0	.286	101	177

GAME SUMMARY

NEW ENGLAND PATRIOTS (2-5) AT MIAMI DOLPHINS (5-2) Sunday, October 29, 2023 • Hard Rock Stadium (64,992) • 1:00 p.m. ET

The New England Patriots will play their second straight AFC East Divisional game this week when they travel to Miami to face the Dolphins. The Patriots hosted Buffalo last week and prevailed with a 29-25 victory when QB Mac Jones connected with TE Mike Gesicki on a 1-yard touchdown pass with 12 seconds left in the game.

This week's game will be the second meeting in 2023 between the two teams. The Patriots lost to Miami at Gillette Stadium, 24-17, on Sept. 17. The game will feature the Patriots 9th ranked defense against Miami's top-ranked offense.

BROADCAST INFORMATION

TELEVISION: This week's game will be broadcast by **CBS** and can be seen locally on **WBZ-TV** Channel 4. **Spero Dedes** will handle play-by-play duties with **Adam Archuleta** as the color analyst. **Aditi Kinkhabwala** will provide analysis from the sidelines. The game will be produced by **Jason Ross** and directed by **Mark Grant**.

NATIONAL RADIO: This week's game will be broadcast to a national audience by **ESPN Radio**. Steve Levy will call the game with **Harry Douglas** providing analysis.

LOCAL RADIO: 98.5 The Sports Hub is the flagship station for the Patriots Radio Network. A complete listing of the network's 33 stations can be found in this press release on page 60. Play-by-play broadcaster **Bob Socci** will call the action along with former Patriots quarterback **Scott Zolak**, who will provide color analysis. The games are produced by **Marc Cappello**.

300 CAREER REGULAR SEASON WINS

Bill Belichick won his 300th regular season game last week against Buffalo, joining Don Shula and George Halas as the only NFL coaches with 300 career regular season wins.

MOST REGULAR SEASON WINS, NFL HEAD COACHES

Head Coach	Team(s)	W	L	T
Don Shula	BLT/MIA	328	156	6
George Halas	Chicago	318	148	31
Bill Belichick	CLE/NE	300	157	0
Andy Reid	PHI/KC	253	139	1
Tom Landry	Dallas	250	162	6
Curly Lambeau	GB/CHI/WAS	226	132	22

WEEK 8 HIGHLIGHTS

PAGE 15: New England Patriots at Miami Dolphins matchup notes

PAGE 21: What To Look For This Week

PAGE 22: Last Week's Notes

MEDIA CONTACTS

Stacey James, Vice President of Communications, staceyj@patriots.com, 508-326-6868 Aaron Salkin, Director of Communications, aarons@patriots.com, 508-326-6870 Stephanie Burnham, Football Communications Strategist, stephanieb@patriots.com, 508-431-7773



2023 OFFENSIVE STATISTICS

WON 2, LOST 5				
09/10 L 20-25	Phil	adelphia	64,6	
09/17 L 17-24	Miam		64,6	528 I
09/24 W 15-10	at N	.Y. Jets	80,8	378 I
10/01 L 3-38		allas	93,	
10/08 L 0-34		Orleans	64,6	
10/15 L 17-21		as Vegas	61,9	
10/22 W 29-25 10/29	Buff at M		64,6	528 I
11/05		ington		(
11/12		anapolis		
11/26		.Y. Giants	3	L]
12/03		Chargers		:
12/07	at P	ittsburgh]
12/18		as City		(
12/24		enver		1
12/31		uffalo		
01/07	Ν.Υ.	Jets	000	:
TOTAL FIRST DOU	MNG	N.E. 120	Opp. 133	1 [
Rushing	1110	40	40	-
Passing		69	81	1
Penalty		11	12	
3rd Down: Mac		35/97	36/95	i
3rd Down Pct		36.1		
4th Down: Mac		2/10	3/7	
4th Down Pct		20.0		
POSSESSION AVG		27:22	32:38	l
COTAL NET YARDS Avg. Per Game		2060 294.3	2179 3 311.3	3
Total Plays	-	435	453	. ر ا
Avg. Per Play	v	4.7		
NET YARDS RUSH		598	705	ŗ
Avg. Per Game	e	85.4	1 100.7	7 (
Total Rushes		171	206	
NET YARDS PASS		1462	1474	. 1
Avg. Per Game		208.9		
Sacked/Yards	Lost	15/97	13/95	1
Gross Yards	iona	1559	1569	l
Att./Complet:		249/161 64.7	234/156 7 66.7	
Completion Pr				7
Completion Po Had Intercept		7	3	
Had Intercept		7	3 7 27/49.2	1
-	ted		7 27/49.2	2
Had Intercept PUNTS/AVERAGE NET PUNTING AV(ted G.	7 35/44.7	7 27/49.2	2 9
Had Intercept PUNTS/AVERAGE NET PUNTING AVO PENALTIES/YARDS SUMBLES/BALL LO	ted G.	7 35/44.7 35/39.9 47/356 7/5	7 27/49.2 9 27/42.9 46/316 7/2	2
Had Intercept PUNTS/AVERAGE NET PUNTING AV(PENALTIES/YARDS FUMBLES/BALL L(FOUCHDOWNS	ted G.	7 35/44.7 35/39.9 47/356 7/5 11	7 27/49.2 9 27/42.9 46/316 7/2 18	2
Had Intercept PUNTS/AVERAGE NET PUNTING AVC PENALTIES/YARDS FUMBLES/BALL LC FOUCHDOWNS Rushing	ted G.	7 35/44.7 35/39.9 47/356 7/5 11 4	7 27/49.2 9 27/42.9 46/316 7/2 18 6	2
Had Intercept PUNTS/AVERAGE VET PUNTING AVC PENALTIES/YARDS FUMBLES/BALL LC FOUCHDOWNS Rushing Passing	ted G.	7 35/44.7 35/39.9 47/356 7/5 11 4 7	7 27/49.2 9 27/42.9 46/316 7/2 18 6 8	2
Had Intercept PUNTS/AVERAGE VET PUNTING AVC PENALTIES/YARDS FUMBLES/BALL LC FOUCHDOWNS Rushing Passing Returns	ted 3. 3 OST	7 35/44.7 35/39.9 47/356 7/5 11 4 7 0	7 27/49.2 9 27/42.9 46/316 7/2 18 6 8 4	2
Had Intercept PUNTS/AVERAGE VET PUNTING AVC PENALTIES/YARDS FUMBLES/BALL LC COUCHDOWNS Rushing Passing Returns SCORE BY PERS	ted 3. 3 OST	7 35/44.7 35/39.9 47/356 7/5 11 4 7 0 Q1 Q2 Q	7 27/49.2 9 27/42.9 46/316 7/2 18 6 8 4 23 Q4 OT 1	2 9
Had Intercept PUNTS/AVERAGE VET PUNTING AV PENALTIES/YARDS FUMBLES/BALL LG COUCHDOWNS Rushing Passing Returns SCORE BY PER FEAM	ted 3. 3 OST	7 35/44.7 35/39.9 47/356 7/5 11 4 7 0 Q1 Q2 Q 16 30 1	7 27/49.2 9 27/42.9 46/316 7/2 18 6 8 4 23 24 01 13 42 0 1	2 9 9 PTS 101
Had Intercept PUNTS/AVERAGE VET PUNTING AV PENALTIES/YARDS FUMBLES/BALL LG COUCHDOWNS Rushing Passing Returns SCORE BY PER FEAM	ted G. S DST IODS	7 35/44.7 35/39.9 47/356 7/5 11 4 7 0 Q1 Q2 Q 16 30 1	7 27/49.2 9 27/42.9 46/316 7/2 18 6 8 4 23 Q4 OT 1 13 42 0 1 19 57 0 1	2 : 9 : 1 1 2 9 : 1 1 1 1 1 7 7 : 1
Had Intercept PUNTS/AVERAGE LET PUNTING AVC PENALTIES/YARDS TUMBLES/BALL LC TOUCHDOWNS Rushing Passing Returns k SCORE BY PER EAM PPONENTS SCORING	ted G. S DST IODS	7 35/44.7 35/39.9 47/356 7/5 11 4 7 0 Q1 Q2 Q 16 30 1 39 62 1	7 27/49.2 9 27/42.9 46/316 7/2 18 6 8 4 23 Q4 OT 1 13 42 0 1 19 57 0 1 AT FG S 1	2 2 2 9 4 1 1 2 1 2 1 1 1 1 1 7 7 7 7 7 7 7 7 7 7
Had Intercept PUNTS/AVERAGE VET PUNTING AVC PENALTIES/YARDS FUMBLES/BALL LC FOUCHDOWNS Rushing Passing Returns COUCHDOWNS Returns COUCHDOWNS RETURNS SCORE BY PER FEAM PPPONENTS SCORING Ryland	ted 3. 5 DST <u>TD-Ru-</u> 0 0 3 0	7 35/44.7 35/39.5 47/356 7/5 11 4 7 0 Q1 Q2 (16 30 1 39 62 1 Pa-Rt K-P2 0 0 9/ 3 0	7 27/49.2 9 27/42.9 46/316 7/2 18 6 8 4 23 Q4 OT 1 13 42 0 9 8/12 0 0	PTS 33
Had Intercept PUNTS/AVERAGE VET PUNTING AVC PENALTIES/YARDS FUMBLES/BALL LC COUCHDOWNS Rushing Passing Returns SCORE BY PER PASSING SCORE BY PER PPONENTS SCORING SQUAND Sourne Sliott	ted 3. 5 DST IODS TD-Ru- 0 0 3 0 2 2	7 35/44.7 35/39.5 47/356 7/5 11 4 7 0 Q1 Q2 Q 16 30 1 39 62 1 Pa-Rt K-PP 0 9/ 3 0	7 27/49.2 9 27/42.9 46/316 7/2 18 6 8 4 23 Q4 OT 1 13 42 0 1 19 57 0 1 9 8/12 0 0 0	2 9 101 177 PTS 33 18 12
Had Intercept PUNTS/AVERAGE NET PUNTING AVC PENALTIES/YARDS PUMBLES/BALL LC COUCHDOWNS Rushing Passing Returns COUCHDOWNS Returns SCORE BY PER PAM PPONENTS SCORING Ryland Bourne Blliott Henry	ted 5. 5 5 5 5 5 5 7 7 7 7 8 7 8 7 8 7 8 7 8 7	7 35/44.7 35/39.9 47/356 11 4 7/5 11 4 7 0 0 16 30 1 39 62 1 Pa-Rt K-P2 0 0 9/ 3 0 0 0 2 0	7 27/49.2 9 27/42.9 46/316 7/2 18 6 8 4 23 Q4 OT 1 13 42 0 2 19 57 0 2 AT FG S 1 9 8/12 0 0 0 0	2 2 2 2 2 2 2 2 2 2 2 2 2 2 2 2 2 2 2
Had Intercept PUNTS/AVERAGE LET PUNTING AVC PENALTIES/YARDS TUMBLES/BALL LC COUCHDOWNS Rushing Passing Returns * SCORE BY PER PPONENTS * SCORING Ryland Bourne Elliott Henry Stevenson	ted G. S DST IODS IODS 0 0 3 0 2 2 2 0 2 2 0 2 2 2	7 35/44.7 35/39.9 47/356 7/5 11 4 7 0 0 0 12 20 0 0 9/ 3 0 0 0 0 0 0 0 0 0 0 0 0 0 0 0 0 0 0	7 27/49.2 9 27/42.9 46/316 7/2 18 6 8 4 23 24 0T 1 13 42 0 2 19 57 0 2 AT FG S 1 9 8/12 0 0 0 0 0 0	PTS 101 177 PTS 33 18 12 12 12
Had Intercept PUNTS/AVERAGE LET PUNTING AVC PENALTIES/YARDS FUMBLES/BALL LC FOUCHDOWNS Rushing Passing Returns SCORE BY PER SCORE BY PER SCORING Ryland Bourne Suliott Henry Stevenson P. Brown	TD-Ru- 0 0 2 2 2 0 1 0	7 35/44.7 35/39.5 47/356 7/5 11 4 7 0 0 0 10 30 13 0 0 0 0 0 0 0 0 0 0 0 0	7 27/49.2 9 27/42.9 46/316 7/2 18 6 8 4 23 Q4 OT 1 13 42 0 19 57 0 9 8/12 0 0 0 0 0 0 0 0 0	2 PTS 101 177 PTS 12 12 12 6
Had Intercept PUNTS/AVERAGE VET PUNTING AVC PENALTIES/YARDS FUMBLES/BALL LO FOUCHDOWNS Rushing Passing Returns COUCHDOWNS Returns SCORE BY PER FEAM DPFONENTS SCORE DY PER Ryland Bourne Elliott Henry Stevenson 2. Brown Gesicki	TD-Ru- 0 0 2 2 2 0 2 2 1 0 1 0	7 35/44.7 35/39.5 47/356 7/5 11 4 7 0 0 0 0 0 0 0 0 0 0 0 0 0 0 0 0 0 0	7 27/49.2 9 27/42.9 46/316 7/2 18 6 8 4 23 Q4 OT 1 13 42 0 1 9 8/12 0 0 0 0 0 0 0 0 0 0 0 0 0 0	PTS 101 177 PTS 12 12 12 6 6
Had Intercept PUNTS/AVERAGE VET PUNTING AVC PENALTIES/YARDS FUMBLES/BALL LC FOUCHDOWNS Rushing Passing Returns * SCORE BY PER DPPONENTS * SCORING Ryland Bourne Elliott Henry Stevenson 2. Brown Gesicki Judon	TD-Ru- 0 0 2 2 1 0 2 2 1 0 1 0 0 0	7 35/44.7 35/39.5 47/356 7/5 11 47/356 7/5 11 30 20 20 0 0 20 20 0 0 20 0 0 20 0 0 20 0 0 20 0 0 20 0 0 20 0 0 20 0 0 20 0 0 20 0 0 20 2	7 27/49.2 9 27/42.9 46/316 7/2 18 6 8 4 23 Q4 OT 1 13 42 0 1 19 57 0 1 9 8/12 0 0 0 0 0 0 0 0 0 0 0 0 0 0	2 1 2 1 2 1 2 1 2 1 2 1 2 1 2 1
Had Intercept PUNTS/AVERAGE VET PUNTING AVC PENALTIES/YARDS FUMBLES/BALL LO FOUCHDOWNS Rushing Passing Returns COUCHDOWNS Returns SCORE BY PER FEAM DPFONENTS SCORE DY PER Ryland Bourne Elliott Henry Stevenson 2. Brown Gesicki	TD-Ru- 0 0 2 2 1 0 2 2 1 0 1 0 0 0	7 35/44.7 35/39.9 47/356 7/5 11 4 7 0 0 16 30 1 0 0 2 0 0 9/ 3 0 0 9/ 3 0 0 0 2 0 0 0 2 0 0 0 1 0 1 0 2 0 0 0 2 0 0 0 2 0 0 0 2 0 0 2 0 0 2 0 1 2 0 2 0	7 27/49.2 9 27/42.9 46/316 7/2 18 6 8 4 23 24 OT 1 13 42 0 1 13 42 0 1 19 57 0 1 9 8/12 0 0 0 0 0 0 0 0 0 0 0 0 0 0	2 2 2 2 2 2 2 2 2 2 2 2 2 2 2 2 2 2 2
Had Intercept PUNTS/AVERAGE VET PUNTING AVC PENALTIES/YARDS TOUMBLES/BALL LC TOUCHDOWNS Rushing Passing Returns * SCORE BY PER TEAM DPPONENTS * SCORING Ryland Bourne Elliott Henry Stevenson 2. Brown Gesicki Judon DEAM DPPONENTS	TD-Ru- 0 0 2 2 2 0 2 2 1 0 1 0 2 2 2 0 2 2 1 0 1 0 1 0 1 4 18 6	7 35/44.7 35/39.9 47/356 7/5 11 4 7 0 0 0 10 2 0 0 0 0 0 0 0 0 0 0 0 0 0 0	7 27/49.2 9 27/42.9 46/316 7/2 18 6 8 4 23 24 OT 1 13 42 0 1 13 42 0 1 19 57 0 1 9 8/12 0 0 0 0 0 0 0 0 0 0 0 0 0 0	2 1 2 1 2 1 2 1 2 1 2 1 2 1 2 1
Had Intercept PUNTS/AVERAGE ET PUNTING AVC PENALTIES/YARDS FUMBLES/BALL LC FOUCHDOWNS Rushing Passing Returns COUCHDOWNS Returns COUCHDOWNS Returns SCORE BY PER SCORE BY PER SCORE BY PER SCORE BY PER SCORE BY PER SCORE BY PER SEAM OPPONENTS CEAM DESIGN SACKS: Judon 4 SACKS: Judon 4	TD-Ru- 0 0 2 2 1 0 1 0 2 2 1 0 1 0 2 2 1 0 1 0 1 4 1 8 6 0-2, OP, Barmon	7 35/44.7 35/39.5 47/356 7/5 11 4 7 0 0 0 0 1 0 0 0 0 0 0 0 0 0 0 0 0 0 0	7 27/49.2 9 27/42.9 46/316 7/2 18 6 8 4 23 Q4 OT 1 13 42 0 9 8/12 0 0 0 0 0 0 0 0 0 0 0 0 0 0	PTS 101 1 101 1 107 1 12 1 12 1 12 6 6 2 101 1 177 1, B
Had Intercept PUNTS/AVERAGE VET PUNTING AVC PENALTIES/YARDS TOUBLES/BALL LC TOUCHDOWNS Rushing Passing Returns * SCORE BY PER TEAM DPPONENTS * SCORING Ryland Sourne Elliott Henry Stevenson P. Brown Gesicki Judon TEAM	TD-Ru- 0 0 2 2 1 0 1 0 2 2 1 0 1 0 2 2 1 0 1 0 1 4 1 8 6 0-2, OP, Barmon	7 35/44.7 35/39.5 47/356 7/5 11 4 7 0 0 0 0 1 0 0 0 0 0 0 0 0 0 0 0 0 0 0	7 27/49.2 9 27/42.9 46/316 7/2 18 6 8 4 23 Q4 OT 1 13 42 0 9 8/12 0 0 0 0 0 0 0 0 0 0 0 0 0 0	2 1 2 1 2 1 2 1 2 1 2 1 2 1 2 1

* RUSHING Stevenson		V-1-		Tarre	-
alevenson	<u>No</u> .			Long	TD
	87	268	3.1 3.7	15	2
Elliott	60	224		14	2 0
Mac Jones	19	70	3.7	18	
Taylor LG	11	31	2.8	10	0
Douglas	2	25	12.5	20	0
lontgomery	2	7	3.5	7	0
Bourne	1	4	4.0	4	0
EAM	171	598	3.5	20	4
)PPONENTS	206	705	3.4	46	6
* RECEIVING	No.			Long	TD
Bourne	34	370	10.9	36	3
Stevenson	23	162	7.0	34	0
lenry	20	210	10.5	21	2
Gesicki	17	149	8.8	18	1
ouglas	14	197	14.1	42	0
arker	14	144	10.3	22	0
mith-Schuster	14	86	6.1	15	0
lliott	13	59	4.5	15	0
. Brown	5	137	27.4	58t	1
aylor LG	5	28	5.6	12	0
ontgomery	4	23	5.8	11	0
hornton	2	8	4.0	6	0
leagor	1	11	11.0	11	0
trange	0	3		3	0
EAM	161	1559	9.7	58t	7
PPONENTS	156	1569	10.1	48	8
INTERCEPTIONS	No.	Yds	Avg	Long	TD
ackson LG	1	9	9.0	9	0
eppers	1	1	1.0	1	0
onzalez	1	0	0.0	0	0
a. Tavai	1	0	0.0	0	0
EAM	3	1	0.3	1	0
PPONENTS	7		26.6	70t	3
PUNTING			et TB	In Lo	
aringer	35 1566 44			18 65	
EAM		.7 39		18 65	
PPONENTS			.9 3	7 58	
PUNT RETURNS	Ret FC				TD
	6 3				TD 0
ouglas	ь з 4 3				0
eppers					
ar. Jones	3 1				0
ryant	1 2				0
EAM	14 9				0
PPONENTS	15 11				0
KICKOFF RETURNS	No.	Yds		ong	TD
	5	127	25.4	43	0
lontgomery	-	1 1	11 0	1 1	
ontgomery ryant	1		11.0	11	0
ontgomery ryant EAM	6	138	23.0	43	0
ontgomery ryant EAM PPONENTS	6 7	138 142	23.0 20.3	43 30	0 0
ontgomery ryant EAM PPONENTS F FIELD GOALS	6 7 1-19 20-2 9	138 142 9 30-3	23.0 20.3 <mark>9 40-4</mark>	43 30 19 50	0 0
ontgomery ryant EAM PPONENTS FIELD GOALS	6 7 1-19 20-29 0/ 0 2/ 2	138 142 9 30-3 2 1/	23.0 20.3 <mark>9 40-4</mark> 1 4/	43 30 19 50 6 1/	0 0
ontgomery ryant EAM PPONENTS F IELD GOALS yland	6 7 1-19 20-29 0/ 0 2/ 2 0/ 0 2/ 2	138 142 9 30-3 2 1/ 2 1/	23.0 20.3 39 40-4 1 4/ 1 4/	43 30 19 50 6 1/ 6 1/	0 0 +(
ontgomery ryant EAM PPONENTS	6 7 1-19 20-29 0/ 0 2/ 2	138 142 9 30-3 2 1/ 2 1/	23.0 20.3 39 40-4 1 4/ 1 4/	43 30 19 50 6 1/ 6 1/	0 0 + 3 3
ontgomery ryant EAM PPONENTS FIELD GOALS yland EAM	6 7 1-19 20-29 0/ 0 2/ 2 0/ 0 2/ 2 0/ 0 5/ 5	138 142 9 30-3 2 1/ 2 1/ 5 5/	23.0 20.3 9 40-4 1 4/ 1 4/ 5 1/	43 30 19 50 6 1/ 6 1/ 3 5/	0 0)+ 3 3 7 6
ontgomery cyant EAM FIELD GOALS /land EPONENTS /land: ()(49G)(48)	6 7 1-19 20-29 0/ 0 2/ 2 0/ 0 2/ 2 0/ 0 5/ 5	138 142 9 30-3 2 1/ 2 1/ 5 5/	23.0 20.3 9 40-4 1 4/ 1 4/ 5 1/	43 30 19 50 6 1/ 6 1/ 3 5/	0 0)+ 3 3 7 6
entgomery Eyant EAM FIELD GOALS Vland EAM PPONENTS Vland: ()(49G)(48 (3G)(30G,24G,49G)	6 7 1-19 20-29 0/ 0 2/ 2 0/ 0 2/ 2 0/ 0 2/ 5 G, 48N, 57N, 5	138 142 9 30-3 2 1/ 2 1/ 5 5/ 51G) (2	23.0 20.3 39 40-4 1 4/ 1 4/ 5 1/ 9G,52N	43 30 19 50 6 1/ 6 1/ 3 5/ 1) (48N	0 0)+ 3 3 7 6
ontgomery ryant DAM PPONENTS FIELD GOALS /land DAM PPONENTS	6 7 1-19 20-29 0/ 0 2/ 2 0/ 0 2/ 2 0/ 0 5/ 5 G,48N,57N,5 51G) (23G,49	138 142 9 30-3 2 1/ 2 1/ 5 5/ 51G)(2 9B,55N	23.0 20.3 39 40-4 1 4/ 1 4/ 5 1/ 9G,52N)(52G)	43 30 19 50 6 1/ 6 1/ 3 5/ i) (48N (23G,	0 0)+ 3 3 7 6

IM IS, OFF ISFOM/LOSI.	Mac Jon	les 2/.	2, D'	ourne	I/I, DOUG	JIAS	1/1 ,	C T T T	. ULU 1	L/L , I	Mar.	Jones	I/O, rep	pers
* PASSING	Att	Cmp 1	Yds	Cmp%	Yds/Att	TD	TD%	Int	Int%	Long	Sack	/Lost	Rating	
Mac Jones	231	154 1	1480	66.7	6.41	7	3.0	7	3.0	58t	13/	85	81.8	
Zappe	18	7	79	38.9	4.39	0	0.0	0	0.0	22	1/	7	52.8	
Cunningham	0	0	0			0		0			1/	5		
TEAM	249	161 1	1559	64.7	6.26	7	2.8	7	2.8	58t	15/	97	79.7	
OPPONENTS	234	156 3	1569	66.7	6.71	8	3.4	3	1.3	48	13/	95	91.6	

4



2023 DEFENSIVE STATISTICS

PLAYER	Т	ACKLE	S		SACKS		IN	INTERCEPTIONS FUMBLES						SP. TEAMS					
Name	Π	UT	Α	S	Yds	QH	Int	Yds	TD	PD	FF	FR	Yds	TD	Π	UT	Α	FF	FR
Ja'Whaun Bentley	49	21	28	1.0	9.0	5	0	0	0	3	0	0	0	0	0	0	0	0	0
Kyle Dugger	47	31	16	0.0	0.0	1	0	0	0	2	0	0	0	0	1	0	1	0	0
Jabrill Peppers	44	29	15	0.0	0.0	1	1	1	0	4	1	0	0	0	2	1	1	0	0
Jahlani Tavai	40	25	15	1.0	9.0	3	1	0	0	2	0	0	0	0	1	1	0	0	0
Myles Bryant	37	29	8	1.0	6.0	1	0	0	0	2	2	0	0	0	0	0	0	0	0
Deatrich Wise Jr.	24	11	13	1.0	9.0	2	0	0	0	0	0	0	0	0	0	0	0	0	0
Anfernee Jennings	22	17	5	0.0	0.0	1	0	0	0	0	0	0	0	0	0	0	0	0	0
Davon Godchaux	20	7	13	0.0	0.0	1	0	0	0	0	0	0	0	0	0	0	0	0	0
Christian Gonzalez	17	14	3	1.0	8.0	1	1	0	0	3	0	0	0	0	0	0	0	0	0
Christian Barmore	17	12	5	2.0	19.0	2	0	0	0	3	0	0	0	0	0	0	0	0	0
Lawrence Guy Sr.	15	8	7	0.0	0.0	0	0	0	0	0	0	0	0	0	0	0	0	0	0
Matthew Judon	13	10	3	4.0	25.0	9	0	0	0	0	0	0	0	0	0	0	0	0	0
Shaun Wade	12	12	0	0.0	0.0	0	0	0	0	1	0	0	0	0	0	0	0	0	0
Jalen Mills	12	8	4	0.0	0.0	0	0	0	0	0	0	0	0	0	0	0	0	0	0
Jonathan Jones	12	10	2	0.0	0.0	0	0	0	0	1	0	0	0	0	0	0	0	0	0
Adrian Phillips	11	7	4	0.0	0.0	0	0	0	0	0	0	0	0	0	4	2	2	0	0
Mack Wilson Sr.	10	4	6	0.0	0.0	0	0	0	0	0	1	0	0	0	2	1	1	0	0
J.C. Jackson	10	8	2	0.0	0.0	0	0	0	0	1	0	0	0	0	0	0	0	0	0
Marte Mapu	7	3	4	0.0	0.0	0	0	0	0	0	0	0	0	0	0	0	0	0	0
Josh Uche	6	5	1	2.0	10.0	3	0	0	0	0	0	0	0	0	0	0	0	0	0
Marcus Jones	5	4	1	0.0	0.0	0	0	0	0	0	0	1	0	0	0	0	0	0	0
Sam Roberts	4	2	2	0.0	0.0	0	0	0	0	0	0	0	0	0	0	0	0	0	0
Keion White	4	1	3	0.0	0.0	0	0	0	0	1	0	0	0	0	0	0	0	0	0
Jack Jones	4	1	3	0.0	0.0	1	0	0	0	0	0	0	0	0	0	0	0	0	0
Daniel Ekuale	3	2	1	0.0	0.0	0	0	0	0	0	1	0	0	0	0	0	0	0	0
Ameer Speed	2	2	0	0.0	0.0	0	0	0	0	0	0	0	0	0	1	1	0	0	0
Jeremiah Pharms Jr.	1	0	1	0.0	0.0	0	0	0	0	0	0	0	0	0	0	0	0	0	0
Chris Board	0	0	0	0.0	0.0	0	0	0	0	0	0	0	0	0	4	3	1	0	0
Ty Montgomery II	0	0	0	0.0	0.0	0	0	0	0	0	0	0	0	0	2	2	0	0	0
Matthew Slater	0	0	0	0.0	0.0	0	0	0	0	0	0	0	0	0	2	2	0	0	0
Joe Cardona	0	0	0	0.0	0.0	0	0	0	0	0	0	0	0	0	1	1	0	0	0
Brenden Schooler	0	0	0	0.0	0.0	0	0	0	0	0	0	1	0	0	6	5	1	0	0
	448	283	165	13.0	95.0	31	3	1	0	23	5	2	0	0	26	19	7	0	0

FUMBLES - LOST (7-5)										
		Own								
	No.	Lost	Rec	0.B.						
Ezekiel Elliott	1	1	0	0						
Demario Douglas	1	1	0	0						
Kendrick Bourne	1	1	0	0						
Mac Jones	2	2	0	0						
Jabrill Peppers	1	0	0	1						
Marcus Jones	1	0	0	1						
	7	5	0	2						

TT- Total Tackles	
UT-Unassisted Tackles	
A-Assisted Tackles	

KEY Int/Yds-Interceptions/Yards Returned PD-Passes Defensed FF-Forced Fumbles

BLOCKED KICKS										
	ХР	FG	Ρ							
Brenden Schooler	0	1	0							
Totals	0	1	0							



NEW ENGLAND PATRIOTS 2023 STATS PACK PATRIOTS PARTICIPATION

A		Re	gulaı	' Sea	son																	
Player	POS	GP	gs	DNP	INA	IHd	MIA	at NYJ	at DAL	NO	at LV	BUF	at MIA	WAS	QNI #	at NYG	LAC	at PIT	КС	at DEN	at BUF	ΓλΝ
Parker, DeVante	WR	6	6	0	1	х	WR	WR	WR	WR	WR	WR										
Mills, Jalen	DB	7	1	0	0	sub	sub	sub	sub	sub	sub	DB										
Wilson Sr., Mack	LB	7	0	0	0	sub	sub	sub	sub	sub	sub	sub										L
Zappe, Bailey	QB	2	0	3	2	dnp	dnp	dnp	sub	sub	3rd	3rd										
Peppers, Jabrill	DB CB	4	4	0	0	S	S	S	S	S	S	S										
Gonzalez, Christian Smith-Schuster, JuJu	WR	5	3	0	2	RCB WR	RCB sub	RCB WR	RCB sub	IR WR	IR x	IR x										
Bentley, Ja'Whaun	LB	7	7	0	0	LB	LB	LB	LB	LB	LB	LB										
Judon, Matthew	LB	4	2	0	1	LB	sub	sub	LB	x	IR	IR										
Jones, Mac	QB	7	7	0	0	QB	QB	QB	QB	QB	QB	QB										
Thornton, Tyquan	WR	2	1	0	0	IR	IR	IR	IR	IR	WR	sub										
Jones, Jack	CB	1	0	0	0	IR	IR	IR	IR	IR	IR	sub										
Montgomery II, Ty	RB	7	0	0	0	sub	sub	sub	sub	sub	sub	sub										
Elliott, Ezekiel	RB	7	0	0	0	sub	sub	sub	sub	sub	sub	sub										
Cunningham, Malik	QB	1	0	0	1	ps	ps	ps	ps	ps	sub	х										
Baringer, Bryce	P	7	0	0	0	sub	sub	sub	sub	sub	sub	sub										
Slater, Matthew	WR	7	0	0	0	sub	sub	sub	sub	sub	sub	sub										┣──
Grier, Will Phillips, Adrian	QB DB	0	1	0	5 0	aub	aub	3rd sub	3rd sub	3rd DB	x sub	3rd sub										
Davis, Cody	DB	1	0	0	0	sub	sub	SUD	SUD	DB	Sub	sub										<u> </u>
Dugger, Kyle	DB	7	7	0	0	S	S	S	S	S	S	Sub										
Jones, Marcus	DB	2	1	0	0	sub	LCB	IR	IR	IR	IR	IR										
Wade, Shaun	CB	6	1	0	1	X	sub	sub	DB	sub	sub	sub										
Bryant, Myles	DB	7	4	0	0	DB	sub	LCB	LCB	RCB	sub	sub										
Speed, Ameer	DB	5	0	0	1	sub	x	sub	sub	sub	sub	relea	ised									
Jackson, J.C.	CB	3	2	0	0					sub	RCB											
Mapu, Marte	LB	7	1	0	0	sub	DB	sub	sub	sub	sub	sub										
Jones, Jonathan	DB	4	4	0	3	LCB	х	х	х	LCB	LCB	LCB										
Jennings, Anfernee	LB	5	4	0	2	х	х	LB	sub	LB	LB	LB										
Ryland, Chad	К	7	0	0	0	sub	sub	sub	sub	sub	sub	sub										
Stevenson, Rhamondre	RB	7	7	0	0	RB	RB	RB	RB	RB	RB	RB										
Schooler, Brenden	DB LB	7	0	0	0	sub	sub	sub	sub	sub	sub	sub										
Munson, Calvin Board, Chris	LB	7	0	0	0	sub sub	sub sub	ps sub	ps sub	ps sub	ps sub	ps sub										
Tavai, Jahlani	LB	7	6	0	0	LB	LB	LB	LB	sub	LB	LB										
Cardona, Joe	LS	7	0	0	0	sub	sub	sub	sub	sub	sub	sub										
Uche, Josh	LB	6	2	0	1	sub	LB	sub	sub	LB	sub	x										
Lowe, Vederian	OL	6	5	1	0	dnp	LT	RT	RT	RT	RT	sub										
Andrews, David	С	7	7	0	0	C	С	С	С	С	С	С										
Sow, Sidy	OL	5	3	0	2	RG	х	х	sub	sub	RG	RG										
Andrews, Jake	С	7	0	0	0	sub	sub	sub	sub	sub	sub	sub										
Mafi, Atonio	OL	7	4	0	0	LG	sub	sub	LG	LG	LG	sub										
Strange, Cole	OL	3	3	0	4	х	LG	LG	x	x	x	LG										L
Pharms, Jeremiah	DL	3 5	0	0	0	ps	ps	ps	sub	sub	sub	ps										<u> </u>
Onwenu, Mike Wheatley Jr., Tyrone	OL OL	2	5	1	1	x sub	RG sub	RG	RG	RG	dnp IR	RT IR										<u> </u>
Reiff, Riley	OL	1	0	0	1	IR	IR	x IR	X IR	x sub	X	IR										
Anderson, Calvin	OL	6	2	0	1	RT	RT	sub	sub	sub	sub	X										
Brown, Trent	OL	6	6	0	1	LT	x	LT	LT	LT	LT	LT										
Boutte, Kayshon	WR	1	0	0	6	sub	x	x	x	x	x	x										
Douglas, Demario	WR	6	1	0	1	sub	sub	sub	sub	sub	х	WR										
Reagor, Jalen	WR	2	0	1	0	ps	dnp	ps	ps	ps	sub	sub										
Bourne, Kendrick	WR	7	4	0	0	WR	sub	sub	sub	WR	WR	WR										
Henry, Hunter	TE	7	6	0	0	TE	TE	TE	TE	sub	TE	TE										
Brown, Pharaoh	TE	7	3	0	0	sub	TE	sub	TE	TE	sub	sub										
Gesicki, Mike	TE	7	4	0	0	TE	TE	TE	TE	sub	sub	sub										
Barmore, Christian	DL	7	3	0	0	DL	DL	sub	sub	sub	DL	sub										
Wise Jr., Deatrich	DL	7	5	0	0	DL	DL	sub	DL	DL	sub	DL										
Godchaux, Davon	DL	7	7	0	0	DL	DL	DL	DL	DL	DL	DL										<u> </u>
Guy Sr., Lawrence Ekuale, Daniel	DL DL	7	5 0	0	0	sub	sub	DL	DL	DL	DL	DL	-									<u> </u>
Roberts, Sam	DL	5 5	1	0	2	sub x	sub x	sub DL	IR sub	IR sub	IR sub	IR sub										<u> </u>
Hill, Trysten	DL	1	0	0	0	^	^	UL	Sub	SuD	JUD	sub										
White, Keion	DE	6	2	0	1	sub	sub	DE	suh	sub	DE	X										
Totals		330		6	43	540	540		540	540		^	I	1		I	I			L		
x - inactive / CAPS - starter	- , -,						1. (6				F								

x - inactive / CAPS - starters / sub - played / dnp - did not play / ps - Practice Squad / JF - Jumbo Formation

KEY:

Not on active roster



NEW ENGLAND PATRIOTS 2023 STATS PACK

GAME-BY-GAME STARTERS

					20	23 OFFE	NSIVE STA	RTERS BY GAM	1E			
Date	Opponent	WR	LT	LG	С	RG	RT	TE	TE	WR	QB	RB
09/10	Philadelphia	Bourne	T. Brown	Mafi	D. Andrews	Sow	Anderson	Henry	Gesicki	Smith-Schuster	Mac Jones	Stevenson
09/17	Miami	Parker	Lowe	Strange	D. Andrews	Onwenu	Anderson	Henry	Gesicki	Brown (TE)	Mac Jones	Stevenson
09/24	at NY Jets	Parker	T. Brown	Strange	D. Andrews	Onwenu	Lowe	Henry	Gesicki	Smith-Schuster	Mac Jones	Stevenson
10/01	at Dallas	Parker	T. Brown	Mafi	D. Andrews	Onwenu	Lowe	Henry	Gesicki	Brown (TE)	Mac Jones	Stevenson
10/08	New Orleans	Parker	T. Brown	Mafi	D. Andrews	Onwenu	Lowe	Brown	Bourne (WR)	Smith-Schuster	Mac Jones	Stevenson
10/15	at Las Vegas	Parker	T. Brown	Mafi	D. Andrews	Sow	Lowe	Henry	Bourne (WR)	Thornton	Mac Jones	Stevenson
10/22	Buffalo	Parker	T. Brown	Strange	D. Andrews	Sow	Onwenu	Henry	Bourne (WR)	Douglas	Mac Jones	Stevenson
10/29	at Miami											
11/05	Washington											
11/12	# Indianapolis											
11/26	at NY Giants											
12/03	LA Chargers											
12/07	at Pittsburgh											
12/18	Kansas City											
12/24	at Denver											
12/31	at Buffalo											
TBD	NY Jets											
					20	23 DEFE	NSIVE STA	RTERS BY GAM	1E			
Date	Opponent	DL	DL	DL	LB	LB	LB	DB	LCB	RCB	S	S
09/10	Philadelphia	Wise	Godchaux	Barmore	Judon	Bentley	Tavai	Bryant	Jo. Jones	Gonzalez	Dugger	Peppers
09/17	Miami	Wise	Godchaux	Barmore	Uche	Bentley	Tavai	Mapu	Marcus Jones	Gonzalez	Dugger	Peppers
09/24	at NY Jets	White	Godchaux	Guy	Roberts (DL)	Bentley	Tavai	Jennings (LB)	Bryant	Gonzalez	Dugger	Peppers
10/01	at Dallas	Wise	Godchaux	Guy	Judon	Bentley	Tavai	Wade	Bryant	Gonzalez	Dugger	Peppers
10/08	New Orleans	Wise	Godchaux	Guy	Uche	Bentley	Jennings	Phillips	Jo. Jones	Bryant	Dugger	Peppers
10/15	at Las Vegas	Barmore	Godchaux	Guy	White (DE)	Bentley	Tavai	Jennings (LB)	Jo. Jones	Jackson	Dugger	Peppers
10/22	Buffalo	Wise	Godchaux	Guy	Jennings	Bentley	Tavai	Mills	Jo. Jones	Jackson	Dugger	Peppers
10/29	at Miami			/							555-	· oppoid
11/05	Washington											
11/12	# Indianapolis											
11/26	at NY Giants											
12/03	LA Chargers											
12/07	at Pittsburgh											
12/18	Kansas City											
12/24	at Denver											
12/31	at Buffalo											
TBD	NY Jets											
				202	3 GAME-BY-	GAME IN	ACTVES					
Date	Opponent											
09/10	Philadelphia	Parker	Wade	Jennings	Strange	Onwenu	Roberts					
09/17	Miami	Speed	Jo. Jones	Jennings	Sow	Brown	Boutte	Roberts				
09/24	at NY Jets	Grier (3rd QB)	Jo. Jones	Sow	Wheatley	Boutte				1		
10/01	at Dallas	Grier (3rd QB)	Jo. Jones	Strange	Wheatley	Boutte						
10/08	New Orleans	Grier (3rd QB)	Judon	Strange	Wheatley	Boutte	Anderson					
10/15	at Las Vegas		Smith-Schuster	Strange	Grier	Boutte	Reiff	Douglas				
10/22	Buffalo		Smith-Schuster	Uche	Cunningham	Boutte	White	Anderson				
10/29	at Miami				5							
11/05	Washington									1		
11/12	# Indianapolis											
11/26	at NY Giants											
12/03	LA Chargers											
12/07	at Pittsburgh									1		
12/18	Kansas City											
12/24	at Denver											
12/31	at Buffalo											
TBD	NY Jets											
	111 3003	1								_		



2023 New England Patriots Roster AS OF OCTOBER 24, 2023

NUMERICAL ROSTER

POS

W

DB

LB

QB

DB

WR

LB

QB

WR

DB

RB

RB

QB

P WR

QB

DB

DB

DB

св

DB

СВ

LB

DB

I B

κ

RB

DB LB

LB

LS

LB

OL

С OL C

OL

OL

OL

OL

OL

WR

WR

WR

TE

TE TE

DL

DL

DL

DL

וח

DE

POS

s RB

СВ RB СВ

LB

LB DL

OL

OL OL DL

OL

WR ΤЕ DL

POS CB LB

DB СВ

LB

OL OL WR DL

POS

DE

98

Trev Flowers

Huntsville, Ala.

NAME

DeVante Parker

Mack Wilson Sr.

Jabrill Peppers

Ja'Whaun Bentley

Tyquan Thornton

Ty Montgomery II

Malik Cunningham

Bryce Baringer

Matthew Slater Will Grier

Adrian Phillips

Cody Davis

Kyle Dugger

Shaun Wade

Myles Bryant J.C. Jackson

Marte Mapu

Jonathan Jones

Chad Ryland

Chris Board Jahlani Tavai

Joe Cardona

Vederian Lowe

David Andrews

Jake Andrews Atonio Mafi

Cole Strange

Mike Onwenu

Trent Brown

Hunter Henry

Calvin Anderson

Kayshon Boutte

Demario Douglas

Kendrick Bourne

Pharaoh Brown Mike Gesicki

Christian Barmore

Deatrich Wise Jr.

Davon Godchaux

Lawrence Guy Sr.

Sam Roberts

Keion White

Josh Uche

Sidy Sow

Anfernee Jennings

Brenden Schooler

Rhamondre Stevenson

JuJu Smith-Schuster

Bailey Zappe

Jalen Mills

Mac Jones

Jack Jones

Ezekiel Elliott

# NAME POS HT WT BORN YK COLLEGE H.S. MORTOWN # Andrews, David C 6-3 300 7/10/1992 9 Georgia Johns Creek, Ga. 2 60 Andrews, David C 6-3 300 1/11/199 R Troy Millbrook, Aia, 3 17 Barninger, Bryce P 6-3 215 1/21/1993 3 Alabama Philadelphia, Pa. 5 8 Benttley, JarWhaun LB 6-2 240 7/23/1995 6 North Dakota State Orlando, Fia. 8 8 Bourne, Kondrick WR 6-1 205 8/4/1992 P Fordida Albary, Ga. 10 16 Bourne, Kondrick WR 6-3 122 1/21/1993 S Florida Albary, Ga. 17 7 Brown, Pharaoh TE 6-5 246 1/21/1992 N avay E Calon, Calif. 16 16						HABETICAL RO					
60 Andrews, David C 6-3 300 71/10/1992 9 Georgia Johns Creek, Ga. 2 7 Andrews, Jake C 6-3 215 4/26/1999 R. Michigan State Pontiac, Mich. 3 17 Barringer, Eryce P 6-3 215 4/26/1999 R. Michigan State Pontiac, Mich. 4 8 Bortner, Christia LB 6-2 204 4/26/1995 6 North Dakota State Orindo, Fia. 9 8 Bourne, Kendrick WR 6-1 205 6/4/1995 7 Eastern Washington Portland, Ore. 10 80 Bourne, Kapston WR 6-1 97 57/2002 R Louisalina Aliany, Ga. 14 17 Bryan, Myles DB 5-9 122 12/1998 4 Vashington Pasadera, Calif. 16 16 Cunningham, Malik DB 6-2 205 6/6/1999 RI Louisalina State Lankin, Motingener	#	NAME	POS	HT	WT	BORN			H.S. HOMETOWN		#
67 Andrews, Jake C 6-3 308 11/11/11999 R Troy Milloriging State Pontiac, Mich. 4 90 Barmore, Ripre, Bryce. P 6-3 315 4/26/1999 R Michigan State Pontiac, Mich. 4 90 Barmore, Christian DL 6-5 315 7/22/1995 7 Eatern Washington Pontiac, Mich. 7 45 Boutte, Kayshon WR 6-0 197 5/7/2002 R Louisiana State New Iberia, La. 10 16 Boutte, Kayshon WR 6-0 197 5/7/2002 R Louisiana State New Iberia, La. 11 17 Brown, Pharaoh TE 6-5 246 5/11992 9 Nay El Cajon, Calif. 15 16 Cunningham, Maik DB 6-2 222 3/221996 4 Louisville Morgonery, Ala. 17 17 Brown, Fyle DB 6-2 222 3/221996 4 <td< td=""><td></td><td></td><td></td><td></td><td></td><td></td><td></td><td></td><td></td><td></td><td></td></td<>											
17 Baringer, Bryce P 6.3 215 4/22/1999 R Michingan State Ponitaic, Mich. 4 0 Barrone, Christian LB 6.2 250 8/24/1996 6 Purdue Orlando, Fla. 5 45 Board, Chris LB 6.2 244 7/22/1995 6 North Dakota State Orlando, Fla. 8 84 Bourne, Kendrick WR 6.1 205 8/4/1995 7 Eastern Washington Pordiand, Ore. 10 80 Bourne, Kendrick WR 6.1 125 246 5/4/1994 6 Oregon Lyndhurst, Ohio 13 77 Brown, Trent OL 6.8 370 4/13/1939 9 Florida Albary, Ga. 14 72 Bryank, Myles DB 5.8 122 12/12/1988 4 Washington Pasadena, Calif. 16 16 Cunningham, Maik CB 6.1 128 10/16/1998 R Louisville Montgomery, Ala. 127 12 Davis, Cody DB 6.2											
00 Barnore, Christian DL 6-5 315 7/22/1999 3 Abbarna Philadelphia, Pa. 5 8 Bantley, JaWhaun LB 6-2 250 B/24/1995 6 Purdue Glenarden, Md. 7 4 Bourne, Kendrick WR 6-1 205 8/4/1995 7 Eastern Washington Portand, Ore. 10 8 Bourne, Kendrick WR 6-1 205 8/4/1994 6 Oregon Lyndhurst, Ohio 13 8 Brown, Pharaoh TE 6-5 246 5/4/1994 6 Oregon Lyndhurst, Ohio 13 7 Brown, Trent OL 6-8 370 4/13/1993 9 Ploy Call Albarn, Ga. 14 7 Brown, Maik QB 6-1 198 10/6/1998 R Louisian Staponville, Fia. 19 10 Cardona, Joe LS 6.3 30 11/11/199 Nay El Cajon, Call. 16											-
8 Bentley, Ja'Whann LB 6-2 250 8/24/1996 6 Purdue Glenarden, Md. 7 84 Bourne, Kendrick WR 6-1 205 8/4/1995 7 Eastern Washington Portland, Ore. 10 80 Boutte, Kayshon WR 6-1 205 8/4/1995 7 Eastern Washington Portland, Ore. 10 81 Boutte, Kayshon WR 6-1 205 8/4/1994 6 Oregon Lyndhurst, Ohio 13 77 Bryan, Myles DB 5-2 245 5/4/1924 Navy El Cajon, Calif. 16 16 Cunningham, Malik QB 6-2 220 6/6/1989 11 Texas Tech Stephenville, Fraxs 18 17 Byanis, Cody DB 6-2 222 3/22/1995 8 Ohio State St.Louis, Mo. 22 23 Dugger, Kyle DB 6-2 223 3/22/1995 8 Ohio State St.Louis, Mo. 223			-								
45 Board, Chris LB 6-2 244 7/22/1955 6 North Dakofa State Porlando, Pia. 84 84 Bourne, Kendrick WR 6-0 197 67/2002 R Louisiana State New Iberia, La. 10 80 Boutte, Kayshon TE 6-5 246 54/1994 6 Oregon Lynchurst, Ohio 13 81 Boutte, Kayshon TE 6-5 246 54/1944 6 Oregon Lynchurst, Ohio 13 87 Brown, Pharaon TE 6-5 246 54/19189 Navy EI Cajon, Calif. 16 9 Cardona, Joe LS 6-3 192 12/12/2008 R. Louisville Montgomery, Ala. 17 10 Dugles, Demario WR 5-8 192 12/12/2008 R. Louisville Nats 18 20 Dugles, Kyle DB 6-6 222 22/21/995 8 Ohio State St Louis, No. 22 21							-				
14 Bourne, Kendrick WR 6-1 205 8/4/1995 7 Eastern Washington Portland, Ore. 10 80 Boutte, Kayahon WR 6-0 197 ST/12002 R Louisiana State New Iberia, La. 11 80 Boutte, Kayahon WR 6-0 197 ST/12002 R Louisiana State New Iberia, La. 117 77 Bryant, Myles DB 5-3 245 3/19193 9 Florida Albarry, Ga. 11 12 Davis, Cody DB 6-2 205 6/6/1989 11 Toxas Tech Stephenville, Texas 18 13 Douglas, Domario WR 5-8 122 12/8/2000 R. Liberty Jackonville, Fila. 19 14 Exolis, Cody DB 6-2 222 3/22/1996 4 Lonir-Rhyne Decatur, Ga. 21 15 Elifort, Kuite TE 6-6 245 10/3/1995 Swest Virginia Davidson, N.C.											
Boutte, Kayshon WR 6-0 197 57/2002 R Louisiana State New Iberia, La. 86 Brown, Trent OL 6-8 370 4/13/1993 9 Florida Allany, Ga. 13 27 Brown, Trent OL 6-8 370 4/13/1993 9 Florida Allany, Ga. 14 17 Brown, Trent OL 6-8 324 4/16/1992 Navy El Cajon, Calif. 16 16 Curningham, Malik 0B 6-1 198 10/6/1998 R Louisville Montgomery, Ala. 17 21 Duziger, Kyle DB 6-2 222 7/22/1995 8 Ohio State St. Louis, Mo. 22 23 Godchaux, Davon DL 6-3 330 11/11/1994 T. Louisiana State Plaquerine, L 23 24 Godchaux, Davon DL 6-3 230 7/27/1994 8 Arkansas Little Rock, Ark. 30 29 Jackson,											
is6 Brown, Pharaoh TE 6-5 24/8 5/4/1994 6 Oregon Lyndhurst, Ohio 77 Brown, Trent OL 6-8 370 4/13/1993 9 Florida Albany, Ga. 14 14 27 Bryant, Myles DB 5-9 192 1/2/1988 Washington Pasadena, Calif. 16 16 Cunningham, Malik DB 6-1 198 10/6/1989 11 Txasa Tech Stepherville, Txasa 16 20 Dugger, Kyle DB 6-2 205 6/6/1989 11 Txasa Tech Stepherville, Txasa 17 23 Dugger, Kyle DB 6-2 222 3/22/1995 6 Ohoni State St. Loits, Mo. 22 24 Godchaw, Davon DL 6-4 215 4/3/1995 5 West Virginia Davidson, N.C. 29 29 Godchaw, Davon DL 6-4 315 3/17/1990 13 Aitzona State Laitso, Nac, Calif. <							-				
17 Brown, Trent OL 6-8 370 4/13/1993 9 Florida Albany, Ga. 17 17 Bryant, Myles DB 5-9 192 1/2/1984 4 Washington Pasadena, Calif. 15 16 Curningham, Malik QB 6-1 198 10/6/1998 R Louisville Montgomery, Ala. 17 2 Daviger, Kyle DB 6-2 205 6/6/1989 R Louisville Montgomery, Ala. 17 23 Dugger, Kyle DB 6-2 225 3/22/1995 8 Ohio State St. Louis, Mo. 22 24 Gacki, Mike TE 6-6 245 10/3/1995 5 West Virginia Daviger, N.J. 23 29 Godchaux, Davon DL 6-3 30 11/11/1994 7 Louisnan State Las Vegas, Nev. 29 37 Guy Sr., Lawrence DL 6-4 315 3/3/11/9014 8 Arkansas Latif Mork, Ark. 30 31 Jones, Jack DB 5-10 185 <											
27 Bryant, Myles DB 5-9 192 1/2/1988 4 Washington Pasadona, Calif. 15 49 Cardona, Joe LS 6-3 245 4/16/1992 9 Navy El Cajon, Calif. 16 17 Duglas, Demario WR 5-8 192 12/15/08 R Louisville Montgomery, Ala. 17 18 Dugger, Kyle DB 6-2 222 3/22/1996 4 Lenoir-Rhyne Decatur, Ga. 22 15 Elliott, Ezokiel RB 6-0 228 7/22/1995 6 Penn State Stafford, N.J. 23 19 Grier, Will QB 6-1 215 4/3/1995 6 Penn State Stafford, N.J. 23 19 Grier, Will QB 6-1 215 4/3/1995 5 Westy Wignia Davidson, N.C. 27 13 Jones, Jack DB 5-10 185 1/2/11997 4 Alabama Dadvidson, N.C. 27 </td <td></td>											
49 Cardona, Joe LS 6.3 245 4/16/1992 9 Navy El Cajon, Calif. 16 16 Cunningham, Malik QB 6-1 198 10/6/1993 R Louisville Montgomery, Ala. 11 2 Davigas, Demario WR 5-8 192 12/26/2000 R Liberty Jacksonville, Fia. 19 21 Dugger, Kyle DB 6-2 222 3/22/1995 8 Ohio State Stafford, N.J. 23 28 Gesicki, Mike TE 6-6 245 10/3/1995 6 Penn State Stafford, N.J. 23 29 GotdChaux, Davon DL 6-3 330 11/11/1994 7 Louisiana State Plaquemine, La. 26 29 Jackson, J.C. CB 6-1 198 11/17/1994 8 Arkansas Little Rock, Ark. 30 13 Jones, Jack DB 5-11 180 12/20/1997 2 Arizona State Laby Ville,											
16 Cunningham, Malik QB 6-1 198 10/6/1998 R Lousville Montgomery, Ala. 17 12 Davis, Cody DB 6-2 205 6/6/1983 11 Texas Tech Stephenville, Texas 18 13 Dugger, Kyle DB 6-2 222 3/22/1996 4 Lenoir-Rhyne Decatur, Ga. 21 14 Elliott, Ezeklel RB 6-0 228 7/22/1995 8 Ohio State St. Louis, Mo. 22 15 Elliott, Ezeklel RB 6-0 228 7/22/1995 5 Vest Virginia Davidson, N.C. 22 16 Gridchaux, Davon DL 6-3 30 11/11/1994 7 Louisiana State Las Vegas, Nev. 29 17 Gadchaux, Davon L 6-4 198 11/17/1995 6 Maryland Immokales, Fia. 31 31 Jones, Jonathan DB 5-10 185 9/20/1993 3 Alabama Jack											
22 Davis, Cody DB 6-2 205 6/6/1989 11 Texas Tech Stephenville, Texas 18 81 Douglas, Demario WR 5-8 192 12/8/2000 R Liberty Jacksonville, Fla. 19 15 Elliott, Ezeklel RB 6-0 228 7/22/1995 8 Ohio State St. Louis, Mo. 22 15 Gedsick, Mike TE 6-6 242 10/3/1995 6 Penn State Stafford, N.J. 23 19 Grier, Will QB 6-1 125 4/3/1995 6 Wern State Stafford, N.J. 28 19 Grier, Will QB 6-1 198 11/17/1990 13 Arizona State Las Vegas, Nev. 29 29 Jackson, J.C. CB 6-1 198 11/17/1990 13 Arizona State Las Vegas, Nev. 29 21 Jackson, J.C. CB 5-10 185 9/20/1993 A Alabama Dadeville, Ala. <td< td=""><td>-</td><td> ,</td><td></td><td></td><td></td><td></td><td></td><td></td><td>•</td><td></td><td></td></td<>	-	,							•		
81 Douglas, Demario WR 5-8 192 12/8/2000 R Liberty Jacksonville, Fla. 19 23 Dugger, Kyle DB 6-2 222 3/2/1996 4 Lenoir-Rhyne Decatur, Ga. 21 23 Edich-Laxkie RB 6-0 222 3/2/1995 8 Ohio State St. Louis, Mo. 22 24 Godchaux, Davon DL 6-3 330 11/11/1994 7 Louislana State Stafford, N.J. 23 25 Godchaux, Davon DL 6-4 315 3/1/11994 7 Arkansas Little Rock, Ark. 30 29 Jackson, J.C. CB 6-1 198 11/11/1995 6 Maryland Immokalee, Fla. 31 31 Jones, Jack DB 5-11 180 1/2/01997 2 Arizona State Long Beach, Cailf. 37 31 Jones, Mac QB 5-11 180 1/2/2/1997 2 Alabama Jacksonville, Fla		•									
23 Dugger, Kyle DB 6-2 222 3/22/1996 4 Lenoir-Rhyne Decatur, Ga. 21 15 Elliott, Ezekiel RB 6-0 228 7/22/1995 8 Ohio State St. Louis, Mo. 22 392 Godchaux, Davon DL 6-3 330 11/11/1994 7 Louislana State Plaquemine, La. 26 19 Grier, Will OB 6-1 215 4/3/1995 5 West Virginia Davidson, N.C. 27 3 Guy Sr., Lawrence DL 6-4 315 3/1/1990 13 Arizona State Las Vegas, Nev. 29 3 Jens, Jack DB 6-11 198 11/1/1/1997 4 Alabama Dadeville, Ala. 33 3 Jenes, Jack DB 5-10 185 9/20/1993 8 Auburn Carroliton, Ga. 38 10 Jones, Mac QB 6-3 200 9/5/1998 3 Alabama Jacksonville, Fla.											
15 Elliott, Ezokiel RB 6-0 228 7/22/1995 8 Ohio State St. Louis, Mo. 22 88 Gesicki, Mike TE 6-6 245 10/3/1995 6 Penn State Stafford, N.J. 23 93 Godzhaw, Davon DL 6-3 330 11/11/1994 7 Louisiana State Plaquemine, La. 26 93 Guy Sr, Lavrence DL 6-4 315 31/71/1990 13 Arizona State Las Vegas, Nev. 27 93 Guy Sr, Lavrence DL 6-4 315 31/71/1994 8 Arizona State Las Vegas, Nev. 29 31 Jennings, Anfernee LB 6-3 225 5/1/1997 4 Alabama Dadewille, Ala. 33 31 Jones, Jonathan DB 5-11 180 12/20/1997 2 Arizona State Long Beach, Calif. 37 31 Jones, Mac QB 6-3 220 9/5/1998 3 Alabama Jackson/lle, Fla. 41 49 Lowe, Vederian OL 6-3									· ·		
88 Gesicki, Mike TE 6.6 245 10/3/1995 6 Penn State Stafford, N.J. 23 82 Godchaux, Davon DL 6-3 330 11/11/1994 7 Louislana State Plaquemine, La. 24 91 Grier, Will QB 6-1 215 4/3/1995 5 West Virginia Davidson, N.C. 29 93 Gackson, J.C. CB 6-1 138 1/11/1994 8 Arkansas Little Rock, Ark. 30 92 Jackson, J.C. CB 6-1 188 11/17/1995 6 Maryland Immokalee, Fla. 31 31 Jones, Jack DB 5-10 185 9/20/1993 8 Auburn Carrolton, Ga. 38 10 Jones, Mac QB 6-3 220 4/17/1999 2 Aitsons Carrolton, Ga. 38 30 Mapu, Marte LB 6-3 230 11/16/1994 8 Louisana State Dalas, Texas <t< td=""><td></td><td></td><td></td><td></td><td></td><td></td><td></td><td></td><td></td><td></td><td></td></t<>											
92 Godchaux, Davon DL 6-3 330 11/11/1994 7 Louisiana State Plaquemine, La. 26 19 Grier, Will QB 6-1 215 4/3/1995 5 West Virginia Davidson, N.C. 27 93 Guy Sr, Lawrence DL 6-4 315 3/1/11/1990 13 Arizona State Lak Vegas, Nev. 29 85 Henry, Hunter TE 6-5 258 12/7/1994 8 Arkansas Little Rock, Ark. 30 29 Jackson, J.C. CB 6-1 188 11/17/1997 4 Alabama Dadeville, Ala. 33 13 Jones, Jack DB 5-10 185 9/20/1993 8 Auburn Carroliton, Ga. 33 13 Jones, Mac QB 6-3 20 4/17/1999 2 Illinois Rockford, Ill. 45 68 Mafi, Atonio OL 6-3 30 10/20/2000 R UCLA Balas, Texas <t< td=""><td></td><td></td><td></td><td></td><td></td><td></td><td>-</td><td></td><td></td><td></td><td></td></t<>							-				
19 Grier, Will QB 6-1 215 4/3/1995 5 West Virginia Davidson, N.C. 27 93 Guy Sr., Lawrence DL 6-4 315 3/17/1990 13 Arizona State Las Vegas, Nev. 29 94 Menny, Hunter TE 6-5 255 12/17/1994 S Arkansas Little Rock, Ark. 30 13 Jennings, Anfernee LB 6-3 255 5/1/1997 4 Alabama Dadeville, Ala. 33 14 Jones, Jack DB 5-10 180 12/20/1997 2 Arizona State Long Beach, Calif. 37 31 Jones, Mac QB 6-3 220 9/5/1998 3 Alabama Jacksonville, Fla. 44 50 Lowe, Vederian OL 6-6 320 4/17/1999 2 Illinois Rockford, Ill. 45 56 Mafi, Atonio OL 6-3 350 12/10/1993 9 Starford Dallas, Texas <td></td> <td>,</td> <td></td> <td></td> <td></td> <td></td> <td>-</td> <td></td> <td>,</td> <td></td> <td></td>		,					-		,		
33 Guy Sr., Lawrence DL 6-4 315 3/17/1990 13 Arizona Štate Las Vegas, Nev. 29 85 Henry, Hunter TE 6-5 258 12/7/1994 8 Arkansas Little Rock, Ark. 30 29 Jackson, J.C. CB 6-1 198 11/17/1995 6 Maryland Immokalee, Fla. 31 31 Jones, Jack DB 5-11 185 9/20/1997 2 Arizona State Long Beach, Calif. 37 31 Jones, Jack DB 5-11 185 9/20/1993 8 Auburm Carrolton, Ga. 38 30 Jones, Mac QB 6-3 320 1/18/1999 2 Illinois Rockford, Ill. 45 59 Mafi, Atonio OL 6-3 330 10/20/2000 R UCLa Shoreview, Calif. 48 30 Mapu, Marte LB 6-3 230 11/8/1999 R Sacramento State Dallas, Texas		,									
85 Henry, Hunter TE 6-5 258 12/7/1994 8 Arkansas Little Rock, Ark. 30 29 Jackson, J.C. CB 6-1 198 11/17/1995 6 Maryland Immokalee, Fla. 31 33 Jennings, Anfernee LB 6-3 255 5/1/1997 4 Alabama Dadeville, Ala. 33 31 Jones, Jack DB 5-11 180 12/20/1997 2 Arizona State Long Beach, Calif. 37 31 Jones, Mac QB 6-3 220 9/5/1998 3 Alabama Jacksonville, Fla. 41 41 Sove, Vederian OL 6-6 320 4/1/171999 R Sacramento State Hawtonne, Ca. 49 58 Mafi, Atonio OL 6-3 330 10/20/2000 R UCLA Shoreview, Calif. 48 30 Mapu, Marte LB 6-3 250 1/2/0/1933 Stanford Dalas, Texas 55											
29 Jackson, J.C. CB 6-1 198 11/17/1995 6 Maryland Immokalee, Fla. 31 33 Jennings, Anfernee LB 6-3 255 5/1/1997 4 Alabama Dadeville, Ala. 33 31 Jones, Jack DB 5-11 185 9/20/1993 8 Auburn Carroliton, Ga. 38 10 Jones, Mac QB 6-3 220 9/5/1998 3 Alabama Jacksonville, Fla. 41 59 Lowe, Vederian OL 6-6 320 4//17/1999 2 Illinois Rockford, III. 45 68 Mafi, Atonio OL 6-3 30 10/20/2000 R UCLA Shoreview, Calif. 48 30 Mapu, Marte LB 6-3 230 11/8/1999 R Sacramento State Hawhorne, Ca. 55 71 Onwenu, Mike OL 6-3 350 12/10/1993 9 Louisville Louisville, Ko. 62											
33 Jennings, Anfernee LB 6-3 255 5/1/1997 4 Alabama Dadeville, Ala. 33 13 Jones, Jack DB 5-11 180 12/20/1997 2 Arizona State Long Beach, Calif. 37 31 Jones, Jack DB 5-10 185 9/20/1993 8 Auburn Carrollton, Ga. 38 30 Jones, Mac QB 6-3 220 9/5/198 3 Alabama Jacksonville, Fla. 41 59 Lowe, Vederian OL 6-6 320 4/17/1999 2 Illinois Rockford, Ill. 45 68 Mafi, Atonio OL 6-3 230 10/20/2000 R UCLA Shoreview, Calif. 48 30 Mapu, Marte LB 6-3 230 11/2/1993 9 Starford Dallas, Texas 55 14 Montgomery II, Ty RB 6-0 220 1/22/1993 9 Louisville, Ku. 60 60							-				
13 Jones, Jack DB 5-11 180 12/20/1997 2 Arizona State Long Beach, Calif. 37 31 Jones, Jonathan DB 5-10 185 9/20/1993 8 Auburn Carrollton, Ga. 38 10 Jones, Mac QB 6-3 220 9/5/1998 3 Alabama Jacksonville, Fla. 41 15 Lowe, Vederian OL 6-6 320 4/17/1999 2 Illinois Rockford, Ill. 45 68 Mafi, Atonio OL 6-3 330 10/202000 R UCLA Shoreview, Calif. 48 30 Mapu, Marte LB 6-3 230 11/8/1999 R Sacramento State Hawthorne, Ca. 49 2 Mills, Jalen DB 6-0 220 1/2/19193 9 Stanford Dallas, Texas 55 14 Montgomery II, Ty RB 6-0 220 1/2/19193 9 Louisville, Ky. 62 5 Peppers, Jabrill DB 5-11 217 10/4/1995 7 </td <td></td> <td>-</td>											-
31 Jones, Jonathan DB 5-10 185 9/20/1993 8 Auburn Carollton, Ga. 38 10 Jones, Mac QB 6-3 220 9/5/1998 3 Alabama Jacksonville, Fla. 41 15 Lowe, Vederian OL 6-6 320 4/17(1999 2 Illinois Rockford, Ill. 45 68 Mafi, Atonic OL 6-3 330 10/20/2000 R UCLA Shoreview, Calif. 48 30 Mapu, Marte LB 6-3 230 11/8/1999 R Sacramento State Hawthorne, Ca. 49 2 Mills, Jalen DB 6-0 220 1/2/1994 8 Louisalas Texas 59 71 Onwenu, Mike OL 6-3 350 12/10/1997 4 Michigan Detroit, Mich. 60 1 Parker, DeVante WR 6-3 215 1/20/1993 9 Louisville Louisville, Ky. 62		• ·									
10 Jones, Mac QB 6-3 220 9/5/1998 3 Alabama Jacksonville, Fla. 41 59 Lowe, Vederian OL 6-6 320 4/17/1999 2 Illinois Rockford, Ill. 45 68 Mafi, Atonio OL 6-3 330 10/20/2000 R UCLA Shoreview, Calif. 48 30 Mapu, Marte LB 6-3 230 11/8/1999 R Sacramento State Hauthorne, Ca. 49 2 Mills, Jalen DB 6-0 200 4/6/1994 8 Louisiana State Dallas, Texas 55 14 Montgomery II, Ty RB 6-0 220 1/2/101997 4 Michigan Detroit, Mich. 60 1 Parker, DeVante WR 6-3 215 1/20/1993 9 Louisville Louisville, Ky. 62 5 Peppers, Jabrill DB 5-11 217 10/4/1998 Northwest Missouri St. Wayneox/lew, Marce							_				-
59 Lowe, Vederian OL 6-6 320 4/17/1999 2 Illinois Rockford, II. 45 68 Mafi, Atonio OL 6-3 330 10/20/2000 R UCLA Shoreview, Calif. 48 30 Mapu, Marte LB 6-3 230 11/8/1999 R Sacramento State Hawthorne, Ca. 49 2 Millis, Jalen DB 6-0 200 1/2/19193 9 Stanford Dallas, Texas 55 14 Montgomery II, Ty RB 6-0 220 1/2/10/1997 4 Michigan Detroit, Mich. 60 1 Parker, DeVante WR 6-3 215 1/2/10/1997 4 Michigan Detroit, Mich. 62 5 Peppers, Jabrill DB 5-11 217 10/4/1995 7 Michigan Paramus, N.J. 67 21 Phillips, Adrian DB 5-11 218 3/28/1992 10 Texas Garland, Texas <t< td=""><td></td><td></td><td></td><td></td><td></td><td></td><td>-</td><td></td><td></td><td></td><td></td></t<>							-				
68 Mafi, Átonio OL 6-3 330 10/20/2000 R UCLA Shoreview, Calif. 48 30 Mapu, Marte LB 6-3 230 11/8/1999 R Sacramento State Hawthorne, Ca. 49 2 Mills, Jalen DB 6-0 200 4/6/1994 8 Louisiana State Dallas, Texas 55 14 Montgomery II, Ty RB 6-0 220 1/2/1/1993 9 Stanford Dallas, Texas 59 71 Onwenu, Mike OL 6-3 350 12/10/1997 4 Michigan Detroit, Mich. 60 1 Parker, DeVante WR 6-3 215 1/20/1993 9 Louisville Louisville, Ky. 62 5 Peppers, Jabrill DB 5-11 217 10/4/1995 7 Michigan Parker, No. 63 7 Ryland, Chad K 6-0 195 10/15/1999 R Maryland Lebanon, Pa. 71							-				
30 Mapu, Marte LB 6-3 230 11/8/1999 R Sacramento State Hawthome, Ca. 49 2 Mills, Jalen DB 6-0 200 4/8/1994 8 Louisiana State Dallas, Texas 55 14 Montgomery II, Ty RB 6-0 220 1/22/1993 9 Stanford Dallas, Texas 59 71 Onvenu, Mike OL 6-3 350 12/10/1997 4 Michigan Detroit, Mich. 60 1 Parker, DeVante WR 6-3 215 1/20/1997 4 Michigan Paramus, N.J. 67 21 Philips, Adrian DB 5-11 217 10/4/1995 7 Michigan Paramus, N.J. 67 21 Philips, Adrian DB 5-11 217 10/15/1999 R Maryland Lebanon, Pa. 71 21 Philips, Chad K 6-0 195 10/15/1999 R Easterm Michigan Bromont, Calif.											
2 Milis, Jalen DB 6-0 200 4/6/1994 8 Louisiana State Dallas, Texas 55 14 Montgomery II, Ty RB 6-0 220 1/22/1993 9 Stanford Dallas, Texas 59 71 Onwenu, Mike OL 6-3 350 12/10/1997 4 Michigan Detroit, Mich. 60 1 Parker, DeVante WR 6-3 215 1/20/1993 9 Louisville Louisville, Ky. 62 5 Peppers, Jabrill DB 5-11 217 10/4/1995 7 Michigan Paramus, N.J. 67 21 Phillips, Adrian DB 5-11 208 3/28/1992 10 Texas Garland, Texas 68 68 Roberts, Sam DL 6-5 300 4/14/1998 R Maryland Lebanon, Pa. 71 41 Schooler, Brenden DB 6-1 215 10/15/1999 R Maryland Lebanon, Pa.			-					-			-
14 Montgomery II, Ty RB 6-0 220 1/22/1993 9 Stanford Dallas, Texas 59 71 Onwenu, Mike OL 6-3 350 12/10/1997 4 Michigan Detroit, Mich. 60 1 Parker, DeVante WR 6-3 215 1/20/1993 9 Louisville Louisville, Ky. 62 5 Peppers, Jabrill DB 5-11 217 10/4/1995 7 Michigan Paranus, N.J. 67 21 Phillips, Adrian DB 5-11 218 3/28/1992 10 Texas Garland, Texas 68 96 Roberts, Sam DL 6-5 300 4/14/1998 2 Northwest Missouri St. Waynesville, Mo. 69 37 Ryland, Chad K 6-0 195 10/15/1999 R Maryland Lebanon, Pa. 71 41 Schooler, Brenden DB 6-1 210 5/3/01/997 2 Texas Dana Point, Calif. 76 18 Stater, Matthew WR 6-0 205		• •									
71 Onwenu, Mike OL 6-3 350 12/10/1997 4 Michigan Detroit, Mich. 60 1 Parker, DeVante WR 6-3 215 1/20/1993 9 Louisville Louisville, Ky. 62 5 Peppers, Jabrill DB 5-11 217 10/4/1995 7 Michigan Paramus, N.J. 67 11 Phillips, Adrian DB 5-11 208 3/28/1992 10 Texas Garland, Texas 68 96 Roberts, Sam DL 6-5 300 4/14/1998 2 Northwest Missouri St. Waynesville, Mo. 69 37 Ryland, Chad K 6-0 195 10/15/1999 R Maryland Lebanon, Pa. 76 141 Scholer, Brenden DB 6-1 210 5/30/1997 2 Texas Dana Point, Calif. 77 7 Smith-Schuster, JuJu WR 6-1 215 11/22/1996 7 Southern California Lon							•				
1 Parker, DeVante WR 6-3 215 1/20/1993 9 Louisville Louisville, Ky. 62 5 Peppers, Jabrill DB 5-11 217 10/4/1995 7 Michigan Paramus, N.J. 67 21 Phillips, Adrian DB 5-11 210 3/28/1992 10 Texas Garland, Texas 68 66 Roberts, Sam DL 6-5 300 4/14/1998 2 Northwest Missouri St. Waynesville, Mo. 69 37 Ryland, Chad K 6-0 195 10/15/1999 R Maryland Lebanon, Pa. 71 41 Schooler, Brenden DB 6-1 215 11/22/1996 7 Southern California Long Beach, Calif. 80 62 Sow, Sidy OL 6-5 318 6/10/1998 R Eastern Michigan Bromont, Quebec 81 38 Stevenson, Rhamondre RB 6-2 227 2/23/1998 3 Oklahoma							-				
5 Peppers, Jabrill DB 5-11 217 10/4/1995 7 Michigan Paramus, N.J. 67 21 Phillips, Adrian DB 5-11 208 3/28/1992 10 Texas Garland, Texas 68 96 Roberts, Sam DL 6-5 300 4/14/1998 2 Northwest Missouri St. Waynesville, Mo. 69 37 Ryland, Chad K 6-0 195 10/15/1999 R Maryland Lebanon, Pa. 71 41 Schooler, Brenden DB 6-1 210 5/30/1997 2 Texas Dana Point, Calif. 76 18 Slater, Matthew WR 6-0 205 9/9/1985 16 UCLA Anaheim, Calif. 80 62 Sow, Sidy OL 6-5 318 6/10/1998 R Eastern Michigan Bromont, Quebec 81 38 Stevenson, Rhamondre RB 6-0 227 2/23/1998 2 Chattanooga Knoxville,		,					-				
21 Phillips, Adrian DB 5-11 208 3/28/1992 10 Texas Garland, Texas 68 96 Roberts, Sam DL 6-5 300 4/14/1998 2 Northwest Missouri St. Waynesville, Mo. 69 37 Ryland, Chad K 6-0 195 10/15/1999 R Maryland Lebanon, Pa. 71 14 Schooler, Brenden DB 6-1 210 5/30/1997 2 Texas Dana Point, Calif. 76 18 Slater, Matthew WR 6-0 205 9/9/1985 16 UCLA Anaheim, Calif. 77 7 Smith-Schuster, JuJu WR 6-1 215 11/22/1996 7 Southern California Long Beach, Calif. 80 62 Sow, Sidy OL 6-5 318 6/10/1998 R Eastern Michigan Bromont, Quebec 81 83 Stevenson, Rhamondre RB 6-0 227 2/23/1998 3 Oklahoma											
96 Roberts, Sam DL 6-5 300 4/14/1998 2 Northwest Missouri St. Waynesville, Mo. 69 37 Ryland, Chad K 6-0 195 10/15/1999 R Maryland Lebanon, Pa. 71 41 Schooler, Brenden DB 6-1 210 5/30/1997 2 Texas Dana Point, Calif. 76 18 Stater, Matthew WR 6-0 205 9/9/1985 16 UCLA Anaheim, Calif. 77 7 Smith-Schuster, JuJu WR 6-1 215 11/22/1996 7 Southern California Long Beach, Calif. 80 62 Sow, Sidy OL 6-5 318 6/10/1998 R Eastern Michigan Bromont, Quebec 81 83 Stevenson, Rhamondre RB 6-0 227 2/23/1998 3 Oklahoma Las Vegas, Nev. 84 69 Strange, Cole OL 6-5 310 7/31/1998 2 Chattanooga											
37 Ryland, Chad K 6-0 195 10/15/1999 R Maryland Lebanon, Pa. 71 41 Schooler, Brenden DB 6-1 210 5/30/1997 2 Texas Dana Point, Calif. 76 18 Slater, Matthew WR 6-0 205 9/9/1985 16 UCLA Anaheim, Calif. 76 7 Smith-Schuster, JuJu WR 6-1 215 11/22/1996 7 Southern California Long Beach, Calif. 80 62 Sow, Sidy OL 6-5 318 6/10/1998 R Eastern Michigan Bromont, Quebec 81 38 Stevenson, Rhamondre RB 6-0 227 2/23/1998 3 Oklahoma Las Vegas, Nev. 84 69 Strange, Cole OL 6-5 310 7/31/1998 2 Chattanooga Knoxville, Tenn. 85 48 Tavai, Jahlani LB 6-3 240 9/18/1998 Hawaii Inglewood, Calif.											
41 Schooler, Brenden DB 6-1 210 5/30/1997 2 Texas Dana Point, Calif. 76 18 Slater, Matthew WR 6-0 205 9/9/1985 16 UCLA Anaheim, Calif. 77 7 Smith-Schuster, JuJu WR 6-1 215 11/22/1996 7 Southern California Long Beach, Calif. 80 2 Sow, Sidy OL 6-5 318 61/0/1998 R Eastern Michigan Bromont, Quebec 81 38 Stevenson, Rhamondre RB 6-0 227 2/23/1998 3 Oklahoma Las Vegas, Nev. 84 69 Strange, Cole OL 6-5 310 7/3/1998 2 Chattanooga Knoxville, Tenn. 85 48 Tavai, Jahlani LB 6-2 255 9/28/1996 F Hawaii Inglewood, Calif. 86 55 Uche, Josh LB 6-3 240 9/18/1998 4 Michigan Miami, Fla.							-				
18 Slater, Matthew WR 6-0 205 9/9/1985 16 UCLA Anaheim, Calif. 7 Smith-Schuster, JuJu WR 6-1 215 11/22/1996 7 Southern California Long Beach, Calif. 80 62 Sow, Sidy OL 6-5 318 6/10/1998 R Eastern Michigan Bromont, Quebec 81 83 Stevenson, Rhamondre RB 6-0 227 2/23/1998 3 Oklahoma Las Vegas, Nev. 84 69 Strange, Cole OL 6-5 310 7/31/1998 2 Chattanooga Knoxville, Tenn. 85 48 Tavai, Jahlani LB 6-2 255 9/28/1996 5 Hawaii Inglewood, Calif. 86 51 Uche, Josh LB 6-3 240 9/18/1998 4 Michigan Miami, Fla. 90 26 Wade, Shaun CB 6-1 195 9/16/1998 3 Ohio State Jacksonville, Fla.	-										
7 Smith-Schuster, JuJu WR 6-1 215 11/22/1996 7 Southern California Long Beach, Calif. 80 62 Sow, Sidy OL 6-5 318 6/10/1998 R Eastern Michigan Bromont, Quebec 81 38 Stevenson, Rhamondre RB 6-0 227 2/23/1998 3 Oklahoma Las Vegas, Nev. 84 69 Strange, Cole OL 6-5 310 7/3/1/1998 2 Chattanooga Knoxville, Tenn. 85 48 Tavai, Jahlani LB 6-2 255 9/28/1996 5 Hawaii Inglewood, Calif. 86 51 Thornton, Tyquan WR 6-2 185 8/7/2000 2 Baylor Miami, Fla. 80 55 Uche, Josh LB 6-3 240 9/16/1998 3 Ohio State Jacksonville, Fla. 91 90 Kiekoin DE 6-5 290 1/20/1999 R Georgia Tech Garne					-						
62 Sow, Sidy OL 6-5 318 6/10/1998 R Eastern Michigan Brownot, Quebec 81 38 Stevenson, Rhamondre RB 6-0 227 2/23/1998 30 Oklahoma Las Vegas, Nev. 84 69 Strange, Cole OL 6-5 310 7/3/1/1998 2 Chattanooga Knoxville, Tenn. 85 48 Tavai, Jahlani LB 6-2 255 9/28/1996 5 Hawaii Inglewood, Calif. 86 51 Thornton, Tyquan WR 6-2 185 8/7/2000 2 Baylor Miami, Fla. 88 55 Uche, Josh LB 6-3 240 9/18/1998 4 Michigan Miami, Fla. 90 26 Wade, Shaun CB 6-1 195 9/16/1998 3 Ohio State Jacksonville, Fla. 91 99 White, Keion DE 6-5 290 1/20/1999 R Georgia Tech Garner, N.C.											
38 Stevenson, Rhamondre RB 6-0 227 2/23/1998 3 Oklahoma Las Vegas, Nev. 84 69 Strange, Cole OL 6-5 310 7/31/1998 2 Chattanooga Knoxville, Tenn. 85 48 Tavai, Jahlani LB 6-2 255 9/28/1996 5 Hawaii Inglewood, Calif. 86 11 Thornton, Tyquan WR 6-2 185 87//2000 2 Baylor Miami, Fla. 88 55 Uche, Josh LB 6-3 240 9/18/1998 4 Michigan Miami, Fla. 90 26 Wade, Shaun CB 6-1 195 9/16/1998 3 Ohio State Jacksonville, Fla. 91 99 White, Keion DE 6-5 290 1/20/1999 R Georgia Tech Garner, N.C. 92 3 Wilson Sr., Mack LB 6-1 2/4/1999 5 Alabama Montgomery, Ala. 93									• ·		
69 Strange, Cole OL 6-5 310 7/31/1998 2 Chattanooga Knoxville, Tenn. 85 48 Tavai, Jahlani LB 6-2 255 9/28/1996 5 Hawaii Inglewood, Calif. 86 11 Thornton, Tyquan WR 6-2 185 8/7/2000 2 Baylor Miami, Fla. 88 55 Uche, Josh LB 6-3 240 9/18/1998 4 Michigan Miami, Fla. 90 26 Wade, Shaun CB 6-1 195 9/16/1998 3 Ohio State Jacksonville, Fla. 91 99 White, Keion DE 6-5 290 1/20/1999 R Georgia Tech Garner, N.C. 92 3 Wilson Sr., Mack LB 6-1 246 2/14/1998 5 Alabama Montgomery, Ala. 93 91 Wilse Jr., Deatrich DL 6-6 280 7/26/194 7 Arkansas Carroliton, Texas										1	
48 Tavai, Jahlani LB 6-2 255 9/28/1996 5 Hawaii Inglewood, Calif. 86 11 Thornton, Tyquan WR 6-2 185 8/7/2000 2 Baylor Miami, Fla. 88 55 Uche, Josh LB 6-3 240 9/18/1998 4 Michigan Miami, Fla. 90 26 Wade, Shaun CB 6-1 195 9/16/1998 3 Ohio State Jacksonville, Fla. 91 99 White, Keion DE 6-5 290 1/20/1999 R Georgia Tech Garner, N.C. 92 3 Wilson Sr., Mack LB 6-1 246 2/14/1998 5 Alabama Montgomery, Ala. 93 91 Wilse Jr., Deatrich DL 6-6 280 7/26/194 7 Arkansas Carrollton, Texas 96							-			1	
11 Thornton, Tyquan WR 6-2 185 8/7/2000 2 Baylor Miami, Fla. 88 55 Uche, Josh LB 6-3 240 9/18/1998 4 Michigan Miami, Fla. 90 26 Wade, Shaun CB 6-1 195 9/16/1998 3 Ohio State Jacksonville, Fla. 91 99 White, Keion DE 6-5 290 1/20/1999 R Georgia Tech Garner, N.C. 92 3 Wilson Sr., Mack LB 6-1 246 2/14/1998 5 Alabama Montgomery, Ala. 93 91 Wise Jr., Deatrich DL 6-6 280 7/26/1994 7 Arkansas Carrollton, Texas 96										1	
55 Uche, Josh LB 6-3 240 9/18/1998 4 Michigan Miami, Fla. 90 90 26 Wade, Shaun CB 6-1 195 9/16/1998 3 Ohio State Jacksonville, Fla. 91									• •	1	
26 Wade, Shaun CB 6-1 195 9/16/1998 3 Ohio Štate Jacksonville, Fla. 91 99 White, Keion DE 6-5 290 1/20/1999 R Georgia Tech Garner, N.C. 92 3 Wilson Sr., Mack LB 6-1 246 2/14/1998 5 Alabama Montgomery, Ala. 93 91 Wise Jr., Deatrich DL 6-6 280 7/26/1994 7 Arkansas Carrollton, Texas 96										1	
99 White, Keion DE 6-5 290 1/20/1999 R Georgia Tech Garner, N.C. 92 3 Wilson Sr., Mack LB 6-1 246 2/14/1998 5 Alabama Montgomery, Ala. 93 93 91 Wise Jr., Deatrich DL 6-6 280 7/26/1994 7 Arkansas Carrollton, Texas 96								•		1	
3 Wilson Sr., Mack LB 6-1 246 2/14/1998 5 Alabama Montgomery, Ala. 93 93 91 Wise Jr., Deatrich DL 6-6 280 7/26/1994 7 Arkansas Carrollton, Texas 96											-
91 Wise Jr., Deatrich DL 6-6 280 7/26/1994 7 Arkansas Carrollton, Texas 96										-	
										1	
4 Zappe, Balley QB 6-1 215 4/26/1999 2 Western Kentucky Victoria, Texas 99										1	
	4	∠appe, Balley	QВ	6-1	215	4/26/1999	Z	western Kentucky	victoria, l'exas	1	99

PRAC	TICE SQUAD								PRA	CTICE SQUAD
#	NAME	POS	HT	WT	BORN	YR	COLLEGE	H.S. HOMETOWN	#	NAME
24	Bledsoe, Joshuah	S	5-11	207	12/30/1998	3	Missouri	Houston, Texas	24	Joshuah Bledsoe
35	Borders, Breon	СВ	6-0	189	7/22/1995	6	Duke	Statesville, N.C.	34	Patrick Taylor
52	Bradley-King, William	DL	6-4	248	12/22/1997	3	Baylor	Kansas Citry, Mo.	35	Breon Borders
65	Ferentz, James	OL	6-2	290	6/5/1998	8	lowa	Iowa City, Iowa	36	Kevin Harris
44	Giles-Harris, Joe	LB	6-2	234	4/1/1997	3	Duke	Montvale, N.J.	42	Azizi Hearn
36	Harris, Kevin	RB	5-10	225	11/17/2000	2	South Carolina	Hinesville, Ga.	43	Calvin Munson
42	Hearn, Azizi	СВ	6-1	204	6/5/1999	R	UCLA	Oceanside, Calif.	44	Joe Giles-Harris
97	Hill, Trysten	DL	6-3	310	3/25/1998	5	Central Florida	Live Oak, Fla.	52	William Bradley-King
75	McDermott, Conor	OL	6-8	310	10/19/1992	7	UCLA	Nashville, Tenn.	64	Andrew Stueber
43	Munson, Calvin	LB	6-0	240	12/27/1994	5	San Diego State	St. Charles, Mo.	65	James Ferentz
70	Pharms Jr., Jeremiah	DL	6-3	300	10/16/1996	1	Friends	Stockton, Calif.	66	Kody Russey
83	Reagor, Jalen	WR	5-11	197	1/2/1999	4	тси	Waxahachie, Texas	70	Jeremiah Pharms Jr.
66	Russey, Kody	OL	6-2	295	5/14/1998	2	Houston	Burleson, Texas	75	Conor McDermott
87	Sokol, Matt	TE	6-5	258	11/9/1995	1	Michigan State	Rochester Hills, Mich.	83	Jalen Reagor
64	Stueber, Andrew	OL	6-6	318	7/1/1999	2	Michigan	Darien, Conn.	87	Matt Sokol
34	Taylor, Patrick	RB	6-1	217	4/29/1998	3	Memphis	Humble, Texas	97	Trysten Hill

RESE	RVE/INJURED								RESE	RVE/INJURED
#	NAME	POS	HT	WT	BORN	YR	COLLEGE	H.S. HOMETOWN	#	NAME
29	Bolden, Isaiah	CB	6-2	205	12/16/1999	R	Jackson State	Tampa, Fla.	6	Christian Gonzalez
95	Ekuale, Daniel	DL	6-3	310	1/13/1994	5	Washington State	Pago Pago, Amer. Samoa	9	Matthew Judon
6	Gonzalez, Christian	СВ	6-2	205	6/28/2002	R	Oregon	The Colony, Texas	25	Marcus Jones
25	Jones, Marcus	DB	5-8	188	10/22/1998	2	Houston	Enterprise, Ala.	29	Isaiah Bolden
9	Judon, Matthew	LB	6-3	270	8/15/1992	8	Grand Valley State	West Bloomfield, Mich.	50	Raekwon McMillan
50	McMillan, Raekwon	LB	6-2	250	11/17/1995	7	Ohio State	Hinesville, Ga.	72	Tyrone Wheatley Jr.
82	Nixon, Tre	WR	6-2	190	1/26/1998	1	Central Florida	Viera, Fla.	74	Riley Reiff
74	Reiff, Riley	OL	6-6	310	12/1/1988	12	lowa	Parkston, S.D.	82	Tre Nixon
72	Wheatley Jr., Tyrone	OL	6-6	320	2/4/1997	1	Stony Brook	Buffalo, N.Y.	95	Daniel Ekuale
									DECE	
	RVE/PUP LIST									RVE/PUP LIST
#	NAME	POS	HT	WT	BORN	YR	COLLEGE	H.S. HOMFTOWN	#	NAME

8/16/1993

265

HEAD COACH: BILL BELICHICK

DE 6-2

Flowers, Trey

ASSISTANTS: Cam Achord, Special Teams Coordinator; Brian Belichick, Safeties; Steve Belichick, Linebackers; V'Angelo Bentley, NFL Coaching Fellowship/Defense; Troy Brown, Wide Receivers/Kickoff Returners; Moses Cabrera, Head Strength and Conditioning; DeMarcus Covington, Defensive Line; Ross Douglas, Wide Receivers; Joe Houston, Special Teams Assistant; Keith Jones, NFL Coaching Fellowship/Defense; Joe Judge, Assistant Head Coach; Adrian Klemm, Offensive Line; Will Lawing, Tight Ends; Deron Mayo, Strength and Conditioning Assistant; Jerod Mayo, Linebackers; Bill O'Brien, Offensive Coordinator/Quarterbacks; Mike Pellegrino, Cornerbacks; Evan Rothstein, Assistant Quarterbacks; Vinnie Sunseri, Running Backs; Billy Yates, Assistant Offensive Line.

9 Arkansas

98

2023 NUMERICAL ROSTER

	October 24, 2023												
#	NAME	POS	HT	WT	AGE	YR	COLLEGE	HOW ACQ.					
1	DeVante Parker	WR	6-3	215	30	9	Louisville	TR (MIA)-22					
2	Jalen Mills	DB	6-0	200	29	8	Louisiana State	UFA (PHI)-21					
3	Mack Wilson Sr.	LB	6-1	246	25	5	Alabama	TR (CLE)-22					
4	Bailey Zappe	QB	6-1	215	24	2	Western Kentucky	D4-22					
5	Jabrill Peppers	DB	5-11	217	28	7	Michigan	UFA (NYG)-22					
7	JuJu Smith-Schuster	WR	6-1	215	26	7	Southern California	UFA (KC)-23					
8	Ja'Whaun Bentley	LB	6-2	250	27	6	Purdue	D5-18					
10	Mac Jones	QB	6-3	220	25	3	Alabama	D1-21					
11	Tyquan Thornton	WR	6-2	185	23	2	Baylor	D2-22					
13	Jack Jones	DB	5-11	180	25	2	Arizona State	D4a-22					
14	Ty Montgomery II	RB	6-0	220	30	9	Stanford	UFA (NO)-22					
15	Ezekiel Elliott	RB	6-0	228	28	8	Ohio State	FA-23					
16	Malik Cunningham	QB	6-1	198	25	R	Louisville	FA-23					
17	Bryce Baringer	P	6-3	215	24	R	Michigan State	D6b-23					
18	Matthew Slater	WR	6-0	205	38	16	UCLA	D5-08					
19	Will Grier	QB	6-1	215	28	5	West Virginia	FA-23					
21	Adrian Phillips	DB	5-11	208	28 31	10	Texas	UFA (LAC)-20					
22	Cody Davis	DB	6-2	205	34	11	Texas Tech	UFA (JAX)-20					
23	Kyle Dugger	DB	6-2	203	27	4	Lenoir-Rhyne	D2a-20					
26	Shaun Wade	СВ	6-1	195	25	3	Ohio State	TR (BAL)-21					
27	Myles Bryant	DB	5-9	192	25	4	Washington	FA-20					
29	J.C. Jackson	СВ	6-1	192	23	6	Maryland	TR (LAC)-23					
30	Marte Mapu	LB	6-3	230	27	R	Sacramento State	D3-23					
31				185	23 30	к 8							
31	Jonathan Jones	DB LB	5-10 6-3	255	30 26	8 4	Auburn Alabama	FA-16 D3a-20					
37	Anfernee Jennings	К	6-0	255 195		4 R							
37	Chad Ryland	к RB	6-0 6-0	227	24 25	к 3	Maryland Oklahoma	D4b-23 D4-21					
41	Rhamondre Stevenson Brenden Schooler	DB	6-0 6-1	227	25 26	2	Texas	FA-22					
41	Chris Board	LB	6-2	210	28	6	North Dakota State						
45 48	Jahlani Tavai	LB	6-2	244 255	28 27	5	Hawaii	UFA (DET)-23 FA-21					
40	Joe Cardona	LS	6-2	255	31	9	Navy	D5-15					
49 55	Joe Cardona Josh Uche	LS	6-3	245	25	4	Navy Michigan	D2b-20					
59	Vederian Lowe	OL	6-6	320	25 24	2	Illinois						
59 60				320		2		TR (MIN)-23					
	David Andrews	C	6-3		31		Georgia	FA-15					
62	Sidy Sow	OL	6-5	318	25	R	Eastern Michigan	D4c-23					
67	Jake Andrews	C	6-3	308	23	R	Troy	D4a-23					
68	Atonio Mafi	OL	6-3	330	23	R	UCLA	D5-23					
69	Cole Strange	OL	6-5	310	25	2	Chattanooga	D1-22					
71	Mike Onwenu	OL	6-3	350	25	4	Michigan -	D6a-20					
76	Calvin Anderson	OL	6-5	305	27	5	Texas	UFA (DEN)-23					
77	Trent Brown	OL	6-8	370	30	9	Florida	TR (LV)-21					
80	Kayshon Boutte	WR	6-0	197	21	R	Louisiana State	D6a-23					
81	Demario Douglas	WR	5-8	192	22	R	Liberty	D6c-23					
84	Kendrick Bourne	WR	6-1	205	28	7	Eastern Washington	UFA (SF)-21					
85	Hunter Henry	TE	6-5	258	28	8	Arkansas	UFA (LAC)-21					
86	Pharaoh Brown	TE	6-5	246	29	6	Oregon	FA-23					
88	Mike Gesicki	TE	6-6	245	28	6	Penn State	UFA (MIA)-23					
90	Christian Barmore	DL	6-5	315	24	3	Alabama	D2-21					
91	Deatrich Wise Jr.	DL	6-6	280	29	7	Arkansas	D4-17					
92	Davon Godchaux	DL	6-3	330	28	7	Louisiana State	UFA (MIA)-21					
93	Lawrence Guy Sr.	DL	6-4	315	33	13	Arizona State	UFA (BAL)-17					
96	Sam Roberts	DL	6-5	300	25	2	Northwest Missouri St.	D6b-22					
99	Keion White	DE	6-5	290	24	R	Georgia Tech	D2-23					

PRACTICE SQUAD # NAME COLLEGE POS ΗT WT AGE YR HOW ACQ. Joshuah Bledsoe 5-11 207 24 Missouri D6-21 24 s 3 34 Patrick Taylor RB 6-1 217 25 3 Memphis FA-23 35 Breon Borders СВ 6-0 189 28 6 Duke FA-23 36 Kevin Harris RB 5-10 225 22 2 South Carolina D6-22 42 Azizi Hearn СВ 6-1 204 24 R UCLA FA-23 43 Calvin Munson LB 6-0 240 28 5 San Diego State FA-22 26 25 24 44 Joe Giles-Harris LB 6-2 234 3 Duke FA-23 52 William Bradley-King DE 6-4 248 3 Baylor FA-23 64 Andrew Stueber OL 6-6 318 Michigan D7-22 2 34 25 65 James Ferentz OL 6-2 290 8 FA-17 Iowa 66 Kody Russey 6-2 295 2 FA-22 OL Houston 70 Jeremiah Pharms Jr. DL 6-3 300 27 Friends FA-23 1 75 Conor McDermott OL 6-8 310 31 7 UCLA FA-22 83 Jalen Reagor WR 5-11 197 24 4 FA-23 тси 87 Matt Sokol TE 6-5 258 27 1 Michigan State CW (DET)-22 97 Trysten Hill DL 6-3 310 25 Central Florida FA-23 5

RESE	RVE/INJURED							
#	NAME	POS	HT	WT	AGE	YR	COLLEGE	DATE
6	Christian Gonzalez	CB	6-2	205	21	R	Oregon	(10/7/23)
9	Matthew Judon	LB	6-3	270	31	8	Grand Valley State	(10/14/23)
25	Marcus Jones	DB	5-8	188	25	2	Houston	(9/22/23)
29	Isaiah Bolden	CB	6-2	205	23	R	Jackson State	(8/29/23)
50	Raekwon McMillan	LB	6-2	250	27	7	Ohio State	(5/25/23)
72	Tyrone Wheatley Jr.	OL	6-6	320	26	1	Stony Brook	(10/14/23)
74	Riley Reiff	OL	6-6	310	34	12	Iowa	(10/21/23)
82	Tre Nixon	WR	6-2	190	25	1	Central Florida	(8/23/23)
95	Daniel Ekuale	DL	6-3	310	29	5	Washington State	(9/26/23)

RESE	RVE/PUP LIST							
#	NAME	POS	HT	WT	AGE	YR	COLLEGE	HOW ACQ.
98	Trey Flowers	DE	6-2	265	30	9	Arkansas	FA-23

2023 POSITIONAL ROSTER

	V				October 24, 2	023		
					DEFENSE (2			
#		POS	HT	WT	BORN	YR	COLLEGE	H.S. HOMETOWN
90	ISIVE LINE (6) Barmore, Christian	DL	6-5	315	7/28/1999	3	Alabama	Philadelphia, Pa.
92	Godchaux, Davon	DL	6-3	330	11/11/1994	7	Louisiana State	Plaquemine, La.
93	Guy Sr., Lawrence	DL	6-4	315	3/17/1990	13	Arizona State	Las Vegas, Nev.
96	Roberts, Sam	DL	6-5	300	4/14/1998	2	Northwest Missouri St.	Waynesville, Mo.
99	White, Keion	DE	6-5	290	1/20/1999	R	Georgia Tech	Garner, N.C.
91	Wise Jr., Deatrich	DL	6-6	280	7/26/1994	7	Arkansas	Carrollton, Texas
	ACKER (7)				0/04/4006			
8 45	Bentley, Ja'Whaun Board, Chris	LB LB	6-2 6-2	250 244	8/24/1996	6 6	Purdue North Dakota State	Glenarden, Md. Orlando, Fla.
33	Jennings, Anfernee	LB	6-3	244	7/23/1995 5/1/1997	4	Alabama	Dadeville, Ala.
30	Mapu, Marte	LB	6-3	230	11/8/1999	R	Sacramento State	Hawthorne, Calif.
48	Tavai, Jahlani	LB	6-2	255	9/28/1996	5	Hawaii	Inglewood, Calif.
55	Uche, Josh	LB	6-3	240	9/18/1998	4	Michigan	Miami, Fla.
3	Wilson Sr., Mack	LB	6-1	246	2/141998	5	Alabama	Montgomery, Ala.
	ISIVE BACK (11)							
27 22	Bryant, Myles Davis, Cody	DB DB	5-9 6-2	192 205	1/2/1998 6/6/1989	4 11	Washington Texas Tech	Pasadena, Calif Stephenville, Texas
22	Dugger, Kyle	DB	6-2	203	3/22/1996	4	Lenoir-Rhyne	Decatur, Ga.
29	Jackson, J.C.	CB	6-1	198	11/17/1995	6	Maryland	Immokalee, Fla.
13	Jones, Jack	DB	5-11	180	12/20/1997	2	Arizona State	Long Beach, Calif.
31	Jones, Jonathan	DB	5-10	185	9/20/1993	8	Auburn	Carrollton, Ga.
2	Mills, Jalen	DB	6-0	200	4/6/1994	8	Louisiana State	Dallas, Texas
5	Peppers, Jabrill	DB	5-11	217	10/4/1995	7	Michigan	Paramus, N.J.
21	Phillips, Adrian	DB	5-11	208	3/28/1992	10	Texas	Garland, Texas
41 26	Schooler, Brenden Wade, Shaun	DB CB	6-1 6-1	210 195	5/30/1997 9/16/1998	2 3	Texas Ohio State	Dana Point, Calif. Jacksonville, Fla.
20		0	0-1	173	9/16/1998 OFFENSE (2			
#	NAME	POS	HT	wт	BORN	YR	COLLEGE	H.S. HOMETOWN
OFFEN	ISIVE LINE (9)							
76	Anderson, Calvin	OL	6-5	305	3/25/1996	5	Texas	Austin, Texas
60	Andrews, David	C	6-3	300	7/10/1992	9	Georgia	Johns Creek, Ga.
67 77	Andrews, Jake	C OL	6-3 6-8	308	11/11/1999	R 9	Troy Florida	Millbrook, Ala.
59	Brown, Trent Lowe, Vederian	OL	6-6	370 320	4/13/1993 4/17/1999	2	Illinois	Albany, Ga. Rockford, III.
68	Mafi, Atonio	OL	6-3	330	10/20/2000	R	UCLA	Shoreview, Calif.
71	Onwenu, Mike	OL	6-3	350	12/10/1997	4	Michigan	Detroit, Mich.
62	Sow, Sidy	OL	6-5	318	6/10/1998	R	Eastern Michigan	Bromont, Quebec
69	Strange, Cole	OL	6-5	310	7/31/1998	2	Chattanooga	Knoxville, Tenn.
	TERBACK (4)					_		
16	Cunningham, Malik	QB	6-1	198	10/6/1998	R	Louisville	Montgomery, Ala.
19 10	Grier, Will Jones, Mac	QB QB	6-1 6-3	215 220	4/3/1995 9/5/1998	5 3	West Virginia Alabama	Davidson, N.C. Jacksonville, Fla.
4	Zappe, Bailey	QB	6-1	215	4/26/1999	2	Western Kentucky	Victoria, Texas
	RECEIVER (7)	45	• -	210	1,20,2555	-	in estern nemeality	
84	Bourne, Kendrick	WR	6-1	205	8/4/1995	7	Eastern Washington	Portland, Ore.
80	Boutte, Kayshon	WR	6-0	197	5/7/2002	R	Louisiana State	New Iberia, La.
81	Douglas, Demario	WR	5-8	192	12/8/2000	R	Liberty	Jacksonville, Fla.
1	Parker, DeVante	WR	6-3	215	1/20/1993	9 16	Louisville UCLA	Louisville, Ky.
18 7	Slater, Matthew Smith-Schuster, JuJu	WR WR	6-0 6-1	205 215	9/9/1985 11/22/1996	7	Southern California	Anaheim, Calif. Long Beach, Calif.
11	Thornton, Tyquan	WR	6-2	185	8/7/2000	2	Baylor	Miami, Fla.
RUNN	ING BACK (3)				.,,		.,.	· · ·
15	Elliott, Ezekiel	RB	6-0	228	7/22/1995	8	Ohio State	St. Louis, Mo.
14	Montgomery II, Ty	RB	6-0	220	1/22/1993	9	Stanford	Dallas, Texas
38 TTCHI	Stevenson, Rhamondre	RB	6-0	227	2/23/1998	3	Oklahoma	Las Vegas, Nev.
TIGH 1 86	END (3) Brown, Pharaoh	TE	6-5	246	5/4/1994	6	Oregon	Lyndhurst, Ohio
88	Gesicki, Mike	TE	6-6	246	10/3/1994	6	Penn State	Stafford, N.J.
85	Henry, Hunter	TE	6-5	258	12/7/1994	8	Arkansas	Little Rock, Ark.
					SPECIALISTS			
#	NAME	POS	HT	WT	BORN	YR	COLLEGE	H.S. HOMETOWN
	ALISTS (3)		6.2	215	4/20/10000	~	Mishings Chata	Denting Mich
17 49	Baringer, Bryce Cardona, Joe	P LS	6-3 6-3	215 245	4/26/1999 4/16/1992	R 9	Michigan State Navy	Pontiac, Mich. El Cajon, Calif.
37	Ryland, Chad	K	6-0	195	10/15/1992	R	Maryland	Lebanon, Pa.
					ESERVE/INJUR			
#	NAME	POS	HT	WT	BORN	YR	COLLEGE	H.S. HOMETOWN
	RVE/INJURED (9)							
29	Bolden, Isaiah	CB	6-2	205	12/16/1999	R	Jackson State	Tampa, Fla.
95	Ekuale, Daniel	DL	6-3	310	1/13/1994	5	Washington State	Pago Pago, American Samoa
6 25	Gonzalez, Christian Jones, Marcus	CB DB	6-2 5-8	205 188	6/28/2002 10/22/1998	R 2	Oregon Houston	The Colony, Texas Enterprise, Ala.
25 9	Judon, Matthew	LB	5-0 6-3	270	8/15/1998	2 8	Grand Valley State	West Bloomfield, Mich.
50	McMillan, Raekwon	LB	6-2	250	11/17/1995	7	Ohio State	Hinesville, Ga.
82	Nixon, Tre	WR	6-2	190	1/26/1998	1	Central Florida	Viera, Fla.
74	Reiff, Riley	OL	6-6	310	12/1/1988	12	Iowa	Parkston, S.D.
11	Thornton, Tyquan	WR	6-2	185	8/7/2000	2	Baylor	Miami, Fla.
72	Wheatley Jr., Tyrone	OL	6-6	320	2/4/1997	1	Stony Brook	Buffalo, N.Y.
#	NAME	POC	UT		ESERVE/PUP L			H S HOMETOWN
	NAME RVE/PUP LIST (1)	POS	HT	WT	BORN	YR	COLLEGE	H.S. HOMETOWN
98	Flowers, Trey	DE	6-2	265	8/16/1993	9	Arkansas	Huntsville, Ala.
	, -1	•						

10



How The Patriots Were Built

UPDATED: October 24, 2023

OF DAILD.	October 24, 2023			DOOVIE AND EIDET VEAD
<u>YEAR</u> 2008	DRAFTEES (25) Matthew Slater (5)	<u>VETERAN FREE AGENTS (17)</u>	WAIVERS (0) / <u>TRADES (6)</u>	ROOKIE AND FIRST-YEAR <u>FREE AGENTS (5)</u>
2015	Joe Cardona (5)			David Andrews (fa)
2016				Jonathan Jones (fa)
2017	Deatrich Wise Jr. (4)	Lawrence Guy Sr. (7) (GB)		
2018	Ja'Whaun Bentley (5)			
2020	Kyle Dugger (2a) Josh Uche (2b) Anfernee Jennings (3a) Mike Onwenu (6a)	Cody Davis (fa) (STL) Adrian Phillips (fa) (SD)		Myles Bryant (fa)
2021	Mac Jones (1) Christian Barmore (2) Rhamondre Stevenson (4)	Kendrick Bourne (fa) (SF) Davon Godchaux (5) (MIA) Hunter Henry (2) (LAC) Jalen Mills (7) (PHI) Jahlani Tavai (2) (DET)	Trent Brown (7) (tr-LV) Shaun Wade (5) (tr-BAL)	
2022	Cole Strange (1) Tyquan Thornton (2) Jack Jones (4a) Bailey Zappe (4c) Sam Roberts (6b)	Ty Montgomery (3) (GB) Jabrill Peppers (1) (CLE)	DeVante Parker (1) (tr-MIA) Mack Wilson Sr. (5) (tr-CLE)	Brenden Schooler (fa)
2023	Keion White (2) Marte Mapu (3) Jake Andrews (4a) Chad Ryland (4b) Sidy Sow (4c) Atonio Mafi (5) Kayshon Boutte (6a) Bryce Baringer (6b) Demario Douglas (6c)	Calvin Anderson (fa) (NE) Chris Board (fa) (BAL) Pharaoh Brown (fa) (OAK) Ezekiel Elliott (1) (DAL) Mike Gesicki (2) (MIA) Will Grier (3) (CAR) JuJu Smith-Schuster (2) (PIT)	J.C. Jackson (fa) (tr-LAC) Vederian Lowe (6) (tr-MIN)	Malik Cunningham (fa)
NOTE: Team in parenthesis is the player's original team (#) – indicates round drafted (fa) – indicates non-drafted free agents		RESERVE/INJURED Isaiah Bolden (7) Daniel Ekuale (fa) (CLE) Christian Gonzalez (1) Marcus Jones (3) Matthew Judon (5) (BAL) Raekwon McMillan (2) (MIA) Riley Reiff (1) (DET) Tre Nixon (7) Tyrone Wheatley (fa) (tr-CLE)	RESERVE/PUP LIST Cody Davis (fa) (STL) Trey Flowers (4) (NE)	



Unofficial depth chart compiled by Patriots Media Relations

WR:	1 DeVante Parker	OFFENSE 84 Kendrick Bourne	80 Kayshon Boutte 18 Matthew Slater	
LT:	77 Trent Brown	76 Calvin Anderson		
LG:	69 Cole Strange	<u>68</u> <u>Atonio Mafi</u>		
C:	60 David Andrews	67 Jake Andrews		
RG:	62 Sidy Sow	<u>68</u> <u>Atonio Mafi</u>		
RT:	71 Mike Onwenu	59 Vederian Lowe		
TE:	85 Hunter Henry	88 Mike Gesicki	86 Pharaoh Brown	
WR:	7 JuJu Smith-Schuster	11 Tyquan Thornton	81 Demario Douglas	
QB:	10 Mac Jones	4 Bailey Zappe	19 Will Grier <u>16</u> <u>Malik Cunningham</u>	
RB:	15 Ezekiel Elliott	14 Ty Montgomery II		
RB:	38 Rhamondre Stevenso			
LE:	91 Deatrich Wise Jr.	DEFENSE 96 Sam Roberts		
DL:	92 Davon Godchaux	96 Sam Roberts		
DL:	90 Christian Barmore	99 Keion White		
RE:	93 Lawrence Guy Sr.	99 Keion White		
LB:	33 Anfernee Jennings	55 Josh Uche	45 Chris Board	
LB:	8 Ja'Whaun Bentley	3 Mack Wilson Sr.		
LB:	48 Jahlani Tavai	<u>30</u> Marte Mapu		
LCB:	31 Jonathan Jones	13 Jack Jones	26 Shaun Wade	
RCB:	29 J.C. Jackson	27 Myles Bryant		
S:	23 Kyle Dugger	21 Adrian Phillips	41 Brenden Schooler	
S:	5 Jabrill Peppers	2 Jalen Mills SPECIAL TEAMS	22 Cody Davis	
K:	37 Chad Ryland	SPECIAL TEAMS		
Р:	17 Bryce Baringer			
H:	17 Bryce Baringer			
PR:	5 Jabrill Peppers	81 Demario Douglas		
KR:	14 Ty Montgomery II	27 Myles Bryant		
LS:	49 Joe Cardona	PRONUNICATION GU	TDE	
Bryco	Baringer	BEAR-ringer	Mike Onwenu	oh-WHEN-new
	naun Bentley	ja-WHAN	Jabrill Peppers	juh-BRILL
	non Boutte	KAY-shawn BOO-tee	Chad Ryland	RYE-lind
Joe C	ardona	car-DOAN-a	Sidy Sow	sih-TEE sew
	Cunningham	MAH-leek	Rhamondre Stevenson	ruh-MON-dray
	Gesicki P. Codebouw	guh-SICK-ee	Jahlani Tavai Tuguan Thornton	ja-LAN-EE TAH-vie
	n Godchaux o Mafi	duh-VAHN GOD-chaw MA-fee	Tyquan Thornton Josh Uche	tie-QUAN OO-chay
	Mapu	mar-TAY mah-PU	Deatrich Wise Jr.	DEE-tritch
Jalen	•	JAY-lin	Bailey Zappe	ZAPP-ee
		10		

12



2023 TRANSACTIONS

UPDATED: OCTOBER 24, 2023

JAI

JANULARY 2022		
JANUARY 2023 1/10/2023	Hall, Terez	Signed to a future contract
1/10/2023	Hawkins, Brad	Signed to a future contract
1/10/2023 1/10/2023	Howerton, Hayden Mosely, Quandre	Signed to a future contract Signed to a future contract
	Munson, Calvin	Signed to a future contract
1/10/2023	Nixon, Tre	Signed to a future contract
1/10/2023 1/10/2023	Pharms Jr., Jeremiah Ray, LaBryan	Signed to a future contract Signed to a future contract
1/10/2023	Sokol, Matt	Signed to a future contract
1/10/2023	Taylor, J.J.	Signed to a future contract
1/10/2023 1/12/2023	Washington, Scotty Randle Jr., Rodney	Signed to a future contract Signed to a future contract
1/18/2023	Fatukasi, Olakunle	Signed to a future contract
1/24/2023 1/30/2023	Murray, Bill Bowden Jr., Lynn	Signed to a future contract Signed to a future contract
FEBRUARY 2023 2/15/2023	Hayes, Tae	Released
2/15/2023	Nordin, Quinn	Released
2/15/2023 2/17/2023	Wilkerson, Kristian Ray, LaBryan	Released Released
	Ray, Labiyan	Released
MARCH 2023 3/3/2023	Howerton, Hayden	Released
3/10/2023	McCourty, Devin	Reserve/Retired
3/10/2023	Bailey, Jake	Released
3/15/2023 3/16/2023	Smith, Jonnu Anderson, Calvin	Traded to Atlanta Signed
3/16/2023	Hoyer, Brian	Released
3/17/2023 3/17/2023	Peppers, Jabrill Robinson, James	Re-signed Signed
3/17/2023	Smith-Schuster, JuJu	Signed
3/20/2023	Gesicki, Mike	Signed
3/20/2023	Reiff, Riley Wilson Sr., Mack	Signed Re-signed
3/21/2023	Cardona, Joe	Re-signed
3/21/2023	Davis, Cody	Re-signed
3/22/2023 3/23/2023	Board, Chris Ekuale, Daniel	Signed Re-signed
3/23/2023	Waitman, Corliss	Signed
APRIL 2023		
4/5/2023	Cajuste, Yodny	Re-signed
4/13/2023 4/17/2023	McSorley, Trace Bryant, Myles	Signed Re-signed
4/27/2023	Gonzalez, Christian	Drafted
4/28/2023 4/28/2023	White, Keion Mapu, Marte	Drafted Drafted
4/29/2023	Andrews, Jake	Drafted
4/29/2023	Ryland, Chad	Drafted
4/29/2023 4/29/2023	Sow, Sidy Mafi, Atonio	Drafted Drafted
4/29/2023	Boutte, Kayshon	Drafted
4/29/2023 4/29/2023	Baringer, Bryce Douglas, Demario	Drafted Drafted
4/29/2023	Speed, Ameer	Drafted
4/29/2023	Bolden, Isaiah	Drafted
MAY 2023 5/9/2023	Haves Tao	Cianad
5/10/2023	Hayes, Tae Bowden Jr., Lynn	Signed Released
5/12/2023	Ryland, Chad	Signed/Draft Choice
5/12/2023 5/12/2023	Sow, Sidy Mafi, Atonio	Signed/Draft Choice Signed/Draft Choice
5/12/2023	Boutte, Kayshon	Signed/Draft Choice
5/12/2023	Baringer, Bryce	Signed/Draft Choice
	Douglas, Demario Speed, Ameer	Signed/Draft Choice Signed/Draft Choice
5/12/2023	Bolden, Isaiah	Signed/Draft Choice
5/12/2023 5/12/2023	Cunningham, Malik Heilig, Jourdan	Signed Signed
5/12/2023	Lumpkin, Johnny	Signed
5/18/2023	Cajuste, Yodny Tavai, Justus	Released Signed
	Andrews, Jake	Signed/Draft Choice
5/25/2023	Firkser, Anthony	Signed
5/25/2023	McMillan, Raekwon	Placed on Reserve/Injured
JUNE 2023 6/2/2023	Tavai, Justus	Released
6/5/2023	Lee, Ed	Signed
6/12/2023	Tavia, Justus	Signed
6/12/2023	Hayes, Tae Robinson, James	Released Released
6/12/2023	Mapu, Marte	Signed/Draft Choice
JULY 2023		
7/21/2023	Gonzalez, Christian	Signed/Draft Choice
7/21/2023 7/24/2023	White, Keion Fagot, Diego	Signed/Draft Choice Signed
7/25/2023	Hurd, Jalen	Signed
AUGUST 2023		
8/1/2023	Pitts, Thyrick	Claimed off Waivers (Chicago)
8/1/2023 8/2/2023	Hurd, Jalen Lee, Ed	Reserve/Retired Released
8/3/2023	Hall, Terez	Released
8/8/2023 8/10/2023	Flowers, Trey Giles-Harris Joe	Signed Signed
8/10/2023 8/12/2023	Giles-Harris, Joe Marable, C.J.	Signed

AUGUST 2023	(Continued)	
8/12/2023	Vanterpool, Micah	Signed
8/12/2023 8/12/2023	Fatukasi, Olakunle Heilig, Jourdan	Released Released
8/15/2023	Wells, Carson	Signed
8/15/2023 8/15/2023	Addington, Tucker Mitchell, DaMarcus	Released Released
8/16/2023	Elliott, Ezekiel	Signed
8/22/2023 8/22/2023	McCall, Marquan Nixon, Tre	Claimed off Waivers (Carolina) Released
8/23/2023	McCall, Marquan	Released
8/23/2023 8/27/2023	Nixon, Tre Wheatley Jr., Tyrone	Placed on Reseve/Injured Acquired Via Trade (Cleveland)
8/27/2023	Strong Jr., Pierre	Traded to Cleveland
8/27/2023 8/27/2023	Davis Jr., Carl Fagot, Diego	Released Released
8/27/2023	Hawkins, Brad	Released
8/27/2023 8/27/2023	Lumpkin, Johnny Marable, C.J.	Released Released
8/27/2023	Mosely, Quandre	Released
8/27/2023 8/27/2023	Randle Jr., Rodney Tavai, Justus	Released Released
8/27/2023	Vanterpool, Micah	Released
8/27/2023 8/27/2023	Washington, Scotty Wells, Carson	Released Released
8/28/2023	Lowe, Vederian	Acquired Via Trade (Minnesota)
8/28/2023 8/28/2023	McSorley Waitman, Corliss	Released Released
8/29/2023	Folk, Nick	Traded to Tennessee
8/29/2023 8/29/2023	Bolden, Isaiah McDermott, Conor	Placed on Reserve/Injured Placed on Reserve/Injured
8/29/2023	Davis, Cody	Placed on Reserve/PUP List
8/29/2023 8/29/2023	Flowers, Trey Bledsoe, Joshuah	Placed on Reserve/PUP List Released
8/29/2023	Cunningham, Malik	Released
8/29/2023	Ferentz, James	Released Released
8/29/2023 8/29/2023	Firkser, Anthony Giles-Harris, Joe	Released
8/29/2023 8/29/2023	Harris, Kevin Hines Chasen	Released Released
8/29/2023	Montgomery II, Ty	Released
8/29/2023 8/29/2023	Munson, Calvin Murray, Bill	Released Released
8/29/2023	Perkins, Ronnie	Released
8/29/2023 8/29/2023	Pharms Jr. Jeremiah Pitts, Thyrick	Released Released
8/29/2023	Russey, Kody	Released
8/29/2023 8/29/2023	Sokol, Matt Stueber, Andrew	Released Released
8/29/2023	Taylor, J.J.	Released
8/29/2023 8/29/2023	Webb, Raleigh Zappe, Bailey	Released Released
8/30/2023	Bledsoe, Joshuah	Signed to the practice squad
8/30/2023 8/30/2023	Brown, Pharaoh Cunningham, Malik	Signed to the practice squad Signed to the practice squad
8/30/2023	Ferentz, James	Signed to the practice squad
8/30/2023 8/30/2023	Giles-Harris, Joe Harris, Kevin	Signed to the practice squad Signed to the practice squad
8/30/2023	Montgomery II, Ty	Signed to the practice squad
8/30/2023 8/30/2023	Munson, Calvin Perkins, Ronnie	Signed to the practice squad Signed to the practice squad
8/30/2023	Pitts, Thyrick	Signed to the practice squad
8/30/2023 8/30/2023	Russey, Kody Sokol, Matt	Signed to the practice squad Signed to the practice squad
8/30/2023	Stueber, Andrew	Signed to the practice squad
8/30/2023 8/30/2023	Waitman, Corliss Zappe, Bailey	Signed to the practice squad Signed to the practice squad
8/31/2023	Corral, Matt	Claimed off Waivers (Carolina)
8/31/2023	Thornton, Tyquan	Placed on Reserve/Injured
SEPTEMBER 2023	Luther, T.J.	Cianad to the practice caused
9/1/2023 9/1/2023	Reagor, Jalen	Signed to the practice squad Signed to the practice squad
9/1/2023 9/4/2023	Pitts, Thyrick Brown, Pharaoh	Released from the practice squad Signed from the practice squad
9/4/2023	Pharms Jr. Jeremiah	Signed to the practice squad
9/4/2023 9/8/2023	Reiff, Riley McDermott, Conor	Placed on Reserve/Injured Released from Reserve/Injured
9/9/2023	Montgomery II, Ty	Signed from the practice squad
9/9/2023 9/9/2023	Zappe, Bailey Corral, Matt	Signed from the practice squad Placed on Exempt/Left Squad
9/9/2023	Jones, Jack	Placed on Reserve/Injured
9/9/2023 9/12/2023	Munson, Calvin Munson, Calvin	Elevated to the active roster Reverted back to the practice squad
9/13/2023	Book, Ian	Signed to the practice squad
9/13/2023 9/16/2023	Hooper, William Munson, Calvin	Signed to the practice squad Elevated to the active roster
9/16/2023	Reagor, Jalen	Elevated to the active roster
9/18/2023 9/18/2023	Munson, Calvin Reagor, Jalen	Reverted back to the practice squad Reverted back to the practice squad
9/18/2023	Book, Ian	Released from the practice squad
9/18/2023 9/21/2023	Corral, Matt Borders, Breon	Released Signed to the practice squad
9/21/2023	Hearn, Azizi	Signed to the practice squad
9/23/2023 9/23/2023	Grier, Will Jones, Marcus	Signed from Cincinati practice squad Placed on Reserve/Injured
9/26/2023	Ekuale, Daniel	Placed on Reserve/Injured
9/26/2023 9/27/2023	Hooper, William Jones, Manny	Released from the practice squad Signed to the practice squad
9/30/2023	Pharms Jr. Jeremiah	Elevated to the active roster
OCTOBER 2023		
10/2/2023	Pharms Jr. Jeremiah	Reverted back to the practice squad

SEP

Signed to the practice squad Signed to the practice squad Released from the practice squad Signed from the practice squad Placed on Reserve/Injured Signed from the practice squad Signed from the practice squad Placed on Reserve/Injured Elevated from the practice squad Placed on Reserve/Injured Elevated to the active roster Reverted back to the practice squad Signed to the practice squad Reverted back to the practice squad Signed to the active roster Reverted back to the practice squad Released from the practice squad Released from the practice squad Signed to the practice squad



2023 TRANSACTIONS

OCTOBER 2023	(Continued)
10/4/2023	Hill, Trysten
10/4/2023	Waitman, Corliss
10/5/2023	Jackson, J.C.
10/7/2023	Reiff, Riley
10/7/2023	Pharms Jr., Jeremiah
10/7/2023	Gonzalez, Christian
10/9/2023	Pharms Jr., Jeremiah
10/14/2023	Judon, Matthew
10/14/2023	Wheatley Jr., Tyrone
10/14/2023	Thornton, Tyquan
10/14/2023	Cunningham, Malik
10/14/2023	Pharms Jr., Jeremiah
10/14/2023	Reagor, Jalen
10/16/2023	Pharms Jr., Jeremiah
10/16/2023	Reagor, Jalen
10/17/2023	McDermott, Conor
10/18/2023	Bradley-King, William
10/18/2023	Taylor, Patrick
10/18/2023	Jones, Manny
10/18/2023	Luther, T.J.
10/19/2023	Speed, Ameer
10/21/2023	Davis, Cody
10/21/2023	Jones, Jack
10/21/2023	Reiff, Riley
10/21/2023	Hill, Trysten
10/21/2023	Reagor, Jalen
10/23/2023	Hill, Trysten
10/23/2023	Reagor, Jalen

Signed to the practice squad Released from the practice squad Acquired Via Trade (LA Chargers) Activated to the 53-man roster Elevated to the active roster Placed on Reserve/Injured Reverted back to the practice squad Placed on Reserve/Injured Placed on Reserve/Injured Activated to the 33-man roster Signed from the practice squad Elevated to the active roster Reverted back to the practice squad Signed to the active roster Reverted back to the practice squad Signed to the practice squad Signed to the practice squad Released from the practice squad Signed to the practice squad Released from the practice squad Released on Reserve/Injured Elevated to the active roster Elevated to the active roster Reverted back to the practice squad Released from the practice squad Released to the active roster Reverted back to the practice squad



SERIES HISTORY

The New England Patriots and Miami Dolphins will square off for the second time in 2023 on Sunday. Miami beat New England, 24-17, at Gillette Stadium on Sept. 17. The two teams split the series in 2022, with the Patriots losing on opening day at Miami, 20-7, on Sept. 11, and then getting revenge with a 23-21 win at Gillette Stadium on Jan. 1.

While New England has the upper hand in home games against Miami, New England is just 17-41 in games played in Miami, including losses in their last three visits to Hard Rock Stadium. The Patriots last win in Miami was a 43-0 victory on Sept. 15, 2019.

The Dolphins and Patriots met for the first time in 1966 and began playing twice a year during the 1967 regular season, except in 1982 during a players' strike.

The two have played three times in the postseason, with New England holding a 2-1 advantage.

SERIES HISTORY

MIAMI 61, NEW ENGLAND 55 (Including New England 2, Miami 1 in Playoffs)

Record in New England				
Record in Foxborough				
Record in Boston				

Re

38-20 (Incl. 1-0 in playoffs) 36-18 (1-0) 2-2

cord in Miami				
Record at Dolphins / Hard Rock				
Record at Orange Bowl				

17-41 (Incl. 1-1 in playoffs) 13-23 3-18 (1-1)


Record in Tampa*1-0Season SweepsPatriots 10, Dolphins 14Season Splits31 (Most recent 2022)Bill Belichick vs. Miami27-22 (27-20 with New England)*A Miami home game was played in Tampa in 1969.

TALE OF THE TAPE

2023 Regular Season	New England	Miami 5-2	
Record	2-5		
Divisional Standings	4th	1st	
Total Yards Gained	2,060	3,236	
Total Offense (Rank)	294.3 (25)	462.3 (1)	
Rush Offense	85.4 (27)	162.3 (1)	
Pass Offense	208.9 (21)	300.0 (1)	
Points Per Game	14.2 (31)	34.3 (1)	
Total Yards Allowed	2,179	2,417	
Total Defense (Rank)	311.3 (9)	345.3 (21)	
Rush Defense	100.7 (13)	112.3 (19)	
Pass Defense	210.6 (12)	233.3 (21)	
Points Allowed/Game	25.3 (24)	26.7 (27)	
Possession Avg.	27:22	28:10	
Sacks Allowed/Yards Lost	15/97	10/59	
Sacks Made/Yards	13/95	24/163	
Total Touchdowns Scored	11	32	
Penalties Against/Yards	47/356	45/375	
Punts/Avg.	35/44.7	17/45.1	
Turnover Differential	-7 (30t)	-3 (23t)	

QUICK HITS

- Since Bill Belichick became the Patriots head coach in 2000, New England is 27-20 (.574) against Miami.
- Since 2000, the Patriots are 104-41 (.717) against AFC East opponents. New England is 27-20 against the Dolphins over that span, 37-10 against the New York Jets and 37-10 against the Buffalo Bills. The Patriots were 3-1 against Indianapolis from 2000 through 2001 when they were in the AFC East.



PATRIOTS AT MIAMI DOLPHINS CONNECTIONS

FORMER COLLEGE CONNECTIONS

A	NE NE NE NE MIA MIA MIA MIA MIA	DT Christian Barmore LB Anfernee Jennings QB Mac Jones LB Mack Wilson Sr. ST Asst. Joe Houston RB Coach Vinnie Sunseri G Lester Cotton Sr DT Raekwon Davis QB Tua Tagovailoa WR Jaylen Waddle DT Da'Shawn Hand Asst. ST Coach Brendan Farrell	2018-20* 2015-19* 2018-20* 2016-2018 2019 2011-13 *, 2019 2015-18 2015-18 2017-19* 2017-19* 2018-20* 2014-17 2013-18
14	NE	DL Deatrich Wise Jr.	2012-16
	MIA	OFF. Asst. Kolby Smith	2012
B	NE	WR Tyquan Thornton	2018-21
	MIA	DB Mark Milton	2018-22
Ľ	NE	OL Cole Strange	2016-21
	MIA	Asst. DL Coach Kenny Baker	2019
	MIA	Def. Asst. Steve Donatell	2018
	NE	CB Isaiah Bolden	2018-19
	MIA	QB James Blackmon	2017-20
G	NE	C David Andrews	2011-14
	NE	DB Ameer Speed	2017-21*
	MIA	LB Channing Tindall	2018-21*
	MIA	T Isaiah Wynn	2014-17
Gr	NE	Off. Coord. Bill O'Brien	1995-02
	MIA	ST Coord. Danny Crossman	1999-01
$\mathbf{J}_{\mathrm{U}}^{\mathrm{S}}$	NE	OT Vedarian Lowe	2018-21
	MIA	S Sydney Brown	2018-22
	MIA	Def. QC Mike Diangelo	2020
LSU	NE NE MIA MIA MIA MIA	DL Davon Godchaux WR Kayshon Boutte DB Jalen Mills LS Blake Ferguson LB Duke Riley OL Chasen Hines DT Rashard Lawrence	2014-16 2020-22 2012-15 2015-19* 2013-16 2018-21* 2016-19*
	NE	QB Malik Cunningham	2017-22
	NE	Devante Parker	2011-14
	MIA	T Geron Christian	2015-17
	MIA	Off. Asst. Kolby Smith	2014-18
MST E	NE	CB Shaun Wade	2017-20
	NE	LB Raekwon McMillan	2014-16*
	MIA	LB Jerome Bake	2015-17
O& Miss	NE	QB Matt Corral	2018-21
	NE	WR Tre Nixon	2016-17
	MIA	WR Braylon Sanders	2017-21
0	NE	CB Christian Gonzalez	2022
	NE	OL Coach Adrian Klemm	2022
	MIA	S Jevon Holland	2018-20
	MIA	S Verone McKinley III	2018-21

\bigcirc	NE	TE Mike Gesicki	2014-17
	MIA	TE Nick Bowers	2015-19
P	NE	LB Ja'Whaun Bentley	2014-17
	MIA	RB Raheem Mostert	2011-14
M	NE	CB J.C. Jackson	2016-17
	MIA	RB Jake Funk	2016-20
M	NE NE NE NE MIA MIA	OL Mike Onwenu DB Jabrill Peppers OL Andrew Steuber LB Josh Uche OT Tyrone Wheatley Jr. ST QC Coach Tyler Brown DE Chase Winovich	2016-19 2014-16 2017-21 2016-19 2015-17 2019 2014-18
R	NE	LB Coach Steve Belichick	Lacrosse; 2008-11
	MIA	TE Tyler Kroft	2011-14
	NE	RB Kevin Harris	2019-21
	MIA	DB Cam Smith	2019-22
¥	NE	OL Calvin Anderson	2018
	MIA	DB Brandon Jones	2016-19
	MIA	OL Connor Williams	2015-17
<u>Maka</u>	NE	OL Atonio Mafi	2018-22
	MIA	LB Jaelan Phillips	2017-18
ş	NE	DB Jack Jones	2016-17
	NE	WR Juju Smith-Schuster	2014-16
	MIA	OL Austin Jackson	2017-19
	MIA	DL Coach Austin Clark	2016-17
	MIA	DT Brandon Pili	2017-22
W	NE	DB Myles Bryant	2016-19
	MIA	RB Salvon Ahmed	2017-19
A.	NE	DL Daniel Ekuale	2013-17
	MIA	WR River Cracraft	2013-16
	NE	QB Bailey Zappe	2021
	MIA	Asst. DL Coach Kenny Baker	2020-22
\varsim 	NE	QB Will Grier	2016-18
	MIA	LB David Long Jr.	2015-18

PATRIOTS AT MIAMI DOLPHINS

		CONNE	CTIONS
		FORMER NFL	CONNECTIONS
Δ.Ε		ARDINALS	
CB Breon Borders DL Trysten Hill	2021 2022	WR Robbie Chosen 2022	HOUSTONTEXANSOL James Ferentz2014-15TE Coach Will Lawing2017-20OC/QBs Bill O'Brien2014-20TE Pharaoh Brown2020-21
LB Matthew Judon WR Ty Montgomery II DL Lawrence Guy LB Chris Board	2014-16 🧖 2018-21	S DeShon Elliott 2019-21 RB Raheem Mostert 2015 DT Zach Sieler 2018-19 CB Justin Bethel 2019	JACKSONVILLE JAGUARSDB Cody Davis2018-19CB Jalen Ramsey 2016-19DL Daniel Ekuale2020TE Kic Saubert 2020TE Matt Sokol2019, '21CB Parry Nickerson 2019LB Joe Giles-Harris2019-20CB Parry Nickerson 2019
OL Conor McDermott	2017-19	TE Tyler Kroft 2019-20 ST Coord. Danny Crossman 2013-1 PANTHERS	B LAS VEGAS RAIDERS OL Trent Brown 2019-20 G Lester Cotton 2019-22 TE Phonese Brown 2017
QB Will Grier	2020	DB Eli Apple 2020 WR Robbie Chosen 2020-22	LB Raekwon McMillan 2020 P Corliss Waitman 2021 CC Frank Smith 2018-20 TE Nick Bowers 2021
OL Riley Reiff CB Breon Borders	CHICAGO 2022 2022	BEARS RB Darrynton Evans 2022 WR Chase Claypool 2022-23	LOS ANGELES RAMS DB Cody Davis 2013-17 WRs Coach Wes Welker 2015
CI	NCINNAT	I BENGALS	NEW ORLEANS SAINTS
OL Riley Reiff	2021	CB Eli Apple 2021-22	WR Ty Montgomery II 2020-21 RB Coach Vinnie Sunseri 2014-15' T Teron Armstead 2013-21 DT Josiah Bronson 2021 CB Bryce Thompson 2021-22 OC Frank Smith 2010-14
TE Pharaoh Brown DB Jabrill Peppers OL Tyrone Wheatley Jr LB Mack Wilson Sr.	2019, 22 2017-18 2022 2019-22	T Kendall Lamm 2019-20 DE Emmanuel Ogbah 2016-18	LB Calvin Munson 2017-18 DB Jabrill Peppers 2019-21 Off. Asst./QB Joe Judge 2020-21
RB Ezekiel Elliott DL Tysten Hill QB Will Grier	DALLAS 2016-22 2019-22 2021-22	CB Kelvin Joseph 2021-22 OL Connor Williams 2018-21 WR Cedrick Wilson Jr. 2019-22	NEW YORK JETSOL Conor McDermott2019-22WR Ty Montgomery II2019WR Ty Montgomery II2019WR Ty Montgomery II2019WR Robbie Chosen 2016-19QB Mike White 2021-22TE Tyler Kroft 2021
S&C Asst. Deron Mayo OL Calvin Anderson		LB Bradley Chubb 2018-22 WR River Cracraft 2018-19 TE Eric Saubert (2021-22 LB Alexander Johnson 2018-21	PHILADELPHIA EAGLES DB Jalen Mills 2016-20 WR Jalen Reagor 2020-22 SAN FRANCISCO 49ERS
	DETROIT	Def. Coord. Vic Fangio 2019-21 Senior Asst. Wade Herman 2019-21 DBs Coach Renaldo Hill 2019-20 Assoc. HC/RBs Eric Studesville 2010-17*	WR Kendrick Bourne 2017-20 OL Trent Brown 2015-17 RB Coach Vinnie Sunseri 2016 WR River Cracraft 2020-21 RB Raheem Mostert 2016-21 RB Jeff Wilson Jr. 2018-22 HC Mike McDaniel 2017-21 AHC/TE Coach Jon Embree 2017-21
LB Jahlani Tavai TE Matt Sokol Asst. QB Coach	2019-20 2020^, 22	DL Da'Shawn Hand 2018-21	Off. Asst. Max McCaffrey 2017-19-player WR Coach Wes Welker 2019-21
Evan Rothstein Asst. OL Billy Yates DE Trey Flowers	2012-20 2018-20 2019-21	V PACKERS	TENNESSEE TITANS CB Breon Borders 2020-21 DL Da'Shawn Hand 2021-22 OL Kendall Lamm 2021 LB David Long Jr. 2019-22
WR Ty Montgomery II OL Coach Adrian Klemm	2015-18	QB/Pass game Coord. Darrell Bevell 2000-05 Off. Asst. Max McCaffrey 2016, 2017-player	

PATRIOTS AT MIAMI DOLPHINS

CONNECTIONS

PATRIOT TIES TO FLORIDA

QB Mac Jones	Hometown: Jacksonville, Fla.
DB Shaun Wade	Hometown: Jacksonville, Fla.
WR T.J. Luther	Hometown: Port Charlotte, Fla.
LB Josh Uche	Hometown: Miami, Fla.
LB Chris Board	Hometown: Orlando, Fla.
WR Demario Douglas	Hometown: Jacksonville, Fla.
T Trent Brown	College: Florida
CB Isaiah Bolden	College / Hometown: Jackson State / Tampa, Fla.

DOLPHINS TIES TO NEW ENGLAND

Wilkins, Christian T/G Jack Driscoll Hometown: Springfield, Mass. Hometown: Madison, Conn.




FORMER DOLPHINS

TE Mike Gesicki (2018-22) DL Davon Godchaux (2017-20) LB Calvin Munson (2019-21, 2022) WR Devante Parker (2015-22) LB Raekwon McMillan (2017-20)

FORMER PATRIOTS

P Jake Bailey (2019-22)CB JustinDB Keion Crossen (2018)T Isaiah VGM Chris Grier (1994-99)Off. Asst. MWR Coach Wes Walker (2007-12-as a player)WR Raleigh Webb (2022)DE Chase Winovich (2019-21)

CB Justin Bethel (2019-21) T Isaiah Wynn (2019-22) Off. Asst. Mike Judge (2005-06) a player)





85

QB

RB 38

RB

38

60

69

G

TE

10



- Jones' 10 wins are the most in a season by a Patriots rookie guarterback.
- Jones was named an offensive team captain in 2022 and 2023.
- Jones was named to the PFWA All-Rookie Team as well as his first

Pro Bowl

EZEKIEL ELLIOTT | 6-0 | 228 | OHIO STATE

- Selected by the Cowboys in the first round of the 2016 NFL Draft.
- The three-time Pro Bowler (2016, 2018 and 2019) has four 1,000yard seasons, including a career-high and NFL-leading 1,631 rushing yards as a rookie in 2016.
- Overall, he has played in 110 regular season games with 102 starts and has rushed for 8,486 yards and 70 touchdowns.
 - Was the NFL's leading rusher in 2016 (1,631 yards) and 2018 (1,434 vards).

RHAMONDRE STEVENSON | 6-0 | 227 | OKLAHOMA

- Reached 1,000 yards rushing for the first time in his career in 2022, finishing the season with 1,040 yards, marking the first 1,000-yard season for New England since LeGarrette Blount in 2016.
- Concluded the 2022 season with a team-leading 69 receptions, the fourth-most by a running back in team history
- Earned his third 100-yard rushing game in 2022 with 161 yards vs. Detroit . (10/9), the most rushing yards by a Patriots running back in a game since Jonas Gray at Indianapolis on 11/16/14.

MIKE ONWENU | 6-3 | 350 | MICHIGAN

- Selected in the sixth round of the 2020 NFL Draft and started all 16 games.
- Earned a spot on the PFWA All-Rookie Team and Pro Football Focus . ranked him as the eighth-best tackle in the NFL in 2020.
- Started all 17 regular season games last season at right guard.

DAVID ANDREWS | 6-3 | 300 | GEORGIA

- Signed as a rookie free agent in 2015 and has played in 110 games and started 107 at center.
- Two-time Super Bowl winner with the Patriots.
- Has been named team captain the last seven seasons (2017-23).
- Was named to the Patriots All-Decade 2010's team at center.

COLE STRANGE | 6-5 | 310 | CHATTANOOGA

- Was the Patriots first-round draft pick in 2022 NFL Draft out of Chattanooga.
 - Started all 17 games in his rookie season at left guard.
 - 2021 All-America First Team: Stats Perform, AFCA, Walter Camp, HERO Sports & Phil Steele.
- The first Patriots player drafted out of Chattanooga since 1996, as well as the highest drafted player from Chattanooga.

<u> TRENT BROWN | 6-8 | 370 | FLORIDA</u>

- Has 91 total career starts 51 at right tackle and 40 at left tackle.
- Won Super Bowl LIIII with the Patriots as the team's starting left tackle.
- Traded to New England prior to the 2022 season for the second time in his career and is the starting right tackle.

HUNTER HENRY | 6-5 | 258 | ARKANSAS

- Signed with the Patriots prior to the 2021 season as an unrestricted free agent after spending the first five years of his career in Los Angeles with the Chargers.
- Set a single season career-high mark with nine receiving touchdowns in 2021. He tied for the NFL lead among tight ends.
- Coach Belichick has been following Henry's career since the tight end was in high school at Pulaski Academy in Little Rock, Ark., from 2009 to 2013. Belichick has a relationship with Henry's former high school coach, Kevin Kelley.
- Henry wears No. 85, which is a tribute to his former teammate and legendary tight end, Antonio Gates.

19

JUJU SMITH-SCHUSTER | 6-1 | 215



- in Pittsburgh after
- being selected by the Steelers in the second round of the 2017 NFL Draft.
- Signed with Kansas City in 2022 and recorded 53 receiving yards on seven catches in the Chiefs' Super Bowl LVII victory over Philadelphia.
- Overall, he has played in 84 regular season games with 68 starts.
- Earned Pro Bowl honors in 2018 after finishing with 111 receptions for 1,426 yards and seven touchdowns.

DEVANTE PARKER | 6-3 | 215

WR 1st-round pick (14th overall) by Miami in the 2015 NFL Draft.



- Acquired by New England in a trade with the Dolphins on April 5, 2022.
- His best statistical season was in 2019 when he finished with 72 receptions for 1,202 yards and nine touchdowns.
- In 2022, Parker started 11 of the 13 games that he played and finished with 31 receptions for 539 yards and three touchdowns.

MIKE GESICKI | 6-6 | 245



- Drafted by Miami in the second round of the 2018 NFL Draft, spending five seasons with the Dolphins.
- Has played in 88 regular season games with 35 starts.
- In 2022, Gesicki played in 17 games with one start and finished with 32 receptions for 362 yards and five touchdowns.







PATRIOTS PROJECTED CONTRIBUTORS: DEFENSE

DEATRICH WISE JR. | 6-0 | 280 | ARKANSAS

- Named a defensive team captain in 2022 and 2023.
- Named the 2022 Ron Burton Award winner for his community service. Selected in the fourth round of the 2017 NFL Draft by the Patriots and re-signed
- with New England in 2021. Has two brothers who played college football. Daniel and Solomon.

LAWRENCE GUY SR. | 6-4 | 315 | ARIZONA STATE

- Thirteen-year NFL veteran with stints with the Packers, Colts, Chargers and Ravens.
- Three-time honorable mention All-Pac-10 selection at Arizona State.
- Was named to the Patriots All-Decade team for the 2010's.
- Was named the 2021 Ron Burton Award winner

DAVON GODCHAUX | 6-3 | 330 | LSU

- Fifth-round pick by the Dolphins out of LSU in the 2017 NFL draft.
- Started all 17 games last season.
- Calls former Patriots nose tackle Vince Wilfork a "mentor" after training with him in the offseason in South Florida.
- His hometown of Plaquemine, Louisiana honored him in 2017 by making May 9th "Davon Godchaux Dav'"
- Started his own clothing brand called, Chauxdown, built around fitness and street fashion

CHRISTIAN BARMORE | 6-5 | 315 | ALABAMA

- Drafted by the Patriots in the second round (38th overall) of the 2021 NFL Draft out of Alabama.
- Earned PFWA All-Rookie Team honors in his rookie season. Integral part of the 2020 BCS National Champion Crimson Tide, earning Defensive Most
- Valuable Player in the CFP National Championship win over Ohio State.

JONATHAN JONES | 5-10 | 185 | AUBURN

- Has emerged as a top cornerback after originally signing in New England as a rookie free agent in 2016 out of Auburn.
- Played 71% of defensive snaps and 42% of special teams snaps in 2020. Played in all 19 games of the 2016 and 2018 Super Bowl Championship sea-
- sons Established the Jonathan Jones Next Step Foundation Inc. which aims to empower the youth

<u>JA'WHAUN BENTLEY | 6-2 | 250 | PURDUE</u>

- Drafted by the Patriots in the fifth round of the 2018 NFL draft and was re-signed in the 2022 offseason.
- Set new single-season personnel career-high in total tackles (115) tackles in 2022 He had 108 tackles in 2021.
- Was the first three-time captain in Purdue history. Named a defensive team captain for the second for the third time in 2023 time (2020, 2022-23).

JAHLANI TAVAI | 6-2 | 255 | HAWAII

- Originally drafted by Detroit in the second round of the 2019 NFL draft out of Hawaii. Was signed to the New England Patriots 53-man roster in October of the 2021 season after spending time on the practice squad.
- Comes from an athletic family: older brother J.R. is a former Tennessee Titans linebacker and younger brothers, Justis and Jonah, played along the defensive line for San Diego State. Also has multiple cousins playing professional rugby.

ADRIAN PHILLIPS | 5-11 | 208 | TEXAS

- Led the team in tackles in 2021 (107), his first season with the Patriots.
- An extremely versatile defensive player, Phillips made the Pro Bowl as a special teamer in 2018 with the Chargers.
- Scored his first career touchdown in 2021 after returning an interception 26 yards against the Los Angeles Chargers.
- Phillips' wife, Camille, is a pediatrician, joining Shahrzad Slater, wife of Matthew Slater, as other Patriots wives in the medical field.

JALEN MILLS | 6-0 | 200

2

Signed with the Patri ots prior to the 2021 season after spending his first five years with Philadelphia.

DB

- Totaled nine tackles and two passes defended in Super Bowl LII against the Patriots.
- Nicknamed the Green Goblin.
- Wears No. 2 to honor his late uncle Uhkoto who preferred his nickname Two.

JOSH UCHE | 6-3 | 240

.B 55 Drafted by New En-

- gland in the second round (60th overall) of the 2020 NFL Draft.
- Played in 15 games at linebacker and recorded career highs with 27 total tackles (23 solo, 4 assists), 11½ sacks for a loss of 49.5 yards and two forced fumbles in 2022.

MYLES BRYANT | 5-9 | 192 DB

- Originally signed by the Patriots as a rookie free agent in 2020.
- Plaved in all 17 games with six starts in the 2022 season.
- Walked on at Washington but quickly found a role on the team, playing in 11 games his true freshman season.





8







DL

96

98

DB 3

B









WHAT TO LOOK FOR



OCTOBER 29, 2023 · HARD ROCK STADIUM

NEW ENGLAND PATRIOTS AT MIAMI DOLPHINS



DIVISION RIVALRY

A victory this week at Miami will give the Patriots their second straight win and their second straight win against an AFC East Division opponent after a 29-25 win against Buffalo at Gillette Stadium last Sunday. The last time the Patriots earned two straight wins when facing AFC East teams was in 2019, when New England beat Miami, 43-0, on Sept. 15 and the New York Jets, 30-14, on Sept. 22, in consecutive weeks. A win at Miami this week will also snap a three-game losing streak to the Dolphins in Miami.

PHARAOH BROWN'S YARDS PER RECEPTION

TE Pharaoh Brown had two receptions and both went for more than 20 yards last week against Buffalo. Brown caught a 25-yard pass in the first quarter and a 26-yard pass in the fourth quarter. He has five receptions for 137 yards for the year and is averaging 27.4 yards per reception. The highest average in a season for a Patriots player was Stanley Morgan with a 23.4-yard average in 1981 (44 receptions for 1,029 yards).





MAC JONES #10, QB

QB Mac Jones had his fourth career game with a completion percentage over 80 percent in a game after finishing 25-of-30 for 272 yards and two touchdowns for a completion percentage of 83.3 last week against Buffalo. Jones is the only Patriots player to have back-to-back weeks with a completion percentage of 80 percent or more and will look to accomplish the feat for the second time in his career this week at Miami. Jones completed 82.6 percent of his passes vs. Cleveland on Nov. 14, 2021 and followed that performance by completing 84.6 of his passes at Atlanta on Nov. 18, 2021. The last NFL quarterback with back-to-back games with an 80 percent pass completion or higher was Geno Smith in the first two games of the 2022 season.

MAC JONES' HIGHEST SINGLE-GAME COMPLETION PERCENTAGE (MIN. 20 ATTEMPTS)

Percentage Game

.852 Mac Jones vs. N.Y. Jets, Nov. 20, 2022 (27-23) 846 Mac Jones at Atlanta, Nov. 18, 2021 (26-22) .833 Mac Jones vs. Buffalo, Oct. 22, 2023 (30-25) .826 Mac Jones vs. Cleveland, Nov. 14, 2021 (23-19)



WR Kendrick Bourne followed a 10-reception game at Las Vegas on Oct. 15 with a 6-reception game vs. Buffalo last week. It was his best two-game reception mark in his career. He has a team-leading 34 receptions for 370 yards and is on pace to finish the season with career highs with 83 receptions and 899 yards. Bourne had his best season in 2021 with New England when he caught 55 passes for 800 yards.



51

46

45

PATRIOT TO WATCH CE BARIN

Rookie P Bryce Baringer is tied for the NFL lead with Jacksonville's Logan Cooke with 18 punts inside the 20-yard line. He is on pace to finish the year with 44 punts inside the 20-yard line. The Patriots record for most punts inside the 20-yard line in a season is 36 by Jake Bailey in 2019.

MOST PUNTS INSIDE THE 20-YARD LINE IN A SEASON CEACON

PUNTS PLAYER TEAM Johnny Hekker Dave Zastudil Dustin Colquitt

SEASON	
L.A. Rams	2016
Arizona	2012
Kansas City	2012



DB Brenden Schooler had his third NFL game with at least two special teams tackles last week at Buffalo. He is leading the team with six total special teams tackles. Schooler needs four special teams tackles for his second straight season with double-digit special teams tackles. As a rookie in 2022, he had a team-leading 14 special teams tackles, including 11 solo special teams tackles. He can become the first NFL player to begin his career with two consecutive 10-plus special teams tackle seasons since LB Grant Stuard notched 11 special teams tackles in 2021 with Tampa Bay and 11 in 2022 when he played for Indianapolis.

J.C. JACKSON'S INTERCEPTIONS

DB J.C. Jackson leads the NFL in interceptions since entering the NFL in 2018 as a rookie free agent with New England out of Maryland. Jackson has four career picks when playing against Miami.

MOST INTERCE	PTIONS SINCE 2018
PLAYER	INTERCEPTIONS

J.C. Jackson

Xavien Howard

Justin Simmons



Jackson enters this week ninth on New England's all-time interception list with 25. He needs two interceptions to move into a tie with Maurice Hurst with 27 interceptions. Jackson has four two-interception games.

26

25

24

MOST INTERCEPTIONS IN PATRIOTS HISTORY

INTERCEPTIONS
36
36
35
29
29
29
28
27
25

LAST GAME vs. BUFFALO BILLS

OCTOBER 22, 2023 · GILLETTE STADIUM

NEW ENGLAND 29, BUFFALO 25

	1	2	3	4	Final
Buffalo Bills	0	3	7	15	25
New England Patriots	10	3	3	13	29

TEAM NOTES

- Bill Belichick becomes third NFL coach with 300 career regular season wins.
- · Patriots break four-game losing streak to Buffalo.
- QB Mac Jones has third game with an 80.0 completion percentage or better.
- DB Jabrill Peppers has first interception since 2020.

PATRIOTS END FOUR-GAME LOSING STREAK TO BUFFALO

The Patriots ended a four-game losing streak to Buffalo with the 29-25 victory. They also snapped a three-game losing streak, their longest such streak since 2020.

PATRIOTS IMPROVE RECORD WHEN LEADING AT HALFTIME

The Patriots jumped out to a 13-3 halftime lead in the 29-25 victory. The Patriots improved to 109-3 at Gillette Stadium when leading at halftime.

OFFENSE SCORES AGAINST A TOP-RANKED DEFENSE

The Patriots scored 29 points against a Buffalo defense that entered the game ranked third in the NFL, allowing just 14.8 points per game.

PATRIOTS HAVE THIRD GO-AHEAD TD IN FINAL 15 SEC-ONDS IN THE LAST 30 SEASONS

TE Mike Gesiscki's go-ahead touchdown from QB Mac Jones is the Patriots third go-ahead touchdown in the final 15 seconds in the last 30 seasons. The others were Tom Brady to Kenbrell Thompkins with five seconds to play in a 30-27 win vs. New Orleans on Oct. 13, 2013 and Drew Bledsoe's 1-yard touchdown pass to TE Ben Coates as time expired in a 25-21 win vs. Buffalo on Nov. 29, 1998.



INDIVIDUAL NOTES

BELICHICK IS THIRD WITH 300 REGULAR SEASON WINS

Head coach Bill Belichick became the third NFL head coach with 300 career regular season wins with the victory over Buffalo, joining Don Shula and George Halas.

MOST REGULAR SEASON WINS, NFL HEAD COACHES

Head Coach	Team(s)	W	L	Т
Don Shula	BLT/MIA	328	156	6
George Halas	Chicago	318	148	31
Bill Belichick	CLE/NE	300	157	0
Andy Reid	PHI/KC	253	139	1
Tom Landry	Dallas	250	162	6
Curly Lambeau	GB/CHI/WAS	226	132	22

JONES HAS FOURTH GAME ABOVE 80 PERCENT

QB Mac Jones had his fourth areer game with a completion percentage of 80 percent in a game after finishing 25-of-30 for 272 yards and two touchdowns for a completion percentage of 83.3.

HIGHEST COMPLETION PERCENTAGE IN A GAME/MAC JONES (MINIMUM 20 ATTEMPTS)

- .852 Mac Jones vs. N.Y. Jets, Nov. 20, 2022 (27-23)
- .846 Mac Jones at Atlanta, Nov. 18, 2021 (26-22)
- .833 Mac Jones vs. Buffalo, Oct. 22, 2023 (30-25)
- .826 Mac Jones vs. Cleveland, Nov. 14, 2021 (23-19)

JONES LEADS THE PATRIOTS TO FOURTH QUARTER WIN

Down 25-22 with 1:58 left to play and the Patriots at the Buffalo 25-yard line, Jones led the Patriots on an 8-play, 75-yard drive before culminating the drive with a 1-yard touchdown pass to TE Mike Gesicki with 12 seconds to play to give New England the win. Jones was 7-of-8 for 70 yards on the drive.

ONWENU MAKES THE START AT RIGHT TACKLE

OL Mike Onwenu started at right tackle. It was his 14th start at right tackle overall (10 starts in 2020 and three in 2021) and his first since he started at right tackle at Carolina on Nov. 7, 2021.

PEPPERS HAS FIRST INTERCEPTION SINCE 2020

S Jabrill Peppers intercepted Buffalo QB Josh Allen on the Bills first play from scrimmage. It was Peppers first interception since Nov. 8, 2020 at Washington when he played for the New York Giants.

DOUGLAS WITH A 25-YARD RETURN

Rookie WR Demario Douglas returned a second quarter punt 25 yards to help New England begin a drive at the Buffalo 46-yard line. That helped lead to a 5-play, 40-yard drive that ended in a 24-yard field goal by K Chad Ryland.

DOUGLAS HAS A 20-YARD RUN -

PATRIOTS FIRST RUN OF OVER 20 YARDS IN 2023

Douglas had a 20-yard run in the third quarter. It is the Patriots first run play of over 20 yards in 2023.

BROWN GOES DEEP

TE Pharaoh Brown had two receptions and both went for more than 20 yards. Brown caught a 25-yard pass in the first quarter and a 26-yard pass in the fourth quarter. He has five receptions for 137 yards for the year and is averaging 27.4 yards per reception. The highest average in a season for a Patriots player was Stanley Morgan with a 23.4-yard average in 1981 (44 receptions for 1,029 yards).

OCTOBER 22, 2023 · GILLETTE STADIUM

LAST GAME vs. BUFFALO BILLS

BARINGER HAS SECOND 60-YARD PUNT OF THE SEASON

Rookie P Bryce Baringer connected on a 64-yard punt in the second quarter to pin Buffalo at its own 6-yard line. It is his second 60-yard punt of the season. He had a 65-yard punt in the third quarter of the season-opener vs. Philadelphia on Sept. 10. Both of Baringer's punts landed in inside the 20-yard line. He now has 18 punts inside the 20-yard line and is on pace to finish the year with 43 punts inside the 20-yard line. The Patriots record for most punts inside the 20-yard line in a season is 36 by Jake Bailey in 2019.

REAGOR RECORDS FIRST RECEPTION AS A PATRIOT

WR Jalen Reagor was elevated to the active roster from the practice squad for the third time in 2023 and caught his first pass in a New England uniform on an 11-yard reception from QB Mac Jones in the third quarter.

ROOKIE KICKER CONNECT ON THREE FIELD GOALS

Rookie K Chad Ryland connected on all three of his field goals (30, 24 and 49).


SCHOOLER SEES FIRST DEFENSIVE SNAPS

DB Brenden Schooler saw his first defensive snap in the final play of the game. He was inserted with 5 seconds to play and recovered a fumble following a fumble by QB Josh Allen to seal the win.

LINEUP NOTES

- DB Cody Davis returned to action after beginning the season on the Reserve/PUP List with an injury that limited him to just six games in 2022.
- **DB Jack Jones** returned to action after beginning the season on injured reserve. He entered the game in the second quarter.
- **DL Trysten Hill** made his debut in a New England uniform after being elevated from the practice squad.
- OL Cole Strange returned to the starting lineup at left guard after missing three games due to injury.
- **OL Mike Onwenu** made his first start at right tackle since t he 2021 season. He started four games at right guard in 2023.
- DB Jalen Mills made his first start of the 2023 season.
- Rookie **WR Demario Douglas** made his first NFL start when the Patriots opened in a three-wide receiver set.





ROBERT KRAFT CHAIRMAN & CEO



CONFERENCE

THE MOST BY ANY SINGLE OWNER IN PRO FOOTBALL HISTORY

FASTEST OWNER IN NFL HISTORY TO REACH 300 WINS

23-YEAR Season ticket holder Before buying the team in 1994

Under Kraft's leadership since he purchased the team in 1994, the Patriots have experienced one of the most dramatic turnarounds in the history of sports. Kraft has led the two most dominant decades in NFL history in terms of overall wins – 141 (2010-19) and 126 (2000-09). Kraft is the most successful owner since he purchased the team in 1994 in terms of wins (351), division titles (19), winning percentage (.672), playoff wins (33) and playoff seasons (22).



Since Robert Kraft purchased the team in 1994, the Patriots have experienced one of the most dramatic turnarounds in the history of sports. In his 29 seasons of ownership, he has transformed one of the league's least successful clubs into what many observers view as a model NFL franchise. In the five seasons immediately preceding his purchase (1989-93), the Patriots were a moribund team, winning just 19 of 80 games (.238 pct.), the worst record in the NFL over that span. When he bought the franchise on Jan. 21, 1994, Kraft announced his intention



to bring a championship to New England, a tall order considering the team's previous success rate. But under Kraft's leadership, the Patriots have won more division titles (19), conference crowns (10) and Super Bowl championships (6) than any other NFL team. Additionally, the Patriots have achieved the most winning seasons (24) since Kraft assumed ownership beginning in 1994. Super Bowl LIII was the 10th Super Bowl appearance since Kraft purchased the team, a period during which no other team has appeared in more than four Super Bowls. In Kraft's 29 seasons, the Patriots have qualified for the playoffs 22 times, more than doubling the franchise's accomplishments during its first 34 seasons.



SINCE ROBERT KRAFT PURCHASED **THE TEAM IN 1994**

TOTAL VICTORIES SINCE 1994 (REGULAR SEASON) TOTAL VICTORIES SINCE 1994 (INCL. POSTSEASON) New England Patriots......351 **MOST HOME VICTORIES SINCE 1994 (INCL. POSTSEASON)** New England Patriots...... 198 Green Bay Packers190 Pittsburgh Steelers......179 Minnesota Vikings164 WINNING PERCENTAGE SINCE 1994 (INCL. POSTSEASON) TEAM W L T Pct. New England Patriots 351 171 0 .672 Green Bay Packers 320 191 2 .626 Pittsburgh Steelers 316 189 3 .625 Kansas City Chiefs 284 214 0 570 **PLAYOFF WINNING PERCENTAGE SINCE 1994** TEAM Pct. W L Т New England Patriots 33 16 0

.673 Los Angeles Rams 13 7 0 .650 Denver Broncos 14 9 0 609 San Francisco 49ers 18 0 .600 12

SUPER BOWL CHAMPIONSHIPS SINCE 1994

New England Patriots	6
Denver Broncos	
Baltimore Ravens	2
Green Bay Packers	2
Kansas City Chiefs	2
Los Angeles Rams	2
Pittsburgh Steelers	2
N.Y. Giants	2
Tampa Bay Buccaneers	2

CONFERENCE CHAMPIONSHIPS SINCE 1994

New England Patriots	10
Pittsburgh Steelers	
Denver Broncos	4
Los Angeles Rams	4

DIVISION CHAMPIONSHIPS SINCE 1994

New England Patriots	
Green Bay Packers	
Pittsburgh Steelers	
Kansas City Chiefs	11
PLAYOFF VICTORIES SINCE 1994	
New England Patriots	

Green Bay Packers	
Pittsburgh Steelers	
San Francisco	

PLAYOFF VICTORIES ALL TIME	
Rooney Family, Pittsburgh (1933-present)	36

Green Bay Packers (1919-present)	Robert Kraft, New England Patriots (1994-present)	3
	Green Bay Packers (1919-present)	6

PLAYOFF GAMES PLAYED SINCE 1994

New England Patriots	
Green Bay Packers	
Pittsburgh Steelers	
Philadelphia	33

PLAYOFF SEASONS SINCE 1994

New England Patriots	
Green Bay Packers	
Indianapolis Colts	
Pittsburgh Steelers	

DYNASTY VS. DYNASTY

Of all the great teams throughout the Super Bowl era, the New England Patriots and the San Francisco 49ers have set a standard of extended excellence above all of the others.

49ERS (1981-98)

49ERS (1981-98)	PATRIOTS (2001-2019)
5Super Bowl Ap	pearances9
5Super Bow	I Titles6
10 in 18 yearsConference Tit	lle Games13 in 19 years
22-11 (.667)Playoff Re	ecord 30-11 (.732)
13 Division 1	īitles17
16 Playoff Sea	asons17
207-72-1 (.741) Regular Seasc	on Record232-72 (.763)
108Pro Bowl Se	lections94
21 in 18 yearsHome Playof	f Games24 in 19 years
13 in 18 years First-Round	d Byes13 in 19 years
4 in 18 years Playoff One-ar	nd-Dones
122 (1990-99)Most Wins in a	a Decade 141 (2010-19)

	Pre-Kraft	Pre-Kraft	Kraft Era
	1960-93	1989-93	1994-23
Overall Record	225-276-9	19-61	351-171
Winning Pct.	.450	.238	.672
Super Bowl Titles	0	0	6
Conference Titles	1	0	10
Division Titles	3	0	19
Playoff Seasons	6	0	22
Playoff Record	4-6		33-16
Home Playoff Games	1	0	27
Home Playoff Record	0-1		23-4

WHAT TO KNOW

Robert Kraft has 33 career postseason wins as an owner, third most in NFL history behind the Rooney Family in Pittsburgh (36) and the Green Bay Packers (36). Kraft needs three postseason wins to match the Rooney family and the Green Bay Packers for the most postseason wins in NFL history.

500TH GAME FOR KRAFT

The game at Pittsburgh (9/18/22) was the 500th game of the Robert Kraft era. Kraft is the most successful owner since he purchased the team in 1994 in terms of Super Bowl wins (6), overall wins (351), division titles (19), winning percentage (.672), playoff wins (33) and playoff seasons (22).



ROBERT KRAFT CHAIRMAN & CEO

Robert Kraft's 10 conference crowns are more than any other owner in the Super Bowl Era (since 1966).

MOST CONFERENCE CHAMPIONSHIPS BY AN OWNER IN SUPER BOWL ERA

Owner	TEAM	#	SEASONS	SUPER BOWL APPEARANCES
Robert Kraft	New England	10	1996, 2001, 2003, 2004, 2007	XXXI, XXXVI, XXXVIII, XXXIX,
			2011, 2014, 2016, 2017, 2018	XLII, XLVI, XLIX, LI, LII, LIII
Pat Bowlen	Denver	7	1986, 1987, 1989, 1997, 1998,	XXI, XXII, XXIV, XXXII,
			2013, 2015	XXXIII, XLVIII, 50
Jack Kent Cooke	Washington	5	1972, 1982, 1983, 1987, 1991	VII, XVII, XVIII, XXII, XXVI
Al Davis	Oakland/L.A. Raiders	5	1967, 1976, 1980, 1983, 2002	II, XI, XV, XVIII, XXXVII
Eddie DeBartolo	San Francisco	5	1981, 1984, 1988, 1989, 1994	XVI, XIX, XXIII, XXIV, XXIX
Clint Murchison	Dallas	5	1970, 1971, 1975, 1977, 1978	V, VI, X, XII, XIII
Packers Stockholders	Green Bay	5	1966, 1967, 1996, 1997, 2010	I, II, XXXI, XXXII, XLV
Joe Robbie	Miami	5	1971, 1972, 1973, 1982, 1984	VI, VII, VIII, XVII, XIX

A WINNING TRADITION I

Robert Kraft won his 300th game overall as owner of the New England Patriots against Miami on Sept. 30, 2018. Kraft reached the milestone in his 25th NFL season and in his 432nd game, the fastest an owner has reached the mark. Al Davis of the Raiders accomplished the feat in 495 games (31 seasons) while Pat Bowlen of Denver reached 300 career wins in 501 games (30 seasons).

A WINNING TRADITION II

Kraft's winning percentage with the Patriots (.672) since taking over the team in 1994 is the highest among all owners/ownership groups with at least 200 wins (regular and postseason) with one team. He is one of just four owners with at least 200 wins and a winning percentage over .600.

Owner	Team	Years	Winning Pct.
Robert Kraft	Patriots	1994-present	.672
Eddie DeBartolo, Jr.	49ers	1977-1999	.636
Clint Murchison, Jr.	Cowboys	1960-1983	.634
Joe Robbie	Dolphins	1966-1989	.609
Pat Bowlen	Broncos	1984-2018	.596

ALL-TIME POSTSEASON WINS

Robert Kraft has 33 career postseason wins, which are the third-most in NFL history.

OWNERSHIP	YEARS	WINS
The Rooney Family, Pittsburgh (1933-present)	90	
Green Bay Packers (1919-present)	104	
Robert Kraft, New England (1994-present)	29	
The Mara Family, N.Y. Giants (1925-present)	98	
Eddie DeBartolo, Jr., San Francisco (1977-1999)		
Al Davis, Oakland/Los Angeles (1972-2011)	40	
Pat Bowlen, Denver (1984-2018)	35	

KRAFT PASSES OTHER OWNERS

The Patriots have 351 wins overall under Robert Kraft. He has produced more victories than every other Patriots owner combined. Under Kraft, the Patriots are 351-171 overall since he purchased the team in 1994. Kraft's predecessors in the owner's office went 225-276-9 in the 34 years prior to his purchase of the team.

CONTINUITY BREEDS SUCCESS

New England is the first team in NFL history to win six Super Bowls with the same owner (Robert Kraft), head coach (Bill Belichick) and quarterback (Tom Brady).

PATRIOTS IN THE PLAYOFFS

The Patriots have qualified for the playoffs 28 times in their 63-year history. Twenty-two of those playoff berths have come in the 29 seasons since Robert Kraft purchased the team in 1994, a dramatic contrast to the six total playoff berths the team earned in its first 34 years of existence. The Patriots have won 22 division crowns.

PATRIOTS PLAYOFF SEASONS (28)

Year	How Qualified	Seed	Rec.	Result
2021	Wild Card	6	0-1	Wild Card Round
2019	Division Champions	3	0-1	Wild Card Round
2018	Division Champions	2	3-0	Super Bowl Champions
2017	Division Champions	1	2-1	AFC Champions
2016	Division Champions	1	3-0	Super Bowl Champions
2015	Division Champions	2	1-1	AFC Championship Game
2014	Division Champions	1	3-0	Super Bowl Champions
2013	Division Champions	2	1-1	AFC Championship Game
2012	Division Champions	2	1-1	AFC Championship Game
2011	Division Champions	1	2-1	AFC Champions
2010	Division Champions	1	0-1	AFC Divisional Round
2009	Division Champions	3	0-1	Wild Card Round
2007	Division Champions	1	2-1	AFC Champions
2006	Division Champions	4	2-1	AFC Championship Game
2005	Division Champions	4	1-1	AFC Divisional Round
2004	Division Champions	2	3-0	Super Bowl Champions
2003	Division Champions	1	3-0	Super Bowl Champions
2001	Division Champions	2	3-0	Super Bowl Champions
1998	Wild Card	6	0-1	Wild Card Round
1997	Division Champions	3	1-1	AFC Divisional Round
1996	Division Champions	2	2-1	AFC Champions
1994	Wild Card	5	0-1	Wild Card Round
1986	Division Champions	3	0-1	AFC Divisional Round
1985	Wild Card	5	3-1	AFC Champions
1982*	16-Team Format	7	0-1	First Round
1978	Division Champions	2	0-1	AFC Divisional Round
1976	Wild Card	4	0-1	AFC Divisional Round
1963	Division Champions		1-1	AFL Championship Game
*-Strike Y	∕ear ∣ Bold indicates Kraft (era	37-22	Record

A MODEL OF CONSISTENCY

Since Kraft took ownership of the team in 1994, the Patriots have had just three head coaches - Bill Parcells (1994-96), Pete Carroll (1997-99) and current head coach Bill Belichick (2000-present). The only team with fewer head coaches since 1994 is the Pittsburgh Steelers, who have had two: Bill Cowher (1992-2006) and Mike Tomlin (2007-present).

FEWEST HEAD COACHES SINCE 1994

Pittsburgh2	New England3			
New England3	Buffalo11			
Baltimore Ravens*3	N.Y. Jets10			
NFL average8.3	Miami13			
*Since 1996				

AEC EAST HEAD COACHES SINCE 1994



WINNINGEST MEN'S PRO SPORTS TEAMS SINCE 1994

PATRIOTS ARE WINNINGEST MEN'S PRO SPORTS FRANCHISE SINCE 1994

Since the 1994 season, the Patriots have won 67.2 percent of their regular season games (318-155), which is the highest winning percentage in men's major American professional sports over that period. Since 1994, there have been 148 franchises that have fielded teams in the five major American sports leagues (NFL, MLB, NBA, NHL and MLS) and completed more than two full seasons of competition. On the women's side the Toronto Six (29-5-3) and the Boston Pride (90-29-10) of the PHF hold the two highest winning percentages of all women's professional sports teams.

HIGHEST WINNING PERCENTAGE IN MEN'S MAJOR AMERICAN PROFESSIONAL SPORTS, 1994-PRESENT

(Regular Season - Includes National Football League, Major League Baseball, National Basketball Association, National Hockey League and Major League Soccer)

Records updated through games completed on October 24, 2023

Rk	Records since 1994		W	L	T/OTL	PCT.
1	New England Patriots	NFL	318	155	0	0.672
2	San Antonio Spurs	NBA	1491	819	0	0.645
3	Vegas Golden Knights	NHL	298	172	2	0.633
4	Green Bay Packers	NFL	273	147	41	0.637
5	Pittsburgh Steelers	NFL	296	173	3	0.630
6	Los Angeles FC	MLS	93	53	46	0.604
7	Detroit Red Wings	NHL	1166	727	304	0.600
8	Boston Bruins	NHL	1152	741	309	0.593
9	Dallas Stars	NHL	1141	763	296	0.586
10	Colorado Avalanche/Quebec Nordiques	NHL	2741	1946	0	0.585
11	New York Yankees	MLB	1165	787	263	0.585
12	Utah Jazz	NBA	1346	970	0	0.581
13	Pittsburgh Penguins	NHL	1145	795	260	0.580
14	St. Louis Blues	NHL	1130	783	295	0.579
15	Seattle Sounders FC	MLS	224	150	115	0.576
16	Kansas City Chiefs	NFL	1119	794	281	0.574
17	Washington Capitals	NHL	272	201	0	0.575
18	New Jersey Devils	NHL	269	203	1	0.570
19	Indianapolis Colts	NFL	1105	797	294	0.570
20	Los Angeles Lakers	NBA	1312	997	0	0.568
21	Miami Heat	NBA	1313	1006	0	0.566
22	Philadelphia Flyers	NHL	1071	783	327	0.566
23	Baltimore Ravens	NFL	248	192	1	0.563
24	Philadelphia Eagles	NFL	264	206	2	0.561
25	Nashville FC	MLS	46	31	47	0.560
26	Atlanta Braves	MLB	862	652	228	0.560
27	Minnesota Wild	NHL	2627	2061	0	0.560
28	Nashville Predators	NHL	942	714	239	0.560
29	Los Angeles Dodgers	MLB	2615	2077	0	0.557
30	New York City FC	MLS	1281	1029	0	0.555
31	Oklahoma City/Seattle Thunder	NBA	126	93	76	0.556
32	Seattle Seahawks	NFL	1063	837	294	0.552
33	Denver Broncos	NFL	260	211	1	0.552
34	San Jose Sharks	NHL	96	73	58	0.551
35	Dallas Cowboys	NFL	261	212	0	0.552
36	Atlanta United FC	MLS	260	212	0	0.551
37	Dallas Mavericks	NBA	1279	1052	0	0.549
38	Toronto Maple Leafs	NHL	1066	854	282	0.548
39	New York Rangers	NHL	1080	869	266	0.548
40	Boston Red Sox	MLB	2553	2139	0	0.544
41	Minnesota Vikings	NFL	385	311	192	0.542
42	Houston Rockets	NBA	256	214	14	0.543
43	Los Angeles Galaxy	MLS	1255	1055	0	0.543
44	Indiana Pacers	NBA	1250	1060	0	0.541
45	St. Louis Cardinals	MLB	2530	2157	0	0.540
46	Vancouver Canucks	NHL	1035	865	287	0.539
47	Carolina Hurricanes/Hartford Whalers	NHL	1028	878	297	0.534
48	Phoenix Suns	NBA	1241	1083	0	0.534
49	Montreal Canadiens	NHL	1009	867	293	0.533
		NBA	1003	001	230	0.000

NOTES: This analysis uses NFL rules when calculating winning percentage, counting ties as a half-win and a half-loss. For NHL teams, overtime losses (OTL) and ties from 2001-2004 (the NHL abolished ties in 2005-2006 and instituted a shootout system) are counted as ties when calculating winning percentage.

HIGHEST WINNING PERCENTAGE AMONG BOSTON-AREA MAJOR PROFESSIONAL SPORTS TEAMS, 1994-PRESENT

(Rankings listed below are each team's overall ranking among the 148 men's major American pro sports teams that have completed more than two full seasons of competition)

Records updated through games completed on October 24, 2023

Rank	Team	Lg.	w	L	T/OTL	Pct.
1	New England Patriots	NFL	318	155	0	0.672
8	Boston Bruins	NHL	1152	741	309	0.593
40	Boston Red Sox	MLB	2553	2139	0	0.544
57	Boston Celtics	NBA	1230	1103	0	0.527
92	New England Revolution	MLS	338	352	198	0.492



PATRIOTS

- The New England Patriots are tied with the Pittsburgh Steelers for the most Super Bowl wins in NFL history with six.
- The Patriots have played in 11 Super Bowls, the most by any team in NFL history. Dallas, Denver and Pittsburgh have played in eight.
- The New England Patriots have 37 postseason victories, the most in NFL history. Dallas, Pittsburgh, Green Bay and San Francisco are second with 36 playoff wins all-time.
- The Patriots are third in NFL history with 15 Conference Championship Game appearances, behind San Francisco (18) and the Pittsburgh (16).
- The New England Patriots have earned seven No. 1 seeds, trailing only San Francisco (9) and Denver (8) since playoff seeding began in 1975.
- The Patriots have earned a first-round playoff bye an NFL-best 14 times since 1990. Pittsburgh and San Francisco are second with nine byes since 1990. New England is the only team in NFL history with nine straight first-round byes (2010-18).
- The Patriots have played in 59 postseason games, tied with San Francisco for the fourth-most in NFL history behind Dallas (66), Pittsburgh (63) and Green Bay (61).
- The Patriots are second with 13 seasons of 12 wins since 1970, behind San Francisco's 14 seasons with 12 victories.
- New England has won 13 games in a single season seven times in franchise history. Only San Francisco has more 13-win seasons with 10.
- The New England Patriots have won 14 or more games in a season five times, most in NFL history. San Francisco is second with four 14-win seasons.
- New England has 28 undefeated months since 2000, most in the NFL over that span. Green Bay is second with 21 undefeated months during that time.
- The Patriots have 35 winning seasons since 1970, second all-time behind Pittsburgh's 39.



- The Patriots have 576 total victories, the fourth-most wins since their inception in 1960, behind the 590 wins by Dallas and Pittsburgh and the 577 by Green Bay.
- New England (1,032) played their 1,000th game in franchise history (regular season and playoffs combined) against Cleveland on Nov. 14, 2021, and became the first original AFL team to play in 1,000 games.
- The Patriots ended a 10-year streak of finishing in the top 10 for fewest points allowed (2012-2021) after finishing 11th in 2022 with 20.4 points allowed. The Patriots and Tampa Bay (1996-2005) are the last two teams to reach 10 straight seasons in the top 10 for fewest points allowed.
- The Patriots have finished with a positive turnover ratio for 17 straight seasons (2006-22), the longest streak since the 1970 merger. Seattle is second with 12 straight seasons with a positive turnover ratio.



PATRIOTS 2023 TEAM NOTES 2023 TEAM NOTES



2023 TEAM CAPTAINS WERE ELECTED BY TEAMMATES

OFFENSE

C David Andrews, TE Hunter Henry and QB Mac Jones

DEFENSE

• LB Ja'Whaun Bentley and DL Deatrich Wise Jr.

SPECIAL TEAMS

WR Matthew Slater

Slater was chosen as a captain for the 13th consecutive season. Andrews is a captain for the seventh straight year. Bentley is a captain for the third time overall and second straight year after also serving as a captain in 2020. Jones and Wise are captains for the second straight year and Henry is a captain for the first time.

DIFFERENT POSITIONS

The Patriots have 10 players on the roster that have played different positions in during their career.

CHRIS BOARD - Began his college career as a safety before moving to linebacker as a junior.

MARCUS JONES - Played defensive back and wide receiver in college.

MIKE ONWENU – Began his collegiate career as a defensive lineman before switching to offensive line following his freshman season.

ATONIO MAFI - Played defensive tackle in college before moving to the offensive line during his junior year.

MARTE MAPU - Played both linebacker and safety in college.

TY MONTGOMERY II - Played both wide receiver and running back during his college career at Stanford.

 $\ensuremath{\mathsf{JABRILL}}\xspace \ensuremath{\mathsf{PEPPERS}}\xspace - \ensuremath{\mathsf{Played}}\xspace$ wide receiver, running back and defensive back in college.

BRENDEN SCHOOLER - Played defensive back and wide receiver in college.

TYRONE WHEATLEY JR. - Played tight end during his collegiate years and did not switch to the offensive line until the spring of 2021 during his stint in the Spring League.

KEION WHITE - Played tight end as a redshirt at Old Dominion in 2018 before moving to defensive end in 2019.

GONE AND BACK

29 players have had at least two stints with New England since 2000 (on the active roster with the Patriots for at least one game in each stint; on the active roster with another team for at least one game in between). The Patriots current roster has two such player returning for at least a second stint on the 53-man roster: OL Trent Brown and CB J.C. Jackson. Trey Flowers is currently on the PUP List, but if he gets activated he will become the 30th player. LB Calvin Munson is on the practice squad but was elevated to the active roster for the first two games of the 2023 season. In addition, the Patriots have one current player that originally signed with New England but went to other teams before playing in their first game. OL Calvin Anderson signed with the Patriots as a rookie agent in 2019 but did not go to camp with the Patriots that summer. OL Conor McDermott, who is on the practice squad, was originally drafted by New England but was released at the end of training camp and spent time with the Jets and Bills before returning last season.

PLAYERS WITH MULTIPLE STINTS IN NEW ENGLAND

Player	Years
Tully Banta-Cain	
Caleb Benenoch	
Martelllus Bennett	
LeGarrette Blount	
Brandon Bolden	
Deion Branch	
Chad Brown	
Trent Brown	
Marcus Cannon	
Andre Carter	,
Patrick Chung	
Thomas Clayton	
Michael Cloud	
Jamie Collins Sr	
Jonathan Freeny	
Brian Hoyer	2009-11, 2017-18, 2020-22
J.C. Jackson	
Ted Karras	
Harvey Langi	
Steve Maneri	
Calvin Munson	
Jordan Richards	
Mike Rivera	
Guss Scott	
Donté Stallworth	
Maugaula Tuitele	
Kyle Van Noy	
Ken Walter	
Ben Watson	





KEEPING UP WITH THE JONES'

The Patriots have four players with the last name Jones with QB Mac Jones, DB Jonathan Jones, DB Jack Jones and DB Marcus Jones. It is the second time in team history that the team has had four players with the same last name. In 2000, the Patriots had four players with the last name Johnson with LB Ted Johnson, LB Olrick Johnson, P Lee Johnson and NT Garrett Johnson.

28 ROOKIES IN STARTING LINEUP

Three 2023 draft picks were in the starting lineup with first-round pick CB Christian Gonzalez starting at cornerback, fourth-round pick OL Sidy Sow starting at right guard and fifth-round pick OL Atonio Mafi starting at left guard. Twenty-eight rookies have now started on opening day under Bill Belichick. Gonzalez, Sow and Mafi join five current Patriots to start as a rookie on opening day - Cole Strange (2022), Mac Jones (2021), Mike Onwenu (2020), Ja'Whaun Bentley (2018), David Andrews (2015).

ROOKIES IN THE OPENING DAY STARTING LINEUP UN-DER BILL BELICHICK WITH THE PATRIOTS

2023 - CB Christian Gonzalez (first-round), OL Sidy Sow (fourth-round) and OL Atonio Mafi (fifth-round)

- 2022 OL Cole Strange (first-round)
- 2021 QB Mac Jones (first-round)
- 2020 OL Mike Onwenu (sixth-round)
- 2018 LB Ja'Whaun Bentley (fifth-round)
- 2016 OL Joe Thuney (third-round), WR Malcolm Mitchell (fourth-round) and OL Ted Karras (sixth-round)
- OL Ted Kallas (Sixti Flound)
- $2015-\mbox{DL}$ Malcom Brown (first-round), OL Tre Jackson (fourth-round) and OL David Andrews (rookie free agent)
- 2013 WR Kenbrell Thompkins (rookie free agent)
- 2012 DL Chandler Jones (first-round) and LB Dont'a Hightower (first-round)
- 2011 OL Nate Solder (first-round) and DB Ras-I Dowling (second-round)
- 2010 DB Devin McCourty (first-round), TE Rob Gronkowski (second-round) and TE Aaron Hernandez (fourth-round)
- 2008 LB Jerod Mayo (first-round)
- 2006 OL Ryan O'Callaghan (fifth-round)
- 2005 OL Logan Mankins (first-round)
- 2004 DL Vince Wilfork (first-round) and TE Ben Watson (first-round)
- 2002– TE Daniel Graham (first-round)
- 2001 DL Jace Sayler (rookie free agent)

ROOKIES MAKE IMPACT

The Patriots had 11 rookies on the opening day roster. It is the sixth time during Patriots head coach Bill Belichick's 24-year tenure that he has had at least 10 rookies on the opening day roster. CB Christian Gonzalez (first round), DL Keion White (second round), LB Marte Mapu (third round), OL Jake Andrews (fourth round), K Chad Ryland (fourth round), OL Sidy Sow (fourth round), OL Atonio Mafi (fifth round), WR Kayshon Boutte (sixth round), P Bryce Baringer (sixth round), WR Demario Douglas (sixth round) and DB Ameer Speed (sixth round) were all on the opening day roster. DB Isaiah Bolden (seventh round) was on injured reserve prior to the start of the regular season.

ROOKIE KICKER AND ROOKIE PUNTER

The Patriots have a rookie kicker and a rookie punter in 2023 after drafting K Chad Ryland in the fourth round and P Bryce Baringer in the sixth round. Since 2000, eight other NFL teams have had a rookie kicker and a rookie punter on the active roster for the season opening game: 2019 – Cleveland Browns, 2015 – Miami Dolphins, 2012 – St. Louis Rams, 2011 – Philadelphia Eagles, 2005 – New York Jets, 2002 – Baltimore Ravens, 2000 – Dallas Cowboys and 2000 – Oakland Raiders. The Patriots are the first team since the 2000 Oakland Raiders to begin the year with a rookie kicker and punter that were selected in the same draft.

ARCHIVED TEAM NOTES

Year	Kicker	Punter
2023 (Patriots)	Chad Ryland (Rd. 5)	Bryce Baringer (Rd. 6)
2019 (Browns)	Austin Selbert (FA)	Jamie Gillian (FA)
2015 (Dolphins)	Andrew Franks (FA)	Matt Darr (FA)
2012 (Rams)	Greg Zuerlein (Rd. 6)	Johnny Hekker (FA)
2011 (Eagles)	Alex Henery (FA)	Chas Henry (FA)
2005 (Jets)	Mike Nugent (Rd. 2)	Ben Graham (FA)
2002 (Ravens)	J.R. Jenkins (FA)	Dave Zastudi (Rd. 4)
2000 (Cowboys)	Tim Seder (FA)	Micah Knorr (FA)
2000 (Oakland)	Sebastian Janikowski (Rd. 1)	Shane Lechler (Rd. 5)

TWO DECADES OF DOMINANCE

The Patriots finished the 2010s with 125 regular season and 16 postseason wins (141 total), the most ever in a single decade.

TEAMS OF THE DECADES

Team	Years	Reg. Season	Postseason	Total
New England	2010-19	125-35 (.781)	16-7 (.696)	141-42 (.770)
New England	2000-09	112-48 (.700)	14-4 (.778)	126-52 (.708)
Indianapolis	2000-09	115-45 (.719)	9-8 (.529)	124-53 (.701)
San Francisco	1990-99	113-47 (.706)	9-7 (.563)	122-54 (.693)

TRIUMPH IN THE 2000S

The Patriots record of 294-125 (.702) since Bill Belichick became head coach in 2000 is the best in the NFL over that span.

BEST RECORDS SINCE 2000 (INCLUDING POSTSEASON)				
Team	W	L	T	Pct.
New England	294	125	0	.702
Pittsburgh	254	146	3	.634
Green Bay	247	156	2	.612
Baltimore	240	165	0	.593
Philadelphia	239	166	2	.590
Indianapolis	237	166	1	.588



AFC EAST SUPREMACY

The New England Patriots own a 102-35 (.745) record in regular season AFC East games since the beginning of the 2001 season, compiling the best intra-division record of any team in the NFL.

NFL'S TOP DIVISIONAL RECORDS SINCE 2001

Team	W	L	Τ	Pct.
New England	102	35	0	.745
Pittsburgh	95	42	1	.692
Green Bay	91	43	2	.676
Indianapolis	89	48	1	.653

AFC EAST DIVISIONAL RECORDS SINCE 2001

Team	W	L	T	Pct.	Div. Title	es Years
New England	102	35	0	.745	17	2001, 03-07, 09-19
Miami	60	76	0	.441	1	2008
Buffalo	59	78	0	.431	3	2020-22
N.Y. Jets	53	83	0	.390	1	2002

The New England Patriots have won 16 division titles and have 17 playoff berths since realignment in 2002, most in the NFL.

MOST DIVISION TITLES SINCE 2002 REALIGNMENT

Team	Division Titles	Playoff Berths
New England		
Green Bay		
Indianapolis		14
Seattle		
Pittsburgh		
Kansas City		
Philadelphia		

54 SACKS IN 2022 TIED FOR THIRD

The Patriots finished tied with Dallas for third in the NFL in 2022 with 54 sacks, behind Philadelphia (70) and Kansas City (55). The 54 sacks are the most under Bill Belichick, besting the 49 sacks by the 2015 team. It is the fifth-most sacks in a season in team history.

MOST SACKS IN NEW ENGLAND HISTORY

Sacks	Year
66	1963
58	1977
57	1979
55	1984
54	2022
51	1985

JUDON AND UCHE EACH RECORD 3 SACKS

LB Matthew Judon and LB Josh Uche each recorded three sacks vs. Indianapolis (11/6/23). It is the second time in team history that the Patriots had two players reach three sacks in a game. Don Blackmon and Andre Tippett each had a three-sack game on Sept. 9, 1985 vs. Green Bay. It was the first game in the NFL with a pair of teammates with at least three sacks since Aaron Donald and Troy Reeder in Week 5 of the 2020 season with the Los Angeles Rams.

MOST DIVISION TITLES IN A DECADE

The New England Patriots won 10 division titles in the 2010s, the most ever by a team in a single decade. The Patriots also won 11 straight division crowns overall from 2009-19, an NFL record.

MOST DIVISION TITLES IN A DECADE

Team	Decade	Division Titles
New England		10
Minnesota		8
New England	2000-09	7
San Francisco		7
Dallas		7
L.A. Rams		7
Pittsburgh		7
Cleveland		7

ALL-TIME WINNING SEASONS

The Patriots have 35 seasons since the 1970 merger in which the team has finished above .500, second only to the Pittsburgh Steelers (39). New England also had 19 consecutive winning seasons from 2001-19, the second longest streak in NFL history.

MOST WINNING SEASONS SINCE THE 1970 MERGER

Team	Seasons
Pittsburgh	39
New England	35
Dallas	35
Miami	33
Minnesota	32
Kansas City	30
Denver	
San Francisco	29

MOST WINNING SEASONS SINCE 2001

Team	Seasons
New England	20
Pittsburgh	17
Green Bay	16
Seattle	16
Indianapolis	15
Philadelphia	15
Baltimore	15
Kansas City	14

MOST CONSECUTIVE SEASONS AT .500

MOST CONSECUTIVE SEASONS WITH A .500 RECORD OR

	DLIILK	
Team	Seasons	Consecutive Seasons
Dallas	1965-85	21
New England	2001-19	
Pittsburgh	2004-present	19
-		

SEVEN DEFENSIVE TDS; A TEAM RECORD

The Patriots scored on defense seven times in 2022, the most in the NFL and the most in team history. The Patriots eight non-offensive touchdowns led the NFL in 2022 (including DB Marcus Jones' punt return for a TD).



PATRIOTS DEFENSIVE TOUCHDOWNS IN 2022

- 1. DB Jack Jones returned an interception 40 yards for a touchdown at Green Bay on Oct. 2.
- 2. S Kyle Dugger returned a fumble 59 yards for a touchdown vs. Detroit on Oct. 9.
- **3. CB Jonathan Jones** returned an interception 17 yards for a touchdown vs. Indianapolis on Nov. 6.
- 4. LB Raekwon McMillan returned a fumble 23 yards for a touchdown at Arizona on Dec. 12.
- S Kyle Dugger returned and interception 13-yard yards for a touchdown at Las Vegas on Dec. 18.
- 6. DB Marcus Jones returned an interception 69 yards for a touchdown vs. Cincinnati on Dec. 24.
- 7. **S Kyle Dugger** returned an interception 39 yards for a touchdown vs. Miami on Jan. 1.

PATRIOTS CORRAL COLTS WITH 9 SACKS

The Patriots defense generated a season-high nine sacks vs. Indianapolis on Nov. 6, 2022, tied for the most under Bill Belichick. It is also tied for the second-most sacks in team history.

MOST PATRIOTS SACKS IN BELICHICK ERA

Date	Opponent	Sacks
11/06/22	vs. Indianapolis	9
11/04/01	at Atlanta	9
09/14/03	at Philadelphia	8
09/20/15	at Buffalo	8
12/17/05	vs. Tampa Bay	7
09/15/19	at Miami	7
11/26/17	vs. Miami	7
12/30/12	vs. Miami	7
12/23/07	vs. Miami	7

MOST SACKS IN TEAM HISTORY

Date	Opponent	Sacks
09/22/63	At Oakland	11
11/06/22	vs. Indianapolis	9
12/08/63	at Houston	9
11/28/76	vs. Denver	9
09/09/79	vs. N.Y. Jets	9
10/17/99	vs. Miami	9
11/04/01	at Atlanta	9

17 STRAIGHT 10-WIN SEASONS

New England reached at least 10 regular season wins for 17 consecutive seasons (2003-19), most in the NFL since the 1970 merger.

MOST CONSECUTIVE 10-WIN SEASONS

Team	Years	Consec. Seasons w/10+ Wins
New England	2003-19	
San Francisco	1983-18	
Indianapolis	.2002-10.	9
Kansas City	. 2015-22.	8
Dallas	1975-81.	7

15 WINNING STREAKS OF 6 OR MORE

The Patriots won their seventh game in a row at Buffalo (12/6/21) and now have 15 winning streaks of six or more games in a season since 2001, the most in the NFL.

Team	Winning Streaks of at least 6 games
New England	15
Green Bay	8
Indianapolis	7
New Orleans	7
Philadelphia	7
Kansas City	6
Pittsburgh	6

MOST 11-WIN SEASONS

The Patriots have won 11 games 21 times in team history, including an NFL record 10 consecutive seasons from 2010-19.

MOST 11-WIN SEASONS SINCE 1970 MERGER

11+ Win	Seasons
gland	
	19
gh	18
ncisco	17
	15
	gland gh ncisco

TEN STRAIGHT 11-WIN SEASONS

MOST CONSECUTIVE 11-WIN SEASONS

Team	Years	Consec. Seasons w/11+ Wins
New England	. 2010-19 .	10
		7
Dallas	1976-81.	6
Kansas City	. 2018-22.	5
San Francisco	. 1994-98.	5
Dallas	1991-95.	5
Philadelphia	.2000-04	5

SEASONS WITH A DOZEN W'S

The Patriots have 13 seasons of 12 or more wins since 1970, including an NFL-record of eight straight 12-win seasons from 2010-17.

MOST 12-WIN SEASONS SINCE 1970 MERGER

Team	12+ Win Seasons
San Francisco	15
Dallas	14
New England	13
Denver	11
Pittsburgh	11



FLOATING ABOVE .500

Since 2001, the New England Patriots have held a record below .500 for only 43 weeks, fewest in the NFL over that span.

FEWEST WEEKS UNDER .500 SINCE 2001

Team	Weeks Under .500	
New England	43	
Baltimore		
Pittsburgh		
Green Bay		
Seattle		

MOST WINS AMONG ORIGINAL AFL TEAMS

The Patriots have the most overall wins among the original eight AFL teams.

OVERALL VICTORY TOTAL OF ORIGINAL AFL TEAMS

(INCLUDING PLAYOFFS)				
Team	W	L	τ	
New England	576	447	9	
Kansas City	547	455	12	
Las Vegas	525	482	11	
Denver	525	480	10	
L.A. Chargers	492	500	11	
Tennessee	489	517	6	
Buffalo	484	518	8	
N.Y. Jets	436	553	8	

FOURTH IN WINS SINCE 1960

Since the Patriots franchise began play in 1960, they have the fourth-most wins overall with 575 total wins.

MOST WINS IN PRO FOOTBALL SINCE 1960 (INCLUDING PLAYOFFS)

Team	W	L	Τ
Dallas Cowboys	590	440	6
Pittsburgh Steelers	590	431	11
Green Bay Packers	577	434	15
New England Patriots	576	447	9

NFL'S BEST AT HOME

Since Gillette Stadium opened in 2002, the Patriots own the NFL's best home record. The Patriots hold a 135-38 (.780) record at home in regular season games and a 154-42 (.786) record including playoffs. The Patriots are an NFL-best 198-66 at home since 1994, the year Robert Kraft purchased the team.

BEST HOME RECORDS SINCE 2002

(INCLUDING PLAYOFFS)

Team	W	L	T	Pct
New England	154	42	0	.786
Green Bay	129	54	2	.703
Pittsburgh	128	54	2	.701
Seattle	126	58	0	.685
Baltimore	125	53	0	.702

PATRIOTS EARN 15TH STRAIGHT VICTORY OVER JETS

The Patriots secured their 15th straight win over the New York Jets with a 15-10 victory on Sept. 24, 2023. It is tied for the longest winning streak over an opponent in team history.

PATRIOTS LONGEST WINNING STREAKS

Win Streak	Opponent	Date Begun	Date Ended
15	New York Jets	11/27/16	current
15	Buffalo Bills	12/27/03	12/26/10
11	Buffalo Bills	01/02/83	12/20/87
10	San Diego Charge	rs 12/02/73	10/14/01

LONGEST CURRENT NFL WINNING STREAKS

<u>Team</u>	Opponent	Win Streak
Kansas City Chiefs	Denver Broncos	16
New England Patriots	New York Jets	15

LONGEST NFL WINNING STREAKS OVER A SINGLE OPPONENT

Team	Opponent	Win Streak (Dates)
Miami Dolphins	Buffalo Bills	20 (1970-79)
San Francisco 49ers	St. Louis Rams	17 (1990-98)
Kansas City Chiefs	Denver Broncos	16 (2015-current)
Washington	Detroit Lions	16 (1968-97)
New England Patriots	New York Jets	15 (2016-current)
New England Patriots	Buffalo Bills	15 (2003-10)
Green Bay Packers	Chicago Cardinals	15 (1937-46)
Oakland Raiders	Denver Broncos	14 (1965-71)
Miami Dolphins	Indianapolis Colts	14 (1980-87)

SEVEN STRAIGHT SERIES SWEEPS

The Patriots have 23 series sweeps over the New York Jets after a series sweep in 2022, second most in team history to the 27 series sweeps over Buffalo. The Patriots seven straight series sweeps over the Jets are tied for the third-most consecutive series sweeps in NFL history and tied for the most consecutive sweeps by New England over an opponent.

MOST CONSECUTIVE SERIES SWEEPS IN NFL HISTORY

Seasons	Teams	Years
10	Miami over Buffalo	1970-79
8	San Francisco over the Rams	1991-1998
7	New England over New York Jets	2016-present
7	Kansas City over Denver	2016-present
7	New England over Buffalo	2004-2010
7	Oakland over Denver	1965-71

MOST CONSECUTIVE SERIES SWEEPS IN NEW ENGLAND HISTORY

<u>Seasons</u>	Teams	Years
7	New England over New York Jets	2016-present
7	New England over Buffalo	2004-10



MOST SEASON SERIES SWEEPS SINCE 2000

<u>Swe</u>	eps Team
15	New England over Buffalo
14	New England over New York Jets
14	Pittsburgh over Cleveland
13	Minnesota over Detroit
13	Green Bay over Chicago

ROAD WARRIORS

Since the start of the 1994 season when Robert Kraft purchased the team, the Patriots have the best regular season road record in the NFL. New England has finished undefeated on the road twice (2007 and 2016).

BEST ROAD RECORDS SINCE 1994

Team	W	L	T	Pct
New England	143	93	0	.606
Pittsburgh	130	105	1	.553
Philadelphia	122	113	2	.519
Green Bay	121	116	0	.511
New Orleans	120	117	0	.506
Indianapolis	119	116	1	.506

WINNING THE CLOSE ONES

Since 2001, New England owns the NFL's best record (including postseason) in games decided by three points or fewer. New England is 7-2 in those close games in the playoffs.

BEST RECORD IN GAMES DECIDED BY 3 POINTS OR FEWER SINCE 2001 (INCLUDING PLAYOFFS)

Team	W	L	Τ	Win Pct
New England	48	23	0	.676
Indianapolis	53	36	1	.594
Pittsburgh	53	40	3	.568
Seattle	50	39	1	.561
N.Y. Jets	40	32	0	.556
Tennessee	54	44	0	.551

INTER-CONFERENCE RECORD

The New England Patriots own a 63-26 (.708) record vs. NFC teams since realignment in 2002, the best inter-conference record in the NFL during that time.

NFL'S BEST INTER-CONFERENCE RECORD SINCE 2002

Team	W	L	Τ	Pct.	
New England	63	26	0	.708	
Pittsburgh	58	28	2	.670	
Baltimore	55	32	0	.632	
Kansas City	55	34	0	.618	

MODEL OF CONSISTENCY

The New England Patriots have had only one head coach since 2000, showing an unparalleled level of stability in the AFC East.

HEAD COACHES IN AFC EAST SINCE 2000

Team	Head Coaches
New England	1
N.Y. Jets	7
Buffalo	10
Miami	11

The Patriots own nine of the 10 highest winning percentages in any 10 consecutive seasons since 1970.

HIGHEST WINNING PERCENTAGE IN 10 CONSECUTIVE SEASONS (SINCE 1970)

Winning Percentage	Team	Years
.788	Patriots	2003-12
.788	Patriots	2007-16
.781	Patriots	2010-19
.775	Patriots	2004-13
.775	Patriots	2006-15
.769	Patriots	2002-11
.769	Patriots	2008-17
.769	Patriots	2009-18
.769	49ers	1989-98
.763	Patriots	2005-14

OFFENSE

PROTECTING THE BALL

Since 2008, the Patriots have totaled 94 regular season games without a turnover, second in the NFL to Green Bay.

ZERO TURNOVER GAMES (SINCE 2008)

(0.1.02 2000)	
Green Bay	96
New England	94
Kansas City	80
Seattle	76
San Francisco	74

BALL SECURITY PAYS OFF

Since 2001, the Patriots are an NFL-best 159-33 when not throwing an interception.

ZERO INTERCEPTION GAMES				
Team	Games with No Int.	W-L-T	Win Pct.	
New England		. 159-33-0 .		
Green Bay		144-34-2		
Kansas City		. 123-52-0	703	
Seattle		122-50-1	708	
Jacksonville		95-74-0		

PATRIOTS TEAM NOTES DEFENSE

FORCING THE ISSUE

The Patriots lead the NFL with a plus-235 turnover margin since 1994. The Patriots have gone 17 straight seasons with a positive turnover ratio (2006-22), the longest streak since the merger. Seattle is second with 12 straight (2011-22).

NFL TURNOVER MARGIN SINCE 1994

New England	+235
Kansas City	+162
Green Bay	+130

LIMITING OFFENSES

The 2021 New England Patriots finished 2nd in the NFL for fewest points allowed with 17.8 points allowed per game. The Patriots finished in the top 10 in fewest points allowed for 10 seasons from 2012 to 2021. The last team to do that in 10 consecutive seasons was Tampa Bay (10 straight from 1996 to 2005).

GETTING DEFENSIVE

The 2021 Patriots allowed 17.8 points per game, second in the NFL. Since 2001, the Patriots have recorded 14 seasons of 20.0 points allowed or fewer, second to the 15 seasons by Baltimore.

SEASONS ALLOWING 20 POINTS PER GAME OR FEWER SINCE 2001

Team	Seasons
Baltimore	15
New England	14
Pittsburgh	13
Denver	9
Miami	8
Chicago	8
Seattle	8
Jacksonville	8
N.Y. Jets	8


Years 2001, 03-06, 08-11, 14, 17-20, 22 2001, 03-04, 06-10, 14-17, 19, 21 2001, 04-08, 10-12, 15, 17, 20 2003-06, 12, 15-16, 19, 21 2001-03, 05-06, 08, 11-12 2001, 2005-06, 10, 12, 17-19 2005, 07, 11-16 2001-02, 04-07, 17-18 2001, 03-04, 06, 09, 10, 15, 22

SPECIAL TEAMS

BLOCKED KICKS SINCE 2014

The Patriots lead the NFL with 22 blocked kicks since 2014.

New England	.22 (10 FGs, 3 XPs & 9 Punts)
Philadelphia	
Denver	20
Miami	19







REGULAR SEASON HOME RECORD SINCE 2002

Team	W	L	T	Pct.
New England	135	38	0	.780
Green Bay	122	47	2	.719
Baltimore	123	49	0	.715
Pittsburgh	121	49	2	.709

HOME PLAYOFF RECORD SINCE 2002

Team	W	L	Pct.
New England	19	4	.826
Seattle	10	2	.833
Kansas City	9	6	.600
Philadelphia	9	5	.643
Indianapolis	8	3	.727
San Francisco	7	1	.875

HOME RECORD SINCE 2002 (INCLUDING PLAYOFFS)

Team	W	L	T	Pct.
New England	154	42	0	.786
Green Bay	129	54	2	.703
Baltimore	125	53	0	.702
Pittsburgh	128	54	2	.701
Seattle	126	58	0	.685
Indianapolis	121	63	0	.658

HOME RECORD AFTER HALLOWEEN SINCE 2002 (INCLUDING PLAYOFFS)

Team	W	L	T	Pct.
New England	89	23	0	.795
Baltimore	75	30	0	.714
Pittsburgh	75	30	2	.706
Seattle	75	35	0	.682
Indianapolis	72	34	0	.679

HOME RECORD VS. NFC SINCE 2002

Team	W	L	T	Pct.
Baltimore	34	10	0	.773
Pittsburgh	33	9	2	.773
Kansas City	33	12	0	.733
New England	31	14	0	.689

HOME RECORD VS. DIVISIONAL OPPONENTS SINCE 2002

Team	W	L	T	Pct.
New England	52	13	0	.800
Indianapolis	48	17	0	.738
Pittsburgh	48	17	0	.738
Green Bay	45	17	2	.719
Seattle	44	21	0	.677

POINT DIFFERENTIAL AT HOME SINCE 2002 (INCLUDING PLAYOFFS)

Team	Point Differential
New England	1,924
Green Bay	1,330
Baltimore	1,286
Seattle	1,158
Pittsburgh	1,138

POINTS ALLOWED PER GAME AT HOME SINCE 2002 (INCLUDING PLAYOFFS)

Team	Point Average
Baltimore	17.3
New England	17.9
Pittsburgh	19.2
Seattle	19.2
Green Bay	19.5
Philadelphia	19.8

POINTS SCORED PER GAME AT HOME SINCE 2002 (INCLUDING PLAYOFFS)

Team	Point Average
New England	27.7
New Orleans	27.2
Green Bay	26.7
Dallas	26.0
Seattle	25.5
Pittsburgh	25.4
L.A. Chargers	25.4



TEAM

1

The Patriots are the first team since the 2000 Raiders to take a kicker and a punter in the same draft after selecting K Chad Ryland in the fourth round and P Bryce Baringer in the sixth round in 2023. The 2000 Raiders took K Sebastian Janikowski in the first round and P Shane Lechler in the fifth round. Those are the only times that has happened since the draft moved to seven rounds in 1994.

2

The Patriots have two sets of twins on the team with Kyle Dugger (Kaelyn) and Davon Godchaux (Devin).

2

The Patriots have two Cliff Harris Award winners on the roster with DB Kyle Dugger (2019) and DL Sam Roberts (2021). The award is given to the best defensive player from a small school and is named after Dallas Pro Football Hall of Famer Cliff Harris. The Patriots are the third team to have at least two Cliff Harris Award winners on the same team since the award was first handed out in 2013, joining the 2021 Chicago Bears with DB Marqui Christian (2015) and DB Michael Joseph (2017) and the 2020 New York Jets with DB Marqui Christian (2015), DB Corey Ballentine (2018) and DB Pierre Desir (2013).

2

The Patriots have two Paul Hornung Award winners as the nation's most versatile player with DB Jabrill Peppers (2016) and DB Marcus Jones (2021).

2

The Patriots had two players with three sacks in the win vs. Indianapolis (11/6/22 - Matthew Judon and Josh Uche). It is the second time in team history that has happened. Andre Tippett and Don Blackmon each had three sacks vs. Green Bay on Sept. 8, 1985.

3

DB Kyle Dugger scored three touchdowns in 2022 with two interceptions and a fumble returned for touchdowns. He needs one more defensive touchdown to tie Willie McGinest and Tedy Bruschi for the second-most defensive touchdowns in team history with four to the six by Ty Law.

4

DB Marcus Jones scored on a 48-yard TD pass from QB Mac Jones vs. Buffalo on Dec. 1, 2022. He joins LB Mike Vrabel, LB Elandon Roberts and LB/DE John Tanner as the only New England defensive players to catch touchdowns.

6

Bill Belichick has had 10 or more rookies on his opening day roster six times since 2000. 2000 (10), 2009 (10), 2010 (11), 2013 (13), 2015 (10) and 2023 (11 draft picks).

10

The Patriots finished in the top 10 in fewest points allowed in ten straight seasons from 2012 through 2021. The last team to do that in 10 consecutive seasons was Tampa Bay (10 straight from 1996 to 2005).

17

The Patriots have finished with a positive turnover ratio for 17 straight seasons (2006-22), the longest streak since the 1970 merger. Seattle is second with 12 straight seasons with a positive turnover ratio (2011-22).

19

The Patriots went 19 straight seasons (2001-19) without being swept in a series by a division opponent, the longest such streak since the 1970 NFL merger.

109-3

The Patriots are 109-3 all-time at Gillette Stadium in the regular season when leading at halftime.

ROBERT KRAFT

6

The number of Super Bowl championships the Patriots have won since Robert Kraft purchased the team in 1994, twice as many as any other team during that time. In the 57-year history of the Super Bowl, no franchise has won more than six.

10

The number of conference championships the Patriots have won since Robert Kraft purchased the team in 1994, the NFL record for most conference championships as an owner.

19

The number of division championships won by the Patriots since Kraft purchased the team in 1994.

22

The number of playoff berths earned by the Patriots in the 29 seasons since Robert Kraft purchased the team.

49

The number of playoff games the Patriots have appeared in since 1994, the most in the NFL. Green Bay is second with 41.

351

The number of games the Patriots have won, including playoffs, since Robert Kraft purchased the franchise in 1994. Prior to Kraft's ownership, the team had won 225 total games in its entire 34-year history from 1960-93.

BILL BELICHICK

2

Bill Belichick's 331 wins (regular season and playoffs combined) are second among all-time NFL head coaches, and he needs just 17 wins to pass Don Shula (347).

4

Belichick is the first head coach to lead his team to four 500-point seasons (2007, 10-12).

6

Belichick has won six Super Bowls as a head coach, the most Super Bowl wins by a head coach in NFL history.

7

The number of 13-win seasons by Bill Belichick, the most among all NFL coaches.

9

Belichick has the most conference championships by a head coach with nine.

12

Super Bowl LIII was Belichick's 12th Super Bowl overall, including nine as a head coach and three as an assistant coach.

19


Bill Belichick led the Patriots to 19-straight seasons with a winning record (2001-19), second all-time behind Tom Landry, whose Dallas Cowboys accomplished the feat 20 straight seasons from 1966-85.

31

Bill Belichick has the most postseason victories by an NFL coach with 31. Tom Landry is second with 20 postseason wins.

50

Bill Belichick has won at least one game in 50 different stadiums, including the postseason. The only two current stadiums where he hasn't recorded a win are Allegiant Stadium and U.S. Bank Stadium. Andy Reid is second with wins in 43 different stadiums.



BELICHICK BY THE NUMBERS

49[™] COACHING SEASON | 49[™] NFL SEASON 24[™] SEASON AS PATRIOTS HEAD COACH 29[™] HEAD COACHING SEASON

SUPER BOWL WINS (8):

'86 | '90 | '01 | '03 | '04 | '14 | '16 | '18

CONFERENCE TITLES (12): '86 | '90 | '96 | '01 | '03 | '04 | '07 | '11 | '14 | '16 | '17 | '18

DIVISION TITLES (24):

75 | 78 | 86 | 89 | 90 | 96 | 98 | 01 | 03 | 04 | 05 06 | 07 | 09 | 10 | 11 | 12 | 13 | 14 | 15 | 16 | 17 | 18 | 19

> CAREER RECORD: **331-170 (.661)** REGULAR SEASON: **300-157 (.656)** POSTSEASON: **31-13 (.705)** PATRIOTS RECORD: **294-125 (.702)**

Bill Belichick is the only head coach in NFL history to win six Super Bowl titles. He won more games overall (141) during a 10-year stretch (2010-19) than any other coach in NFL history. In 2007, Belichick led the Patriots to the fourth undefeated and untied regular season in NFL history and the only one since the NFL established a 16-game schedule in 1978. His 49 consecutive years as an NFL coach are most in NFL history. The only other NFL coaches with at least 40 consecutive NFL coaching seasons are Dick LeBeau (45) and Tom Moore (41).



BELICHICK POINTS OF INTEREST

- Bill Belichick has an NFL-best six Super Bowl championships as a head coach, joining George Halas and Curly Lambeau as the only NFL coaches with six championships since the league began postseason play in 1933.
- Belichick has 331 total victories (regular season and playoffs combined), second all-time behind Don Shula (347).
- Belichick is third NFL coach with 300 career regular season wins, joining Don Shula (328) and George Halas (318).
- Belichick's 17 division titles are the most by a head coach in NFL history. Andy Reid, Don Shula and Tom Landry are tied for second with 13.
- Belichick owns the NFL record with 17 seasons of 11 wins in the regular season. Andy Reid is second with 14.
- Belichick has the NFL record with 13 seasons with 12 regular season victories. Andy Reid is second with nine.

BELICHICK POINTS OF INTEREST

- Belichick is in his 24th season as the head coach of the New England Patriots the fifth-longest tenure with one team as a head coach.
- Belichick is the only head coach in NFL history with seven seasons of 13-plus wins. George Seifert is second with four 13-win seasons.
- Belichick has five 14-win seasons. George Seifert is second with three.
- Belichick has led his teams to 19 postseason berths as a head coach, tied with Don Shula for the most among NFL head coaches all-time.
- The 2023 season is Belichick's 49th consecutive NFL season as a coach, the most consecutive coaching seasons in NFL history.
- Belichick is second with 264 regular season wins with one team (Patriots), behind George Halas (318). He is the fourth coach with at least 250 career regular season wins with one team.

ACCOMPLISHMENTS

- Belichick (501) coached in his 500th game at Las Vegas on Oct. 15, 2023 and joins Don Shula (526) and George Halas (506) as the third to coach in 500 total games as a head caoch.
- Belichick has 21 winning seasons as a head coach, behind George Halas (34) and Don Shula (27) and Curly Lambeau (27).
- Belichick is in his 29th season as a head coach, tied or the fourth-most seasons as a head coach, behind George Halas (40), Don Shula (33), Curly Lambeau (33) and Tom Landry (29).

THE THIRD HIGHEST WINNING PCT.

Bill Belichick's 331 career wins are the second-most and his .661 career winning percentage as a head coach is the third-most in NFL history.

TOP WINNING PERCENTAGE AMONG HEAD COACHES WITH AT LEAST 160 WINS (INCL. POSTSEASON)

Head Coach	Team(s)	Years	W	L	T	Pct.
George Halas	Chicago	1920-29, 33-41,	324	151	31	.682
		46-55, 58-67				
Don Shula	BLT/MIA	1963-95	347	173	6	.666
Bill Belichick	CLE/NE	1991-95, 2000-23	3 331	170	0	.661
Andy Reid	PHI/KC	1999-23	275	155	1	.639
NOTE: Winning percentage calculated using current NFL rules, counting a tie						

NOTE: Winning percentage calculated using current NFL rules, counting a tie as a half-win, half-loss.

MOVING ON UP

Bill Belichick is second with 331 career wins, 16 games behind Don Shula (347).

MOST WINS BY NFL COACHES (INCL. POSTSEASON)

Head Coach	Team(s)	Years	W	L	T
Don Shula	BLT/MIA	1963-95	347	173	6
Bill Belichick	CLE/NE	1991-95, 2000-23	331	170	0
George Halas	Chicago	1920-29, 33-41,	324	151	31
		46-55, 58-67			
Andy Reid	PHI/KC	1999-2023	275	155	1
Tom Landry	Dallas	1960-88	270	178	6
Curly Lambeau	GB/CHI/WAS	1921-53	229	134	2

SUPER SUCCESS

Bill Belichick has won six Super Bowls, the most by a head coach.

MOST SUPER BOWL VICTORIES

Head Coach	Team	Titles	Seasons		
Bill Belichick	New England	6	2001, 03-04, 14, 16, 18		
Chuck Noll	Pittsburgh	4	1974-75, 78-79		
Joe Gibbs	Washington	3	1982, 87, 91		
Bill Walsh	San Francisco	3	1981, 84, 88		
NOTE: Sorted by most recent championship. Super Bowls have determined					
the NFL champi	on since 1966.				

ELITE COMPANY

Bill Belichick joined George Halas and Curly Lambeau as the only coaches with six NFL championships.

HEAD COACHES WITH FOUR OR MORE NFL TITLES

Coach	NFL Titles	Championship Teams	
Bill Belichick	6	New England (SB XXXVI, XXXVIII,	
		XXXIX, XLIX, LI and LIII)	
George Halas	6	Chicago (1921, 33, 40, 41, 46 & 63)	
Curly Lambeau	6	Green Bay (1929, 30, 31, 36, 39 & 44)	
Vince Lombardi	5	Green Bay (1961, 62, 65, SB & II)	
Chuck Noll	4	Pittsburgh (SB IX, X, XII, XIV)	

12 SUPER BOWL APPEARANCES

Super Bowl LIII was Bill Belichick's 12th career Super Bowl appearance, the most appearances by a coach who eventually became a head coach.

MOST SUPER BOWL APPEARANCES AS A HEAD COACH (INCLUDING YEARS AS AN ASSISTANT)

Bill Belichick	12 (nine as a head coach)
Dan Reeves	
Andy Reid	6 (four as a head coach)
Don Shula	6 (six as a head coach)
Tom Landry	5 (five as a head coach)
Chuck Noll	5 (four as a head coach)
Marv Levy	5 (four as a head coach)

NINE CONFERENCE TITLES ARE THE MOST IN SUPER BOWL ERA

MOST CONFERENCE CHAMPIONSHIPS BY A HEAD COACH IN SUPER BOWL ERA

HEAD COACH	TEAM	#	SEASONS	SUPER BOWL APPEARANCES
Bill Belichick	New England	9	2001, 2003, 2004, 2007, 2011, 2014, 2016, 2017, 2018	XXXVI, XXXVIII, XXXIX, XLII, XLVI, XLIX, LI, LII, LIII
Don Shula	Baltimore/Miami	6	1968, 1971, 1972, 1973, 1982, 1984	III, VI, VII, VIII, XVII, XIX
Tom Landry	Dallas	5	1970, 1971, 1975, 1977, 1978	V, VI, X, XII, XIII
Joe Gibbs	Washington	4	1982, 1983, 1987, 1991	XVII, XVIII, XXII, XXVI
Bud Grant	Minnesota	4	1969, 1973, 1974, 1976	IV, VII, IX, XI
Marv Levy	Buffalo	4	1990, 1991, 1992, 1993	XXV, XXVI, XXVII, XXVIII
Chuck Noll	Pittsburgh	4	1974, 1975, 1978, 1979	IX, X, XIII, XIV
Dan Reeves	Denver/Atlanta	4	1986, 1987, 1989, 1998	XXI, XXII, XXIV, XXIII
Andy Reid	Philadelphia/Kansas City	4	2004, 2019, 2020, 2022	XXXIX, LIV, LV, LVII



POSTSEASON COACHING MARK

Bill Belichick coached in his NFL-record 37th postseason game in the 2017 AFC Divisional Playoff against Tennessee, moving past Tom Landry and Don Shula for the most in NFL history. He has now coached in 44 postseason games.

MOST POSTSEASON GAMES AS A HEAD COACH

Head Coach	Team(s)	Games
Bill Belichick	Cleveland/New England	
Andy Reid	Philadelphia/Kansas City	
Tom Landry	Dallas	
Don Shula	Baltimore/Miami	
Chuck Noll	Pittsburgh	24
Mike Holmgren	Green Bay/Seattle	24
Joe Gibbs	Washington	24

13 CONFERENCE CHAMPIONSHIP GAME APPEARANCES

Coach Belichick reached his 13th conference championship game as a head coach in 2018, extending his record for the most since the 1970 merger.

MOST CONFERENCE CHAMPIONSHIP GAMES AS A HEAD COACH

Head Coach	Conference Championship Games		
Bill Belichick			
Tom Landry			
Andy Reid			
Don Shula	7		
Chuck Noll	7		
John Madden	6		
Bill Cowher	6		

MOST POSTSEASON WINS

Coach Belichick earned his NFL-record 21st postseason victory after the Patriots defeated the Indianapolis Colts in the 2014 AFC Championship Game. He now has 31 career postseason victories.

MOST PLAYOFF WINS BY AN NFL HEAD COACH

Coach	Team(s)	Wins
Bill Belichick	CLE/NE	31
Andy Reid	KC/PHI	22
Tom Landry	Dallas	20
Don Shula	BLT/MIA	19
Joe Gibbs	Washington	17
Chuck Noll	Pittsburgh	16

BEST NFL POSTSEASON WIN PERCENTAGE (MINIMUM 10 GAMES)

Head Coach	Team	w	L	PCT.
Vince Lombardi	GB/WAS	9	1	.900
Tom Flores	Oakland	8	3	.727
Bill Walsh	San Francisco	10	4	.714
Joe Gibbs	Washington	17	7	.708
Bill Belichick	CLE/NE	31	13	.705
Sean McVay	L.A. Rams	7	3	.700
Jimmy Johnson	DAL/MIA	9	4	.692

DIVISION TITLES RECORD

Coach Belichick 17 division titles are the most by a head coach in NFL history. Andy Reid, Don Shula and Tom Landry are second with 13 titles.

POSTSEASON BERTHS

Bill Belichick has led his teams to 19 postseason berths, tied for first all-time among NFL head coaches.

NFL HEAD COACHES WITH THE MOST POSTSEASON BERTHS

Head Coach	Postseason Appearances	
Bill Belichick		
Don Shula		
Tom Landry		
Andy Reid		

MOST CONSECUTIVE DIVISION TITLES

Coach Belichick is the first NFL coach to lead his team to 11 consecutive division titles, after claiming the AFC East crown in 2019. Andy Reid (2016-22) has led his team to seven straight titles.

NFL COACHES WITH THE MOST CONSECUTIVE DIVISION TITLES

Head Coach	Team	Consec. Div. Titles
Bill Belichick	New England	11 (2009-19)
Andy Reid	Kansas Čity	
Paul Brown	Cleveland	
Tom Landry	Dallas	6 (1966-71)
Bud Grant	Minnesota	
Chuck Noll	Pittsburgh	

CAREER MILESTONE - 300 REGULAR SEASON WINS

Coach Belichick is the third NFL head coach to reach 300 regular season victories.

MOST REGULAR SEASON WINS, NFL HEAD COACHES

Head Coach	Team(s)	W	L	Τ
Don Shula	BLT/MIA	328	156	6
George Halas	Chicago	318	148	31
Bill Belichick	CLE/NE	300	157	0
Andy Reid	PHI/KC	253	139	1
Tom Landry	Dallas	250	162	6
Curly Lambeau	GB/CHI/WAS	226	132	22

CLIMBING THE WINS LADDER

Belichick has 264 career regular season wins with the Patriots, the second-most regular season wins with one team among head coaches.

NFL HEAD COACHES WITH THE MOST REGULAR SEASON WINS WITH ONE TEAM

Coach	Team	W	L	Τ		
George Halas	Chicago	318	148	31		
Bill Belichick	New England	264	113	0		
Don Shula	Miami	257	133	2		
Tom Landry	Dallas	250	162	6		
Curly Lambeau	Green Bay	209	104	21		

3X COACH OF THE YEAR

The Associated Press named Bill Belichick the NFL's Coach of the Year in 2003, 2007 and 2010. He joined Don Shula (four-time winner) and Chuck Knox as the only three-time winners.

PATRIOTS RENAISSANCE

Once head coach Bill Belichick implemented his coaching design on the Patriots, his approach has given him the best record of any NFL head coach since 2001 (including the postseason).

NFL COACHES RECORDS SINCE 2001 (MINIMUM 70 GAMES)

Coach	Team(s)	W	L	T	Pct.			
Bill Belichick	New England	289	114	0	.717			
Tony Dungy	TB/IND	101	41	0	.711			
Jim Harbaugh	San Francisco	49	22	1	.688			
Bill Cowher	Pittsburgh	70	35	1	.665			
Matt LaFleur	Green Bay	51	26	0	.662			

ABOVE THE CENTURY MARK

Bill Belichick has an overall record of 331-170, 161 games above the .500 mark. Belichick, Don Shula, George Halas and Andy Reid are the only coaches with 100 more wins than losses.

COACHES WITH 100 OR MORE WINS THAN LOSSES

Head Coach	Team(s)	W	L	T	Wins above .500
Don Shula	BLT/MIA	347	173	6	174
George Halas	Chicago	324	151	31	173
Bill Belichick	CLE/NE	331	170	0	161
Andy Reid	PHI/KC	275	155	1	120

500+ FOR 3 STRAIGHT YEARS

Coach Belichick became the first head coach in NFL history to lead his team to three straight 500-point seasons (2010-12) and four overall (2007-589, 2010-518, 2011-513 and 2012-557). St. Louis was the only other team to have done it three consecutive times (1999-526, 2000-540, 2001-503).

BILL BELICHICK'S 500-POINT SEASONS

Season	Points Scored
2007	
2010	
2011	513
2012	

TWO DECADES WITH THE PATRIOTS

The 2023 season is Bill Belichick's 24th season as head coach of the New England Patriots. He is one of seven coaches to coach one team for at least 20 years.

20 YEAR HEAD COACHES WITH ONE TEAM

Head Coach	Years with Team
George Halas	
Curly Lambeau	
Tom Landry	
Don Shula	
Bill Belichick	24 with New England
Chuck Noll	
Steve Owen	

BELICHICK HAS 21 WINNING SEASON AS A HEAD COACH

Bill Belichick secured his 21st winning season as a head coach in 2021, including his 20th winning season as the head coach of the Patriots.

WINNING SEASONS AS A HEAD COACH

Head coach	Winning Seasons
George Halas	34
Don Shula	27
Curly Lambeau	27
Bill Belichick	21
Tom Landry	20

BETTER THAN AVERAGE

Coach Belichick led the Patriots to 19 straight seasons with a winning record (2001-19), second all-time behind Tom Landry, whose Dallas Cowboys accomplished the feat 20 straight seasons.

MOST CONSECUTIVE SEASONS WITH A WINNING RECORD

Head Coach	Team	Years
Tom Landry	Dallas	
Bill Belichick	New England	
Curly Lambeau	Green Bay	14 – 1934-47
Curly Lambeau	Green Bay	12 – 1921-32
Andy Reid	Kansas City	10 - 2013-22
George Halas	Chicago	10 – 1933-42
John Madden	Oakland	10 – 1969-78

DOUBLE-DIGIT WINS

Coach Belichick led New England to 17 consecutive seasons with at least 10 wins, an NFL record.

MOST CONSECUTIVE 10-WIN SEASONS

Team	Years	Consec. Seasons w/10+ Wins		
New England	2003-19			
San Francisco	1993-98			
Indianapolis	2002-10	9		
Kansas City	2015-22	8		
Dallas	1975-81	7		

DIVISIONAL SUCCESS

HIGHEST WIN PCT. VS. DIVISION OPPONENTS (SINCE 1970 - MINIMUM 60 GAMES)

Head Coach	Team(s)	W	L	T	Win Pct.
George Allen	LAR/WAS	42	18	2	.700
Bud Grant	Minnesota	69	31	1	.688
Tom Landry	Dallas	101	46	0	.687
Mike Tomlin	Pittsburgh	66	29	1	.693
Mike McCarthy	GB/DAL	64	29	2	.684
Bill Belichick	CLE/NE	119	58	0	.672

MOST WINS VS. DIVISION OPPONENTS SINCE 1970

Head Coach	Team(s)	Wins vs. Div. Opponents
Don Shula	Miami	
Bill Belichick	CLE/NE	119
Tom Landry	Dallas	
Andy Reid	PHI/KC	
Dan Reeves	DEN/NYG/	ATL95
Marty Schottenheimer.	CLE/KC/SE	D/WAS95

BELICHICK COACHES IN 400TH GAME OVERALL AS HEAD COACH OF THE PATRIOTS

Belichick is the fourth NFL head coach to reach 400 games coached with one team, joining George Halas (506 with Chicago), Tom Landry (454 with Dallas) and Don Shula (422 with Miami).

MOST GAMES COACHING WITH ONE TEAM (INCLUDING POSTSEASON)

Total Games	<u>Team</u>
506	Chicago
454	Dallas
422	Miami
419	New England
	506 454 422



BACK TO NEW ENGLAND

 When the Patriots acquired OL Trent Brown in 2021 via trade for the second time, he became the fourth NFL player since 1980 to be traded to the same team multiple times.

PLAYERS TRADED MULTIPLE TIMES TO SAME TEAM (SINCE 1980)

(SINCE 1980)					
Team	Trade #1	Trade #2			
Arizona	1980	1980			
Indianapolis	1983	1988			
Philadelphia	2010	2011			
New England	2018	2021			
	Team Arizona Indianapolis Philadelphia	TeamTrade #1Arizona1980Indianapolis1983Philadelphia2010			



THE MEANING BEHIND THE NICKNAME

Demario Douglas is more commonly referred to by his nickname, "Pop". Although the nickname is fitting for his quickness on the field, the name actually comes from family ties. Douglas' granddad passed away on his first birthday. The wide receiver was commonly referred to as 'Poppa' from his granddad – a nickname that was quickly shortened to just 'Pop'.



1,000 YARD SEASONS

 The three-time Pro Bowler (2016, 2018 and 2019) has four 1,000yard seasons, including a career-high and NFL-leading 1,631 rushing yards as a rookie in 2016. He became the fifth rookie since the merger to lead the NFL in rushing, joining Earl Campbell, George Rogers, Eric Dickerson and Edgerrin James. In addition, he rushed for 10 or more touchdowns four times, including 15 rushing touchdowns as a rookie in 2016. In addition, he has 30 100-yard rushing games.

MOST CONSECUTIVE SEASONS W/ 8+ SCRIMMAGE TDS TO START NFL CAREER - ALL-TIME

- LaDainian Tomlinson9Jim Brown9Ezekiel Elliott7Adrian Peterson7Emmitt Smith7
- 9 (2001 2009) 9 (1057 1065)
 - 9 (1957 1965)
 - **7** (2016 present) 7 (2007 – 2013)
 - 7 (1990 2013) 7 (1990 – 1996)





MULTI-SPORT ATHLETE

The Penn State record holder for most receptions by a tight end in the school's history, believe it or not, did not receive his first recruiting letter from the Penn State football staff, but instead from the men's volleyball head coach Mark Pavlik. Gesicki, a four-year varsity starter on his high school volleyball team, credits the sport as a reason for his incredible 38 ½ inch vertical. "The entire sport, especially the position I was playing, is jumping. Every day, I was jumping up and hitting 50 to 100 balls." he shared with ESPN.



HENRY SCORES TWO LONGEST TD PASSES OF HIS CAREER

TE Hunter Henry scored on a 31-yard touchdown pass from QB Bailey Zappe in the third quarter at Cleveland on Oct. 16, 2022, and had a 37-yard touchdown from Mac Jones at Minnesota in the third quarter on Nov. 24, 2022, the longest touchdown receptions of his career. His previous best was a 30-yard touchdown pass at Jacksonville on Dec. 8, 2019, when he played for the Chargers in 2021.







WHAT TO LOOK FOR IN 2023

- QB Mac Jones is in seventh place on New England's all-time passing list with 8,278 career passing yards and needs 1,654 passing yards to move past Jim Plunkett (9,932) for sixth place on the list.
- Jones has the highest completion percentage in team history at 66.5.
- In 2022, Jones finished with a 65.2 completion percentage for his second season with a completion percentage of at least 65%. He finished his rookie season with a 67.6 completion percentage. Jones joins Justin Herbert and Joe Burrow as the only quarterbacks to have completed at least 65% of their passes in their first two seasons. Herbert and Burrow are the only quarterbacks to accomplish this feat in their first three seasons. He has completed 66.7 of his passes so far in 2023.

SECOND-BEST COMPLETION PERCENTAGE

 QB Mac Jones had a 66.5 completion percentage through his first two seasons, the second-highest in a quarterback's first two NFL seasons, behind the 68.2 completion percentage that Joe Burrow recorded in 2020 and 2021.

HIGHEST PASS COMPLETION IN FIRST TWO SEASONS

Player	Completions Percentage
Joe Burrow	68.2
Mac Jones	66.5
Deshaun W	atson 66.4

JONES SETS CAREER-HIGH WITH 382 YARDS PASSING

 Jones set a career-high with 382 yards passing at Minnesota on Nov. 24, 2022, for his second 300-yard game of the 2022 season. Jones previous best was 321 yards vs. Baltimore on Sept. 25, 2022. Jones finished 28-of-39 (.718) for 382 yards with two touchdowns for a passer rating of 119.8 against the Vikings.

JONES HAD TWO TOUCHDOWNS OF 30 YARDS OR MORE

Jones had two touchdown passes of more than 30 yards vs. Minnesota (11/24/22), completing a 34-yard touchdown pass to WR Nelson Agholor and a 37-yard touchdown pass to TE Hunter Henry. Overall, he had four passes of 30 or more yards against Minnesota, the most he has had in one game, besting the three he had vs. Baltimore on Sept. 25, 2022 and at Miami on Jan. 9, 2022.

CAREER-HIGH WITH .852 COMPLETION PERCENTAGE

 Jones set a career-high with a .851 completion percentage after completing 23-of-27 passes for 246 yards vs. the New York Jets (11/20/22). It is fourth highest in team history. Jones' previous best was .846 at Atlanta (23-of-26) on Nov. 18, 2021.

HIGHEST COMPLETION PERCENTAGE IN A GAME/PATRIOTS HISTORY (MINIMUM 20 ATTEMPTS)

- .885
 Tom Brady vs. Jacksonville, Dec. 27, 2009 (26-23)
 .857

 .857
 Tom Brady vs. Chicago, Oct. 26, 2014 (35-30)
 .853

 .853
 Tom Brady vs. Tennessee, Oct. 18, 2009 (34-29)
- .852 Mac Jones vs. N.Y. Jets, Nov. 20, 2022 (27-23)
- .846 Mac Jones at Atlanta, Nov. 18, 2021 (26-22)



MAKING A DIFFERENCE

Ty Montgomery II is making an impact on current individuals aging out of the foster care system, a cause that is close to his heart. "Those who have been in the foster care system will always hold a special place in my heart," Montgomery said. "I know the love they need. I saw it firsthand as my mom raised 17 foster youth alongside me." Montgomery sent 11 young adults aging out of the foster care system to Israel to be a part of a 10day Jerusalem Encounter tour in the spring. His own charity, My 10 Percent, that Montgomery established in 2018, raised funds to help cover the expenses of the trip. He hopes to continue this initiative in the future and make this an annual event.



THE STORY BEHIND THE NUMBER

Juju Smith-Schuster wears No. 7 for more than just luck. "It kind of represents a lot of things, my mom's favorite number is seven," Smith-Schuster said. "She had seven kids, lucky No. 7, one of my favorite football players in soccer wears No. 7, Vinicius Jr., year seven [in the NFL]. So, it was kind of a number that I picked that represented a lot of things." The number has additional meaning in the 2023 season for the wide receiver with it being his seventh year in the league.



WHAT TO LOOK FOR IN 2023

- RB Rhamondre Stevenson recorded his first 1,000-yard rushing season with a career-high 1,040 rushing yards in 2022. He can become the third New England player with back-to-back 1,000-yard rushing seasons in 2023, joining Curtis Martin (1,487 in 1995, 1,152 in 1996 and 1,160 in 1997) and Jim Nance (1,458 in 1966 and 1,216 in 1967).
- Stevenson became the ninth New England running back to lead the team in receptions after finishing with 69 in 2022. He can become the first New England running back to lead the team in two consecutive seasons in 2023.

RHAMONDRE REACHES 1.000 YARDS RUSHING

Stevenson finished the 2022 season with 1,040 rushing yards, his first career 1,000-yard season and the 17th 1,000-yard season in New England history.

PATRIOTS WITH 1,000 YARDS RUSHING IN A SEASON (LISTED CHRONOLOGICALLY)

Player	Yards	Year
Rhamondre Stevenson	1,040	2022
LeGarrette Blount	1,161	2016
Stevan Ridley	1,263	2012
BenJarvus Green-Ellis	1,008	2010
Corey Dillon	1,635	2004
Antowain Smith	1,157	2001
Robert Edwards	1,115	1998
Curtis Martin	1,160	1997
Curtis Martin	1,152	1996
Curtis Martin	1,487	1995
Leonard Russell	1,088	1993
John Stephens	1,168	1988
Craig James	1,227	1985
Tony Collins	1,049	1983
Sam Cunningham	1,015	1977
Jim Nance	1,216	1967
Jim Nance	1,458	1966

Stevenson finished the 2022 season with a team-leading 69 receptions, the fourth-most by a running back in team history. It is the ninth time in team history that a running back has led the team in receptions in a season.

MOST RECEPTIONS IN A SEASON BY A PATRIOTS RUNNING BACK

<u>Player</u>	Year	Receptions
James White	2018	87
Tony Collins	1986	77
James White	2019	72
Rhamondre Stevenson	2022	69
Leroy Thompson	1994	65

PATRIOTS RUNNING BACKS WHO LED THE TEAM IN RECEPTIONS

2022 - Rhamondre Stevenson with 69 receptions

- 2018 James White with 87 receptions
- 1988 Reggie Dupard with 34 receptions
- 1987 Tony Collins with 44 receptions
- 1985 Tony Collins with 52 receptions
- 1977 Sam Cunningham with 42 receptions 1976 - Andy Johnson with 29 receptions
- 1974 Mack Herron with 38 receptions
- 1969 Carl Garrett with 29 receptions

MOST RECEPTIONS BY AN NFL RUNNING BACK IN 2022

Player	<u>Receptions</u>
Austin Ekeler	107
Christian McCaffrey	85
Leonard Fournette	73
Rhamondre Steven	son 69

MOST RECEIVING YARDS BY A RUNNING BACK IN 2022

<u>Player</u>	Receiving	Yards
Christian McCaffr	ey	741
Austin Ekeler		722
Leonard Fournett	e	523
Jerick McKinnon		512
Alvin Kamara		490
Joe Mixon		441
Rhamondre Stev	enson	421
Josh Jacobs		400

DEDICATION TO HIS GOALS

While in high school, Stevenson started gaining attention for the impressive stats he posted as a junior. Unfortunately, due to his grades. Stevenson was academically ineligible to receive a football scholarship despite being recruited. Following his senior year of high school, Stevenson took a year off from football and worked part-time jobs at Wal-Mart and Jimmy John's. But after a year away, he decided to follow a group of his friends and enroll in Cerritos Community College. During his time at Cerritos, he shared a two-bedroom apartment with up to six other guys at times and rode his bicycle 20 minutes to and from practice every day. After putting up monster stats in his second season at Cerriots, he committed to Oklahoma. Oklahoma led him to the 2021 NFL Draft where in the fourth round on the third day the Patriots selected Stevenson. In addition, he worked on his academics and made the Dean's List while at Oklahoma.

STEVENSON RECORDS FIRST RECEIVING TOUCHDOWN

. Stevenson had his first career touchdown reception on a 3-yard pass from QB Mac Jones in the second quarter vs. Indianapolis on Nov. 6 2022.

CAREER HIGHS IN RECEPTIONS AND RECEIVING YARDS

Stevenson set career highs in receptions and receiving yards after finishing with nine receptions for 76 yards at Minnesota on Nov. 24, 2022. His previous high in receptions was eight vs. Chicago on Oct. 24, 2022, and his previous high in receiving yards was 72 yards on Oct. 30, 2022, at the New York Jets.





STEVENSON HAS CAREER LONG RUNS

 Stevenson had a career-long 49-yard run in the first quarter vs. Detroit on Oct. 9, 2022. His previous long was a 21-yard run on Nov. 18, 2021 at Atlanta. It is the longest run by a Patriots running back since RB Damien Harris scored on a 64-yard run at Buffalo on Dec. 6, 2021. Stevenson broke free for a 31-yard touchdown run at Cleveland on Oct. 16, 2022, and a 35-yard run at the New York Jets on Oct. 30, 2022.

STEVENSON HAS FOURTH CAREER 100-YARD GAME

Stevenson had a career-high 172 yards rushing at Las Vegas on Dec.
 18, 2022. It was his second 100-yard game of the year and fourth overall. He had 161 yards rushing vs. Detroit on Oct. 9, 2022. It is the 14th time in franchise history that a Patriots player has rushed for 160 yards or more.

STEVENSON RECORDS FOURTH CAREER GAME WITH A 6.0-YARD AVERAGE PER CARRY

 Stevenson finished with 19 rushing attempts for 172 yards for a 9.1yard average at Las Vegas on Dec. 18, 2022. It is the fourth time in his career and third time in 2022 he finished with a 6.0-yard average or better.

MOST TOUCHES

 Stevenson had 27 overall offensive touches with 25 rushing attempts and two receptions vs. Detroit (Oct. 9, 2022). It is the most offensive touches since RB Dion Lewis had 32 offensive touches with 26 rushing attempts and six receptions on Dec. 31, 2017, vs. the New York Jets.

STRANGE FACEMASK



 2022 first-round draft pick OL Cole Strange started wearing the vertical bar facemask his senior season at Chattanooga. The idea started when the veteran offensive line group, who had been together for four years, wanted to do something different to finish out their final season playing alongside each other. They decided to all wear the same facemask and landed on the vertical bar. Strange brought the bar with him to the NFL and is one of only three NFL regulars to sport the vertical bar in their facemask.



THORNTON SCORES FIRST NFL TOUCHDOWN

 2022 second-round draft pick WR Tyquan Thornton scored his first NFL touchdown on a 2-yard pass from QB Bailey Zappe in the third quarter at Cleveland on Oct. 16, 2022.

THORNTON SCORES SECOND TOUCHDOWN OF THE DAY ON A 19-YARD RUN

Thornton scored his second touchdown of the day on a 19-yard touchdown run in the fourth quarter at Cleveland on Oct. 16. He is the sixth Patriots wide receiver to score on a touchdown run and first since Cordarrelle Patterson in 2018. Thornton is the first Patriots wide receiver with a rushing touchdown and a receiving touchdown in the same game since David Patten at Indianapolis on Oct. 21, 2001.

RUSHING TOUCHDOWNS BY A PATRIOTS RECEIVER (REGULAR SEASON)

Tyquan Thornton

19-yard run at Cleveland on Oct. 16, 2022 Cordarrelle Patterson

- 5-yard touchdown run vs. Green Bay on Nov. 4, 2018 David Patten
- 29-yard touchdown run at Indianapolis on Oct. 21, 2001 Irving Fryar
- 8-yard touchdown run at Seattle on Nov. 17, 1985 Darryl Stingley
- 34-yard touchdown run vs. Kansas City on Sept. 18, 1977 Darryl Stingley
- 23-yard touchdown run vs. Baltimore on Oct. 6, 1974 (Postseason)

Deion Branch

23-yard touchdown run in AFC Championship at Pittsburgh Jan. 23, 2005



FROM HOUSTON BAPTIST, TO WESTERN KENTUCKY, TO NEW ENGLAND

QB Bailey Zappe played his first four college seasons at Houston Baptist before playing at Western Kentucky in 2021. While at Western Kentucky, Zappe set new all-time single season FBS records with 5,987 yards and 62 touchdown passes, breaking the record held by Texas Tech's B.J. Symons (5,833 in 2013) and Joe Burrow (60 touchdown passes in 2019).

BAILEY ZAPPE THROWS FOR OVER 300 YARDS

Zappe made his second straight start of the season at Cleveland on Oct. 16, 2022, and finished 24-of-34 for 309 yards with two touchdown passes en route to a 38-15 victory. He became the first Patriots rookie quarterback to win in his first home and first road game after starting in the 29-0 victory at home against Detroit on Oct. 9. Zappe had a passer rating of 118.4 against the Browns. He is the first rookie quarterback to win and record a 100-plus passer rating in his first two starts since Sonny Jurgensen in 1957. Zappe had a passer rating of 100 in his first start against the Lions.





PRO FOOTBALL HALL OF FAMER RICHARD SEYMOUR SEES GREATNESS AHEAD FOR CHRISTIAN BARMORE

- For a defensive lineman, if Patriots and Pro Football Hall of Famer Richard Seymour is in your corner, there are few better compliments or endorsements.
- "I think he has a ton of ability, natural ability, and he plays hard," Seymour told the Boston Herald. "I think he's going to be a problem for (opposing teams) for a long time to come. Hopefully he stays healthy and continues on the path he's on. I think he has a really bright future."



SECOND-MOST QUARTERBACK PRESSURES

 Barmore posted the second-most quarterback pressures for a first-year defensive tackle since 2006, according to Pro Football Focus. His 48 pressures in 2021 were two more than Aaron Donald had during his rookie season.



2022 ACCOMPLISHMENTS

 LB Ja'Whaun Bentley set a single-season career-high with 122 tackles in 2022. He surpassed his previous best of 108 total tackles in 2021. He became the 13th New England player to reach at least 120 total tackles in a season and the first Patriots player to do so since Jerod Mayo had 147 total tackles in 2012.



Ja'Whaun and his family were homeless starting his freshman year of high school, living with one set of grandparents, then the other, then an aunt. Ja'Whaun and his brother slept on couches and floors at times over the course of several years. Once Ja'Whaun entered the NFL, he was able to secure permanent housing for his family.



WHAT TO LOOK FOR IN 2023

DB Kyle Dugger scored three touchdowns in 2022 with two interceptions and a fumble returned for touchdowns. He needs one more defensive touchdown to tie Willie McGinest and Tedy Bruschi for the second-most defensive touchdowns in team history with four. Ty Law has the most defensive touchdowns with six.

MOST DEFENSIVE TOUCHDOWNS IN A CAREER FOR THE PATRIOTS

Player Touchdo	wns
Ty Law	6
Willie McGinest	4
Tedy Bruschi	4
Kyle Dugger	3
Ty Law	3
Asanti Samuel	3

PATRIOTS PLAYERS WITH AT LEAST TWO DEFENSIVE TOUCHDOWNS IN A SEASON

Year	Player Touchdo	wns
2022	Kyle Dugger	3
2019	Stephon Gilmore	2
2010	Gary Guyton	2
2003	Tedy Bruschi	2
2002	Tedy Bruschi	2
2001	Ty Law	2
2001	Otis Smith	2
1996	Willie McGinest	2
1994	Ricky Reynolds	2
1992	Vincent Brown	2
1987	Ronnie Lippett	2
1976	Prentice McCray	2
1963	Bob Suci	2
1961	Don Webb	2

DUGGER PLAYS ROLE IN FOUR OF THE 7 DEFENSIVE TDS

Dugger played a major role in four of the NFL-best seven defensive touchdowns in 2022. In addition to his pick-6 against Miami, he returned an interception 16 yards for a touchdown at Las Vegas, returned a fumble 59 yards for a touchdown vs. Detroit and forced a fumble that LB Raekwon McMillan returned 23 yards for a touchdown in the third quarter at Arizona (12/12).

DUGGER EARNS HIS DEGREE

- Dugger helped put Lenoir-Rhyne University on the map, becoming the highest-drafted athlete in the Division II football program's history.
- Three years after being selected in the second round of the 2020 NFL Draft, a diligent Dugger has worked hard to finish his degree, earning a Bachelor's degree in psychology with the Class of 2023.

DUGGER SCORES ON A 59-YARD FUMBLE RETURN

 Dugger recovered a fumble vs. Detroit (10/9/22) that was forced on a 13-yard sack by LB Matthew Judon, and returned the ball 59 yards for a touchdown in the second quarter. It is the fourth-longest fumble return in team history. It was Dugger's first career touchdown.

LONGEST FUMBLE RETURNS IN TEAM HISTORY

Player	Game	Fumble Return
Shea McClellin	at Miami (Jan. 1, 2017)	69-yard return
Richard Seymour	at Buffalo (Oct. 3, 2004)	68-yard TD return
Rob Ninkovich	at San Diego (Oct. 24, 2010)	63-yard return
Kyle Dugger	vs. Detroit (Oct. 9, 2022)	59-yard TD return



GONZALEZ RECORDS HIS FIRST CAREER INTERCEPTION

 CB Christian Gonzalez recorded his first NFL interception in the fourth quarter vs. Miami on Sept. 17, 2023 when he picked off a deep pass by Miami QB Tua Tagovailoa intended for Tyreek Hill.

GONZALEZ RECORDS HIS FIRST CAREER INTERCEPTION

Gonzalez was named the Defensive Rookie of the Month for September by the National Football League, becoming the fifth Patriots player to win a rookie of the month honor and the third defensive player to earn the award. Gonzalez joins QB Mac Jones (November of 2021), DE Chandler Jones (September of 2012), LB Jerod Mayo (October of 2008) and WR Deion Branch (September of 2002).



A PICK-6 AND A FORCED FUMBLE IN NFL STARTING DEBUT

 Patriots 2022 fourth-round pick Jack Jones was in the starting lineup at cornerback at Green Bay on Oct. 2, 2021, in place of the injured Jalen Mills. It was Jones' first NFL start. He forced and recovered a fumble on WR Romeo Doubs in the first quarter to give the Patriots a first down at the 50-yard line. Later in the second quarter, he intercepted QB Aaron Rodgers pass and returned it 40 yards for a touchdown. It was only the second time that Rodgers has had an interception returned for a touchdown at Lambeau Field (3,511 pass attempts). Jones is the first rookie in NFL history with a forced fumble, a fumble recovered and an interception returned for a touchdown in a single game.

JONES HAD SECOND STRAIGHT GAME WITH A PICK

 Jones intercepted a QB Jared Goff pass at the New England 3-yard line in the first quarter vs. Detroit (10/9/22) for his second straight game with a pick. At Green Bay, he intercepted QB Aaron Rodgers and returned it 40 yards for a touchdown. Jones is the first New England rookie with a pick in back-to-back games since 2013, when Logan Ryan and Duron Harmon each had games with back-to-back interceptions.



CAREER-HIGH WITH FOURTH INTERCEPTION

DB Jonathan Jones intercepted Miami QB Skylar Thompson (01/01/22) in the fourth quarter for his fourth interception of the season, a new single-season career-high. He had three interceptions in 2018.

JONES SCORES FIRST NFL TOUCHDOWN

Jones picked off a pass from Indianapolis QB Sam Ehlinger (11/6/22) in the fourth quarter and returned it 17 yards for his first career touchdown.

JONES BLOCK PARTY

Jones returned an interception for a touchdown and blocked a punt vs. Indianapolis on Nov. 6, 2022. He is the fifth player to have a pick-6 and a blocked kick in the same game since 2000 and the first to have a blocked punt and a pick-6 in the same game since Patrick Chung in 2010 with the Patriots at Miami on Oct. 4, 2010.

PLAYERS WITH A PICK-6 AND A BLOCKED KICK IN THE SAME GAME (SINCE 2000)

Player	Team	Opponent
Jonathan Jones	Patriots	vs Indianapolis (Nov. 6, 2022) – Blocked Punt
Minkah Fitzpatrick	Steelers	at Cincinnati (Sept. 11, 2022) – Blocked Extra Point
Patrick Chung	Patriots	at Miami (Oct. 4, 2010) – Blocked punt and Field Goal
Julius Peppers	Panthers	at Tampa Bay (Nov. 28, 2004) – Blocked Field Goal
Chad Williams	Baltimore	at Cincinnati (Dec. 1, 2002) – Blocked Punt



WHAT TO LOOK FOR IN 2023

- LB Matthew Judon led the team with a career-high 15½ sacks in 2022 following a team-leading 12½ sacks in 2021. He can join Tony McGee (12 in 1977, 11½ in 1978 and 10½ in 1979) as the only Patriots player with three straight double-digit sack seasons.
- Judon has registered double-digit sack totals in each of his first two seasons in New England and can join Andre Tippett (3) and Tony Mc-Gee (3) as the only Patriots players with three double-digit sack totals.
- Judon registered 28 total sacks in the last two seasons (15½ in 2022 and 12½ in 2021). He needs 16½ sacks in 2023 to match the best threeyear total in New England history with 44½ sacks by Andre Tippett (18½ in 1984, 16½ in 1985 and 9½ in 1986).

2022 ACCOMPLISHMENTS

 Judon was selected to represent the New England Patriots in the 2023 NFL Pro Bowl. Judon has earned four consecutive Pro Bowl berths, including two straight with the Patriots.



- Judon led the team with 12½ sacks in 2021 and reached a career-high 15½ sacks in 2022 to become the fourth Patriots player with back-toback 10-plus sack totals, joining Garin Veris (10 in 1985 and 11 in 1986), Andre Tippett (18½ in 1984 and 16½ in 1985) and Tony McGee (12 in 1977, 11½ in 1978 and 10½ in 1979). Judon also joined Tippett (3), McGee (3), Veris (2) and Chandler Jones (2) as the only Patriots to register more than one double-digit sack total.
- Judon registered a sack in each of the first five games of the 2022 season. He is the first New England player to start a season with at least one sack in each of the first five games to start a season. Patriots and Pro Football Hall of Famer Andre Tippett began the 1986 season with one sack in each of the first four games.
- Pro Football Hall of Famer Andre Tippett is the only Patriots player to record more sacks in a season than Judon's 15½ in 2022, with Tippett recording 18½ in 1984 and 16½ in 1985.

WEEK 5 AFC DEFENSIVE PLAYER OF THE WEEK

- Judon was named AFC Defensive Player of the Week by the National Football League for his performance in the Patriots 29-0 shutout victory over the Detroit Lions on Oct. 9, 2022. Detroit entered the game with the top-ranked offense and was averaging 35 points per game. Judon had a 9-yard sack of QB Jared Goff in the second quarter and then forced a fumble on a 13-yard sack later in the second quarter that was returned for a 59-yard touchdown by DB Kyle Dugger.
- It is the second Player of the Week Award for Judon in his career. He earned AFC Defensive Player of the Week honors following a Week 11 performance in 2017 while with Baltimore.

12TH MULTI-SACK GAME; SIX WITH PATS

 Judon had two sacks at the New York Jets on Sept. 24, 2023, his 12th multi-sack game, including his sixth with the Patriots.

JUDON'S TWO-SACK GAMES

Sacks	Oppoport	Data
SUCKS	Opponent	Date
3	Indianapolis	11/06/2022
3	Oakland	11/25/2018
2½	Chicago	10/24/2022
2 ½	New Orleans	9/26/2021
2	at N.Y. Jets	9/24/2023
2	Detroit	10/9/2022
2	at Houston	10/10/2021
2	at Washington	10/04/2020
2	Houston	11/17/2019
2	at Green Bay	11/19/2017
2	Chicago	10/15/2017
2	at N.Y. Jets	10/23/2016

SEVEN ACTIVE LBS WITH 60 CAREER SACKS

• Judon is one of seven active linebackers with 60 career sacks. He is also fourth in the NFL in sacks since 2021.

MOST SACKS AMONG ACTIVE LINEBACKERS

Player	Sacks
Von Miller	123.5
Justin Houston	112
Khalil Mack	91.5
T.J. Watt	85.5
Danielle Hunter	79.0
Matthew Judon	66.5
Joey Bosa	63.5

MOST SACKS IN THE NFL SINCE 2021

Player	<u>Team</u>
Myles Garrett	39.5
Nick Bosa	36.5
T.J. Watt	36
Haason Reddick	32.5
Matthew Judon	32

JUDON HITS THE QB

Judon ranks fourth in the NFL with 136 quarterback hits since 2018. He was tied for fourth in 2022 with 28 quarterback hits.

MOST QUARTERBACK HITS SINCE 2018		
Player	Team	QB Hits
T.J. Watt	Pittsburgh	164
Myles Garrett	Cleveland	140
Aaron Donald	LA Rams	139
Matthew Judon	Patriots	136
Chris Jones	Kansas City	135

MOST OUNDTEDRACK LITS SINCE 2019

REPRESENTING FAMILY

Judon wore jersey #99 during his five seasons with the Baltimore Ravens, but chose jersey #9 upon joining New England in 2021. Said Judon, "I'm one of 10 children, so I got nine siblings. Every time I go out there, I represent them. I like nine. That's one of the reasons I rock it. Ninety-nine was taken, so I chose to use the new rule and getting on it."

TEAM RECORD FOR MOST SACKS IN FIRST FIVE GAMES

 Judon set a team record with 6½ sacks through the first five games in 2021. He had six sacks in the first five games of the 2022 season. The previous record was 5½ sacks by Chandler Jones in 2015 and Andre Tippett in 1984.

JUDON SETS CAREER-HIGH WITH 151/2 SACKS IN 2022

PATRIOTS 10-PLUS SACK SEASONS

Sacks	Player	Year
12	Tony McGee	1977
10	Ray Hamilton	1977
11 ½	Tony McGee	1978
101⁄2	Tony McGee	1979
181⁄2	Andre Tippett	1984
161⁄2	Andre Tippett	1985
10	Garin Veris	1985
11	Garin Veris	1986
12 ½	Andre Tippett	1987
11	Willie McGinest	1995
12 ½	Mike Vrabel	2007
10	Tully Banta-Cain	2009
10	Mark Anderson	2011
10	Andre Carter	2011
111⁄2	Chandler Jones	2013
12 ½	Chandler Jones	2015
12 ½	Matthew Judon	2021
151⁄2	Matthew Judon	2022
11 ½	Josh Uche	2022



THE RISE OF THE GREEN GOBLIN

- DB Jalen Mills has embraced his nickname "The Green Goblin." The origins of the nickname started out as a joke during his rookie season with Philadelphia when he dyed his hair green. Mills is not sure whether it was a coach or the media, but the spiderman villain nickname stuck.
- Said Mills, "It just kind of came from my rookie year and then just throughout my years playing for the Eagles, my style of play. That's what I get it from. It's kind of something that I stuck with."

A NUMBER CHANGE WITH A STORY

Late in the Eagles' eventual Super Bowl-winning season, Jalen's Uncle Uhkoto lost his battle with cancer. The once-close relatives had long since drifted apart and fallen out of touch. As a result, only in the wake of Uhkoto's death did Jalen learn that his uncle – a man who otherwise shunned sports – could quote his nephew's NFL statistics chapter and verse: every pass breakup, every interception, every tackle, every game, Uhkoto was keeping track of Jalen. The discovery left him with a heavy heart.

"It kind of broke me down," Jalen revealed, "because we had grown apart. We were close at one point in time. It took that moment for me to realize, this is a man I looked up to as a younger kid, and now he was looking up to me, keeping up with sports that he didn't even care about. So, I wanted to honor him in my own quiet way."

In 2021, Mills got that opportunity. After signing his free-agent contract with New England, Jalen learned that the NFL would relax its jersey number restrictions, allowing certain positions beyond kickers, punters and quarterbacks to wear single-digits on their uniforms.

Mills, who wore 31 and 21 at times as an Eagle, chose No. 2 in New England. Almost no one ever called Uhkoto – pronounced uh-COO-too – by his full name. They preferred his shortened nickname: Two.



VERSATILITY

- "I'm one of the guys that when you ask me what position I play, I say 'defense.' I want to be able to line up everywhere, and most importantly, I want to be able to produce everywhere."
- Began his career in 2014 in San Diego focusing on special teams and was selected to his first Pro Bowl in 2018 as a special teamer. His 2018 Pro Bowl berth was the only one that Matthew Slater did not get voted to from 2011-2021.
- Started all 16 games at safety in 2020 for the Patriots and led the team in tackles with a career-high 107.



ASK AND JAHLANI RECEIVED

LB Jahlani Tavai starred in high school as a nose guard. He was undersized and did not attract the attention of many colleges. But after finding out one of the English teachers at his high school was the son of then-Hawaii coach Norm Chow, he reached out to the teacher, Cameron Chow, and asked if Cameron could tell his dad to scout his tape. Cameron followed up and passed along Jahlani's tape to his dad, and the very next day Jahlani had a scholarship offer. According to Jahlani, his football career would have been over after high school if it wasn't for this connection.



WHAT TO LOOK FOR IN 2023

LB Josh Uche had a career-high 11½ sacks in 2022 and can become the fifth Patriots player with back-to-back 10-plus sack totals, joining Matthew Judon (15½ in 2022 and 12½ in 2021), Garin Veris (10 in 1985 and 11 in 1986), Andre Tippett (18½ in 1984 and 16½ in 1985) and Tony McGee (12 in 1977, 11½ in 1978 and 10½ in 1979). Uche can join Tippett (3), Tony McGee (3), Garin Veris (2), Chandler Jones (2) and Judon (2) as the only Patriots to register more than one double-digit sack total.

LB JOSH UCHE WITH CAREER-HIGH 11 1/2 SACKS

Uche finished with a career-high 11½ sacks in 2022.

MOST SACKS UNDER BELICHICK WITH THE PATRIOTS

<u>Player</u>	Sacks
Matthew Judon (2022)	15½
Matthew Judon (2021)	121/2
Chandler Jones (2015)	121/2
Mike Vrabel (2007)	121/2
Josh Uche (2022)	111/2
Chandler Jones (2013)	11½

CAREER-HIGH THREE SACKS

Uche registered a career-high three sacks after dropping Indianapolis QB Sam Ehlinger (11/6/22) for a 2-yard loss and an 8-yard loss in the second quarter and a 1-yard sack in the third quarter. He has three career games with at least two sacks. He had his first two-sack game after registering two fourth quarter sacks at the New York Jets on Sept. 19, 2021, and also had two sacks vs. Buffalo on Dec. 1, 2022.

UCHE HAD TWO 3-SACK GAMES IN 2022

 Uche had his second 3-sack game of the 2022 season at Arizona on Dec. 12. He was named AFC Defensive Player of the Week for his efforts. Uche also had three sacks at the New York Jets on Oct. 30. Andre Tippett (3 in 1985 and 3 in 1987) and Mike Vrabel (2 in 2007) are the only Patriots players with multiple 3-sack games in a season.

UCHE FOLLOWED A 2-SACK GAME WITH 3 SACKS

 Uche had two sacks vs. Buffalo on Dec. 1, 2022, and followed that game with three sacks against Arizona (12/12/22). He is the first Patriots player since Trey Flowers in 2016 to have back-to-back games with at least two sacks. Flowers had two sacks at Buffalo (10/30) followed by two sacks vs. Seattle (11/13).



SECOND TIME TEAM CAPTAIN

 Deatrich Wise Jr. has been named a team captain for the last two seasons.

DEATRICH WISE JR. RECORDS THREE SACKS VS. BALTIMORE

- Wise had his first career three-sack game after a 3-yard sack in the first quarter, an 8-yard sack and a 1-yard sack in the second quarter vs. Baltimore on Sept. 25, 2022. His previous best was 1½ sacks, which he accomplished three times vs. Buffalo (12/24/17), vs. Houston (9/9/18) and vs. Cleveland (11/14/21).
- Wise is the fifth Patriots player to register three sacks in a half. DL Henry Thomas had three sacks in the first half at St. Louis on Dec. 13, 1998. LB Tully Banta-Cain had three sacks in the second half at Buffalo on Dec. 20, 2009, DL Jarvis Green had three sacks in the second half at Cincinnati on Oct. 1, 2006, and Josh Uche at Arizona on Dec. 12, 2022.

2022 RON BURTON COMMUNITY SERVICE AWARD WINNER

 Wise was honored with the 2022 Ron Burton Community Service Award at the Patriots Premiere last September for his dedication to serving his community. After receiving the award, Wise said, "You don't go out in the community for the gratification. You just do it because it's in your heart to do. It's an honor to win an award of this prestige and to be in the same group as everybody who's won that before and have my name with the Burton family."



PATRIOTS SPECIAL TEAMS NOTES



FROM WALK-ON TO ALL-AMERICAN

Bryce Baringer had an unconventional path to the NFL. He began his collegiate career by earning a walk-on spot at Illinois in 2018 as a true freshman, but due to being buried on the depth chart and the cost of out-of-state tuition, he transferred home to Michigan State as a regular student. Outside of a four-game stint on the Michigan State team due to injuries on the roster, Baringer did not have a walk-on spot available to him in 2019. After a year serving as the team's photographer to maintain access to the facilities to train, Baringer attended an open tryout with a new coaching staff at the Spartans and made the team, establishing himself as the Spartans top punter in 2020 and going on to have record-breaking seasons in 2021 and 2022. In 2022, he was named the Big 10 Punter of the Year and a consensus All-American by all five major associations.



WHAT TO LOOK FOR IN 2023

- DB Marcus Jones scored on a 48-yard touchdown reception vs. Buffalo on Dec. 1, 2022. If he scores on offense in 2023, he will join LB Mike Vrabel (8 touchdown receptions) as the only defensive player with more than one touchdown on offense in team history. Vrabel also has the most offensive touchdowns by an NFL defensive player with 10 in the regular season.
- Jones returned a punt 84 yards for a touchdown vs. the New York Jets on Nov. 20, 2022. If he returns a kickoff for a touchdown in 2023, he will become the first New England player to return a punt and a kickoff for a touchdown. He returned 27 kickoffs for 645 yards as a rookie.
- If Jones returns a punt for a touchdown in 2023, he will join Julian Edelman (4), Troy Brown (3), Irving Fryar (3) and Mike Haynes (2) as the only Patriots players with more than one punt returned for a touchdown.
- Jones handled kickoff and punt return duties as a rookie in 2022. He will look to become the first Patriots player to ever return a kickoff for a touchdown and punt for a touchdown in the same season and the first NFL player to accomplish the feat since 2019 when Jamal Agnew did so for Detroit.
- Jones scored on offense, defense and special teams in 2022. He is the only player to score in all three phases in a single season since 1970. He is one of ten players to score on offense, defense and special teams during their NFL career.

TEN NFL PLAYERS TO SCORE ON OFFENSE, DEFENSE AND SPECIAL TEAMS IN THEIR CAREER

PLAYERS Deion Sanders George Martin Nolan Cromwell Terence Newman Bobby Humphery William White Mike Fuller Marcus Jones Chris Moore Dale Carter

JONES NAMED FIRST-TEAM ALL-PRO

Jones, who won the 2021 Paul Hornung Award as the nation's most versatile player after returning two punts and two kickoff returns for a touchdown in college in 2021, finished second in the NFL with a 12.5yard punt return average, second in total return yards with 1,007 and seventh in kickoff return average with a 23.9 average. He was named to the Associated Press All-Pro First Team as a punt returner, the first Patriots rookie to be named All-Pro First Team

HIGHEST PUNT RETURN AVERAGE (MINIMUM OF 20 RETURNS)

Player	Punt Retu	ırn Average
Kalif Raym	ond	13.2
Marcus Jo	nes	12.5
DeAndre C	Carter	11.7

MOST TOTAL RETURN YARDS IN THE NFL

Player	<u>Total Return Yards</u>
Keisean Nixon	1,149
Marcus Jones	1,007
Ray-Ray McClou	ud III 955

HIGHEST KICKOFF RETURN AVERAGE (MINIMUM OF 23 RETURNS)

<u>Player</u>	Kickoff R	Return Average
Dallas Fl	owers	31.1
Keisean	Nixon	28.8
Velus Jo	nes Jr.	27.6
Justin Ja	ickson	26.7
Kene Nw	/angwu	26.3
Jerome Ford		24.1
Marcus .	Jones	23.9

JONES SCORES ON OFFENSE, DEFENSE AND SPECIAL TEAMS

Jones returned a third quarter interception 69 yards for a touchdown vs. Cincinnati on Dec. 24, 2022. He scored on a punt return for a touchdown, a touchdown reception and an interception returned for a touchdown to become the fourth player in NFL history to do so in a season, joining Frank Bacon (1920), Bill Dudley (1947) and Tommy Harmon (1947). Jones returned a punt 84 yards for a touchdown vs. the New York Jets on Nov. 20 and scored on a 48-yard touchdown pass vs. Buffalo on Dec. 1 in addition to the pick-6 against the Bengals. The only other player in the Super Bowl era to score a 40-plus touchdown in each of those ways in their entire career is Deion Sanders.

PATRIOTS SPECIAL TEAMS NOTES

FIRST DB TO CATCH A TD ON OFFENSE SINCE 2000

Jones, who made his first career start on defense vs. Buffalo on Dec.
1, 2022, also lined up on offense and scored on a 48-yard touchdown
pass from QB Mac Jones on his first play from scrimmage in the first
quarter. Jones became the first defensive back to record a touchdown reception on offense since 2000 when S Marcus Coleman of
the New York Jets caught a 45-yard touchdown pass from QB Vinny
Testaverde against Buffalo on Sept. 17, 2000. Jones caught 15 passes
for 137 yards with one receiving touchdown during his college career.
He scored on a 47-yard touchdown pass vs. Navy on Sept. 25, 2021.
Jones joins LB Mike Vrabel (six 1-yard touchdowns and four 2-yard
touchdowns from Tom Brady), LB Elandon Roberts (38-yard touch
down pass from Brady vs. Miami on Dec. 29, 2019) and LB/DE John
Tanner (2-yard as the only pass from QB Jim Plunkett on Nov. 24,
1974 at Baltimore) as the only New England defensive players to catch
touchdowns.

FIRST PAT TO CATCH A TD ON FIRST RECEPTION SINCE 2019

Jones is the first Patriots player to catch a touchdown on his first reception since LB Elandon Roberts caught a 38-yard touchdown pass in the third quarter vs Miami on Dec. 29, 2019. Jones's 48-yard touchdown on his first offensive play is the longest by a Patriots player on his first play since WR Stephen Starring caught a 73-yard touchdown pass from Steve Grogan on his first offensive play vs. Baltimore on Sept. 4, 1983.

9TH PATRIOT TO SCORE ON FIRST CAREER RECEPTION

 Since 1990, DB Marcus Jones is the ninth Patriots player with a touchdown reception on his first NFL reception.

DB Marcus Jones, vs. Buffalo, Dec. 1, 2022 – 48-yd TD reception LB Elandon Roberts, vs. Miami, Dec. 29, 2019 – 38-yd TD reception TE Matt Lengel, vs. NY Jets, Dec. 24, 2016 – 18-yd TD reception WR Aaron Dobson, vs. NY Jets, Sept. 12, 2013 – 39-yd TD reception TE Rob Gronkowski, vs. Cincinnati, Sept. 12, 2010 – 1-yd TD reception OL Tom Ashworth, vs. Tampa Bay, Dec. 17, 2005 – 1-yd TD reception LB Mike Vrabel, at San Diego, Sept. 29, 2002 – 1-yd TD reception TE Lovett Purnell, vs. N.Y. Jets, Sept. 14, 1997 – 10-yd TD reception TE Mike Bartrum, at Baltimore, Oct. 6, 1996 – 1-yd reception

JONES MAKES FIRST NFL START

 Jones made his first NFL start as a defensive back in a nickel defensive alignment vs. Buffalo on Dec. 1, 2022. He finished the game with one pass defensed. He also had one special teams tackle.

JONES RETURNS PUNT 84 YARDS FOR A TOUCHDOWN

 Jones returned a fourth quarter punt 84 yards for a touchdown vs. the New York Jets on Nov. 20, 2022 with five seconds to play. It is tied with Julian Edelman (84-yard touchdown return vs. Denver on Nov. 2, 2014) for the fifth-longest punt return in team history. Jones was the first player with a punt return for a touchdown in 2022. Jones' punt return for a touchdown is the first for the Patriots since Gunner Olszewski's 70-yard return at the LA Chargers on Dec. 6, 2020.

LAST MINUTE GAME WINNER

 Jones is the sixth player in the NFL to record a game-winning punt-return for a touchdown in the final two minutes of regulation or in overtime since 1970, joining Patrick Peterson (Nov. 6, 2011), DeSean Jackson (Dec. 19, 2010), Brian Westbrook (Oct. 19, 2003), Tamarick Vanover (Oct 9, 1995) and Walter Stanley (Nov. 27, 1986). Jones' punt return for a touchdown with five seconds remaining vs. the New York Jets (11/20) marked the second-latest game-winning punt return for a touchdown in regulation since 1970, trailing only DeSean Jackson (no time remaining on Dec. 19, 2010) who returned a punt 65-yards for a touchdown in Philadelphia's win at the New York Giants.

JONES' 84-YARD PUNT RETURN IS SECOND LONGEST GO-AHEAD TD IN 4TH QUARTER IN TEAM HISTORY

 Jones' 84-yard punt return for a touchdown is the second longest goahead 4th quarter touchdown in team history. The only longer return was the 91-yard missed field goal return for a touchdown by Ron Burton at Denver on Nov. 11, 1962.

WEEK 11 AFC SPECIAL TEAMS PLAYER OF THE WEEK

 Jones was named AFC Special Teams Player of the Week by the National Football League for his performance in the Patriots 10-3 victory over the New York Jets in Week 11.

JONES JOINS DEION SANDERS AS TRIPLE-THREAT

Jones registered his first career interception in the third quarter at Arizona on Dec. 12, 2022. He had a 48-yard touchdown reception vs. Buffalo (12/1/22) and returned a punt 84 yards for a touchdown vs. the New York Jets (11/20/22). The only other NFL player with a receiving touchdown, a punt or kick returned for a touchdown and an interception in the same season is Deion Sanders in 1992.



SCHOOLER - SPECIAL TEAMS ACE

 Brenden Schooler recovered his second fumble on the punt return team when he recovered a muffed punt return by WR Chester Rogers in the fourth quarter at Cleveland (10/16/22). Schooler also recovered a muffed punt at Pittsburgh (9/18/22). Schooler had a team-leading 14 special teams tackles in 2022, including 11 solo special teams tackles.

SCHOOLER RECORDS 1ST CAREER BLOCKED FIELD GOAL

Schooler blocked a 49-yard field goal attempt in the third quarter vs. Miami on Sept. 17, 2023 for his first career field goal block. It was the Patriots first blocked field goal attempt since DB Cody Davis blocked a 58-yard attempt at the LA Chargers on Dec. 6, 2020 that was returned 44 yards for a touchdown by S Devin McCourty. In 2022, the Patriots had one blocked kick when DB Jonathan Jones blocked a punt vs. Indianapolis on Nov. 6, 2022.

PATRIOTS SPECIAL TEAMS NOTES



WHAT TO LOOK FOR IN 2023

- Matthew Slater has earned an NFL record 10 special teams Pro Bowl invitations and will look to add to that in 2023. His 10 Pro Bowl berths with the Patriots are second to the 14 by Tom Brady.
- Slater entered his 16th consecutive season with the Patriots in 2023, tied with Steve Grogan, behind only the 20 by Tom Brady.
- Slater has played in 230 regular season games, behind the 285 by Tom Brady.
- Slater enters the 2023 season having played in 25 postseason games, tied for the ninth-most postseason games played in NFL history.
- Slater has recorded 10 or more special tackles in an NFL-leading 11 seasons since 2000.

2022 ACCOMPLISHMENTS

• Slater recorded 13 special teams tackles in 2022 for his 11th season with double-digit special teams tackles.

MOST SEASONS WITH 10 OR MORE SPECIAL TEAMS TACKLES SINCE 2000

<u>Player</u>	Seasons with 10 Special Te	ams Tackles
Matthew	Slater	11
Larry Izzo		9
Nick Bello	re	8
Justin Bet	hel	8
Gary Stills		8

NOTEWORTHY

- Slater earned his 10th Pro Bowl invitation in 2021, extending his NFL record for most Pro Bowl selections as a special teamer. Slater has the second-most Pro Bowl selections as a Patriot with 10. Tom Brady holds the franchise record with 14. Slater is one of two active players to be selected to 10 Pro Bowls, joining Aaron Rodgers (10).
- Slater is in his 16th consecutive season in 2023, tied with Steve Grogan for second, behind only the 20 by Tom Brady.
- Slater has played in 114 games at Gillette Stadium, the second-most games played at Gillette as a member of the Patriots, behind Tom Brady (134).
- Slater has played in 25 postseason games, tied for the ninth-most postseason games played in NFL history.

REGARDED HIGHLY BY HEAD COACH BILL BELICHICK

• ESPN Patriots beat writer Mike Reiss reported Bill Belichick complimenting Slater on being one of the best on special teams. "[He] will go up there, in the kicking game, with [Tom] Brady on offense and [Lawrence] Taylor on defense. So I feel very, very fortunate to have the opportunity to coach all the players, but I'd say those three in particular."

SLATER RANKS SECOND IN GAMES PLAYED

Slater has played in 230 games with New England). He is one of six Patriots players to reach 200 regular season games.

MOST REGULAR SEASON GAMES PLAYED

Tom Brady
Matthew Slater
Bruce Armstrong
Julius Adams
Devin McCourty
Stephen Gostkowski

 Slater is one of four Patriots players to play in 100 career regular season games at Gillette Stadium.

MOST REGULAR SEASON GILLETTE STADIUM GAMES PLAYED FOR THE PATRIOTS

134	Tom Brady
114	Matthew Slater
102	Devin McCourty
102	Stephen Gostkowski

LIKE FATHER LIKE SON

Slater is one of 10 sons of Hall of Fame members to be drafted in NFL history.

HALL OF FAME FATHERS WITH SONS DRAFTED IN THE NFL

Jackie Slater (class of 2001) - son, Matthew Slater (NE)

Bobby Bell (class of 1983) – son, Bobby Bell (NYJ) Tony Dorsett (class of 1994) – son, Anthony Dorsett (HOU) Bob Griese (class of 1990) – son, Brian Griese (DEN) Russ Grimm (class of 2010) – son, Cody Grimm (TB)

Howie Long (class of 2000) – sons Chris Long (STL) and Kyle Long (CHI) Bruce Matthews (class of 2007) – son, Jake Matthews (ATL) Don Shula (class of 1997) – son, Mike Shula (TB) Kellen Winslow (class of 1995) – son, Kellen Winslow (CLE)

ELECTED TEAM LEADER

- Slater has been named to 10 Pro Bowls for his special teams work, but perhaps more revealing of his value to New England is the fact that he was elected a captain by his teammates for the 13th straight season in 2023.
- He shared what it means to be a captain in a story published by *The Boston Globe.* "You have to be able to put others before yourself. Being a captain and leadership is about serving, and to me, that means a great deal of sacrifice – putting aside personal agendas for the greater common goal. Leadership is equated with sacrifice. I think you have to be willing to do whatever it takes for the unit to succeed. I think you need to lead by example. A lot of times, it's about what you do, not what you say."

PRO BOWL RECORD

Slater has earned 10 Pro Bowl invitations (2011-17, 19-21) as a special teams player. Steve Tasker (1987, 90-95) has the second-most with seven Pro Bowl selections. Slater is also the only special teams player to earn seven consecutive Pro Bowls, which he did from 2011-17.





ALL-STAR COMBINATION

Slater was voted to the Pro Bowl for seven straight seasons from 2011-17 and three more from 2019-21. Those 10 selections are three more than the seven that his father earned with the L.A. Rams. The Slater family's 17 combined Pro Bowls are the second-most among father-son contingents to have been voted to at least one Pro Bowl each.

MOST FATHER AND SON PRO BOWL SELECTIONS

Players	Pro Bowls
Archie (2), Peyton (14) and Eli Manning (4)	20
Jackie (7) and Matthew Slater (10)	17

SLATER'S EMERGENCE WAS SPECIAL

Bill Belichick acknowledged Matthew Slater's role as a gunner on special teams: "Matt is one of the best in the league," Belichick said. "Any time the punt return team has to double somebody, that makes it one less guy they can use somewhere else in the return. He almost always draws two guys out there unless they're in an eight-man rush. Most of the time, there's two guys out there — fourth-and-short, where they're trying to protect the box — but he draws a lot of double teams, and deservedly so. He does an outstanding job of covering punts."

SLATER'S SCORE

 During a 2007 game against Arizona State, UCLA's Matthew Slater returned a kickoff 89 yards for the final touchdown of his collegiate career. In the Patriots 16-10 win over Buffalo on Sept. 29, 2019, DB J.C. Jackson blocked a punt, which Slater returned 11 yards for his first NFL touchdown, 12 seasons after his last touchdown.

SLATER IS THE PATRIOTS ALL-TIME SPECIAL TEAMS LEADER

 Slater is the team's all-time leader in special teams tackles with 174. Since 1994, Slater is third among all NFL players, behind only Larry Izzo (205) and Keith Burns (197).

MOST REGULAR SEASON SPECIAL TEAMS TACKLES

174	Matthew Slater
143	Larry Izzo
91	Nate Ebner

SLATER EXTENDS HIS SPECIAL TEAMS LEAD

Slater added two special teams tackles in the 2021 postseason and now has 23 total postseason special teams tackles, the most postseason special teams tackles since the statistic was tracked beginning in 1994.

PATRIOTS ALL-TIME LEADING POSTSEASON SPECIAL TEAMS TACKLES

<u>Player</u>	Special Teams Tackles
Matthew Slater	
Larry Izzo	17
Eric Alexander	
Matt Chatham	
Je'Rod Cherry	12

MOST POSTSEASON SPECIAL TEAMS TACKLES IN NFL HISTORY (SINCE 1994)

Player	Special Teams Tackles
Matthew Slater	23
Larry Izzo	
Brendon Ayanbadejo	16
Mark Pike	16





PATRIOTS PLAYER FOUNDATION WORK



- The Josh Uche Foundation was created to empower and provide at-risk youth with educational advancement, resource programming, mentorship and mental health empowerment.
- Josh plans to start an annual football camp that incorporates yoga and athletic mobility to show young athletes that there's more to physical fitness than just lifting weights and running fast.
- On top of the introduction of the football camps, Josh Uche is currently in the process of developing a mental health app for athletes.



- Wise Up & Co. is a foundation started by Patriots defensive lineman Deatrich Wise Jr. and his brothers, Daniel and Solomon Wise. The brothers started the foundation to leverage their name off the field with the aim to have a positive impact on the community.
- Deatrich has been a community pillar by supporting organizations that share the same mission, to assist youth, fight hunger, and celebrate individuality. He has been involved with Big Brothers, Big Sisters and on a yearly basis, runs a Thanksgiving and Christmas drive to support those in the local Massachusetts community.
- To support the Wise Up & Co. Foundation or to find out more, scan the QR code.



 The Chauxdown Foundation empowers at-risk youth through fitness, literacy and educational programming. The foundation has helped serve and impact over 2,000 youth in the Miami, Fla. and Plaquemine, Louisiana communities. Chauxdown has impacted the community in a variety of ways, from giving children toys to play with, to making sure they have the proper school supplies to receive proper education at school.



- The Lawrence Guy Family Foundation is a 501c(3) organization that provides resources and opportunities for financially disadvantaged families. Lawrence and his wife, Andrea Guy, established the foundation in 2019 with the goal to inspire and help families to achieve their full potential.
- The Guy family hosted their 11th annual "Guy Family Thanksgiving Giveaway" event at Orchard Gardens Boys & Girls Club of Boston on Tuesday, November 16, 2021. The foundation partnered with Roche Bros. Supermarkets to provide 150 families in need with groceries for their Thanksgiving meals. Each family received a turkey, fresh vegetables, sides, and fixings.
- On Tuesday, November 23, 2021, Lawrence & Andrea Guy donated 400 turkeys and Thanksgiving dinners to the students and families of the Martin Luther King School in Dorchester, Mass.

PATRIOTS PLAYER FOUNDATION WORK



The mission of the Jonathan Jones Next Step Foundation, Inc. is to educate youth on practical life application, to encourage professional development and to empower them through education and mentorship. Established in 2019, the idea was born from Jones' love and recognition for developing youth; whether it is by way of football camps, meal distributions or fundraisers, and to pour back into them. However, he was no stranger to volunteerism; growing up, he would volunteer in the community at a local soup kitchen and became a change agent at a young age. He knew that when he became a professional football player, he would then have the vehicle and platform to give back on a larger scale.



- The Slater Family Foundation was established in 2020 by Matthew Slater and his wife Dr. Shahrzad Slater. The Foundation aims at empowering individuals, churches, schools, and community groups in all aspects of health and well-being including: spiritual, relational, medical, educational, economical, environmental and to the Glory of God.
- In addition to the Foundation, Matthew and Shahrzad have over the years supported a range of non-profit organizations including; International Justice Mission, Compassion International, Ron Burton Training Village, World Vision, the ELISHA Project, Barnabas Fund, Voice of the Martyrs and Open Doors.
- In addition to building a foundation of their own, the Slaters hope to continue to work alongside non-profits, bringing attention to multiple causes and organizations.



- The mission of TB77 Cares is To change lives of under privileged youth by providing effective means and tools that will advance their opportunities and inspire hope.
- During the offseason, Trent visited the Old Colony YMCA for their final Digital Design Class put on in partnership with Ticker and Create. TB77 Cares sponsored the event where students learned how to use the game development platform, The Unreal Engine, to design their own 2D and 3D games.
- Over 450 kids in the Auburn City Schools District face food insecurity in the summer months. Trent was asked by his former professor at Florida if he wanted to be part of the event run by the Auburn College of Human Sciences. Trent agreed to match dollar for dollar of all donations to the Summer Sustenance Project that helped kids get their proper nutrition. Kids were able to pick up a week's worth of food and snacks each week throughout the summer.



CONSECUTIVE SEASONS AT .500

The Patriots have 35 seasons in which the team has finished above .500 since the 1970 merger. New England also led the NFL with 19 consecutive winning seasons (2001-19).

MOST CONSECUTIVE SEASONS AT .500 OR BETTER

Team	Seasons	Consecutive Seasons
Dallas	1965-85	21
New England	2001-19	
Pittsburgh		19
Cleveland		

STRONG IN THE SECOND HALF

Since 2001, the Patriots have done a remarkable job of finishing the season strong, compiling an NFL-best 122-47 (.722) record in games on or after Thanksgiving.

PATRIOTS BEFORE AND AFTER THANKSGIVING SINCE 2001

Season	Pre-Thanksgiving	Post-Thanksgiving	Overall		
2001	5-5 (.500)	9-0 (1.000)	14-5*		
2002	6-5 (.545)	3-2 (.600)^	9-7		
2003	9-2 (.818)	8-0 (1.000)	17-2*		
2004	9-1 (.900)	8-1 (.889)	17-2*		
2005	6-4 (.600)	5-3 (.625)	11-7*		
2006	7-3 (.700)	7-2 (.778)	14-5*		
2007	10-0 (1.000)	8-1 (.889)	18-1*		
2008	7-4 (.636)	4-1 (.800)	11-5		
2009	7-3 (.700)	3-4 (.429)	10-7*		
2010	8-2 (.800)	6-1 (.857)^	14-3*		
2011	7-3 (.700)	8-1 (.889)	15-4*		
2012	7-3 (.700)	6-2 (.750)^	13-5*		
2013	8-3 (.727)	5-2 (.714)	13-5*		
2014	9-2 (.818)	6-2 (.750)	15-4*		
2015	10-0 (1.000)	3-5 (.375)	13-5*		
2016	8-2 (.800)	9-0 (1.000)	17-2*		
2017	8-2 (.800)	7-2 (.778)	15-4*		
2018	7-3 (.700)	7-2 (.778)	14-5*		
2019	10-1 (.909)	2-4 (.333)	12-5*		
2020	4-6 (.400)	3-3 (.500)	7-9		
2021	7-4 (.636)	3-4 (.429)	10-8		
2022	6-4 (.600)	2-5 (.286)^	8-9		
Totals	165-62 (.727)	122-47 (.722)	287-109		
*-Includes r	*-Includes playoffs Alactudes games played on Thanksgiving				

*-Includes playoffs ^Includes games played on Thanksgiving

BEST RECORDS ON OR AFTER THANKSGIVING SINCE 2001 (INCLUDING PLAYOFFS)

Team	W	L	T	Pct.
New England	122	47	0	.722
Pittsburgh	101	55	0	.647
Green Bay	100	56	0	.641
Philadelphia	94	63	0	.599
Seattle	91	66	0	.580

FORCING THE ISSUE

The Patriots lead the NFL with a plus-235 turnover margin since 1994.

NFL TURNOVER MARGIN SINCE 1994

New England	+235
Kansas City	+162
Green Bay	+130

SHARP AT GILLETTE

The Patriots not only have the second-best home record at their home stadium in the NFL since 1970, but the club also owns three 20-plus home win streaks in Gillette Stadium history: a 20-game regular season win streak from 2008-11 and two 21-game win streaks that includes the playoffs.



HIGHEST HOME WINNING PERCENTAGE SINCE 1970 (MINIMUM 25 GAMES)

Team	Stadium	W-L-T	Win Pct.
Miami	Orange Bowl	101-22-1	.819
New England	Gillette Stadium	135-38-0	.780
Minnesota	Metropolitan Stadium	64-23-1	.733
Pittsburgh	Three Rivers Stadium	169-67-0	.716
Pittsburgh	Acrisure Stadium	128-50-2	.716
Seattle	Lumen Field	116-46-0	.716
Denver	Mile High Stadium	167-66-4	.715
Baltimore	MT&T Bank Stadium	143-61-0	.701

LONGEST HOME WINNING STREAK/PATRIOTS HISTORY (REGULAR SEASON ONLY)

Streak	First Win	Last Win
20	Dec. 21, 2008	Oct. 16, 2011
18	Oct. 22, 2017	Nov. 24, 2019
18	Dec. 29, 2002	Sept. 8, 2005
16	Dec. 30, 2012	Dec. 28, 2014
12	Nov. 26, 2006	Sept. 7, 2008
10	Sept. 18, 1976	Oct. 30, 1977

LONGEST HOME WINNING STREAK/NFL HISTORY (REGULAR SEASON)

Streak	Team
27	Miami (1971-74)
25	Green Bay (1995-98)
24	Denver (1996-98)
20	New England (2008-11)
20	Green Bay (1928-32)

LONGEST HOME WINNING STREAK/PATRIOTS HISTORY (REGULAR SEASON AND POSTSEASON)

(RE	GULAR	SEASUN	0313	EASUN
	-			

Streak	First Win	Last Win
21	Oct. 22, 2017	Nov. 24, 2019
21	Dec. 29. 2002	Sept. 8, 2005

LONGEST HOME WINNING STREAK/NFL HISTORY (REGULAR SEASON AND POSTSEASON)

AR SE/	ASON AND POSISEA
Streak	Team
31	Miami (1971-74)
29	Green Bay (1995-98)
21	New England (2017-19)
21	New England (2002-05)
20	Green Bay (1929-32)

TOP OFFENSE



e

The Patriots finished in the top-10 in offense for seven straight seasons (2007-13), third behind the San Francisco 49ers with 15 (1982-96) and the 11 straight by New Orleans (2006-16).

TOP-10 OFFENSE

Since the 1970 merger, the Patriots offense has finished with a top-10 ranking 23 times, including 13 times under Bill Belichick.

TOP-10 OFFENSE UNDER BILL BELICHICK

Year	Rank	Yards per Gam
2018	5	
2017	1	
2016	4	
2015	6	
2013	7	
2012	1	
2011	2	
2010	8	
2009	3	
2008	5	
2007		411.3
2005	7	
2004	7	411.3

BEND DON'T BREAK

The Patriots finished first in the NFL in total defense for the first time in team history in 2019 and first in points allowed for the third time in team history.

PATRIOTS D	DEFENSIVE RANKING	
Year		
2022		
2021		
2020		
2019		
2018	20.3 (7)	
2017		
2016		
2015	19.7 (10)	
2014		
2013		
2012		373.3 (25)
2011		
2010		
2009		
2008		
2007		
2006	14.8 (2)	294.4 (6)
2005		
2004	16.3 (2t)	310.6 (9)
2003		
2002		
2001		
2000		

HISTORIC SCORING CLIP

The Patriots had a historic scoring output over a three-game span

in October and November 2014. New England tied a team record by scoring 40 or more points in three consecutive games from Oct. 26 to Nov. 16. The Patriots also scored 40 or more in three straight games in 2007. The Patriots have scored 40 or more points 71 times in team history, including 44 times since Bill Belichick became head coach in 2000, and 28 times since 2010.

MOST CONSECUTIVE GAMES WITH 40+ POINTS IN PATRIOTS HISTORY

Gm	Year	Game 1	Game 2	Game 3
3	2014	10/26/14 (51-23 v. CHI)	11/02/14 (43-21 v. DEN)	11/16/14 (42-20 @ IND)
3	2007	10/14/07 (48-27 @ DAL)	10/21/07 (49-28 @ MIA)	10/28/07 (52-7 v. WAS)
2	1962	09/21/62 (41-16 v. DEN)	10/06/62 (43-14 @ NYT)	
2	2002	09/15/02 (44-7 @ NYJ)	09/22/02 (41-38 v. KC)	
2	2008	12/14/08 (49-26 @ OAK)	12/21/08 (47-7 v. ARZ)	
2	2010	11/25/10 (45-24 @ DET)	12/06/10 (45-3 v. NYJ)	
2	2012	11/18/12 (59-24 v. IND)	11/22/12 (49-19 @ NYJ)	
2	2015	09/20/15 (40-32 @ BUF)	09/27/15 (51-17 vs. JACK)	

SCORING FLURRY

The Patriots scored three touchdowns in a 57-second span during the final two minutes of the first half against Chicago on Oct. 26, 2014, turning a 17-7 lead into a 38-7 cushion. It was the fastest three-touchdown flurry in the NFL since the Patriots had three touchdowns in 52 seconds against the New York Jets on Nov. 22, 2012. The Patriots are one of three teams to score three touchdowns in under a minute since the 1970 merger, and are the only team to have achieved the feat twice.

NFL TEAMS TO SCORE THREE TDS IN LESS THAN ONE MINUTE

Team	Opponent	Date
New England	Chicago	10/26/14
New England	N.Y. Jets	11/22/12
Seattle	Minnesota	09/29/02
Atlanta	Carolina	10/04/98

COMEBACKS FOR THE AGES

The Patriots have staged two historic come-from-behind victories over the past several seasons:

Bill Belichick coached the Patriots back from a 25-point deficit to win Super Bowl LI. A comeback of that magnitude is extremely rare. There had been 2,656 games in which a team led by 25 points or more in NFL history, including the postseason. Teams leading by 25 had recorded 2,647 wins, seven losses and two ties, a winning percentage of .997.

New England came back from a 24-point deficit to defeat the Broncos, 34-31, in overtime in a Sunday Night Football matchup on Nov. 24, 2013, marking the largest regular season comeback win in team history, after trailing 24-0 at halftime.

New England's previous best comeback win was from a 23-0 deficit to win, 38-23, vs. Seattle (09/16/84). The Patriots also came back from 22 points down to win at the New York Giants, 23-22 (12/21/96). The Patriots have come from 21 points down to win four times, most recently vs. Buffalo (01/01/12).

PATRIOTS FOOTBALL NETWORK

The Patriots Football Network (PFN) is the full portfolio of media offerings from the six-time Super Bowl Champion New England Patriots. PFN provides Patriots content produced both in-house and with media partners spanning print, television, radio and the Internet.

PATRIOTS ALL ACCESS

The Emmy Award-winning "Patriots All-Access" airs weekly throughout the season on WBZ-TV Channel 4 in Boston and regional affiliates throughout New England. "Patriots All-Access" features exclusive behind-the-scenes access and in-depth weekly features on Patriots players and personnel. Hosted by WBZ's Steve Burton, the show features weekly sit-downs with Bill Belichick, including the popular "Belestrator" segment where the coach breaks down upcoming opponents with Scott Zolak. T "Patriots All-Access" airs Fridays from 7-8 p.m. on WBZ-TV and Sunday from 9-10 a.m. on myTV38 in Boston. Check local listings for airtime.

PATRIOTS THIS WEEK

Insider information. Passionate debate. Timely analysis. That's what "Patriots This Week" delivers. The show is hosted by Bob Socci and features former Patriots QB Scott Zolak and Levin Reid for this fast-paced, half-hour of football talk.

PATRIOTS.COM

NEWS

The team's official website offers all the Patriots news and transactions as well as exclusive video, audio, photos and features.

VIDEO

The Patriots offer video ready for any device with a screen. Live video includes every Bill Belichick and Mac Jones press conference, the Dunkin Pregame Show and the Postgame Show presented by Cyberseason, along with other events such as special episodes of Patriots All Access and the Patriots Hall of Fame induction ceremony. On demand video ranges from daily news updates, special features, player interviews, game highlights, podcasts and Patriots Cheerleaders. Video offerings also include exclusive content such as postgame locker room celebrations and the "Belichick Breakdown" where Coach gives his unique insight into opponents and plays.

AUDIO

Live, original radio shows and on demand podcasts produced from the studios at Gillette Stadium are available on Patriots.com, the Patriots app, and most of the popular podcast platforms. The lineup includes "Patriots Unfiltered," the team's flagship show featuring the content producers from Patriots.com. Other live shows include "Catch-22" with Evan Lazar and Alex Barth and "Patriots Playbook" with John Rooke. The Patriots podcast offerings include the above shows as well as "Pats From the Past", where Patriots Senior Editor, Paul Perillo and Senior Executive Producer Matt Smith, sit down for extended conversations with former Patriots. The show's long format and Perillo and Smith's combined 40-plus years of experience with the team make for great interviews with fan favorites over the decades. Additional audio and podcast content includes video conferences and conference calls, player interviews, Training Campcast, Patriots Prospect Reports and special live NFL Draft shows. Check Patriots.com for in-season and offseason schedules.

PHOTOS

The Patriots in-house photographers produce the largest selection of Patriots game action and behind-the-scenes photos in the world. Hundreds of player and cheerleader galleries will keep you clicking!

PATRIOTS SOCIAL MEDIA

Over 17 million people follow the Patriots on their various social media accounts where content is generated on a daily basis for each platform. The Patriots are active on multiple platforms including Facebook (NewEnglandPatriots), Twitter (@patriots), Instagram (@ patriots), Snapchat ('patriots'), YouTube (patriots), TikTok (@patriots), LinkedIn and Pinterest (patriots).

PATRIOTS MONDAY ON WEEI

WEEI Sports Radio broadcasts Patriots Monday each week, offering fans unique insight and analysis from Bill Belichick and Patriots players. WEEI will broadcast Patriots Monday each Monday, kicking off with The Greg Hill Morning Show at 6 a.m., followed by Andy Gresh and Christian Fauria at 10 a.m. and Adam Jones and Meghan Ottolini from 2 to 6 p.m.

PATRIOTS FRIDAY ON WEEI

WEEI broadcasts Patriots Friday each week, offering fans a look ahead at the weekend's game, match ups and rivalries. Various Patriots players will be featured on air. WEEI will broadcast Patriots Fridays each week throughout the season.

98.5 THE SPORTS HUB PATRIOTS RADIO NETWORK





FLAGSHIP STATION OF THE NEW ENGLAND PATRIOTS

98 5 EM

98.5 The Sports Hub is the Patriots flagship station, broadcasting every Patriots game across its FM radio network and featuring broadcasting duo Bob Socci and Scott Zolak. Three hours prior to kickoff, during halftime and after the game, Marc Bertrand, Jim Murray and Chris Gasper will be serving up all the pregame news and notes, while Leroy Irvin joins Joe Murray for the postgame show, which includes live sound from the postgame press conferences.

FLAGSHIP STATION

Roston

WR7-EM

	Doston	50.51 1
MASSAC	CHUSETTS	
WBZ-FM	Boston	98.5 FM
WAQY	Sprinafield	102.1 FM

	DOSION	90.0 FIV
WAQY	Springfield	102.1 FM
WBEC	Pittsfield	1420 AM
WPKZ	Fitchburg 1280	AM/105.3 FM
WNAW	North Adams	1230 AM
WBSM	New Bedford	1420 AM
WPVQ	Greenfield	95.3 FM
WSAR	Fall River	1480 AM
WXTK	Hyannis	95.1 FM
WMRC	Milford 103.1 F	M/1490 AM
WTAG	Worcester 94.9	FM/580 AM

MAINE

۱

۱

WBLM	Portland	102.9 FM
WEBB	Augusta	98.5 FM
WWMJ	Bangor	92.9 FM
WOZI	Presque Isle	101.9 FM

CONNECTICUT

WTIC	Hartford	1080 AM
WINY	Putnam	1350 AM
WGCH	Greenwich1	490AM/105.5FM

NEW	HAM	IPSHIRE	

Nashua	106.3 FM
North Conv	vay 103.7 FM
Hampton	102.1 FM
Portsmouth/[Dover 105.3 FM
Concord	99.1 FM
Laconia	98.3 FM
Keene	98.7 FM
Claremont	94.3, 94.5 FM/
	1230 AM
	North Conv Hampton Portsmouth/I Concord Laconia Keene

VERMONT

WCPV	Burlington	101.3 FM
WDEV	Waterbury550	AM/96.1 FM
WDVT	Rutland	94.5 FM
WINQ	Brattleboro	1490 AM

RHODE ISLAND

WPRO	Providence	630, 790 AM
WPRO	Providence	99.7 FM

NEW YORK

WHTK Rochester	1280 AM
----------------	---------