

NEW ENGLAND PATRIOTS GAME RELEASE





NEW ENGLAND PATRIOTS VS. BUFFALO BILLS REGULAR SEASON WEEK 13







TABLE OF CONTENTS

TEAM INFORMATION

Game Summary	3
Broadcast Information	3
2022 Schedule Results	
2022 AFC East Standings	
2022 Regular Season Statistics	4
Rosters & Depth Chart	8
Matchup Notes	
What to Look For This Week	
Week 12 Recap	23
Projected Contributors	24

INDIVIDUAL AND TEAM NOTES

27
32
41
42
43
47
54
59
65
67
69
•







MEDIA SCHEDULE

ALL TIMES ARE APPROXIMATE

TUESDAY, NOVEMBER 29

TBDBill Belichick press conference12:15 p.m.Media access at practice2:00 p.m.2-3 players in media roomOpen locker room

WEDNESDAY, NOVEMBER 30

No Media Availability

THURSDAY, DECEMBER 1

Patriots vs. Bills - 8:15 p.m. ET

LOCASH TO PERFORM AT HALFTIME

LOCASH will perform at halftime of Thursday night's game. The country music duo of singer-songwriters is widely known for mixing backwoods pride with big-picture positivity. Now rising up the Country ranks with a streak of hits and critical acclaim, LOCASH has two successful albums, eight charting singles, and 815 million global on-demand streams to their credit, plus a brandnew single "Beach Boys" – a collaboration with Mike Love and Bruce Johnston of the iconic group. They were recently nominated for country duo of the year by the Academy of Country Music.

2022 PATRIOTS SCHEDULE

REGULAR SEASON (6-5)

NEODEAN DEADO		5,		
Sun., Sept. 11	at	Miami	7-20	L
Sun., Sept. 18	at	Pittsburgh	17-14	w
Sun., Sept. 25		Baltimore	26-37	L
Sun., Oct. 2	at	Green Bay	24-27 (OT)	L
Sun., Oct. 9		Detroit	29-0	w
Sun., Oct. 16	at	Cleveland	38-15	w
Mon., Oct. 24		Chicago	14-33	L
Sun., Oct. 30	at	N.Y. Jets	22-17	W
Sun., Nov. 6		Indianapolis	26-3	W
Sun., Nov. 13		BYE WEEK		
Sun., Nov. 20		N.Y. Jets	10-3	W
Thurs., Nov. 24	at	Minnesota	26-33	L
Thurs., Dec. 1		Buffalo	8:15 p.m. Prin	ne Video
Mon., Dec. 12	at	Arizona	8:15 p.m.	ESPN
Sun., Dec. 18	at	Las Vegas	8:20 p.m.	NBC
Sat., Dec. 24		Cincinnati	1:00 p.m.	CBS
Sun., Jan. 1		Miami	1:00 p.m.	CBS
Sat./Sun., Jan. 7/8	at	Buffalo	TBD	TBD

*Kickoff times for all Sunday games after Week 5 are subject to flex scheduling

2022 AFC EAST FINAL STANDINGS

TEAM	W	L	7	PCT.	PF	PA
Miami Dolphins	8	3	0	.727	282	256
Buffalo Bills	8	3	0	.727	309	199
New York Jets	7	4	0	.636	230	196
NEW ENGLAND	6	5	0	.545	239	202

GAME SUMMARY

NEW ENGLAND PATRIOTS (6-5) VS. BUFFALO BILLS (8-3) Thursday, December 1, 2022 • Gillette Stadium (65,878) • 8:15 p.m. ET

The New England Patriots will play in back-to-back Thursday games for the first time in team history, following last Thursday night's Thanksgiving game at Minnesota and this week's Thursday contest against AFC East Division foe Buffalo. Buffalo is also coming off a Thanksgiving game and playing in back-to-back Thursday games. Last season, Dallas and New Orleans both followed a Thanksgiving game with a meeting on Thursday Night Football. It will mark the third time overall that the Patriots will play two games on Thursday in the same season. The Patriots played twice on Thursday during the 2015 and 2017 seasons.

New England enters this week's game with a 2-1 record against the AFC East.

BROADCAST INFORMATION

TELEVISION: This week's game will be broadcast by **Prime Video** and can be seen locally on **WFXT-TV** Channel 25. **AI Michaels** will handle play-by-play duties with **Kirk Herbstreit** as the color analyst. **Kaylee Hartung** will work from the sidelines. The game will be produced by **Fred Gaudelli** and directed by **Pierre Moossa**.

NATIONAL RADIO: Thursday's game will be broadcast to a national audience on **Westwood One. Ian Eagle** will call the game with former Patriot and Super Bowl Champion **Jason McCourty** providing analysis.

LOCAL RADIO: 98.5 The Sports Hub is the flagship station for the Patriots Radio Network. A complete listing of the network's 33 stations can be found in this press release on page 69. Play-by-play broadcaster **Bob Socci** will call the action along with former Patriots quarterback **Scott Zolak**, who will provide color analysis. The games are produced by **Marc Cappello**.

PATRIOTS ARE PERFECT WHEN WEARING THROWBACKS AT HOME



The Patriots are 7-0 when wearing throwback uniforms at home, including 1-0 in 2022 after the 29-0 victory against Detroit on Oct. 9. New England has worn uniforms featuring the old "Pat Patriot" logo at home seven times since switching to the current logo in 1993.

PATRIOTS AT HOME IN THROWBACK JERSEYS (7-0)

Date	Opponent	W/L	Score
10/02/94	Green Bay	W	17-16
09/14/09	Buffalo	W	25-24
10/18/09	Tennessee	W	59-0
10/31/10	Minnesota	W	28-14
10/09/11	N.Y. Jets	W	30-21
10/21/12	N.Y. Jets	W ot	29-26
10/09/22	Detroit	W	29-0

WEEK 12 HIGHLIGHTS

- PAGE 15: New England Patriots vs. Buffalo Bills matchup notes
- PAGE 18: What To Look For This Week
- PAGE 23: Notes from Last Game

MEDIA CONTACTS

Stacey James, Vice President of Communications, staceyj@patriots.com, 508-326-6868 Aaron Salkin, Director of Communications, aarons@patriots.com, 508-326-6870 Stephanie Burnham, Communications Coordinator, stephanieb@patriots.com, 508-431-7773

2022 OFFENSIVE STATISTICS



WON 6, LOST 5					27 - 17 d - 2
				* RUSHING	No. Yds Avg Loi
09/11 L 7-20	at №	liami	65,786	Stevenson	151 680 4.5 49
09/18 W 17-14			,		84 383 4.6 30
		ittsburgh	67,307	D. Harris	
09/25 L 26-37	Balt	imore	65 , 878	Mac Jones	27 81 3.0 15
10/02 L 24-27	OT at G	Green Bay	78,317	Thornton	3 16 5.3 19
10/09 W 29- 0	Detr	-	65,878	Meyers	2 9 4.5 7
				*	
10/16 W 38-15		leveland	67,431	Taylor	10 9 0.9 5
10/24 L 14-33	Chic	ago	65 , 878	Bourne	4 8 2.0 15
10/30 W 22-17	at N	I.Y. Jets	82,823	K. Harris	3 5 1.7 3
11/06 W 26- 3		anapolis	65,878	Smith	1 5 5.0 5
		*			
11/20 W 10- 3		Jets	65 , 878	Strong	1 5 5.0 5
11/24 L 26-33	at M	linnesota	66,918	Zappe	10 0 0.0 5
12/01	Buff	alo		Montgomery	2 -2 -1.0 0
		rizona			298 1199 4.0 49
12/12				TEAM	
12/18	at I	as Vegas		OPPONENTS	283 1202 4.2 38
12/24	Cinc	cinnati		* RECEIVING	No. Yds Avg Lor
01/01	Miam	÷		Stevenson	50 359 7.2 40
01/08	at B	Buffalo		Meyers	47 571 12.1 30
		N.E.	Opp.	Henry	23 323 14.0 37
TOTAL FIRST DO	WNS	188	188	Agholor	23 310 13.5 44
Rushing		67	55	Parker	21 420 20.0 43
2					
Passing		109	115	Smith	20 194 9.7 53
Penalty		12	18	Bourne	18 211 11.7 41
3rd Down: Ma	de/Att	52/140	60/156	D. Harris	13 75 5.8 15
3rd Down Pct		37.1	38.5	Thornton	10 86 8.6 21
		2/8	5/17		3 15 5.0 7
4th Down: Ma				Montgomery	
4th Down Pct		25.0	29.4	Humphrey	2 20 10.0 11
POSSESSION AVG		30:21	29:39	Taylor	1 8 8.0 8
TOTAL NET YARD		3585	3386	Zappe	1 -6 -6.0 -6
		325.9	307.8	TEAM	232 2586 11.1 53
Avg. Per Gam					
Total Plays		661	681	OPPONENTS	211 2426 11.5 63
Avg. Per Pla	У	5.4	5.0	* INTERCEPTION	S No.Yds Avg Lor
NET YARDS RUSH	-	1199	1202	Jo. Jones	3 87 29.0 55
		109.0	109.3	Ja. Jones	2 40 20.0 40
Avg. Per Gam	e				
Total Rushes		298	283	McCourty	2 36 18.0 36
NET YARDS PASS	ING	2386	2184	Mills	2 28 14.0 15
Avg. Per Gam	e	216.9	198.5	Bryant	1 11 11.0 11
2		31/200	37/242	*	1 7 7.0 7
Sacked/Yards	LOSL				
				Bentley	
Gross Yards		2586	2426	Bentley Dugger	1 0 0.0 0
Gross Yards Att./Complet					1 0 0.0 0
Att./Complet	ions	2586	2426	Dugger	1 0 0.0 0 12 209 17.4 55
Att./Complet Completion P	ions ct.	2586 332/232 69.9	2426 361/211 58.4	Dugger TEAM OPPONENTS	1 0 0.0 0 12 209 17.4 55 10 104 10.4 42
Att./Complet Completion P Had Intercep	ions ct.	2586 332/232 69.9 10	2426 361/211 58.4 12	Dugger TEAM OPPONENTS * PUNTING	1 0 0.0 0 12 209 17.4 55 10 104 10.4 42 No. Yds Avg Net TB In
Att./Complet Completion P	ions ct.	2586 332/232 69.9	2426 361/211 58.4	Dugger TEAM OPPONENTS	1 0 0.0 0 12 209 17.4 55 10 104 10.4 42
Att./Complet Completion P Had Intercep PUNTS/AVERAGE	ions ct. ted	2586 332/232 69.9 10 47/42.5	2426 361/211 58.4 12 49/44.6	Dugger TEAM OPPONENTS * PUNTING Bailey	1 0 0.0 0 12 209 17.4 55 10 104 10.4 42 No. Yds Avg Net TB In 37 1557 42.1 35.3 5 12
Att./Complet Completion P Had Intercep PUNTS/AVERAGE NET PUNTING AV	ions ct. ted G.	2586 332/232 69.9 10 47/42.5 47/36.3	2426 361/211 58.4 12 49/44.6 49/36.9	Dugger TEAM OPPONENTS * PUNTING Bailey Palardy	1 0 0.0 0 12 209 17.4 55 10 104 10.4 42 No. Yds Avg Net TB In 37 1557 42.1 35.3 5 12 10 440 44.0 40.0 1 2
Att./Complet Completion P Had Intercep PUNTS/AVERAGE NET PUNTING AV PENALTIES/YARD	ions ct. ted G. S	2586 332/232 69.9 10 47/42.5 47/36.3 66/528	2426 361/211 58.4 12 49/44.6 49/36.9 43/361	Dugger TEAM OPPONENTS * PUNTING Bailey Palardy TEAM	1 0 0.0 0 12 209 17.4 55 10 104 10.4 42 No. Yds Avg Net TB In 37 1557 42.1 35.3 5 12 10 440 44.0 40.0 1 2 47 1997 42.5 36.3 6 14
Att./Complet Completion P Had Intercep PUNTS/AVERAGE NET PUNTING AV PENALTIES/YARD FUMBLES/BALL L	ions ct. ted G. S	2586 332/232 69.9 10 47/42.5 47/36.3 66/528 14/7	2426 361/211 58.4 12 49/44.6 49/36.9 43/361 16/6	Dugger TEAM OPPONENTS * PUNTING Bailey Palardy TEAM OPPONENTS	1 0 0.0 0 12 209 17.4 55 10 104 10.4 42 No. Yds Avg Net TB In 37 1557 42.1 35.3 5 12 10 440 44.0 40.0 1 2 47 1997 42.5 36.3 6 14 49 2186 44.6 36.9 2 16
Att./Complet Completion P Had Intercep PUNTS/AVERAGE NET PUNTING AV PENALTIES/YARD	ions ct. ted G. S	2586 332/232 69.9 10 47/42.5 47/36.3 66/528	2426 361/211 58.4 12 49/44.6 49/36.9 43/361	Dugger TEAM OPPONENTS * PUNTING Bailey Palardy TEAM	1 0 0.0 0 12 209 17.4 55 10 104 10.4 42 No. Yds Avg Net TB In 37 1557 42.1 35.3 5 12 10 440 44.0 40.0 1 2 47 1997 42.5 36.3 6 14 49 2186 44.6 36.9 2 16
Att./Complet Completion P Had Intercep PUNTS/AVERAGE NET PUNTING AV PENALTIES/YARD FUMBLES/BALL L TOUCHDOWNS	ions ct. ted G. S	2586 332/232 69.9 10 47/42.5 47/36.3 66/528 14/7 24	2426 361/211 58.4 12 49/44.6 49/36.9 43/361 16/6 21	Dugger TEAM OPPONENTS * PUNTING Bailey Palardy TEAM OPPONENTS * PUNT RETURNS	1 0 0.0 0 12 209 17.4 55 10 104 10.4 42 No. Yds Avg Net TB In 37 1557 42.1 35.3 5 12 10 440 40.0 1 2 47 1997 42.5 36.3 6 14 49 2186 44.6 36.9 2 16 Ret FC Yds Avg Lon
Att./Complet Completion P Had Intercep PUNTS/AVERAGE NET PUNTING AV PENALTIES/YARD FUMBLES/BALL L TOUCHDOWNS Rushing	ions ct. ted G. S	2586 332/232 69.9 10 47/42.5 47/36.3 66/528 14/7 24 9	2426 361/211 58.4 12 49/44.6 49/36.9 43/361 16/6 21 4	Dugger TEAM OPPONENTS * PUNTING Bailey Palardy TEAM OPPONENTS * PUNT RETURNS Mar. Jones	1 0 0.0 0 12 209 17.4 55 10 104 10.4 42 No. Yds Avg Net TB In 37 1557 42.1 35.3 5 12 10 440 44.0 40.0 1 2 47 1997 42.5 36.3 6 14 49 2186 44.6 36.9 2 16 Ret FC Yds Avg Loo 19 5 294 15.5 8
Att./Complet Completion P Had Intercep PUNTS/AVERAGE NET PUNTING AV PENALTIES/YARD FUMBLES/BALL L TOUCHDOWNS Rushing Passing	ions ct. ted G. S	2586 332/232 69.9 10 47/42.5 47/36.3 66/528 14/7 24 9 11	2426 361/211 58.4 12 49/44.6 49/36.9 43/361 16/6 21 4 15	Dugger TEAM OPPONENTS * PUNTING Bailey Palardy TEAM OPPONENTS * PUNT RETURNS Mar. Jones Bryant	$\begin{array}{cccccccccccccccccccccccccccccccccccc$
Att./Complet Completion P Had Intercep PUNTS/AVERAGE NET PUNTING AV PENALTIES/YARD FUMBLES/BALL L TOUCHDOWNS Rushing	ions ct. ted G. S	2586 332/232 69.9 10 47/42.5 47/36.3 66/528 14/7 24 9	2426 361/211 58.4 12 49/44.6 49/36.9 43/361 16/6 21 4	Dugger TEAM OPPONENTS * PUNTING Bailey Palardy TEAM OPPONENTS * PUNT RETURNS Mar. Jones	$\begin{array}{cccccccccccccccccccccccccccccccccccc$
Att./Complet Completion P Had Intercep PUNTS/AVERAGE NET PUNTING AV PENALTIES/YARD FUMBLES/BALL L TOUCHDOWNS Rushing Passing Returns	ions ct. ted G. S OST	2586 332/232 69.9 10 47/42.5 47/36.3 66/528 14/7 24 9 11 4	2426 361/211 58.4 12 49/44.6 49/36.9 43/361 16/6 21 4 15 2	Dugger TEAM OPPONENTS * PUNTING Bailey Palardy TEAM OPPONENTS * PUNT RETURNS Mar. Jones Bryant TEAM	1 0 0.0 0 12 209 17.4 55 10 104 10.4 42 No. Yds Avg Net TB In 37 1557 42.1 35.3 5 12 10 440 44.0 40.0 1 2 47 1997 42.5 36.3 6 14 49 2186 44.6 36.9 2 16 Ret FC Yds Avg Loc 19 5 294 15.5 8 8 1 46 5.8 1 27 6 340 12.6 8
Att./Complet Completion P Had Intercep PUNTS/AVERAGE NET PUNTING AV PENALTIES/YARD FUMBLES/BALL L TOUCHDOWNS Rushing Passing Returns * SCORE BY PER	ions ct. ted G. S OST	2586 332/232 69.9 10 47/42.5 47/36.3 66/528 14/7 24 9 11 4 Q1 Q2 Q	2426 361/211 58.4 12 49/44.6 49/36.9 43/361 16/6 21 4 15 2 3 Q4 OT PTS	Dugger TEAM OPPONENTS * PUNTING Bailey Palardy TEAM OPPONENTS * PUNT RETURNS Mar. Jones Bryant TEAM OPPONENTS	$\begin{array}{c ccccccccccccccccccccccccccccccccccc$
Att./Complet Completion P Had Intercep PUNTS/AVERAGE NET PUNTING AV PENALTIES/YARD FUMBLES/BALL L TOUCHDOWNS Rushing Passing Returns * SCORE BY PER TEAM	ions ct. ted G. S OST	2586 332/232 69.9 10 47/42.5 47/36.3 66/528 14/7 24 9 11 4 Q1 Q2 Q 25 86 78	2426 361/211 58.4 12 49/44.6 49/36.9 43/361 16/6 21 4 15 2 3 Q4 OT PTS 3 50 0 239	Dugger TEAM OPPONENTS * PUNTING Bailey Palardy TEAM OPPONENTS * PUNT RETURNS Mar. Jones Bryant TEAM OPPONENTS * KICKOFF RETU	1 0 0.0 0 12 209 17.4 55 10 104 10.4 42 No. Yds Avg Net TB In 37 1557 42.1 35.3 5 12 10 440 44.0 40.0 1 2 47 1997 42.5 36.3 6 14 49 2186 44.6 36.9 2 16 Ret FC Yds Avg Lon 19 5 294 15.5 8 8 1 46 5.8 1 27 6 340 12.6 8 19 11 172 9.1 4
Att./Complet Completion P Had Intercep PUNTS/AVERAGE NET PUNTING AV PENALTIES/YARD FUMBLES/BALL L TOUCHDOWNS Rushing Passing Returns * SCORE BY PER	ions ct. ted G. S OST	2586 332/232 69.9 10 47/42.5 47/36.3 66/528 14/7 24 9 11 4 Q1 Q2 Q	2426 361/211 58.4 12 49/44.6 49/36.9 43/361 16/6 21 4 15 2 3 Q4 OT PTS 3 50 0 239	Dugger TEAM OPPONENTS * PUNTING Bailey Palardy TEAM OPPONENTS * PUNT RETURNS Mar. Jones Bryant TEAM OPPONENTS	1 0 0.0 0 12 209 17.4 55 10 104 10.4 42 No. Yds Avg Net TB In 37 1557 42.1 35.3 5 12 10 440 44.0 40.0 1 2 47 1997 42.5 36.3 6 14 49 2186 44.6 36.9 2 16 Ret FC Yds Avg Lon 19 5 294 15.5 8 27 6 340 12.6 8 19 11 172 9.1 4
Att./Complet Completion P Had Intercep PUNTS/AVERAGE NET PUNTING AV PENALTIES/YARD FUMBLES/BALL L TOUCHDOWNS Rushing Passing Returns * SCORE BY PER TEAM OPPONENTS	ions ct. ted G. S OST	2586 332/232 69.9 10 47/42.5 47/36.3 66/528 14/7 24 9 11 4 Q1 Q2 Q 25 86 78 33 63 49	2426 361/211 58.4 12 49/44.6 49/36.9 43/361 16/6 21 4 15 2 3 Q4 OT PTS 3 50 0 239 54 3 202	Dugger TEAM OPPONENTS * PUNTING Bailey Palardy TEAM OPPONENTS * PUNT RETURNS Mar. Jones Bryant TEAM OPPONENTS * KICKOFF RETU Mar. Jones	1 0 0.0 0 12 209 17.4 55 10 104 10.4 42 No. Yds Avg Net TB In 37 1557 42.1 35.3 5 12 10 440 44.0 40.0 1 2 47 1997 42.5 36.3 6 14 49 2186 44.6 36.9 2 16 Ret FC Yds Avg Lon 19 5 294 15.5 8 8 1 46 5.8 1 27 6 340 12.6 8 19 11 172 9.1 4 No. Yds Avg Long 15 386 25.7 46
Att./Complet Completion P Had Intercep PUNTS/AVERAGE NET PUNTING AV PENALTIES/YARD FUMBLES/BALL L TOUCHDOWNS Rushing Passing Returns * SCORE BY PER TEAM OPPONENTS * SCORING	ions ct. ted G. S OST IODS IDDRu-	2586 332/232 69.9 10 47/42.5 47/36.3 66/528 14/7 24 9 11 4 Q1 Q2 Q 25 86 78 33 63 49 -Pa-Rt K-PA	2426 361/211 58.4 12 49/44.6 49/36.9 43/361 16/6 21 4 15 2 3 Q4 OT PTS 3 50 0 239 3 54 3 202 T FG S PTS	Dugger TEAM OPPONENTS * PUNTING Bailey Palardy TEAM OPPONENTS * PUNT RETURNS Mar. Jones Bryant TEAM OPPONENTS * KICKOFF RETU Mar. Jones Smith	$\begin{array}{cccccccccccccccccccccccccccccccccccc$
Att./Complet Completion P Had Intercep PUNTS/AVERAGE NET PUNTING AV PENALTIES/YARD FUMBLES/BALL L TOUCHDOWNS Rushing Passing Returns * SCORE BY PER TEAM OPPONENTS * SCORING Folk	ions ct. ted G. S OST .IODS TD-Ru- 0 0	2586 332/232 69.9 10 47/42.5 47/36.3 66/528 14/7 24 9 11 4 Q1 Q2 Q 25 86 Q2 33 63 49 Pa-Rt K-PA 0 0 23/23	2426 361/211 58.4 12 49/44.6 49/36.9 43/361 16/6 21 4 15 2 3 Q4 OT PTS 3 50 0 239 54 3 202 T FG S PTS 3 24/28 0 95	Dugger TEAM OPPONENTS * PUNTING Bailey Palardy TEAM OPPONENTS * PUNT RETURNS Mar. Jones Bryant TEAM OPPONENTS * KICKOFF RETU Mar. Jones Smith Strong	$\begin{array}{cccccccccccccccccccccccccccccccccccc$
Att./Complet Completion P Had Intercep PUNTS/AVERAGE NET PUNTING AV PENALTIES/YARD FUMBLES/BALL L TOUCHDOWNS Rushing Passing Returns * SCORE BY PER TEAM OPPONENTS * SCORING	ions ct. ted G. S OST IODS IODS IODS 0 0 5 4	2586 332/232 69.9 10 47/42.5 47/36.3 66/528 14/7 24 9 11 4 Q1 Q2 Q 25 86 76 33 63 49 Pa-Rt K-PA 0 0 23/25 1 0	2426 361/211 58.4 12 49/44.6 49/36.9 43/361 16/6 21 4 15 2 3 Q4 OT PTS 3 50 0 239 5 4 3 202 FG S PTS 3 24/28 0 95 0 30	Dugger TEAM OPPONENTS * PUNTING Bailey Palardy TEAM OPPONENTS * PUNT RETURNS Mar. Jones Bryant TEAM OPPONENTS * KICKOFF RETU Mar. Jones Smith	1 0 0.0 0 12 209 17.4 55 10 104 10.4 42 No. Yds Avg Net TB In 37 1557 42.1 35.3 5 12 10 440 44.0 40.0 1 2 47 1997 42.5 36.3 6 14 49 2186 44.6 36.9 2 16 Ret FC Yds Avg Lon 19 5 294 15.5 8 8 1 46 5.8 1 27 6 340 12.6 8 19 11 172 9.1 4 RNS No. Yds Avg Long 15 386 25.7 46 2 31 15.5 16 2 48 24.0 26 1 37 37.0 37
Att./Complet Completion P Had Intercep PUNTS/AVERAGE NET PUNTING AV PENALTIES/YARD FUMBLES/BALL L TOUCHDOWNS Rushing Passing Returns * SCORE BY PER TEAM OPPONENTS * SCORING Folk	ions ct. ted G. S OST .IODS TD-Ru- 0 0	2586 332/232 69.9 10 47/42.5 47/36.3 66/528 14/7 24 9 11 4 Q1 Q2 Q 25 86 Q 33 63 49 Pa-Rt K-PA 0 0 23/23	2426 361/211 58.4 12 49/44.6 49/36.9 43/361 16/6 21 4 15 2 3 Q4 OT PTS 3 50 0 239 54 3 202 T FG S PTS 3 24/28 0 95	Dugger TEAM OPPONENTS * PUNTING Bailey Palardy TEAM OPPONENTS * PUNT RETURNS Mar. Jones Bryant TEAM OPPONENTS * KICKOFF RETU Mar. Jones Smith Strong	1 0 0.0 0 12 209 17.4 55 10 104 10.4 42 No. Yds Avg Net TB In 37 1557 42.1 35.3 5 12 10 440 44.0 40.0 1 2 47 1997 42.5 36.3 6 14 49 2186 44.6 36.9 2 16 Ret FC Yds Avg Lon 19 5 294 15.5 8 8 1 46 5.8 1 27 6 340 12.6 8 19 11 172 9.1 4 RNS No. Yds Avg Long 15 386 25.7 46 2 31 15.5 16 2 48 24.0 26 1 37 37.0 37
Att./Complet Completion P Had Intercep PUNTS/AVERAGE NET PUNTING AV PENALTIES/YARD FUMBLES/BALL L TOUCHDOWNS Rushing Passing Returns * SCORE BY PER TEAM OPPONENTS * SCORING Folk Stevenson D. Harris	ions ct. ted G. S OST IODS IODS TD-Ru- 0 0 5 4 3 3	2586 332/232 69.9 10 47/42.5 47/36.3 66/528 14/7 24 9 11 4 Q1 Q2 Q 25 86 7 33 63 49 Pa-Rt K-PA 0 0 23/23 1 0 0 0	2426 361/211 58.4 12 49/44.6 49/36.9 43/361 16/6 21 4 15 2 3 Q4 OT PTS 3 50 0 239 5 4 3 202 T FG S PTS 3 24/28 0 95 0 30 0 18	Dugger TEAM OPPONENTS * PUNTING Bailey Palardy TEAM OPPONENTS * PUNT RETURNS Mar. Jones Bryant TEAM OPPONENTS * KICKOFF RETU Mar. Jones Smith Strong Dugger Montgomery	1 0 0.0 0 12 209 17.4 55 10 104 10.4 42 No. Yds Avg Net TB In 37 1557 42.1 35.3 5 12 10 440 44.0 40.0 1 2 47 1997 42.5 36.3 6 14 49 2186 44.6 36.9 2 16 Ret FC Yds Avg Lon 19 5 294 15.5 8 8 1 46 5.8 1 27 6 340 12.6 8 19 11 172 9.1 4 RNS No. Yds Avg Long 15 386 25.7 46 2 31 15.5 16 2 48 24.0 26 1 37 37.0 37 1 28 28.0 28
Att./Complet Completion P Had Intercep PUNTS/AVERAGE NET PUNTING AV PENALTIES/YARD FUMBLES/BALL L TOUCHDOWNS Rushing Passing Returns * SCORE BY PER TEAM OPPONENTS * SCORING Folk Stevenson D. Harris Meyers	ions ct. ted G. S OST IODS IODS IODS 5 4 3 3 0	2586 332/232 69.9 10 47/42.5 47/36.3 66/528 14/7 24 9 11 4 Q1 Q2 Q1 25 86 7 33 63 49 -Pa-Rt K-PA 0 0 23/22 1 0 0 0 3 0	2426 361/211 58.4 12 49/44.6 49/36.9 43/361 16/6 21 4 15 2 3 Q4 OT PTS 3 50 0 239 3 54 3 202 T FG S PTS 3 24/28 0 95 0 30 0 18 0 18	Dugger TEAM OPPONENTS * PUNTING Bailey Palardy TEAM OPPONENTS * PUNT RETURNS Mar. Jones Bryant TEAM OPPONENTS * KICKOFF RETU Mar. Jones Smith Strong Dugger Montgomery TEAM	$\begin{array}{c ccccccccccccccccccccccccccccccccccc$
Att./Complet Completion P Had Intercep PUNTS/AVERAGE NET PUNTING AV PENALTIES/YARD FUMBLES/BALL L TOUCHDOWNS Rushing Passing Returns * SCORE BY PER TEAM OPPONENTS * SCORING Folk Stevenson D. Harris Meyers Agholor	ions ct. ted G. S OST IODS IDDS 0 0 5 4 3 3 3 0 2 0	2586 332/232 69.9 10 47/42.5 47/36.3 66/528 14/7 24 9 11 4 Q1 Q2 Q 33 63 49 Pa-Rt K-PA 0 0 23/23 1 0 0 0 3 0 2 0	2426 361/211 58.4 12 49/44.6 49/36.9 43/361 16/6 21 4 15 2 3 Q4 OT PTS 3 50 0 239 3 54 3 202 T FG S PTS 3 24/28 0 95 0 30 0 18 0 12	Dugger TEAM OPPONENTS * PUNTING Bailey Palardy TEAM OPPONENTS * PUNT RETURNS Mar. Jones Bryant TEAM OPPONENTS * KICKOFF RETU Mar. Jones Smith Strong Dugger Montgomery TEAM OPPONENTS	$\begin{array}{c ccccccccccccccccccccccccccccccccccc$
Att./Complet Completion P Had Intercep PUNTS/AVERAGE NET PUNTING AV PENALTIES/YARD FUMBLES/BALL L TOUCHDOWNS Rushing Passing Returns * SCORE BY PER TEAM OPPONENTS * SCORING Folk Stevenson D. Harris Meyers	ions ct. ted G. S OST IODS IODS IODS 5 4 3 3 0	2586 332/232 69.9 10 47/42.5 47/36.3 66/528 14/7 24 9 11 4 Q1 Q2 Q1 25 86 7 33 63 49 -Pa-Rt K-PA 0 0 23/22 1 0 0 0 3 0	2426 361/211 58.4 12 49/44.6 49/36.9 43/361 16/6 21 4 15 2 3 Q4 OT PTS 3 50 0 239 3 54 3 202 T FG S PTS 3 24/28 0 95 0 30 0 18 0 18	Dugger TEAM OPPONENTS * PUNTING Bailey Palardy TEAM OPPONENTS * PUNT RETURNS Mar. Jones Bryant TEAM OPPONENTS * KICKOFF RETU Mar. Jones Smith Strong Dugger Montgomery TEAM	$\begin{array}{c ccccccccccccccccccccccccccccccccccc$
Att./Complet Completion P Had Intercep PUNTS/AVERAGE NET PUNTING AV PENALTIES/YARD FUMBLES/BALL L TOUCHDOWNS Rushing Passing Returns * SCORE BY PER TEAM OPPONENTS * SCORING Folk Stevenson D. Harris Meyers Agholor Henry	ions ct. ted G. S OST TD-Ru- 0 0 5 4 3 3 3 0 2 0 2 0 2 0	2586 332/232 69.9 10 47/42.5 47/36.3 66/528 14/7 24 9 11 4 Q1 Q2 Q 33 63 49 Pa-Rt K-PA 0 0 23/23 1 0 0 0 3 0 2 0 2 0	2426 361/211 58.4 12 49/44.6 49/36.9 43/361 16/6 21 4 15 2 3 Q4 OT PTS 3 50 0 239 54 3 202 T FG S PTS 3 24/28 0 95 0 30 0 18 0 12 0 12	Dugger TEAM OPPONENTS * PUNTING Bailey Palardy TEAM OPPONENTS * PUNT RETURNS Mar. Jones Bryant TEAM OPPONENTS * KICKOFF RETU Mar. Jones Smith Strong Dugger Montgomery TEAM OPPONENTS * FIELD GOALS	1 0 0.0 0 12 209 17.4 55 10 104 10.4 42 No. Yds Avg Net TB In 37 1557 42.1 35.3 5 12 10 440 44.0 40.0 1 2 47 1997 42.5 36.3 6 14 49 2186 44.6 36.9 2 16 Ret FC Yds Avg Lor 19 5 294 15.5 8 1 27 6 340 12.6 8 19 11 172 9.1 4 RNS No. Yds Avg Lorg 15 386 25.7 46 2 31 15.5 16 2 48 24.0 26 1 37 37.0 37 1 28 28.0 28 21 530 25.2 46 28 638 22.8 97 1-19 20-29 30-39 40-49
Att./Complet Completion P Had Intercep PUNTS/AVERAGE NET PUNTING AV PENALTIES/YARD FUMBLES/BALL L TOUCHDOWNS Rushing Passing Returns * SCORE BY PER TEAM OPPONENTS * SCORING Folk Stevenson D. Harris Meyers Agholor Henry Thornton	ions ct. ted G. S OST IODS TD-Ru- 0 0 5 4 3 3 3 0 2 0 2 0 2 1	2586 332/232 69.9 10 47/42.5 47/36.3 66/528 14/7 24 9 11 4 Q1 Q2 Q 25 86 78 33 63 43 Q1 Q2 Q 33 63 43 9 Pa-Rt K-PA 0 0 23/23 1 0 0 0 3 0 2 0 2 0 1 0	2426 361/211 58.4 12 49/44.6 49/36.9 43/361 16/6 21 4 15 2 3 Q4 OT PTS 3 50 0 239 5 54 3 202 F FG S PTS 3 24/28 0 95 0 30 0 18 0 12 0 12 0 12	Dugger TEAM OPPONENTS * PUNTING Bailey Palardy TEAM OPPONENTS * PUNT RETURNS Mar. Jones Bryant TEAM OPPONENTS * KICKOFF RETU Mar. Jones Smith Strong Dugger Montgomery TEAM OPPONENTS * FIELD GOALS Folk	1 0 0.0 0 12 209 17.4 55 10 104 10.4 42 No. Yds Avg Net TB In 37 1557 42.1 35.3 5 12 10 440 44.0 40.0 1 2 47 1997 42.5 36.3 6 14 49 2186 44.6 36.9 2 16 Ret FC Yds Avg Lon 19 5 294 15.5 8 8 1 46 5.8 1 27 6 340 12.6 8 19 11 172 9.1 4 RNS No. Yds Avg Long 15 386 25.7 46 2 31 15.5 16 2 48 24.0 26 1 37 37.0 37 1 28 28.0 28 21 530 25.2 46 28 638 22.8 97 1-19 20-29 30-39 40-49 1/ 1 6/ 6 7/ 7 8/11
Att./Complet Completion P Had Intercep PUNTS/AVERAGE NET PUNTING AV PENALTIES/YARD FUMBLES/BALL L TOUCHDOWNS Rushing Passing Returns * SCORE BY PER TEAM OPPONENTS * SCORING Folk Stevenson D. Harris Meyers Agholor Henry Thornton Vizcaino LG	ions ct. ted G. S OST IODS IODS 5 4 3 3 0 2 0 2 0 2 0 2 1 0 0 0	2586 332/232 69.9 10 47/42.5 47/36.3 66/528 14/7 24 9 11 4 Q1 Q2 Q 25 86 78 33 63 49 Pa-Rt K-PA 0 0 23/23 1 0 0 0 2 0 2 0 1 0 0 0 3/3	2426 361/211 58.4 12 49/44.6 49/36.9 43/361 16/6 21 4 15 2 3 Q4 OT PTS 3 50 0 239 54 3 202 T FG S PTS 3 24/28 0 95 C 30 0 18 0 18 0 12 0 12 0 12 0 12 0 2/2 0 9	Dugger TEAM OPPONENTS * PUNTING Bailey Palardy TEAM OPPONENTS * PUNT RETURNS Mar. Jones Bryant TEAM OPPONENTS * KICKOFF RETU Mar. Jones Smith Strong Dugger Montgomery TEAM OPPONENTS * FIELD GOALS Folk Vizcaino LG	1 0 0.0 0 12 209 17.4 55 10 104 10.4 42 No. Yds Avg Net TB In 37 1557 42.1 35.3 5 12 10 440 44.0 40.0 1 2 47 1997 42.5 36.3 6 14 49 2186 44.6 36.9 2 16 Ret FC Yds Avg Lon 19 5 294 15.5 8 8 1 46 5.8 1 27 6 340 12.6 8 19 11 172 9.1 4 RNS No. Yds Avg Long 15 386 25.7 46 2 31 15.5 16 2 48 24.0 26 1 37 37.0 37 1 28 28.0 28 21 530 25.2 46 23 638 22.8 97 1-19 20-29 30-39 40-49 1/ 1 6/ 6 7/ 7 8/11 0/ 0 0/ 0 1/ 1 1/ 1
Att./Complet Completion P Had Intercep PUNTS/AVERAGE NET PUNTING AV PENALTIES/YARD FUMBLES/BALL L TOUCHDOWNS Rushing Passing Returns * SCORE BY PER TEAM OPPONENTS * SCORING Folk Stevenson D. Harris Meyers Agholor Henry Thornton Vizcaino LG Dugger	ions ct. ted G. S OST TD-Ru- 0 0 5 4 3 3 0 2 0 2 0 2 0 2 0 2 0 2 0 1 0 0 1 0	$\begin{array}{c} 2586\\ 332/232\\ 69.9\\ 10\\ 47/42.5\\ 47/36.3\\ 66/528\\ 14/7\\ 24\\ 9\\ 11\\ 4\\ \hline \\ 25\\ 86\\ 78\\ 33\\ 63\\ 49\\ \hline \\ \mathbf{Pa-Rt}\ \mathbf{K-PA'}\\ 0 & 0 & 23/23\\ 1 & 0\\ 0 & 0\\ 3 & 0\\ 2 & 0\\ 1 & 0\\ 0 & 0 & 3/3\\ 0 & 1\\ \end{array}$	$\begin{array}{c} 2426\\ 361/211\\ 58.4\\ 12\\ 49/44.6\\ 49/36.9\\ 43/361\\ 16/6\\ 21\\ 4\\ 15\\ 2\\ \hline \\ 3 50 0 239\\ 54 3 202\\ \hline \mathbf{FG \ S \ PTS}\\ 3 24/28 0 95\\ 0 30\\ 0 18\\ 0 18\\ 0 12\\ 0 12\\ 3 2/2 0 9\\ 0 6 \end{array}$	Dugger TEAM OPPONENTS * PUNTING Bailey Palardy TEAM OPPONENTS * PUNT RETURNS Mar. Jones Bryant TEAM OPPONENTS * KICKOFF RETU Mar. Jones Smith Strong Dugger Montgomery TEAM OPPONENTS * FIELD GOALS Folk Vizcaino LG TEAM	$\begin{array}{c ccccccccccccccccccccccccccccccccccc$
Att./Complet Completion P Had Intercep PUNTS/AVERAGE NET PUNTING AV PENALTIES/YARD FUMBLES/BALL L TOUCHDOWNS Rushing Passing Returns * SCORE BY PER TEAM OPPONENTS * SCORING Folk Stevenson D. Harris Meyers Agholor Henry Thornton Vizcaino LG	ions ct. ted G. S OST IODS IODS 5 4 3 3 0 2 0 2 0 2 0 2 1 0 0 0	2586 332/232 69.9 10 47/42.5 47/36.3 66/528 14/7 24 9 11 4 Q1 Q2 Q 25 86 78 33 63 49 Pa-Rt K-PA 0 0 23/23 1 0 0 0 2 0 2 0 1 0 0 0 3/3	2426 361/211 58.4 12 49/44.6 49/36.9 43/361 16/6 21 4 15 2 3 Q4 OT PTS 3 50 0 239 54 3 202 T FG S PTS 3 24/28 0 95 C 30 0 18 0 18 0 12 0 12 0 12 0 12 0 2/2 0 9	Dugger TEAM OPPONENTS * PUNTING Bailey Palardy TEAM OPPONENTS * PUNT RETURNS Mar. Jones Bryant TEAM OPPONENTS * KICKOFF RETU Mar. Jones Smith Strong Dugger Montgomery TEAM OPPONENTS * FIELD GOALS Folk Vizcaino LG	$\begin{array}{c ccccccccccccccccccccccccccccccccccc$
Att./Complet Completion P Had Intercep PUNTS/AVERAGE NET PUNTING AV PENALTIES/YARD FUMBLES/BALL L TOUCHDOWNS Rushing Passing Returns * SCORE BY PER TEAM OPPONENTS * SCORING Folk Stevenson D. Harris Meyers Agholor Henry Thornton Vizcaino LG Dugger Ja. Jones	ions ct. ted G. S OST TD-Ru- 0 0 5 4 3 3 0 2 0 2 0 2 0 2 1 0 0 2 1 0 0 1 0 1 0	$\begin{array}{c} 2586\\ 332/232\\ 69.9\\ 10\\ 47/42.5\\ 47/36.3\\ 66/528\\ 14/7\\ 24\\ 9\\ 111\\ 4\\ \hline \hline \\ 25 86 7\\ 33 63 49\\ \hline \\ \hline \\ 83 63 49\\ \hline \\ \hline \\ \hline \\ Pa-Rt K-PA1\\ 0 0 23/23\\ 1 0\\ 0 0\\ 3 0\\ 2 0\\ 2 0\\ 1 0\\ 0 0 3/3\\ \hline \\ 0 1\\ \hline \end{array}$	$\begin{array}{c} 2426\\ 361/211\\ 58.4\\ 12\\ 49/44.6\\ 49/36.9\\ 43/361\\ 16/6\\ 21\\ 4\\ 15\\ 2\\ \hline \\ \\ 3 50 0 239\\ 54 3 202\\ \hline FG S PTS\\ 3 24/28 0 95\\ 0 30\\ 0 18\\ 0 12\\ 0 12\\ 0 12\\ 3 2/2 0 9\\ 0 6\\ 0 6\\ \hline \end{array}$	Dugger TEAM OPPONENTS * PUNTING Bailey Palardy TEAM OPPONENTS * PUNT RETURNS Mar. Jones Bryant TEAM OPPONENTS * KICKOFF RETU Mar. Jones Smith Strong Dugger Montgomery TEAM OPPONENTS * FIELD GOALS Folk Vizcaino LG TEAM OPPONENTS	$\begin{array}{c ccccccccccccccccccccccccccccccccccc$
Att./Complet Completion P Had Intercep PUNTS/AVERAGE NET PUNTING AV PENALTIES/YARD FUMBLES/BALL L TOUCHDOWNS Rushing Passing Returns * SCORE BY PER TEAM OPPONENTS * SCORING Folk Stevenson D. Harris Meyers Agholor Henry Thornton Vizcaino LG Dugger Ja. Jones Jo. Jones	ions ct. ted G. S OST TD-Ru- 0 0 5 4 3 3 3 0 2 0 2 0 2 0 2 1 0 0 1 0 1 0 1 0 1 0	2586 32/232 69.9 10 47/42.5 47/36.3 66/528 14/7 24 9 11 4 Q1 Q2 Q 33 63 49 Pa-Rt K-PA 0 0 23/23 1 0 0 0 3/3 0 1 0 1	$\begin{array}{c} 2426\\ 361/211\\ 58.4\\ 12\\ 49/44.6\\ 49/36.9\\ 43/361\\ 16/6\\ 21\\ 4\\ 15\\ 2\\ \hline \\ 3 \ 24 \ \mathbf{0T} \ \mathbf{PTS}\\ 3 \ 50 \ 0 \ 239\\ 54 \ 3 \ 202\\ \mathbf{F} \ \mathbf{FG} \ \mathbf{S} \ \mathbf{PTS}\\ 3 \ 24/28 \ 0 \ 95\\ 0 \ 30\\ 0 \ 18\\ 0 \ 18\\ 0 \ 12\\ 0 \ 12\\ 3 \ 2/ \ 2 \ 0 \ 9\\ 0 \ 6\\ 0 \ 6\\ 0 \ 6\\ \end{array}$	Dugger TEAM OPPONENTS * PUNTING Bailey Palardy TEAM OPPONENTS * PUNT RETURNS Mar. Jones Bryant TEAM OPPONENTS * KICKOFF RETU Mar. Jones Smith Strong Dugger Montgomery TEAM OPPONENTS * FIELD GOALS Folk Vizcaino LG TEAM OPPONENTS Folk: () (28G,55	1 0 0.0 0 12 209 17.4 55 10 104 10.4 42 No. Yds Avg Net TB In 37 1557 42.1 35.3 5 12 10 440 44.0 40.0 1 2 47 1997 42.5 36.3 6 14 49 2186 44.6 36.9 2 16 Ref FC Yds Avg Loor 19 5 294 15.5 8 19 11 172 9.1 4 27 6 340 12.6 8 19 11 172 9.1 4 20 38 25.7 46 2 38 24.0 26 1 37 37.0 37 1 28 28.0 28 21 530 25.2 40
Att./Complet Completion P Had Intercep PUNTS/AVERAGE NET PUNTING AV PENALTIES/YARD FUMBLES/BALL L TOUCHDOWNS Rushing Passing Returns * SCORE BY PER TEAM OPPONENTS * SCORE BY PER TEAM OPPONENTS * SCORING Folk Stevenson D. Harris Meyers Agholor Henry Thornton Vizcaino LG Dugger Ja. Jones Mar. Jones	ions ct. ted G. S OST IDDS TD-Ru- 0 0 5 4 3 3 0 2 0 2 0 2 1 0 0 2 1 0 0 1 0 1 0 1 0 1 0 1 0	2586 32/232 69.9 10 47/42.5 47/36.3 66/528 14/7 24 9 11 4 Q1 Q2 Q 25 86 78 33 63 43 9 9 11 4 0 0 23/23 1 0 0 0 23/23 1 0 0 0 3/3 0 1 0 1 0 1 0 1	$\begin{array}{c} 2426\\ 361/211\\ 58.4\\ 12\\ 49/44.6\\ 49/36.9\\ 43/361\\ 16/6\\ 21\\ 4\\ 15\\ 2\\ \hline \\ 3 \\ 24\\ 0 \\ 7\\ 7\\ 7\\ 7\\ 7\\ 7\\ 7\\ 7\\ 7\\ 7\\ 7\\ 7\\ 7$	Dugger TEAM OPPONENTS * PUNTING Bailey Palardy TEAM OPPONENTS * PUNT RETURNS Mar. Jones Bryant TEAM OPPONENTS * KICKOFF RETU Mar. Jones Smith Strong Dugger Montgomery TEAM OPPONENTS * FIELD GOALS Folk Vizcaino LG TEAM OPPONENTS Folk: () (28G,55 29G) (19G,45N) ()	1 0 0.0 0 12 209 17.4 55 10 10.4 10.4 42 No. Yds Avg Net TB In 37 1557 42.1 35.3 5 12 10 440 44.0 40.0 1 2 47 1997 42.5 36.3 6 14 49 2186 44.6 36.9 2 16 Ret FC Yds Avg Lon 19 5 294 15.5 8 8 1 46 5.8 1 27 6 340 12.6 8 19 11 172 9.1 4 RNS No. Yds Avg Long 15 386 25.7 46 2 31 15.5 16 2 48 24.0 26 13 37 37.0 37 1
Att./Complet Completion P Had Intercep PUNTS/AVERAGE NET PUNTING AV PENALTIES/YARD FUMBLES/BALL L TOUCHDOWNS Rushing Passing Returns * SCORE BY PER TEAM OPPONENTS * SCORING Folk Stevenson D. Harris Meyers Agholor Henry Thornton Vizcaino LG Dugger Ja. Jones Jo. Jones Mar. Jones Mac Jones	ions ct. ted G. S OST TD-Ru- 0 0 5 4 3 3 0 2 0 2 0 2 0 2 0 2 0 2 0 2 0 1 0 0 0 1 0 1 0 1 0 1 0 1 0 1 0	$\begin{array}{c} 2586\\ 332/232\\ 69.9\\ 10\\ 47/42.5\\ 47/36.3\\ 66/528\\ 14/7\\ 24\\ 9\\ 11\\ 4\\ \hline \\ 25 86 7\\ 33 63 49\\ \hline \\ 25 86 7\\ 33 63 49\\ \hline \\ 78-Rt K-PA'\\ 0 0 23/23\\ 1 0\\ 0 0 3\\ 2 0\\ 2 0\\ 1 0\\ 0 0 3/3\\ 0\\ 1 0\\ 0 1\\ 0 1\\ 0 1\\ 0 1\\ 0 0\\ \end{array}$	$\begin{array}{c} 2426\\ 361/211\\ 58.4\\ 12\\ 49/44.6\\ 49/36.9\\ 43/361\\ 16/6\\ 21\\ 4\\ 15\\ 2\\ \hline \\ 3 50 0 239\\ 54 3 202\\ \hline \mathbf{FG \ S \ PTS}\\ 3 24/28 0 95\\ 3 24/28 0 95\\ 3 24/28 0 95\\ 0 30\\ 0 18\\ 0 12\\ 0 12\\ 3 2/2 0 9\\ 0 6\\ 0 6\\ 0 6\\ 0 6\\ 0 6\\ 0 6\\ 0 6\\$	Dugger TEAM OPPONENTS * PUNTING Bailey Palardy TEAM OPPONENTS * PUNT RETURNS Mar. Jones Bryant TEAM OPPONENTS * KICKOFF RETU Mar. Jones Smith Strong Dugger Montgomery TEAM OPPONENTS * FIELD GOALS Folk Vizcaino LG TEAM OPPONENTS Folk: () (28G,55) 29G) (19G,45N) (1 43G,28G) (24G,44)	$\begin{array}{c ccccccccccccccccccccccccccccccccccc$
Att./Complet Completion P Had Intercep PUNTS/AVERAGE NET PUNTING AV PENALTIES/YARD FUMBLES/BALL L TOUCHDOWNS Rushing Passing Returns * SCORE BY PER TEAM OPPONENTS * SCORE BY PER TEAM OPPONENTS * SCORING Folk Stevenson D. Harris Meyers Agholor Henry Thornton Vizcaino LG Dugger Ja. Jones Mar. Jones	ions ct. ted G. S OST IDDS TD-Ru- 0 0 5 4 3 3 0 2 0 2 0 2 1 0 0 2 1 0 0 1 0 1 0 1 0 1 0 1 0	2586 32/232 69.9 10 47/42.5 47/36.3 66/528 14/7 24 9 11 4 Q1 Q2 Q 25 86 78 33 63 43 9 9 11 4 0 0 23/23 1 0 0 0 23/23 1 0 0 0 3/3 0 1 0 1 0 1 0 1	$\begin{array}{c} 2426\\ 361/211\\ 58.4\\ 12\\ 49/44.6\\ 49/36.9\\ 43/361\\ 16/6\\ 21\\ 4\\ 15\\ 2\\ \hline \\ 3 \\ 24\\ 0 \\ 7\\ 7\\ 7\\ 7\\ 7\\ 7\\ 7\\ 7\\ 7\\ 7\\ 7\\ 7\\ 7$	Dugger TEAM OPPONENTS * PUNTING Bailey Palardy TEAM OPPONENTS * PUNT RETURNS Mar. Jones Bryant TEAM OPPONENTS * KICKOFF RETU Mar. Jones Smith Strong Dugger Montgomery TEAM OPPONENTS * FIELD GOALS Folk Vizcaino LG TEAM OPPONENTS Folk: ()(28G,55) 29G)(19G,45N)((43G,28G)(24G,44)	$\begin{array}{c ccccccccccccccccccccccccccccccccccc$
Att./Complet Completion P Had Intercep PUNTS/AVERAGE NET PUNTING AV PENALTIES/YARD FUMBLES/BALL L TOUCHDOWNS Rushing Passing Returns * SCORE BY PER TEAM OPPONENTS * SCORING Folk Stevenson D. Harris Meyers Agholor Henry Thornton Vizcaino LG Dugger Ja. Jones Mar. Jones Mac Jones Montgomery	ions ct. ted G. S OST TD-Ru- 0 0 5 4 3 3 0 2 0 2 0 2 0 2 0 2 0 2 0 2 0 2 0 1	$\begin{array}{c} 2586\\ 322/232\\ 69.9\\ 10\\ 47/42.5\\ 47/36.3\\ 66/528\\ 14/7\\ 24\\ 9\\ 11\\ 4\\ \hline \\ 25\\ 86\\ 72\\ 6\\ 72\\ 7\\ 7\\ 7\\ 7\\ 7\\ 7\\ 7\\ 7\\ 7\\ 7\\ 7\\ 7\\ 7\\$	$\begin{array}{c} 2426\\ 361/211\\ 58.4\\ 12\\ 49/44.6\\ 49/36.9\\ 43/361\\ 16/6\\ 21\\ 4\\ 15\\ 2\\ \hline \\ 3 50 0 239\\ 54 3 202\\ \hline FG $ 975\\ 3 24/28 0 95\\ 0 30\\ 0 18\\ 0 18\\ 0 12\\ 0 12\\ 0 12\\ 3 2/2 0 9\\ 0 6\\ 0 6\\ 0 6\\ 0 6\\ 0 6\\ 0 6\\ 0 6\\$	Dugger TEAM OPPONENTS * PUNTING Bailey Palardy TEAM OPPONENTS * PUNT RETURNS Mar. Jones Bryant TEAM OPPONENTS * KICKOFF RETU Mar. Jones Smith Strong Dugger Montgomery TEAM OPPONENTS * FIELD GOALS Folk Vizcaino LG TEAM OPPONENTS Folk: () (28G,52 29G) (19G,45N) (1 43G,28G) (24G,47	$\begin{array}{c ccccccccccccccccccccccccccccccccccc$
Att./Complet Completion P Had Intercep PUNTS/AVERAGE NET PUNTING AV PENALTIES/YARD FUMBLES/BALL L TOUCHDOWNS Rushing Passing Returns * SCORE BY PER TEAM OPPONENTS * SCORING Folk Stevenson D. Harris Meyers Agholor Henry Thornton Vizcaino LG Dugger Ja. Jones Jo. Jones Mac Jones Mac Jones Montgomery Parker	ions ct. ted G. S OST TD-Ru- 0 0 5 4 3 3 0 0 2 0 2 0 2 0 2 0 2 1 0 0 2 0 2 1 0 0 1 0 1 0 1 0 1 0 1 0 1 0 1 0 1 0 1	$\begin{array}{c} 2586\\ 322/232\\ 69.9\\ 10\\ 47/42.5\\ 47/36.3\\ 66/528\\ 14/7\\ 24\\ 9\\ 111\\ 4\\ \hline \\ 21 22 0\\ 22 6\\ 33 63 43\\ \mathbf{7a-Rt} \mathbf{K-PA'}\\ 0 0 23/23\\ 1 0\\ 0 0 3 \\ 2 0\\ 2 0\\ 2 0\\ 2 0\\ 1 0\\ 0 1\\ 0 1\\ 0 1\\ 0 1\\ 0 1\\ 0 1\\ 0 1\\ 0 1\\ 0 1\\ 0 1\\ 0 1\\ 0 1\\ 0 1\\ 0 1\\ 0 1\\ 0 1\\ 0 1\\ 0 0 \\ 1 0 \\ 1 0 \\ 1 0 \\ 1 0 \\ 1 0 \\ 0 1 \\ 0 \\ 1 0 \\ 0 \\ 1 0 \\ 0 \\ 1 0 \\ 0 \\ 0 \\ 1 0 \\ $	$\begin{array}{c} 2426\\ 361/211\\ 58.4\\ 12\\ 49/44.6\\ 49/36.9\\ 43/361\\ 16/6\\ 21\\ 4\\ 15\\ 2\\ \hline \end{array}$	Dugger TEAM OPPONENTS * PUNTING Bailey Palardy TEAM OPPONENTS * PUNT RETURNS Mar. Jones Bryant TEAM OPPONENTS * KICKOFF RETU Mar. Jones Smith Strong Dugger Montgomery TEAM OPPONENTS * FIELD GOALS Folk Vizcaino LG TEAM OPPONENTS Folk: () (28G, 52 29G) (19G, 45N) (1 43G, 28G) (24G, 4- Vizcaino, N.E (36G, 46G)	$\begin{array}{c ccccccccccccccccccccccccccccccccccc$
Att./Complet Completion P Had Intercep PUNTS/AVERAGE NET PUNTING AV PENALTIES/YARD FUMBLES/BALL L TOUCHDOWNS Rushing Passing Returns * SCORE BY PER TEAM OPPONENTS * SCORING Folk Stevenson D. Harris Meyers Agholor Henry Thornton Vizcaino LG Dugger Ja. Jones Mar. Jones Mar. Jones Mar. Jones Montgomery Parker TEAM	ions ct. ted G. S OST IODS TD-Ru- 0 0 5 4 3 0 2 0 2 0 2 1 0 0 2 1 0 0 1 0 1 0 1 0 1 0 1 0 1 0 1 0 1 0 24 9	2586 32/232 69.9 10 47/42.5 47/36.3 66/528 14/7 24 9 11 4 Q1 Q2 Q2 25 86 78 33 63 43 Pa-Rt K-PA 0 0 23/22 1 0 0 0 23/22 1 0 0 0 3/3 0 1 0 1 0 1 0 1 0 1 0 1 0 1 0 1	$\begin{array}{c} 2426\\ 361/211\\ 58.4\\ 12\\ 49/44.6\\ 49/36.9\\ 43/361\\ 16/6\\ 21\\ 4\\ 15\\ 2\\ \end{array}$ $\begin{array}{c} 3\\ 24\\ 0\\ 7\\ 7\\ 7\\ 7\\ 7\\ 7\\ 7\\ 7\\ 7\\ 7\\ 7\\ 7\\ 7\\$	Dugger TEAM OPPONENTS * PUNTING Bailey Palardy TEAM OPPONENTS * PUNT RETURNS Mar. Jones Bryant TEAM OPPONENTS * KICKOFF RETU Mar. Jones Smith Strong Dugger Montgomery TEAM OPPONENTS * FIELD GOALS Folk Vizcaino LG TEAM OPPONENTS Folk: () (28G, 52 29G) (19G, 45N) (1 43G, 28G) (24G, 4 Vizcaino, N.E.	$\begin{array}{c ccccccccccccccccccccccccccccccccccc$
Att./Complet Completion P Had Intercep PUNTS/AVERAGE NET PUNTING AV PENALTIES/YARD FUMBLES/BALL L TOUCHDOWNS Rushing Passing Returns * SCORE BY PER TEAM OPPONENTS * SCORING Folk Stevenson D. Harris Meyers Agholor Henry Thornton Vizcaino LG Dugger Ja. Jones Mar. Jones Mac Jones Montgomery Parker TEAM OPPONENTS	ions ct. ted G. S OST IODS	2586 32/232 69.9 10 47/42.5 47/36.3 66/528 14/7 24 9 11 4 Q1 Q2 Q 25 86 7 33 63 43 33 63 43 33 63 43 9a-Rt K-PA 0 0 23/23 1 0 0 0 3/3 0 1 0 1 0 1 0 1 0 1 0 1 0 1 0 1	$\begin{array}{c} 2426\\ 361/211\\ 58.4\\ 12\\ 49/44.6\\ 49/36.9\\ 43/361\\ 16/6\\ 21\\ 4\\ 15\\ 2\\ \hline \end{array}$	Dugger TEAM OPPONENTS * PUNTING Bailey Palardy TEAM OPPONENTS * PUNT RETURNS Mar. Jones Bryant TEAM OPPONENTS * KICKOFF RETU Mar. Jones Smith Strong Dugger Montgomery TEAM OPPONENTS * FIELD GOALS Folk Vizcaino LG TEAM OPPONENTS Folk: () (28G, 52 29G) (19G, 45N) (1 43G, 28G) (24G, 4 Vizcaino, N.E.	1 0 0.0 0 12 209 17.4 55 10 10.4 10.4 42 No. Yds Avg Net TB In 37 1557 42.1 35.3 5 12 10 440 44.0 40.0 1 2 47 1997 42.5 36.3 6 14 49 2186 44.6 36.9 2 16 Ret FC Yds Avg Loo 19 5 294 15.5 8 19 11 172 9.1 4 27 6 340 12.6 8 19 11 172 9.1 4 27 6 340 12.6 8 19 11 172 9.1 4 2 38 24.0 26 19 14 75 16 2 2 18 26.3
Att./Complet Completion P Had Intercep PUNTS/AVERAGE NET PUNTING AV PENALTIES/YARD FUMBLES/BALL L TOUCHDOWNS Rushing Passing Returns * SCORE BY PER TEAM OPPONENTS * SCORING Folk Stevenson D. Harris Meyers Agholor Henry Thornton Vizcaino LG Dugger Ja. Jones Mar. Jones Mar. Jones Mar. Jones Montgomery Parker TEAM	ions ct. ted G. S OST IODS	2586 32/232 69.9 10 47/42.5 47/36.3 66/528 14/7 24 9 11 4 Q1 Q2 Q 25 86 7 33 63 43 33 63 43 33 63 43 9a-Rt K-PA 0 0 23/23 1 0 0 0 3/3 0 1 0 1 0 1 0 1 0 1 0 1 0 1 0 1	$\begin{array}{c} 2426\\ 361/211\\ 58.4\\ 12\\ 49/44.6\\ 49/36.9\\ 43/361\\ 16/6\\ 21\\ 4\\ 15\\ 2\\ \end{array}$ $\begin{array}{c} 3\\ 24\\ 0\\ 7\\ 7\\ 7\\ 7\\ 7\\ 7\\ 7\\ 7\\ 7\\ 7\\ 7\\ 7\\ 7\\$	Dugger TEAM OPPONENTS * PUNTING Bailey Palardy TEAM OPPONENTS * PUNT RETURNS Mar. Jones Bryant TEAM OPPONENTS * KICKOFF RETU Mar. Jones Smith Strong Dugger Montgomery TEAM OPPONENTS * FIELD GOALS Folk Vizcaino LG TEAM OPPONENTS Folk: () (28G,52 29G) (19G,45N) (1 43G,28G) (24G,4- Vizcaino, N.E (36G,46G)	1 0 0.0 0 12 209 17.4 55 10 104 10.4 42 No. Yds Avg Net TB 37 1557 42.1 35.3 5 12 10 440 44.0 40.0 1 2 47 1997 42.5 36.3 6 14 49 2186 44.6 36.9 2 16 Ret FC Yds Avg Long 19 5 294 15.5 8 19 11 172 9.1 4 RNS No. Yds Avg Long 15 15 386 25.7 46 2 31 15.5 16 2 48 24.0 26 1 37 37.0 37 1 28 28.0 28 21 530 25.2
Att./Complet Completion P Had Intercep PUNTS/AVERAGE NET PUNTING AV PENALTIES/YARD FUMBLES/BALL L TOUCHDOWNS Rushing Passing Returns * SCORE BY PER TEAM OPPONENTS * SCORING Folk Stevenson D. Harris Meyers Agholor Henry Thornton Vizcaino LG Dugger Ja. Jones Mar. Jo	ions ct. ted G. S OST IODS	$\begin{array}{c} 2586\\ 332/232\\ 69.9\\ 10\\ 47/42.5\\ 47/36.3\\ 66/528\\ 14/7\\ 24\\ 9\\ 11\\ 4\\ \hline \\ 25\\ 86\\ 78\\ 33\\ 63\\ 49\\ \hline \\ 78\\ 78\\ 78\\ 78\\ 78\\ 78\\ 78\\ 78\\ 78\\ 7$	$\begin{array}{c} 2426\\ 361/211\\ 58.4\\ 12\\ 49/44.6\\ 49/36.9\\ 43/361\\ 16/6\\ 21\\ 4\\ 15\\ 2\\ \hline \end{array}$	Dugger TEAM OPPONENTS * PUNTING Bailey Palardy TEAM OPPONENTS * PUNT RETURNS Mar. Jones Bryant TEAM OPPONENTS * KICKOFF RETU Mar. Jones Smith Strong Dugger Montgomery TEAM OPPONENTS * FIELD GOALS Folk Vizcaino LG TEAM OPPONENTS Folk: () (28G,52 29G) (19G,45N) ((43G,28G) (24G,45))	$\begin{array}{c ccccccccccccccccccccccccccccccccccc$
Att./Complet Completion P Had Intercep PUNTS/AVERAGE NET PUNTING AV PENALTIES/YARD FUMBLES/BALL L TOUCHDOWNS Rushing Passing Returns * SCORE BY PER TEAM OPPONENTS * SCORING Folk Stevenson D. Harris Meyers Agholor Henry Thornton Vizcaino LG Dugger Ja. Jones Mar. Jones Mar. Jones Mar. Jones Mac Jo	ions ct. ted G. S OST IODS	2586 32/232 69.9 10 47/42.5 47/36.3 66/528 14/7 24 9 11 4 Q1 Q2 Q2 25 86 72 33 63 49 Pa-Rt K-PA1 0 0 23/23 1 0 0 0 3/3 0 1 0 1 0 1 0 1 0 1 0 1 0 1 0 1	2426 361/211 58.4 12 49/44.6 49/36.9 43/361 16/6 21 4 15 2 3 Q4 OT PTS 3 00 239 3 54 3 202 T FG S PTS 3 24/28 0 95 0 30 0 18 0 12 0 12 0 12 3 2/ 2 0 9 0 6 0 6 0 6 0 6 0 6 0 6 0 6 0 6	Dugger TEAM OPPONENTS * PUNTING Bailey Palardy TEAM OPPONENTS * PUNT RETURNS Mar. Jones Bryant TEAM OPPONENTS * KICKOFF RETU Mar. Jones Smith Strong Dugger Montgomery TEAM OPPONENTS * FIELD GOALS Folk Vizcaino LG TEAM OPPONENTS Folk: () (28G,55) 29G) (19G,45N) (1 43G,28G) (24G,4 Vizcaino, N.E. (36G,46G) Vizcaino, N.E. MM: () (28G,52N) (19G,45N) (1 Yds/Att TD TD	1 0 0.0 0 12 209 17.4 55 10 104 10.4 42 No. Yds Avg Net TB In 37 1557 42.1 35.3 5 12 10 440 44.0 40.0 1 2 47 1997 42.5 36.3 6 14 49 2186 44.6 36.9 2 16 Ret FC Yds Avg Lor 19 5 294 15.5 8 8 1 46 5.8 1 27 6 340 12.6 8 19 11 172 9.1 42 RNS No. Yds Avg Long 15 386 25.7 46 2 31 15.5 16 2 48 24.0 26 14 37 37.0 37 1 28
Att./Complet Completion P Had Intercep PUNTS/AVERAGE NET PUNTING AV PENALTIES/YARD FUMBLES/BALL L TOUCHDOWNS Rushing Passing Returns * SCORE BY PER TEAM OPPONENTS * SCORING Folk Stevenson D. Harris Meyers Agholor Henry Thornton Vizcaino LG Dugger Ja. Jones Mar. Jo	ions ct. ted G. S OST IODS	2586 32/232 69.9 10 47/42.5 47/36.3 66/528 14/7 24 9 11 4 Q1 Q2 Q2 25 86 72 33 63 49 Pa-Rt K-PA1 0 0 23/23 1 0 0 0 3/3 0 1 0 1 0 1 0 1 0 1 0 1 0 1 0 1	$\begin{array}{c} 2426\\ 361/211\\ 58.4\\ 12\\ 49/44.6\\ 49/36.9\\ 43/361\\ 16/6\\ 21\\ 4\\ 15\\ 2\\ \hline \end{array}$ $\begin{array}{c} 3 & 24 & OT & PTS\\ 3 & 50 & 0 & 239\\ 9 & 54 & 3 & 202\\ \hline T & FG & S & PTS\\ 3 & 24/28 & 0 & 95\\ 0 & 30\\ 0 & 18\\ 0 & 12\\ 0 & 12\\ 0 & 12\\ 3 & 2/2 & 0 & 9\\ 0 & 12\\ 3 & 2/2 & 0 & 9\\ 0 & 12\\ 3 & 2/2 & 0 & 9\\ 0 & 6\\ 0 & 0$	Dugger TEAM OPPONENTS * PUNTING Bailey Palardy TEAM OPPONENTS * PUNT RETURNS Mar. Jones Bryant TEAM OPPONENTS * KICKOFF RETU Mar. Jones Smith Strong Dugger Montgomery TEAM OPPONENTS * FIELD GOALS Folk Vizcaino LG TEAM OPPONENTS Folk: () (28G, 52 Yizcaino, N.E. (36G, 45N) () 43G, 28G) (24G, 45N) () 43G, 28G) (24G, 52) Vizcaino, N.E. (36G, 45N) () Yds/Att TD TD 2 7.56 6 2.	$\begin{array}{c ccccccccccccccccccccccccccccccccccc$
Att./Complet Completion P Had Intercep PUNTS/AVERAGE NET PUNTING AV PENALTIES/YARD FUMBLES/BALL L TOUCHDOWNS Rushing Passing Returns * SCORE BY PER TEAM OPPONENTS * SCORING Folk Stevenson D. Harris Meyers Agholor Henry Thornton Vizcaino LG Dugger Ja. Jones Mar. Jones Mar. Jones Mar. Jones Mac Jo	ions ct. ted G. S OST IODS	2586 32/232 69.9 10 47/42.5 47/36.3 66/528 14/7 24 9 11 4 Q1 Q2 Q2 25 86 72 33 63 49 Pa-Rt K-PA1 0 0 23/23 1 0 0 0 3/3 0 1 0 1 0 1 0 1 0 1 0 1 0 1 0 1	2426 361/211 58.4 12 49/44.6 49/36.9 43/361 16/6 21 4 15 2 3 Q4 OT PTS 3 00 239 3 54 3 202 T FG S PTS 3 24/28 0 95 0 30 0 18 0 12 0 12 0 12 3 2/ 2 0 9 0 6 0 6 0 6 0 6 0 6 0 6 0 6 0 6	Dugger TEAM OPPONENTS * PUNTING Bailey Palardy TEAM OPPONENTS * PUNT RETURNS Mar. Jones Bryant TEAM OPPONENTS * KICKOFF RETU Mar. Jones Smith Strong Dugger Montgomery TEAM OPPONENTS * FIELD GOALS Folk Vizcaino LG TEAM OPPONENTS Folk: () (28G, 52 Yizcaino, N.E. () (28G, 52) () (26G, 45N) () 43G, 28G) (24G, 45) Vizcaino, N.E. TM: () (28G, 52N) () (26G, 55N) () 43G, 245N) ()	$\begin{array}{c ccccccccccccccccccccccccccccccccccc$
Att./Complet Completion P Had Intercep PUNTS/AVERAGE NET PUNTING AV PENALTIES/YARD FUMBLES/BALL L TOUCHDOWNS Rushing Passing Returns * SCORE BY PER TEAM OPPONENTS * SCORING Folk Stevenson D. Harris Meyers Agholor Henry Thornton Vizcaino LG Dugger Ja. Jones Mar. Jones Mar. Jones Mar. Jones Mar. Jones Mar. Jones Mar. Jones Mac Jones Zappe	ions ct. ted G. S OST IODS	2586 32/232 69.9 10 47/42.5 47/36.3 66/528 14/7 24 9 11 4 Q1 Q2 Q2 25 86 78 33 63 43 Pa-Rt K-PA 0 0 23/23 1 0 0 0 23/23 1 0 0 0 23/23 1 0 0 0 3/3 0 1 0 1 0 1 0 1 0 1 0 1 0 1 0 1	$\begin{array}{c} 2426\\ 361/211\\ 58.4\\ 12\\ 49/4.6\\ 49/36.9\\ 43/361\\ 16/6\\ 21\\ 415\\ 2\\ 3\\ 54\\ 350\\ 0\\ 54\\ 3\\ 20\\ 54\\ 3\\ 20\\ 54\\ 3\\ 20\\ 54\\ 3\\ 20\\ 20\\ 3\\ 24/28\\ 0\\ 12\\ 0\\ 0\\ 12\\ 0\\ 12\\ 0\\ 0\\ 12\\ 0\\ 0\\ 0\\ 0\\ 0\\ 0\\ 0\\ 0\\ 0\\ 0\\ 0\\ 0\\ 0\\$	Dugger TEAM OPPONENTS * PUNTING Bailey Palardy TEAM OPPONENTS * PUNT RETURNS Mar. Jones Bryant TEAM OPPONENTS * KICKOFF RETU Mar. Jones Smith Strong Dugger Montgomery TEAM OPPONENTS * FIELD GOALS Folk Vizcaino LG TEAM OPPONENTS Folk: () (28G,52 29G) (19G,45N) () 43G,28G) (24G,4 Vizcaino, N.E. TM: () (28G,52N 29G) (19G,45N) () 43G,28G) (24G,4 Vizcaino, N.E. TM: () (28G,52N 29G) (19G,45N) () 43G,24TTD TD 2 7.56 6 2.	1 0 0.0 0 12 209 17.4 55 10 104 10.4 42 No. Yds Avg Net TB In 37 1557 42.1 35.3 5 12 10 440 44.0 40.0 1 2 47 1997 42.5 36.3 6 14 49 2186 44.6 36.9 2 16 Ret FC Yds Avg Loor 19 5 294 15.5 8 19 11 172 9.1 4 RNS No. Yds Avg Loor 15 386 25.7 46 2 31 15.5 16 2 48 24.0 26 10 12 8 28.0 26 21 530 25.2 46 21 530 25.2 46 28 638 22.8 97
Att./Complet Completion P Had Intercep PUNTS/AVERAGE NET PUNTING AV PENALTIES/YARD FUMBLES/BALL L TOUCHDOWNS Rushing Passing Returns * SCORE BY PER TEAM OPPONENTS * SCORING Folk Stevenson D. Harris Meyers Agholor Henry Thornton Vizcaino LG Dugger Ja. Jones Jo. Jones Mac Jones Mac Jones Mac Jones Montgomery Parker TEAM	ions ct. ted G. S OST IODS	$\begin{array}{c} 2586\\ 332/232\\ 69.9\\ 10\\ 47/42.5\\ 47/36.3\\ 66/528\\ 14/7\\ 24\\ 9\\ 11\\ 4\\ \hline \\ 25 86 7\\ 33 63 49\\ \hline \\ 25 86 7\\ 33 63 49\\ \hline \\ 78 - 86 7\\ 33 63 49\\ \hline \\ 79 - 86 7\\ 33 63 49\\ \hline \\ 79 - 86 7\\ 33 63 49\\ \hline \\ 79 - 86 7\\ \hline \\ 33 63 49\\ \hline \\ 79 - 10\\ \hline \\ 10\\ 0 0 3 7\\ \hline \\ 10\\ 0 1\\ 0 1\\ 0 1\\ 0 1\\ 0 1\\ 0 1\\ $	$\begin{array}{c} 2426\\ 361/211\\ 58.4\\ 12\\ 49/44.6\\ 49/36.9\\ 43/361\\ 16/6\\ 21\\ 4\\ 15\\ 2\\ \hline \end{array}$ $\begin{array}{c} 3 & 20 & 0 & 239\\ 54 & 3 & 202\\ \hline \mathbf{r} & \mathbf{FG} & \mathbf{S} & \mathbf{PTS}\\ 3 & 50 & 0 & 239\\ 54 & 3 & 202\\ \hline \mathbf{r} & \mathbf{FG} & \mathbf{S} & \mathbf{PTS}\\ 3 & 24/28 & 0 & 95\\ 0 & 30\\ 0 & 18\\ 0 & 12\\ 0 & 12\\ 0 & 12\\ 3 & 2/2 & 0 & 9\\ 0 & 6\\ 0 $	Dugger TEAM OPPONENTS * PUNTING Bailey Palardy TEAM OPPONENTS * PUNT RETURNS Mar. Jones Bryant TEAM OPPONENTS * KICKOFF RETU Mar. Jones Smith Strong Dugger Montgomery TEAM OPPONENTS * FIELD GOALS Folk Vizcaino LG TEAM OPPONENTS Folk: () (28G,52 29G) (19G,45N) (1 43G,28G) (24G,4 Vizcaino, N.E. (36G,46G) Vizcaino, N.E. TM: () (28G,52N 29G) (19G,45N) (1 Yds/Att TD TD 27,56 6 2. 7 8.49 5 5. 8 6.17 0 0.1	$\begin{array}{c ccccccccccccccccccccccccccccccccccc$



2022 DEFENSIVE STATISTICS

PLAYER	Т	ACKLE	S		SACKS		IN	TERCE	PTIO	NS		FUM	BLES			SP	. TEAI	MS	
Name	Π	UT	Α	S	Yds	QH	Int	Yds	TD	PD	FF	FR	Yds	TD	TT	UT	Α	FF	FR
Ja'Whaun Bentley	70	32	38	2.0	17.0	5	1	7	0	1	0	0	0	0	2	1	1	0	0
Devin McCourty	53	41	12	0.0	0.0	0	2	36	0	5	0	0	0	0	0	0	0	0	0
Adrian Phillips	49	29	20	0.0	0.0	1	0	0	0	3	0	0	0	0	1	0	1	0	0
Matthew Judon	43	24	19	13.0	84.0	23	0	0	0	3	1	0	0	0	0	0	0	0	0
Deatrich Wise Jr.	42	25	17	6.5	33.5	8	0	0	0	3	2	0	0	0	0	0	0	0	0
Kyle Dugger	39	26	13	1.0	8.0	1	1	0	0	3	0	1	59	1	4	3	1	0	0
Myles Bryant	38	23	15	0.0	0.0	0	1	11	0	5	0	0	0	0	1	1	0	0	0
Jahlani Tavai	37	17	20	1.5	12.5	4	0	0	0	0	0	0	0	0	1	1	0	0	0
Davon Godchaux	36	14	22	1.0	4.0	1	0	0	0	0	0	0	0	0	0	0	0	0	0
Jonathan Jones	33	27	6	0.0	0.0	0	3	87	1	7	2	0	0	0	0	0	0	0	0
Jabrill Peppers	32	17	15	0.0	0.0	0	0	0	0	0	0	1	12	0	6	4	2	0	0
Jalen Mills	31	26	5	0.0	0.0	1	2	28	0	5	0	0	0	0	0	0	0	0	0
Lawrence Guy Sr.	29	11	18	1.0	12.0	2	0	0	0	0	0	0	0	0	0	0	0	0	0
Jack Jones	26	21	5	0.0	0.0	0	2	40	1	5	1	1	0	0	0	0	0	0	0
Mack Wilson Sr.	23	9	14	1.5	10.0	2	0	0	0	1	1	0	0	0	5	3	2	0	0
Raekwon McMillan	22	16	6	1.0	9.0	1	0	0	0	0	0	0	0	0	2	2	0	0	0
Anfernee Jennings	19	11	8	1.5	16.0	4	0	0	0	2	1	0	0	0	0	0	0	0	0
Christian Barmore	15	9	6	1.0	7.0	3	0	0	0	0	0	0	0	0	0	0	0	0	0
Josh Uche	12	11	1	5.0	27.0	4	0	0	0	0	0	0	0	0	0	0	0	0	0
Daniel Ekuale	6	4	2	0.0	0.0	1	0	0	0	1	0	0	0	0	0	0	0	0	0
Carl Davis Jr.	6	2	4	0.0	0.0	0	0	0	0	0	0	1	17	0	0	0	0	0	0
Marcus Jones	4	3	1	0.0	0.0	0	0	0	0	2	0	0	0	0	1	1	0	0	0
Sam Roberts	2	1	1	0.0	0.0	0	0	0	0	0	0	0	0	0	0	0	0	0	0
Shaun Wade	1	1	0	0.0	0.0	0	0	0	0	0	0	0	0	0	0	0	0	0	0
DaMarcus Mitchell	0	0	0	0.0	0.0	0	0	0	0	0	0	0	0	0	3	1	2	0	0
Brenden Schooler	0	0	0	0.0	0.0	0	0	0	0	0	0	0	0	0	11	9	2	0	2
Jake Bailey	0	0	0	0.0	0.0	0	0	0	0	0	0	0	0	0	2	2	0	0	0
Matthew Slater	0	0	0	0.0	0.0	0	0	0	0	0	0	0	0	0	4	1	3	0	0
Pierre Strong Jr.	0	0	0	0.0	0.0	0	0	0	0	0	0	0	0	0	4	4	0	0	0
Team	0	0	0	1.0	2.0	0	0	0	0	0	0	0	0	0	0	0	0	0	0
Joshuah Bledsoe	0	0	0	0.0	0.0	0	0	0	0	0	0	0	0	0	1	0	1	0	0
Cody Davis	0	0	0	0.0	0.0	0	0	0	0	0	0	0	0	0	6	3	3	0	0
	668	400	268	37.0	242.0	61	12	209	2	46	8	4	88	1	54	36	18	0	2

FUMBLES -	LOST	(14-7)	
			Own	
	No.	Lost	Rec	О.В.
Nelson Agholor	2	2	0	0
Kendrick Bourne	2	0	1	0
Myles Bryant	1	0	1	0
Mac Jones	3	1	1	0
Jonnu Smith	1	0	1	0
Cole Strange	0	0	1	0
Rhamondre Stevenson	0	0	1	0
J.J. Taylor	0	0	1	0
Jakobi Meyers	1	1	0	0
Bailey Zappe	4	3	0	0
	14	7	7	0

	KEY
TT-Total Tackles	Int/Yds-Interceptions/Yards Returned
UT-Unassisted Tackles	PD-Passes Defensed
A-Assisted Tackles	FF-Forced Fumbles

BLOCKED KICKS												
	ХР	FG	Ρ									
Jonathan Jones	0	0	1									
Totals	0	0	1									



NEW ENGLAND PATRIOTS 2022 STATS PACK PATRIOTS PARTICIPATION Regular Season

Player Pool <																son	_	gular	Re		•
Apholon, Nelson WR	MIA at RIF	CIN		BUF		ΓĂΝ	IND		CHI		DET		ВLТ			INA	DNP	GS	GP	POS	Player
Bailey_ukanc P 9 0 0 0 sub sub <td><u>+</u>"</td> <td></td> <td></td> <td></td> <td></td> <td>WR</td> <td>sub</td> <td>_</td> <td>sub</td> <td></td> <td>WR</td> <td></td> <td>WR</td> <td></td> <td></td> <td>1</td> <td>0</td> <td>4</td> <td>10</td> <td>WR</td> <td>Agholor, Nelson</td>	<u>+</u> "					WR	sub	_	sub		WR		WR			1	0	4	10	WR	Agholor, Nelson
Barmon Christian DL 6 3 Sub Sub <th< td=""><td></td><td></td><td></td><td></td><td>х</td><td>С</td><td>х</td><td>х</td><td>С</td><td>С</td><td>С</td><td>С</td><td>С</td><td>С</td><td>С</td><td>3</td><td>0</td><td>8</td><td>8</td><td>С</td><td>Andrews, David</td></th<>					х	С	х	х	С	С	С	С	С	С	С	3	0	8	8	С	Andrews, David
Partiely, JarWhain LB 11 11 0 0 16 LB					IR	IR	sub	sub	sub	sub	sub	sub	sub	sub	sub		-	-	-	Р	Bailey, Jake
Bielsone, Loshuah S. 2 0 0 9 x																	-				
Baume, Frandrick WR ID 2 0 1 1 0 0 IT Sub WR ND Sub	+			 											-						
Brown, Trent OL 11 10 0 0 17 18 10	+															-					
Bayer, Myles DB 11 1 0 0 sub sub </td <td>+ +</td> <td></td> <td>-</td> <td></td> <td></td>	+ +																		-		
Cajuste Nothy OL 6 3 1 0 sub Sub /</td <td></td> <td>-</td> <td></td> <td></td> <td></td> <td>-</td> <td></td>																-				-	
Carnon, Marcus OL 5 4 0 0 ps	+ +								540			-									
Collins.ramie LB 1 1 0 0 s s ps <	+								RT							0	0	4	5	OL	
Davis, Cody DB 11 2 0 0 sub sub <td></td> <td></td> <td></td> <td></td> <td>sub</td> <td>0</td> <td>0</td> <td>0</td> <td>11</td> <td>LS</td> <td>Cardona, Joe</td>					sub	sub	sub	sub	sub	sub	sub	sub	sub	sub	sub	0	0	0	11	LS	Cardona, Joe
$ \begin{array}{ c c c c c c c c c c c c c c c c c c c$					ps	ps	ps	ps	LB	ps	ps									LB	Collins, Jamie
Dugger, Kyla DB 9 0 2 S <					sub	sub	sub	sub	DL	DL	sub	sub	sub		_						Davis Jr., Carl
Example Di 9 0						-	_														
Ferentz, James OL 6 3 5 0 sub dmp dmp dmp dmp dmp dmp dmp dmp sub sub </td <td></td> <td>S</td> <td>S</td> <td></td> <td>-</td> <td>-</td> <td>-</td> <td></td> <td></td>														S	S		-	-	-		
Folk, Nick K 11 0 0 sub sub <td></td> <td>daa</td> <td>aub</td> <td>-</td> <td>-</td> <td></td> <td>-</td> <td></td> <td></td>														daa	aub	-	-		-		
Gilbert, Garrett QB 0 0 2 0	+ +				-			-										-	-	-	
Godchaux, Davon DL 11 11 10 0 0 DT	+ $+$											300	300	300	300						
Guy Sr., Lawrence DL 8 8 0 3 DT DT X X X DT	+											DT	DT	DT	DT				-		
Harris, Kevin RB 1 0 0 5 ps																3	0	8	8	DL	Guy Sr., Lawrence
Henry, Hunter TE TI 11 10 0 0 TE					RB	RB	х	RB	sub	х	RB	RB	RB	RB	RB	2	0	8	9	RB	Harris, Damien
Herron, Justin OL O 2 0 drp drp tradeed to the Las Vegas Raiders (9/21) Hines, Chasen OL 0 0 5 2 x x drp					х	х	х	х	х	sub	ps	ps	ps	ps	ps		-			RB	Harris, Kevin
Hines, Chasen OL 0 0 5 2 x x dnp					TE									TE							
Hoyer, Brian QB 1 1 3 0 dnp QB Piaced on TR (10/6) Image of the text of the text of the text of tex of text of text of text of tex of text of tex of t				 		<i>,</i>						r								-	
Humphrey, Lil' Jordan WR 6 2 0 0 sub WR sub sub <th< td=""><td></td><td></td><td></td><td></td><td></td><td>IR</td><td>d on</td><td></td><td><u> </u></td><td></td><td></td><td>- ·</td><td></td><td></td><td></td><td></td><td>-</td><td></td><td>-</td><td>-</td><td></td></th<>						IR	d on		<u> </u>			- ·					-		-	-	
Jennings, Anfernee LB 10 3 0 1 x sub su	+ +			 				. ,	<u>`</u>			-				-					
Jones, Jack DB 11 1 0 0 sub sub <td>+ +</td> <td></td> <td></td> <td></td> <td>IP</td> <td>cub</td> <td></td> <td>1 21</td>	+ +				IP	cub															1 21
Jones, Jonathan DB 10 0 1 LCB	+ +																-	-	-		
Jones, Mac QB 8 8 0 3 QB QB VR X X X QB	+ +														_		-		-		
Jones, Marcus DB 10 0 0 1 sub x sub															-						
Langi, Harvey LB 2 0 0 sub ps sub Released from practice squad (10/3) McCourty, Devin DB 11 11 0 0 S					-		-	-	-				-	-	-	1	0	0	10	DB	Jones, Marcus
McCourty, Devin DB 11 11 0 0 S					LB	LB	LB	LB	sub	sub	LB	LB	LB	LB	LB	0	0	9	11	LB	Judon, Matthew
McDermott, Conor T 0 0 1 0 1 0 1 0 1 0 1 0 1 0 1 0 1 LB vs/st sub sub <td></td> <td></td> <td></td> <td></td> <td></td> <td>.0/3)</td> <td>iad (1</td> <td>e squ</td> <td>oractio</td> <td>rom p</td> <td>ased f</td> <td>Relea</td> <td>sub</td> <td>ps</td> <td></td> <td></td> <td></td> <td></td> <td></td> <td>LB</td> <td>Langi, Harvey</td>						.0/3)	iad (1	e squ	oractio	rom p	ased f	Relea	sub	ps						LB	Langi, Harvey
McMillan, Raekwon LB 10 1 0 1 LB sub x sub					-	S	S	S	S	S	S	S	S	S	S		-				
Meyers, Jakobi WR 9 8 0 2 WR WR X X Sub WR Image: Nichael P Image: Nichael P 0 0 0 0 Sub Sub<																			-		
Inits, Jalen DB 10 10 0 1 RCB RCB <t< td=""><td>+ +</td><td></td><td></td><td> </td><td></td><td></td><td></td><td></td><td></td><td></td><td></td><td></td><td></td><td></td><td></td><td></td><td></td><td></td><td></td><td></td><td></td></t<>	+ +			 																	
Mitchell, DaMarcus DL 10 0 0 1 sub sub <th< td=""><td></td><td></td><td></td><td></td><td></td><td></td><td></td><td></td><td></td><td></td><td></td><td></td><td></td><td></td><td>_</td><td></td><td>-</td><td>-</td><td>-</td><td></td><td></td></th<>															_		-	-	-		
Montgomery II, Ty WR 1 0 0 0 sub Placed on IR Image: Constraint of the state of													-						-		
Murray, Bil OL 0 0 2 0 ps ps <t< td=""><td></td><td></td><td></td><td></td><td>500</td><td>500</td><td>500</td><td>500</td><td>540</td><td>500</td><td>~</td><td></td><td></td><td></td><td></td><td></td><td></td><td></td><td></td><td></td><td></td></t<>					500	500	500	500	540	500	~										
Onwenu, Mike OL 11 11 0 0 RG					dnp	ps	ps	ps	dnp	ps	ps	r				0	2	0	0		
Parker, DeVante WR 10 8 0 1 WR						_										0	0	11	11	OL	Onwenu, Mike
Peppers, Jabrill DB 11 3 0 0 sub sub DB sub					sub	sub	ps	.1/1)	uad (1	ice sq	o pract	ned to	Sig			0	0	0	2	Р	Palardy, Michael
Phillips, Adrian DB 11 7 0 0 DB State State </td <td></td> <td></td> <td></td> <td></td> <td></td> <td></td> <td>х</td> <td></td> <td>WR</td> <td>sub</td> <td>WR</td> <td></td> <td></td> <td>WR</td> <td>-</td> <td></td> <td>-</td> <td></td> <td></td> <td></td> <td></td>							х		WR	sub	WR			WR	-		-				
Roberts, Sam DL 4 0 0 7 x x x sub sub sub sub x	+ $+$							-									-	-			
Russey, Kody OL 0 4 0 ps	+ $+$																				
Schooler, Brenden DB 11 0 0 0 sub s	+ $+$														_		-	-			
Slater, Matthew WR 11 0 0 0 sub	+ +					· ·		· ·								-			-		
Smith, Jonnu TE 10 5 0 1 TE sub sub TE Sub Sub </td <td>+ $+$</td> <td></td> <td></td> <td></td> <td></td> <td></td> <td></td> <td></td> <td></td> <td></td> <td>-</td> <td></td> <td></td> <td></td> <td></td> <td></td> <td></td> <td></td> <td>-</td> <td></td> <td></td>	+ $+$										-								-		
Sokol, Matt TE 1 0 0 0 ps ps <t< td=""><td></td><td></td><td></td><td></td><td></td><td></td><td></td><td></td><td></td><td></td><td></td><td></td><td></td><td></td><td></td><td></td><td></td><td></td><td></td><td></td><td></td></t<>																					
Strange, Cole OL 11 11 0 0 LG																0	0	0	1		
Strong Jr., Pierre RB 9 0 0 2 x sub					sub	sub	RB	sub	RB	RB	sub	sub	sub	sub	sub	0	0	3	11	RB	Stevenson, Rhamondre
Tavai, Jahlani LB 11 7 0 0 sub sub sub sub LB LB <thlb< th=""> LB LB</thlb<>					LG	LG	LG	LG	LG	LG	LG	LG	LG	LG	LG		-			OL	Strange, Cole
Taylor, J.J. RB 1 0 0 1 ps <					sub	sub	sub	sub	sub	sub	х	sub	sub	sub	х						
Thornton, Tyquan WR 7 3 0 0 Injured Reserve sub sub WR sub	+ $+$																				
Uche, Josh LB 9 0 0 2 sub sub sub sub x x sub sub sub	+ $+$										· ·	<u> </u>	<u> </u>	<u> </u>							
	+ +															-					
	+ $+$					-															
Webb, Raleigh WR 5 0 0 0 Image: A constraint of the state of t	+ $+$									500	~	unp	X	unp	_						
Wilson Sr., Mack LB 11 3 0 0 sub LB LB LB sub sub sub sub sub	+ +		-+							sub	sub	LB	LB	LB	sub						
Wilse Jr., Deatrich DL 11 10 0 0 DE	+																				
Wynn, Isaiah OL 9 7 0 2 RT RT RT RT x sub sub LT x																					
Zappe, Bailey QB 4 2 4 3 x x sub QB QB sub dnp dnp dnp dnp							dnp									3	4	2	4	QB	
Totals 495 242 31 69																69	31	242	495		Totals

x - inactive / CAPS - starters / sub - played / dnp - did not play / ps - Practice Squad / JF - Jumbo Formation

6

KEY: Not on active roster



NEW ENGLAND PATRIOTS 2022 STATS PACK GAME-BY-GAME STARTERS

						2022.05	EENSTVE	STARTERS B				
Date	Opponent	WR	LT	LG	С	RG	RT	TE	TE	WR	QB	RB
09/11	at Miami	Parker	Brown	Strange	Andrews	Onwenu	Wynn	Henry	Smith	Meyers	Mac Jones	D. Harris
09/18	at Pittsburgh	Parker	Brown	Strange	Andrews	Onwenu	Wynn	Henry	Humphrey (WR)	Meyers	Mac Jones	D. Harris
09/25	Baltimore	Parker	Brown	Strange	Andrews	Onwenu	Wynn	Henry	Agholor (WR)	Bourne	Mac Jones	D. Harris
10/02	at Green Bay	Parker	Brown	Strange	Andrews	Onwenu	Wynn	Smith	Humphrey (WR)	Agholor	Hoyer	D. Harris
10/09	Detroit	Parker	Brown	Strange	Andrews	Onwenu	Wynn	Henry	Cannon (JT)	Agholor	Zappe	D. Harris
10/16	at Cleveland	Meyers	Brown	Strange	Andrews	Onwenu	Wynn	Henry	Cannon (JT)	Smith (TE)	Zappe	Stevensor
10/24	Chicago	Parker	Brown	Strange	Andrews	Onwenu	Cannon	Henry	Thornton (WR)	Meyers	Mac Jones	Stevensor
10/30	at NY Jets	Parker	Brown	Strange	Ferentz	Onwenu	Cannon	Henry	Smith	Meyers	Mac Jones	D. Harris
11/06	Indianapolis	Bourne	Brown	Strange	Ferentz	Onwenu	Cajuste	Henry	Thornton (WR)	Meyers	Mac Jones	Stevensor
11/20	NY Jets	Agholor	Wynn	Strange	Andrews	Onwenu	Cajuste	Henry	Smith	Meyers	Mac Jones	D. Harris
11/24	at Minnesota	Parker	Brown	Strange	Ferentz	Onwenu	Cajuste	Henry	Thornton (WR)	Meyers	Mac Jones	D. Harris
12/01	Buffalo			J. J.			,	- 1		- /		
12/12	at Arizona											
12/18	at Las Vegas											
12/24	Cincinnati											
01/01	Miami											
1/7or8	at Buffalo											
						2022 DE	FENSIVE	STARTERS B	Y GAME			
Date	Opponent	DL	DL	DL	LB	LB	LB	DB	LCB	RCB	S	S
09/11	at Miami	Wise	Godchaux	Guy	Judon	Bentley	McMillan	Phillips	Jo. Jones	Mills	Dugger	McCourty
09/18	at Pittsburgh	Wise	Godchaux	Guy	Judon	Bentley	Wilson	Phillips	Jo. Jones	Mills	Dugger	McCourty
09/25	Baltimore	Wise	Godchaux	Guy	Judon	Bentley	Wilson	Phillips	Jo. Jones	Mills	Peppers	McCourty
10/02	at Green Bay	Wise	Godchaux	Barmore	Judon	Bentley	Wilson	Phillips	Jo. Jones	Jack Jones	Dugger	McCourty
10/09	Detroit	Wise	Godchaux	Barmore	Judon	Bentley	Tavai	Phillips	Jo. Jones	Mills	Dugger	McCourty
10/16	at Cleveland	Wise	Godchaux	Barmore	Davis (DL)	Bentley	Tavai	Phillips	Jennings (LB)	Mills	Dugger	McCourty
10/24	Chicago	Ca. Davis	Godchaux	Guy	Collins	Bentley	Tavai	Jennings (LB)	Jo. Jones	Mills	Dugger	McCourty
10/30	at NY Jets	Wise	Godchaux	Guy	Judon	Bentley	Tavai	Peppers	Jo. Jones	Mills	Phillips	McCourty
11/06	Indianapolis	Wise	Godchaux	Guy	Judon	Bentley	Tavai	Bryant	Jo. Jones	Mills	Dugger	McCourty
11/20	NY Jets	Wise	Godchaux	Guy	Judon	Bentley	Tavai	Peppers	Jo. Jones	Mills	Dugger	McCourty
11/24	at Minnesota	Wise	Godchaux	Guy	Judon	Bentley	Tavai	Jennings (LB)	Jo. Jones	Mills	Dugger	McCourty
12/01	Buffalo											
12/12	at Arizona											
12/18	at Las Vegas											
12/24	Cincinnati											
01/01	Miami											
1/7or8	at Buffalo							~				
Data	Ormonaut			202	2 GAME-	BY-GAME	INACTV	ES				
Date 00/11	Opponent at Miami	72000	Roberts	Pladcaa	Hines	Wade	lonnings	Strong				
09/11 09/18	at Pittsburgh	Zappe Zappe	Roberts	Bledsoe Bledsoe	Hines	Marcus Jon	Jennings	Strong				
09/18	Baltimore	Zappe	Roberts	Meyers	Wade	McMillan	Dugger					
10/02	at Green Bay	Mac Jones	Mills	Bledsoe	Meyers	Guy	Duggel					
10/02	Detroit	Mac Jones	Strong	Bledsoe	Wade	Guy	Smith	Mitchell				
10/05	at Cleveland	Mac Jones	Agholor	Bledsoe	D. Harris	Guy	Uche	Jon Jones				
10/24	Chicago	K. Harris	Bourne	Bledsoe	Wade	Barmore	Uche	Wynn				
10/30	at NY Jets	K. Harris	Andrews	Roberts	Wade	Barmore	Dugger					
11/06	Indianapolis	K. Harris	Andrews		Wade	Barmore	Parker	D. Harris	Bledsoe			
11/20	NY Jets	K. Harris	Roberts	Bledsoe	Wade	Taylor						
11/24	at Minnesota	K. Harris	Roberts	Bledsoe	Wade	Andrews	Wynn					
12/01	Buffalo											
12/12	at Arizona											
12/18	at Las Vegas											
12/24	Cincinnati											
01/01	Miami											
1/7or8	at Buffalo											

AS OF NOVEMBER 28, 2022

	v							EMBER 28, 2022			
	NAME	POS			PHABETICAL RC				#	NUMERICAL ROSTER	
#	Agholor, Nelson	WR	HT 6-0	WT 198	BORN 5/24/1993	YR 8	COLLEGE Southern California	H.S. HOMETOWN Tampa, Fla.	#	NAME DeVante Parker	POS
60	Andrews, David	C	6-3	300	7/10/1992	8	Georgia	Johns Creek, Ga.	2	Jalen Mills	DB
8	Bentley, Ja'Whaun	LB	6-2	244	8/24/1996	5	Purdue	Glenarden, Md.	3	Jabrill Peppers	DB
24	Bledsoe, Joshuah	s	5-11	201	12/30/1998	2	Missouri	Houston, Texas	4	Bailey Zappe	QB
84	Bourne, Kendrick	WR	6-1	190	8/4/1995	6	Eastern Washington	Portland, Ore.	6	Nick Folk	ĸ
77	Brown, Trent	OL	6-8	370	4/13/1993	8	Florida	Albany, Ga.	8	Ja'Whaun Bentley	LB
27	Bryant, Myles	DB	5-9	185	1/2/1998	3	Washington	Pasadena, Claif.	9	Matthew Judon	LB
72	Cajuste, Yodny	OL	6-5	310	2/21/1996	4	West Virginia	Miami, Fla.	10	Mac Jones	QB
49	Cardona, Joe	LS	6-3	245	4/16/1992	8	Navy	El Cajon, Calif.	11	Tyquan Thornton	WR
98	Davis Jr., Carl	DL	6-5	320	3/2/1992	8	lowa	Detroit, Mich.	13	Jack Jones	DB
23	Dugger, Kyle	DB	6-2	220	3/22/1996	3	Lenoir-Rhyne	Decatur, Ga.	15	Nelson Agholor	WR
95	Ekuale, Daniel	DL	6-3	305	1/13/1994	4	Washington State	Pago Pago, Amer. Somoa	16	Jakobi Meyers	WR
65	Ferentz, James	OL	6-2	300	6/5/1989	7	lowa	lowa City, lowa	17	Michael Palardy	Р
6	Folk, Nick	ĸ	6-1	222	11/5/1984		Arizona	Sherman Oaks, Calif.	18	Matthew Slater	WR
92	Godchaux, Davon	DL	6-3	311	11/11/1994		Louisiana State	Plaquemine, La.	21	Adrian Phillips	DB
93 37	Guy Sr., Lawrence Harris, Damien	DL RB	6-4 5-11	315 213	3/17/1990 2/11/1997	12	Arizona State Alabama	Las Vegas, Nev. Richmond, Ky.	23 24	Kyle Dugger Joshuah Bledsoe	DB S
36	Harris, Damien Harris, Kevin	RB	5-11	213	2/11/1997	4 R	South Carolina	Hinesville, Ga.	24	Marcus Jones	DB
85	Henry, Hunter	TE	6-5	250	12/7/1994	7	Arkansas	Little Rock, Ark.	26	Shaun Wade	CB
58	Jennings, Anfernee	LB	6-3	259	5/1/1997	3	Alabama	Dadeville, Ala.	27	Myles Bryant	DB
13	Jones, Jack	DB	5-11	175	12/20/1997	R	Arizona State	Long Beach, Calif.	30	Mack Wilson Sr.	LB
31	Jones, Jonathan	DB	5-10	190	9/20/1993	7	Auburn	Carrollton, Ga.	31	Jonathan Jones	DB
10	Jones, Mac	QB	6-3	214	9/5/1998	2	Alabama	Jacksonville, Fla.	32	Devin McCourty	DB
25	Jones, Marcus	DB	5-8	175	10/22/1998	R	Houston	Enterprise, Ala.	35	Pierre Strong Jr.	RB
9	Judon, Matthew	LB	6-3	261	8/15/1992	7	Grand Valley State	West Bloomfield, Mich.	36	Kevin Harris	RB
32	McCourty, Devin	DB	5-10	195	8/13/1987	13	Rutgers	Nyack, N.Y.	37	Damien Harris	RB
75	McDermott, Conor	OL	6-8	310	10/19/1992	6	UCLA	Nashville, Tenn.	38	Rhamondre Stevenson	RB
50	McMillan, Raekwon	LB	6-2	242	11/17/1995	6	Ohio State	Hinseville, Ga.	41	Brenden Schooler	DB
16	Meyers, Jakobi	WR	6-2	200	11/9/1996	4	North Carolina State	Lithonia, Ga.	44	Raleigh Webb	WR
2	Mills, Jalen	DB	6-0	191	4/6/1994	7	Louisiana State	Dallas, Texas	48	Jahlani Tavai	LB
97	Mitchell, DaMarcus	DL	6-3	260	12/13/1998	R	Purdue	Thibodaux, La.	49	Joe Cardona	LS
71	Onwenu, Mike	OL	6-3	350	12/10/1997	3	Michigan	Detroit, Mich.	50	Raekwon McMillan	LB
17	Palardy, Michael	Р	5-11	200	7/6/1992	7	Tennessee	Ft. Lauderdale, Fla.	55	Josh Uche	LB
1	Parker, DeVante	WR	6-3	219	1/20/1993	8	Louisville	Louisville, Ky.	58	Anfernee Jennings	LB
3 21	Peppers, Jabrill	DB DB	5-11 5-11	215	3/4/1995	6 9	Michigan -	Paramus, N.J.	60 65	David Andrews	C OL
21 96	Phillips, Adrian			210 295	3/28/1992	-	Texas Northwest Missouri St.	Garland, Texas	65	James Ferentz Kody Russey	
	Roberts, Sam	DL	6-5	295 300	4/14/1998	R					OL
66 41	Russey, Kody Schooler, Brenden	OL DB	6-2 6-1	205	5/14/1998 5/30/1997	R	Houston Texas	Burleson, Texas Dana Point, Calif.	69 71	Cole Strange Mike Onwenu	OL OL
18	Slater, Matthew	WR	6-0	205	9/9/1985	15	UCLA	Anaheim, Calif.	72	Yodny Cajuste	OL
81	Smith, Jonnu	TE	6-3	248	8/22/1995	6	Florida Internnational	Ocala, Fla.	75	Conor McDermott	OL
38	Stevenson, Rhamondre	RB	6-0	230	2/23/1998	2	Oklahoma	Las Vegas, Nev.	76	Isaiah Wynn	OL
69	Strange, Cole	OL	6-5	305	7/31/1998	R	Chattanooga	Knoxville, Tenn.	77	Trent Brown	OL
35	Strong Jr., Pierre	RB	5-11	205	12/10/1998	R	South Dakota State	Little Rock, Ark.	81	Jonnu Smith	TE
48	Tavai, Jahlani	LB	6-2	246	9/28/1996	4	Hawaii	Inglewood, Calif.	84	Kendrick Bourne	WR
11	Thornton, Tyquan	WR	6-2	182	8/7/2000	R	Baylor	Miami, Fla.	85	Hunter Henry	TE
55	Uche, Josh	LB	6-3	245	9/18/1998	3	Michigan	Miami, Fla.	91	Deatrich Wise Jr.	DL
26	Wade, Shaun	СВ	6-1	191	9/16/1998	2	Ohio State	Jacksonville, Fla.	92	Davon Godchaux	DL
44	Webb, Raleigh	WR	6-2	204	12/28/1997	R	The Citadel	Acworth, Ga.	93	Lawrence Guy Sr.	DL
30	Wilson Sr., Mack	LB	6-1	233	2/14/1998	4	Alabama	Montgomery, Ala.	95	Daniel Ekuale	DL
91	Wise Jr., Deatrich	DL	6-5	275	7/26/1994	6	Arkansas	Carrollton, Texas	96	Sam Roberts	DL
76	Wynn, Isaiah	OL	6-2	310	12/9/1995	5	Georgia	St. Petersburg, Fla.	97	DaMarcus Mitchell	DL
4	Zappe, Bailey	QB	6-1	220	4/26/1999	R	Western Kentucky	Victroria, Texas	98	Carl Davis Jr.	DL
0040									PP	TICE COULD	
	TICE SQUAD	DOC	117	14/7	ROBN	VD	011505		PRAC	TICE SQUAD	Dec
#	NAME Bowdon Ir J ynn	POS	HT 6-1	WT 203	BORN 10/14/1997	YR 3	COLLEGE Kentucky	H.S. HOMETOWN Youngstown, Ohio	#	NAME Tristan Vizcaino	POS
99	Bowden Jr., Lynn Collins Sr., Jamie	LB	6-3	203	10/14/1997	3 10	Southern Mississippi	McCall Creek, Miss.	14	Garrett Gilbert	QB
99 19	Gilbert, Garrett	QB	6-3 6-4	255	7/1/1991	5	Southern Methodist	Austin, Texas	29	Brad Hawkins	DB
29	Hawkins, Brad	DB	6-1	221	7/26/1998	R	Michigan	Camden, N.J.	42	J.J. Tavlor	RB
67	Howerton,Hayden	OL	6-3	300	2/11/1999	R	Southern Methodist	Katy, Texas	42	Calvin Munson	LB
45	McGrone, Cameron	LB	6-1	236	6/22/2000	2	Michigan	Indianapolis, Ind.	45	Cameron McGrone	LB
43	Munson, Calvin	LB	6-1	235	12/27/1994	4	San Diego State	St. Charles, Mo.	62	Bill Murray	OL
62	Murray, Bill	OL	6-4	265	7/3/1997	1	William & Mary	Morristown, N.J.	67	Hayden Howerton	OL
82	Nixon, Tre	WR	6-2	180	1/26/1998	1	Central Florida	Viera, Fla.	68	Hunter Thedford	TE
70	Pharms Jr., Jeremiah	DL	6-3	275	10/16/1996	1	Friends	Stockton, Calif.	70	Jeremiah Pharms Jr.	DL
87	Sokol, Matt	TE	6-5	249	11/9/1995	1	Michigan State	Rochester Hills, Mich.	82	Tre Nixon	WR
42	Taylor, J.J.	RB	5-6	185	1/4/1998	3	Arizona	Coronoa, Calif.	86	Lynn Bowden Jr.	WR
68	Thedford, Hunter	OL	6-6	260	4/15/1997	1	Utah	Comanche, Texas	87	Matt Sokol	TE
14	Vizcaino, Tristan	к	6-2	205	7/31/1996	2	Washington	La Verne, Calif.	88	Scotty Washington	TE
88	Washington, Scotty	TE	6-5	247	7/26/1997	1	Wake Forest	Washington, D.C.	99	Jamie Collins Sr.	LB
									_		
	RVE/INJURED									RVE/INJURED	_
#	NAME	POS	HT	WТ	BORN		COLLEGE	H.S. HOMETOWN	#	NAME	POS
7	Bailey, Jake	P	6-2	205	6/18/1997	4	Stanford	Solana Beach, Calif.	5	Brian Hoyer	QB
90	Barmore, Christian	DL	6-5	310	7/28/1999		Alabama	Philadelphia, Pa.	7	Jake Bailey	P
61 22	Cannon, Marcus	OL DB	6-6 6-2	335 203	5/6/1988 6/6/1989	11	Texas Christian Texas Tech	Odessa, Texas	14	Ty Montgomery II	WR WR
22	Davis, Cody Hines Chasen	DB	6-2 6-3	203	6/6/1989 4/3/2000		Texas Tech	Stephenville, Texas Marshall, Texas	17	Kristian Wilkerson	WR DB

22	Davis, Cody	DB	6-2	203	6/6/1989	10	Texas Tech	Stephenville, Texas		17	Kristian Wilkerson	WR
63	Hines, Chasen	OL	6-3	330	4/3/2000	R	Louisiana State	Marshall, Texas		22	Cody Davis	DB
5	Hoyer, Brian	QB	6-2	216	10/13/1985	14	Michigan State	North Olmstead, Ohio		33	Joejuan Williams	CB
14	Montgomery II, Ty	WR	6-0	216	1/22/1993	8	Stanford	Dallas, Texas		51	Ronnie Perkins	LB
51	Perkins, Ronnie	LB	6-3	253	9/29/1999	2	Oklahoma	St. Louis Mo.		61	Marcus Cannon	OL
17	Wilkerson, Kristian	WR	6-2	201	1/10/1997	1	Southeast Missouri St.	Memphis, Tenn.		63	Chasen Hines	OL
33	Williams, Joejuan	СВ	6-3	212	12/6/1997	4	Vanderbilt	Nashville, Tenn.		90	Christian Barmore	DL
PR/	ACTICE SQUAD RESERVE	/INJURE)						Р	RAC	TICE SQUAD RESERVE/1	NJURED
#	NAME	POS	HT	WΤ	BORN	YR	COLLEGE	H.S. HOMETOWN		#	NAME	POS
74	Ray, LaBryan	DL	6-4	290	12/5/1997	R	Alabama	Madison, Ala.		74	LaBryan Ray	DL

#	NAME	POS	HT	wт	BORN	YR	COLLEGE	H.S. HOMETOWN	#	NAME	POS
74	Ray, LaBryan	DL	6-4	290	12/5/1997	R	Alabama	Madison, Ala.	74	LaBryan Ray	DL
-											
RESE	RVE/NON FOOTBALL IN	JURY							RESE	RVE/NON-FOOTBA	LL INJURY
#	NAME	POS	HT	wт	BORN	YR	COLLEGE	H.S. HOMETOWN	#	NAME	POS
47	Nordin, Quinn	K	6-1	196	8/16/1998	2	Michigan	Rockford, Mich.	47	Quinn Nordin	к
64	Stueber, Andrew	OL	6-6	325	7/1/1999	R	Michigan	Darien, Conn.	64	Andrew Stueber	OL

HEAD COACH: BILL BELICHICK ASSISTANTS: Cam Achord, Special Teams Coordinator; Brian Belichick, Safeties; Steve Belichick, Linebackers; V'Angelo Bentley, NFL Coaching Fellowship/Defense; Troy Brown, Wide Receivers/Kickoff Returners; Moses Cabrera, Head Strength and Conditioning; Nick Caley, Tight Ends; DeMarcus Covington, Defensive Line; Ross Douglas, Wide Receivers/NFL Coaching Fellowship; Joe Houston, Special Teams Assistant; Tyler Hughes, Offensive Assistant; Joe Judge, Offensive Assistant/Quarterbacks; Deron Mayo, Strength and Conditioning Assistant; Jerod Mayo, Linebackers; Matt Patricia, Senior Football Advisor/Offensive Line; Mike Pellegrino, Cornerbacks; Evan Rothstein, Offensive Assistant; Vinnie Sunseri, Running Backs; Billy Yates, Assistant Offensive Line

*	2022 NUMERICAL ROSTER	

	V			No	vember 2	8, 2022		
#	NAME	POS	HT	WT	AGE	YR	COLLEGE	HOW ACQ.
1	DeVante Parker	WR	6-3	219	29	8	Louisville	TR (MIA)-22
2	Jalen Mills	DB	6-0	191	28	7	Louisiana State	UFA (PHI)-21
3	Jabrill Peppers	DB	5-11	215	27	6	Michigan	UFA (NYG)-22
4	Bailey Zappe	QB	6-1	220	23	R	Western Kentucky	D4c-22
6	Nick Folk	ĸ	6-1	222	38	15	Arizona	FA-20
8	Ja'Whaun Bentley	LB	6-2	244	26	5	Purdue	D5-18
9	Matthew Judon	LB	6-3	261	30	7	Grand Valley State	UFA (BAL)-21
10	Mac Jones	OB	6-3	214	24	2	Alabama	D1-21
11	Tyguan Thornton	ŴR	6-2	182	22	R	Baylor	D2-22
13	Jack Jones	DB	5-11	175	24	R	Arizona State	D4a-22
15	Nelson Agholor	WR	6-0	198	29	8	Southern California	UFA (LV)-21
16	Jakobi Meyers	WR	6-2	200	26	4	North Carolina State	FA-19
17	Michael Palardy	Р	5-11	200	30	7	Tennessee	FA-22
18	Matthew Slater	WR	6-0	205	37	15	UCLA	D5-08
21	Adrian Phillips	DB	5-11	210	30	9	Texas	UFA (LAC)-20
23	Kyle Dugger	DB	6-2	220	26	3	Lenoir-Rhyne	D2a-20
24	Joshuah Bledsoe	s	5-11	201	23	2	Missouri	D6a-21
25	Marcus Jones	DB	5-8	175	24	R	Houston	D3-22
26	Shaun Wade	СВ	6-1	191	24	2	Ohio State	TR (BAL)-21
27	Myles Bryant	DB	5-9	185	24	3	Washington	FA-20
30	Mack Wilson Sr.	LB	6-1	233	24	4	Alabama	TR (CLE)-22
31	Jonathan Jones	DB	5-10	190	29	7	Auburn	FA-16
32	Devin McCourty	DB	5-10	195	35	13	Rutgers	D1-10
35	Pierre Strong Jr.	RB	5-11	205	23	R	South Dakota State	D4b-22
36	Kevin Harris	RB	5-10	225	22	R	South Carolina	D6a-22
37	Damien Harris	RB	5-11	213	25	4	Alabama	D3b-19
38	Rhamondre Stevenson	RB	6-0	230	24	2	Oklahoma	D4-21
41	Brenden Schooler	DB	6-1	205	25	R	Texas	FA-22
44	Raleigh Webb	WR	6-2	204	24	R	The Citadel	FA-22
48	Jahlani Tavai	LB	6-2	246	26	4	Hawaii	FA-21
49	Joe Cardona	LS	6-3	245	30	8	Navy	D5-15
50	Raekwon McMillan	LB	6-2	242	27	6	Ohio State	UFA (LV)-21
55	Josh Uche	LB	6-3	245	24	3	Michigan	D2b-20
58	Anfernee Jennings	LB	6-3	259	25	3	Alabama	D3a-20
60	David Andrews	с	6-3	300	30	8	Georgia	FA-15
65	James Ferentz	OL	6-2	300	33	7	Iowa	FA-17
66	Kody Russey	OL	6-2	300	24	R	Houston	FA-22
69	Cole Strange	OL	6-5	305	24	R	Chattanooga	D1-22
71	Mike Onwenu	OL	6-3	350	24	3	Michigan	D6a-20
72	Yodny Cajuste	OL	6-5	310	26	4	West Virginia	D3c-19
75	Conor McDermott	OL	6-8	310	30	6	UCLA	FA-22
76	Isaiah Wynn	OL	6-2	310	26	5	Georgia	D1a-18
77	Trent Brown	OL	6-8	370	29	8	Florida	TR (LV)-21
81	Jonnu Smith	TE	6-3	248	27	6	Florida International	UFA (TEN)-21
84	Kendrick Bourne	WR	6-1	190	27	6	Eastern Washington	UFA (SF)-21
85	Hunter Henry	TE	6-5	250	27	7	Arkansas	UFA (LAC)-21
91	Deatrich Wise Jr.	DL	6-5	275	28	6	Arkansas	D4-17
92	Davon Godchaux	DL	6-3	311	28	6	Louisiana State	UFA (MIA)-21
93	Lawrence Guy Sr.	DL	6-4	315	32	12	Arizona State	UFA (BAL)-17
95	Daniel Ekuale	DL	6-3	305	28	4	Washington State	FA-22
96	Sam Roberts	DL	6-5	295	24	R	Northwest Missouri St.	D6b-22
97	DaMarcus Mitchell	DL	6-3	260	23	R	Purdue	FA-22
98	Carl Davis Jr.	DL	6-5	320	30	8	Iowa	FA-20
				010				

	PRACTICE SQUAD							
#	NAME	POS	HT	WT	AGE	YR	COLLEGE	HOW ACQ.
14	Tristan Vizcaino	К	6-2	205	26	2	Washington	FA-22
19	Garrett Gilbert	QB	6-4	221	31	5	Southern Methodist	FA-22
29	Brad Hawkins	DB	6-1	221	24	R	Michigan	FA-22
42	J.J. Taylor	RB	5-6	185	24	3	Arizona	FA-20
43	Calvin Munson	LB	6-1	235	27	4	San Diego St.	FA-22
45	Cameron McGrone	LB	6-1	236	22	2	Michigan	D5-21
62	Bill Murray	OL	6-4	265	25	1	William & Mary	FA-20
67	Hayden Howerton	OL	6-3	300	23	R	Southern Methodist	FA-22
68	Hunter Thedford	TE	6-6	260	25	1	Utah	FA-22
70	Jeremiah Pharms Jr.	DL	6-3	275	26	1	Friends	FA-22
82	Tre Nixon	WR	6-2	180	24	1	Central Florida	D7-21
86	Lynn Bowden Jr.	WR	6-1	203	25	3	Kentucky	FA-22
87	Matt Sokol	TE	6-5	249	27	1	Michigan State	CW (DET)-22
88	Scotty Washington	TE	6-5	247	25	1	Wake Forest	FA-22
99	Jamie Collins Sr.	LB	6-3	255	33	10	Southern Mississippi	FA-22

	RESERVE/INJURED							
#	NAME	POS	HT	WT	AGE	YR	COLLEGE	DATE
5	Brian Hoyer	QB	6-2	216	37	14	Michigan State	(10/6/22)
7	Jake Bailey	Р	6-2	205	25	4	Stanford	(11/19/22)
14	Ty Montgomery II	WR	6-0	216	29	8	Stanford	(9/13/22)
17	Kristian Wilkerson	WR	6-2	201	25	1	Southeast Missouri State.	(8/30/22)
22	Cody Davis	DB	6-2	203	33	10	Texas Tech	(10/18/22)
33	Joejuan Williams	CB	6-3	212	24	4	Vanderbilt	(8/16/22)
51	Ronnie Perkins	LB	6-3	253	23	2	Oklahoma	(8/23/22)
61	Marcus Cannon	OL	6-6	335	34	11	Texas Christian	(11/5/22)
63	Chasen Hines	OL	6-3	330	22	R	Louisiana State	(10/29/22)
90	Christian Barmore	DL	6-5	310	23	2	Alabama	(11/18/22)
	PRACTICE SQUAD RES							
#	NAME	POS	HT	WT	AGE	YR	COLLEGE	DATE
74	LaBryan Ray	DL	6-4	290	24	R	Alabama	(10/26/22)
	RESERVE/NON FOOTE							
#	NAME	POS	HT	WT	AGE	YR	COLLEGE	HOW ACQ.
47	Quinn Nordin	К	6-1	196	24	2	Michigan	FA-21
64	Andrew Stueber	OL	6-6	325	23	R	Michigan	D7-22



2022 POSITIONAL ROSTER

	V				November 28,	2022		
					DEFENSE (2			
#	NAME	POS	нт	wт	BORN	YR	COLLEGE	H.S. HOMETOWN
DEFEN	SIVE LINE (7)							
98	Davis Jr., Carl	DL	6-5	320	3/2/1992	8	Iowa	Detroit, Mich.
95	Ekuale, Daniel	DL	6-3	305	1/13/1994	4	Washington State	Pago Pago, American Somoa
92	Godchaux, Davon	DL	6-3	311	11/11/1994	6	Louisiana State	Plaquemine, La.
93	Guy Sr., Lawrence	DL	6-4	315	3/17/1990	12	Arizona State	Las Vegas, Nev.
97	Mitchell, DaMarcus	DL	6-3	260	12/13/1998	R	Purdue	Thibodaux, La.
96	Roberts, Sam	DL	6-5	295	4/14/1998	R	Northwest Missouri St.	Waynesville, Mo.
91	Wise Jr., Deatrich ACKER (7)	DL	6-5	275	7/26/1994	6	Arkansas	Carrollton, Texas
8	Bentley, Ja'Whaun	LB	6-2	244	8/24/1996	5	Purdue	Glenarden, Md.
58	Jennings, Anfernee	LB	6-3	259	5/1/1997	3	Alabama	Dadeville, Ala.
9	Judon, Matthew	LB	6-3	261	8/15/1992	7	Grand Valley State	West Bloomfield, Mich.
50	McMillan, Raekwon	LB	6-2	242	11/17/1995	6	Ohio State	Hinsevilla, Ga.
48	Tavai, Jahlani	LB	6-2	246	9/28/1996	4	Hawaii	Inglewood, Calif.
55	Uche, Josh	LB	6-3	245	9/18/1998	3	Michigan	Miami, Fla.
30	Wilson Sr., Mack	LB	6-1	233	2/141998	4	Alabama	Montogomery, Ala.
DEFEN	SIVE BACK (12)							
24	Bledsoe, Joshuah	S	5-11	201	12/30/1998	2	Missouri	Houston, Texas
27	Bryant, Myles	DB	5-9	185	1/2/1998	3	Washington	Pasadena, Calif
23	Dugger, Kyle	DB	6-2	220	3/22/1996	3	Lenoir-Rhyne	Decatur, Ga.
13	Jones, Jack	DB	5-11	175	12/20/1997	R	Arizona State	Long Beach, Calif.
31	Jones, Jonathan	DB	5-10	190	9/20/1993	7	Auburn	Carrollton, Ga.
25	Jones, Marcus	DB	5-8	175	10/22/1998	R	Houston	Enterpirse, Ala.
32 2	McCourty, Devin Mills, Jalen	DB DB	5-10 6-0	195 191	8/13/1987	13 7	Rutgers Louisiana State	Nyack, N.Y. Dallas, Texas
3	Peppers, Jabrill	DB	5-11	215	4/6/1994 3/4/1995	6	Michigan	Paramus, N.J.
21	Phillips, Adrian	DB	5-11	210	3/28/1992	9	Texas	Garland, Texas
41	Schooler, Brenden	DB	6-1	205	5/30/1997	R	Texas	Dana Point, Calif.
26	Wade, Shaun	CB	6-1	191	9/16/1998	2	Ohio State	Jacksonville, Fla.
					OFFENSE (2			
#	NAME	POS	HT	wт	BORN	YR	COLLEGE	H.S. HOMETOWN
	SIVE LINE (9)							
60	Andrews, David	С	6-3	300	7/10/1992	8	Georgia	Johns Creek, Ga.
77	Brown, Trent	OL	6-8	370	4/13/1993	8	Florida	Albany, Ga.
72	Cajuste, Yodny	OL	6-5	310	2/21/1996	4	West Virginia	Miami, Fla.
65	Ferentz, James	OL	6-2	300	6/5/1989	7	lowa	Iowa City, Iowa
75	McDermott, Conor	OL	6-8	310	10/19/1992	6	UCLA	Nashville, Tenn.
71	Onwenu, Mike	OL	6-3	350	12/10/1997	3	Michigan	Detroit, Mich.
66 69	Russey, Kody	OL	6-2	300	5/14/1998	R R	Houston	Burleson, Texas
76	Strange, Cole Wynn, Isaiah	OL OL	6-5 6-2	305 310	7/31/1998	к 5	Chattanooga Georgia	Knoxville, Tenn. St. Petersburg, Fla.
	TERBACK (2)	UL	0-2	510	12/9/1995	5	Georgia	St. Feleisburg, Fla.
10	Jones, Mac	QB	6-3	214	9/5/1998	2	Alabama	Jackconville, Fla.
4	Zappe, Bailey	QB	6-0	210	4/26/1999	R	Western Kentucky	Victoria, Texas
	RECEIVER (7)	45	00	210	1,20,2000		restern nentuery	fictoria, result
15	Agholor, Nelson	WR	6-0	198	5/24/1993	8	Southern California	Tampa, Fla.
84	Bourne, Kendrick	WR	6-1	190	8/4/1995	6	Eastern Washington	Portland, Ore.
16	Meyers, Jakobi	WR	6-2	200	11/9/1996	4	North Carolina State	Lithonia, Ga.
1	Parker, DeVante	WR	6-3	219	1/20/1993	8	Louisville	Louisville, Ky.
18	Slater, Matthew	WR	6-0	205	9/9/1985	15	UCLA	Anaheim, Calif.
11	Thornton, Tyquan	WR	6-2	182	8/7/2000	R	Baylor	Miami, Fla.
44	Webb, Raleigh	WR	6-2	204	12/28/1997	R	The Citadel	Acworth, Ga.
37	ING BACK (4) Harris, Damien	RB	5-11	213	2/11/1997	4	Alabama	Richmond, Ky.
36	Harris, Kevin	RB	5-10	213	11/17/2000	4 R	South Carolina	Hinsevilla, Ga.
38	Stevenson, Rhamondre	RB	6-0	230	2/23/1998	2	Oklahoma	Las Vegas, Nev.
35	Strong Jr., Pierre	RB	5-11	205	12/10/1998	R	South Dakota State	Little Rock, Ark.
	END (2)							
85	Henry, Hunter	TE	6-5	250	12/7/1994	7	Arkansas	Little Rock, Ark.
81	Smith, Jonnu	TE	6-3	248	8/22/1995	6	Florida International	Ocala, Fla.
					SPECIALISTS	i (3)		
#	NAME	POS	HT	WT	BORN	YR	COLLEGE	H.S. HOMETOWN
	ALISTS (3)							
49	Cardona, Joe	LS	6-3	245	4/16/1992	8	Navy	El Cajon, Calif.
6	Folk, Nick	К	6-1	222	11/5/1984	15	Arizona	Sherman Oaks, Calif.
17	Palardy, Michael	Р	5-11	200	7/6/1992	7 ED (10)	Tennessee	Ft. Lauderdale, Fla.
#	NAME	POS	нт	WT	ESERVE/INJUR BORN	ED (10) YR) COLLEGE	H.S. HOMETOWN
_	RVE/INJURED (10)	P05	nı	VV I	BOKN	IK	COLLEGE	H.S. HOMETOWN
7	Bailey, Jake	Р	6-2	205	6/18/1997	4	Stanford	Solana Beach, Calif.
90	Barmore, Christian	DL	6-5	310	7/28/1999	2	Alabama	Philadelphia, Pa.
61	Cannon, Marcus	OL	6-6	335	5/6/1988	11	Texas Christian	Odessa, Texas
22	Davis, Cody	DB	6-2	203	6/6/1989	10	Texas Tech	Stephenville, Texas
63	Hines, Chasen	OL	6-3	330	4/3/2000	R	Louisiana State	Marshall, Texas
5	Hoyer, Brian	QB	6-2	216	10/13/1985	14	Michigan State	North Olmsted, Ohio
14	Montgomery II, Ty	ŴR	6-0	216	1/22/1993	8	Stanford	Dallas, Texas
51	Perkins, Ronnie	LB	6-3	253	9/29/1999	2	Oklahoma	St. Louis, Mo.
17	Wilkerson, Kristian	WR	6-2	201	1/10/1997	1	Southeast Missouri State	Memphis, Tenn.
33	Williams, Joejuan	CB	6-3	212	12/6/1997	4	Vanderbilt	Nashville, Tenn.
					/NON-FOOTBA			
#	NAME	POS	HT	WT	BORN	YR	COLLEGE	H.S. HOMETOWN
	RVE/NFI (2)		<i>.</i> .	100	0/16/2000	~	Minh i na n	Deal-food Mich
47 64	Nordin, Quinn	K	6-1	196	8/16/1998	2 R	Michigan	Rockford, Mich.
04	Stueber, Andrew	OL	6-6	325	7/1/1998	к	Michigan	Darien, Conn.



UPDATED: November 28, 2022

YEAR	DRAFTEES (23)	VETERAN FREE AGENTS (18)	WAIVERS (0) / <u>TRADES (4)</u>	ROOKIE AND FIRST-YEAR <u>FREE AGENTS (8)</u>
2008	Matthew Slater (5)			
2010	Devin McCourty (1)			
2015	Joe Cardona (5)			David Andrews (fa)
2016				Jonathan Jones (fa)
2017	Deatrich Wise Jr. (4)	James Ferentz (fa) (HOU) Lawrence Guy Sr. (7) (GB)		
2018	Isaiah Wynn (1a) Ja'Whaun Bentley (5)			
2019	Damien Harris (3b) Yodny Cajuste (3c)	Nick Folk (6) (DAL)		Jakobi Meyers (fa)
2020	Kyle Dugger (2a) Josh Uche (2b) Anfernee Jennings (3a) Mike Onwenu (6a)	Carl Davis Jr. (3) (BAL) Adrian Phillips (fa) (SD)		Myles Bryant (fa)
2021	Mac Jones (1) Rhamondre Stevenson (4) Joshuah Bledsoe (6a)	Nelson Agholor (1) (PHI) Kendrick Bourne (fa) (SF) Davon Godchaux (5) (MIA) Hunter Henry (2) (LAC) Matthew Judon (5) (BAL) Raekwon McMillan (2) (MIA) Jalen Mills (7) (PHI) Jahlani Tavai (2) (DET) Jonnu Smith (3) (TEN)	Trent Brown (7) (tr-LV) Shaun Wade (5) (tr-BAL)	
2022	Cole Strange (1) Tyquan Thornton (2) Marcus Jones (3) Jack Jones (4a) Pierre Strong Jr. (4b) Bailey Zappe (4c) Kevin Harris (6a) Sam Roberts (6b)	Daniel Ekuale (fa) (CLE) Conor McDermott (6) (NE) Michael Palardy (fa) (OAK) Jabrill Peppers (1) (CLE)	DeVante Parker (1) (tr-MIA) Mack Wilson Sr. (5) (tr-CLE)	DaMarcus Mitchell (fa) Kody Russey (fa) Brenden Schooler (fa) Raleigh Webb (fa) (BAL)
#) – indica	m in parenthesis is the play ttes round drafted ates non-drafted free agents	-	RESERVE/INJURED Jake Bailey (5b) Christian Barmore (2) Marcus Cannon (5) (NE) Cody Davis (fa) (STL) Chasen Hines (6c) Brian Hoyer (fa) (NE) Ty Montgomery II (3) (GB) Ronnie Perkins (3) Kristian Wilkerson (fa) (TEN)	RESERVE/NFI LIST Quinn Nordin (fa) Andrew Stueber (7)

Joejuan Williams (2)

UNOFFICIAL DEPTH CHART	
------------------------	--

Unofficial depth chart compiled by Patriots Media Relations

	enemerate			Colucionio
WR:	15 Nelson Agholor	84 Kendrick Bourne	<u>I1 Tyquan Thornton</u> 18 Matthew Slater	
LT:	77 Trent Brown	72 Yodny Cajuste	75 Conor McDermott	
LG:	69 Cole Strange	65 James Ferentz		
C:	60 David Andrews	65 James Ferentz	66 Kody Russey	
RG:	71 Mike Onwenu	65 James Ferentz		
RT:	76 Isaiah Wynn	72 Yodny Cajuste		
TE:	85 Hunter Henry OR	81 Jonnu Smith		
WR:	16 Jakobi Meyers	1 DeVante Parker	44 Raleigh Webb	
QB:	10 Mac Jones	4 Bailey Zappe		
RB:	37 Damien Harris	35 Pierre Strong Jr.		
RB:	38 Rhamondre Stevenson			
LE:	91 Deatrich Wise Jr.	97 DaMarcus Mitchell	<u>96 Sam Roberts</u>	
DL:	92 Davon Godchaux	95 Daniel Ekuale		
DL:	98 Carl Davis Jr.	95 Daniel Ekuale		
RE:	93 Lawrence Guy Sr.	96 Sam Roberts		
LB:	9 Matthew Judon	55 Josh Uche	58 Anfernee Jennings	
LB:	8 Ja'Whaun Bentley	30 Mack Wilson Sr.		
LB:	48 Jahlani Tavai	50 Raekwon McMillan		
LCB:	31 Jonathan Jones	<u>13</u> Jack Jones	25 Marcus Jones	
RCB:	2 Jalen Mills	27 Myles Bryant	26 Shaun Wade	
S:	23 Kyle Dugger	21 Adrian Phillips	24 Joshuah Bledsoe	
S:	32 Devin McCourty	3 Jabrill Peppers	41 Brenden Schooler	
K:	6 Nick Folk	SPECIA	L TEAMS	
P:	17 Michael Palardy			
H:	17 Michael Palardy			
PR:	25 Marcus Jones	27 Myles Bryant		
KR:	25 Marcus Jones	23 Kyle Dugger		
LS:	49 Joe Cardona			
		PRONUNICA	TION GUIDE	
Ja'Wh Yodny Joe C Danie Jame Davor Dawie Matth	n Agholor naun Bentley y Cajuste ardona I Ekuale s Ferentz n Godchaux en Harris ew Judon won McMillan	AGG-uh-lore ja-WHAN YAHD-nee kuh-JUST car-DOAN-a ee-QWALL-lay FAIR-ins duh-VAHN GOD-chaw day-MEE-en JOO-don RAY-kwon	Michael Palardy Jabrill Peppers Kody Russey Jonnu Smith Rhamondre Stevenson Jahlani Tavai Tyquan Thornton Josh Uche Deatrich Wise Jr. Isaiah Wynn	puh-lar-DEE juh-BRILL RUSS-ee JAH-new ruh-MON-dray ja-LAN-EE TAH-vie tie-QUAN OO-chay DEE-tritch eye-ZAY-ah WIN
Jalen		JAY-lin oh-WHEN-new	Bailey Zappe	ZAPP-ee



2022 TRANSACTIONS

UPDATED: NOVEMBER 28, 2022

1/17/2022	Nixon, Tre
1/17/2022 1/17/2022	Nordin, Quinn Perry, Malcolm
1/17/2022	Ozigbo, Devine
1/17/2022	Sherman, Will Wilkerson, Kristian
1/17/2022 1/18/2022	Hambright, Arlington
1/25/2022	Ekuale, Daniel
1/27/2022	Desjarlais, Drew
FEBRUARY 2022 2/7/2022	Murray, Bill
MARCH 2022	Van Nev Kule
3/7/2022 3/14/2022	Van Noy, Kyle Ferentz, James
3/16/2022	Ferentz, James Mitchell, Terrance
3/17/2022 3/17/2022	Wilson Sr., Mack Winovich, Chase
3/17/2022	Mason, Shaq
3/17/2022	White, James
3/19/2022 3/21/2022	Montgomery, Ty Bentley, Ja'Whuan
3/21/2022	Folk, Nick
3/23/2022 3/24/2022	Brown, Trent Butler, Malcolm
APRIL 2022 4/4/2022	Peppers, Jabrill
4/5/2022	Parker, DeVante
4/27/2022 4/28/2022	Davis Jr., Carl Strangem Cole
4/29/2022	Thornton, Tyquan
4/29/2022	Jones, Marcus
4/30/2022 4/30/2022	Jones, Jack Strong Jr., Pierre
4/30/2022	Zappe, Bailey
4/30/2022 4/30/2022	Harris, Kevin Roberts, Sam
4/30/2022	Hines, Chasen
4/30/2022	Stueber, Andrew
MAY 2022	
5/3/2022 5/5/2022	Ozigbo, Devine Hall, Terez
5/9/2022	Hafford, Devin
5/9/2022	Julien, Jake
5/9/2022 5/9/2022	King, D'Eriq Mitchell, DaMarcus
5/9/2022	Ray, LaBryan
5/9/2022 5/9/2022	Russey, Kody Schooler, Brenden
5/9/2022	Shanahan, Liam
5/11/2022	Sokol, Matt
5/13/2022 5/13/2022	Stidham, Jarrett Jones, Marcus
5/13/2022	Harris, Kevin
5/13/2022 5/16/2022	Roberts, Sam Reiter, Ross
5/16/2022	Hines, Chasen
5/16/2022	Steuber, Andrew
5/16/2022 5/16/2022	Hafford, Devin King, D'Eriq
JUNE 2022	
6/9/2022	Jones, Jack
6/10/2022 6/10/2022	Vizcaino, Tristan Nordin, Quinn
6/16/2022	Meyers, Jakobi
6/16/2022 6/16/2022	Humphrey, Lil'Jordan Strong Jr., Pierre
6/21/2022	Williams, Darryl
6/23/2022	Strange, Cole
6/23/2022 6/23/2022	Thornton, Tyquan Zappe, Bailey
JULY 2022	
7/13/2022	Harry, N'Keal
7/18/2022 7/19/2022	Reiter, Ross
7/22/2022	Pharms Jr., Jeremiah Cowart, Byron
7/22/2022	Perry, Malcolm
7/26/2022 7/29/2022	Williams, Darryl Hammond, Josh
AUGUST 2022	
8/2/2022	Elliott, Jalen
8/2/2022	Hawkins, Brad
8/3/2022 8/11/2022	Wieland, Nate White, James
8/14/2022	Hafford, Devin
8/16/2022 8/16/2022	Julien, Jake Butler, Malcolm
8/16/2022	Williams, Joejuan
8/18/2022	Wydermyer, Jalen
8/20/2022 8/20/2022	Elliott, Jalen Hafford, Devin
8/21/2022	Keene, Dalton
8/23/2022 8/23/2022	Perkins, Ronnie Stueber, Andrew
,=	, .

Signed to a future contract Signed to a future contract
Signed to a future contract
Released Signed Acquired Via Trade (Cleveland) Traded to Cleveland Traded to Tampa Bay Re-signed Signed Re-signed Re-signed Re-signed Signed
Signed Acquired Via Trade (Miami) Re-signed Drafted Drafted Drafted Drafted Drafted Drafted Drafted Drafted Drafted Drafted Drafted
Released Released Signed Signed Signed Signed Signed Signed Claimed off waivers (Detroit) Traded to Las Vagas Signed/Draft Choice Signed/Draft Ch
Signed/Draft Choice Signed Re-signed Signed Signed/Draft Choice Signed/Draft Choice Signed/Draft Choice Signed/Draft Choice Signed/Draft Choice
Traded to Chicago Released Signed Released Reserve/Retired Released Signed
Signed Signed Signed Reserve/Retired Signed Released Reserve/Injured Reserve/Injured

Reserve/Injured Signed

Reserve/Injured Reserve/NFI List

Released Released

Released

August 2022 8/25/2022	(Continued) Butler, Maclcolm	Released from Reseve/Injured
8/30/2022	Wilkerson, Kristian	Placed on Reserve/Injured
8/30/2022	Asiasi, Devin	Released
8/30/2022	Bethel, Justin	Released
8/30/2022	Desjarlais, Drew	Released
8/30/2022	Durant, Yasir	Released
8/30/2022	Ferentz, James	Released
8/30/2022	Hambright, Arlington	Released
8/30/2022	Hammond, Josh	Released
8/30/2022	Harris, Kevin	Released
8/30/2022	Hawkins, Brad	Released Released
8/30/2022 8/30/2022	Humphrey, Lil'Jordan Langi, Harvey	Released
8/30/2022	McGrone, Cameron	Released
8/30/2022	Mitchell, Terrance	Released
8/30/2022	Murray, Bill	Released
8/30/2022	Nixon, Tre	Released
8/30/2022	Pharms Jr., Jeremiah	Released
8/30/2022	Ray, LaBryan	Released
8/30/2022 8/30/2022	Russey, Kody Sherman, Will	Released Released
8/30/2022	Sokol, Matt	Released
8/30/2022	Taylor, J.J.	Released
8/30/2022	Vizcaino, Tristan	Released
8/30/2022	Wieland, Nate	Released
8/30/2022	Wydermyer, Jalen	Released
8/31/2022	Ferentz, James	Signed to the practice squad
8/31/2022	Harris, Kevin	Signed to the practice squad
8/31/2022 8/31/2022	Hawkins, Brad Humphrey, Lil'Jordan	Signed to the practice squad Signed to the practice squad
8/31/2022	Langi, Harvey	Signed to the practice squad
8/31/2022	McGrone, Cameron	Signed to the practice squad
8/31/2022	Mitchell, Terrance	Signed to the practice squad
8/31/2022	Murray, Bill	Signed to the practice squad
8/31/2022	Nixon, Tre	Signed to the practice squad
8/31/2022 8/31/2022	Pharms Jr., Jeremiah Ray, LaBryan	Signed to the practice squad Signed to the practice squad
8/31/2022	Russey, Kody	Signed to the practice squad
8/31/2022	Sokol, Matt	Signed to the practice squad
8/31/2022	Taylor, J.J.	Signed to the practice squad
8/31/2022	Wydermyer, Jalen	Signed to the practice squad
SEPTEMBER	2022	
9/1/2022	Bowden Jr., Lynn	Signed to the practice squad
9/1/2022	Thornton, Tyquan	Placed on Resesrve/Injured
9/1/2022	Anderson, Henry	Released from injured reserve
9/6/2022 9/6/2022	Ferentz, James Treadwell, Laquon	Signed from the practice squad Signed to the practice squad
9/10/2022	Humphrey, Lil'Jordan	Elevated to the active roster
9/10/2022	Langi, Harvey	Elevated to the active roster
9/12/2022	Humphrey, Lil'Jordan	Reverted back to the practice squad
9/12/2022	Langi, Harvey	Reverted back to the practice squad
9/13/2022 9/13/2022	Humphrey, Lil'Jordan Montgomery, Ty	Signed from the practice squad Placed on Resesrve/Injured
9/13/2022	Cannon, Marcus	Signed to the practice squad
9/20/2022	Washington, Scotty	Signed to the practice squad
9/20/2022	Wydermyer, Jalen	Released from the practice squad
9/21/2022	Mitchell, Terrance	Signed to Tennessee 53-man roster
9/21/2022	Herron, Justin	Traded to Las Vegas
9/21/2022 9/24/2022	Vizcaino, Tristan Langi, Harvey	Signed to the practice squad Elevated to the active roster
9/26/2022	Langi, Harvey	Reverted back to the practice squad
OCTOBER 2022		
10/1/2022	Cajuste, Yodny	Placed on Reserve/Injured
10/1/2022	Cannon, Marcus	Elavated to the active roster
10/3/2022	Cannon, Marcus	Reverted back to the practice squad
10/3/2022	Collins Sr., Jamie	Signed to the practice squad
10/3/2022	Langi, Harvey	Released from the practice squad
10/4/2022 10/5/2022	Treadwell, Laquon Cannon, Marcus	Released from the practice squad Signed from the practice squad
10/5/2022	Gilbert, Garrett	Signed to the practice squad
10/5/2022	Gutierrez, Sebastian	Signed to the practice squad
10/6/2022	Hoyer, Brian	Placed on Reserve/Injured
10/8/2022	Thornton, Tyqun	Activated to the 53-man roster
10/8/2022	Gilbert, Garrett	Elavated to the active roster
10/8/2022 10/10/2022	Sokol, Matt Gilbert, Garrett	Elavated to the active roster Reverted back to the practice squad
10/10/2022	Sokol, Matt	Reverted back to the practice squad
10/11/2022	Humphrey, Lil'Jordan	Released
10/11/2022	Gutierrez, Sebastian	Released from the practice squad
10/12/2022	Munson, Calvin	Signed to the practice squad
10/13/2022 10/13/2022	Harris, Kevin Humphrey, Lil'Jordan	Signed from the practice squad Signed to the practice squad
10/15/2022	Gilbert, Garrett	Elavated to the active roster
10/15/2022	Humphrey, Lil'Jordan	Elavated to the active roster
10/17/2022	Gilbert, Garrett	Reverted back to the practice squad
10/17/2022 10/18/2022	Humphrey, Lil'Jordan Davis, Cody	Reverted back to the practice squad Placed on Reserve/Injured
10/18/2022	Vizcaino, Tristan	Released from the practice squad
10/19/2022	Webb, Raleigh	Signed from the Baltimore practice squad
10/19/2022	Carter, Ron'Dell	Signed to the practice squad
10/24/2022	Collins Sr., Jamie Murray, Bill	Elavated to the active roster Elavated to the active roster
10/24/2022 10/25/2022	Murray, Bill Collins Sr., Jamie	Reverted back to the practice squad
10/25/2022	Murray, Bill	Reverted back to the practice squad
10/26/2022	Vizcaino, Tristan	Signed to the practice squad
10/26/2022	Ray, LaBryan	Placed on practice squad Reserve/Injured
10/29/2022 10/29/2022	Cajuste, Yodny Hines, Chasen	Activated to the 53-man roster Placed on Reserve/Injured
10/29/2022	Russey, Kody	Elavated to the active roster



2022 TRANSACTIONS

I

OCTOBER 2022 (Continued) 10/31/2022 Russey, Kody

Reverted back to the practice squad

NOVEMBER 2022	
11/1/2022	Howerton, Hayden
11/1/2022	Palardy, Michael
11/1/2022	Carter, Ron'Dell
11/1/2022	Vizcaino, Tristan
11/5/2022	Cannon, Marcus
11/5/2022	Taylor, J.J.
11/5/2022	Bowden Jr., Lynn
11/5/2022	Russey, Kody
11/7/2022	Bowden Jr., Lynn
11/7/2022	Russey, Kody
11/15/2022	Humphrey, Lil'Jorda
11/17/2022	Thedford, Hunter
11/18/2022	Barmore, Christian
11/18/2022	Russey, Kody
11/19/2022	Palardy, Michael
11/19/2022	Bailey, Jake
11/21/2022	Vizcaino, Tristan
11/21/2022	Taylor, J.J.
11/22/2022	McDermott, Conor
11/24/2022	Murray, Bill
11/24/2022	Taylor, J.J.
11/25/2022	Murray, Bill

Signed to the practice squad Signed to the practice squad Released from the practice squad Placed on Reserve/Jnjured Signed from the practice squad Elevated to the active roster Elevated to the active roster Reverted back to the practice squad Reverted back to the practice squad Reverted back to the practice squad Signed from the practice squad Elevated to the active roster Elevated to the practice squad Signed from the practice squad Signed from the practice squad Elevated to the active roster Signed from the IV Jets practice squad Released layden hael Dell stan rcus y Lil'Jordan unter ristian

PATRIOTS VS. BUFFALO BILLS



New England and Buffalo will meet for the first of two scheduled 2022 meetings this week when they face off this Thursday at Gillette Stadium. The Patriots and Bills will meet for the second time in 2022 at Buffalo in the regular season finale on either Jan. 7 or Jan. 8.

. It will be the first time in team history with back-to-back Thursday games and the third time in team history playing in two Thursday games in the same season. The Patriots played twice on Thursday during the 2015 and 2017 seasons. Last week the Patriots played at Minnesota on Thanksgiving night. The Bills also played on Thanksgiving. Last season, both Dallas and New Orleans played on Thanksgiving and then met the following Thursday.

The two teams split the annual series last year with each team winning on the road. The teams met for a third time in the 2021 postseason, a 47-17 win at Buffalo.

This week's game will be the 126th meeting between the two teams. New England holds a 77-47-1 edge in the series and have won 36 of the last 44 regular season games between the clubs dating back to 2000.

The Patriots are 39-23 overall in home games against Buffalo, including 16-4 at Gillette Stadium.

The series between the AFC East rivals began in 1960. The Patriots' 77 wins over the Bills is their highest victory total over any opponent, four higher than their next highest win total against the New York Jets (73).

After seven straight series sweeps and 15 consecutive Patriots wins from 2003-10, Buffalo ended the streak with a 34-31 victory at Ralph Wilson Stadium in the first meeting between the teams in 2011. The 15-game win streak is tied for the fourth-longest winning streak over a single opponent in NFL history. The Patriots avenged that loss in the 2011 regular season finale by overcoming a 21-0 first quarter deficit and scoring 49 unanswered points en route to a 49-21 victory.

The teams have had many memorable match ups over the years, including a span from 1999 to 2001 where four-of-five contests were decided in overtime.

SERIES BREAKDOWN

Home Record
Record in Foxboro33-18
Foxboro Stadium17-14
Gillette Stadium
Record in Boston6-5
Road Record
War Memorial Stadium7-6-1
Ralph Wilson/Rich Stadium/New Era/Highmark31-18
Largest Margin of Victory
Largest Margin of Defeat
Longest Win Streak15 games (2003-2010)
Bill Belichick vs. Buffalo
Sean McDermott vs. New England

QUICK HITS

- The Patriots have recorded 77 wins over the Bills, the most by the Patriots against any one opponent. The Jets are second on that list with 73 wins by the Patriots.
- The Buffalo Bills snapped a streak of 13 straight home wins by the Patriots, including 12 straight wins by the Patriots at Gillette Stadium, with their 17-9 win in the 2014 regular season finale on Dec. 28, 2014.
- Bill Belichick has a 101-38 (.727) all-time regular season record against the AFC East as head coach of the Patriots.

STREAKING SUCCESS

The Patriots won 15 straight games against the Buffalo Bills from 2003 through 2010, tied for the fourth-longest winning streak over a single opponent in NFL history.

LONGEST WIN STREAKS OVER A SINGLE OPPONENT

Winner	Opponent	Consecutive Win
Miami	Buffalo	20
San Francisco	L.A./St. Louis Ra	nms 17
Washington	Detroit	16
New England	Buffalo	15
Green Bay	Chicago Cardin	als 15

TALE OF THE TAPE

2022 Regular Season	New England	Buffalo
Record	6-5	8-3
Divisional Standings	4th	1stT
Total Yards Gained	3,585	4,575
Total Offense (Rank)	325.9 (21)	415.9 (2)
Rush Offense	109.0 (22)	136.7 (8)
Pass Offense	216.9 (19)	279.2 (3)
Points Per Game	21.7 (18)	28.1 (2)
Total Yards Allowed	3,386	3,600
Total Defense (Rank)	307.8 (5)	327.3 (12)
Rush Defense	109.3 (9)	105.6 (7)
Pass Defense	198.5 (9)	221.6 (19)
Points Allowed/Game	18.4 (6)	18.1 (5)
Possession Avg.	30:21	29:25
Sacks Allowed/Yards Lost	31/200	23/120
Sacks Made/Yards	37/242	30/198
Total Touchdowns Scored	24	34
Penalties Against/Yards	66/528	63/484
Punts/Avg.	47/42.5	24/48.4
Turnover Differential	+1 (12T)	+1 (12T)



2021 FIRST MEETING: DEC. 6, 2021 PATRIOTS 14, BILLS 10

	1	2	3	4	Score
New England	8	3	0	3	14
Buffalo	7	0	3	0	10

SCORING SUMMARY

First Quarter:

NE: D.Harris 64 yd. run (B.Bolden run) (3-69, 1:37) BUF: G.Davis 14 yd. pass from J.Allen (T.Bass kick) (1-14, 0:05)

Second Quarter

NE: N.Folk 41 yd. Field Goal (9-52, 5:34)

Third Quarter

BUF: T.Bass 35 yd. Field Goal (8-46, 2:40)

Fourth Quarter

NE: N.Folk 34 yd. Field Goal (14-59, 8:34)

TEAM STATISTICS	NE	BUF
First Downs	11	16
Rushes-Yds (Net)	46-222	25-99
Passing Yds (Net)	19	131
Passes Comp-Att-Int	3-2-0	30-15-0
Total Offense Plays-Yds	49-241	57-230
Fumble Returns-Yards	1-0	1-0
Punt Returns-Yards	1-0	1-8
Kickoff Returns-Yards	0-0	1-27
Interception Returns-Yards	0-0	0-0
Punts (Number-Avg)	6-42.0	5-46.6
Fumbles-Lost	2-1	1-1
Penalties-Yards	6-47	3-20
Possession Time	32:01	27:59
Third-Down Conversions	2-12	4-13
Fourth-Down Conversions	1-2	0-1
Red-Zone Scores-Chances	0-1	1-4
Sacks By: Number-Yards	2-14	0-0
Attendance: 69,694		

RUSHING: NE - D.Harris 10-111-1 TD, R.Stevenson 24-78, B.Bolden 4-28, N.Agholor 1-6, K.Bourne 1-3, J.SMith 1-(-1), M.Jones 5-(-3). **BUF**- J.Allen 6-39, D.Singletary 10-36, Z.Moss 8-21, M.Breida 1-3.

PASSING: NE -M.Jones 3-2-19 0 TDs/0 INT. BUF - J.Allen 30-15-145 1 TD/0 INT.

RECEIVING: NE -J.Smith 1-12, B.Bolden 1-7. **BUF** - S.Diggs 4-51, E.Sanders 3-22, G.Davis 2-30-1 TD, D.Knox 2-14, Z.Moss 2-12, C.Beasley 1-11, M.Breida 1-5.

2021 SECOND MEETING: DEC. 26, 2021 BILLS 33. PATRIOTS 21

	1	2	3	4	Score
Buffalo	7	10	3	13	33
New England	0	7	7	7	21

SCORING SUMMARY

First Quarter:

BUF: I.McKenzie 3 yd. pass from J. Allen (T.Bass kick) (13-61, 6:57)

Second Quarter

NE: D.Harris 16 yd. run (N.Folk kick) (13-75, 7:09) BUF: T.Bass 25 yd. Field Goal (10-68, 5:27) BUF: S.Diggs 12 yd. pass from J.Allen (T.Bass kick) (7-42, 1:25)

Third Quarter

BUF: T.Bass 34 yd. Field Goal (14-64, 5:58) NE: D.Harris 1 yd. run (N.Folk kick) (14-75, 7:21)

Fourth Quarter

BUF: D.Singletary 2 yd. run (pass failed) (9-66, 4:59) NE: D.Harris 8 yd. run (N.Folk kick) (10-75, 4:05) BUF: D.Knox 2 yd. pass from J.Allen (T.Bass kick) (13-75, 5:07)

TEAM STATISTICS	BUF	NE
First Downs	28	20
Rushes-Yds (Net)	28-114	27-149
Passing Yds (Net)	314	139
Passes Comp-Att-Int	47-30-0	32-14-2
Total Offense Plays-Yds	75-428	60-288
Fumble Returns-Yards	0-0	1-0
Punt Returns-Yards	3-34	0-0
Kickoff Returns-Yards	2-49	2-19
Interception Returns-Yards	2-22	0-0
Punts (Number-Avg)	0-0.0	3-52.7
Fumbles-Lost	0-0	0-0
Penalties-Yards	5-45	3-30
Possession Time	35:09	24:51
Third-Down Conversions	6-12	1-10
Fourth-Down Conversions	3-4	5-6
Red-Zone Scores-Chances	2-3	1-1
Sacks By: Number-Yards	1-6	0-0
Attendance: 65,878		

RUSHING: BUF - J.Allen 12-64, D.Singletary 12-39-1 TD, Z.Moss 3-12, I.McKenzie 1-(-1). NE - D.Harris 18-103-3 TDs, M.Jones 6-33, G.Olszewski 1-9, B.Bolden 2-4..

PASSING: BUF - J.Allen 47-30-314 3 TDs/0 INTs. NE -M.Jones 32-14-145 0 TDs/2 INTs.

RECEIVING: BUF -I.McKenzie 11-125-1 TD, S.Diggs 7-85-1 TD, D.Singletary 5-39, E.Sanders 2-20, D.Knox 2-11-1 TD, J.Kumerow 1-13, Z.Moss 1-13, R.Gilliam 1-8. NE - J.Meyers 6-59, K.Bourne 2-33, B.Bolden 2-20, N.Harry 2-15, H.Henry 1-9, J.Johnson 1-9.

PATRIOTS VS. BUFFALO BILLS FORMER COLLEGE TEAMMATES

	FURM		5
B	NE	WR Tyquan Thornton	2018-21
	BUF	LB Terrel Bernard	2017-21
R	NE	OL Asst. Billy Yates	2016-17
	BUF	TE Quintin Morris	2017-20
Upp	NE	WR Tre Nixon	2018-20
	BUF	WR Gabe Davis	2017-19
FIU	NE	TE Jonnu Smith	2013-16
	BUF	LB Coach Bobby Babich	2016
C	NE	C David Andrews	2011-14
	NE	OL Isaiah Wynn	2014-17
	BUF	WR Isaiah McKenzie	2014-16
ψı	NE	DB Marcus Jones	2019-21
	BUF	WR Marquez Stevenson	2016-20
1000	NE	OL James Ferentz	2008-12
	BUF	S Micah Hyde	2009-12
LSU	NE NE BUF BUF BUF	DL Davon Godchaux OL Chasen Hines DB Jalen Mills LS Reid Ferguson CB Tre'Davious White QB Coach Joe Brady	2014-16 2018-21 2012-15 2012-15 2013-16 2019
Ob Miss	NE	WR Tre Nixon	2016-17
	BUF	TE Dawson Knox	2015-18
R	NE	WR Jakobi Meyers	2016-18
	BUF	RB Nyheim Hines	2015-17
হ	NE	WR Nelson Agholor	2012-14
	NE	ST Asst. Joe Houston [player]	2007-10
	BUF	QB Matt Barkley	2009-12
S	NE	Senior Football Advisor/OL Matt Patricia	2001-03
	NE	Off. Asst. Evan Rothstein	2010-11
	BUF	Asst. S&C Hal Luther	2000-12
Ucla	NE	OL Conor McDermott	2012-16
	BUF	DT Eli Ankou	2012-16
WF	NE	TE Scotty Washington	2015-19
	BUF	DE Boogie Basham	2016-20
	FC	DRMER NFL TEAMMATES	



SOLLATO R	ILLU			
CI	ΝΟΙΝΝ	ATI	BENGALS	
TE Scotty Washington	2020-22^		T/G Bobby Hart Def. QC Kyle Shurmur	2018-20 2020-21^
LB Jamie Collins Sr. DL Carl Davis Jr.	2016-18 2018	AND	B R O W N S QB Case Keenum S Jordan Poyer	2020-21 2013-16
QB Garrett Gilbert DL Daniel Ekuale QB Brian Hoyer	2019-20 2018-19 2013-14		DT Eli Ankou RB Duke Johnson DT Justin Zimmer	2019 2015-18 2019
P Michael Palardy DB Jabrill Peppers LB Mack Wilson Sr.	2016^ 2017-18 2019-21		LB Coach Bobby Babich	1 2013-15
	DALLA	s co	WBOYS	
QB Garrett Gilbert	2020	\checkmark	DT Eli Ankou	2020
S&C Asst. Deron Mayon	D E N V E 2011'^	R BR	ONCOS LB Von Miller	2011-21
	HOUST	ON T	EXANS	
QB Brian Hoyer OL Marcus Cannon	2015 2021	-	DE Shaq Lawson T/G David Quessenberr	2021^
	2021	S/	C/G Greg Mancz PGC/DB John Butler	2015-20 2015-20 2014-17
DL Carl Davis Jr.	DIANA 2019	POL:	ISCOLTS RB Nyheim Hines	2018-22
QB Brian Hoyer	2019 K S O N V	U	JAGUARS	
DL Carl Davis Jr	2019-20	1666	DT Eli Ankou	2017-19
DB Cody Davis	2018-19		LB Joe Giles-Harris	2019-20
DL Daniel Ekuale TE Matt Sokol	2020 2019^ 2021^	C.	RB Duke Johnson	2021^
	SVEG	ASR		2011 16
QB Garrett Gilbert	S VEG 2015-16^ 2014^	AS R	RA I D E R S RB Taiwan Jones	2011-16
QB Garrett Gilbert P Michael Palardy L	2015-16^ 2014^ OSAN	ASR GELE	RB Taiwan Jones	
QB Garrett Gilbert P Michael Palardy QB Garrett Gilbert	2015-16^ 2014^ O S A N 2014^	AS R	RB Taiwan Jones S R A M S QB Case Keenum 2014	, 2015-16
QB Garrett Gilbert P Michael Palardy QB Garrett Gilbert DB Cody Davis	2015-16^ 2014^ OSAN	ASR GELE	RB Taiwan Jones	
QB Garrett Gilbert P Michael Palardy QB Garrett Gilbert DB Cody Davis	2015-16^ 2014^ 0 S A N 2014^ 2013-17 2015^	ASR GELE	RB Taiwan Jones S RAMS QB Case Keenum 2014 TE Coach Rob Boras G Rodger Saffold OL Coach Aaron Krome	, 2015-16 2012-16 2010-18
QB Garrett Gilbert P Michael Palardy QB Garrett Gilbert DB Cody Davis P Michael Palardy WR Lynn Bowden Jr.	2015-16^ 2014^ O S A N 2014^ 2013-17	GELE	RB Taiwan Jones S RAMS QB Case Keenum 2014 TE Coach Rob Boras G Rodger Saffold OL Coach Aaron Krome PHINS T/G Bobby Hart	, 2015-16 2012-16 2010-18
QB Garrett Gilbert P Michael Palardy QB Garrett Gilbert DB Cody Davis P Michael Palardy WR Lynn Bowden Jr. DL Davon Godchaux	2015-16^ 2014^ 0 S A N 2014^ 2013-17 2015^ M I A M I 2020-21 2017-20	AS R CELE	RB Taiwan Jones S RAMS QB Case Keenum 2014 TE Coach Rob Boras G Rodger Saffold OL Coach Aaron Krome PHINS T/G Bobby Hart DE Shaq Lawson	, 2015-16 2012-16 2010-18 r 2017-20 2021^ 2022
QB Garrett Gilbert P Michael Palardy QB Garrett Gilbert DB Cody Davis P Michael Palardy WR Lynn Bowden Jr. DL Davon Godchaux LB Raekwon McMillan	2015-16^ 2014^ 2014^ 2013-17 2015^ M I A M I 2020-21 2017-20 2017-19	GELE	RB Taiwan Jones S RAMS QB Case Keenum 2014 TE Coach Rob Boras G Rodger Saffold OL Coach Aaron Krome PHINS T/G Bobby Hart DE Shaq Lawson DT Jordan Phillips	, 2015-16 2012-16 2010-18 r 2017-20 2021^ 2020 2015-18
QB Garrett Gilbert P Michael Palardy QB Garrett Gilbert DB Cody Davis P Michael Palardy WR Lynn Bowden Jr. DL Davon Godchaux LB Raekwon McMillan LB Calvin Munson P Michael Palardy	2015-16^ 2014^ 0 S A N 2014^ 2013-17 2015^ M I A M I 2020-21 2017-20 2017-19 2019-21 2021	GELE	RB Taiwan Jones S RAMS QB Case Keenum 2014 TE Coach Rob Boras G Rodger Saffold OL Coach Aaron Krome PHINS T/G Bobby Hart DE Shaq Lawson	, 2015-16 2012-16 2010-18 r 2017-20 2021^ 2022
QB Garrett Gilbert P Michael Palardy QB Garrett Gilbert DB Cody Davis P Michael Palardy	2015-16^ 2014^ 0 S A N 2014^ 2013-17 2015^ M I A M I 2020-21 2017-19 2019-21 2021 2015-21		RB Taiwan Jones S RAMS QB Case Keenum 2014 TE Coach Rob Boras G Rodger Saffold OL Coach Aaron Krome P H I N S T/G Bobby Hart DE Shaq Lawson DT Jordan Phillips C/G Greg Mancz	, 2015-16 2012-16 2010-18 r 2017-20 2021^ 2020 2015-18
QB Garrett Gilbert P Michael Palardy L QB Garrett Gilbert DB Cody Davis P Michael Palardy WR Lynn Bowden Jr. DL Davon Godchaux LB Raekwon McMillan LB Calvin Munson P Michael Palardy WR DeVante Parker	2015-16^ 2014^ 0 S A N 2014^ 2013-17 2015^ M I A M I 2020-21 2017-20 2017-19 2019-21 2021		RB Taiwan Jones S RAMS QB Case Keenum 2014 TE Coach Rob Boras G Rodger Saffold OL Coach Aaron Krome PHINS T/G Bobby Hart DE Shaq Lawson DT Jordan Phillips	, 2015-16 2012-16 2010-18 r 2017-20 2021^ 2020 2015-18
QB Garrett Gilbert P Michael Palardy QB Garrett Gilbert DB Cody Davis P Michael Palardy WR Lynn Bowden Jr. DL Davon Godchaux LB Raekwon McMillan LB Calvin Munson P Michael Palardy WR DeVante Parker LB Jahlani Tavai LB Jamie Collins Sr.	2015-16^ 2014^ 0 S A N 2014^ 2013-17 2015^ M I A M I 2020-21 2017-20 2017-19 2019-21 2021 2015-21 D E T R 2019-20 2020-21		RB Taiwan Jones S RAMS QB Case Keenum 2014 TE Coach Rob Boras G Rodger Saffold OL Coach Aaron Krome P MINS T/G Bobby Hart DE Shaq Lawson DT Jordan Phillips C/G Greg Mancz	, 2015-16 2012-16 2010-18 r 2017-20 2021^ 2020 2015-18 2021
QB Garrett Gilbert P Michael Palardy QB Garrett Gilbert DB Cody Davis P Michael Palardy WR Lynn Bowden Jr. DL Davon Godchaux LB Raekwon McMillan LB Calvin Munson P Michael Palardy WR DeVante Parker LB Jahlani Tavai LB Jahlani Tavai LB Jamie Collins Sr. QB Garrett Gilbert	2015-16^ 2014^ 2014^ 2013-17 2015^ M I A M I 2020-21 2017-20 2017-19 2021-21 2021 2015-21 D E T R (2019-20 2020-21 2015^		RB Taiwan Jones S RAMS QB Case Keenum 2014 TE Coach Rob Boras G Rodger Saffold OL Coach Aaron Krome P H I N S T/G Bobby Hart DE Shaq Lawson DT Jordan Phillips C/G Greg Mancz I O N S S Dean Marlowe	, 2015-16 2012-16 2010-18 r 2017-20 2021^ 2020 2015-18 2021 2021
QB Garrett Gilbert P Michael Palardy QB Garrett Gilbert DB Cody Davis P Michael Palardy WR Lynn Bowden Jr. DL Davon Godchaux LB Raekwon McMillan LB Calvin Munson P Michael Palardy WR DeVante Parker LB Jahlani Tavai LB Jahlani Tavai LB Jahlani Tavai LB Jahlani Tavai EB Jahlani Tavai	2015-16^ 2014^ 0 S A N 2014^ 2013-17 2015^ M I A M I 2020-21 2017-20 2017-20 2017-21 2021 2015-21 D E T R C 2019-20 2020-21 2015^ 2018-20		RB Taiwan Jones S RAMS QB Case Keenum 2014 TE Coach Rob Boras G Rodger Saffold OL Coach Aaron Krome P H I N S T/G Bobby Hart DE Shaq Lawson DT Jordan Phillips C/G Greg Mancz I O N S S Dean Marlowe	, 2015-16 2012-16 2010-18 r 2017-20 2021^ 2020 2015-18 2021 2021
QB Garrett Gilbert P Michael Palardy QB Garrett Gilbert DB Cody Davis P Michael Palardy WR Lynn Bowden Jr. DL Davon Godchaux LB Raekwon McMillan LB Calvin Munson P Michael Palardy WR DeVante Parker LB Jahlani Tavai LB Jahlani Tavai LB Janie Collins Sr. QB Garrett Gilbert FB Advisor/OL Matt Patricia Off. Asst. Evan Rothsteir	2015-16^ 2014^ 0 S A N 2014^ 2013-17 2015^ M I A M I 2020-21 2017-20 2017-20 2017-21 2021 2015-21 D E T R C 2019-20 2020-21 2015^ 2018-20		RB Taiwan Jones S RAMS QB Case Keenum 2014 TE Coach Rob Boras G Rodger Saffold OL Coach Aaron Krome P H I N S T/G Bobby Hart DE Shaq Lawson DT Jordan Phillips C/G Greg Mancz I O N S S Dean Marlowe	, 2015-16 2012-16 2010-18 r 2017-20 2021^ 2020 2015-18 2021 2021
QB Garrett Gilbert P Michael Palardy QB Garrett Gilbert DB Cody Davis P Michael Palardy WR Lynn Bowden Jr. DL Davon Godchaux LB Raekwon McMillan LB Calvin Munson P Michael Palardy WR DeVante Parker LB Jahlani Tavai LB Jahlani Tavai LB Jahlani Tavai CB Jahlani T	2015-16^ 2014^ OSAN 2014^ 2013-17 2015^ MIAMI 2020-21 2017-20 2017-20 2017-20 2019-21 2019-21 2021-21 2019-20 2020-21 2015^ 2018-20 2018-20 2018-20 2018-20 2018-20 2018-20		RB Taiwan Jones S RAMS QB Case Keenum 2014 TE Coach Rob Boras G Rodger Saffold OL Coach Aaron Krome P H I N S T/G Bobby Hart DE Shaq Lawson DT Jordan Phillips C/G Greg Mancz I O N S S Dean Marlowe P Sam Martni ACKERS	, 2015-16 2012-16 2010-18 r 2017-20 2021^ 2020 2015-18 2021 2021 2021
QB Garrett Gilbert P Michael Palardy QB Garrett Gilbert DB Cody Davis P Michael Palardy WR Lynn Bowden Jr. DL Davon Godchaux LB Raekwon McMillan LB Calvin Munson P Michael Palardy WR DeVante Parker LB Jahlani Tavai LB Jahlani Tavai LB Janie Collins Sr. QB Garrett Gilbert FB Advisor/OL Matt Patricia Off. Asst. Evan Rothsteir	2015-16^ 2014^ 0 S A N 2014^ 2013-17 2015^ M I A M I 2020-21 2017-20 2017-20 2017-21 2021 2015-21 D E T R 2019-20 2020-21 2015^ 2018-20 2018-20		RB Taiwan Jones S RAMS QB Case Keenum 2014 TE Coach Rob Boras G Rodger Saffold OL Coach Aaron Krome P H I N S T/G Bobby Hart DE Shaq Lawson DT Jordan Phillips C/G Greg Mancz I O N S S Dean Marlowe P Sam Martni	, 2015-16 2012-16 2010-18 r 2017-20 2021^ 2020 2015-18 2021 2021
QB Garrett Gilbert P Michael Palardy QB Garrett Gilbert DB Cody Davis P Michael Palardy WR Lynn Bowden Jr. DL Davon Godchaux LB Raekwon McMillan LB Calvin Munson P Michael Palardy WR DeVante Parker LB Jahlani Tavai LB Jahlani Tavai LB Jahlani Tavai CH Jamie Collins Sr. QB Garrett Gilbert FB Advisor/OL Matt Patricia Off. Asst. Evan Rothsteir Asst. OL Billy Yates	2015-16^ 2014^ OSAN 2014^ 2013-17 2015^ MIAMI 2020-21 2017-19 2019-21 2019-21 2019-20 2015-21 DETR 2019-20 2018-20		RB Taiwan Jones S RAMS QB Case Keenum 2014 TE Coach Rob Boras G Rodger Saffold OL Coach Aaron Krome P HINS T/G Bobby Hart DE Shaq Lawson DT Jordan Phillips C/G Greg Mancz I O N S S Dean Marlowe P Sam Martni ACKERS WR Jake Kumerow C/G Greg Van Roten S Micah Hyde	2015-16 2012-16 2010-18 2017-20 2021 2020 2015-18 2021 2021 2013-19 2017-19 2012-13
QB Garrett Gilbert P Michael Palardy QB Garrett Gilbert DB Cody Davis P Michael Palardy WR Lynn Bowden Jr. DL Davon Godchaux LB Raekwon McMillan LB Calvin Munson P Michael Palardy WR DeVante Parker LB Jahlani Tavai LB Jahlani Tavai LB Jahlani Tavai LB Jahlani Tavai CB Garrett Gilbert FB Advisor/OL Matt Patricia Off. Asst. Evan Rothsteir Asst. OL Billy Yates CC DL Lawrence Guy WR Ty Montgomery II	2015-16^ 2014^ OSAN 2014^ 2013-17 2015^ MIAMI 2020-21 2017-19 2019-21 2019-21 2019-20 2015-21 DETR 2019-20 2018-20		RB Taiwan Jones S RAMS QB Case Keenum 2014 TE Coach Rob Boras G Rodger Saffold OL Coach Aaron Krome P HINS T/G Bobby Hart DE Shaq Lawson DT Jordan Phillips C/G Greg Mancz I O N S S Dean Marlowe P Sam Martni ACKERS WR Jake Kumerow C/G Greg Van Roten S Micah Hyde	, 2015-16 2012-16 2010-18 r 2017-20 2021^ 2020 2015-18 2021 2021 2013-19 2017-19 2012-13
QB Garrett Gilbert P Michael Palardy QB Garrett Gilbert DB Cody Davis P Michael Palardy WR Lynn Bowden Jr. DL Davon Godchaux LB Raekwon McMillan LB Calvin Munson P Michael Palardy WR DeVante Parker DE Jahlani Tavai LB Jahlani Tavai LB Jahlani Tavai LB Jahlani Tavai LB Jahlani Tavai LB Jahlani Tavai CM Garrett Gilbert FB Advisor/OL Matt Patricia Off. Asst. Evan Rothsteir Asst. OL Billy Yates CM DL Lawrence Guy WR Ty Montgomery II N E WR Lil'Jordan Humphrey WR Ty Montgomery II	2015-16^ 2014^ 2014^ 2013-17 2015^ MIAMI 2020-21 2017-20 2017-20 2017-21 2019-21 2019-21 2019-20 2020-21 DETR 2019-20 2020-21 DETR 2018-20 2018-20 2018-20 2018-20 2018-20 REENE 2011-12 2015-18 WORL 2019-21 2020-21		RB Taiwan Jones S RAMS QB Case Keenum 2014 TE Coach Rob Boras G Rodger Saffold OL Coach Aaron Krome D H I N S T/G Bobby Hart DE Shaq Lawson DT Jordan Phillips C/G Greg Mancz . I O N S S Dean Marlowe P Sam Martni P Sam Martni P Sam Martni A C K E R S WR Jake Kumerow C/G Greg Van Roten S Micah Hyde S S A I N T S WR Jake Kumerow C I A N T S	, 2015-16 2012-16 2010-18 r 2017-20 2021 2020 2015-18 2021 2021 2013-19 2013-19 2012-13 2013-16 2020
QB Garrett Gilbert P Michael Palardy QB Garrett Gilbert DB Cody Davis P Michael Palardy WR Lynn Bowden Jr. DL Davon Godchaux LB Raekwon McMillan LB Calvin Munson P Michael Palardy WR DeVante Parker LB Jahlani Tavai LB Jahlani Tavai LB Jahlani Tavai LB Jahlani Tavai CB Jahlani Tavai LB Jahlani Tavai LB Jahlani Tavai CB Garrett Gilbert FB Advisor/OL Matt Patricia Off. Asst. Evan Rothsteir Asst. OL Billy Yates CC DL Lawrence Guy WR Ty Montgomery II N E WR Lil'Jordan Humphrey	2015-16^ 2014^ OSAN 2014^ 2013-17 2015^ MIAMI 2020-21 2017-19 2019-21 2019-21 2019-20 2019-20 2018		RB Taiwan Jones S RAMS QB Case Keenum 2014 TE Coach Rob Boras G Rodger Saffold OL Coach Aaron Krome P M I N S T/G Bobby Hart DE Shaq Lawson DT Jordan Phillips C/G Greg Mancz S Dean Marlowe P Sam Martni P Sam Martni P A C K E R S WR Jake Kumerow C/G Greg Van Roten S Micah Hyde S SAINTS	2015-16 2012-16 2010-18 2017-20 2021 2020 2015-18 2021 2021 2021 2013-19 2012-13 2013-16 2020 2020



	NEW 1	YORK JETS
OL Conor McDermott	2019-22	DE Shaq Lawson 2019
P H	ILADE	LPHIA EAGLES
WR Nelson Agholor DB Jalen Mills	2015-19 2016-20	G/C Ryan Bates 2019^
S A	N FRA	NCISCO 49ERS
WR Kendrick Bourne OL Trent Brown QB Brian Hoyer	2017-20 2015-17 2017	QB Matt Barkley 2017^
TAN	1PA BA	Y BUCCANEERS
K Nick Folk	2017	G/T Justin Murray 2017^
٦	ENNES	SSEE TITANS
TE Jonnu Smith	2017-20	DT DaQuan Jones 2014-20 T/G David Quessenberry 2018-21 G Rodger Saffold 2019-21
W A S I	HINGTO	ON COMMANDERS
QB Garrett Gilbert	2021	DT Tim Settle 2018-21

WORTH NOTING

Buffalo Bills Assistant Offensive Line Coach, Ryan Wendell, was originally signed by the New England Patriots in 2008 as undrafted free agent. He spent the first season on the practice squad and was elevated to the active roster during the 2009 season. He played in 15 games in the 2010 season and started in the final two games. In 2012, counting special teams, he played a total of 1,379 snaps, the most of any NFL player. He transitioned to right guard in 2014 and was part of the offensive lien that won Super bowl XLIX.

Patriots offensive lineman Connor McDermott spent three seasons with the Bills. He appeared in eight games. He was originally a sixth-round draft pick of the Patriots in 2017 and was claimed by Buffalo after being released by the Patriots.





Player OL 2017-19

Connor McDermott

Player OL 2022-

DOLPHINS TIES TO NEW ENGLAND

LB Tyler Matakevich	Hometown: East Haven, CT High School: St. Joseph	-
LB Matt Milano	College: Boston College	لجمي
TE Tommy Sweeney	College: Boston College	
WR Isaiah Coulter	College: Rhode Island	
T Ryan Van Demark	College: Connecticut	
S&C Eric Ciano	College: Springfield College	1-2
Asst. S&C Hal Luther	College: Springfield College	En la
S Coach Jim Salgado	Coach: Western Connecticut Coach: Boston College Coach: Northeastern	from and

7 -6	
	DB De
J L	RBC I
A start	S&C A
f f som	Senior
	CBC N
	R&A I

PATRIOT TIES TO NEW YORK		
DB Devin McCourty	Hometown: Nyack, New York	
RBC Ivan Fears	Coached: Syracuse 1980-90	
S&C Asst. Deron Mayo	College: Hofstra 2007-09	
Senior Advisor Matt Patricia	Hometown: Sherrill, NY High School: Vernon-Verona-Sherrill College: RPI 1992-95 Coached: RPI 1996 Coached: Syracuse 2001-03	
CBC Mike Pellegrino	Hometown: Oakdale, NY High School: Connetquot HS	
R&A Evan Rothstein	Hometown: Merrick, NY High School: John F. Kennedy HS College: SUNY Cortland 2006-09 Coaching: Syracuse 2010-11	
Owner Robert Kraft	College: Columbia Class of 1963	



TEAM NOTES...

The Patriots enter this week with 37 sacks, second in the NFL to the 45 sacks by Dallas. The Patriots are on pace to finish with 57 sacks. If the Patriots continue the current pace they will finish tied for the third-most sacks in team history to the 66 in 1963. The most sacks the team has had under Bill Belichick is 49 sacks in 2015.

MOST SACKS IN NEW ENGLAND HISTORY

Sacks	Year
66	1963
58	1977
57	1979

- The Patriots enter this week tied with Miami with a 2-1 record in AFC East play and will look to improve to a 3-1 mark with a victory this week against Buffalo.
- New England enters this week tied for third with Pittsburgh and the NY Jets with 12 interceptions, trailing the 15 by Philadelphia and the 13 by Buffalo. The Patriots have led the NFL in interceptions four times (2020- tied with 19), 2019 (25), 2010 (25) and 2003 (29).

DB DEVIN MCCOURTY

WHAT TO LOOK FOR...

• S Devin McCourty will play in his 200th NFL game on Thursday against the Bills. He has started every game he has played (199) and is third in team history in starts and 6th in team history in games played.

MOST GAMES STARTED IN NEW ENGLAND HISTORY

Player	Games Started
Tom Brady	283
Bruce Armstrong	212
Devin McCourty	199
John Hannah	183

MOST GAMES PLAYED IN NEW ENGLAND HISTORY

Player	Games Played
Tom Brady	285
Matthew Slater	217
Bruce Armstrong	212
Julius Adams	206
Stephen Gostkow	ski 204
Devin McCourty	199



McCourty enters this week tied with Harrison Smith for the most interceptions among all active NFL players with 33. McCourty, Harrison Smith, Marcus Peters and Patrick Peterson are the only active players

with at least 30 interceptions. The Patriots are 26-4 when McCourty has a pick in a regular season game. McCourty's 33 interceptions are third in team history to the 36 by Ty Law and Raymond Clayborn.

ACTIVE PLAYERS WITH THE MOST INTERCEPTIONS

Player	Interceptions
Devin McCourty	33
Harrison Smith	33
Marcus Peters	32
Patrick Peterson	32

PATRIOTS ALL-TIME INTERCEPTION LIST

Player	Interceptions
Ty Law	36
Raymond Clayborn	36
Devin McCourty	33
Ron Hall	29
Fred Marion	29
Roland James	29
Mike Haynes	28

McCourty's 551 return yards are third in team history. He needs five return yards to move past Clayborn for second on the all-time team list.

PATRIOTS ALL-TIME INTERCEPTION YARDAGE LEADERS

Seasons	Interception Yards
1995-2004	583
1977-89	555
2010-presen	it 551
1961-67	476
1982-91	457
	1995-2004 1977-89 2010-presen 1961-67

 McCourty has 39 career takeaways and needs one more to become the fourth Patriots player with 40 total takeaways, tying Ty Law for third in franchise history.



MOST TAKEAWAYS IN PATRIOTS HISTORY

Player	Total Takeaways
Raymond Clayborn	44 (36 INT, 8 FR)
Fred Marion	42 (29 INT, 13 FR)
Ty Law	40 (36 INT, 4 FR)
Devin McCourty	39 (33 INT, 6 FR)
Roland James	36 (29 INT, 7 FR)
Mike Haynes	35 (28 INT, 7 FR)

K NICK FOLK

WHAT TO LOOK FOR...

- K Nick Folk enters this week in 8th place on New England's all-time scoring list with 407 total points and needs two points to move past Stanley Morgan (408) into 7th place on the all-time list. Tony Franklin is in 6th place with 442 total points.
- Folk enters this week with 56 straight field goals under 40 yards. His last miss under 40 yards was a 21-yard field goal attempt on Oct. 12, 2017 vs. New England when he played for Tampa Bay. The NFL record for most consecutive field goals made under 40 yards is 70 by Baltimore's Justin Tucker (2016-2020).
- Folk is tied with Justin Tucker for the NFL lead with 24 field goals and is on pace to finish the season with 37 field goals, which would be a career-high. His previous high was the 36 field goals he had in 2021. If Folk connects on 30 field goals in 2022, he would become one of six NFL players with at least five seasons with 30 field goals.

MOST SEASONS WITH 30 FIELD GOALS

Player	Seasons
Justin Tucker	7
Stephen Gostkows	ki 5
Robbie Gould	5
John Carney	5
David Akers	5
Nick Folk	4
Graham Gano	4
Adam Vinatieri	4
Matt Prater	4
Jay Feely	4
Matt Stover	
Matt Brvant	4

DB JALEN MILLS

WHAT TO LOOK FOR...

• DB Jalen Mills has two interceptions so far in 2022. He needs one more interception this year to match his career-high of three interceptions that he had in 2017 with Philadelphia.









WHAT TO LOOK FOR...

RB Rhamondre Stevenson enters this week third in the NFL among running backs with 50 receptions and fourth in the NFL with 359 receiving yards.

MOST RECEPTIONS BY A RUNNING BACK IN 2022

<u>Player</u>	Receptions
Austin Ekeler	80
Christian McCaffrey	58
Rhamondre Stevenso	n 50

MOST RECEIVING YARDS BY A RUNNING BACK IN 2022

Player I	Receiving Yards
Austin Ekeler	497
Christian McCaffrey	/ 479
Alvin Kamara	422
Rhamondre Stever	1son 359

Stevenson has averaged 6.0 yards per carry in two games so far in 2022 with a 6.1 average (12-73) vs. Baltimore (9/25) and a 6.4 average (25-161) vs. Detroit (10/9). The last Patriots player to have three games averaging 6.0-yards per carry in a single season was Dion Lewis in 2017. The most games in a season for the Patriots with a 6.0-yard average is RB Carl Garrett with four games in 1969.





DB MARCUS JONES

WHAT TO LOOK FOR...

- Rookie Marcus Jones, who won the 2021 Paul Hornung Award as the nation's most versatile player after returning two punts and two kickoff returns for a touchdown in college in 2021, ranks first in the NFL with 680 total return yards (294 punt return yards and 386 kickoff return yards).
- Jones is second in the NFL with a 25.7-yard kickoff return average and second in the NFL with a 15.5 punt return average

MOST TOTAL RETURNS YARDS IN THE NFL

Player	Total Return Yards
Marcus Jones	
Kene Nwangwu	

HIGHEST KICKOFF RETURN AVERAGE (MINUMUM OF 10 RETURNS)

Player	Kickoff Return Average
Kene Nwangwu	
Marcus Jones.	

HIGHEST PUNT RETURN AVERAGE (MINIMUM OF 10 RETURNS)

Player	Punt Return Average
Avery Williams.	
Marcus Jones.	

-Jones returned a punt 84 yards for a touchdown in the win against the Jets on Nov. 20. He will look to

become the first Patriots player to ever return a kickoff for a touchdown and punt for a touchdown in the same season and the first NFL player to accomplish the feat since 2019 when Jamal Agnew did so for Detroit.





WR DEVANTE PARKER

WHAT TO LOOK FOR ...

WR DeVante Parker is averaging 20.0 yards per reception (21 receptions for 420 yards). The last Patriots player
to average over 20 yards a reception was Rob Gronkowski in 2016 with a 21.6-yard average. The highest average in a single season for New England was Stanley Morgan in 1978 with a 24.1-yard average. Parker's career
high was in 2015 as a rookie in Miami when he averaged 19.0 yards per reception.

LB MATTHEW JUDON

WHAT TO LOOK FOR...

- LB Matthew Judon is leading the NFL with a career-high 13 sacks and is on pace to finish with 20 sacks. A
 player has finished with 20 sacks in a season 13 times. The Patriots have never had a player lead the NFL in
 sacks.
- Andre Tippett is the only Patriots player that has had more sacks in a season than Judon. Tippett had 18.5 sacks in 1984 and 16.5 sacks in 1985.

MOST SACKS IN NFL HISTORY

Player	Sacks	<u>Season</u>
Michael Strahan	22.5	2001
T.J. Watt	22.5	2021
Jared Allen	22	2011
Mark Gastineau	22	1984
Justin Houston	22	2014

MOST SACKS IN PATRIOTS HISTORY

<u>Player</u>	Sacks	<u>Season</u>
Andre Tippett	18.5	1984
Andre Tippett	16.5	1985
Matthew Judon	13.0	2022
Matthew Judon	12.5	2021
Chandler Jones	12.5	2015
Mike Vrabel	12.5	2007
Andre Tippett	12.5	1987

• Judon has recorded three games with at least two sacks in a game in 2022. The team record is six games with at least two sacks by Andre Tippett in 1984. The NFL record is eight games by Reggie White with Philadelphia in 1987. Micah Parsons from Dallas has six such games so far in 2022.





WR TYQUAN THORNTON

WHAT TO LOOK FOR...

• WR Tyquan Thornton scored on a 19-yard touchdown run at Cleveland on Oct. 16, 2022. He is the sixth Patriots wide receiver to score on a touchdown run and first since Cordarrelle Patterson in 2018. If Thornton has a rushing touchdown this week he will become the first Patriots wide receiver with two rushing touchdowns in the same season and would join Darryl Stingley as the only other Patriots wide receiver with two rushing touchdowns for his Patriots career.

RUSHING TOUCHDOWNS BY A PATRIOTS RECEIVER (REGULAR SEASON)

Tyquan Thornton – 19-yard run at Cleveland on Oct. 16, 2022 Cordarrelle Patterson – 5-yard touchdown run vs. Green Bay on Nov. 4, 2018 David Patten – 29-yard touchdown run at Indianapolis on Oct. 21, 2001 Irving Fryar – 8-yard touchdown run at Seattle on Nov. 17, 1985 Darryl Stingley – 34-yard touchdown run vs. Kansas City on Sept. 18, 1977 Darryl Stingley – 23-yard touchdown run vs. Baltimore on Oct. 6, 1974



LAST GAME AT MINNESOTA VIKIN<mark>gs</mark>

NOVEMBER 24, 2022 · U.S. BANK STADIUM

MINNESOTA 33, NEW ENGLAND 26

	1	2	3	4	Final
New England Patriots	10	6	10	0	26
Minnesota Vikings	7	9	7	10	33

TEAM NOTES

PATRIOTS SCORE OPENING DRIVE TOUCHDOWN TO RE-CORD FIRST 1ST QUARTER TOUCHDOWN IN 2022

QB Mac Jones completed a 34-yard touchdown to WR Nelson Agholor in the first quarter to culminate a 5-play, 75-yard opening drive for the Patriots first touchdown in the first quarter of the 2022 season. The last time the Patriots scored a touchdown on their opening drive was at Miami on 1/9/22.

PATRIOTS ALLOW FIRST KICK RETURN FOR A TOUCHDOWN SINCE 2010

The Patriots allowed a kickoff return for a touchdown for the first time since 2010, breaking a streak of 200 games without allowing a kickoff returned for a touchdown. C.J. Spiller returned a kick 95 yards for a touchdown vs. Buffalo on Sept. 26, 2010. Minnesota RB Kene Nwang-wu had a 97-yard return in the third quarter.

NDIVIDUAL NOTES

MAC JONES SETS CAREER-HIGH WITH 382 YARDS PASSING

QB Mac Jones set a career-high with 382 yards passing against Minnesota for his second 300-yard game of the 2022 season. Jones previous best was 321 yards vs. Baltimore on Sept. 25, 2022. Jones finished 28-of-39 (.718) for 382 yards with two touchdowns for a passer rating of 119.8.

MAC JONES HAD TWO TOUCHDOWNS OF 30 YARDS OR MORE

Jones had two touchdown passes of more than 30 yards, completing a 34-yard touchdown pass to WR Nelson Agholor and a 37-yard touchdown pass to TE Hunter Henry. His four passes of 30 or more yards against Minnesota are the most he has had in one game, besting the three he had vs. Baltimore on Sept. 25, 2022 and at Miami on Jan. 9, 2022.

RHAMONDRE STEVENSON SET CAREER HIGHS IN RECEP-TIONS AND RECEIVING YARDS

RB Rhamondre Stevenson set career highs in receptions and receiving yards after finishing with 9 receptions for 76 yards. His previous high in receptions was 8 vs. Chicago on Oct. 24, 2022 and his previous high in receiving yards was 72 yards on Oct. 30, 2022 at the New York Jets.

JONATHAN JONES HAS CAREER-LONG 55-YARD INTERCEP-TION RETURN

CB Jonathan Jones tied a career-high with his third interception of the season and returned it for a career-long of 55-yards to the Minnesota 17-yard line in the first quarter. His previous long was a 28yard return vs. Indianapolis on Oct.4, 2018. Jones also had three interceptions in 2018. Jones's pick helped set up a 34-yard field goal.

NICK FOLK BECOMES THE FIFTH NEW ENGLAND PLAYER TO REACH 100 CAREER FIELD GOALS

K Nick Folk kicked four field goals (34, 46, 23 and 25) to become the fifth New England player to reach 100 career field goals.

MOST FIELD GOALS IN NEW ENGLAND HISTORY

Player	Field Goals
Tom Brady	285
Stephen Gostkows	ski 374
Adam Vinatieri	263
Gino Cappelletti	
John Smith	128
Nick Folk	100
Tony Franklin	
Matt Bahr	55

FOLK EXTENDS MARK FOR CONSECUTIVE FIELD GOALS UNDER 40 YARDS

Folk extended his streak to 56 straight field goals under 40 yards with a 34-yard field goal in the first quarter, a 23-yard field goal in the second quarter and a 25-yard field goal in the third quarter. His last miss under 40 yards was a 21-yard field goal attempt on Oct. 12, 2017 vs. New England when he played for Tampa Bay. The NFL record for most consecutive field goals made under 40 yards is 70 by Baltimore's Justin Tucker (2016-2020).

FOLK HAD HIS FOURTH GAME IN 2022 WITH AT LEAST FOUR FIELD GOALS

Folk was successful on four field goals against Minnesota. It marks the fourth time in 2022 that he has kicked four or more field goals in a game. He had five field goals vs. Detroit (10/9) and at the New York Jets (10/30) and also had four field goals vs. Indianapolis (11/6).

HUNTER HENRY SCORES ON LONGEST TOUCHDOWN OF HIS CAREER; SECOND 30-YARD TD OF 2022

TE Hunter Henry scored on the longest touchdown of his career with a 37-yard touchdown reception in the third quarter. His previous long was a 31-yard touchdown reception vs. Cleveland on Oct. 16, 2022.

MARCUS JONES HAD HIS LONGEST KICKOFF RETURN

Rookie returner Marcus Jones had a season-long 46-yard kickoff return in the second quarter. His previous best was a 37-yard return at Green Bay on Oct. 2. Jones entered the game second in the NFL with a 24.3-yard kickoff return average.

MCCOURTY NEARING 200 CAREER STARTS

McCourty has started every game he has played (199) and is third in team history in starts and 6th in team history in games played. Only 89 NFL players have started 200 games and only 23 have started 200 games with one team.

MOST GAMES STARTED IN NEW ENGLAND HISTORY

Player	Games Played
Tom Brady	283
Bruce Armst	rong 212
Devin McCo	ourty 199
John Hanna	h 183

MOST GAMES PLAYED IN NEW ENGLAND HISTORY

Player	Games Played
Tom Brady	285
Matthew Slate	r 217
Bruce Armstro	ng 212
Julius Adams	206
Stephen Gostk	owski 204
Devin McCour	ty 199

PATRIOTS projected contributors: defense

DEATRICH WISE JR. | 6-5 | 275 | ARKANSAS

- Named a defensive team captain for the first time in his career in 2022. Named the 2022 Ron Burton Award winner for his community service.
- Selected in the fourth round of the 2017 NFL Draft by the Patriots and re-signed with New England in 2021.
- Has two brothers who play football, Daniel (DT, Washington Commanders) and Solomon (DB. Philadelphia Stars of the USFL).

LAWRENCE GUY SR. 6-4 | 315 | ARIZONA STATE

- Twelve-year NFL veteran with stints with the Packers, Colts, Chargers and Ravens.
- Three-time honorable mention All-Pac-10 selection at Arizona State.
- Was named to the Patriots All-Decade team for the 2010's.
- Was named the 2021 Ron Burton Award winner

DAVON GODCHAUX | 6-3 | 311

- Fifth-round pick by the Dolphins out of LSU.
- Calls former Patriots nose tackle Vince Wilfork a "mentor" after training with him this offseason in South Florida.
- His hometown of Plaquemine, Louisiana honored him in 2017 by making May 9th "Davon Godchaux Dav'
- Started his own clothing brand called, Chauxdown, built around fitness and street fashion

CARL DAVIS JR. | 6-5 | 320 | IOWA

- Spent time with Baltimore, Cleveland, Indianapolis and Jacksonville before New England signed him to the 53-man roster from the Jaguars practice squad in 2020.
- Has been a regular in the New England defensive line rotation.
- Originally a third-round draft pick by Baltimore out of Iowa in 2015.

MATT JUDON | 6-23 | 261 | GRAND VALLEY STATE

- Drafted by the Ravens in the fifth round of the 2016 NFL Draft out of Grand Valley State.
- Selected to the Pro Bowl each of the last three seasons.
- Signed with the Patriots in 2021 an unrestricted free agent.
- Chose number 9 in New England to represent his nine siblings.
 - Set new single-season personnel career with an NFL-leading 13 sacks in 2022.

JA'WHAUN BENTLEY | 6-2 | 244 | PURDUE

- Drafted by the Patriots in the fifth round of the 2018 NFL draft and was re-signed this offseason.
- Set new single-season personnel career-high in total tackles (108) and forced fumbles (3) in 2021.
- Was the first three-time captain in Purdue history. Named a defensive team captain for the second time in 2022 after also serving as a captain in 2020.

JAHLANI TAVAI | 6-2 | 246 | HAWAII

- Originally drafted by Detroit in the second round of the 2019 NFL draft out of Hawaii. Was signed to the New England Patriots 53-man roster in October of the 2021 sea-
- son after spending time on the practice squad Comes from an athletic family: older brother J.R. is a former Tennessee Titans linebacker and younger brother, Justis plays along the defensive line for Hawaii. Also has multiple cousins playing professional rugby

DEVIN MCCOURTY | 5-10 | 195 | RUTGERS

- Named captain every year since 2011, his second season in the NFL.
- Was named to the Patriots 2010's All-Decade team as a safety.
- Has started every game he has played in since entering the NFL.
- Returned two kickoffs last season for the first time since 2017.

ADRIAN PHILLIPS | 5-11 | 210 | TEXAS

- Led the team in tackles in 2021 (107), his first season with the Patriots.
- An extremely versatile defensive player, Phillips made the Pro Bowl as a special teamer in 2018 with the Chargers.
- Scored his first career touchdown in 2021 after returning an interception 26 vards against the Los Angeles Chargers.

24

Phillips' wife, Camille, is a pediatrician, joining Shahrzad Slater, wife of Matthew Slater, and Michelle Powell, wife of Devin McCourty, as other Patriots wives in the medical field.

JALEN MILLS | 6-0 | 191 DB

2 Signed with the Patriots prior to the 2021 season after spending his first five years with Philadelphia

Totaled nine tackles and two passes defended in Super Bowl LII against the Patriots

- Nicknamed the Green Goblin.
- . Wears No. 2 to honor his late uncle Uhkoto

JONATHAN JONES | 5-10 | 190

DB 31 Has emerged as a top slot cornerback after

DB

- originally signing in New England as a rookie free agent in 2016 out of Auburn. Played 71% of defensive snaps and 42%
- of special teams snaps in 2020 Played in all 19 games of the 2016 and
- 2018 Super Bowl Championship seasons.
- Established the Jonathan Jones Next Step Foundation Inc. which aims to empower the vouth





- first starting the season on the 53-man roster
- Has one interception in each of his first three seasons in the league.
- Walked on at Washington but quickly found a role on the team playing in 11 games his true freshman season.







8

91

93

9)

98

DL

DL

R













85

PATRIOTS PROJECTED CONTRIBUTORS: OFFENSE

QB 10

37

38

76



RB

RB

G

G

TE



MAC JONES | 6-3 | 214 | ALABAMA

- Was the Patriots first-round draft pick in the 2021 NFL Draft out of Alabama. Jones led all rookie quarterbacks with 3,801 passing yards in 2021, the fifth-highest total by a rookie quarterback.
- Jones' 10 wins are the most in a season by a Patriots rookie quarterback. Jones was named an offensive team captain in 2022.
- Jones was named to the PFWA All-Rookie Team as well as his first Pro Bowl.
- DAMIEN HARRIS | 5-11 | 213 | ALABAMA
- · Third-round draft pick out of Alabama in 2019.
- Harris had a team-leading 15 rushing touchdowns in 2021. That tied for second in the NFL for most rushing touchdowns.
- Harris had 929 yards rushing with 15 TDs in 2021, moving past the 641 yards and 5 TDs he had in 2020.

RHAMONDRE STEVENSON | 6-0 | 230 | OKLAHOMA

- Played in 12 games with two starts and finished with 606 rushing yards on 133 attempts with five touchdowns and 14 receptions for 123 yards.
- Scored his first NFL touchdown on a 1-yard run vs. Dallas (10/17).
- Compiled two 100-yard performances against Cleveland and Jacksonville as a rookie. He scored two touchdowns in each game.

ISAIAH WYNN | 6-2 | 310 | GEORGIA

- Drafted 23rd overall in 2018, but missed his rookie season after he was placed on IR.
- Played in 16 games with 15 starts at left tackle last season. Helped an offensive line that produced the eighth ranked rushing attack.

MIKE ONWENU | 6-3 | 350 | MICHIGAN

- Selected in the sixth round of the 2020 NFL Draft and started all 16 games.
- Earned a spot on the PFWA All-Rookie Team and Pro Football Focus ranked him as the eighth-best tackle in the NFL.
- Played in 16 of the 17 regular season games with eight starts last season, four at left guard, three at right tackle and one at tackle eligible

DAVID ANDREWS | 6-3 | 300 | GEORGIA

- Signed as a rookie free agent in 2015 and has played in 97 games and started 94 at center.
- Two-time Super Bowl winner with the Patriots.
- Has been named team captain the last six seasons (2017-22).
- Was named to the Patriots All-Decade 2010's team at center.
- Led the team in snaps last season (1040).

COLE STRANGE | 6-5 | 305 | CHATTANOOGA

- Was the Patriots first-round draft pick in 2022 NFL Draft out of Chattanooga. 2021 All-America First Team: Stats Perform, AFCA, Walter Camp, HERO
- Sports & Phil Steele.
- Part of an offensive line that tied the school record with only nine sacks allowed.
- The first Patriots player drafted out of Chattanooga since 1996. Also the highest drafted player from Chattanooga.

TRENT BROWN | 6-8 | 370 | FLORIDA

- Has 79 total career starts 51 at right tackle and 28 at left tackle.
- Won Super Bowl LIIII with the Patriots as the team's starting left tackle.
- Traded to New England prior to last season for the second time in his career and is the starting right tackle.

HUNTER HENRY | 6-5 | 250 | ARKANSAS

- Signed with the Patriots prior to the 2021 season as an unrestricted free agent after spending the first five years of his career in Los Angeles with the Chargers
 - Set a single season career-high mark with 9 receiving touchdowns in 2021. He tied for the NFL lead among tight ends.
 - Coach Belichick has been following Henry's career since the tight end was in high school at Pulaski Academy in Little Rock, Ark., from 2009 to 2013. Belichick has a relationship with Henry's former high school coach. Kevin Kelley,
- Henry wears No. 85, which is a tribute to his former teammate and legendary tight end. Antonio Gates.

JAKOBI MEYERS | 6-2 | 200 16

Signed by New England as an undrafted free agent out North

WR



Carolina State University in 2019. Coming off his best season to date, Meyers set new career highs for receptions (83), receiving yards (866), touchdowns (2), and longest reception (39). He has led the team in receptions and receiving yards for the past two seasons. In 2020 he had 59 receptions and 729 receiving yards.

Played quarterback in high school and threw two touchdown passes in 2020. He also completed two passes for 45 yards last season.

NELSON AGHOLOR | 6-0 | 198 WR 15

Born in Lagos, Nigeria; one of only nine active Nigerian-born players in the NFL.



- Spent four seasons in Philadelphia after being selected by the Eagles in the first round of the 2015 NFL Draft and one season with Las Vegas in 2020.
- Recorded nine receptions for 84 yards for the Eagles in Philadelphia's Super Bowl LII victory over New England.
- Played in 15 games with 13 starts and recorded 37 receptions for 473 receiving yards and three touchdown receptions in 2021

DEVANTE PARKER | 6-3 | 219 WR 80

1st-round pick (14th overall) by Miami in the 2015 NFL Draft.



- Acquired by New England in a trade with the Dolphins on April 5, 2022.
- His best statistical season was in 2019 when he finished with 72 receptions for 1,202 yards and nine touchdowns. Last season. Parker started eight of the 10 games that he played and finished with 40 receptions for 515 yards with two touchdowns.

JONNU SMITH | 6-3 | 248





TΕ

- Had 28 receptions for 294 yards and one touchdown in 2021.
 - Played a major role in the blocking game last season. Including serving as a blocker for three of the Patriots four rushing touchdowns against Jacksonville (1/2).
 - In 2020 he had his best NFL season with 41 receptions for 448 yards and eight touchdowns. @PATRIOTS
















ROBERT KRAFT CHAIRMAN & CEO



CONFERENCE

THE MOST BY ANY SINGLE OWNER IN PRO FOOTBALL HISTORY

FASTEST OWNER IN NFL HISTORY TO REACH **300 WINS**

23-YEAR Season ticket holder Before buying the team in 1994

Under Kraft's leadership since he purchased the team in 1994, the Patriots have experienced one of the most dramatic turnarounds in the history of sports. Kraft has led the two most dominant decades in NFL history in terms of overall wins – 141 (2010-19) and 126 (2000-09). Kraft is the most successful owner since he purchased the team in 1994 in terms of wins (347), division titles (19), winning percentage (.682), playoff wins (33) and playoff seasons (22).



Since Robert Kraft purchased the team in 1994, the Patriots have experienced one of the most dramatic turnarounds in the history of sports. In his 28 seasons of ownership, he has transformed one of the league's least successful clubs into what many observers view as a model NFL franchise. In the five seasons immediately preceding his purchase (1989-93), the Patriots were a moribund team, winning just 19 of 80 games (.238 pct.), the worst record in the NFL over that span. When he bought the franchise on Jan. 21, 1994, Kraft announced his intention



to bring a championship to New England, a tall order considering the team's previous success rate. But under Kraft's leadership, the Patriots have won more division titles (19), conference crowns (10) and Super Bowl championships (6) than any other NFL team. Additionally, the Patriots have achieved the most winning seasons (24) and are tied with Pittsburgh for the fewest losing seasons (3) since Kraft assumed ownership beginning in 1994. Super Bowl LIII was the 10th Super Bowl appearance since Kraft purchased the team, a period during which no other team has appeared in more than four Super Bowls. In Kraft's 28 seasons, the Patriots have qualified for the playoffs 22 times, more than doubling the franchise's accomplishments during its first 34 seasons, and finished with a winning record 24 times.

SINCE ROBERT KRAFT PURCHASED THE TEAM IN 1994

TOTAL VICTORIES SINCE 1994 (REGULAR SEASON)

New England Patriots	
Green Bay Packers	

TOTAL VICTORIES SINCE 1994 (INCL. POSTSEASON)

New England Patriots	
Green Bay Packers	
Pittsburgh Steelers	
Indianapolis Colts	

MOST HOME VICTORIES SINCE 1994 (INCL. POSTSEASON)

New England Patriots	196
Green Bay Packers	. 187
Pittsburgh Steelers	. 175
Minnesota Vikings	.160

WINNING PERCENTAGE SINCE 1994 (INCL. POSTSEASON)

TEAM	W	L	Τ	Pct.
New England Patriots	347	162	0	.682
Green Bay Packers	314	186	2	.627
Pittsburgh Steelers	306	186	3	.621
Indianapolis Colts	281	210	1	.572

PLAYOFF WINNING PERCENTAGE SINCE 1994

TEAM	W	L	τ	Pct.
New England Patriots	33	16	0	.673
Los Angeles Rams	13	7	0	.650
Denver Broncos	14	9	0	.609
Baltimore Ravens	16	11	0	.593
San Francisco 49ers	16	11	0	.593

SUPER BOWL CHAMPIONSHIPS SINCE 1994

New England Patriots	6
Denver Broncos	
Baltimore Ravens	2
Green Bay Packers	2
Los Angeles Rams	
Pittsburgh Steelers	
N.Y. Giants	
Tampa Bay Buccaneers	2

CONFERENCE CHAMPIONSHIPS SINCE 1994

New England Patriots	10
Pittsburgh Steelers	
Denver Broncos	
Los Angeles Rams	
Green Bay Packers	
N.Y. Giants	
San Francisco 49ers	
Seattle Seahawks	

DIVISION CHAMPIONSHIPS SINCE 1994

New England Patriots	19
Green Bay Packers	
Pittsburgh Steelers	14
Indianapolis Colts/Kansas City Chiefs	10

PLAYOFF VICTORIES SINCE 1994

New England Patriots	
Green Bay Packers	
Pittsburgh Steelers	
Baltimore/San Francisco	

PLAYOFF VICTORIES ALL TIME

Rooney Family, Pittsburgh (1933-present)	36
Green Bay Packers (1919-present)	36
Robert Kraft, New England Patriots (1994-present)	33

PLAYOFF GAMES PLAYED SINCE 1994

New England Patriots	
Green Bay Packers	
Pittsburgh Steelers	
C C	

PLAYOFF SEASONS SINCE 1994

New England Patriots	
Green Bay Packers	
Indianapolis Colts	
Pittsburgh Steelers	

DYNASTY VS. DYNASTY

Of all the great teams throughout the Super Bowl era, the New England Patriots and the San Francisco 49ers have set a standard of extended excellence above all of the others.

PATRIOTS (2001-2019)

49ERS (1981-98)

	-	
5	Super Bowl Appearances	9
5	Super Bowl Titles	6
10 in 18 years	Conference Title Games	13 in 19 years
22-11 (.667)	Playoff Record	
13	Division Titles	17
16	Playoff Seasons	17
207-72-1 (.741)	Regular Season Record	232-72 (.763)
108	Pro Bowl Selections	94
21 in 18 years	Home Playoff Games	24 in 19 years
13 in 18 years	First-Round Byes	13 in 19 years
4 in 18 years	Playoff One-and-Dones	3 in 19 years
122 (1990-99)	Most Wins in a Decade	141 (2010-19)

	Pre-Kraft	Pre-Kraft	Kraft Era
	1960-93	1989-93	1994-21
Overall Record	225-276-9	19-61	347-162
Winning Pct.	.450	.238	.682
Super Bowl Titles	0	0	6
Conference Titles	1	0	10
Division Titles	3	0	19
Playoff Seasons	6	0	22
Playoff Record	4-6		33-16
Home Playoff Games	1	0	27
Home Playoff Record	O-1		23-4

WHAT TO KNOW

Robert Kraft has 33 career postseason wins as an owner, third most in NFL history behind the Rooney Family in Pittsburgh (36) and the Green Bay Packers (36). Kraft needs three postseason wins to match the Rooney family and the Green Bay Packers for the most postseason wins in NFL history.

The 2022 Week 2 game at Pittsburgh was Kraft's 500th game as owner of the New England Patriots.



ROBERT KRAFT CHAIRMAN 8 CEO

The 2018 AFC Championship marked the 10th conference championship for Robert Kraft as Patriots owner. His 10 conference crowns are more than any other owner in the Super Bowl Era (since 1966).

MOST CONFERENCE CHAMPIONSHIPS BY AN OWNER IN SUPER BOWL ERA

Owner	TEAM	#	SEASONS	SUPER BOWL APPEARANCES
Robert Kraft	New England	10	1996, 2001, 2003, 2004, 2007	XXXI, XXXVI, XXXVIII, XXXIX,
			2011, 2014, 2016, 2017, 2018	XLII, XLVI, XLIX, LI, LII, LIII
Pat Bowlen	Denver	7	1986, 1987, 1989, 1997, 1998,	XXI, XXII, XXIV, XXXII,
			2013, 2015	XXXIII, XLVIII, 50
Jack Kent Cooke	Washington	5	1972, 1982, 1983, 1987, 1991	VII, XVII, XVIII, XXII, XXVI
Al Davis	Oakland/L.A. Raiders	5	1967, 1976, 1980, 1983, 2002	II, XI, XV, XVIII, XXXVII
Eddie DeBartolo	San Francisco	5	1981, 1984, 1988, 1989, 1994	XVI, XIX, XXIII, XXIV, XXIX
Clint Murchison	Dallas	5	1970, 1971, 1975, 1977, 1978	V, VI, X, XII, XIII
Packers Stockholders	Green Bay	5	1966, 1967, 1996, 1997, 2010	I, II, XXXI, XXXII, XLV
Joe Robbie	Miami	5	1971, 1972, 1973, 1982, 1984	VI, VII, VIII, XVII, XIX

A WINNING TRADITION I

Robert Kraft won his 300th game overall as owner of the New England Patriots against Miami on Sept. 30, 2018. Kraft reached the milestone in his 25th NFL season and in his 432nd game, the fastest an owner has reached the milestone. Al Davis of the Raiders accomplished the feat in 495 games (31 seasons) while Pat Bowlen of Denver reached 300 career wins in 501 games (30 seasons).

A WINNING TRADITION II

Kraft's winning percentage with the Patriots (.682) since taking over the team in 1994 is the highest among all owners/ownership groups with at least 200 wins (regular and postseason) with one team. He is one of just four owners with at least 200 wins and a winning percentage over .600.

Owner	Team	Years	Winning Pct.
Robert Kraft	Patriots	1994-present	.682
Eddie DeBartolo, Jr.	49ers	1977-1999	.636
Clint Murchison, Jr.	Cowboys	1960-1983	.634
Joe Robbie	Dolphins	1966-1989	.609
Pat Bowlen	Broncos	1984-2018	.596

ALL-TIME POSTSEASON WINS

Robert Kraft has 33 career postseason wins, which are the thirdmost in NFL history.

OWNERSHIP	YEARS	WINS
The Rooney Family, Pittsburgh (1933-present)		
Green Bay Packers (1919-present)	103	
Robert Kraft, New England (1994-present)		
The Mara Family, N.Y. Giants (1925-present)	97	
Eddie DeBartolo, Jr., San Francisco (1977-1999)	23	
Al Davis, Oakland/Los Angeles (1972-2011)	40	
Pat Bowlen, Denver (1984-2018)	35	

KRAFT PASSES OTHER OWNERS

The Patriots have 347 wins overall under Robert Kraft. He has produced more victories than every other Patriots owner combined. Under Kraft, the Patriots are 347-162 overall since he purchased the team in 1994. Kraft's predecessors in the owner's office went 225-276-9 in the 34 years prior to his purchase of the team.

CONTINUITY BREEDS SUCCESS

New England is the first team in NFL history to win six Super Bowls with the same owner (Robert Kraft), head coach (Bill Belichick) and quarterback (Tom Brady).

PATRIOTS IN THE PLAYOFFS

The Patriots have qualified for the playoffs 28 times in their 62-year history. Twenty-two of those playoff berths have come in the 28 seasons since Robert Kraft purchased the team in 1994, a dramatic contrast to the six total playoff berths the team earned in its first 34 years of existence. The Patriots have won 22 division crowns.

PATRIOTS PLAYOFF SEASONS (28)

Year	How Qualified	Seed	Rec.	Result
2021	Wild Card	6	0-1	Wild Card Round
2019	Division Champions	3	0-1	Wild Card Round
2018	Division Champions	2	3-0	Super Bowl Champions
2017	Division Champions	1	2-1	AFC Champions
2016	Division Champions	1	3-0	Super Bowl Champions
2015	Division Champions	2	1-1	AFC Championship Game
2014	Division Champions	1	3-0	Super Bowl Champions
2013	Division Champions	2	1-1	AFC Championship Game
2012	Division Champions	2	1-1	AFC Championship Game
2011	Division Champions	1	2-1	AFC Champions
2010	Division Champions	1	0-1	AFC Divisional Round
2009	Division Champions	3	0-1	Wild Card Round
2007	Division Champions	1	2-1	AFC Champions
2006	Division Champions	4	2-1	AFC Championship Game
2005	Division Champions	4	1-1	AFC Divisional Round
2004	Division Champions	2	3-0	Super Bowl Champions
2003	Division Champions	1	3-0	Super Bowl Champions
2001	Division Champions	2	3-0	Super Bowl Champions
1998	Wild Card	6	0-1	Wild Card Round
1997	Division Champions	3	1-1	AFC Divisional Round
1996	Division Champions	2	2-1	AFC Champions
1994	Wild Card	5	0-1	Wild Card Round
1986	Division Champions	3	0-1	AFC Divisional Round
1985	Wild Card	5	3-1	AFC Champions
1982*	16-Team Format	7	0-1	First Round
1978	Division Champions	2	0-1	AFC Divisional Round
1976	Wild Card	4	0-1	AFC Divisional Round
1963	Division Champions		1-1	AFL Championship Game

A MODEL OF CONSISTENCY

Since Kraft took ownership of the team in 1994, the Patriots have had just three head coaches - Bill Parcells (1994-96), Pete Carroll (1997-99) and current head coach Bill Belichick (2000-present). The only team with fewer head coaches since 1994 is the Pittsburgh Steelers, who have had two: Bill Cowher (1992-2006) and Mike Tomlin (2007-present).

FEWEST HEAD COACHES SINCE 1994

remest head coaches since 1994	Arc east head coaches since 1334	
Pittsburgh2	New England3	
New England3	N.Y. Jets10	
Baltimore Ravens*3	Buffalo10	
NFL average8.3	Miami13	
*Since 1996		

AEC EAST HEAD COACHES SINCE 1994



PATRIOTS

- The New England Patriots are tied with the Pittsburgh Steelers for the most Super Bowl wins in the NFL with six.
- The Patriots have played in 11 Super Bowls, the most by any team in NFL history. Dallas, Denver and Pittsburgh have played in eight.
- The Patriots are third in NFL history with 15 Conference Championship Game appearances, one behind the 16 by Pittsburgh and San Francisco.
- The New England Patriots have 37 postseason victories, the most in NFL history. Pittsburgh and Green Bay are second with 36 playoff wins all-time.
- The New England Patriots have earned seven No. 1 seeds, behind San Francisco (9) and Denver (8) since playoff seeding began in 1975.
- The Patriots have earned a first-round playoff bye an NFL-best 14 times since 1990. Pittsburgh and San Francisco are second with nine byes since 1990. New England is the only team in NFL history with nine straight first-round byes (2010-18).
- The Patriots have played in 59 postseason games, fourth-most in NFL history behind Dallas (64), Pittsburgh (63) and Green Bay (61). The Patriots need to play in one more postseason game in 2022 to become the fourth NFL team to play in 60 postseason games.
- The Patriots are second with 13 seasons of 12 wins since 1970, behind San Francisco's 14 seasons with 12 victories
- New England has won 13 games in a single season seven times in franchise history. Only San Francisco has more 13-win seasons with 10.
- The New England Patriots have won 14 or more games in a season five times, most in NFL history. San Francisco is second with four 14-win seasons.
- New England has 28 undefeated months since 2000, most in the NFL over that span. Green Bay is second with 20 undefeated months during that time.
- The Patriots have 35 winning seasons since 1970, second all-time behind Pittsburgh's 38



- The Patriots have 572 total victories, the third-most wins since 1960, behind the 580 wins by Pittsburgh and 581 by Dallas.
- New England (1,019) played their 1,000th game in franchise history (regular season and playoffs combined) against Cleveland on Nov. 14, 2021 and became the first original AFL team to play in 1,000 games.
- With rookie free agents DL DaMarcus Mitchell and DB Brenden Schooler making the initial 53-man roster in 2022, the Patriots have now had a rookie free agent make the opening day roster for 19 straight seasons, tied with Denver for the longest streak in the NFL
- The Patriots have finished in the top 10 for fewest points allowed in each of the last 10 seasons (2012-2021) to tie Tampa Bay, who became the last team to reach 10 straight seasons (1996-2005) for the fewest points allowed. The 2021 Patriots finished second in the NFL with 17.8 points allowed per game. Buffalo finished first with 17.0 points allowed per game. The 2022 New England team is ranked 6th in the NFL, allowing 18.4 points per game.





The Patriots announced the return of the red throwback uniforms late in the spring. The team wore the uniform vs. Detroit on Oct. 9 and will wear it again this week vs. Buffalo. The uniform's design, a red jersey with timeless blue and white stripes across the sleeves and white numbers outlined in blue, is based on the uniform worn from 1984-1992 and sporadically worn from 1994-2012 as an alternate uniform. In 2013, the NFL announced a rule mandating every club stick to one helmet all season. Unfortunately for the Patriots, this meant sidelining the throwback uniforms as the silver helmet with the modern-day logo did not feel right to blend with the classic throwback threads. In June of 2021, a memo was sent to teams announcing the approval of a second helmet for the following season. The rule change allowed the Patriots to complete the throwback uniforms with a white helmet, white face mask and the Pat the Patriot logo to officially revive the red throwback uniforms for the upcoming season. The announcement of the long-awaited revival included the original Delorean from the Back to the Future movie franchise and players repping the throwback threads. The social media posts instantly generated national attention as fans and media alike welcomed back the beloved red jerseys.







31-28 17-16 17-24 20-12 25-24 17-20 59-0 21-22 28-14 45-24 30-21 29-26 OT 29-0

31

9-1	8-94	white jersey at Cincinnati	W
10-	2-94	white jersey vs. Green Bay	W
10-	16-94	white jersey at N.Y. Jets	L
11-2	28-02	red jersey at Detroit	W
9-1	4-09	red jersey vs. Buffalo	W
10-	11-09	white jersey at Denver	L
10-	18-09	red jersey vs. Tennessee	W
12-	06-09	red jersey at Miami	L
10-	31-10	red jersey vs. Minn.	W
11-2	25-10	red jersey at Detroit	W
10-	09-11	red jersey vs. N.Y. Jets	W
10-	21-12	red jersey vs. N.Y. Jets	W
10-	09-22	red jersey vs. Detroit	W



PATRIOTS TEAM NOTES



2022 TEAM CAPTAINS WERE ELECTED BY TEAMMATES

OFFENSE

C David Andrews and QB Mac Jones

DEFENSE

• DB Devin McCourty, LB Ja'Whaun Bentley and DL Deatrich Wise Jr.

SPECIAL TEAMS

WR Matthew Slater

McCourty and Slater were chosen as captains for the 12th consecutive season. Andrews is a captain for the sixth straight year. Bentley is a captain for the second time after also serving as a captain in 2020. Jones and Wise are first time captains.

DIFFERENT POSITIONS

The Patriots have nine players on the roster that have played different positions in during their career.

CHASEN HINES - Began his college career as a defensive lineman before be switched to the offensive line.

MARCUS JONES - Played defensive back and wide receiver in college.

JAKOBI MEYERS – Moved from a quarterback during his first year at North Carolina State to a wide receiver.

MIKE ONWENU – Onwenu began his collegiate career at Michigan as a defensive lineman before switching to offensive line following his freshman season.

DAMARCUS MITCHELL – Played linebacker and defensive end during his college career.

TY MONTGOMERY II- Has played both running back and wide receiver in college and the NFL.

JABRILL PEPPERS – Played wide receiver, running back and defensive back in college.

RONNIE PERKINS – Perkins moved from a defensive lineman at Oklahoma to an NFL linebacker.

BRENDEN SCHOOLER - Played defensive back and wide receiver in college.

GONE AND BACK

27 players have had at least two stints with New England since 2000 (on the active roster with the Patriots for at least one game in each stint; on the active roster with another team for at least one game in between). The Patriots current roster has three such players returning for at least a second stint on the 53-man roster: Trent Brown, Marcus Cannon and Brian Hoyer (3 stints). The 27 players is tied with Pittsburgh for second in that category, behind the 28 players by Seattle. LB Jamie Collins (3 stints) and LB Calvin Munson are on the practice squad.

PLAYERS WITH MULTIPLE STINTS IN NEW ENGLAND

Player	Years
Tully Banta-Cain	
Caleb Benenoch	
Martelllus Bennett	
LeGarrette Blount	
Brandon Bolden	
Deion Branch	
Chad Brown	
Trent Brown	
Marcus Cannon	
Andre Carter	
Patrick Chung	
Thomas Clayton	
Michael Cloud	
Jamie Collins Sr	
Jonathan Freeny	
Brian Hoyer	2009-11, 2017-18, 2020-22
Ted Karras	
Harvey Langi	
Steve Maneri	
Jordan Richards	
Mike Rivera	
Guss Scott	
Donté Stallworth	
Maugaula Tuitele	
Kyle Van Noy	
Ken Walter	
Ben Watson	



500TH GAME FOR KRAFT

The game at Pittsburgh (9/18) was the 500th game of the Robert Kraft era. Kraft is the most successful owner since he purchased the team in 1994 in terms of Super Bowl wins (6), overall wins (347), division titles (19), winning percentage (.683), playoff wins (33) and playoff seasons (22).

PATRIOTS RUN OFF FINAL 6:33 TO SECURE THE VICTORY

The Patriots offense was holding a 17-14 lead when Pittsburgh punted the ball to the Patriots with 6:33 left in the game at Pittsburgh (9/18). Despite the Steelers still having all three timeouts, the Patriots were able to run out the clock on a 13-play, 56-yard drive.



NO OFFENSIVE OR DEFENSIVE TDS IN

JETS GAME

The Patriots 10-3 victory over the Jets on Nov. 20 was the fifth time since the NFL merger that a game featured no offensive or defensive touchdowns but did include a special teams touchdown.

FIFTH GAME SINCE NFL MERGER

Date	Team	Result
Sept. 7, 1980	Green Bay vs. Chicago	12-6
Dec. 18, 1994	Indianapolis vs. Miami	10-6
Nov. 24, 2002	Baltimore vs. Tennessee	13-12
Nov. 15, 2009	Cincinnati at Pittsburgh	18-12
Nov. 20, 2022	New York Jets at New England	10-3

PATRIOTS HOLD JETS TO JUST 103 TOTAL YARDS; THIRD-FEWEST IN TEAM HISTORY

The Patriots held the Jets to just 103 total yards (59 yards rushing and 44 yards passing) in the 10-3 win on Nov. 20. It is the third-fewest yards allowed by the Patriots in team history.

FEWEST YARDS ALLOWED BY THE PATRIOTS

Yards	Opponent
65	vs. Seattle, Dec. 4, 1988
86	vs. Baltimore, Oct. 23, 1977
103	vs. New York Jets, Nov. 20, 2022
105	vs. New York Jets, Sept. 20, 2019

PATRIOTS HOLD JETS TO JUST 2 TOTAL YARDS IN SECOND HALF

The Patriots limited the Jets to just 2 yards on seven offensive possessions in the second half on Nov. 20. It is the fewest yards allowed by the team in a half in franchise history. The previous low was 25 yards by the Los Angeles Rams in the first half on Dec. 4, 2016.

PATRIOTS HOLD JETS TO JUST SIX FIRST DOWNS

The Patriots held the Jets to just six first downs on Nov. 20, the fewest since allowing just five in a game at Green Bay on Nov. 19, 2006. The Patriots last held the Jets to just six first downs on Sept. 22, 2019.

PATRIOTS DEFENSE DOES NOT ALLOW A TOUCHDOWN FOR SECOND STRAIGHT GAME

The Patriots did allow a touchdown in two consecutive games, following a 26-3 win vs Indianapolis (11/6) and a 10-3 win against the Jets (11/20). The last time the Patriots didn't allow a touchdown in consecutive games was in 2019 when they prevented an offensive touchdown in each of their first three games of the season.

PATRIOTS HAVE FIRST WIN WITHOUT AN OFFENSIVE TD SINCE 2003

The Patriots 10-3 victory over the Jets on Nov. 20 was the team's first win without an offensive touchdown since a 12-0 win vs. Miami on Dec. 7, 2003, when the team scored on a field goal, a 5-yard interception return by LB Tedy Bruschi and a safety. The Patriots win was the first game in at least 40 seasons in which the first touchdown was a defensive or special teams touchdown in the final minute of the game.

WARMEST NOVEMBER HOME GAME IN THE BILL BELICHICK ERA

The game time temperature vs. Indianapolis (11/6) at kickoff was 75 degrees, the warmest game in November in the Bill Belichick era. The Patriots have had three other home games in November or later in the 60s - Nov. 25, 2002 vs. New Orleans (62 degrees), Nov. 8, 2009 vs. Miami (65 degrees) and Nov. 11, 2012 vs. Buffalo (60 degrees).

INDIANAPOLIS SHUTOUT ON THIRD DOWNS

The Patriots defense forced Indianapolis (11/6) to go 0-for-14 on third down. Since 1991, the Patriots are the third team to hold an opponent to 0-for-14 or more on third down in a game. The New York Jets held the Arizona Cardinals to 0-for-15 on third down on Dec. 2, 2012 and the Jets held the Tampa Bay Buccaneers to 0-for-14 on third down on Dec. 13, 2009. Since 1991, the Patriots twice held a team to 0-for-12 on third down – Dec. 31, 2017 vs. the New York Jets and Sept. 22, 2019 vs. the New York Jets.

PATRIOTS DEFENSE GENERATES SEASON-HIGH NINE SACKS; TIED FOR THE MOST UNDER BELICHICK

The Patriots defense generated a season-high nine sacks vs. Indianapolis (11/6), tied for the most under Bill Belichick. It is also tied for the second-most sacks in team history.

MOST PATRIOTS SACKS IN BELICHICK ERA

Date	Opponent	Sacks
11/06/22	vs. Indianapolis	9
11/04/01	at Atlanta	9
09/14/03	at Philadelphia	8
09/20/15	at Buffalo	8
12/17/05	vs. Tampa Bay	7
09/15/19	at Miami	7
11/26/17	vs. Miami	7
12/30/12	vs. Miami	7
12/23/07	vs. Miami	7

MOST SACKS IN TEAM HISTORY

Date	Opponent	Sacks
09/22/63	At Oakland	11
11/06/22	vs. Indianapolis	9
12/08/63	at Houston	9
11/28/76	vs. Denver	9
09/09/79	vs. N.Y. Jets	9
10/17/99	vs. Miami	9
11/04/01	at Atlanta	9

PATRIOTS TEAM NOTES

PATRIOTS HAVE SECOND GAME WITH TWO PLAYERS EACH RECORDING THREE SACKS

LB Matthew Judon and LB Josh Uche each recorded three sacks vs. Indianapolis (11/6). It is the second time in team history that the Patriots have had two players reach three sacks in a game. Don Blackmon and Andre Tippett each had a three-sack game on Sept. 9, 1985 vs. Green Bay. Judon and Uche are the second Patriots players to record 3 sacks in a game in 2022. Deatrich Wise Jr. had 3 sacks vs. Baltimore (9/25/22). It is the first game with a pair of teammates with at least three sacks since Aaron Donald and Troy Reeder in Week 5 of the 2020 season with the Los Angeles Rams.

PATRIOTS DEFENSE HELD INDIANAPOLIS TO JUST 121 TOTAL YARDS OVERALL

The Patriots defense held Indianapolis (11/6) to just 64 total first half yards, including just 19 yards in their first six drives. Overall, Indianapolis had just 121 total yards, the lowest total since the Patriots held the Jets to 105 total yards on Sept. 22, 2019. The Patriots held the Colts to 43 net yards passing, the lowest total since holding Tennessee to a franchise low -7 yards on Oct. 18, 2009. It is the 11th time the team has held the opponent to 43 net yards passing or less.

PATRIOTS EARN 14TH STRAIGHT VICTORY OVER JETS

The Patriots secured a 10-3 on Nov. 20 for their 14th straight victory over the New York Jets and their seventh straight series sweep. It is the longest current winning streak against an opponent in the NFL.

PATRIOTS LONGEST WINNING STREAKS

Win Streak	Opponent	Date Begun	Date Ended
15	Buffalo Bills	12/27/03	12/26/10
14	New York Jets	11/27/16	current
11	Buffalo Bills	01/02/83	12/20/87
10	San Diego Charge	rs 12/02/73	10/14/01

LONGEST CURRENT NFL WINNING STREAKS

Team	Opponent	Win Streak	
New England Patriots	New York Jets	14	
Kansas City Chiefs	Denver Broncos	13	
Philadelphia Eagles	New York Jets	12	

LONGEST NFL WINNING STREAKS OVER A SINGLE OPPONENT

Team	Opponent	Win Streak (Dates)
Miami Dolphins	Buffalo Bills	20 (1970-79)
San Francisco 49ers	St. Louis Rams	17 (1990-98)
Washington	Detroit Lions	16 (1968-97)
New England Patriots	Buffalo Bills	15 (2003-10)
Green Bay Packers	Chicago Cardinals	15 (1937-46)
New England Patriots	New York Jets	14 (2016-current)
Oakland Raiders	Denver Broncos	14 (1965-71)
Miami Dolphins	Indianapolis Colts	14 (1980-87

THE PATRIOTS HAVE 23 SERIES SWEEPS OVER THE JETS; SEVEN STRAIGHT SERIES SWEEPS

The Patriots now have 23 series sweeps over the New York Jets after a series sweep in 2022, second in team history to the 27 series sweeps over Buffalo. The Patriots seven straight series sweeps over the Jets are tied for the third-most consecutive series sweeps in NFL history and tied for the most consecutive sweeps by New England over an opponent.

MOST CONSECUTIVE SERIES SWEEPS IN NFL HISTORY

Swe	eeps Team
10	Miami over Buffalo (1970-79)
8	San Francisco over the Rams (1990-1998)
7	New England over New York Jets (2016-present)
7	New England over Buffalo (2016-2021)
7	Oakland over Denver (1965-71)

MOST CONSECUTIVE SERIES SWEEPS IN NEW EN-GLAND HISTORY

Sweeps	Team
7 New Engla	and over New York Jets (2016-present)
7	New England over Buffalo (2016-2021)

MOST SEASON SERIES SWEEPS SINCE 2000

Swe	eps Team
15	New England over Buffalo
14	New England over New York Jets
14	Pittsburgh over Cleveland
13	Minnesota over Detroit

COLLEGE TEAMMATES REUNITING

The Patriots drafted two players from Alabama (QB Mac Jones and DL Christian Barmore) with their first two picks and drafted two players from Oklahoma with their next two picks (LB Ronnie Perkins and RB Rhamondre Stevenson) in the 2021 NFL Draft. Since 1970, the only other team to have two picks from one school followed by their next two picks from one school was the 1992 Los Angeles Rams who drafted DE Sean Gilbert (Pittsburgh) in the first round followed by DB Steve Israel (Pittsburgh) in the second round and then used two third-round picks for DL Marc Boutte (LSU) and WR Todd Kinchen (LSU).

KEEPING UP WITH THE JONES'

The Patriots have four players with the last name Jones with QB Mac Jones, DB Jonathan Jones, DB Jack Jones and DB Marcus Jones. It is the second time in team history that the team has had four players with the same last name. In 2000, the Patriots had four players with the last name Johnson with LB Ted Johnson, LB Olrick Johnson, P Lee Johnson and NT Garrett Johnson.





25TH ROOKIE

2022 first-round draft pick, OL Cole Strange, started at left guard in the season-opener at Miami (9/11) and became the 25th Patriots rookie under Bill Belichick to start on opening day. Strange joins five other current Patriots to start as a rookie on opening day, joining Mac Jones (2021), Mike Onwenu (2020), Ja'Whaun Bentley (2018), David Andrews (2015) and Devin McCourty (2010).

ROOKIES IN THE STARTING LINEUP UNDER BILL BELI-CHICK WITH THE PATRIOTS

2022 - OL Cole Strange (first-round) 2021 - QB Mac Jones (first-round) 2020 - OL Mike Onwenu (sixth-round) 2018 - LB Ja'Whaun Bentley (fifth-round) 2016- OL Joe Thuney (third-round), WR Malcolm Mitchell (fourth-round) and OL Ted Karras (sixth-round) 2015 – DL Malcom Brown (first-round), OL Tre Jackson (fourth-round) and OL David Andrews (rookie free agent) 2013 - WR Kenbrell Thompkins (rookie free agent) 2012 – DL Chandler Jones (first-round) and LB Dont'a Hightower (first-round) 2011 - OL Nate Solder (first-round) and DB Ras-I Dowling (second-round) 2010- DB Devin McCourty (first-round), TE Rob Gronkowski (second-round) and TE Aaron Hernandez (fourth-round) 2008- LB Jerod Mayo (first-round) 2006 - OL Ryan O'Callaghan (fifth-round) 2005 -OL Logan Mankins (first-round) 2004 – DL Vince Wilfork (first-round) and TE Ben Watson (first-round) 2002- TE Daniel Graham (first-round) 2001 DL Jace Salyer (rookie free agent)

PATRIOTS ARE PERFECT WHEN WEARING THROWBACKS AT HOME

The Patriots are 7-0 when wearing throwback uniforms at home after a 29-0 win vs. Detroit (10/9). New England has worn uniforms featuring the old "Pat Patriot" logo at home seven times since switching to the current logo in 1993.

PATRIOTS AT HOME IN THROWBACK JERSEYS (7-0)

Date	Opponent	W/L	Score
10/02/94	Green Bay	W	17-16
09/14/09	Buffalo	W	25-24
10/18/09	Tennessee	W	59-0
10/31/10	Minnesota	W	28-14
10/09/11	N.Y. Jets	W	30-21
10/21/12	N.Y. Jets	W ot	29-26
10/09/22	Detroit	w	29-0

PATRIOTS EARN 31ST SHUTOUT IN TEAM HISTORY; 14TH UNDER BELICHICK

The Patriots earned their 31st shutout in franchise history and the 14th under Bill Belichick with the 29-0 victory vs. Detroit (10/9). It was the team's first shutout since a 25-0 win at Atlanta on Nov. 18, 2021. It was the first shutout at Gillette Stadium since a 27-0 win vs. Houston on Sept. 22, 2016.

SECOND STRAIGHT VISIT BY DETROIT WITH A TOP RANKED UNIT

Detroit (10/9) entered the game with the top ranked offense averaging an NFL-high 35 points per game and 437 yards per game and were held to 0 points and 312 total yards. It was the second straight time the Lions traveled to New England with a top ranked unit. When the Lions last played at Gillette Stadium on Nov. 23, 2014, the Patriots rolled to a 34-9 win against the Lions' top ranked defense. Detroit scored at least 24 points in each of their first four games this season.

PATRIOTS SCORE ON DEFENSE FOR SECOND STRAIGHT WEEK

The Patriots defense scored a touchdown for the second straight week after LB Matthew Judon forced a fumble on a 13-yard sack in the second quarter vs. Detroit (10/9) that was recovered and returned 59 yards for a touchdown by S Kyle Dugger. Rookie DB Jack Jones intercepted a QB Aaron Rodgers pass at Green Bay (10/2) and returned it 40 yards for a touchdown. It was the first fumble returned for touchdown by New England since LB Dont'a Hightower returned a fumble 26 yards dor a touchdown vs. Cleveland on Oct. 27, 2019. In 2021 the Patriots defense scored three times with three interceptions returned for touchdowns, including one in back-to-back weeks – At L.A. Chargers (10/31) and at Carolina (11/7).

100-YARD RUSHER AND A 100-YARD RECEIVER IN THE SAME GAME FOR FIRST TIME SINCE 2014

RB Rhamondre Stevenson had 161 yards rushing and WR Jakobi Meyers had 111 receiving yards vs. Detroit (10/9). It is the first time the Patriots had a 100-yard rusher and 100-yard receiver in the same game since Oct. 5, 2014 when RB Stevan Ridley had 113 yards rushing and TE Rob Gronkowski had 100 yards receiving.

PATRIOTS STOP DETROIT ON ALL 6 FOURTH DOWN ATTEMPTS

The Patriots defense forced six unsuccessful fourth down attempts vs. Detroit (10/9). It is the most since New England was held to 0-for-5 on fourth down attempts on Oct. 8, 1995 vs. Denver. The previous best for the Patriots defense was stopping an opponent on all four attempts, which they had done twice before, vs. Denver (11/2/14) and vs. Tampa Bay (9/22/13).

PATRIOTS AVERAGE 5-YARDS PER CARRY FOR THIRD STRAIGHT GAME

The Patriots gained 176 yards rushing on 35 attempts for a 5.0-yards per carry vs Detroit (10/9). It was the third straight week that they averaged at least 5 yards per carry. They averaged 5.2-yards per carry vs. Baltimore on Sept. 25 and 5.1-yard per carry at Green Bay on Oct. 2. The Patriots have had three 3-game stretches averaging 5-yards per carry in a game (1977, 2020 and 2022)

PATRIOTS HAVE FIRST ROOKIE-TO-ROOKIE TD CONNECTION SINCE 1993

QB Bailey Zappe's 2-yard touchdown pass to WR Tyquan Thornton in the third quarter at Cleveland (10/16) marked the first time the Patriots had a rookie-to-rookie touchdown connection since the season finale of the 1993 season when QB Drew Bledsoe threw an 11-yard touchdown pass to WR Vincent Brisby in the third quarter vs. Miami on Jan. 2, 1994.

PATRIOTS DEFENSE WAS FIRST TO HOLD CLEVELAND UNDER 170 RUSHING YARDS

Cleveland (10/16) entered the game with the top ranked rushing attack, posting five consecutive games of 170 rushing yards and was averaging 192.4-yards per game. Nick Chubb had rushed for 100 yards in four of the first five games and had 100 scrimmage yards in all five games. Cleveland rushed for 70 yards and Chubb had 70 yards from scrimmage (56 rushing yards and 14 receiving yards)



PATRIOTS DEFENSE EXTENDED MARK TO SEVEN STRAIGHT STOPS ON FOURTH DOWN

The Patriots stopped Cleveland (10/16) on a 4th-and-1 situation in the second quarter for their seventh straight hold on fourth down. The Patriots stopped Detroit on six fourth-down attempts the week before. The last team with at least seven straight fourth-down stops was Denver with eight straight in 2021. Cleveland converted on fourth down late in the fourth quarter to end the streak.

STRONG BACK-TO-BACK GAMES

The Patriots had two strong weeks going against two top ranked teams. Detroit (10/9) entered the game with the top ranked offense and was averaging 35 points a game in a 29-0 shutout and Cleveland (10/16) entered with the top ranked rushing attack (192.4) and were held to 70 yards.

ARCHIVED TEAM NOTES

TWO DECADES OF DOMINANCE

The Patriots finished the 2010s with 125 regular season and 16 postseason wins (141 total), the most ever in a single decade.

TEAMS OF THE DECADES

Team	Years	Reg. Season	Postseasor	n Total
New England	2010-19	125-35 (.781)	16-7 (.696)	141-42 (.770)
New England	2000-09	112-48 (.700)	14-4 (.778)	126-52 (.708)
Indianapolis	2000-09	115-45 (.719)	9-8 (.529)	124-53 (.701)
San Francisco	1990-99	113-47 (.706)	9-7 (.563)	122-54 (.693)

TRIUMPH IN THE 2000S

The Patriots record of 290-116 (.714) since Bill Belichick became head coach in 2000 is the best in the NFL over that span.

BEST RECORDS SINCE 2000 (INCLUDING POSTSEASON)

(INCLODING FOSTSERSON)						
Team	W	L	Τ	Pct.		
New England	290	116	0	.714		
Pittsburgh	244	143	3	.629		
Green Bay	241	151	2	.614		
Indianapolis	234	156	1	.600		
Baltimore	232	159	0	.593		

AFC EAST SUPREMACY

The New England Patriots own a 99-32 (.756) record in regular season AFC East games since the beginning of the 2001 season, compiling the best intra-division record of any team in the NFL.

NFL'S TOP DIVISIONAL RECORDS SINCE 2001

Team	W	L	Τ	Pct.	
New England	99	32	0	.756	
Pittsburgh	91	41	1	.688	
Green Bay	88	41	2	.679	
Indianapolis	87	45	1	.658	
AFC EAST DIV		RECOR	DS SIN	ICE 2001	

AI C LAST DIVISIONAL RECORDS SINCE 2001						
Team	W	L	T	Pct.	Div. Tit	les Years
New England	99	32	0	.756	17	2001, 03-07, 09-19
Miami	58	73	0	.443	1	2008
Buffalo	54	76	0	.415	2	2020-21

394

52 80 0

N.Y. Jets

The New England Patriots have won 16 division titles and have 17 playoff berths since realignment in 2002, most in the NFL.

1

2002

MOST DIVISION TITLES SINCE 2002 REALIGNMENT

Team	Division Titles	Playoff Berths
New England		17
Indianapolis		14
Seattle		14
Pittsburgh		
0	8	

MOST DIVISION TITLES IN A DECADE

The New England Patriots won 10 division titles in the 2010s, the most ever by a team in a single decade. The Patriots also won 11 straight division crowns overall from 2009-19, an NFL record.

MOST DIVISION TITLES IN A DECADE

Team	Decade	Division Titles
New England		10
Minnesota		8
New England		7
San Francisco		7
Dallas		7
L.A. Rams		7
Pittsburgh		7
Cleveland		7





ALL-TIME WINNING SEASONS

The Patriots have 35 seasons since the 1970 merger in which the team has finished above .500, second only to the Pittsburgh Steelers (38). New England also had 19 consecutive winning seasons from 2001-19, the second longest streak in NFL history.

MOST WINNING SEASONS SINCE THE 1970 MERGER

Team	Seasons
Pittsburgh	
New England	35
Dallas	
Miami	
Minnesota	32
Denver	

MOST WINNING SEASONS SINCE 2001

Team	Seasons
New England	20
Green Bay	16
Pittsburgh	16
Indianapolis	15
Philadelphia	
Seattle	
Baltimore	14
Kansas Citv	

MOST CONSECUTIVE SEASONS AT .500

MOST CONSECUTIVE SEASONS WITH A .500 RECORD OR

BETTER			
Team	Seasons	Consecutive Seasons	
Dallas		21	
New England	2001-19		
Pittsburgh	2004-present		
Cleveland			

17 STRAIGHT 10-WIN SEASONS

New England reached at least 10 regular season wins for 17 consecutive seasons (2003-19), most in the NFL since the 1970 merger.

MOST CONSECUTIVE 10-WIN SEASONS

Team	Years	Consec. Seasons w/10+ Wins
New England	2003-19	
San Francisco	1983-18	
Indianapolis	2002-10	9
Kansas City	2015-21	7
Dallas	1975-81	7

15 WINNING STREAKS OF 6 OR MORE

The Patriots won their seventh game in a row at Buffalo (12/6/21) last season and now have 15 winning streaks of six or more games in a season since 2001, the most in the NFL.

Team	Winning Streaks of at least 6 games
New England	15
Green Bay	8
Indianapolis	7
New Orleans	7
Philadelphia	7
Pittsburgh	6

MOST 11-WIN SEASONS

The Patriots have won 11 games 21 times in team history, including an NFL record 10 consecutive seasons from 2010-19. The Patriots have had 11 or more wins 17 times in Robert Kraft's 28 seasons of ownership after having only four 11-win seasons prior to Kraft purchasing the team (1976, '78, '85 & '86).

MOST 11-WIN SEASONS SINCE 1970 MERGER

Team	11+ Win Seaso	ons
New Engla	nd	21
Pittsburgh		. 18
Dallas		. 18
San Franci	sco	. 16
Denver		. 15

TEN STRAIGHT 11-WIN SEASONS

MOST CONSECUTIVE 11-WIN SEASONS

Team	Years	Consec. Seasons w/11+ Wins
New England	2010-19.	10
Indianapolis	2003-09.	7
Dallas	1976-81	6
San Francisco	1994-98	5

SEASONS WITH A DOZEN W'S

The Patriots have 13 seasons of 12 or more wins since 1970, including an NFL-record of eight straight 12-win seasons from 2010-17.

MOST 12-WIN SEASONS SINCE 1970 MERGER

Team	12+ Win Seasons
San Francisco	14
New England	13
Dallas	
Denver	
Pittsburgh	11

FLOATING ABOVE .500

Since 2001, the New England Patriots have held a record below .500 for only 33 weeks, fewest in the NFL over that span.

FEWEST WEEKS UNDER .500 SINCE 2001

Team	Weeks Under .500	
New England	34	
Baltimore		
Pittsburgh		
Green Bay		
Denver		

MOST WINS AMONG ORIGINAL AFL TEAMS

The Patriots have the most overall wins among the original eight AFL teams.

OVERALL VICTORY TOTAL OF ORIGINAL AFL TEAMS (INCLUDING PLAYOFFS)

Team	W	L	Τ
New England	572	438	9
Kansas City	533	453	12
Denver	521	471	10
Las Vegas	520	474	11
Tennessee	487	507	6
L.A. Chargers	486	493	11
Buffalo	474	514	8
N.Y. Jets	433	544	8



TIED FOR THIRD IN WINS SINCE 1960

Since the Patriots franchise began play in 1960, they have the third-most wins overall with 572 total wins.

MOST WINS IN PRO FOOTBALL SINCE 1960 (INCLUDING PLAYOFFS)

Team	W	L	Τ
Dallas Cowboys	581	435	6
Pittsburgh Steelers	580	428	11
New England Patriots	572	438	9
Green Bay Packers	571	429	15

NFL'S BEST AT HOME

Since Gillette Stadium opened in 2002, the Patriots own the NFL's best home record. The Patriots hold a 133-33 (.801) record at home in regular season games and a 152-37 (.804) record including playoffs. The Patriots are an NFL-best 196-61 at home since 1994, the year Robert Kraft purchased the team.

BEST HOME RECORDS SINCE 2002

(INCLUDING PLAYOFFS)					
Team W L T Pc					
New England	152	37	0	.804	
Green Bay	126	52	2	.706	
Pittsburgh	124	52	2	.702	
Seattle	122	55	0	.689	

ROAD WARRIORS

Since the start of the 1994 season when Robert Kraft purchased the team, the Patriots have the best regular season road record in the NFL. New England has finished undefeated on the road twice (2007 and 2016).

BEST ROAD RECORDS SINCE 1994

W	L	Τ	Pct
141	89	0	.613
124	104	1	.544
117	111	2	.513
118	113	0	.511
117	112	1	.511
116	114	0	.504
	141 124 117 118 117	141 89 124 104 117 111 118 113 117 112	141 89 0 124 104 1 117 111 2 118 113 0 117 112 1

WINNING THE CLOSE ONES

Since 2001, New England owns the NFL's best record (including postseason) in games decided by three points or fewer. New England is 7-2 in those close games in the playoffs.

BEST RECORD IN GAMES DECIDED BY 3 POINTS OR FEWER SINCE 2001 (INCLUDING PLAYOFFS)

Team	W	L	Τ	Win Pct
New England	47	23	0	.671
Indianapolis	52	33	1	.610
N.Y. Jets	40	30	0	.571
Pittsburgh	50	39	3	.560
Tennessee	53	42	0	.558
Seattle	49	39	1	.556
Las Vegas	45	37	0	.549

INTER-CONFERENCE RECORD

The New England Patriots own a 62-23 (.729) record vs. NFC teams since realignment in 2002, the best inter-conference record in the NFL during that time.

NFL'S BEST INTER-CONFERENCE RECORD SINCE 2002

Team	W	L	Τ	Pct.	
New England	62	23	0	.729	
Pittsburgh	55	27	2	.667	
Baltimore	53	32	0	.624	
Indianapolis	51	32	0	.614	

MODEL OF CONSISTENCY

The New England Patriots have had only one head coach since 2000, showing a level of stability unparalleled in the AFC East.

HEAD COACHES IN AFC EAST SINCE 2000

Team	Head Coaches
New England	1
N.Y. Jets	7
Buffalo	10
Miami	11

The Patriots own nine of the ten highest winning percentages in any 10 consecutive seasons since 1970.

HIGHEST WINNING PERCENTAGE IN 10 CONSECUTIVE SEASONS (SINCE 1970)

SEASONS (SINCE 1570)		
Winning Percentage	Team	Years
.788	Patriots	2003-12
.788	Patriots	2007-16
.781	Patriots	2010-19
.775	Patriots	2004-13
.775	Patriots	2006-15
.769	Patriots	2002-11
.769	Patriots	2008-17
.769	Patriots	2009-18
.769	49ers	1989-98
.763	Patriots	2005-14



PUT A RUSH ON THAT

The Patriots have had a strong running game in two consecutive seasons. The Patriots finished fourth in the NFL with 2,346 rushing yards in 2020, the fourth-highest single-season rushing total in team history. The 2021 Patriots finished 8th in rushing with 2,151 yards.

MOST RUSHING YARDS IN A SEASON IN PATRIOTS HISTORY

Season	Attempts	Yards	Average/Gm
1978	671	3,165	197.8
1976	591	2,948	184.3
1983	538	2,605	162.8
2020	502	2,346	146.6
1985	565	2,331	145.7
1977	603	2,303	164.5



2 PLAYERS WITH 2

The Patriots have had three games in their history where two different running backs scored two rushing touchdowns each in a single game with two players doing so in 2021.

Patriots vs. Jaguars on Jan. 2, 2022

Damien Harris with two rushing touchdowns Rhamondre Stevenson with two rushing touchdowns

Patriots vs. Jets on Oct. 24, 2021

Damien Harris with two rushing touchdowns J.J. Taylor with two rushing touchdowns

Patriots vs. Jets on Oct. 29, 1978


Horace Ivory with two rushing touchdowns James McAlister with two rushing touchdowns

20 AND 20

The Patriots scored 20 rushing touchdowns in back-to-back seasons for the first time in team history with 20 in 2020 and 24 in 2021. The 24 rushing touchdowns were second in 2021 to the 25 by Philadelphia.

MOST RUSHING TDS IN A SEASON IN TEAM HISTORY

Season	Rush TDs
1978	
2012	
2021	24
1976	24
1981	
2008	
1974	
2020	20
2006	



PENALTY-FREE FOOTBALL

The Patriots committed an NFL-low 62 penalties in 2020, tied for sixth-fewest in a 16-game season.

FEWEST PENALTIES IN A 16-GAME SEASON

Season	Team	Penalties
2012	Atlanta Falcons	55
2008	New England Patriots	57
2010	Atlanta Falcons	58
2007	Seattle Seahawks	59
1992	New Orleans Saints	60
2020	New England Patriots	62
2001	New York Jets	62
1991	Miami Dolphins	62

400-POINT SEASONS

The Patriots set an NFL record with 13 straight seasons of at least 400 total points (2007-19). The Chargers previously held the record by scoring at least 400 points in eight consecutive seasons from 2004-11.

PROTECTING THE BALL

Since 2008, the Patriots are second to Green Bay with 91 regular season games without turning the ball over. The Patriots are 79-12 in those games.

ZERO TURNOVER GAMES (SINCE 2008)

Green Bay	92	
New England	91	
Kansas City	77	
Seattle	72	
San Francisco	69	
Indianapolis	68	

BALL SECURITY PAYS OFF

Since 2001, the Patriots are an NFL-best 156-30 when not throwing an interception.

ZERO INT GAMES			
Team	Games with No Ints	W-L-T	Win Pct.
New England		. 156-30-0 .	
Green Bay		141-33-2	
Kansas City		119-51-0	
Seattle		119-48-1	711
Jacksonville		89-72-0	

RUSH TO VICTORY

Since 2000, New England is 58-6 in the regular season when a Patriot reaches 100 yards rushing. The only losses during the Bill Belichick era came in a 29-28 loss at Miami (12/20/04) when Corey Dillon rushed for 121 yards, at Kansas City (10/05/20) when Damien Harris had 100 yards rushing in a 26-10 loss, a 24-21 defeat at Buffalo (11/01/20) when Harris had 102 yards rushing vs. Miami (9/12/21) when Harris had 100 vards, vs. Dallas (10/17/21) when Harris had 101 yards, and vs. Buffalo (12/26) when Harris had 103 yards.



DEFENSE

FORCING THE ISSUE

The Patriots lead the NFL with a plus-236 turnover margin since 1994.

NFL TURNOVER MARGIN SINCE 1994

New England	+236
Kansas City	.+162
Green Bay	.+125

LIMITING OFFENSES

The 2021 New England Patriots finished 2nd in the NFL for fewest points allowed with 17.8 points allowed per game. The Patriots have finished in the top 10 in fewest points allowed in each of the last 10 seasons, which is the longest current streak. The last team to do that in 10 consecutive seasons was Tampa Bay (10 straight from 1996 to 2005).

GETTING DEFENSIVE

The 2021 Patriots finished second in the NFL, allowing 17.8 points per game. Since 2001, the Patriots have recorded 14 seasons of 20.0 points allowed or fewer, tied with Baltimore for the most in the NFL. The Patriots are currently tied for 6th in the NFL, allowing 18.4 points per game.

SEASONS ALLOWING 20 POINTS PER GAME


OR FEWER SINCE 2001			
Team	Seasons	Years	
New England	14	2001, 03-04, 06-10, 14-17, 19, 21	
Baltimore	14	2001, 03-06, 08-11, 14, 17-20	
Pittsburgh	13	2001, 04-08, 10-12, 15, 17, 20	
Denver	9	2003-06, 12, 15-16, 19, 21	
Miami	8	2001-03, 05-06, 08, 11-12	
Chicago	8	2001, 2005-06, 10, 12, 17-19	
Seattle	8	2005, 07, 11-16	
Jacksonville	8	2001-02, 04-07, 17-18	

SPECIAL TEAMS

BLOCKED KICKS SINCE 2014

The Patriots and Philadelphia are tied for the NFL lead with 21 blocked kicks since 2014.

New England	
Philadelphia	21
Denver	
Miami	
Baltimore	







REGULAR SEASON HOME RECORD SINCE 2002

Team	W	L	T	Pct.
New England	133	33	0	.801
Green Bay	119	45	2	.723
Baltimore	119	47	0	.717
Pittsburgh	117	47	2	.711
Seattle	112	53	0	.679

HOME PLAYOFF RECORD SINCE 2002

Team	W	L	Pct.
Seattle	10	2	.833
San Francisco	5	1	.833
New England	19	4	.826
Indianapolis	8	3	.727
New Orleans	7	3	.700

HOME RECORD SINCE 2002 (INCLUDING PLAYOFFS)

Team	W	L	T	Pct.
New England	152	37	0	.804
Green Bay	126	52	2	.706
Baltimore	121	51	0	.703
Pittsburgh	124	52	2	.702
Seattle	122	55	0	.689
Indianapolis	120	57	0	.678

HOME RECORD AFTER HALLOWEEN SINCE 2002 (INCLUDING PLAYOFFS)

Team	W	L	Τ	Pct.
New England	88	21	0	.807
Baltimore	73	29	0	.716
Pittsburgh	73	29	2	.712
Indianapolis	72	31	0	.699
Seattle	73	33	0	.689

HOME RECORD VS. NFC SINCE 2002

Team	W	L	T	Pct.
Pittsburgh	33	8	2	.791
Baltimore	32	10	0	.762
New England	31	12	0	.721
Kansas City	31	11	0	.738

HOME RECORD VS. DIVISIONAL OPPONENTS SINCE 2002

Team	W	L	T	Pct.
New England	50	11	0	.820
Indianapolis	47	15	0	.758
Pittsburgh	45	16	0	.738
Green Bay	44	15	2	.738
Seattle	42	19	0	.689
Baltimore	42	20	0	.677

POINT DIFFERENTIAL AT HOME SINCE 2002 (INCLUDING PLAYOFFS)

Team Point Differentie		
New England	1,982	
Green Bay	1,311	
Baltimore	1,235	
Seattle	1,149	
Pittsburgh	1,135	

POINTS ALLOWED PER GAME AT HOME SINCE 2002 (INCLUDING PLAYOFFS)

Team	Point Average
Baltimore	17.5
New England	17.7
Seattle	19.2
Pittsburgh	19.3
Green Bay	19.5
Philadelphia	19.9

POINTS SCORED PER GAME AT HOME SINCE 2002 (INCLUDING PLAYOFFS)

Team	Point Average
New England	28.1
New Orleans	27.5
Green Bay	26.8
Seattle	25.7
Pittsburgh	25.6
Dallas	25.6



TEAM 2

The Patriots have two Cliff Harris Award winners on the roster with DB Kyle Dugger (2019) and DL Sam Roberts (2021). The award is given to the best defensive player from a small school and is named after Dallas Pro Football Hall of Famer Cliff Harris. The Patriots are the third team to have at least two Cliff Harris Award winners on the same team since the award was first handed out in 2013, joining the 2021 Chicago Bears with DB Marqui Christian (2015) and DB Michael Joseph (2017) and the 2020 New York Jets with DB Marqui Christian (2015), DB Corey Ballentine (2018) and DB Pierre Desir (2013).

2

The Patriots play two opponents in 2022 whose head coaches were drafted by New England - Kliff Kingsbury (6th round pick in 2002) at Arizona on Dec. 12 and Kevin O'Connell (3rd round pick in 2008) at Minnesota on Nov. 24. The last team to face two drafted players as a head coach was Chicago in 2014 (Jim Harbaugh and Ron Rivera).

2

The Patriots had two players with three sacks in the win vs. Indianapolis (11/6/22 - (Matthew Judon and Josh Uche). It is the second time in team history that has happened. Andre Tippett and Don Blackmon each had three sacks vs. Green Bay on Sept. 8, 1985.

3

The Patriots have three sets of twins on the team with Kyle Dugger (Kaelyn), Davon Godchaux (Devin) and Devin McCourty (Jason). Jason played 13 years in the NFL, including two with the Patriots.

4

The 2022 Patriots have a stretch of four straight primetime games for the first time in team history. In 2007, the Patriots had three straight primetime games. New England will be just the third team since 2000 to play four consecutive primetime games, joining the 2017 Pittsburgh Steelers and the 2016 Dallas Cowboys.

6

The Patriots played on Thanksgiving for the sixth time in team history when they traveled to play at Minnesota on Nov. 24.

10

The Patriots have finished in the top 10 in fewest points allowed in each of the last 10 seasons, which is the longest current streak in the NFL. The last team to do that in 10 consecutive seasons was Tampa Bay (10 straight from 1996 to 2005).

19

The Patriots have had a rookie free agent make the team for 19 straight seasons with DL DaMarcus Mitchell and DB Brenden Schooler making the initial 53-man roster in 2022.

19

The Patriots went 19 straight seasons (2001-19) without being swept in a series by a division opponent, the longest such streak since the 1970 NFL merger.

36

K Nick Folk set a franchise-record with 36 straight field goals, tied for the sixth longest in NFL history.

70

Mac Jones became the first NFL quarterback to start his career with two straight 70-plus completion percentage games (74.4) and (73.3).

108-3

The Patriots are 108-3 all-time at Gillette Stadium in the regular season when leading at halftime.

2,528

The Patriots have 2,528 total touchdowns since 1960, the fourthmost in the NFL since 1960, behind the L.A. Chargers (2,535), Green Bay (2,541) and Dallas (2,573).

ROBERT KRAFT

6

The number of Super Bowl championships the Patriots have won since Robert Kraft purchased the team in 1994, twice as many as any other team. In the 56-year history of the Super Bowl, no franchise has won more than six.

10

The number of conference championships the Patriots have won since Robert Kraft purchased the team in 1994, the NFL record for most conference championships as an owner.

19

The number of division championships won by the Patriots since Kraft purchased the team in 1994.

22

The number of playoff berths earned by the Patriots in the 28 seasons since Robert Kraft purchased the team.

49

The number of playoff games the Patriots have appeared in since 1994, the most in the NFL. Green Bay is second with 41.

347

The number of games the Patriots have won, including playoffs, since Robert Kraft purchased the franchise in 1994. Prior to Kraft's ownership, the team had won 225 total games in its entire 34-year history from 1960-93.

BILL BELICHICK

2

Bill Belichick's 327 wins (regular season and playoffs combined) are second among all-time NFL head coaches, just 21 wins behind Don Shula (347).

4

Belichick is the first head coach to lead his team to four 500-point seasons (2007, 10-12).

6

Belichick has won six Super Bowls as a head coach, the most Super Bowl wins by a head coach in NFL history.

7

The number of 13-win seasons by Bill Belichick, the most among all NFL coaches.

9

Belichick has the most conference championships by a head coach with nine.

12

Super Bowl LIII was Belichick's 12th Super Bowl overall, including nine as a head coach and three as an assistant coach.

19


Bill Belichick led the Patriots to 19-straight seasons with a winning record (2001-19), second all-time behind Tom Landry, whose Dallas Cowboys accomplished the feat 20 straight seasons from 1966-85.

31

Bill Belichick has the most postseason victories by an NFL coach with 31. Tom Landry is second with 20 postseason wins.

50

Bill Belichick has won at least one game in 50 different stadiums, including the postseason. The only two current stadiums where he hasn't recorded a win are Allegiant Stadium and U.S. Bank Stadium. Andy Reid is second wins in 43 different stadiums.



BELICHICK BY THE NUMBERS

48[™] COACHING SEASON | 48[™] NFL SEASON 23[™] SEASON AS PATRIOTS HEAD COACH 28[™] HEAD COACHING SEASON

SUPER BOWL WINS (8):

'86 | '90 | '01 | '03 | '04 | '14 | '16 | '18

CONFERENCE TITLES (12): '86 | '90 | '96 | '01 | '03 | '04 | '07 | '11 | '14 | '16 | '17 | '18

DIVISION TITLES (24):

75 | 78 | 86 | 89 | 90 | 96 | 98 | 01 | 03 | 04 | 05 06 | 07 | 09 | 10 | 11 | 12 | 13 | 14 | 15 | 16 | 17 | 18 | 19

> CAREER RECORD: **327-161 (.670)** REGULAR SEASON: **296-148 (.667)** POSTSEASON: **31-13 (.705)** PATRIOTS RECORD: **290-116 (.714)**

Bill Belichick is the only head coach in NFL history to win six Super Bowl titles. He won more games overall (141) during a 10-year stretch (2010-19) than any other coach in NFL history. In 2007, Belichick led the Patriots to the fourth undefeated and untied regular season in NFL history and the first since the NFL established a 16-game schedule in 1978. His 48 consecutive years as an NFL coach are most in NFL history. The only other NFL coaches with at least 40 consecutive NFL coaching seasons are Dick LeBeau (45) and Tom Moore (41).



BELICHICK POINTS OF INTEREST

- Bill Belichick has an NFL-best six Super Bowl championships as a head coach, joining George Halas and Curly Lambeau as the only NFL coaches with six championships since the league began postseason play in 1933.
- Belichick is third all-time with 296 career regular season wins, behind Don Shula (328) and George Halas (318).
- Belichick has 327 total victories (regular season and playoffs combined), second all-time behind Don Shula (347).
- Belichick's 17 division titles are the most by a head coach in NFL history. Don Shula and Tom Landry are tied for second with 13.
- Belichick owns the NFL record with 17 seasons of 11 wins in the regular season. Don Shula and Andy Reid are second with 13.
- Belichick has the NFL record with 13 seasons with 12 regular season victories. Don Shula is second with eight.
- Belichick is in his 23rd season as the head coach of the New England Patriots to tie Chuck Noll (23 with Pittsburgh) and Steve Owen (23 with N.Y. Giants) for the fourth-longest tenure with one team as a head coach.

BELICHICK POINTS OF INTEREST

- Belichick is the only head coach in NFL history with seven seasons of 13-plus wins. George Seifert is second with four 13-win seasons.
- Belichick has five 14-win seasons. George Seifert is second with three 14-win seasons.
- Belichick has led his teams to 19 postseason berths as a head coach, tied with Don Shula for the most among NFL head coaches all-time. He needs to lead his team to a postseason berth in 2022 to break the tie for the most postseason berths by a head coach in NFL history.
- The 2022 season is Belichick's 48th consecutive NFL season as a coach, the most consecutive coaching seasons in NFL history.
- Belichick is second with 260 regular season wins with the Patriots, behind George Halas (318). He is the fourth coach with at least 250 career regular season wins with one team.
- Belichick has coached teams that have won in 50 different stadiums, the only coach to reach that mark. The only two stadiums where he hasn't recorded a win are Allegiant Stadium in Las Vegas and U.S. Bank Stadium in Minnesota.

ACCOMPLISHMENTS

- Belichick (488 games) coached in his 455th game at the L.A. Chargers (12/06/20), moving past Tom Landry for the third-most games coached, behind the 526 by Don Shula and the 506 by George Halas.
- Belichick has 21 winning seasons, behind George Halas (34) and Don Shula (27) and Curly Lambeau (27).
- Belichick is in his 28th season as a head coach in 2022, the fifth-most seasons as a head coach, behind George Halas (40), Don Shula (33), Curly Lambeau (33) and Tom Landry (29).

THE SECOND HIGHEST WINNING PCT.

Bill Belichick's 327 career wins as a head coach are the second-most in NFL history and his career winning percentage of .670 is second in NFL history.

TOP WINNING PERCENTAGE AMONG HEAD COACHES WITH AT LEAST 160 WINS (INCL. POSTSEASON)

Head Coach	Team(s)	Years	W	L	T	Pct.
George Halas	Chicago	1920-29, 33-41,	324	151	31	.682
		46-55, 58-67				
Bill Belichick	CLE/NE	1991-95, 2000-22	327	161	0	.670
Don Shula	BLT/MIA	1963-95	347	173	6	.666
Curly Lambeau	GB/CHI/WAS	1921-53	229	134	22	.630
NOTE: Winning p	ercentage calcu	lated using current N	IEL rub	es co	untin	a a tie

NOTE: Winning percentage calculated using current NFL rules, counting a tie as a half-win, half-loss.

MOVING ON UP

Bill Belichick is second with 327 career wins, 21 games behind Don Shula.

MOST WINS BY NFL COACHES (INCL. POSTSEASON)

Team(s)	Years	W	L	T
BLT/MIA	1963-95	347	173	6
CLE/NE	1991-95, 2000-22	327	161	0
Chicago	1920-29, 33-41,	324	151	31
	46-55, 58-67			
Dallas	1960-88	270	178	6
PHI/KC	1999-2022	261	153	1
GB/CHI/WAS	1921-53	229	134	22
	BLT/MIA CLE/NE Chicago Dallas PHI/KC	BLT/MIA 1963-95 CLE/NE 1991-95, 2000-22 Chicago 1920-29, 33-41, 46-55, 58-67 Dallas 1960-88 PHI/KC 1999-2022	BLT/MIA 1963-95 347 CLE/NE 1991-95, 2000-22 327 Chicago 1920-29, 33-41, 324 46-55, 58-67 1960-88 270 PHI/KC 1999-2022 261	BLT/MIA 1963-95 347 173 CLE/NE 1991-95, 2000-22 327 161 Chicago 1920-29, 33-41, 46-55, 58-67 324 151 Dallas 1960-88 270 178 PHI/KC 1999-2022 261 153

SUPER SUCCESS

Bill Belichick has won six Super Bowls, the most by a head coach.

MOST SUPER BOWL VICTORIES

Head Coach	Team	Titles	Seasons
Bill Belichick	New England	6	2001, 03-04, 14, 16, 18
Chuck Noll	Pittsburgh	4	1974-75, 78-79
Joe Gibbs	Washington	3	1982, 87, 91
Bill Walsh	San Francisco	3	1981, 84, 88
NOTE: Sorted by most recent championship. Super Bowls have determined			
the NFL champio	on since 1966.		

ELITE COMPANY

Bill Belichick joined George Halas and Curly Lambeau as the only coaches with six NFL championships.

HEAD COACHES WITH FOUR OR MORE NFL TITLES

Coach	NFL Titles	Championship Teams
Bill Belichick	6	New England (SB XXXVI, XXXVIII,
		XXXIX, XLIX, LI and LIII)
George Halas	6	Chicago (1921, 33, 40, 41, 46 & 63)
Curly Lambeau	6	Green Bay (1929, 30, 31, 36, 39 & 44)
Vince Lombardi	5	Green Bay (1961, 62, 65, SB & II)
Chuck Noll	4	Pittsburgh (SB IX, X, XII, XIV)

12 SUPER BOWL APPEARANCES

Super Bowl LIII was Bill Belichick's 12th career Super Bowl appearance, the most appearances by a coach who eventually became a head coach.

MOST SUPER BOWL APPEARANCES AS A HEAD COACH (INCLUDING YEARS AS AN ASSISTANT)

NINE CONFERENCE TITLES ARE THE MOST IN SUPER BOWL ERA

The 2018 AFC Championship was Bill Belichick's ninth conference championship, the most in NFL history during the Super Bowl era (since 1966).

MOST CONFERENCE CHAMPIONSHIPS BY A HEAD COACH IN SUPER BOWL ERA

HEAD COACH Bill Belichick	TEAM New England	# 9	SEASONS 2001, 2003, 2004, 2007, 2011, 2014, 2016, 2017, 2018	SUPER BOWL APPEARANCES XXXVI, XXXVIII, XXXIX, XLII, XLVI, XLIX, LI, LII, LIII
Don Shula	Baltimore/Miami	6	1968, 1971, 1972, 1973, 1982, 1984	III, VI, VII, VIII, XVII, XIX
Tom Landry	Dallas	5	1970, 1971, 1975, 1977, 1978	V, VI, X, XII, XIII
Joe Gibbs	Washington	4	1982, 1983, 1987, 1991	XVII, XVIII, XXII, XXVI
Bud Grant	Minnesota	4	1969, 1973, 1974, 1976	IV, VII, IX, XI
Marv Levy	Buffalo	4	1990, 1991, 1992, 1993	XXV, XXVI, XXVII, XXVIII
Chuck Noll	Pittsburgh	4	1974, 1975, 1978, 1979	IX, X, XIII, XIV
Dan Reeves	Denver/Atlanta	4	1986, 1987, 1989, 1998	XXI, XXII, XXIV, XXIII



POSTSEASON COACHING MARK

Bill Belichick coached in his NFL-record 37th postseason game in the 2017 AFC Divisional Playoff against Tennessee, moving past Tom Landry and Don Shula for the most in NFL history. He has now coached in 44 postseason games.

MOST POSTSEASON GAMES AS A HEAD COACH

Head Coach	Team(s)	Games
Bill Belichick	Cleveland/New England	
Tom Landry	Dallas	
Don Shula	Baltimore/Miami	
Andy Reid	Philadelphia/Kansas City	
Chuck Noll	Pittsburgh	
Mike Holmgren	Green Bay/Seattle	
Joe Gibbs	Washington	

13 CONFERENCE CHAMPIONSHIP GAME APPEARANCES

Coach Belichick reached his 13th conference championship game as a head coach in 2018, extending his record for the most since the 1970 merger.

MOST CONFERENCE CHAMPIONSHIP GAMES AS A HEAD COACH

Head Coach	Conference Championship Games
Bill Belichick	
Tom Landry	
Andy Reid	9
Don Shula	7
Chuck Noll	7
John Madden	6
Bill Cowher	

MOST POSTSEASON WINS

Coach Belichick earned his NFL-record 21st postseason victory after the Patriots defeated the Indianapolis Colts in the 2014 AFC Championship Game. He now has 31 career postseason victories.

MOST PLAYOFF WINS BY AN NFL HEAD COACH

COACH	TEAM(s)	WINS
Bill Belichick	CLE/NE	31
Tom Landry	Dallas	20
Andy Reid	KC/PHIL	19
Don Shula	BLT/MIA	19
Joe Gibbs	Washington	17
Chuck Noll	Pittsburgh	16

BEST NFL POSTSEASON WIN PERCENTAGE (MINIMUM 10 GAMES)

HEAD COACH	TEAM	W	L	PCT.
Vince Lombardi	GB/WAS	9	1	.900
Tom Flores	Oakland	8	3	.727
Bill Walsh	San Francisco	10	4	.714
Joe Gibbs	Washington	17	7	.708
Bill Belichick	CLE/NE	31	13	.705
Sean McVay	L.A. Rams	7	3	.700
Jimmy Johnson	DAL/MIA	9	4	.6

DIVISION TITLES RECORD

Coach Belichick 17 division titles are the most by a head coach in NFL history. Don Shula and Tom Landry are second with 13 titles.

POSTSEASON BERTHS

Bill Belichick has led his teams to 19 postseason berths, tied for first all-time among NFL head coaches.

NFL HEAD COACHES WITH THE MOST POSTSEASON BERTHS

Head Coach	Postseason Appearances		
Bill Belichick			
Don Shula			
Tom Landry			
Andy Reid			

MOST CONSECUTIVE DIVISION TITLES

Coach Belichick is the first NFL coach to lead his team to 11 consecutive division titles, after claiming the AFC East crown in 2019. Andy Reid (2016-21), Paul Brown (1950-55), Tom Landry (1966-71), Bud Grant (1973-78) and Chuck Noll (1974-79) led their teams to six straight titles.

NFL COACHES WITH THE MOST CONSECUTIVE

DIVISION ITTLES					
Head Coach	Team	Consec. Div. Titles			
Bill Belichick	New England	11 (2009-19)			
Andy Reid	Kansas City				
Paul Brown	Cleveland				
Tom Landry	Dallas	6 (1966-71)			
Bud Grant	Minnesota				
Chuck Noll	Pittsburgh	6 (1974-79)			

CAREER MILESTONE

Coach Belichick is the third NFL head coach to reach 290 career regular season victories. His 296 regular season wins are third-most all-time.

MOST REGULAR SEASON WINS, NFL HEAD COACHES

Head Coach	Team(s)	W	L	Τ
Don Shula	BLT/MIA	328	156	6
George Halas	Chicago	318	148	31
Bill Belichick	CLE/NE	296	148	0
Tom Landry	Dallas	250	162	6
Andy Reid	PH/KC	242	137	1
Curly Lambeau	GB/CHI/WAS	226	132	22

CLIMBING THE WINS LADDER

Belichick has 260 career regular season wins with the Patriots, the second-most regular season wins with one team among head coaches.

NFL HEAD COACHES WITH THE MOST REGULAR SEASON WINS WITH ONE TEAM

Coach	Team	W	L	T
George Halas	Chicago	318	148	31
Bill Belichick	New England	260	104	0
Don Shula	Miami	257	133	2
Tom Landry	Dallas	250	162	6
Curly Lambeau	Green Bay	209	104	21

3X COACH OF THE YEAR

The Associated Press named Bill Belichick the NFL's Coach of the Year in 2003, 2007 and 2010. He joined Don Shula (four-time winner) and Chuck Knox as the only three-time winners.

PATRIOTS RENAISSANCE

Once head coach Bill Belichick implemented his coaching design on the Patriots, his approach has given him the best record of any NFL head coach since 2001 (including the postseason).

NFL COACHES RECORDS SINCE 2001 (MINIMUM 70 GAMES)

Coach	Team(s)	W	L	T	Pct.
Bill Belichick	New England	285	105	0	.731
Tony Dungy	TB/IND	101	41	0	.711
Jim Harbaugh	San Francisco	49	22	1	.688
Bill Cowher	Pittsburgh	70	35	1	.665
Andy Reid	PHII/KC	244	136	1	.642

ABOVE THE CENTURY MARK

Bill Belichick has an overall record of 327-161, 166 games above the .500 mark. Belichick, Don Shula, George Halas and Andy Reid are the only coaches with 100 more wins than losses.

COACHES WITH 100 OR MORE WINS THAN LOSSES

Head Coach	Team(s)	W	L	T	Wins above .500
Don Shula	BLT/MIA	347	173	6	174
George Halas	Chicago	324	151	31	173
Bill Belichick	CLE/NE	327	161	0	166
Andy Reid	PHI/KC	261	153	1	108

500+ FOR 3 STRAIGHT YEARS

Coach Belichick became the first head coach in NFL history to lead his team to three straight 500-point seasons (2010-12) and four overall (2007-589, 2010-518, 2011-513 and 2012-557). St. Louis was the only other team to have done it three times (1999-526, 2000-540, 2001-503).

BILL BELICHICK'S 500-POINT SEASONS

Season	Points Scored
2007	
2010	518
2011	513
2012	

TWO DECADES WITH THE PATRIOTS

The 2022 season is Bill Belichick's 23rd year as head coach of the New England Patriots. He is one of seven to coach one team for at least 20 years.

20 YEAR HEAD COACHES WITH ONE TEAM

Head Coach	Years with Team
George Halas	40 with Chicago
Curly Lambeau	
Tom Landry	
Don Shula	
Bill Belichick	
Chuck Noll	
Steve Owen	

BELICHICK HAS 21 WINNING SEASON AS A HEAD COACH

Bill Belichick secured his 21st winning season as a head coach in 2021, including his 20th winning season as the head coach of the Patriots.

Head coach	Winning Seasons
George Halas	34
Don Shula	27
Curly Lambeau	27
Bill Belichick	21
Tom Landry	20

BETTER THAN AVERAGE

Coach Belichick led the Patriots to 19 straight seasons with a winning record (2001-19), second all-time behind Tom Landry, whose Dallas Cowboys accomplished the feat 20 straight seasons.

MOST CONSECUTIVE SEASONS WITH A WINNING RECORD

Head Coach	Team	Years
Tom Landry	Dallas	
Bill Belichick	New England	
Curly Lambeau	Green Bay	14 – 1934-47
Curly Lambeau	Green Bay	12 – 1921-32
George Halas	Chicago	10 – 1933-42
John Madden	Oakland	10 – 1969-78

DOUBLE-DIGIT WINS

Coach Belichick led New England to 17 consecutive seasons with at least 10 wins, an NFL record.

MOST CONSECUTIVE 10-WIN SEASONS

Team	Years	Consec. Seasons w/10+ Wins
New England	2003-19	
San Francisco	1993-98	
Indianapolis	2002-10	9
Dallas	1975-81	7
Kansas City	2015-21	7

DIVISIONAL SUCCESS

HIGHEST WIN PCT. VS. DIVISION OPPONENTS (SINCE 1970 - MINIMUM 60 GAMES)

Head Coach	Team(s)	W	L	T	Win Pct.
George Allen	LAR/WAS	42	18	2	.700
Bud Grant	Minnesota	69	31	1	.688
Tom Landry	Dallas	101	46	0	.687
Mike Tomlin	Pittsburgh	62	29	1	.679
Bill Belichick	CLE/NE	116	55	0	.678

MOST WINS VS. DIVISION OPPONENTS SINCE 1970

Head Coach	Team(s)	Wins vs. Div. Opponents
Don Shula	Miami	
Bill Belichick	CLE/NE	116
Tom Landry	Dallas	
Dan Reeves	DEN/NYG/	ATL95
Marty Schottenheimer	CLE/KC/SE	0/WAS95

BELICHICK COACHES IN 400TH GAME OVERALL AS HEAD COACH OF THE PATRIOTS

Belichick is the fourth NFL head coach to reach 400 games coached with one team, joining George Halas (506 with Chicago), Tom Landry (454 with Dallas) and Don Shula (422 with Miami).

MOST GAMES COACHING WITH ONE TEAM (INCLUDING POSTSEASON)

Coach	Total Games	Team
George Halas	506	Chicago
Tom Landry	454	Dallas
Don Shula	422	Miami
Bill Belichick	406	New England



A DEEP THREAT

• WR Nelson Agholor finished second in the NFL in 2020 by averaging a career-high 18.7 yards per reception.

2020 NFL YARDS PER RECEPTION LEADERS (MINIMUM 30 RECEPTIONS)

Player	Team	Rec.	Yds.	Avg.	
1. M. Valdes-Scantling	Green Bay	33	690	20.9	
2. Nelson Agholor	Las Vegas	48	896	18.7	
3. DJ Moore	Carolina	66	1,193	18.1	
4. Gabriel Davis	Buffalo	35	599	17.1	
5. Breshad Perriman	N.Y. Jets	30	505	16.8	



WR KENDRICK BOURNE COMPLETES FIRST NFL PASS FOR A TOUCHDOWN

 WR Kendrick Bourne completed his first NFL pass attempt for a 25yard touchdown pass to WR Nelson Agholor in the first quarter vs. New York Jets on Oct. 24, 2021, giving him a perfect passer rating of 158.3.

BOURNE 10-YARD RUNS

 Prior to the 2021 season, Bourne never had a rushing attempt in his NFL career. He had six 10-yard runs in 2021, including a 16-yard run on his first ever rushing attempt at the New York Jets on Sept. 19. He had three 10-yard runs vs. Cleveland on Nov. 14, 2021 with a 15-yard run in the first quarter, an 11-yard run in the second quarter and a 17yard run in the third quarter.

BOURNE FINISHES WITH 43 YARDS RUSHING

• Bourne finished the game against Cleveland (11/14/21) with 43 yards rushing on three carries. His 43 yards rushing are the fifth-best rushing total by a Patriots wide receiver in a game.

MOST RUSHING YARDS BY A PATRIOTS WIDE RECEIVER IN A GAME

Date	Player	Yards	Opp.
12/23/2018	Cordarrelle Patterson	66	Buffalo
11/04/2018	Cordarrelle Patterson	61	Green Bay
10/03/1976	Darryl Stingley	48	vs. Oakland
11/18/2012	Julian Edelman	47	vs. Indianapolis
11/14/2021	Kendrick Bourne	43	vs. Cleveland
10/29/2019	Cordarrelle Patterson	38	vs. Buffalo

BOURNE HAD CAREER-HIGH IN RECEIVING YARDS

Bourne caught 4 passes for a career-high 98 yards against Cleveland (11/14/21). His previous best was 96 yards vs. New Orleans on Sept. 26, 2021.

BOURNE HAD SECOND CAREER TWO-TD GAME

Bourne scored on a 4-yard touchdown pass in the first quarter and a 41yard touchdown pass in the third quarter vs. Tennessee (11/28/21). It was his second career two-touchdown game. He had two touchdowns at New Orleans on Dec. 8, 2019 when he played for San Francisco.

BOURNE TIES HIS CAREER HIGH FOR RECEIVING TOUCH-DOWNS IN A SEASON

 Bourne increased his 2021 totals to five receiving touchdowns with his two against Tennessee (11/28/21) to match his career high. He had five receiving touchdowns in 2019 with San Francisco.

BOURNE SETS SINGLE-SEASON HIGH IN RECEPTIONS AND YARDS

 Bourne set a single-season high with 800 receiving yards and 55 receptions in 2021. His previous high was 667 yards on 47 receptions in 2020 with San Francisco.



BACK TO NEW ENGLAND

 When the Patriots acquired OL Trent Brown in 2021 via trade for the second time, he became the fourth NFL player since 1980 to be traded to the same team multiple times.

PLAYERS TRADED MULTIPLE TIMES TO SAME TEAM

(SINCE 1980)			
PLAYER	TEAM	TRADE #1	TRADE #2
Walter White	Arizona	1980	1980
Mark Hermann	Indianapolis	1983	1988
Jerome Harrison	Philadelphia	2010	2011
Trent Brown	New England	2018	2021



WHAT TO LOOK FOR IN 2022

- RB Damien Harris has 2,015 career rushing yards and needs 902 rushing yards to move into the all-time Top-10 in team history.
- Harris had a team-leading 15 rushing touchdowns in 2021 and looks to become the fourth Patriots player to have consecutive seasons with 10 or more touchdowns, joining Curtis Martin (14 in 1995 and 14 in 1996), Corey Dillon (12 in 2004, 12 in 2005 and 13 in 2006) and BenJarvus Green-Ellis (13 in 2010 and 11 in 2011).



- Harris had 15 rushing touchdowns in 2021 and has three in 2022. He will look to set the team record for most rushing touchdowns in consecutive seasons set by Curtis Martin with 28 (14-1995 and 14-1996).
- Harris enters the 2022 season with eight career 100-yard rushing games and needs two more to become the fifth New England running back to reach at least 10 career 100-yard rushing games, joining Jim Nance (17), Curtis Martin (14), Corey Dillon (11) and Sam Cunningham (11).

2022 ACCOMPLISHMENTS

 Harris scored his 20th rushing touchdown at Green Bay (10/2/22) and became the 14th Patriots player to reach 20 career rushing touchdowns and needs three more to move into the Top-10 in team history.

BACK-TO-BACK RUSHING AVERAGE

 Harris averaged 5.04 yards per carry in 2020 and 4.6 yards per carry in 2021 for a two-year total of 4.8 yards per carry. That total matches Craig James' mark of 4.8 from 1984-1985 for the best backto-back average in team history.

BETTER THAN AVERAGE

Harris averaged 5.04-yards per carry (137 rushing attempts for 691 yards) in 2020. Four other Patriots have finished with at least a 5.0-yard average (minimum 100 attempts) in a single season. Harris finished 2020 with the fourth-highest single-season rushing average in team history.

HIGHEST RUSH AVERAGE IN A SEASON/PATRIOTS HISTORY (MINIMUM 100 ATTEMPTS)

Player	Season	Attempts	Yards	Average
Don Calhoun	1976	129	721	5.59
Mosi Tatupu	1983	106	578	5.45
LeGarrette Blount	2013	153	772	5.05
Damien Harris	2020	137	691	5.04
Carl Garrett	1969	137	691	5.04

HARRIS SETS CAREER HIGH

Harris had 929 yards rushing with 15 TDs in 2021, moving past the 641 yards and 5 TDs he had in 2020. He tied for second in the NFL with the 15 touchdowns in 2021.

HARRIS SCORES ON A CAREER-LONG TOUCHDOWN RUN

 Harris scored on a career-long 64-yard touchdown run in the first quarter at Buffalo (12/6/21). Harris's previous long was a 41-yard run on Oct. 5, 2020 at Kansas City. It is the longest run and longest touchdown run by the Patriots in the regular season since a 70-yard touchdown run by Curtis Martin on Sept. 21, 1997 vs. Chicago. LeGarrette Blount had a 73yard touchdown run vs. Indianapolis on Jan. 11, 2014 in an AFC Divisional Playoff Game.

FOURTH-HIGHEST RUSHING AVERAGE IN A SINGLE GAME

• Harris finished with 111 yards on 10 carries for an 11.1-yard average at Buffalo (12/6/21). Harris' 11.1 average is the fourth-highest among all Patriots running backs in a single game with at least 10 rushing attempts.

HARRIS REACHES DOUBLE-DIGIT RUSHING TOUCHDOWNS

Harris had 15 rushing touchdowns in 2021 to become the 12th New England player to reach double-digit rushing touchdowns in a season. He joined LeGarrette Blount, Curtis Martin, Corey Dillon, BenJarvus Green-Ellis, Steve Grogan, Cam Newton, Stevan Ridley, Antowain Smith, Horace Ivory, Jim Nance and Tony Collins. It was the first time a Patriots running back reached double-digit rushing touchdowns since LaGarrette Blount with 18 in 2016.

MOST RUSHING TDS/SEASON IN PATRIOTS HISTORY

TDs	Player, Year
18	LeGarrette Blount , 2016
15	Damien Harris, 2021
14	Curtis Martin, 1996
14	Curtis Martin, 1995

MOST RUSHING TDS IN 2021

<u>Player</u>	Tds
Jonathan Taylor	
Damien Harris	15
James Conner	15



HENRY SCORES TWO LONGEST TD PASSES OF HIS CAREER

TE Hunter Henry scored his first touchdown of the 2022 season on a 31-yard touchdown pass from QB Bailey Zappe in the third quarter at Cleveland on Oct. 16, 2022 and a 37-yard touchdown from Mac Jones at Minnesota in the third quarter on Nov. 24, 2022, his longest touchdown receptions of his career. His previous best was a 30-yard touchdown pass at Jacksonville on Dec. 8, 2019 when he played for the Chargers. In 2021.

SINGLE-SEASON CAREER HIGH IN TDS

 Henry set a single season career-high mark with 9 receiving touchdowns in 2021. He tied for the NFL lead among tight ends.

MOST RECEIVING TOUCHDOWNS BY TIGHT ENDS IN

2021	
TeamRecei	ving TDs
New England	9
Baltimore	9
Kansas City	9
Buffalo	9
	TeamReceir New England Baltimore Kansas City





WHAT TO LOOK FOR IN 2022

- QB Mac Jones has the highest completion percentage in team history at 68.1.
- Jones needs six games with a passer rating of 100-or-higher to become the fifth quarterback all-time to have 15 such games in his first two seasons, joining Russell Wilson (17), Dak Prescott (16), Justin Herbert (15), and Dan Marino (15). Jones had seven games with a passer rating of 100-or-higher as a rookie in 2021 and has two so far in 2022.
- Jones (514) also needs 186 completions to become the third quarterback with at least 700 completions in his first two career seasons all-time, joining Justin Herbert (839 completions) and Kyler Murray (724). Jones has 394 career completions.

2022 ACCOMPLISHMENTS

 Jones moved into 7th place on the Patriots all-time passing list in Week 3 vs. Baltimore (9/25) and now has 5,569 career passing yards. Jim Plunkett is in 6th place on the list with 9,932 passing yards.

12TH ROOKIE QB TO LEAD TEAM TO WINNING RECORD

 Jones is the 12th rookie quarterback to lead his team to a winning record and the eighth to lead his team to 10 or more wins during his rookie season.

MOST WINS BY A ROOKIE QUARTERBACK (SINCE 1970)

YEAR	WINS
2016	13
2004	13
2012	11
2012	11
2008	11
2008	11
2021	10
2005	10
2012	9
2011	9
1988	9
1973	9
	2016 2004 2012 2012 2008 2008 2008 2005 2012 2011 1988

JONES HAS MOST WINS BY A PATRIOTS ROOKIE QB

 Jones' 10 wins are the most in a season by a Patriots rookie quarterback, surpassing the six wins by Jim Plunkett in 1971 and the five by Drew Bledsoe in 1993. Jones notched 10 wins while the rest of the 2021 rookie quarterback class won a combined 10 games.

JONES FINISHED ROOKIE NFL SEASON LEADING ROOKIE QBS IN PASSING YARDS

 Jones led all rookie quarterbacks with 3,801 passing yards in 2021, the fifth-highest total by a rookie quarterback

MOST PASSING YARDS BY ROOKIE QUARTERBACKS IN 2021

Player	Passing Yards
Mac Jones	
Trevor Lawrence	
Davis Mills	

MOST PASSING YARDS IN A SEASON BY A ROOKIE QB

MOOT I ASSI	IO TANDO IN A SEASON DI A	
Passing Yds	Player – Team	Year
4,374	Andrew Luck – Indianapolis	2012
4,336	Justin Herbert – LA Chargers	2020
4,051	Cam Newton – Carolina	2011
4,042	Jameis Winston – Tampa Bay	2015
3,801	Mac Jones – New England	2021
3,782	Carson Wentz – Philadelphia	2016
3,739	Peyton Manning – Indianapolis	1998
3,725	Baker Mayfield – Cleveland	2018
3,722	Kyler Murray – Arizona	2019
3,667	Dak Prescott – Dallas	2016
3,641	Trevor Lawrence - Jacksonville	2021

JONES FINISHED SEASON WITH 22 TOUCHDOWNS

 Jones finished with 22 touchdowns in 2021, the eighth-highest ever for a rookie quarterback.

MOST TOUCHDOWNS BY ROOKIE QUARTERBACKS IN 2021

Player	<u>TDs</u>
Mac Jones	22
Davis Mills	16
Trevor Lawrence	12

MOST PASSING TOUCHDOWNS BY A ROOKIE QB IN NFL

Rĭ	
Tds	Year
31	2020
27	2018
26	1988
26	2012
24	2019
23	2016
23	2012
22	2021
22	2015
	Tds 31 27 26 24 23 23 22

PASS COMPLETIONS AMONG ROOKIE QUARTERBACK

Jones completed 352 passes in 2021, the fifth-best for a rookie quarterback.

MOST COMPLETIONS IN A SEASON BY A ROOKIE QUAR-TERBACK

Player	Completions
Justin Herbert (Chargers in 2020)	
Carson Wentz (Eagles in 2016)	
Trevor Lawrence (Jaguars in 2021)	
Sam Bradford (Rams in 2010)	
Mac Jones (Patriots in 2021)	352
Kyler Murray (Cardinals in 2019)	
Derek Carr (Raiders in 2014)	

JONES RECORDS SECOND BEST COMPLETION PERCENTAGE FOR A ROOKIE IN THE NFL

Jones' completion percentage of 67.6 in 2021 was the second-best for a rookie quarterback. The best completion percentage for a season by a rookie quarterback belongs to Dak Prescott at 67.7 percent in 2016. It was also second best in team history to the Tom Brady (68.7 in 2007).

HIGHEST PASS COMPLETION PERCENTAGE BY A ROOKIE QB

Comp. Pct	Player, Team, Year
67.7	Dak Prescott, Dallas 2016
67.6	Mac Jones, New England 2021
66.6	Justin Herbert LA Chargers 2020
66.4	Ben Roethlisberger Pittsburgh 2004

JONES WINS FIRST SIX ROAD GAMES

 Jones won his first six road games, joining Dak Prescott (6 in 2016) and Ben Roethlisberger (6 in 2004) as the only rookie quarterbacks to win each of their first six road games in league annals.

JONES IS FOURTH ROOKIE QB TO LEAD HIS TEAM TO A 7-GAME WINNING STREAK OR MORE

 Jones helped lead the Patriots to seven straight wins in 2021. He is the fourth rookie quarterback in the Super Bowl era to lead his team to win at least seven consecutive games.

ROOKIE QBS TO WIN 6+ CONSECUTIVE GAMES / SB ERA

PLAYER	YEAR	WINNING STREAK
Ben Roethlisberger (Pittsburgh)	2004	13
Dak Prescott (Dallas)	2016	11
Kyle Orton (Chicago)	2005	8
Mac Jones (New England)	2021	7
Mike Kruczek (Pittsburgh)	1976	6
Vince Young (Tennessee)	2006	6
Robert Griffin III (Washington)	2012	6

HIGH COMPLETION PCT.

 Jones made his first NFL start in the season-opener vs. Miami on Sept. 12, 2021 and completed 29-of-39 passes for 281 yards with one touchdown for a completion percentage of 74.4. That is the fourth-highest completion percentage by a rookie in Week 1 since 1970 (min. 10 attempts).

Date	Player	Att.	Comp.	PCT.
09/08/2019	Gardner Minshew (Jacksonville)	25	22	.880
09/13/2015	Marcus Mariota (Tennessee)	15	13	.867
09/10/2018	Sam Darnold (New York Jets)	21	16	.762
09/12/2021	Mac Jones (New England)	39	29	.744
09/05/1993	Rick Mirer (Seattle)	27	20	.741

JONES - FIRST NFL QB WITH 70-PLUS COMPLETION PER-CENTAGE IN FIRST TWO GAMES

 Jones followed a 74.4 completion percentage in the opener against Miami by completing 73.3 percent of his passes (22-of-30 passes) for 186 yards at the N.Y. Jets (9/19). He is the first quarterback with a 70-plus completion percentage in each of his first two games (min. 10 attempts in each game). He completed over 70 percent of his passes in nine of his first 17 NFL games. He tied Dak Prescott for the most such games by a rookie quarterback in a season.

19 CONSECUTIVE PASSES TO TIE TEAM MARK

 Jones completed 19 straight passes during a stretch from the second quarter to the fourth quarter vs. Tampa Bay on Oct. 3, tied for the longest streak in team history. Tom Brady had a streak of 19 consecutive completions in Week 1 of the 2015 season vs. Pittsburgh. The streak of 19 consecutive completions is the most by a rookie in at least the last 40 years.

JONES BECOMES 13TH ROOKIE QUARTERBACK TO REACH 300 COMPLETIONS

 Jones became the 13th rookie quarterback to reach 300 completions in a season and finished with 352 completions

JONES TIES RECORD FOR MOST COMPLETIONS BY A ROOK-IE IN FIRST FIVE STARTS

 Jones tied Joe Burrow (135 completions in 2020) for the most completions by a rookie quarterback in his first five starts in NFL history.

ROOKIE QUARTERBACKS WITH THE MOST COMPLE-TIONS IN THEIR FIRST FIVE STARTS

Player	Team	Season	Completions
Mac Jones	New England	2021	135
Joe Burrow	Cincinnati	2020	135
Kyler Murray	Arizona	2019	126
Justin Herbert	L.A. Chargers	2020	124

CAREER-HIGH WITH .851 COMPLETION PERCENTAGE

Jones set a career-high with a .851 completion percentage after completing 23-of-27 passes for 246 yards vs. the New York Jets (11/20/22). It is fourth highest in team history. Jones' previous best was .846 at Atlanta (23-of-26) on Nov. 18, 2021.

HIGHEST COMPLETION PERCENTAGE IN A GAME/PATRIOTS HISTORY (MINIMUM 20 ATTEMPTS)

.885	Tom Brady vs. Jacksonville, Dec. 27, 2009 (26-23)
.857	Tom Brady vs. Chicago, Oct. 26, 2014 (35-30)
.853	Tom Brady vs. Tennessee, Oct. 18, 2009 (34-29)
.851	Mac Jones vs. N.Y. Jets, Nov. 20, 2022 (27-23)
.846	Mac Jones at Atlanta, Nov. 18, 2021 (26-22)

JONES FINISHES WITH AN 80 PERCENT PASS COMPLETION FOR SECOND STRAIGHT WEEK

Jones completed 22-of-26 passes for an .846 pass completion percentage at Atlanta (11/18/21). Jones was 19-of-23 for an .826 completion percentage vs. Cleveland on Nov. 14, 2021. Jones is the first rookie quarterback in NFL history and the first New England player to ever complete at least 80 percent of his passes in back-to-back games (min. 20 attempts). The NFL record for most 80 percent completion games (min. 20 attempts) in a season is four by Drew Brees in 2018 and Kirk Cousins in 2019.

3-TOUCHDOWN PERFORMANCE

Jones had his first career three-touchdown performance against Cleveland on Nov. 14 and also had three touchdowns vs. Jacksonville (01/02). He had seven games in 2021 with at least two touchdowns. The NFL record for most games with at least two touchdown passes by a rookie quarterback is Justin Herbert of the Los Angeles Chargers with 10 games in 2020.

JONES BECOMES 15TH ROOKIE QUARTERBACK TO REACH 3,000 PASSING YARDS AND 20 TDS

Jones is the 15th rookie quarterback to reach 3,000 passing yards and 20 touchdown passes and now has 3,801 passing yards with 22 touchdowns.

OFFENSIVE ROOKIE OF THE MONTH

Jones was named Offensive Rookie of the Month for November by the National Football League. Jones is the first Patriots rookie to receive a rookie of the month honor since DL Chandler Jones in September of the 2012 season. Jones led the Patriots to a perfect record in November, completing 76-of-99 passes for 854 yards and seven touchdown passes. He completed 76.8 percent of his passes and had a quarterback rating of 117.2.



WHAT TO LOOK FOR IN 2022

- WR Jakobi Meyers has scored on three two-point plays and needs one more two-point score to tie Julian Edelman and Gino Cappelletti with four for the most in team history.
- Meyers (215 receptions for 2,525 yards) has the most career receptions and receiving yards by any undrafted Patriots receiver that began his career with the team. His 59 receptions for 729 yards in 2020 were also the most in a single season by a rookie free agent that was originally signed by the team. He surpassed that number with 83 receptions and 866 receiving yards in 2021 for the best statistical receiving season for an undrafted Patriots receiver.

A SPECIAL BIRTHDAY PERFORMANCE

• Meyers set career highs on his 24th birthday (11/09/20) with 12 receptions for 169 yards in a win over the New York Jets. The 12 receptions were the most by a Patriot since Julian Edelman caught 13 passes at Miami on Dec. 15, 2013.

MEYERS MAKES HIS MARK

 Meyers has the most receptions and receiving yards of any undrafted player who signed with the Patriots as an undrafted free agent.

MOST RECEPTIONS & YARDS BY AN UNDRAFTED PATRIOT

(SINCE 1970)						
Player Seasons Rec. Yds Avg. TDs						
Jakobi Meyers	2019-22	215	2,525	11.7	5	
Brandon Bolden	2012-17, 19	56	484	8.6	3	
Will Moore	1995-96	46	539	11.7	1	
Ray Crittenden	1993-94	44	672	15.3	4	
Kenbrell Thompkins	2013-14	38	519	13.7	4	

MOST RECEPTIONS & YARDS BY AN UNDRAFTED PATRIOT (SINGLE SEASON SINCE 1970)

Player	Season	Rec.	Yds	Avg.	TDs
Jakobi Meyers	2021	83	866	10.4	2
Jakobi Meyers	2020	59	729	12.4	0
Will Moore	1995	43	502	11.7	1
Kenbrell Thompkins	2013	32	466	14.6	4
Ray Crittenden	1994	28	379	13.5	3
Jakobi Meyers	2019	26	359	13.8	0

MEYERS JOINS ELITE CLUB

 Meyers, who threw touchdown passes in Weeks 10 and 17 in 2020, became the fourth wide receiver with two touchdown passes in a single season in the Super Bowl era, joining Rod Gardner (2003), Antwaan Randle El (2010) and Odell Beckham Jr. (2018).

MEYERS COMPLETES TWO PASSES IN ONE GAME

Meyers completed two passes vs. Tampa Bay on Oct. 3, 2021. He caught a backwards pass from QB Mac Jones and then threw across the field to RB Brandon Bolden, who managed a 15-yard gain in the second quarter. He completed a 30-yard pass to WR Nelson Agholor in the fourth quarter on a flea flicker. The only other wide receiver to complete two passes in single game for New England was Julian Edelman vs. Denver on Oct. 18, 2020. The only other non-quarterbacks to complete two passes in a game for New England were running backs

 – Dick Christy on Nov. 18, 1960 vs. Dallas Texans and Andy Johnson on Sept. 6, 1981 vs. Baltimore Colts.

PERFECT PASSER RATING

 Meyers has completed 4-of-4 passes for 88 yards with two touchdown passes for a perfect 158.3 passer rating in his career.

MEYERS PASSES - REGULAR SEASON

- Nov. 15, 2020 vs. Baltimore 1-for-1 for a 24-yard touchdown to RB Rex Burkhead (second quarter)
- Jan. 3, 2021 vs. N.Y. Jets 1-for-1 for a 19-yard touchdown to QB Cam Newton (third quarter)
- Oct. 3, 2021 vs. Tampa Bay 2-for-2 for 45 yards (15 yards to RB Brandon Bolden (second quarter) and 30-yards to WR Nelson Agholor (fourth quarter).

POSITIONAL SWITCH AND A CHANCE MEETING

Meyers and Cam Newton were teammates in 2020, but the wide receiver and former quarterback looked up to Newton and had a chance meeting with him while at an impressionable age. "When I was younger in high school, I made [Newton's] 7-on-7 team – his all-star team – and we traveled to Florida to play in a league," Meyers said. "We ended up losing, but it was still a great experience. It was a good experience to meet Cam when I was very young. A lot of guys where I come from look up to him, so that was definitely a once-in-a lifetime opportunity for me."

MEYERS SCORES FIRST NFL RECEIVING TOUCHDOWN

Meyers has thrown for two touchdown passes but scored his first NFL receiving touchdown on an 11-yard pass from QB Brian Hoyer in the fourth quarter against Cleveland (11/14/21).

MEYERS USING HIS ARM

Meyers threw two touchdown passes in 2020. He completed a 24-yard touchdown pass to RB Rex Burkhead vs. Baltimore (11/15) and a 19-yard touchdown pass to QB Cam Newton vs. N.Y. Jets (1/3). Overall, Patriots wide receivers completed four passes in 2020. WR Julian Edelman also completed two passes. The four pass completions by wide receivers are the most in team history. They had three in 2021.

MULTIPLE TDS FROM JAKOBI

Meyers (two touchdown passes) became the third Patriots wide receiver to throw a touchdown pass under head coach Bill Belichick. David Patten threw a 60-yard touchdown pass on Oct. 21, 2001, at Indianapolis and WR Julian Edelman threw a 15-yard touchdown pass to WR Phillip Dorsett at Philadelphia on Nov. 17, 2019. Kendrick Bourne became the fourth to do so with a 25-yard touchdown pass to WR Nelson Agholor vs. N.Y. Jets on Oct. 24, 2021.



RHAMONDRE STEVENSON'S STORY

"I have a very special story, I feel like," Rhamondre Stevenson told the Boston Globe recently. "Thinking about it is kind of crazy, because of all the hardships I've been through. Some of it was just my fault, but it's crazy being where I am now compared to where I came from."

.



DEDICATION TO HIS GOALS

While in high school, Stevenson started gaining attention for the impressive stats he posted as a junior. Unfortunately, due to his grades, Stevenson was academically ineligible to receive a football scholarship despite being recruited. Following his senior year of high school, Stevenson took a year off from football working part-time jobs at Wal-Mart and Jimmy John's. But after a year away, he decided to follow a group of his friends and enroll in Cerritos Community College. During his time at Cerritos, he shared a two-bedroom apartment with up to six other guys at times and rode his bicycle 20 minutes to and from practice every day. After putting up monster stats in his second season at Cerritos, he committed to Oklahoma. Oklahoma led him to the 2021 NFL Draft where in the fourth round on the third day the Patriots selected Stevenson. In addition he worked on his academics and made the Dean's List while at Oklahoma.

STEVENSON RECORDS FIRST RECEIVING TOUCHDOWN

 Stevenson had his first career touchdown reception on a 3-yard pass from QB Mac Jones in the second quarter vs. Indianapolis on Nov. 6 2022.

STEVENSON HAS CAREER LONG RUNS

 Stevenson had a career-long 49 yard run in the first quarter vs. Detroit on Oct. 9, 2022. His previous long was a 21-yard run on Nov. 18, 2021 at Atlanta. It is the longest run by a Patriots running back since RB Damien Harris scored on a 64-yard run at Buffalo on Dec. 6, 2021. Stevenson broke free for a 31-yard touchdown run at Cleveland on Oct. 16, 2022 and a 35-yard run at the New York Jets on Oct. 30, 2022.

STEVENSON HAS THIRD CAREER 100-YARD GAME

• Stevenson had a career-high 161 yards rushing for his third career 100-yard rushing game vs. Detroit on Oct. 9, 2022. His previous high was 107 rushing yards vs. Jacksonville on Jan. 2, 2022. The 161 yards rushing was the most by a Patriots running back since Jonas Gray rushed for 201 yards at Indianapolis (11/16/14). Today's effort is the 13th time in franchise history that a Patriots player has rushed for 160 yards or more.

STEVENSON RECORDS THIRD CAREER GAME WITH A 6.0-YARD AVERAGE PER CARRY

 Stevenson finished with 25 rushing attempts for 161 yards for a 6.4yard average vs. Detroit on Oct. 9, 2022. It is the third time in his career and second time in 2022 he has finished with a 6.0-yard average. He had a 6.1-yard average vs. Baltimore (9/25/22). As a rookie in 2021, he had 10 carries for 62 yards for 6.2-yard average at Carolina on Nov. 7, 2021.

MOST TOUCHES

 Stevenson had 27 overall offensive touches with 25 rushing attempts and two receptions vs. Detroit (on Oct. 9, 2022. It is the most offensive touches since RB Dion Lewis had 32 offensive touches with 26 rushing attempts and 6 receptions on Dec. 31, 2017 vs. the New York Jets.



STRANGE FACEMASK

2022 first-round draft pick OL Cole Strange started wearing the vertical bar facemask his senior season at Chattanooga. The idea started when the veteran offensive line group, who had been together for four years, wanted to do something different to finish out their final season playing alongside each other. So they decided to all wear the same facemask and landed on the vertical bar. Strange brought the bar with him to the NFL and is one of only three NFL regulars to sport the vertical bar in their facemask.





2022 SECOND-ROUND PICK TYQUAN THORNTON SCORES FIRST NFL TOUCHDOWN

 2022 second-round draft pick WR Tyquan Thornton scored his first NFL touchdown on a 2-yard pass from QB Bailey Zappe in the third quarter at Cleveland on Oct. 16, 2022.

THORNTON SCORES SECOND TOUCHDOWN OF THE DAY ON A 19-YARD RUN

Thornton scored his second touchdown of the day on a 19-yard touchdown run in the fourth quarter at Cleveland on Oct. 16. He is the sixth Patriots wide receiver to score on a touchdown run and first since Cordarrelle Patterson in 2018. Thornton is the first Patriots wide receiver with a rushing touchdown and a receiving touchdown in the same game since David Patten at Indianapolis on Oct. 21, 2001.

RUSHING TOUCHDOWNS BY A PATRIOTS RECEIVER (REGULAR SEASON)

Tyquan Thornton

19-yard run at Cleveland on Oct. 16, 2022 Cordarrelle Patterson

5-yard touchdown run vs. Green Bay on Nov. 4, 2018 David Patten

 $\ensuremath{\ensuremath{29}}$ -yard touchdown run at Indianapolis on Oct. 21, 2001 Irving Fryar

8-yard touchdown run at Seattle on Nov. 17, 1985 Darryl Stingley

34-yard touchdown run vs. Kansas City on Sept. 18, 1977 Darryl Stingley

23-yard touchdown run vs. Baltimore on Oct. 6, 1974 (postseason)

Deion Branch

23-yard touchdown run in AFC Championship at Pittsburgh Jan. 23, 2005





FROM HOUSTON BAPTIST, TO WESTERN KENTUCKY, TO NEW ENGLAND

 2022 fourth-round draft pick QB Bailey Zappe played his first four college seasons at Houston Baptist before playing at Western Kentucky in 2021. While at Western Kentucky, Zappe set new all-time single season FBS records with 5,987 yards and 62 touchdown passes. He moved past Texas Tech's B.J. Symons (5,833 in 2013) and Joe Burrow (60 touchdown passes in 2019).

BAILEY ZAPPE THROWS FOR OVER 300 YARDS

Zappe made his second straight start of the season at Cleveland on Oct. 16, 2022 and finished 24-of-34 for 309 yards with two touchdown passes en route to a 38-15 victory. He became the first Patriots rookie quarterback to win in his first home and first road games after starting in the 29-0 victory at home against Detroit on Oct. 9. Zappe had a passer rating of 118.4 against the Browns. He is the first rookie quarterback to win and record a 100-plus passer rating in his first two starts since Sonny Jurgensen in 1957. Zappe had a passer rating of 100 in his first start against the Lions.





NEWLY ENSHRINED PRO FOOTBALL HALL OF FAMER RICHARD SEYMOUR SEES GREATNESS AHEAD FOR CHRISTIAN BARMORE

- For a defensive lineman, if Patriots and Pro Football Hall of Famer Richard Seymour's is in your corner, there are few better compliments or endorsements.
- "I think he has a ton of ability, natural ability, and he plays hard," Seymour told the Herald recently. "I think he's going to be a problem for (opposing teams) for a long time to come. Hopefully he stays healthy and continues on the path he's on. I think he has a really bright future."

SECOND-MOST QUARTERBACK PRESSURES

 Barmore posted the second-most quarterback pressures for a first-year defensive tackle since 2006, according to Pro Football Focus. His 48 pressures were two more than Aaron Donald had during his rookie season.



2021 ACCOMPLISHMENTS

 LB Ja'Whaun Bentley set single-season career-highs with 91 tackles and 1½ sacks in 2020. He surpassed that total with 108 total tackles in 2021.



Ja'Whaun and his family were homeless starting his freshman year of high school, living with one set of grandparents, then the other, then an aunt. Ja'Whaun and his brother slept on couches and floors at times over the course of several years. Once Ja'Whaun entered the NFL, he was <u>able to secure permanent housing for his family</u>.



S KYLE DUGGER SCORES ON A 59-YARD FUMBLE RETURN

S Kyle Dugger recovered a fumble vs. Detroit (10/9/22) that was forced on a 13-yard sack by LB Matthew Judon and returned the ball 59 yards for a touchdown in the second quarter. It is the fourth-longest fumble return in team history. It is Dugger's first career touchdown.

LONGEST FUMBLE RETURNS IN TEAM HISTORY

Player	Game	Fumble Return
Shea McClellin	at Miami (Jan. 1, 2017)	69-yard return
Richard Seymour	at Buffalo (Oct. 3, 2004)	68-yard TD return
Rob Ninkovich	at San Diego (Oct. 24, 2010)	63-yard return
Kyle Dugger	vs. Detroit (Oct. 9, 2022)	59-yard TD return





A PICK SIX AND A FORCED FUMBLE IN NFL STARTING DEBUT

Patriots 2022 fourth-round pick Jack Jones was in the starting lineup at cornerback at Green Bay on Oct. 2, 2021 in place of the injured Jalen Mills. It was Jones's first NFL start. He forced and recovered a fumble on WR Romeo Doubs in the first quarter to give the Patriots a first down at the 50-yard line. Later in the second quarter he intercepted a QB Aaron Rodgers pass and returned it 40 yards for a touchdown. It was only the second time that Rodgers has had an interception returned for a touchdown at Lambeau Field (3,511 pass attempts). Jones is the first rookie in NFL history with a forced fumble, a fumble recover and an interception returned for a touchdown in a single game.

JACK JONES HAS SECOND STRAIGHT GAME WITH A PICK

Jones intercepted a QB Jared Goff vs. Detroit (10/9/22) pass at the New England 3-yard line in the first quarter for his second straight game with a pick. At Green Bay he intercepted QB Aaron Rodgers and returned it 40 yards for a touchdown. Jones is the first New England rookie with a pick in back-to-back games since 2013 when Logan Ryan and Duron Harmon each had games with back-to-back interceptions.



JONATHAN JONES SCORES FIRST NFL TOUCHDOWN

 CB Jonathan Jones picked off a pass from Indianapolis (11/6/22) QB Sam Ehlinger in the fourth quarter and returned it 17 yards for his first career touchdown.

JONATHAN JONES BLOCK PARTY

 Jones returned an interception for a touchdown and blocked a punt vs. Indianapolis on Nov. 6, 2022. He is the fifth player to have a pick-6 and a blocked kick in the same game since 2000 and first to have a blocked punt and a pick-6 in the same game since Patrick Chung in 2010 with the Patriots at Miami on Oct. 4, 2010.

PLAYERS WITH A PICK-6 AND A BLOCKED KICK IN THE SAME GAME (SINCE 2000)

Player	Team	Opponent
Jonathan Jones	Patriots	vs Indianapolis (Nov. 6, 2022) – Blocked Punt
Minkah Fitzpatrick	Steelers	at Cincinnati (Sept. 11, 2022) – Blocked Extra Point
Patrick Chung	Patriots	at Miami (Oct. 4, 2010) – Blocked punt and Field Goal
Julius Peppers	Panthers	at Tampa Bay (Nov. 28, 2004) – Blocked Field Goal
Chad Williams	Baltimore	at Cincinnati (Dec. 1, 2002) – Blocked Punt



2022 ACCOMPLISHMENTS

- LB Matthew Judon led the team with a career-high 12 1/2 sacks in 2021 and reached a career-high and NFL-leading 13 sacks in 2022 to become the fourth Patriots player with back-to-back 10-plus sack totals, joining Garin Veris (10 in 1985 and 11 in 1986), Andre Tippett (18 1/2 in 1984 and 16 1/2 in 1985) and Tony McGee (12 in 1977, 11 1/2 in 1978 and 10 1/2 in 1979). Judon also joined Tippett (3), McGee (3), Veris (2) and Jones (2) as the only Patriots to register more than one double-digit sack total. He is first in the NFL with 11 1/2 sacks so far in 2022.
- Judon registered a sack in each of the first five games of the 2022 season. He is the first New England player to start a season with at least one sack in each of the first five games to start a season. Patriots and Pro Football Hall of Famer Andre Tippett began the 1986 season with one sack in each of the first four games.
- Pro Football Hall of Famer Andre Tippett is the only Patriots player to record more sacks in season than Judon's 13 so far in 2022 with Tippett recording 18 1/2 in 1984 and 16 1/2 in 1985.

WEEK 5 AFC DEFENSIVE PLAYER OF THE WEEK

Judon was named AFC Defensive Player of the Week by the National Football League for his performance in the Patriots 29-0 shutout victory over the Detroit Lions on Oct. 9, 2022. Detroit entered the game with the top ranked offense and was averaging 35 points per game. It is the second Player of the Week Award for Judon in his career. He earned AFC Defensive Player of the Week honors following a Week 11 performance in 2017



while with Baltimore. Judon had a 9-yard sack of QB Jared Goff in the second quarter and then forced a fumble on a 13-yard sack later in the second quarter that was returned for a 59-yard touchdown.

JUDON HAS 11TH MULTI-SACK GAME; FIVE WITH PATS

Judon tied a career-high with 3 sacks vs. Indianapolis (11/6/22), registering his third game in 2022 with at least two sacks.

JUDON'S TWO-SACK GAMES			
Sacks	Opponent	Date	
3	Indianapolis	11/06/2022	
3	Oakland	11/25/2018	
2 ½	Chicago	10/24/2022	
2 1/2	New Orleans	9/26/2021	
2	Detroit	10/9/2022	
2	at Houston	10/10/2021	
2	at Washington	10/04/2020	
2	Houston	11/17/2019	
2	at Green Bay	11/19/2017	
2	Chicago	10/15/2017	
2	at N.Y. Jets	10/23/2016	

JUDON IS ONE OF 12 ACTIVE LBS WITH 50 CAREER SACKS

Judon is one of 12 active linebacker with 50 career sacks.

MOST SACKS AMONG ACTIVE LINEBACKERS

<u>Player</u>	<u>Team</u>
Von Miller	123.5
Justin Houston	111.0
Jason Pierre-Paul	93.5
Khalil Mack	83.5
T.J. Watt	73.5
Danielle Hunter	67.5
Matthew Judon	60.0
Melvin Ingram II	55.0
Preston Smith	55.0
Shaquil Barrett	54.5
Za'Darius Smith	54.0
Bruce Irvin	53.0

JUDON HITS THE QB

Judon is one of six NFL players with at least 100 quarterback hits since 2018

MOST QUARTERBACK HITS SINCE 2018

Player	Team	QB Hits
T.J. Watt	Pittsburgh	140
Aaron Donald	LA Rams	129
Matthew Judon	Patriots	122
Myles Garrett	Cleveland	113
Chris Jones	Kansas City	110
Za'Darius Smith	BAL/GB/MIN	

REPRESENTING FAMILY

Judon wore jersey #99 during his five seasons with the Baltimore Ravens, but chose jersey #9 upon joining New England in 2021. Said Judon, "I'm one of 10 children, so I got nine siblings. Every time I go out there, I represent them. I like nine. That's one of the reasons I rock it. Ninety-nine was taken, so I chose to use the new rule and getting on it."

TEAM RECORD FOR MOST SACKS IN FIRST FIVE GAMES

 Judon set a team record with 6 ½ sacks through the first five games in 2021. He had 6 sacks int he first five games of the 2022 season. The previous record was 5 ½ sacks by Chandler Jones in 2015 and Andre Tippett in 1984.

JUDON SETS CAREER-HIGH WITH 13 SACKS IN 2022

 Judon reached double-digit sacks for the first time in his two New England seasons.

PATRIOTS 10-PLUS SACK SEASONS

	IC FLOS SACK	JLASONS
Sacks	Player	Year
12.0	Tony McGee	1977
10.0	Bobby Hamilton	1977
11.5	Tony McGee	1978
10.5	Tony McGee	1979
18.5	Andre Tippett	1984
16.5	Andre Tippett	1985
10.0	Garin Veris	1985
11.0	Garin Veris	1986
12.5	Andre Tippett	1987
11.0	Willie McGinest	1995
12.5	Mike Vrabel	2007
10.0	Tully Banta-Cain	2009
10.0	Mark Anderson	2011
10.0	Andre Carter	2011
11.5	Chandler Jones	2013
12.5	Chandler Jones	2015
12.5	Matthew Judon	2021
13.0	Matthew Judon	2022



WHAT TO LOOK FOR IN 2022

- Devin McCourty enters the 2022 season tied with Ty Law for the second-most Pro Bowl invitations as a Patriots defensive back with four. Only CB Mike Haynes (6) had more Pro Bowl nods as a Patriots defensive back.
- McCourty (33) became the third Patriots player to reach 30 interceptions with his pick at Atlanta on Nov. 18, 2021. He is third on the alltime interception list, behind Ty Law (36) and Raymond Clayborn (36).
- McCourty has played in 198 career regular season games, tied for the 6th-most games in New England history. If he plays in all 17 games in 2022 he will have played in the 5th-most games in New England history with 205.
- McCourty has 551 interception return yards in his regular season career and became the third Patriot with 500 return yards at the NY Jets (9/19 behind Ty Law (583) and Raymond Clayborn (555).
- McCourty tied Brett Favre and Gene Upshaw for the fourth-most postseason starts in NFL history with 24 after starting in the 2022 Wild Card game at Buffalo.

MOST POSTSEASON STARTS IN NFL HISTORY

Player	Team/s	Starts
Tom Brady		
Jerry Rice	SF/OAK/SEA	29
Peyton Manning	IND/DEN	27
Devin McCourty	New England	
Brett Favre	GB/MIN	24
Gene Upshaw	Oakland	24
Joe Montana	SF/KC	23
Larry Cole	Dallas	23

McCourty has 198 starts, third in team history to the 283 by Tom Brady and 212 by Bruce Armstrong. With three more starts, he will become the third Patriots player to start in 200 career games. Entering 2022, only 89 players in NFL history have 200 starts and only 23 have done so all with one team.

INCHING CLOSER

- McCourty is fourth all-time in New England history with 39 total takeaways. He needs one more total takeaways to join Raymond Clayborn (44), Fred Marion (42) and Ty Law (40) as the only players in team history with 40 total takeaways.
- McCourty tied for fourth in the NFL with five interceptions in 2019, his third career season with at least five interceptions. That mark tied Marcus Peters and Earl Thomas for most seasons with at least five interception seasons since 2010. Additionally, McCourty's 33 regular season interceptions since he entered the league in 2010 are the second-most in the NFL over that span.

NFL INTERCEPTION LEADERS SINCE 2010

Player	Team(s)	Interceptions
Richard Sherman	SEA/SF/TB	
Devin McCourty	New England	
Harrison Smith	Minnesota	
Marcus Peters	KC/LAR/BAL	
Patrick Peterson	Arizona/Minnesota	
Reggie Nelson	CIN/OAK	
Earl Thomas III	SEA/BAL	
Joe Haden	CLE/PIT	

MOST TAKEAWAYS IN PATRIOTS HISTORY

No.	Player	Total Takeaways
44	Raymond Clayborn	(36 INT, 8 FR)
42	Fred Marion	(29 INT, 13 FR)
40	Ty Law	(36 INT, 4 FR)
39	Devin McCourty	(33 INT, 6 FR)
36	Roland James	(29 INT, 7 FR)
35	Mike Havnes	

THE MOST IMPORTANT ABILITY IS AVAILABILITY

McCourty has played in the most defensive snaps since he entered the NFL in 2010 with 12,106 defensive snaps. Malcolm Jenkins (New Orleans and Philadelphia) is second with 11,407 defensive snaps.

McCOUR-TD

McCourty has four career touchdowns following a return of a blocked field goal for a touchdown at L.A. Chargers (12/6/20) and his 43-yard interception return for a touchdown at Seattle (9/20/20). McCourty also had an 84-yard interception return for a touchdown at Buffalo in 2018 and a 104-yard kickoff return vs. N.Y. Jets in 2012.

IN GOOD COMPANY

McCourty earned Associated Press All-Pro Second Team honors at safety in 2013 and 2016. He also earned Second Team All-Pro Honors as a rookie in 2010 when he played cornerback. McCourty joined Pro Football Hall of Famers Rod Woodson and Ronnie Lott as the only NFL players to earn All-Pro honors at both safety and cornerback.

MOST INTERCEPTIONS AMONG ALL ACTIVE PLAYERS

 McCourty recorded his 32nd and 33rd career interceptions in the third and fourth quarters at the NY Jets (10/30/22) to tie for the most interceptions among all active players. McCourty is one of four active players with 30 interceptions. The Patriots are 26-4 when McCourty has a pick in a regular season game.

ACTIVE PLAYERS WITH THE MOST INTERCEPTIONS

Player	Interceptions
Devin McCourty	33
Harrison Smith	33
Marcus Peters	32
Patrick Peterson	32

PATRIOTS ALL-TIME INTERCEPTION LIST

Player	Interceptions
Ty Law	36
Raymond Clayborn	36
Devin McCourty	33
Ron Hall	29
Fred Marion	29
Roland James	29
Mike Haynes	28





THE RISE OF THE GREEN GOBLIN

- DB Jalen Mills has embraced his nickname "The Green Goblin." The origins of the nickname started out as a joke during his rookie season with Philadelphia when he dyed his hair green. Mills is not sure whether it was a coach or the media, but the spiderman villain nickname stuck.
- Said Mills, "It just kind of came from my rookie year and then just throughout my years playing for the Eagles, my style of play. That's what I get it from. It's kind of something that I stuck with."

A NUMBER CHANGE WITH A STORY

Late in the Eagles' eventual Super Bowl-winning season, Jalen's Uncle Uhkoto lost his battle with cancer. The once-close relatives had long since drifted apart and fallen out of touch. As a result, only in the wake of Uhkoto's death did Jalen learned that his uncle – a man who otherwise shunned sports – could quote his nephew's NFL statistics chapter and verse: every pass breakup, every interception, every tackle, every game, Uhkoto was keeping track of Jalen. The discovery left him with a heavy heart.

"It kind of broke me down," Jalen revealed, "because we had grown apart. We were close at one point in time. It took that moment for me to realize, this is a man I looked up to as a younger kid, and now he was looking up to me, keeping up with sports that he didn't even care about. So, I wanted to honor him in my own quiet way."

In 2021, Mills would get that opportunity. After signing his free-agent contract with New England, Jalen learned that the NFL would relax its jersey number restrictions, allowing certain positions beyond kicker, punter, and quarterback to wear single-digits on their uniforms.

Mills, who wore 31 and 21 at times as an Eagle, chose No. 2 here in New England. You see, almost no one ever called Uhkoto – pronounced uh-COO-too – by his full name. They preferred his shortened nickname: Two.



VERSATILITY

- "I'm one of the guys that when you ask me what position I play, I say 'defense.' I want to be able to line up everywhere, and most importantly, I want to be able to produce everywhere."
- Began his career in 2014 in San Diego focusing on special teams and was selected to his first Pro Bowl in 2018 as a special teamer. His 2018 Pro Bowl berth was the only one that Matthew Slater did not get voted to since 2011.
- Started all 16 games at safety in 2020 for the Patriots and led the team in tackles with a career-high 107.

ADRIAN PHILLIPS HAS FIRST CAREER PICK SIX

 Phillips picked off a fourth quarter pass from QB Justin Herbert and returned it 26 yards for a touchdown at the L.A. Chargers on Oct. 31, 2021. It was Phillips' first career touchdown. It is the Patriots first interception returned for a touchdown since DB Devin McCourty returned a pick 43 yards for a touchdown at Seattle on Sept. 20, 2020. He was named AFC Defensive Player of the Week for his performance.

PHILLIPS HAS FIRST CAREER TWO-INTERCEPTION GAME

 Phillips finished with two interceptions against the Chargers. He also picked off Herbert in the second quarter. He earned AFC Defensive Player of the Week honors for his effort.



ASK AND JAHLANI RECEIVED

LB Jahlani Tavai starred in high school as a nose guard. He was undersized and did not attract attention of many colleges. But after finding out one of the English teachers at his high school was the son of then-Hawaii coach Norm Chow, he reached out to the teacher, Cameron Chow, and asked if Cameron could tell his dad scout Jahlani. Cameron followed up and passed along Jahlani's tape to his dad and the very next day Jahlani had a scholarship offer. According to Jahlani, his football career would have been over after high school if it wasn't for this connection.



LB JOSH UCHE HAS CAREER-HIGH THREE SACKS

 LB Josh Uche registered a career-high three sacks after dropping Indianapolis (11/6)/22) QB Sam Ehlinger for a 2-yard loss and an 8-yard loss in the second quarter and a 1-yard sack in the third quarter. It is his second career game with at least two sacks. He had his first two-sack game after registering two fourth quarter sacks at the New York Jets on Sept. 19, 2021.



FIRST TIME TEAM CAPTAIN

 Deatrich Wise Jr. was named a team captain for the first time in his career in 2022.

DEATRICH WISE JR. RECORDS THREE SACKS VS. BALTIMORE

- Wise had his first career three-sack game after a 3-yard sack in the first quarter and an 8-yard sack and a 1-yard sack in the second quarter vs. Baltimore on Sept. 25, 2022. His previous best was 1½ sacks, which he accomplished three times – vs. Buffalo (12/24/17), vs. Houston (9/9/18) and vs. Cleveland (11/14/21).
- Wise is the fourth Patriots player to register three sacks in a half. DL Henry Thomas had three sacks in the first half at St. Louis on Dec. 13, 1998. LB Tully Banta-Cain had three sacks in the second half at Buffalo on Dec. 20, 2009 and DL Jarvis Green had three sacks in the second half at Cincinnati on Oct. 1, 2006.

2022 RON BURTON COMMUNITY SERVICE AWARD WINNER

Wise was honored with the 2022 Ron Burton Community Service Award at the Patriots Premiere this past September for his dedication to serving his community. After receiving the award, Wise said, "You don't go out in the community for the gratification. You just do it because it's in your heart to do. It's an honor to win an award of this prestige and to be in the same group as everybody who's won that before and have my name with the Burton family.".



PATRIOTS SPECIAL TEAMS NOTES



2022 ACCOMPLISHMENTS

- K Nick Folk kicked moved past Tony Franklin (93) into fifth place on New England's all-time list and vs. Indianapolis (11/6/22) and now has 100 field goals. John Smith is fourth with 128 career field goals.
- Folk extended his NFL record to 64 consecutive regular season field goals made under 50 yards at Cleveland on Oct. 16, 2022 before the streak ended on a missed 45-yard field goal in the fourth quarter. He moved past K Ryan Succop of Tennessee (56 straight - 2014-17). Folk has kicked 56 straight field goals under 40 yards. His last miss was a 31-yarder on Oct. 5, 2017 vs. New England when he played for Tampa Bay. The NFL record is 70 by Justin Tucker (2016-2020).

WHAT TO LOOK FOR IN 2022

- Folk is in eighth place on the New England all-time scoring list with 407 total points and needs one total points to move past Stanley Morgan (408) into seventh place. Tony Franklin is in 6th place (442 points).
- Folk finished tied for first in the NFL in 2021 with Daniel Carlson of the Raiders with 150 points, and tied for second in the NFL with Chris Boswell of Pittsburgh with 36 field goals, behind the 40 by Carlson.
- Folk is one of 12 NFL players to have at least four seasons with 30 field goals.

MOST SEASONS WITH 30 FIELD GOALS

Seasons	
7	
5	
5	
5	
5	
4	
4	
4	
4	
4	
4	
4	
	7 5 5 5 4 4 4 4 4

HIGH FIVE FOR FOLK

 Folk connected on all five field goals (31, 42, 49, 45 and 52) at the New York Jets on Oct. 30, 2022 to tie a career high. He also connected on five goals vs. Detroit on Oct. 9, 2022. It is the fifth time in his career and third as a member of the Patriots that he has had a five-field goal game. He was named AFC Special Teams Player of the Week for his performance.

NICK FOLK'S FIVE FIELD GOAL GAMES

- 5 at New York Jets (10/30/22) 5 vs. Detroit (10/9/22) 5 vs. Tennessee (11/28/21) 5 at Minnesota (12/7/14) (with the NY Jets)
- 5 vs. Minnesota (10/11/10) (with the NY Jets)

LOCAL LINEAGE

 Folk's mother is a direct descendant of William Bradford, a founder, settler and longtime governor of the Plymouth Colony settlement. Bradford was also a passenger on the *Mayflower*'s original voyage to America.

FOLK HERO

Folk kicked his second game-winning field goal as time expired in 2020, connecting on a 50-yard field goal against Arizona (11/29/20) to give the Patriots a 20-17 win. He had a 51-yard game-winning field goal as time expired at the New York Jets on Nov. 9, 2020 to give the Patriots a 30-27 victory. He is the first NFL kicker with two game-winning field goals as time expired in a single season. Overall, he has three game-winning field goal as time expired as time expired. He also kicked a 53-yard game-winning field goal as time expired at Buffalo on Oct. 8, 2007, when he was a rookie with the Dallas Cowboys.

LONGEST GAME-WINNING KICKS

Folk owns the record for the two longest field goals as time expired in franchise history with a 50-yard game-winning field goal vs. Arizona (11/29/20) and a 51-yarder he hit at N.Y. Jets (11/9/20). The previous longest game-winning kick as time expired was 48 yards by Adam Vinatieri in Super Bowl XXXVI vs. the St. Louis Rams.

FOLK SETS TEAM RECORD FOR CONSECUTIVE FIELD GOALS

Folk set the team record with 33 consecutive field goals after connecting on field goals of 46, 49, 32 and 26 yards at the New York (9/19/21) and extended that mark to 36 straight field goals with a 27-yarder vs. Tampa Bay before missing a 56-yarder in the fourth quarter. He passed Stephen Gostkowski, who connected on 31 straight field goals. After missing his first two field goals of the 2020 season, he kicked 36 straight field goals. Folk's previous longest streak was 23 straight field goals in 2013 when he played for the New York Jets. The NFL record is 44 straight field goals by Adam Vinatieri.

MOST CONSECUTIVE FIELD GOALS/PATRIOTS HISTORY

36	Nick Folk
~	

31	Stephen Gostkowski

25	Adam	Vinatieri

- 23 Adam Vinatieri
- 21 Stephen Gostkowski

MOST CONSECUTIVE FIELD GOALS/NFL HISTORY

Field Goals	Player	Team	Year
44	Adam Vinatieri	Indianapolis	2015-16
42	Mike Vaderjagt	Indianapolis	2002-04
40	Gary Anderson	SF/MIN	1997-98
37	Graham Gano	New York Giants	2020-2021
37	Jason Myers	Seattle	2019-2021
36	Nick Folk	Patriots	2020-2021
36	Matt Stover	Baltimore	2005-2006
35	Justin Tucker	Baltimore	2015-16
35	Adam Vinatieri	Indianapolis	2013-14
33	Robbie Gould	San Francisco	2017-18
33	Justin Tucker	Baltimore	2013

TWO GAMES WITH TWO 50-YARD FIELD GOALS

- Folk had his second NFL game with two 50-yard field goals at Houston (10/10/21). He had two 51-yard field goals on Nov. 18, 2012 at St. Louis as a member of the New York Jets.
- Folk is the second Patriots player to have two 50-yard field goals in one game after he drilled two 52-yard field goals at Houston on Oct. 10, 2021.
 K Stephen Gostkowski accomplished the feat three times, with the most recent happening against Oakland on Nov. 19, 2017 in Mexico City.

FOLK IS 25TH IN FIELD GOALS

Folk is 25th in NFL history with 345 career field goals is fifth among active kickers.



MOST FIELD GOALS AMONG ACTIVE PLAYERS

436	Robbie Gould
383	Mason Crosby
361	Matt Prater
350	Justin Tucker
345	Nick Folk
312	Ryan Succop
304	Graham Gano

FOLK MAKES 5TH 50-YARD FIELD GOAL OF THE 2021 SEASON

 Folk connected on a 52-yard field goal vs. Tennessee on Nov. 28, 2021 in the fourth quarter. It was his fifth 50-yard field goal of the 2021 season to tie the team record for most 50-yard field goals in one season. Stephen Gostkowski had five 50-yard field goals in 2013.

HISTORICALLY ACCURATE

 Folk posted the third-best field goal percentage in New England history in 2020. He was 36-of-39 (92.3) in 2021.

HIGHEST FIELD GOAL PERCENTAGE IN SEASON/PATRIOTS

Player Stephen Gostkowski Adam Vinatieri Nick Folk Stephen Gostkowski Field Goal Percentage 94.6 (35-of-37) in 2014 93.9 (31-of-33) in 2004 92.9 (26-of-28) in 2020 92.7 (38-of-41) in 2013

FOLK HITS 30 FIELD GOAL MARK

Folk had a career high with 36 field goals in 2021, tied for the third-most in
a single season in team history. Folk reached 30 field goals in season for
the fourth time in his career (30 in 2010, 33 in 2013), (32 in 2014 and 36 n
2021). The Patriots have now had a player reach 30 field goals in a season
nine times.

PATRIOTS RECORD FOR MOST FIELD GOALS IN A SEASON

Player	Field Goals
Stephen Gostkowski	38 in 2013
Stephen Gostkowski	37 in 2017
Nick Folk	36 in 2021
Stephen Gostkowski	36 in 2008
Stephen Gostkowski	35 in 2014
Stephen Gostkowski	33 in 2015
Tony Franklin	32 in 1986
Adam Vinatieri	31 in 1998
Adam Vinatieri	31 in 2004



DB MARCUS JONES RETURNS PUNT 84 YARDS FOR A GAME-WINNING TOUCHDOWN

2022 third-round draft pick DB Marcus Jones, the 2021 Paul Hornung Award winner as the nation's most versatile player, returned a fourth quarter punt 84 yards for a touchdown vs. the New York Jets on Nov. 20, 2022 with five seconds to play. It is tied with Julian Edelman (84yard touchdown return vs. Denver on Nov. 2, 2014) for the fifth-longest punt return in team history. Jones is the first player with a punt return for a touchdown in 2022. Jones's punt return for a touchdown is the first for the Patriots since Gunner Olszewski's 70-yard return at the LA Chargers on Dec. 6, 2020.

LAST MINUTE GAME WINNER

- Jones is the sixth player to record a game-winning punt-return touchdown in the final two minutes of regulation or in overtime since 1970, joining Patrick Peterson (November 6, 2011), DeSean Jackson (December 19, 2010), Brian Westbrook (October 19, 2003), Tamarick Vanover (October 9, 1995) and Walter Stanley (November 27, 1986).
- Jones' punt-return touchdown with five seconds remaining vs the New York Jets (11/20) marked the second-latest game-winning punt-return touchdown in regulation since 1970, trailing only DeSean Jackson (no time remaining on December 19, 2010) who returned a punt 65-yards for a touchdown in Philadelphia's win at the New York Giants.

JONES' 84-YARD PUNT RETURN IS SECOND LONGEST GO-AHEAD TD IN 4TH QUARTER IN TEAM HISTORY

 Jones's 84-yard punt return for a touchdown is the second longest goahead 4th quarter touchdown in team history. The only longer return was the 91-yard missed field goal return for a touchdown by Ron Burton at Denver on Nov. 11, 1962.

WEEK 11 AFC SPECIAL TEAMS PLAYER OF THE WEEK

 Jones was named AFC Special Teams Player of the Week by the National Football League for his performance in the Patriots 10-3 victory over the New York Jets in Week 11.



PATRIOTS SPECIAL TEAMS NOTES



ROOKIE BRENDEN SCHOOLER RECOVERS SECOND FUMBLE

 Rookie Brenden Schooler recovered his second fumble on the punt return team when he a recovered a muffed punt return by WR Chester Rogers in the fourth quarter at Cleveland (10/16). Schooler also recovered a muffed punt at Pittsburgh (9/18). Schooler has a team-leading 11 special teams tackles.



2022 ACCOMPLISHMENTS

 Matthew Slater (217) played in his 213th regular season game vs. Chicago (10/24/22) to move past Bruce Armstong for second place on the New England all-time list, behind the 285 games by Tom Brady. If he plays in all 17 games in 2022 he will reach 223 games played in a Patriots uniform.

WHAT TO LOOK FOR IN 2022

- Slater earned his 10th Pro Bowl invitation in 2021, extending his NFL record for most Pro Bowl selections as a special teamer. Slater has the second-most Pro Bowl selections as a Patriot with 10. Tom Brady holds the franchise record with 14. He is one of three active players to be selected to 10 Pro Bowls, joining Tom Brady (15) and Aaron Rodgers (10).
- Slater is in his 15th season with the Patriots in 2022, tied with Troy Brown and Julius Adams, behind only the 20 by Tom Brady and the 16 by Steve Grogan.
- Slater has played in 107 games at Gillette Stadium, the second-most games played at Gillette as a member of the Patriots, behind Tom Brady (134).
- Slater enters the 2022 season having played in 25 postseason games, tied for the eighth-most postseason games played in NFL history.

REGARDED HIGHLY BY HEAD COACH BILL BELICHICK

• ESPN Patriots beat writer Mike Reiss reported Bill Belichick complimenting Slater on being one of the best in special teams. "[He] will go up there, in the kicking game, with [Tom] Brady on offense and [Lawrence] Taylor on defense. So I feel very, very fortunate to have the opportunity to coach all the players, but I'd say those three in particular."

SLATER REACHES 200 GAMES

 Slater played in his 200th career regular season game against the Atlanta Falcons (11/18/21). He is the fifth Patriots player to reach 200 regular season games.

MOST REGULAR SEASON GAMES PLAYED

285	Tom Brady
217	Matthew Slater
212	Bruce Armstrong
206	Julius Adams
204	Stephen Gostkowski

 Slater became the third Patriots player to play in 100 career regular season games at Gillette Stadium in the game vs. Tennessee on Nov. 28, 2021.

MOST REGULAR SEASON GILLETTE STADIUM GAMES PLAYED FOR THE PATRIOTS

134	Tom Brady
107	Matthew Slater
102	Stephen Gostkowski

LIKE FATHER LIKE SON

 Slater is one of 10 sons of Hall of Fame members to be drafted in NFL history.

HALL OF FAME FATHERS WITH SONS DRAFTED IN THE NFL

Jackie Slater (class of 2001) – son, Matthew Slater (NE) Bobby Bell (class of 1983) – son, Bobby Bell (NYJ) Tony Dorsett (class of 1994) – son, Anthony Dorsett (HOU) Bob Griese (class of 1990) – son, Brian Griese (DEN) Russ Grimm (class of 2010) – son, Cody Grimm (TB)

Howie Long (class of 2000) – sons Chris Long (STL) and Kyle Long (CHI) Bruce Matthews (class of 2007) – son, Jake Matthews (ATL) Don Shula (class of 1997) – son, Mike Shula (TB) Kellen Winslow (class of 1995) – son, Kellen Winslow (CLE)

ELECTED TEAM LEADER

- Slater has been named to 10 Pro Bowls for his special teams work, but perhaps more revealing of his value to New England is the fact that he was elected a captain by his teammates for the 12th straight season in 2022.
- He shared what it means to be a captain in a story published by *The Boston Globe*. "You have to be able to put others before yourself. Being a captain and leadership is about serving, and to me, that means a great deal of sacrifice putting aside personal agendas for the greater common goal. Leadership is equated with sacrifice. I think you have to be willing to do whatever it takes for the unit to succeed. I think you need to lead by example. A lot of times, it's about what you do, not what you say."

PRO BOWL RECORD

Slater has earned 10 Pro Bowl invitations (2011-17, 19-21) as a special teams player. Steve Tasker (1987, 90-95) has the second-most with seven Pro Bowl selections. Slater is also the only special teams player to earn seven consecutive Pro Bowls, which he did from 2011-17.



ALL-STAR COMBINATION

Slater was voted to the Pro Bowl for seven straight seasons from 2011-17 and three more from 2019-21. Those 10 selections are three more than the seven that his father earned with the L.A. Rams. The Slater family's 17 combined Pro Bowls are the second-most among father-son contingents to have been voted to at least one Pro Bowl each.

PATRIOTS SPECIAL TEAMS NOTES

MOST FATHER AND SON PRO BOWL SELECTIONS

Players	Pro Bowls
Archie (2), Peyton (14) and Eli Manning (4)	20
Jackie (7) and Matthew Slater (10)	17

SLATER'S EMERGENCE WAS SPECIAL

 Bill Belichick acknowledged Matthew Slater's role as a gunner on special teams: "Matt is one of the best in the league," Belichick said. "Any time the punt return team has to double somebody, that makes it one less guy they can use somewhere else in the return. He almost always draws two guys out there unless they're in an eight-man rush. Most of the time, there's two guys out there — fourth-and-short, where they're trying to protect the box — but he draws a lot of double teams, and deservedly so. He does an outstanding job of covering punts."

SLATER'S SCORE

 During a 2007 game against Arizona State, UCLA's Matthew Slater returned a kickoff 89 yards for the final touchdown of his collegiate career. In the Patriots 16-10 win over Buffalo on Sept. 29, 2019, DB J.C. Jackson blocked a punt, which Slater returned 11 yards for his first NFL touchdown, 12 seasons after his last touchdown.

SLATER IS THE PATRIOTS ALL-TIME SPECIAL TEAMS LEADER

 Slater is the team's all-time leader in special teams tackles with 163. Since 1994, Slater is third among all NFL players, behind only Larry Izzo (205) and Keith Burns (197).

MOST REGULAR SEASON SPECIAL TEAMS TACKLES

163	Matthew Slater
143	Larry Izzo
91	Nate Ebner

SLATER EXTENDS HIS SPECIAL TEAMS LEAD


 Slater added two special teams tackles in the 2021 postseason and now has 23 total postseason special teams tackles, the most postseason special teams tackles since the statistic was tracked beginning in 1994.

PATRIOTS ALL-TIME LEADING POSTSEASON SPECIAL TEAMS TACKLES

Player	Special Teams Tackles
Matthew Slater	23
Larry Izzo	
Eric Alexander	
Matt Chatham	
Je'Rod Cherry	12

MOST POSTSEASON SPECIAL TEAMS TACKLES IN NFL HISTORY (SINCE 1994)

Player	Special Teams Tackles
Matthew Slater	23
Larry Izzo	
Brendon Ayanbadejo	16
Mark Pike	



PATRIOTS PLAYER FOUNDATION WORK



From Sickle Cell to Education to Criminal Justice to Healthcare Equity, Devin's work is prolific. He has steered the New England Patriots' Players Social Justice Fund since it was established at the end of the 2018 season, and has served as a Players Coalition Task Force Member and Chair of its Education & Economic Advancement Committee since its founding in 2018. Devin serves as a member of the Board of Boston Medical Center and on the Advisory Board of Boston Uncornered, which redirects gang-involved individuals from violence and incarceration to education and careers. Devin is an advocate for a number of other issues that affect the community. His positive and meaningful impact on others has been immeasurable.



- The Josh Uche Foundation was created to empower and provide at-risk youth with educational advancement, resource programming, mentorship, and mental health empowerment.
- Josh plans to start an annual football camp that incorporates yoga and athletic mobility to show young athletes that there's more to physical fitness than just lifting weights and running fast.
- On top of the introduction of the football camps, Josh Uche is currently in the process of developing a mental health app for athletes.



 The Chauxdown Foundation empowers at-risk youth through fitness, literacy and educational programming. The foundation has helped serve and impact over 2,000 youth in the Miami, Florida and Plaquemine, Louisiana communities. Chauxdown has impacted the community in a variety of ways, from giving children toys to play with, to making sure they have the proper school supplies to receive proper education at school.



- Wise Up & Co. is a foundation started by Patriots defensive lineman Deatrich Wise Jr. and his brothers, Daniel and Solomon Wise. The brothers started the foundation to leverage their name off the field with the aim to have a positive impact on the community.
- Deatrich has been a community pillar by supporting organizations that share the same mission, to assist youth, fight hunger, and celebrate individuality. He has been involved with Big Brothers, Big Sisters and on a yearly basis, runs a Thanksgiving and Christmas drive to support those in the local Massachusetts community.
- To support the Wise Up & Co. Foundation or to find out more, scan the QR code.



- The Lawrence Guy Family Foundation is a 501c(3) organization that provides resources and opportunities for financially disadvantaged families. Lawrence and his wife, Andrea Guy, established the foundation in 2019 with the goal to inspire and help families to achieve their full potential.
- The Guy family hosted their 11th annual "Guy Family Thanksgiving Giveaway" event at Orchard Gardens Boys & Girls Club of Boston on Tuesday, November 16, 2021. The foundation partnered with Roche Bros. Supermarkets to provide 150 families in need with groceries for their Thanksgiving meals. Each family received a turkey, fresh vegetables, sides, and fixings.
- On Tuesday, November 23, 2021 Lawrence & Andrea Guy donated 400 turkeys and Thanksgiving dinners to the students and families of the Martin Luther King School in Dorchester, MA.



- The Nu Family Foundation Inc. empowers at-risk youth and families in need through resource driven programming, faith based mentorship, educational advancement, and overall wellness.
- The Foundation teamed up with Albertsons Market in an effort to adopt 40 families in need within the greater Boston community. Jonnu was on hand to engage with the families and their youth and was able to present each with a food security gift card, and a special gift for each child.

PATRIOTS PLAYER FOUNDATION WORK



- Founded by Carl Davis of the New England Patriots, Trenchwork Foundation, Inc. focuses on revitalizing Carl's hometown of Detroit, Michigan through construction of new and renovation of existing homes. The Trenchwork Foundation will help create opportunities for the children of our future.
- To support the Trenchwork Foundation or to find out more, scan the QR code.
- On top of the Trenchwork Foundation, Carl partnered up with his aunt, Pazzella Colston Bonner, to fight homelessness among military veterans through the creation of a non-profit organization - Homes for Heroic Forgotten Veterans.



The mission of the Jonathan Jones Next Step Foundation, Inc. is to educate youth on practical life application, to encourage professional development and to empower them through education and mentorship. Established in 2019, the idea was born from Jones' love and recognition for developing youth; whether it is by way of football camps, meal distributions or fundraisers, and to pour back into them. However, he was no stranger to volunteerism; growing up, he would volunteer in the community at a local soup kitchen and became a change agent at a young age. He knew that when he became a professional football player, he would then have the vehicle and platform to give back on a larger scale.



- The mission of TB77 Cares is To change lives of under privileged youth by providing effective means and tools that will advance their opportunities and inspire hope.
- During the offseason, Trent visited the Old Colony YMCA for their final Digital Design Class put on in partnership with Ticker and Create. TB77 Cares sponsored the event where students learned how to use the game development platform, The Unreal Engine, to design their own 2D and 3D games.
- Over 450 kids in the Auburn City Schools District face food insecurity in the summer months. Trent was asked by his former professor at Florida if he wanted to be part of the event run by the Auburn College of Human Sciences. Trent agreed to match dollar for dollar of all donations to the Summer Sustenance Project that helped kids get their proper nutrition. Kids were able to pick up a week's worth of food and snacks each week throughout the summer.



- The Children's Tumor Foundation has a special place in Patriots kicker Nick Folk's heart. His cousin, Blake, has neurofibromatosis (NF), a genetic disorder that causes tumors to grow on nerves throughout the body. The term NF represents three distinct disorders: NF1, NF2 and schwannomatosis. For Blake, his NF impacts him most where his optic nerves cross in his brain. He currently has 5 brain tumors.
- Though NF affects over 2.5 million people worldwide, it is still relatively unknown in the general public. The Children's Tumor Foundation's MAKE NF VISIBLE campaign brings awareness and inclusion to all NF patients. Those with visible signs of NF struggle to be seen as more than just their NF, while patients whose NF is invisible struggle to make others understand. MAKE NF VISIBLE is about seeing NF, and seeing the person living with it. Learn more at makenfvisible.org.



- The Slater Family Foundation was established in 2020 by Matthew Slater and his wife Dr. Shahrzad Slater. The Foundation aims at empowering individuals, churches, schools, and community groups in all aspects of health and well-being including: spiritual, relational, medical, educational, economical, environmental and to the Glory of God.
- In addition to the Foundation, Matthew and Shahrzad have over the years supported a range of non-profit organizations including; International Justice Mission, Compassion International, Ron Burton Training Village, World Vision, the ELISHA Project, Barnabas Fund, Voice of the Martyrs, and Open Doors.
- In addition to building a foundation of their own, the Slaters hope to continue to work alongside non-profits, bringing attention to multiple causes and organizations.

PATRIOTS PLAYOFF NOTES

ALL-TIME PLAYOFF RESULTS

The Patriots have compiled a 37-22 record in their 59 playoff games and their .627 playoff winning percentage is the best in NFL history among teams that have played at least 15 postseason games.

PATRIOTS PLAYOFF RECORD BY ROUND

Round	Record
First Round*	0-1
Wild Card Round	
Divisional Round	16-6
AFC Championship	11-4
AFL Championship	0-1
Super Bowl	
Total	37-22

*1982 Strike Season

ALL-TIME BEST NFL PLAYOFF RECORDS

(MINIMUM 15 POSTSEASON GAMES)			
Team	Wins	Losses	Win Pct.
New England	37	22	.627
San Francisco	34	22	.607
Baltimore	16	11	.593
Green Bay	36	25	.590
Pittsburgh	36	27	.571
Las Vegas	25	20	.556
Denver	23	19	.548

MOST POSTSEASON WINS ALL-TIME

Team	Wins
New England Patriots	37
Green Bay Packers	36
Pittsburgh Steelers	36
Dallas Cowboys	35
San Francisco 49ers	34
Los Angeles Rams	26

PATRIOTS IN THE PLAYOFFS

The Patriots have qualified for the playoffs 28 times in their 62-year history. Twenty-two of those playoff berths have come in the 28 seasons since Robert Kraft purchased the team in 1994, a dramatic contrast to the six total playoff berths the team earned in its first 34 years of existence. The Patriots have won 22 division crowns - 19 since Robert Kraft's purchase in 1994 and 17 in the last 21 seasons.

PATRIOTS PLAYOFF SEASONS (28)

Year	How Qualified	Seed	Rec.	Result
2021	Wild Card	6	0-1	Wild Card Round
2019	Division Champions	3	0-1	Wild Card Round
2018	Division Champions	2	3-0	Super Bowl Champions
2017	Division Champions	1	2-1	AFC Champions
2016	Division Champions	1	3-0	Super Bowl Champions
2015	Division Champions	2	1-1	AFC Championship Game
2014	Division Champions	1	3-0	Super Bowl Champions
2013	Division Champions	2	1-1	AFC Championship Game
2012	Division Champions	2	1-1	AFC Championship Game
2011	Division Champions	1	2-1	AFC Champions
2010	Division Champions	1	0-1	AFC Divisional Round
2009	Division Champions	3	0-1	Wild Card Round
2007	Division Champions	1	2-1	AFC Champions
2006	Division Champions	4	2-1	AFC Championship Game
2005	Division Champions	4	1-1	AFC Divisional Round
2004	Division Champions	2	3-0	Super Bowl Champions
2003	Division Champions	1	3-0	Super Bowl Champions
2001	Division Champions	2	3-0	Super Bowl Champions
1998	Wild Card	6	0-1	Wild Card Round
1997	Division Champions	3	1-1	AFC Divisional Round
1996	Division Champions	2	2-1	AFC Champions
1994	Wild Card	5	0-1	Wild Card Round
1986	Division Champions	3	0-1	AFC Divisional Round
1985	Wild Card	5	3-1	AFC Champions
1982*	16-Team Format	7	0-1	First Round
1978	Division Champions	2	0-1	AFC Divisional Round
1976	Wild Card	4	0-1	AFC Divisional Round
1963	Division Champions		1-1	AFL Championship Game

*-Strike Year | Bold indicates Kraft era

37-22 Record

PLAYOFF BERTHS UNDER KRAFT

New England has qualified for the playoffs 28 times in the team's 62-year history. The Patriots have earned 22 of those playoff berths in the 28 seasons since Rob-

ert Kraft purchased the team in 1994. New England has won 22 division crowns overall (21 AFC East crowns) and has qualified as a Wild Card team on five occasions (1976, '85, '94, '98 and 2021). The Patriots also qualified for the playoffs in 1982 as part of a 16-team tournament following a players' strike.



ANNUAL ACHIEVEMENT

The Patriots are also the only team to win more than half of their games in 19 straight seasons since the 1970 AFL-NFL merger, more than the 49ers (16 straight from 1983-98) and the Cowboys (16 straight from 1970-85).

The Patriots have now won nine or more games in 24 of the 28 seasons Robert Kraft has owned the team.

MOST CONSECUTIVE WINNING SEASONS (SINCE 1970 NFL MERGER)

Team	Years	Winning Seasons
New England	2001-19	
San Francisco	1983-98	16
Dallas	1970-85	16
Oakland	1970-80	11

MOST CONSECUTIVE WINNING SEASONS ALL-TIME

Team	Years	Winning Seasons
Dallas		
New England		
San Francisco	1983-98	
Oakland		
Chicago	1930-44	
Green Bay	1934-47	
Cleveland	1957-69	

CONTINUED ADVANCEMENT

TEAMS TO WIN AT LEAST ONE PLAYOFF GAME IN CONSECUTIVE SEASONS

	00110200		
Team	Years	Consec. Seasons	Wins
New England	2011-18	8	16
Dallas	1991-96	6	12
Seattle	2012-16	5	8
New England	2003-07	5	11
Baltimore	2008-12	5	9
Philadelphia	2000-04	5	7
Green Bay	1993-97	5	9
Oakland	1973-77	5	7

AFC EAST CHAMPIONS

The New England Patriots claimed the AFC East Division title for the 11th consecutive season and for the 19th time under Robert Kraft in 2019. New England joined the Atlanta Braves as the only franchises from the NFL, NBA, MLB or NHL to win at least 10 straight division titles. Atlanta won 14 consecutive division championships from 1991-2005.

DIVISION CHAMPIONSHIPS SINCE 1994

New England	19
Green Bay	
Pittsburgh	14
Indianapolis	10

PATRIOTS PLAYOFF NOTES

PLAYOFF TRENDS SINCE 1970

PATRIOTS PLAYOFF TRENDS (SINCE 1970 NFL MERGER)

All-Time (36-21)	Record
vs. AFC	30-16
vs. NFC	6-5
Home	23-5
Away	7-11
Neutral	6-5
Leading at Halftime	
Trailing at Halftime	6-15
Tied at Halftime	3-2
Leading After 3 Quarters	26-4
Tied After 3 Quarters	4-0
Trailing After 3 Quarters	6-17
Decided by 7 Points or Fewer	
Decided by 3 Points or Fewer	7-4
When Scoring First	
When Not Scoring First	
Positive Turnover Ratio	
Even Turnover Ratio	
Negative Turnover Ratio	
Winning or Even Penalty Ratio	
Losing Penalty Ratio	
With a 100-Yard Rusher	
Without a 100-Yard Rusher	
With a 100-Yard Receiver	
Without a 100-Yard Receiver	
When Allowing a 100-Yard Rusher	
When Not Allowing a 100-Yard Rusher	
When Allowing a 100-Yard Receiver	
When Not Allowing a 100-Yard Receiver	
With a 300-Yard Passer	
Without a 300-Yard Passer	
Allowing a 300-Yard Passer	
Not Allowing a 300-Yard Passer	

RECORD PLAYOFF PARTICIPATION

The Patriots played at least one postseason game for 11 straight seasons from 2009-19, the most consecutive seasons participating in a postseason game in NFL history.

MOST CONSECUTIVE SEASONS PARTICIPATING IN A PLAYOFF GAME

Team	Consec. Seasons (Yrs)		
New England	11 (2009-19)		
Dallas			
Indianapolis			
Dallas			
Green Bay	8 (2009-16)		
L.A. Rams			
Pittsburgh	8 (1972-79)		
San Francisco	8 (1983-90)		

MOST PLAYOFF WINS IN A DECADE

The Patriots won 16 playoff games in the 2010's, a new record for the most playoff victories by any NFL team in a decade.

MOST PLAYOFF VICTORIES IN A DECADE

<i>Team</i> New England	Decade 2010s	Playoff Wins 16	Championships 2014, 16, 18
New England	2000s	14	2001, 03, 04
Dallas	1970s	14	1971, 77
Pittsburgh	1970s	14	1974-75, 1978-79
San Francisco	1980s	13	1981, 84, 1988-89
Dallas	1990s	12	1992-93, 95
Washington	1980s	11	1982, 87
Buffalo	1990s	10	
Philadelphia	2000s	10	-
Pittsburgh	2000s	10	2005, 08

SUSTAINED PLAYOFF SUCCESS

The Patriots won 12 playoff games from 2014-18, the NFL's highest playoff victory total over a five-season span.

MOST PLAYOFF VICTORIES IN A FIVE-YEAR SPAN

Team	5-Year Span	Playoff Wins	SB Wins
New England	2014-18	12	3
New England	2003-07	11	2
Dallas	1991-95	11	3
Dallas	1992-96	11	3
New England	2013-17	10	2
New England	2001-05	10	3
Pittsburgh	1974-78	10	3
Pittsburgh	1975-79	10	3

PATS REACH 50 PLAYOFF GAMES

The Patriots are one of six NFL teams with 50 or more postseason games played in their franchise's history.

MOST POSTSEASON GAMES PLAYED

Team	Games Played
Dallas	64
Pittsburgh	63
Green Bay	61
New England	59
nen Englana	
San Francisco	
-	
San Francisco	56 52

PATRIOTS AT HOME IN THE PLAYOFFS

The Patriots are 23-5 (.821) at home in the playoffs in their history. Twenty-seven of the franchise's 28 home playoff games have taken place since Robert Kraft purchased the team in 1994. After Kraft bought the team, the Patriots won 11 consecutive home playoff games before experiencing a home loss.

PATRIOTS AT HOME IN THE PLAYOFFS (23-5)

PAII		N THE PLATU	TLD	(23-3)
Date	Round	Opponent	W/L	Score
01/04/20	AFC Wild Card	Tennessee	L	13-20
01/13/19	AFC Divisional	L.A. Chargers	W	41-28
01/21/18	AFC Championship	Jacksonville	W	24-20
01/13/18	AFC Divisional	Tennessee	W	35-14
01/22/17	AFC Championship	Pittsburgh	W	36-17
01/14/17	AFC Divisional	Houston	W	34-16
01/16/16	AFC Divisional	Kansas City	W	27-20
01/18/15	AFC Championship	Indianapolis	W	45-7
01/10/15	AFC Divisional	Baltimore	W	35-31
01/11/14	AFC Divisional	Indianapolis	W	43-22
01/20/13	AFC Championship	Baltimore	L	13-28
01/13/13	AFC Divisional	Houston	W	41-28
01/22/12	AFC Championship	Baltimore	W	23-20
01/14/12	AFC Divisional	Denver	W	45-10
01/16/11	AFC Divisional	N.Y. Jets	L	21-28
01/10/10	AFC Wild Card	Baltimore	L	14-33
01/20/08	AFC Championship	San Diego	W	21-12
01/12/08	AFC Divisional	Jacksonville	W	31-20
01/07/07	AFC Wild Card	N.Y. Jets	W	37-16
01/07/06	AFC Wild Card	Jacksonville	W	28-3
01/16/05	AFC Divisional	Indianapolis	W	20-3
01/18/04	AFC Championship	Indianapolis	W	24-14
01/10/04	AFC Divisional	Tennessee	W	17-14
01/19/02	AFC Divisional	Oakland	W	16-13 (OT)
12/28/97	AFC Wild Card	Miami	W	17-3
01/12/97	AFC Championship	Jacksonville	W	20-6
01/05/97	AFC Divisional	Pittsburgh	W	28-3
12/31/78	AFC Divisional	Houston	L	14-31



CONSECUTIVE SEASONS AT .500

The Patriots have 35 seasons in which the team has finished above .500 since the 1970 merger. New England also led the NFL with 19 consecutive winning seasons (2001-19).

MOST CONSECUTIVE SEASONS AT .500 OR BETTER

Team	Seasons	Consecutive Seasons
Dallas	1965-85	21
New England	2001-19	
Pittsburgh	2004-21	
Cleveland		

STRONG IN THE SECOND HALF

Since 2001, the Patriots have done a remarkable job of finishing the season strong, compiling an NFL-best 120-42 (.741) record in games on or after Thanksgiving.

PATRIOTS BEFORE AND AFTER THANKSGIVING SINCE 2001

	Silver	2001	
Season	Pre-Thanksgiving	Post-Thanksgiving	Overall
2001	5-5 (.500)	9-0 (1.000)	14-5*
2002	6-5 (.545)	3-2 (.600)^	9-7
2003	9-2 (.818)	8-0 (1.000)	17-2*
2004	9-1 (.900)	8-1 (.889)	17-2*
2005	6-4 (.600)	5-3 (.625)	11-7*
2006	7-3 (.700)	7-2 (.778)	14-5*
2007	10-0 (1.000)	8-1 (.889)	18-1*
2008	7-4 (.636)	4-1 (.800)	11-5
2009	7-3 (.700)	3-4 (.429)	10-7*
2010	8-2 (.800)	6-1 (.857)^	14-3*
2011	7-3 (.700)	8-1 (.889)	15-4*
2012	7-3 (.700)	6-2 (.750)^	13-5*
2013	8-3 (.727)	5-2 (.714)	13-5*
2014	9-2 (.818)	6-2 (.750)	15-4*
2015	10-0 (1.000)	3-5 (.375)	13-5*
2016	8-2 (.800)	9-0 (1.000)	17-2*
2017	8-2 (.800)	7-2 (.778)	15-4*
2018	7-3 (.700)	7-2 (.778)	14-5*
2019	10-1 (.909)	2-4 (.333)	12-5*
2020	4-6 (.400)	3-3 (.500)	7-9
2021	7-4 (.636)	3-4 (.429)	10-8
2022	6-4 (.600)	0-1 (.000)^	??
Totals	165-62 (.727)	120-43 (.736)	279-100
*-Includes playoffs ^Includes games played on Thanksgiving			
DECT			

BEST RECORDS ON OR AFTER THANKSGIVING

SINCE 2001 (INCLUDING PLAYOFFS)					
Team	W	L	T	Pct.	
New England	120	43	0	.736	
Pittsburgh	95	54	0	.638	
Green Bay	96	55	0	.636	
Philadelphia	88	60	0	.595	
Baltimore	84	61	0	.579	

FORCING THE ISSUE

The Patriots lead the NFL with a plus-236 turnover margin since 1994.

NFL TURNOVER MARGIN SINCE 1994

New England	+236
Kansas City	+162
Green Bay	+125

SHARP AT GILLETTE

The Patriots not only have the second-best home record at their home stadium in the NFL since 1970, but the club also owns three 20-plus home win streaks in Gillette Stadium history: a 20-game regular season win streak from 2008-11 and two 21-game win streaks that includes the playoffs.



HIGHEST HOME WINNING PERCENTAGE SINCE 1970 (MINIMUM 25 GAMES)

Team	Stadium	W-L-T	Win Pct.
Miami	Orange Bowl	101-22-1	.819
New England	Gillette Stadium	133-33-0	.801
Minnesota	Metropolitan Stadium	64-23-1	.733
Pittsburgh	Acrisure Stadium	123-48-2	.716
Pittsburgh	Three Rivers Stadium	169-67-0	.716
Denver	Mile High Stadium	167-66-4	.715
Baltimore	MT&T Bank Stadium	139-59-0	.702
Seattle	Lumen Field	112-53-0	.679

LONGEST HOME WINNING STREAK/PATRIOTS HISTORY (REGULAR SEASON ONLY)

Streak	First Win	Last Win
20	Dec. 21, 2008	Oct. 16, 2011
18	Oct. 22, 2017	Nov. 24, 2019
18	Dec. 29, 2002	Sept. 8, 2005
16	Dec. 30, 2012	Dec. 28, 2014
12	Nov. 26, 2006	Sept. 7, 2008
10	Sept. 18, 1976	Oct. 30, 1977

LONGEST HOME WINNING STREAK/NFL HISTORY (REGULAR SEASON)

Streak	Team
27	Miami (1971-74)
25	Green Bay (1995-98)
24	Denver (1996-98)
20	New England (2008-11)
20	Green Bay (1928-32)

LONGEST HOME WINNING STREAK/PATRIOTS HISTORY (REGULAR SEASON AND POSTSEASON)

	First Win	Last Win
21	Oct. 22, 2017	Nov. 24, 2019
21	Dec. 29, 2002	Sept. 8, 2005

LONGEST HOME WINNING STREAK/NFL HISTORY (REGULAR SEASON AND POSTSEASON)

S

TOP OFFENSE

The Patriots finished in the top-10 in offense for seven straight seasons (2007-13), third behind the San Francisco 49ers with 15 (1982-96) and the 11 straight by New Orleans (2006-16).



TOP-10 OFFENSE

Since the 1970 merger, the Patriots offense has finished with a top-10 ranking 23 times, including 13 times under Bill Belichick.

TOP-10 OFFENSE UNDER BILL BELICHICK

Year (Rank	Yards per Game	
2018	5		
2017			
2016	4		
2015	6		
2013	7		
2012			
2011			
2010			
2009			
2008	5		
2007		411.3	
2005	7		
2004	7	411.3	

BEND DON'T BREAK

The Patriots finished first in the NFL in total defense for the first time in team history in 2019 and first in points allowed for the third time in team history.

PATRIOTS D	EFENSIVE RANKIN	GS SINCE 2000
Year	Avg. Points Allowed	Avg. Yds Allowed
2022		
2021		
2020		
2019		
2018		
2017		
2016		
2015		
2014		
2013	21.1 (10)	
2012	20.7 (9t)	373.3 (25)
2011		411.1 (31)
2010	19.6 (8)	
2009		
2008	19.3 (8)	
2007	17.1 (4)	
2006	14.8 (2)	
2005		
2004	16.3 (2t)	
2003		
2002		
2000		

IN A RUSH FOR THE END ZONE

Since 2003, the Patriots are the only team to average at least one rushing touchdown per game. The Patriots have 348 rushing touchdowns in 316 games.

MOST RUSHING TOUCHDOWNS SINCE 2003 (REGULAR SEASON ONLY) Team Rush TDs since 2003

HISTORIC SCORING CLIP

The Patriots had a historic scoring output over a three-game span in October and November 2014. New England tied a team record by scoring 40 or more points in three consecutive games from Oct. 26 to Nov. 16. The Patriots also scored 40 or more in three straight games in 2007. The Patriots have scored 40 or more points 71 times in team history, including 44 times since Bill Belichick became head coach in 2000, and 28 times since 2010.

MOST CONSECUTIVE GAMES WITH 40+ POINTS IN PATRIOTS HISTORY

Gm	Year	Game 1	Game 2	Game 3
3	2014	10/26/14 (51-23 v. CHI)	11/02/14 (43-21 v. DEN)	11/16/14 (42-20 @ IND)
3	2007	10/14/07 (48-27 @ DAL)	10/21/07 (49-28 @ MIA)	10/28/07 (52-7 v. WAS)
2	1962	09/21/62 (41-16 v. DEN)	10/06/62 (43-14 @ NYT)	
2	2002	09/15/02 (44-7 @ NYJ)	09/22/02 (41-38 v. KC)	
2	2008	12/14/08 (49-26 @ OAK)	12/21/08 (47-7 v. ARZ)	
2	2010	11/25/10 (45-24 @ DET)	12/06/10 (45-3 v. NYJ)	
2	2012	11/18/12 (59-24 v. IND)	11/22/12 (49-19 @ NYJ)	
2	2015	09/20/15 (40-32 @ BUF)	09/27/15 (51-17 vs. JACK)	

SCORING FLURRY

The Patriots scored three touchdowns in a 57-second span during the final two minutes of the first half against Chicago on Oct. 26, 2014, turning a 17-7 lead into a 38-7 cushion. It was the fastest three-touchdown flurry in the NFL since the Patriots had three touchdowns in 52 seconds against the New York Jets on Nov. 22, 2012. The Patriots are one of three teams to score three touchdowns in under a minute since the 1970 merger, and are the only team to have achieved the feat twice.

NFL TEAMS TO SCORE THREE TDS IN LESS THAN ONE MINUTE

Team	Opponent	Date
New England	Chicago	10/26/14
New England	N.Y. Jets	11/22/12
Seattle	Minnesota	09/29/02
Atlanta	Carolina	10/04/98

COMEBACKS FOR THE AGES

The Patriots have staged two historic come-from-behind victories over the past several seasons:

Bill Belichick coached the Patriots back from a 25-point deficit to win Super Bowl LI. A comeback of that magnitude is extremely rare. There had been 2,656 games in which a team led by 25 points or more in NFL history, including the postseason. Teams leading by 25 had recorded 2,647 wins, seven losses and two ties, a winning percentage of .997.

New England came back from a 24-point deficit to defeat the Broncos, 34-31, in overtime in a Sunday Night Football matchup on Nov. 24, 2013, marking the largest regular season comeback win in team history, after trailing 24-0 at halftime.

New England's previous best comeback win was from a 23-0 deficit to win, 38-23, vs. Seattle (09/16/84). The Patriots also came back from 22 points down to win at the New York Giants, 23-22 (12/21/96). The Patriots have come from 21 points down to win four times, most recently vs. Buffalo (01/01/12).

PATRIOTS FOOTBALL NETWORK

The Patriots Football Network (PFN) is the full portfolio of media offerings from the six-time Super Bowl Champion New England Patriots. PFN provides Patriots content produced both in-house and with media partners spanning print, television, radio and the Internet.

PATRIOTS ALL ACCESS

The Emmy Award-winning "Patriots All-Access" airs weekly throughout the season on WBZ-TV Channel 4 in Boston and regional affiliates throughout New England. "Patriots All-Access" features exclusive behind-the-scenes access and in-depth weekly features on Patriots players and personnel. Hosted by WBZ's Steve Burton, the show features weekly sit-downs with Bill Belichick, including the popular "Belestrator" segment where the coach breaks down upcoming opponents with Scott Zolak. T "Patriots All-Access" airs Fridays from 7-8 p.m. on WBZ-TV and Sunday from 9-10 a.m. on myTV38 in Boston. Check local listings for airtime.

PATRIOTS THIS WEEK

Insider information. Passionate debate. Timely analysis. That's what "Patriots This Week" delivers. The show is hosted by Bob Socci and features former Patriots QB Scott Zolak and Levin Reid for this fast-paced, half-hour of football talk. The show airs on Friday at 8:00 p.m. on TV-38.

PATRIOTS.COM

NEWS

Patriots.com features daily updates and exclusive content offering everything from breaking news to player features and the popular "Unfiltered Mailbag" postings.

VIDEO

The Patriots offer video ready for any device with a screen. Live video includes every Bill Belichick and Mac Jones press conference, the Dunkin Pregame Show and the Postgame Show presented by Cyberseason, along with other events such as special episodes of Patriots All Access and the Patriots Hall of Fame induction ceremony. On demand video ranges from daily news updates, special features, player interviews, game highlights and Patriots Cheerleaders. Video offerings also include exclusive content such as postgame locker room celebrations and the "Belichick Breakdown" where Coach gives his unique insight into opponents and plays.

AUDIO

Live, original radio shows and on demand podcasts produced from the studios at Gillette Stadium are available on Patriots.com, the Patriots app, iTunes, Spotify and other podcast platforms. The line-up includes "Patriots Unfiltered." the team's flagship show featuring the content producers from Patriots.com and "Patriots Playbook" with John Rooke. New for 2022: Find Patriots radio programming on SiriusXM's Patriots channel! Also, Patriots Senior Editor, Paul Perillo and Executive Producer Matt Smith, team up to host "Pats From the Past,", sitting down for extended conversations with former Patriots. Perillo and Smith's combined 40 years of experience with the team makes for great interviews with fan favorites over the decades. Additional audio content includes video conferences and conference calls, player interviews, Training Camp-cast, Patriots Prospect Reports and special live NFL Draft shows. Patriots audio ... anytime, anywhere. Check Patriots.com for in-season and offseason schedules.

PHOTOS

The Patriots in-house photographers produce the largest selection of Patriots game action and behind-the-scenes photos in the world. Hundreds of player and cheerleader galleries will keep you clicking!

PATRIOTS SOCIAL MEDIA

The Patriots social media accounts bring the fans closer to the team with unmatched behind-the-scenes access. From press releases and roster transactions to action photos and exclusive videos. Patriots social media is a must follow for all Patriots fans. The Patriots are active on multiple platforms, providing on-field statistics and milestones, offthe-field lifestyle content as well as information, news and updates. Follow the team's official accounts: Facebook (NewEnglandPatriots), Twitter (@patriots), Instagram (@patriots), Snapchat ('patriots'), You-Tube (patriots), TikTok (@patriots) and Pinterest (patriots).

PATRIOTS MONDAY ON WEEI

WEEI Sports Radio broadcasts Patriots Monday each week, offering fans unique insight and analysis from Bill Belichick and Patriots players. WEEI will broadcast Patriots Monday each Monday, kicking off with The Greg Hill Morning Show at 6 a.m., followed by Andy Gresh and Rich Keefe at 10 a.m. and Lou Merloni, Christian Fauria and Meghan Ottolini from 2 to 6 p.m.

PATRIOTS FRIDAY ON WEEI

WEEI also broadcasts Patriots Friday each week, offering fans a look ahead at the weekend's game, match ups and rivalries. Various Patriots players will be featured on air. WEEI will broadcast Patriots Fridays each week throughout the season with.

98.5 THE SPORTS HUB PATRIOTS RADIO NETWORK



FLAGSHIP STATION OF THE NEW ENGLAND PATRIOTS

98.5 The Sports Hub is the Patriots flagship station, broadcasting every Patriots game across its radio network and featuring broadcasting duo Bob Socci and Scott Zolak. Three hours prior to kickoff, during halftime and after the game, Marc Bertrand and Chris Gasper will be serving up all the timely news and notes, while Jim Murray will join Joe Murray for the postgame news, including live sound from the postgame press conferences.

FLAGSHIP STATION

WBZ-FM	Boston	98.5 FM
MASSAC	HUSETTS	
WBZ-FM	Boston	98.5 FM
WAQY	Springfield	102.1 FM
WBEC	Pittsfield	1420 AM
WPKZ	Fitchburg 1280	AM/105.3 FM
WNAW	North Adams	1230 AM
WBSM	New Bedford	1420 AM
WPVQ	Greenfield	95.3 FM
WSAR	Fall River	1480 AM
WXTK	Hyannis	95.1 FM
WMRC	Milford 103.1 F	M/1490 AM
WTAG	Worcester 94.9	FM/580 AM

MAINE

WBLM	Portland	102.9 FM
WEBB	Augusta	98.5 FM
WWMJ	Bangor	92.9 FM
WOZI	Presque Isle	101.9 FM

CONNECTICUT

WTIC	Hartford	1080 AM
WINY	Putnam	1350 AM
WGCH	Greenwich149	90AM/105.5FM

NEW	ΗΔΜ	PSH	RE

WFNQ	Nashua	106.3 FM
WPKQ	North Conv	
		,
WSAK	Hampton	102.1 FM
WSHK	Portsmouth/[Dover 105.3 FM
WNNH	Concord	99.1 FM
WLNH	Laconia	98.3 FM
WINQ	Keene	98.7 FM
WTSV	Claremont	94.3, 94.5 FM/
		1230 AM

VERMONT

WCPV	Burlington	101.3 FM
WDEV	Waterbury550	AM/96.1 FM
WDVT	Rutland	94.5 FM
WINQ	Brattleboro	1490 AM

RHODE ISLAND

WPRO	Providence	630, 790 AM
WPRO	Providence	99.7 FM

NEW YORK

WHTK Rochester 1
