



NEW ENGLAND PATRIOTS GAMERICAN SERVICE SERVIC





NEW ENGLAND PATRIOTS AT NEW YORK GIANTS

REGULAR SEASON WEEK 12



GAMERAELEASE



REGULAR SEASON WEEK 12 NEW ENGLAND PATRIOTS AT NEW YORK GIANTS

TABLE OF CONTENTS

TEAM INFORMATION

	Season Summary	S
	Broadcast Information	3
	2023 Schedule Results	3
	2023 AFC East Standings	3
	2023 Season Statistics	4
	2023 Participation and Game-by-Game Starters	6
	Rosters & Depth Chart	8
	Matchup Notes	. 15
	Projected Contributors	. 19
	What to Look For This Week	. 21
	Last Week's Game	.23
IN	DIVIDUAL AND TEAM NOTES	
	Robert Kraft	25
	Patriots Team Notes	30
	Home Dominance	.37
	Inside the Numbers	.38
	Bill Belichick	39
	Patriots Offensive Notes	.43
	Patriots Defensive Notes	.47
	Special Teams Notes	52
	Patriots Reference Notes	58
	Datriota Football Notwork	60



GAMERAELEASE



MEDIA SCHEDULE

ALL TIMES ARE APPROXIMATE

TUESDAY, NOVEMBER 21

9:15 Bill Belichick press conference
11:15-12:00 2-3 players before practice
1:10 Media access at practice
3:00 Open locker room

WEDNESDAY, NOVEMBER 22

11:15-12:00 2-3 player before practice Media access at practice Open locker room

THURSDAY, NOVEMBER 23

No Media Availability

FRIDAY, NOVEMBER 24

11:00 Bill Belichick press conference12:05 Media access at practice1:45 Patriots player availability

SATURDAY, NOVEMBER 25

No Media Availability

SUNDAY, NOVEMBER 26

Patriots at N.Y. Giants - 1:00 p.m. ET

2023 PATRIOTS SCHEDULE

DECLII	۸D	CEACON	12 01

	,-	~,		
Sun., Sept. 10		Philadelphia	20-25	L
Sun, Sept. 17		Miami	17-24	L
Sun., Sept. 24	at	N.Y. Jets	15-10	W
Sun., Oct. 1	at	Dallas	3-38	L
Sun., Oct. 8		New Orleans	0-34	L
Sun., Oct. 15	at	Las Vegas	17-21	L
Sun., Oct. 22		Buffalo	29-25	W
Sun., Oct. 29	at	Miami	17-31	L
Sun. Nov. 5		Washington	17-20	L
#Sun. Nov. 12		Indianapolis	6-10	L
Sun., Nov. 19		BYE WEEK		
Sun., Nov. 26	at	N.Y. Giants	1:00 p.m.	FOX
Sun., Dec. 3		L.A. Chargers	1:00 p.m.	CBS
Thurs., Dec. 7	at	Pittsburgh	8:15 p.m.	Prime
5 40			0.45	Video
Mon., Dec. 18		Kansas City	8:15 p.m.	ESPN
Sun., Dec. 24	at	Denver	8:15 p.m.	NFLN
Sun. Dec. 31	at	Buffalo	1:00 p.m.	CBS
TBD		N.Y. Jets	TBD	TBD

*Kickoff times for all Sunday games after Week 5 are subject to flex scheduling #Frankfurt. Germany

2023 AFC EAST STANDINGS

TEAM	W	L	Т	PCT.	PF	PA
Miami Dolphins	7	3	0	.700	305	238
Buffalo Bills	6	4	0	.545	294	190
New York Jets	4	6	0	.400	150	204
NEW ENGLAND	2	8	0	200	141	238

GAME SUMMARY

NEW ENGLAND PATRIOTS (2-8) AT NEW YORK GIANTS (3-8)

Sunday, November 26, 2023 • MetLife Stadium (82,500) • 1:00 p.m. ET

The New England Patriots will return from the Bye Week this week with a matchup against the New York Giants at MetLife Stadium. The Patriots are 16-7 following the Bye Week under head coach Bill Belichick.

The Patriots are 12-3 all-time at MetLife Stadium, including 1-0 against the Giants in their only game played against them at MetLife on Nov. 15, 2015 when the Patriots secured a 27-26 victory in a last second, 54-yard field goal by K Stephen Gostkowski.

BROADCAST INFORMATION

TELEVISION: This week's game will be broadcast by **FOX** and can be seen locally on **WFXT-TV** Channel 25. **Kenny Albert** will handle play-by-play duties with **Jonathan Vilma** as the color analyst. **Shannon Spake** will provide analysis from the sidelines. The game will be produced by **Fran Morison** and directed by **Bryan Lilley**.

LOCAL RADIO: 98.5 The Sports Hub is the flagship station for the Patriots Radio Network. A complete listing of the network's 33 stations can be found in this press release on page 60. Play-by-play broadcaster **Bob Socci** will call the action along with former Patriots quarterback **Scott Zolak**, who will provide color analysis. The games are produced by **Marc Cappello**.

BELICHICK WILL TIE FOR THIRD

Bill Belichick, who is one of four NFL head coach to reach 400 games coached with one team, will tie Don Shula for third place when he coaches in his 423rd game with New England this week against the Giants. Only George Halas (506 with Chicago) and Tom Landry (454 with Dallas) have coached in more games with one team.

MOST GAMES COACHING WITH ONE TEAM (INCLUDING POSTSEASON)

Coach	Total Games	<u>Team</u>
George Halas	506	Chicago
Tom Landry	454	Dallas
Don Shula	423	Miami
Bill Belichick	422	New Englan

WEEK 12 HIGHLIGHTS

PAGE 15: New England Patriots at New York Giants matchup notes

PAGE 21: What To Look For This Week

PAGE 23: Last Game's Notes

MEDIA CONTACTS

Stacey James, Vice President of Communications, staceyj@patriots.com, 508-326-6868

Aaron Salkin, Director of Communications, aarons@patriots.com, 508-326-6870

Stephanie Burnham, Football Communications Strategist, stephanieb@patriots.com, 508-431-7773





WON 2, LOST 8			64 600	* RUSHING	No. Yds Avg Long TD
09/10 L 20-25		lelphia	64,628	Stevenson	126 482 3.8 64t 3
09/17 L 17-24	Miami		64,628	Elliott	86 331 3.8 17 2
09/24 W 15-10		. Jets	80,878	Mac Jones	26 96 3.7 18 0
10/01 L 3-38	at Dal		93,719	Taylor LG	11 31 2.8 10 0
10/08 L 0-34	New Or		64,628	Douglas	4 29 7.3 20 0
10/15 L 17-21	at Las	Vegas	61 , 985	Montgomery	2 7 3.5 7 0
10/22 W 29-25	Buffal	.0	64,628	Bourne	1 4 4.0 4 0
10/29 L 17-31	at Mia	ımi	65 , 836	TEAM	245 949 3.9 64t 5
11/05 L 17-20	Washin	igton	64,628	OPPONENTS	287 977 3.4 46 9
11/12 L 6-10	Indian	apolis	50,144	* RECEIVING	No. Yds Avg Long TD
11/26	at N.Y	. Giants		Bourne	37 406 11.0 36 4
12/03		Chargers		Stevenson	32 229 7.2 34 0
12/07		tsburgh		Douglas	30 361 12.0 42 0
12/18	Kansas			Henry	30 298 9.9 21 3
12/24	at Den	_		Smith-Schuster	22 149 6.8 20 1
12/31	at Buf			Gesicki	21 182 8.7 18 1
01/07	N.Y. J			Elliott	18 108 6.0 19 0
		I.E.	Opp.	Parker	15 158 10.5 22 0
TOTAL FIRST DOWN	NS	172	194	P. Brown	7 170 24.3 58t 1
Rushing		61	57	Taylor LG	5 28 5.6 12 0
Passing		98	120	Montgomery	4 23 5.8 11 0
Penalty		13	17	Thornton	3 15 5.0 7 0
3rd Down: Made	e/Att	45/132	55/139	Reagor	2 22 11.0 11 0
3rd Down Pct.	-	34.1	39.6	Boutte	1 11 11.0 11 0
4th Down: Made	_/ <u>Δ++</u>	5/15	8/12	Strange	0 3 3 0
4th Down Pct.	0/2166	33.3	66.7	TEAM	222 2135 9.6 58t 10
		27:18	32:42	OPPONENTS	233 2412 10.4 48 12
POSSESSION AVG.					
TOTAL NET YARDS		2945	3265	* INTERCEPTIONS	No. Yds Avg Long TD
Avg. Per Game		294.5	326.5	Dugger	2 35 17.5 20 0
Total Plays		617	657	Jackson LG	1 9 9.0 9 0
Avg. Per Play		4.8	5.0	Bryant	1 6 6.0 6 0
NET YARDS RUSHII	NG	949	977	Peppers	1 1 1.0 1 0
Avg. Per Game		94.9	97.7	Gonzalez	1 0 0.0 0 0
Total Rushes		245	287	Ja. Tavai	1 0 0.0 0 0
NET YARDS PASSI	NG	1996	2288	TEAM	6 42 7.0 20 0
Avg. Per Game		199.6	228.8	OPPONENTS	11 244 22.2 70t 3
Sacked/Yards	T o o +	23/139	18/124		
	LUSC			* PUNTING	No. Yds Avg Net TB In Lg B
Gross Yards		2135	2412	Baringer	50 2407 48.1 41.9 5 23 79 0
Gross Yards Att./Completion	ons 3	2135 349/222	2412 352/233	Baringer TEAM	50 2407 48.1 41.9 5 23 79 0 50 2407 48.1 41.9 5 23 79 0
Gross Yards	ons 3	2135 849/222 63.6	2412 352/233 66.2	Baringer TEAM OPPONENTS	50 2407 48.1 41.9 5 23 79 0 50 2407 48.1 41.9 5 23 79 0 40 1937 48.4 43.2 5 17 69 0
Gross Yards Att./Completion	ons 3	2135 349/222	2412 352/233	Baringer TEAM	50 2407 48.1 41.9 5 23 79 0 50 2407 48.1 41.9 5 23 79 0
Gross Yards Att./Completic Completion Pct	ons 3	2135 849/222 63.6	2412 352/233 66.2	Baringer TEAM OPPONENTS	50 2407 48.1 41.9 5 23 79 0 50 2407 48.1 41.9 5 23 79 0 40 1937 48.4 43.2 5 17 69 0
Gross Yards Att./Completic Completion Pct Had Intercepte	ons 3 t. ed	2135 349/222 63.6 11	2412 352/233 66.2 6	Baringer TEAM OPPONENTS * PUNT RETURNS	50 2407 48.1 41.9 5 23 79 0 50 2407 48.1 41.9 5 23 79 0 40 1937 48.4 43.2 5 17 69 0 Ret FC Yds Avg Long TD
Gross Yards Att./Completic Completion Pct Had Intercepte PUNTS/AVERAGE	ons 3 t. ed	2135 349/222 63.6 11 50/48.1	2412 352/233 66.2 6 40/48.4	Baringer TEAM OPPONENTS * PUNT RETURNS Douglas	50 2407 48.1 41.9 5 23 79 0 50 2407 48.1 41.9 5 23 79 0 40 1937 48.4 43.2 5 17 69 0 Ret FC Yds Avg Long TD 8 7 47 5.9 25 0
Gross Yards Att./Completic Completion Pot Had Intercepte PUNTS/AVERAGE NET PUNTING AVG	ons 3 t. ed	2135 349/222 63.6 11 50/48.1 50/41.9	2412 352/233 66.2 6 40/48.4 40/43.2	Baringer TEAM OPPONENTS * PUNT RETURNS Douglas Peppers	50 2407 48.1 41.9 5 23 79 0 50 2407 48.1 41.9 5 23 79 0 40 1937 48.4 43.2 5 17 69 0 Ret FC Yds Avg Long TD 8 7 47 5.9 25 0 4 3 26 6.5 18 0
Gross Yards Att./Completic Completion Pct Had Intercepte PUNTS/AVERAGE NET PUNTING AVG PENALTIES/YARDS FUMBLES/BALL LOS	ons 3 t. ed	2135 849/222 63.6 11 50/48.1 50/41.9 63/465 8/5	2412 352/233 66.2 6 40/48.4 40/43.2 57/405 9/4	Baringer TEAM OPPONENTS * PUNT RETURNS Douglas Peppers Mar. Jones Bryant	50 2407 48.1 41.9 5 23 79 0 50 2407 48.1 41.9 5 23 79 0 40 1937 48.4 43.2 5 17 69 0 Ret FC Yds Avg Long TD 8 7 47 5.9 25 0 4 3 26 6.5 18 0 3 1 21 7.0 21 0 1 2 14 14.0 14 0
Gross Yards Att./Completic Completion Pct Had Intercepte PUNTS/AVERAGE NET PUNTING AVG PENALTIES/YARDS FUMBLES/BALL LOS TOUCHDOWNS	ons 3 t. ed	2135 849/222 63.6 11 50/48.1 50/41.9 63/465 8/5 15	2412 352/233 66.2 6 40/48.4 40/43.2 57/405 9/4 25	Baringer TEAM OPPONENTS * PUNT RETURNS Douglas Peppers Mar. Jones Bryant TEAM	50 2407 48.1 41.9 5 23 79 0 50 2407 48.1 41.9 5 23 79 0 40 1937 48.4 43.2 5 17 69 0 Ret FC Yds Avg Long TD 8 7 47 5.9 25 0 4 3 26 6.5 18 0 3 1 21 7.0 21 0 1 2 14 14.0 14 0 16 13 108 6.8 25 0
Gross Yards Att./Completic Completion Pct Had Intercepte PUNTS/AVERAGE NET PUNTING AVG PENALTIES/YARDS FUMBLES/BALL LOS TOUCHDOWNS Rushing	ons 3 t. ed	2135 849/222 63.6 11 50/48.1 50/41.9 63/465 8/5 15 5	2412 352/233 66.2 6 40/48.4 40/43.2 57/405 9/4 25 9	Baringer TEAM OPPONENTS * PUNT RETURNS Douglas Peppers Mar. Jones Bryant TEAM OPPONENTS	50 2407 48.1 41.9 5 23 79 0 50 2407 48.1 41.9 5 23 79 0 40 1937 48.4 43.2 5 17 69 0 Ret FC Yds Avg Long TD 8 7 47 5.9 25 0 4 3 26 6.5 18 0 3 1 21 7.0 21 0 1 2 14 14.0 14 0 16 13 108 6.8 25 0 23 12 210 9.1 25 0
Gross Yards Att./Completic Completion Pct Had Intercepte PUNTS/AVERAGE NET PUNTING AVG PENALTIES/YARDS FUMBLES/BALL LOS TOUCHDOWNS Rushing Passing	ons 3 t. ed	2135 849/222 63.6 11 50/48.1 50/41.9 63/465 8/5 15 5	2412 352/233 66.2 6 40/48.4 40/43.2 57/405 9/4 25 9	Baringer TEAM OPPONENTS * PUNT RETURNS Douglas Peppers Mar. Jones Bryant TEAM OPPONENTS * KICKOFF RETURNS	50 2407 48.1 41.9 5 23 79 0 50 2407 48.1 41.9 5 23 79 0 40 1937 48.4 43.2 5 17 69 0 Ret FC Yds Avg Long TD 8 7 47 5.9 25 0 4 3 26 6.5 18 0 3 1 21 7.0 21 0 1 2 14 14.0 14 0 16 13 108 6.8 25 0 23 12 210 9.1 25 0 No. Yds Avg Long TD
Gross Yards Att./Completic Completion Pct Had Intercepte PUNTS/AVERAGE NET PUNTING AVG PENALTIES/YARDS FUMBLES/BALL LOS TOUCHDOWNS Rushing Passing Returns	ons 3 t. ed	2135 849/222 63.6 11 50/48.1 50/41.9 63/465 8/5 15 5	2412 352/233 66.2 6 40/48.4 40/43.2 57/405 9/4 25 9 12 4	Baringer TEAM OPPONENTS * PUNT RETURNS Douglas Peppers Mar. Jones Bryant TEAM OPPONENTS * KICKOFF RETURNS Montgomery	50 2407 48.1 41.9 5 23 79 0 50 2407 48.1 41.9 5 23 79 0 40 1937 48.4 43.2 5 17 69 0 Ret FC Yds Avg Long TD 8 7 47 5.9 25 0 4 3 26 6.5 18 0 3 1 21 7.0 21 0 1 2 14 14.0 14 0 16 13 108 6.8 25 0 23 12 210 9.1 25 0 No. Yds Avg Long TD 7 173 24.7 43 0
Gross Yards Att./Completic Completion Pct Had Intercepte PUNTS/AVERAGE NET PUNTING AVG PENALTIES/YARDS FUMBLES/BALL LOS TOUCHDOWNS Rushing Passing Returns * SCORE BY PERIO	ons 3 t. ed ST	2135 49/222 63.6 11 50/48.1 50/41.9 63/465 8/5 15 5 10 0 21 Q2 Q3	2412 352/233 66.2 6 40/48.4 40/43.2 57/405 9/4 25 9 12 4 Q4 OT PTS	Baringer TEAM OPPONENTS * PUNT RETURNS Douglas Peppers Mar. Jones Bryant TEAM OPPONENTS * KICKOFF RETURNS Montgomery Bryant	50 2407 48.1 41.9 5 23 79 0 50 2407 48.1 41.9 5 23 79 0 40 1937 48.4 43.2 5 17 69 0 Ret FC Yds Avg Long TD 8 7 47 5.9 25 0 4 3 26 6.5 18 0 3 1 21 7.0 21 0 1 2 14 14.0 14 0 16 13 108 6.8 25 0 23 12 210 9.1 25 0 No. Yds Avg Long TD 7 173 24.7 43 0 1 11 11.0 11 0
Gross Yards Att./Completic Completion Pct Had Intercepte PUNTS/AVERAGE NET PUNTING AVG PENALTIES/YARDS FUMBLES/BALL LOS TOUCHDOWNS Rushing Passing Returns * SCORE BY PERIO	ons 3 t. ed . ST	2135 49/222 63.6 11 50/48.1 50/41.9 63/465 8/5 15 5 10 0	2412 352/233 66.2 6 40/48.4 40/43.2 57/405 9/4 25 9 12 4 Q4 OT PTS 52 0 141	Baringer TEAM OPPONENTS * PUNT RETURNS Douglas Peppers Mar. Jones Bryant TEAM OPPONENTS * KICKOFF RETURNS Montgomery Bryant TEAM	50 2407 48.1 41.9 5 23 79 0 50 2407 48.1 41.9 5 23 79 0 40 1937 48.4 43.2 5 17 69 0 Ret FC Yds Avg Long TD 8 7 47 5.9 25 0 4 3 26 6.5 18 0 3 1 21 7.0 21 0 1 2 14 14.0 14 0 16 13 108 6.8 25 0 23 12 210 9.1 25 0 No. Yds Avg Long TD 7 173 24.7 43 0 1 11 11.0 11 0 8 184 23.0 43 0
Gross Yards Att./Completic Completion Pct Had Intercepte PUNTS/AVERAGE NET PUNTING AVG PENALTIES/YARDS FUMBLES/BALL LOS TOUCHDOWNS Rushing Passing Returns * SCORE BY PERIO TEAM OPPONENTS	ons 3 t. ed . ST ODS 9	2135 49/222 63.6 11 50/48.1 50/41.9 63/465 8/5 15 5 10 0 21 22 23 26 44 19	2412 352/233 66.2 6 40/48.4 40/43.2 57/405 9/4 25 9 12 4 Q4 OT PTS 52 0 141 67 0 238	Baringer TEAM OPPONENTS * PUNT RETURNS Douglas Peppers Mar. Jones Bryant TEAM OPPONENTS * KICKOFF RETURNS Montgomery Bryant TEAM OPPONENTS	50 2407 48.1 41.9 5 23 79 0 50 2407 48.1 41.9 5 23 79 0 40 1937 48.4 43.2 5 17 69 0 Ret FC Yds Avg Long TD 8 7 47 5.9 25 0 4 3 26 6.5 18 0 3 1 21 7.0 21 0 1 2 14 14.0 14 0 16 13 108 6.8 25 0 23 12 210 9.1 25 0 No. Yds Avg Long TD 7 173 24.7 43 0 1 11 11.0 11 0 8 184 23.0 43 0 12 281 23.4 42 0
Gross Yards Att./Completic Completion Pct Had Intercepte PUNTS/AVERAGE NET PUNTING AVG PENALTIES/YARDS FUMBLES/BALL LOS TOUCHDOWNS Rushing Passing Returns * SCORE BY PERIO TEAM OPPONENTS	ons 3 t. ed ST ODS 9 5 TD-Ru-Pa	2135 449/222 63.6 11 50/48.1 50/41.9 63/465 8/5 15 5 10 0 21 Q2 Q3 26 44 19 66 79 36	2412 352/233 66.2 6 40/48.4 40/43.2 57/405 9/4 25 9 12 4 Q4 OT PTS 52 0 141 67 0 238 FG S PTS	Baringer TEAM OPPONENTS * PUNT RETURNS Douglas Peppers Mar. Jones Bryant TEAM OPPONENTS * KICKOFF RETURNS Montgomery Bryant TEAM OPPONENTS * TEAM OPPONENTS * FIELD GOALS	50 2407 48.1 41.9 5 23 79 0 50 2407 48.1 41.9 5 23 79 0 40 1937 48.4 43.2 5 17 69 0 Ret FC Yds Avg Long TD 8 7 47 5.9 25 0 4 3 26 6.5 18 0 3 1 21 7.0 21 0 1 2 14 14.0 14 0 16 13 108 6.8 25 0 23 12 210 9.1 25 0 No. Yds Avg Long TD 7 173 24.7 43 0 1 11 11.0 11 0 8 184 23.0 43 0 12 281 23.4 42 0 1-19 20-29 30-39 40-49 50+
Gross Yards Att./Completic Completion Pct Had Intercepte PUNTS/AVERAGE NET PUNTING AVG PENALTIES/YARDS FUMBLES/BALL LOS TOUCHDOWNS Rushing Passing Returns * SCORE BY PERIO TEAM OPPONENTS	ons 3 t. ed . ST ODS 9	2135 449/222 63.6 11 50/48.1 50/41.9 63/465 8/5 15 5 10 0 21 Q2 Q3 26 44 19 66 79 36	2412 352/233 66.2 6 40/48.4 40/43.2 57/405 9/4 25 9 12 4 Q4 OT PTS 52 0 141 67 0 238	Baringer TEAM OPPONENTS * PUNT RETURNS Douglas Peppers Mar. Jones Bryant TEAM OPPONENTS * KICKOFF RETURNS Montgomery Bryant TEAM OPPONENTS	50 2407 48.1 41.9 5 23 79 0 50 2407 48.1 41.9 5 23 79 0 40 1937 48.4 43.2 5 17 69 0 Ret FC Yds Avg Long TD 8 7 47 5.9 25 0 4 3 26 6.5 18 0 3 1 21 7.0 21 0 1 2 14 14.0 14 0 16 13 108 6.8 25 0 23 12 210 9.1 25 0 No. Yds Avg Long TD 7 173 24.7 43 0 1 11 11.0 11 0 8 184 23.0 43 0 12 281 23.4 42 0
Gross Yards Att./Completic Completion Pct Had Intercepte PUNTS/AVERAGE NET PUNTING AVG PENALTIES/YARDS FUMBLES/BALL LOS TOUCHDOWNS Rushing Passing Returns * SCORE BY PERIO TEAM OPPONENTS	ons 3 t. ed ST ODS 9 5 TD-Ru-Pa	2135 449/222 63.6 11 50/48.1 50/41.9 63/465 8/5 15 5 10 0 21 Q2 Q3 26 44 19 66 79 36 4-Rt K-PAT 0 13/13	2412 352/233 66.2 6 40/48.4 40/43.2 57/405 9/4 25 9 12 4 Q4 OT PTS 52 0 141 67 0 238 FG S PTS	Baringer TEAM OPPONENTS * PUNT RETURNS Douglas Peppers Mar. Jones Bryant TEAM OPPONENTS * KICKOFF RETURNS Montgomery Bryant TEAM OPPONENTS * TEAM OPPONENTS * FIELD GOALS	50 2407 48.1 41.9 5 23 79 0 50 2407 48.1 41.9 5 23 79 0 40 1937 48.4 43.2 5 17 69 0 Ret FC Yds Avg Long TD 8 7 47 5.9 25 0 4 3 26 6.5 18 0 3 1 21 7.0 21 0 1 2 14 14.0 14 0 16 13 108 6.8 25 0 23 12 210 9.1 25 0 No. Yds Avg Long TD 7 173 24.7 43 0 1 11 11.0 11 0 8 184 23.0 43 0 12 281 23.4 42 0 1-19 20-29 30-39 40-49 50+
Gross Yards Att./Completic Completion Pct Had Intercepte PUNTS/AVERAGE NET PUNTING AVG PENALTIES/YARDS FUMBLES/BALL LOS TOUCHDOWNS Rushing Passing Returns * SCORE BY PERIOTEAM OPPONENTS * SCORING Ryland	ons 3 t. ed ST ODS 9 2 5 TD-Ru-Pa 0 0 0	2135 49/222 63.6 11 50/48.1 50/41.9 63/465 8/5 15 5 10 0 21 Q2 Q3 66 44 19 66 79 36 18-Rt K-PAT 0 13/13	2412 352/233 66.2 6 40/48.4 40/43.2 57/405 9/4 25 9 12 4 Q4 OT PTS 52 0 141 67 0 238 FG S PTS 12/17 0 49	Baringer TEAM OPPONENTS * PUNT RETURNS Douglas Peppers Mar. Jones Bryant TEAM OPPONENTS * KICKOFF RETURNS Montgomery Bryant TEAM OPPONENTS * FIELD GOALS Ryland	50 2407 48.1 41.9 5 23 79 0 50 2407 48.1 41.9 5 23 79 0 40 1937 48.4 43.2 5 17 69 0 Ret FC Yds Avg Long TD 8 7 47 5.9 25 0 4 3 26 6.5 18 0 3 1 21 7.0 21 0 1 2 14 14.0 14 0 16 13 108 6.8 25 0 23 12 210 9.1 25 0 8 No. Yds Avg Long TD 7 173 24.7 43 0 1 11 11.0 11 0 8 184 23.0 43 0 12 281 23.4 42 0 1-19 20-29 30-39 40-49 50+ 0/ 0 3/ 3 3/ 4 5/ 7 1/ 3
Gross Yards Att./Completic Completion Pct Had Intercepte PUNTS/AVERAGE NET PUNTING AVG PENALTIES/YARDS FUMBLES/BALL LOS TOUCHDOWNS Rushing Passing Returns * SCORE BY PERIO TEAM OPPONENTS * SCORING Ryland Bourne Henry	ons 3 t. ed . ST ODS 9 2 5 TD-Ru-Ps 0 0 0 4 0 4	2135 49/222 63.6 11 50/48.1 50/41.9 63/465 8/5 15 5 10 0 21 Q2 Q3 66 44 19 66 79 36 a-Ret K-PAT 0 13/13	2412 352/233 66.2 66.2 40/48.4 40/43.2 57/405 9/4 25 9 12 4 Q4 OT PTS 52 0 141 67 0 238 FG 8 PTS 12/17 0 49 0 24	Baringer TEAM OPPONENTS * PUNT RETURNS Douglas Peppers Mar. Jones Bryant TEAM OPPONENTS * KICKOFF RETURNS MONTGOMERY BRYANT TEAM OPPONENTS * FIELD GOALS Ryland TEAM OPPONENTS	50 2407 48.1 41.9 5 23 79 0 50 2407 48.1 41.9 5 23 79 0 40 1937 48.4 43.2 5 17 69 0 Ret FC Yds Avg Long TD 8 7 47 5.9 25 0 4 3 26 6.5 18 0 3 1 21 7.0 21 0 1 2 14 14.0 14 0 16 13 108 6.8 25 0 23 12 210 9.1 25 0 No. Yds Avg Long TD 7 173 24.7 43 0 1 11 11.0 11 0 8 184 23.0 43 0 12 281 23.4 42 0 1-19 20-29 30-39 40-49 50+ 0/ 0 3/ 3 3/ 4 5/ 7 1/ 3 0/ 0 5/ 5 8/ 8 1/ 3 6/ 8
Gross Yards Att./Completic Completion Pct Had Intercepte PUNTS/AVERAGE NET PUNTING AVG PENALTIES/YARDS FUMBLES/BALL LOS TOUCHDOWNS Rushing Passing Returns * SCORE BY PERIO TEAM OPPONENTS * SCORING Ryland Bourne Henry Stevenson	ons 3 t. ed . ST ODS 2 5 TD-Ru-Pa 0 0 0 4 0 4 3 0 3 3 3 0	2135 49/222 63.6 11 50/48.1 50/41.9 63/465 8/5 15 5 10 0 21 Q2 Q3 26 44 19 66 79 36 1-Rt K-PAT 0 0 13/13 8 0 8 0	2412 352/233 66.2 640/48.4 40/43.2 57/405 9/4 25 9 12 4 Q4 OT PTS 52 0 141 67 0 238 FG S PTS 12/17 0 49 0 24 0 18	Baringer TEAM OPPONENTS * PUNT RETURNS Douglas Peppers Mar. Jones Bryant TEAM OPPONENTS * KICKOFF RETURNS MONTGOMERY Bryant TEAM OPPONENTS * FIELD GOALS Ryland TEAM OPPONENTS Ryland () (49G) (4	50 2407 48.1 41.9 5 23 79 0 50 2407 48.1 41.9 5 23 79 0 40 1937 48.4 43.2 5 17 69 0 Ret FC Yds Avg Long TD 8 7 47 5.9 25 0 4 3 26 6.5 18 0 3 1 21 7.0 21 0 1 2 14 14.0 14 0 16 13 108 6.8 25 0 23 12 210 9.1 25 0 No. Yds Avg Long TD 7 173 24.7 43 0 1 11 11.0 11 0 8 184 23.0 43 0 12 281 23.4 42 0 1-19 20-29 30-39 40-49 50+ 0/ 0 3/ 3 3/ 4 5/ 7 1/ 3 0/ 0 5/ 5 8/ 8 1/ 3 6/ 8 18G,48N,57N,51G) (29G,52N) (48N)
Gross Yards Att./Completic Completion Pct Had Intercepte PUNTS/AVERAGE NET PUNTING AVG PENALTIES/YARDS FUMBLES/BALL LOS TOUCHDOWNS RUSHING PASSING RETURNS * SCORE BY PERIO TEAM OPPONENTS * SCORING Ryland Bourne Henry Stevenson Elliott	ons 3 t. ed . ST ODS 9 2 5 TD-Ru-Ps 0 0 0 0 4 0 4 3 0 3 3 3 0 2 2 0	2135 49/222 63.6 11 50/48.1 50/41.9 63/465 8/5 15 5 10 0 21	2412 352/233 66.2 6 40/48.4 40/43.2 57/405 9/4 25 9 12 4 Q4 OT PTS 52 0 141 67 0 238 FG S PTS 12/17 0 49 0 24 0 18 0 18	Baringer TEAM OPPONENTS * PUNT RETURNS Douglas Peppers Mar. Jones Bryant TEAM OPPONENTS * KICKOFF RETURNS Montgomery Bryant TEAM OPPONENTS * FIELD GOALS Ryland TEAM OPPONENTS Ryland: () (49G) (4 (43G) (30G, 24G, 49G	50 2407 48.1 41.9 5 23 79 0 50 2407 48.1 41.9 5 23 79 0 40 1937 48.4 43.2 5 17 69 0 Ret FC Yds Avg Long TD 8 7 47 5.9 25 0 4 3 26 6.5 18 0 3 1 21 7.0 21 0 1 2 14 14.0 14 0 16 13 108 6.8 25 0 23 12 210 9.1 25 0 No. Yds Avg Long TD 7 173 24.7 43 0 1 11 11.0 11 0 8 184 23.0 43 0 12 281 23.4 42 0 1-19 20-29 30-39 40-49 50+ 0/ 0 3/ 3 3/ 4 5/ 7 1/ 3 0/ 0 5/ 5 8/ 8 1/ 3 6/ 8 186,48N,57N,51G) (29G,52N) (48N) G) (38G) (43G) (37G,35N,24G)
Gross Yards Att./Completic Completion Pcf Had Intercepte PUNTS/AVERAGE NET PUNTING AVG PENALTIES/YARDS FUMBLES/BALL LOS TOUCHDOWNS Rushing Passing Returns * SCORE BY PERIO TEAM OPPONENTS * SCORING Ryland Bourne Henry Stevenson Elliott P. Brown	ons 3 t. ed ST ODS 2 5 TD-Ru-Pe 0 0 0 4 4 0 4 3 0 3 3 3 0 0 2 2 0 1 0 1	2135 449/222 63.6 11 50/48.1 50/41.9 63/465 8/5 15 5 10 0 21 Q2 Q3 26 44 19 66 79 36 1-Rt K-PAT 0 0 13/13	2412 352/233 66.2 6 40/48.4 40/43.2 57/405 9/4 25 9 12 4 Q4 OT PTS 52 0 141 67 0 238 FG S PTS 12/17 0 49 0 24 0 18 0 18 0 12 0 6	Baringer TEAM OPPONENTS * PUNT RETURNS Douglas Peppers Mar. Jones Bryant TEAM OPPONENTS * KICKOFF RETURNS Montgomery Bryant TEAM OPPONENTS * FIELD GOALS Ryland TEAM OPPONENTS Ryland TEAM OPPONENTS Ryland () (49G) (4 (43G) (30G, 24G, 49G) OPP: (32G, 56G, 48G)	50 2407 48.1 41.9 5 23 79 0 50 2407 48.1 41.9 5 23 79 0 40 1937 48.4 43.2 5 17 69 0 Ret FC Yds Avg Long TD 8 7 47 5.9 25 0 4 3 26 6.5 18 0 3 1 21 7.0 21 0 1 2 14 14.0 14 0 16 13 108 6.8 25 0 23 12 210 9.1 25 0 No. Yds Avg Long TD 7 173 24.7 43 0 1 11 11.0 11 0 8 184 23.0 43 0 12 281 23.4 42 0 1-19 20-29 30-39 40-49 50+ 0/ 0 3/ 3 3/ 4 5/ 7 1/ 3 0/ 0 5/ 5 8/ 8 1/ 3 6/ 8 186,48N,57N,51G) (29G,52N) (48N) 6) (38G) (43G) (37G,35N,24G) 6,51G) (23G,49B,55N) (52G) (23G,
Gross Yards Att./Completic Completion Pct Had Intercepte PUNTS/AVERAGE NET PUNTING AVG PENALTIES/YARDS FUMBLES/BALL LOS TOUCHDOWNS Rushing Passing Returns * SCORE BY PERIO TEAM OPPONENTS * SCORING Ryland Bourne Henry Stevenson Elliott P. Brown Gesicki	ons 3 t. ed . ST ODS 2 TD-Ru-Ps 0 0 4 0 4 3 0 3 3 3 0 0 2 2 0 1 0 1 1 0 1	2135 49/222 63.6 11 50/48.1 50/41.9 63/465 8/5 15 5 10 0 21 Q2 Q3 66 44 19 66 79 36 68 -Rt K-PAT 0 13/13 8 0 0 0 0 0 0 0	2412 352/233 66.2 66.2 40/48.4 40/43.2 57/405 9/4 25 9 12 4 Q4 OT PTS 52 0 141 67 0 238 FG S PTS 12/17 0 49 0 24 0 18 0 18 0 18 0 16 0 6	Baringer TEAM OPPONENTS * PUNT RETURNS Douglas Peppers Mar. Jones Bryant TEAM OPPONENTS * KICKOFF RETURNS Montgomery Bryant TEAM OPPONENTS * FIELD GOALS Ryland TEAM OPPONENTS Ryland: () (49G) (4 (43G) (30G, 24G, 49G OPP: (32G, 56G, 48G 23G, 33G) (54G, 53G)	50 2407 48.1 41.9 5 23 79 0 50 2407 48.1 41.9 5 23 79 0 40 1937 48.4 43.2 5 17 69 0 Ret FC Yds Avg Long TD 8 7 47 5.9 25 0 4 3 26 6.5 18 0 3 1 21 7.0 21 0 1 2 14 14.0 14 0 16 13 108 6.8 25 0 23 12 210 9.1 25 0 5 No. Yds Avg Long TD 7 173 24.7 43 0 1 11 11.0 11 0 8 184 23.0 43 0 1 281 23.4 42 0 1-19 20-29 30-39 40-49 50+ 0/ 0 3/ 3 3/ 4 5/ 7 1/ 3 0/ 0 5/ 5 8/ 8 1/ 3 6/ 8 18G, 48N, 57N, 51G) (29G, 52N) (48N) 15 (38G) (43G) (37G, 35N, 24G) 15 (35G, 49B, 55N) (52G) (23G, (25G, 37G, 30G, 24G) (36G, 42N) (30G)
Gross Yards Att./Completic Completion Pct Had Intercepte PUNTS/AVERAGE NET PUNTING AVG PENALTIES/YARDS FUMBLES/BALL LOS TOUCHDOWNS Rushing Passing Returns * SCORE BY PERIO TEAM OPPONENTS * SCORING Ryland Bourne Henry Stevenson Elliott P. Brown Gesicki Smith-Schuster	ODS	2135 49/222 63.6 11 50/48.1 50/48.1 50/41.9 63/465 8/5 15 5 10 0 21 Q2 Q3 66 44 19 66 79 36 A-Rt K-PAT 0 0 13/13 0 0 0 0 0 0 0 0	2412 352/233 66.2 640/48.4 40/43.2 57/405 9/4 25 9 12 4 Q4 OT PTS 52 0 141 67 0 238 FG S PTS 12/17 0 24 0 18 0 18 0 12 0 6 0 6	Baringer TEAM OPPONENTS * PUNT RETURNS Douglas Peppers Mar. Jones Bryant TEAM OPPONENTS * KICKOFF RETURNS Montgomery Bryant TEAM OPPONENTS * FIELD GOALS Ryland TEAM OPPONENTS Ryland TEAM OPPONENTS Ryland () (49G) (4 (43G) (30G, 24G, 49G) OPP: (32G, 56G, 48G)	50 2407 48.1 41.9 5 23 79 0 50 2407 48.1 41.9 5 23 79 0 40 1937 48.4 43.2 5 17 69 0 Ret FC Yds Avg Long TD 8 7 47 5.9 25 0 4 3 26 6.5 18 0 3 1 21 7.0 21 0 1 2 14 14.0 14 0 16 13 108 6.8 25 0 23 12 210 9.1 25 0 5 No. Yds Avg Long TD 7 173 24.7 43 0 1 11 11.0 11 0 8 184 23.0 43 0 1 281 23.4 42 0 1-19 20-29 30-39 40-49 50+ 0/ 0 3/ 3 3/ 4 5/ 7 1/ 3 0/ 0 5/ 5 8/ 8 1/ 3 6/ 8 18G, 48N, 57N, 51G) (29G, 52N) (48N) 15 (38G) (43G) (37G, 35N, 24G) 15 (35G, 49B, 55N) (52G) (23G, (25G, 37G, 30G, 24G) (36G, 42N) (30G)
Gross Yards Att./Completic Completion Pct Had Intercepte PUNTS/AVERAGE NET PUNTING AVG PENALTIES/YARDS FUMBLES/BALL LOS TOUCHDOWNS Rushing Passing Returns * SCORE BY PERIO TEAM OPPONENTS * SCORING Ryland Bourne Henry Stevenson Elliott P. Brown Gesicki Smith-Schuster Judon	ODS C TD-Ru-Pa 0 0 0 4 0 4 3 0 3 3 3 0 2 2 0 1 0 1 1 0 1 1 0 0	2135 49/222 63.6 11 50/48.1 50/41.9 63/465 8/5 15 5 10 0 21 Q2 Q3 26 44 19 36 79 36 1-Rt K-PAT 0 0 13/13 3 0 0 0 0 0 0 0 0 0	2412 352/233 66.2 640/48.4 40/43.2 57/405 9/4 25 9 12 4 Q4 OT PTS 52 0 141 67 0 238 FG S PTS 12/17 0 49 0 18 0 18 0 18 0 18 0 12 0 6 0 6 0 6 0 6	Baringer TEAM OPPONENTS * PUNT RETURNS Douglas Peppers Mar. Jones Bryant TEAM OPPONENTS * KICKOFF RETURNS Montgomery Bryant TEAM OPPONENTS * FIELD GOALS Ryland TEAM OPPONENTS Ryland: () (49G) (4 (43G) (30G, 24G, 49G OPP: (32G, 56G, 48G 23G, 33G) (54G, 53G)	50 2407 48.1 41.9 5 23 79 0 50 2407 48.1 41.9 5 23 79 0 40 1937 48.4 43.2 5 17 69 0 Ret FC Yds Avg Long TD 8 7 47 5.9 25 0 4 3 26 6.5 18 0 3 1 21 7.0 21 0 1 2 14 14.0 14 0 16 13 108 6.8 25 0 23 12 210 9.1 25 0 5 No. Yds Avg Long TD 7 173 24.7 43 0 1 11 11.0 11 0 8 184 23.0 43 0 1 281 23.4 42 0 1-19 20-29 30-39 40-49 50+ 0/ 0 3/ 3 3/ 4 5/ 7 1/ 3 0/ 0 5/ 5 8/ 8 1/ 3 6/ 8 18G, 48N, 57N, 51G) (29G, 52N) (48N) 15 (38G) (43G) (37G, 35N, 24G) 15 (35G, 49B, 55N) (52G) (23G, (25G, 37G, 30G, 24G) (36G, 42N) (30G)
Gross Yards Att./Completic Completion Pct Had Intercepte PUNTS/AVERAGE NET PUNTING AVG PENALTIES/YARDS FUMBLES/BALL LOS TOUCHDOWNS Rushing Passing Returns * SCORE BY PERIO TEAM OPPONENTS * SCORING Ryland Bourne Henry Stevenson Elliott P. Brown Gesicki Smith-Schuster Judon TEAM	ODS (2) 5TD-Ru-Pa 0 0 0 0 4 0 4 3 0 3 3 3 0 0 2 2 0 0 1 0 1 1 0 1 0 0 0 15 5 10	2135 49/222 63.6 11 50/48.1 50/41.9 63/465 8/5 15 5 10 0 21	2412 352/233 66.2 6 40/48.4 40/43.2 57/405 9/4 25 9 12 4 Q4 OT PTS 52 0 141 67 0 238 FG S PTS 12/17 0 49 0 24 0 18 0 18 0 18 0 12 0 6 0 6 0 6 0 6 1 2 12/17 1 141	Baringer TEAM OPPONENTS * PUNT RETURNS Douglas Peppers Mar. Jones Bryant TEAM OPPONENTS * KICKOFF RETURNS Montgomery Bryant TEAM OPPONENTS * FIELD GOALS Ryland TEAM OPPONENTS Ryland: () (49G) (4 (43G) (30G, 24G, 49G OPP: (32G, 56G, 48G 23G, 33G) (54G, 53G)	50 2407 48.1 41.9 5 23 79 0 50 2407 48.1 41.9 5 23 79 0 40 1937 48.4 43.2 5 17 69 0 Ret FC Yds Avg Long TD 8 7 47 5.9 25 0 4 3 26 6.5 18 0 3 1 21 7.0 21 0 1 2 14 14.0 14 0 16 13 108 6.8 25 0 23 12 210 9.1 25 0 5 No. Yds Avg Long TD 7 173 24.7 43 0 1 11 11.0 11 0 8 184 23.0 43 0 1 281 23.4 42 0 1-19 20-29 30-39 40-49 50+ 0/ 0 3/ 3 3/ 4 5/ 7 1/ 3 0/ 0 5/ 5 8/ 8 1/ 3 6/ 8 18G, 48N, 57N, 51G) (29G, 52N) (48N) 15 (38G) (43G) (37G, 35N, 24G) 15 (35G, 49B, 55N) (52G) (23G, (25G, 37G, 30G, 24G) (36G, 42N) (30G)
Gross Yards Att./Completic Completion Pct Had Intercepte PUNTS/AVERAGE NET PUNTING AVG PENALTIES/YARDS FUMBLES/BALL LOS TOUCHDOWNS Rushing Passing Returns * SCORE BY PERIO TEAM OPPONENTS * SCORING Ryland Bourne Henry Stevenson Elliott P. Brown Gesicki Smith-Schuster Judon TEAM OPPONENTS	ons 3 t. ed ST ODS 9 2 5 TD-Ru-Ps 0 0 0 0 4 0 4 3 0 3 3 3 0 2 2 0 0 1 0 1 1 0 1 1 0 1 0 0 0 15 5 10 25 9 12	2135 449/222 63.6 11 50/48.1 50/41.9 63/465 8/5 15 5 10 0 21	2412 352/233 66.2 640/48.4 40/43.2 57/405 9/4 25 9 12 4 Q4 OT PTS 52 0 141 67 0 238 FG S PTS 12/17 0 49 0 18 0 18 0 18 0 18 0 12 0 6 0 6 0 6 0 6	Baringer TEAM OPPONENTS * PUNT RETURNS Douglas Peppers Mar. Jones Bryant TEAM OPPONENTS * KICKOFF RETURNS Montgomery Bryant TEAM OPPONENTS * FIELD GOALS Ryland TEAM OPPONENTS Ryland: () (49G) (4 (43G) (30G, 24G, 49G OPP: (32G, 56G, 48G 23G, 33G) (54G, 53G)	50 2407 48.1 41.9 5 23 79 0 50 2407 48.1 41.9 5 23 79 0 40 1937 48.4 43.2 5 17 69 0 Ret FC Yds Avg Long TD 8 7 47 5.9 25 0 4 3 26 6.5 18 0 3 1 21 7.0 21 0 1 2 14 14.0 14 0 16 13 108 6.8 25 0 23 12 210 9.1 25 0 5 No. Yds Avg Long TD 7 173 24.7 43 0 1 11 11.0 11 0 8 184 23.0 43 0 1 281 23.4 42 0 1-19 20-29 30-39 40-49 50+ 0/ 0 3/ 3 3/ 4 5/ 7 1/ 3 0/ 0 5/ 5 8/ 8 1/ 3 6/ 8 18G, 48N, 57N, 51G) (29G, 52N) (48N) 15 (38G) (43G) (37G, 35N, 24G) 15 (35G, 49B, 55N) (52G) (23G, (25G, 37G, 30G, 24G) (36G, 42N) (30G)
Gross Yards Att./Completic Completion Pct Had Intercepte PUNTS/AVERAGE NET PUNTING AVG PENALTIES/YARDS FUMBLES/BALL LOS TOUCHDOWNS Rushing Passing Returns * SCORE BY PERIO TEAM OPPONENTS * SCORING Ryland Bourne Henry Stevenson Elliott P. Brown Gesicki Smith-Schuster Judon TEAM	ons 3 t. ed ST ODS 9 2 5 TD-Ru-Ps 0 0 0 0 4 0 4 3 0 3 3 3 0 2 2 0 0 1 0 1 1 0 1 1 0 1 0 0 0 15 5 10 25 9 12	2135 449/222 63.6 11 50/48.1 50/41.9 63/465 8/5 15 5 10 0 21	2412 352/233 66.2 6 40/48.4 40/43.2 57/405 9/4 25 9 12 4 Q4 OT PTS 52 0 141 67 0 238 FG S PTS 12/17 0 49 0 24 0 18 0 18 0 18 0 12 0 6 0 6 0 6 0 6 1 2 12/17 1 141	Baringer TEAM OPPONENTS * PUNT RETURNS Douglas Peppers Mar. Jones Bryant TEAM OPPONENTS * KICKOFF RETURNS Montgomery Bryant TEAM OPPONENTS * FIELD GOALS Ryland TEAM OPPONENTS Ryland: () (49G) (4 (43G) (30G, 24G, 49G OPP: (32G, 56G, 48G 23G, 33G) (54G, 53G)	50 2407 48.1 41.9 5 23 79 0 50 2407 48.1 41.9 5 23 79 0 40 1937 48.4 43.2 5 17 69 0 Ret FC Yds Avg Long TD 8 7 47 5.9 25 0 4 3 26 6.5 18 0 3 1 21 7.0 21 0 1 2 14 14.0 14 0 16 13 108 6.8 25 0 23 12 210 9.1 25 0 5 No. Yds Avg Long TD 7 173 24.7 43 0 1 11 11.0 11 0 8 184 23.0 43 0 1 281 23.4 42 0 1-19 20-29 30-39 40-49 50+ 0/ 0 3/ 3 3/ 4 5/ 7 1/ 3 0/ 0 5/ 5 8/ 8 1/ 3 6/ 8 18G, 48N, 57N, 51G) (29G, 52N) (48N) 15 (38G) (43G) (37G, 35N, 24G) 15 (35G, 49B, 55N) (52G) (23G, (25G, 37G, 30G, 24G) (36G, 42N) (30G)
Gross Yards Att./Completic Completion Pct Had Intercepte FUNTS/AVERAGE NET PUNTING AVG PENALTIES/YARDS FUMBLES/BALL LOS TOUCHDOWNS Rushing Passing Returns * SCORE BY PERIO TEAM OPPONENTS * SCORING Ryland Bourne Henry Stevenson Elliott P. Brown Gesicki Smith-Schuster Judon TEAM OPPONENTS 2-Pt Conv: TM 0-	ODS	2135 49/222 63.6 11 50/48.1 50/41.9 63/465 8/5 15 5 10 0 21 Q2 Q3 66 44 19 66 79 36 68 -Rt K-PAT 0 13/13 8 0 0 0 0 0 0 0 0 0 1 0 0 1 0 0 2 0 0 1 0 0 1 0 0 2 0 0 2 0 0 3 0 0 4 0 0 6 0 0 6 0 0 7 0 0 8	2412 352/233 66.2 66.2 40/48.4 40/43.2 57/405 9/4 25 9 12 4 Q4 OT PTS 52 0 141 67 0 238 FG S PTS 12/17 0 49 0 24 0 18 0 18 0 12 0 6 0 6 0 6 1 2 12/17 1 141 20/24 1 238	Baringer TEAM OPPONENTS * PUNT RETURNS Douglas Peppers Mar. Jones Bryant TEAM OPPONENTS * KICKOFF RETURNS Montgomery Bryant TEAM OPPONENTS * FIELD GOALS Ryland TEAM OPPONENTS Ryland: () (49G) (4 (43G) (30G, 24G, 49G OPP: (32G, 56G, 48G 23G, 33G) (57N, 51G	50 2407 48.1 41.9 5 23 79 0 50 2407 48.1 41.9 5 23 79 0 40 1937 48.4 43.2 5 17 69 0 Ret FC Yds Avg Long TD 8 7 47 5.9 25 0 4 3 26 6.5 18 0 3 1 21 7.0 21 0 1 2 14 14.0 14 0 16 13 108 6.8 25 0 23 12 210 9.1 25 0 5 No. Yds Avg Long TD 7 173 24.7 43 0 1 11 11.0 11 0 8 184 23.0 43 0 1 281 23.4 42 0 1-19 20-29 30-39 40-49 50+ 0/ 0 3/ 3 3/ 4 5/ 7 1/ 3 0/ 0 5/ 5 8/ 8 1/ 3 6/ 8 18G, 48N, 57N, 51G) (29G, 52N) (48N) 15 (38G) (43G) (37G, 35N, 24G) 15 (35G, 49B, 55N) (52G) (23G, (25G, 37G, 30G, 24G) (36G, 42N) (30G)
Gross Yards Att./Completic Completion Pct Had Intercepte FUNTS/AVERAGE NET PUNTING AVG PENALTIES/YARDS FUMBLES/BALL LOS TOUCHDOWNS Rushing Passing Returns * SCORE BY PERIO TEAM OPPONENTS * SCORING Ryland Bourne Henry Stevenson Elliott P. Brown Gesicki Smith-Schuster Judon TEAM OPPONENTS 2-Pt Conv: TM 0-	ODS	2135 49/222 63.6 11 50/48.1 50/41.9 63/465 8/5 15 5 10 0 21 Q2 Q3 66 44 19 66 79 36 68 -Rt K-PAT 0 13/13 8 0 0 0 0 0 0 0 0 0 1 0 0 1 0 0 2 0 0 1 0 0 1 0 0 2 0 0 2 0 0 3 0 0 4 0 0 6 0 0 6 0 0 7 0 0 8	2412 352/233 66.2 640/48.4 40/43.2 57/405 9/4 25 9 12 4 Q4 OT PTS 52 0 141 67 0 238 FG S PTS 12/17 0 48 0 18 0 18 0 12 0 6 0 6 0 6 1 2 12/17 1 141 20/24 1 238 ey 3, Uche 2,	Baringer TEAM OPPONENTS * PUNT RETURNS Douglas Peppers Mar. Jones Bryant TEAM OPPONENTS * KICKOFF RETURNS Montgomery Bryant TEAM OPPONENTS * FIELD GOALS Ryland TEAM OPPONENTS Ryland: () (49G) (4 (43G) (30G, 24G, 49G OPP: (32G, 56G, 48G 23G, 33G) (57N, 51G Wise 2, Bryant 1,	50 2407 48.1 41.9 5 23 79 0 50 2407 48.1 41.9 5 23 79 0 40 1937 48.4 43.2 5 17 69 0 Ret FC Yds Avg Long TD 8 7 47 5.9 25 0 4 3 26 6.5 18 0 3 1 21 7.0 21 0 1 2 14 14.0 14 0 16 13 108 6.8 25 0 23 12 210 9.1 25 0 5 No. Yds Avg Long TD 7 173 24.7 43 0 1 11 11.0 11 0 8 184 23.0 43 0 1 281 23.4 42 0 1-19 20-29 30-39 40-49 50+ 0/ 0 3/ 3 3/ 4 5/ 7 1/ 3 0/ 0 3/ 3 3/ 4 5/ 7 1/ 3 0/ 0 5/ 5 8/ 8 1/ 3 6/ 8 18G, 48N, 57N, 51G) (29G, 52N) (48N) (3) (38G) (43G) (37G, 35N, 24G) (5, 51G) (23G, 49B, 55N) (52G) (23G, (25G, 37G, 30G, 24G) (36G, 42N) (30G)
Gross Yards Att./Completic Completion Pct Had Intercept Had Intercept PUNTS/AVERAGE NET PUNTING AVG PENALTIES/YARDS FUMBLES/BALL LOG TOUCHDOWNS Rushing Passing Returns * SCORE BY PERIO TEAM OPPONENTS * SCORING Ryland Bourne Henry Stevenson Elliott P. Brown Gesicki Smith-Schuster Judon TEAM OPPONENTS 2-Pt Conv: TM 0- SACKS: Judon 4, * PASSING	ODS	2135 49/222 63.6 11 50/48.1 50/48.1 50/41.9 63/465 8/5 15 5 10 0 21 Q2 Q3 26 44 19 66 79 36 8-Rt K-PAT 0 0 13/13 0 0 0 0 0 0 0 0 0 0 1 0 0	2412 352/233 66.2 66.2 40/48.4 40/43.2 57/405 9/4 25 9 12 4 Q4 OT PTS 52 0 141 67 0 238 FG S PTS 12/17 0 49 0 18 0 18 0 12 0 6 0 6 0 6 0 6 1 2 12/17 1 141 20/24 1 238 ey 3, Uche 2, p Yds Cmp%	Baringer TEAM OPPONENTS * PUNT RETURNS Douglas Peppers Mar. Jones Bryant TEAM OPPONENTS * KICKOFF RETURNS MONTGOMERY Bryant TEAM OPPONENTS * FIELD GOALS Ryland TEAM OPPONENTS Ryland: () (49G) (4 (43G) (30G, 24G, 49G OPP: (32G, 56G, 48G OPP: (32G, 56G, 48G C3G, 33G) (54G, 53G) (37G, 30G) (57N, 51G Wise 2, Bryant 1, Yds/Att TD TD% I	50 2407 48.1 41.9 5 23 79 0 50 2407 48.1 41.9 5 23 79 0 40 1937 48.4 43.2 5 17 69 0 Ret FC Yds Avg Long TD 8 7 47 5.9 25 0 4 3 26 6.5 18 0 3 1 21 7.0 21 0 1 2 14 14.0 14 0 16 13 108 6.8 25 0 23 12 210 9.1 25 0 5 No. Yds Avg Long TD 7 173 24.7 43 0 1 11 11.0 11 0 8 184 23.0 43 0 12 281 23.4 42 0 1-19 20-29 30-39 40-49 50+ 0/ 0 3/ 3 3/ 4 5/ 7 1/ 3 0/ 0 5/ 5 8/ 8 1/ 3 6/ 8 186,48N,57N,51G) (29G,52N) (48N) 6) (38G) (43G) (37G,35N,24G) 5,51G) (23G,49B,55N) (52G) (23G,65) (25G,37G,30G,24G) (36G,42N) (30G) Dugger 1, Gonzalez 1, Ja. Tavai 1, TM Int Int% Long Sack/Lost Rating
Gross Yards Att./Completic Completion Pct Had Intercept Had Intercept PUNTS/AVERAGE NET PUNTING AVG PENALTIES/YARDS FUMBLES/BALL LOG TOUCHDOWNS Rushing Passing Returns * SCORE BY PERIO TEAM OPPONENTS * SCORING Ryland Bourne Henry Stevenson Elliott P. Brown Gesicki Smith-Schuster Judon TEAM OPPONENTS 2-Pt Conv: TM OSACKS: Judon 4, * PASSING Mac Jones	ODS	2135 49/222 63.6 11 50/48.1 50/41.9 63/465 8/5 15 5 10 0 21	2412 352/233 66.2 6 40/48.4 40/43.2 57/405 9/4 25 9 12 4 Q4 OT PTS 52 0 141 67 0 238 FG S PTS 12/17 0 49 0 24 0 18 0 18 0 18 0 18 0 12 0 6 0 6 1 2 12/17 1 141 20/24 1 238 ey 3, Uche 2, p Yds Cmp% 12 2031 65.4	Baringer TEAM OPPONENTS * PUNT RETURNS Douglas Peppers Mar. Jones Bryant TEAM OPPONENTS * KICKOFF RETURNS MONTGOMERY Bryant TEAM OPPONENTS * FIELD GOALS Ryland TEAM OPPONENTS Ryland () (49G) (4 (43G) (30G, 24G, 49G OPP: (32G, 56G, 48G 23G, 33G) (54G, 53G) (37G, 30G) (57N, 51G Wise 2, Bryant 1, Yds/Att TD TD% I 6.27 10 3.1 1	50 2407 48.1 41.9 5 23 79 0 50 2407 48.1 41.9 5 23 79 0 40 1937 48.4 43.2 5 17 69 0 Ret FC Yds Avg Long TD 8 7 47 5.9 25 0 4 3 26 6.5 18 0 3 1 21 7.0 21 0 1 2 14 14.0 14 0 16 13 108 6.8 25 0 23 12 210 9.1 25 0 8 No. Yds Avg Long TD 7 173 24.7 43 0 1 11 11.0 11 0 8 184 23.0 43 0 12 281 23.4 42 0 1-19 20-29 30-39 40-49 50+ 0/ 0 3/ 3 3/ 4 5/ 7 1/ 3 0/ 0 5/ 5 8/ 8 1/ 3 6/ 8 18G,48N,57N,51G) (29G,52N) (48N) 5) (38G) (43G) (37G,35N,24G) 6,51G) (23G,49B,55N) (52G) (23G, (25G,37G,30G,24G) (36G,42N) (30G) 5) Dugger 1, Gonzalez 1, Ja. Tavai 1, TM Int Int% Long Sack/Lost Rating 0 3.1 58t 21/ 127 80.2
Gross Yards Att./Completic Completion Pct Had Intercepte PUNTS/AVERAGE NET PUNTING AVG PENALTIES/YARDS FUMBLES/BALL LOS TOUCHDOWNS Rushing Passing Returns * SCORE BY PERIO TEAM OPPONENTS * SCORING Ryland Bourne Henry Stevenson Elliott P. Brown Gesicki Smith-Schuster Judon TEAM OPPONENTS 2-Pt Conv: TM O SACKS: Judon 4, * PASSING Mac Jones Zappe	ODS	2135 49/222 63.6 11 50/48.1 50/41.9 63/465 8/5 15 5 10 0 21	2412 352/233 66.2 6 40/48.4 40/43.2 57/405 9/4 25 9 12 4 Q4 OT PTS 52 0 141 67 0 238 FG S PTS 12/17 0 49 0 24 0 18 0 18 0 18 0 12 0 6 0 6 0 6 0 6 1 2 12/17 1 141 20/24 1 238 ey 3, Uche 2, P Yds Cmp% 12 2031 65.4 10 104 40.0	Baringer TEAM OPPONENTS * PUNT RETURNS Douglas Peppers Mar. Jones Bryant TEAM OPPONENTS * KICKOFF RETURNS Montgomery Bryant TEAM OPPONENTS * FIELD GOALS Ryland TEAM OPPONENTS Ryland (43G) (30G, 24G, 49G OPP: (32G, 56G, 48G 23G, 33G) (57N, 51G Wise 2, Bryant 1, Yds/Att TD TD% I 6.27 10 3.1 1 4.16 0 0.0	50 2407 48.1 41.9 5 23 79 0 50 2407 48.1 41.9 5 23 79 0 40 1937 48.4 43.2 5 17 69 0 Ret FC Yds Avg Long TD 8 7 47 5.9 25 0 4 3 26 6.5 18 0 3 1 21 7.0 21 0 1 2 14 14.0 14 0 16 13 108 6.8 25 0 23 12 210 9.1 25 0 No. Yds Avg Long TD 7 173 24.7 43 0 1 11 11.0 11 0 8 184 23.0 43 0 12 281 23.4 42 0 1-19 20-29 30-39 40-49 50+ 0/ 0 3/ 3 3/ 4 5/ 7 1/ 3 0/ 0 3/ 3 3/ 4 5/ 7 1/ 3 0/ 0 5/ 5 8/ 8 1/ 3 6/ 8 186,48N,57N,51G) (29G,52N) (48N) 6) (38G) (43G) (37G,35N,24G) 6,51G) (23G,49B,55N) (52G) (23G,(25G,37G,30G,24G) (36G,42N) (30G) Dugger 1, Gonzalez 1, Ja. Tavai 1, TM Int Int* Long Sack/Lost Rating 0 3.1 58t 21/ 127 80.2 1 4.0 22 1/ 7 36.1
Gross Yards Att./Completic Completion Pct Had Intercept Had Intercept PUNTS/AVERAGE NET PUNTING AVG PENALTIES/YARDS FUMBLES/BALL LOS TOUCHDOWNS Rushing Passing Returns * SCORE BY PERION TEAM OPPONENTS * SCORING Ryland Bourne Henry Stevenson Elliott P. Brown Gesicki Smith-Schuster Judon TEAM OPPONENTS 2-Pt Conv: TM OSACKS: Judon 4, * PASSING Mac Jones Zappe Cunningham	ODS	2135 49/222 63.6 11 50/48.1 50/48.1 50/41.9 63/465 8/5 15 5 10 0 21 Q2 Q3 66 44 19 66 79 36 68 -Rt K-PAT 0 0 13/13 1 0 0 0 0 0 0 0 0 0 1 0 1 0 2 0 1 0 2 0 3 0 4 0 4 2 2 2 3 3 2 2 2 3 3 , Bentl Att Cm 3 2 4 2 2 5 0 0	2412 352/233 66.2 66.2 40/48.4 40/43.2 57/405 9/4 25 9 12 4 Q4 OT PTS 52 0 141 67 0 238 FG S PTS 12/17 0 49 0 24 0 18 0 18 0 18 0 18 0 18 0 18 0 18 0 18	Baringer TEAM OPPONENTS * PUNT RETURNS Douglas Peppers Mar. Jones Bryant TEAM OPPONENTS * KICKOFF RETURNS Montgomery Bryant TEAM OPPONENTS * FIELD GOALS Ryland TEAM OPPONENTS Ryland: () (49G) (4 (43G) (30G, 24G, 49G OPP: (32G, 56G, 48G 23G, 33G) (57N, 51G Wise 2, Bryant 1, Yds/Att TD TD% I 6.27 10 3.1 1 4.16 0 0.0 0	50 2407 48.1 41.9 5 23 79 0 50 2407 48.1 41.9 5 23 79 0 40 1937 48.4 43.2 5 17 69 0 Ret FC Yds Avg Long TD 8 7 47 5.9 25 0 4 3 26 6.5 18 0 3 1 21 7.0 21 0 1 2 14 14.0 14 0 16 13 108 6.8 25 0 23 12 210 9.1 25 0 8 No. Yds Avg Long TD 7 173 24.7 43 0 1 11 11.0 11 0 8 184 23.0 43 0 1 281 23.4 42 0 1-19 20-29 30-39 40-49 50+ 0/ 0 3/ 3 3/ 4 5/ 7 1/ 3 0/ 0 3/ 3 3/ 4 5/ 7 1/ 3 0/ 0 3/ 3 3/ 4 5/ 7 1/ 3 0/ 0 3/ 3 3/ 4 5/ 7 1/ 3 0/ 0 3/ 3 3/ 4 5/ 7 1/ 3 0/ 0 3/ 3 3/ 4 5/ 7 1/ 3 0/ 0 3/ 3 3/ 4 5/ 7 1/ 3 0/ 0 3/ 3 3/ 4 5/ 7 1/ 3 0/ 0 3/ 3 3/ 4 5/ 7 1/ 3 0/ 0 3/ 3 3/ 4 5/ 7 1/ 3 0/ 0 3/ 3 3/ 4 5/ 7 1/ 3 0/ 0 3/ 3 3/ 4 5/ 7 1/ 3 0/ 0 3/ 3 3/ 4 5/ 7 1/ 3 0/ 0 3/ 3 3/ 4 5/ 7 1/ 3 0/ 0 3/ 3 3/ 4 5/ 7 1/ 3 0/ 0 3/ 3 3/ 4 5/ 7 1/ 3 0/ 0 5/ 5 8/ 8 1/ 3 6/ 8 18G, 48N, 57N, 51G) (29G, 52N) (48N) 19 (38G) (43G) (37G, 35N, 24G) 10 (35G, 49B, 55N) (52G) (23G, (25G, 37G, 30G, 24G) (36G, 42N) (30G) 3) Dugger 1, Gonzalez 1, Ja. Tavai 1, TM Int Int% Long Sack/Lost Rating 0 3.1 58t 21/ 127 80.2 1 4.0 22 1/ 7 36.1 0 1/ 5
Gross Yards Att./Completic Completion Pct Had Intercepte PUNTS/AVERAGE NET PUNTING AVG PENALTIES/YARDS FUMBLES/BALL LOS TOUCHDOWNS Rushing Passing Returns * SCORE BY PERIO TEAM OPPONENTS * SCORING Ryland Bourne Henry Stevenson Elliott P. Brown Gesicki Smith-Schuster Judon TEAM OPPONENTS 2-Pt Conv: TM O SACKS: Judon 4, * PASSING Mac Jones Zappe	ODS	2135 49/222 63.6 11 50/48.1 50/41.9 63/465 8/5 15 5 10 0 21	2412 352/233 66.2 6 40/48.4 40/43.2 57/405 9/4 25 9 12 4 Q4 OT PTS 52 0 141 67 0 238 FG S PTS 12/17 0 49 0 24 0 18 0 18 0 18 0 12 0 6 0 6 0 6 0 6 1 2 12/17 1 141 20/24 1 238 ey 3, Uche 2, P Yds Cmp% 12 2031 65.4 10 104 40.0	Baringer TEAM OPPONENTS * PUNT RETURNS Douglas Peppers Mar. Jones Bryant TEAM OPPONENTS * KICKOFF RETURNS Montgomery Bryant TEAM OPPONENTS * FIELD GOALS Ryland TEAM OPPONENTS Ryland: () (49G) (4 (43G) (30G, 24G, 49G OPP: (32G, 56G, 48G 23G, 33G) (57N, 51G Wise 2, Bryant 1, Yds/Att TD TD* I 6.27 10 3.1 1 4.16 0 0.0 0 6.12 10 2.9 1	50 2407 48.1 41.9 5 23 79 0 50 2407 48.1 41.9 5 23 79 0 40 1937 48.4 43.2 5 17 69 0 Ret FC Yds Avg Long TD 8 7 47 5.9 25 0 4 3 26 6.5 18 0 3 1 21 7.0 21 0 1 2 14 14.0 14 0 16 13 108 6.8 25 0 23 12 210 9.1 25 0 5 No. Yds Avg Long TD 7 173 24.7 43 0 1 11 11.0 11 0 8 184 23.0 43 0 1 281 23.4 42 0 1-19 20-29 30-39 40-49 50+ 0/ 0 3/ 3 3/ 4 5/ 7 1/ 3 0/ 0 3/ 3 3/ 4 5/ 7 1/ 3 0/ 0 3/ 3 3/ 4 5/ 7 1/ 3 0/ 0 5/ 5 8/ 8 1/ 3 6/ 8 88G, 48N, 57N, 51G) (29G, 52N) (48N) 65, 51G) (23G, 49B, 55N) (52G) (23G, (25G, 37G, 30G, 24G) (36G, 42N) (30G) 65) Dugger 1, Gonzalez 1, Ja. Tavai 1, TM Int Int* Long Sack/Lost Rating 0 3.1 58t 21/ 127 80.2 1 4.0 22 1/ 7 36.1 0 1/ 5 11 3.2 58t 23/ 139 77.0

WWW.PATRIOTS.COM **PATRIOTS**



2023 Defensive Statistics

PLAYER TACKLES		S		SACKS		IN	TERCE	PTIO	NS		FUM	BLES			SP	. TEA	MS		
Name	П	UT	Α	S	Yds	QH	Int	Yds	TD	PD	FF	FR	Yds	TD	π	UT	Α	FF	FR
Ja'Whaun Bentley	68	35	33	3.0	13.0	7	0	0	0	3	0	0	0	0	0	0	0	0	0
Kyle Dugger	65	45	20	1.0	6.0	2	2	35	0	4	0	0	0	0	2	1	1	0	0
Jahlani Tavai	60	34	26	1.0	9.0	3	1	0	0	4	1	0	0	0	1	1	0	0	0
Jabrill Peppers	56	38	18	0.0	0.0	1	1	1	0	6	1	0	0	0	3	2	1	0	0
Myles Bryant	50	42	8	1.0	6.0	1	1	6	0	3	2	0	0	0	0	0	0	0	0
Davon Godchaux	39	17	22	0.0	0.0	1	0	0	0	0	0	1	0	0	0	0	0	0	0
Deatrich Wise Jr.	37	15	22	2.0	22.0	3	0	0	0	1	0	0	0	0	0	0	0	0	0
Anfernee Jennings	35	25	10	0.0	0.0	1	0	0	0	0	0	1	0	0	0	0	0	0	0
Christian Barmore	27	17	10	3.0	25.0	6	0	0	0	5	0	0	0	0	0	0	0	0	0
Lawrence Guy Sr.	21	9	12	0.0	0.0	0	0	0	0	1	0	0	0	0	0	0	0	0	0
Jonathan Jones	20	16	4	0.0	0.0	0	0	0	0	3	0	0	0	0	0	0	0	0	0
Jalen Mills	18	11	7	0.0	0.0	0	0	0	0	0	0	0	0	0	0	0	0	0	0
Christian Gonzalez	17	14	3	1.0	8.0	1	1	0	0	3	0	0	0	0	0	0	0	0	0
Mack Wilson Sr.	17	10	7	0.0	0.0	0	0	0	0	0	1	0	0	0	2	1	1	0	0
Shaun Wade	16	15	1	0.0	0.0	0	0	0	0	1	0	0	0	0	0	0	0	0	0
J.C. Jackson	14	12	2	0.0	0.0	0	0	0	0	3	0	0	0	0	0	0	0	0	0
Adrian Phillips	13	8	5	0.0	0.0	0	0	0	0	0	0	0	0	0	4	2	2	0	0
Matthew Judon	13	10	3	4.0	25.0	9	0	0	0	0	0	0	0	0	0	0	0	0	0
Jack Jones	12	8	4	0.0	0.0	1	0	0	0	1	0	0	0	0	0	0	0	0	0
Marte Mapu	11	7	4	0.0	0.0	0	0	0	0	0	0	0	0	0	2	1	1	0	0
Keion White	8	4	4	0.0	0.0	0	0	0	0	1	0	0	0	0	0	0	0	0	0
Josh Uche	6	5	1	2.0	10.0	4	0	0	0	0	0	0	0	0	0	0	0	0	0
Marcus Jones	5	4	1	0.0	0.0	0	0	0	0	0	0	1	0	0	0	0	0	0	0
Sam Roberts	4	2	2	0.0	0.0	0	0	0	0	0	0	0	0	0	0	0	0	0	0
Daniel Ekuale	3	2	1	0.0	0.0	0	0	0	0	0	1	0	0	0	0	0	0	0	0
Ameer Speed	2	2	0	0.0	0.0	0	0	0	0	0	0	0	0	0	1	1	0	0	0
Jeremiah Pharms Jr.	2	1	1	0.0	0.0	0	0	0	0	0	0	0	0	0	0	0	0	0	0
Calvin Munson	1	1	0	0.0	0.0	0	0	0	0	0	0	0	0	0	0	0	0	0	0
Chris Board	0	0	0	0.0	0.0	0	0	0	0	0	0	0	0	0	5	4	1	0	0
Ty Montgomery II	0	0	0	0.0	0.0	0	0	0	0	0	0	0	0	0	5	4	1	0	0
Matthew Slater	0	0	0	0.0	0.0	0	0	0	0	0	0	0	0	0	2	2	0	0	0
Joe Cardona	0	0	0	0.0	0.0	0	0	0	0	0	0	0	0	0	1	1	0	0	0
Pharaoh Brown	0	0	0	0.0	0.0	0	0	0	0	0	0	0	0	0	2	1	1	0	0
Brenden Schooler	0	0	0	0.0	0.0	0	0	0	0	0	0	1	0	0	11	9	2	0	0
	640	409	231	18.0	124.0	40	6	42	0	39	6	4	0	0	41	30	11	0	0

FUMBLES	- LOS	Г (8-5)		
			Own	
	No.	Lost	Rec	O.B.
Ezekiel Elliott	1	1	0	0
Demario Douglas	1	1	0	0
Kendrick Bourne	1	1	0	0
Mac Jones	2	2	0	0
Jabrill Peppers	1	0	0	1
Hunter Henry	1	0	0	0
David Andrews	0	0	0	1
Marcus Jones	1	0	0	1
	8	5	0	3

	KEY
TT-Total Tackles	Int/Yds-Interceptions/Yards Returned
UT-Unassisted Tackles	PD-Passes Defensed
A-Assisted Tackles	FF-Forced Fumbles

BLOCKE	D KICK	S	
	ΧP	FG	P
Brenden Schooler	0	1	0
Totals	0	1	0

NEW ENGLAND PATRIOTS 2023 STATS PACK PATRIOTS PARTICIPATION

3		Re	gular	Sea	son				PA													
Player	POS	ВP	GS	DNP	INA	PHI	MIA	at NYJ	at DAL	ON	at LV	BUF	at MIA	WAS	# IND	at NYG	LAC	at PIT	KC	at DEN	at BUF	LYN
Anderson, Calvin	OL	5	2	0	2	RT	RT	sub	sub	Х	sub	Х	Х	IR	IR							
Andrews, David	C	10	10	0	0	С	С	С	С	С	С	С	С	С	С							-
Andrews, Jake Austin, Alex	СВ	0	0	0	2	sub	sub	sub	sub	sub	sub	sub	sub	sub x	sub x							
Baringer, Bryce	Р	10	0	0	0	sub	sub	sub	sub	sub	sub	sub	sub	sub	sub							
Barmore, Christian	DL	10	3	0	0	DL	DL	sub	sub	sub	DL	sub	sub	sub	sub							
Bentley, Ja'Whaun	LB	9	9	0	1	LB	LB	LB	LB	LB	LB	LB	LB	LB	х							
Board, Chris	LB	10	0	0	0	sub	sub	sub	sub	sub	sub	sub	sub	sub	sub							
Bourne, Kendrick	WR	8	5	0	0	WR	sub	sub	sub	WR	WR	WR	WR	IR	IR							├—
Boutte, Kayshon	WR	10	0 5	0	8	sub	X	X	X	X	X	X	X	X	sub							-
Brown, Pharaoh Brown, Trent	TE OL	7	7	0	3	sub	TE x	sub	TE LT	TE LT	sub LT	sub	sub	TE x	TE x							
Bryant, Myles	DB	10	4	0	0	DB	sub	LCB	LCB	RCB	sub	sub	sub	sub	sub							
Cardona, Joe	LS	10	0	0	0	sub	sub	sub	sub	sub	sub	sub	sub	sub	sub							
Cunningham, Malik	QB	1	0	0	1	ps	ps	ps	ps	ps	sub	х	ps	ps	ps							ſ
Davis, Cody	DB	4	0	0	0	Rese	rve lis	st-PUI				sub	sub	sub	sub							
Douglas, Demario	WR	9	4	0	1	sub	sub	sub	sub	sub	х	WR	WR	WR	WR							<u> </u>
Dugger, Kyle	DB	10	10	0	0	S	S	S	S	S	S	S	S	S	S							<u> </u>
Ekuale, Daniel Elliott, Ezekiel	DL RB	3 10	0	0	0	sub	sub sub	sub	IR sub	IR sub	IR sub	IR sub	IR sub	IR sub	IR sub							
Gesicki. Mike	TE	10	6	0	0	TE	TE	TE	TE	sub	sub	sub	sub	TE	TE							<u> </u>
Godchaux, Davon	DL	10	10	0	0	DL	DL	DL	DL	DL	DL	DL	DL	DL	DL							
Gonzalez, Christian	СВ	4	4	0	0		RCB	RCB	RCB	IR	IR	IR	IR	IR	IR							
Grier, Will	QB	0	0	0	8		9/23	3rd	3rd	3rd	х	3rd	3rd	3rd	3rd							
Guy Sr., Lawrence	DL	10	8	0	0	sub	sub	DL	DL	DL	DL	DL	DL	DL	DL							
Henry, Hunter	TE	10	7	0	0	TE	TE	TE	TE	sub	TE	TE	TE	sub	sub							<u> </u>
Hill, Trysten Jackson, J.C.	DL CB	6	3	0	0			to PS		ps	ps	sub	ps	ps	ps							
Jennings, Anfernee	LB	8	7	0	2	Acquii X	rea via X	trade	sub	sub LB	RCB LB	RCB LB	RCB LB	sub	sub							
Jones, Jack	CB	4	0	0	0	IR	IR	IR	IR	IR	IR	sub	sub	sub	sub							
Jones, Jonathan	DB	7	7	0	3	LCB	X	X	X	LCB	LCB	LCB	LCB	LCB	LCB							
Jones, Mac	QB	10	10	0	0	QB	QB	QB	QB	QB	QB	QB	QB	QB	QB							ſ
Jones, Marcus	DB	2	1	0	0	sub	LCB	IR	IR	IR	IR	IR	IR	IR	IR							
Judon, Matthew	LB	4	2	0	1	LB	sub	sub	LB	х	IR	IR	IR	IR	IR							—
Lowe, Vederian	OL	7	5 4	2	1	dnp	LT	RT	RT	RT	RT	sub	X	dnp	sub							—
Mafi, Atonio Mapu, Marte	OL LB	10	1	0	0	LG sub	sub	sub	LG sub	LG sub	LG sub	sub	sub	sub	sub							<u> </u>
McDermott, Conor	OL	2	2	1	0	Sub	DB	Sub	Sub	Sub	Sub	Sub	dnp	LT	LT							
Mills, Jalen	DB	10	4	0	0	sub	sub	sub	sub	sub	sub	DB	DB	DB	DB							1
Montgomery II, Ty	RB	10	0	0	0	sub	sub	sub	sub	sub	sub	sub	sub	sub	sub							
Munson, Calvin	LB	3	0	0	0	sub	sub	ps	ps	ps	ps	ps	ps	ps	sub							
Onwenu, Mike	OL	8	8	1	1	х	RG	RG	RG	RG	dnp	RT	RT	RT	RT							
Parker, DeVante	WR	7	7	0	3	Х	WR	WR	WR	WR	WR	WR	WR	X	X							<u> </u>
Peppers, Jabrill	DB DL	10 5	10	0	0	S	S	S	S	S	S	S	S	S	S							<u> </u>
Pharms, Jeremiah Phillips, Adrian	DB	10	1	0	0	ps sub	ps sub	ps sub	sub sub	sub DB	sub	ps sub	ps sub	sub	sub							
Reagor, Jalen	WR	5	1	1	0	ps	dnp	ps	ps	ps	sub		sub	WR	sub							
Reiff, Riley	OL	1	0	0	1	IR	IR	IR	IR	sub	х	IR	IR	IR	IR							
Roberts, Sam	DL	6	1	0	4	х	х	DL	sub	sub	sub	sub	sub	х	х							
Ryland, Chad	K	10	0	0	0	sub	sub	sub	sub	sub	sub	sub	sub	sub	sub							
Schooler, Brenden	DB	10	0	0	0	sub	sub	sub			sub		sub	sub								<u> </u>
Slater, Matthew	WR	10	0	0	0	sub	sub	sub			sub		sub	sub								<u> </u>
Smith-Schuster, JuJu Sow, Sidy	WR OL	8	4 6	0	2	WR RG	sub x	WR	sub sub	WR sub	X RG	RG	sub RG	sub RG	WR RG							<u> </u>
Speed, Ameer	DB	5	0	0	1	sub	X	sub	sub	sub	sub	relea		NG	NG							
Stevenson, Rhamondre	RB	10	10	0	0	RB	RB	RB	RB	RB	RB	RB	RB	RB	RB							
Strange, Cole	OL	6	6	0	4	х	LG	LG	х	х	х	LG	LG	LG	LG							
Tavai, Jahlani	LB	10	9	0	0	LB	LB	LB	LB	sub	LB	LB	LB	LB	LB							
Thornton, Tyquan	WR	3	1	1	1	IR	IR	IR	IR	IR	WR		Х	sub	<u> </u>							<u> </u>
Uche, Josh	LB	8	2	0	2	sub	LB	sub	sub	LB	sub	Х	Х	sub	_							<u> </u>
Wade, Shaun	CB	9	3	0	1	X	sub	sub	DB	sub	sub		sub		RCB							-
Wheatley Jr., Tyrone White, Keion	OL DE	9	3	0	3	sub	sub	X DE	x sub	x sub	IR DE	IR x	IR DE	IR sub	IR sub							
Wilson Sr., Mack	LB	10	1	0	0	sub	sub	sub		sub	sub		sub	sub	LB							
Wise Jr., Deatrich	DL	10	7	0	0	DE	DE	sub	DE	DE	sub	DE	sub	DE	DE							
Zappe, Bailey	QB	3	0	6	1	dnp	dnp	dnp	sub	sub	3rd	_	dnp		sub							
Totals	rc / cuk	469	220	12	60																	

x - inactive / CAPS - starters / sub - played / dnp - did not play / ps - Practice Squad / JF - Jumbo Formation

KEY:

Not on active roster



NEW ENGLAND PATRIOTS 2023 STATS PACK

GAME-BY-GAME STARTERS

					2023	OFFENS	IVE STAR	TERS BY GAN	1E			
Date	Opponent	WR	LT	LG	С	RG	RT	TE	TE	WR	QB	RB
09/10	Philadelphia	Bourne	T. Brown	Mafi	D. Andrews	Sow	Anderson	Henry	Gesicki	Smith-Schuster	Mac Jones	Stevenson
09/17	Miami	Parker	Lowe	Strange	D. Andrews	Onwenu	Anderson	Henry	Gesicki	P. Brown (TE)	Mac Jones	Stevenson
09/24	at NY Jets	Parker	T. Brown	Strange	D. Andrews	Onwenu	Lowe	Henry	Gesicki	Smith-Schuster	Mac Jones	Stevenson
10/01	at Dallas	Parker	T. Brown	Mafi	D. Andrews	Onwenu	Lowe	Henry	Gesicki	P. Brown (TE)	Mac Jones	Stevenson
10/08	New Orleans	Parker	T. Brown	Mafi	D. Andrews	Onwenu	Lowe	Brown	Bourne (WR)	Smith-Schuster	Mac Jones	Stevenson
10/15	at Las Vegas	Parker	T. Brown	Mafi	D. Andrews	Sow	Lowe	Henry	Bourne (WR)	Thornton	Mac Jones	Stevenson
10/22	Buffalo	Parker	T. Brown	Strange	D. Andrews	Sow	Onwenu	Henry	Bourne (WR)	Douglas	Mac Jones	Stevenson
10/29	at Miami	Parker	T. Brown	Strange	D. Andrews	Sow	Onwenu	Henry	Bourne (WR)	Douglas	Mac Jones	Stevenson
11/05	Washington	Reagor	McDermott	Strange	D. Andrews	Sow	Onwenu	P. Brown	Gesicki	Douglas	Mac Jones	
11/12	# Indianapolis	Smith-Schuster	McDermott	Strange	D. Andrews	Sow	Onwenu	P. Brown	Gesicki	Douglas	Mac Jones	Stevenson
11/26	at NY Giants											
12/03	LA Chargers											
12/07	at Pittsburgh											
12/18	Kansas City											
12/24	at Denver											
12/31	at Buffalo											
TBD	NY Jets											
حبيها								TERS BY GAN				
Date	Opponent	DL	DL	DL	LB	LB	LB	DB	LCB	RCB	S	S
09/10	Philadelphia Miami	Wise	Godchaux	Barmore	Judon	Bentley	Tavai	Bryant	Jo. Jones	Gonzalez	Dugger	Peppers
09/17	IVIIami		Godchaux	Barmore	Uche	Bentley	Tavai					Peppers
		Wise				,		Mapu	Marcus Jones	Gonzalez	Dugger	
09/24	at NY Jets	White	Godchaux	Guy	Roberts (DL)	Bentley	Tavai	Jennings (LB)	Bryant	Gonzalez	Dugger	Peppers
10/01	at NY Jets at Dallas	White Wise	Godchaux Godchaux	Guy Guy	Judon	Bentley Bentley	Tavai Tavai	Jennings (LB) Wade	Bryant Bryant	Gonzalez Gonzalez	Dugger Dugger	Peppers Peppers
10/01 10/08	at NY Jets at Dallas New Orleans	White Wise Wise	Godchaux Godchaux Godchaux	Guy <mark>Guy</mark> Guy	Judon Uche	Bentley Bentley Bentley	Tavai Tavai Jennings	Jennings (LB) Wade Phillips	Bryant Bryant Jo. Jones	Gonzalez Gonzalez Bryant	Dugger Dugger Dugger	Peppers Peppers Peppers
10/01 10/08 10/15	at NY Jets at Dallas New Orleans at Las Vegas	White Wise Wise Barmore	Godchaux Godchaux Godchaux Godchaux	Guy Guy Guy Guy	Judon Uche White (DE)	Bentley Bentley Bentley Bentley	Tavai Tavai Jennings Tavai	Jennings (LB) Wade Phillips Jennings (LB)	Bryant Bryant Jo. Jones Jo. Jones	Gonzalez Gonzalez Bryant Jackson	Dugger Dugger Dugger Dugger	Peppers Peppers Peppers Peppers
10/01 10/08 10/15 10/22	at NY Jets at Dallas New Orleans at Las Vegas Buffalo	White Wise Wise Barmore Wise	Godchaux Godchaux Godchaux Godchaux Godchaux	Guy Guy Guy Guy Guy	Judon Uche White (DE) Jennings	Bentley Bentley Bentley Bentley Bentley Bentley	Tavai Tavai Jennings Tavai Tavai	Jennings (LB) Wade Phillips Jennings (LB) Mills	Bryant Bryant Jo. Jones Jo. Jones Jo. Jones	Gonzalez Gonzalez Bryant Jackson Jackson	Dugger Dugger Dugger Dugger Dugger	Peppers Peppers Peppers Peppers Peppers
10/01 10/08 10/15 10/22 10/29	at NY Jets at Dallas New Orleans at Las Vegas Buffalo at Miami	White Wise Wise Barmore Wise White	Godchaux Godchaux Godchaux Godchaux Godchaux Godchaux	Guy Guy Guy Guy Guy Guy	Judon Uche White (DE) Jennings Jennings	Bentley Bentley Bentley Bentley Bentley Bentley Bentley	Tavai Tavai Jennings Tavai Tavai Tavai	Jennings (LB) Wade Phillips Jennings (LB) Mills Mills	Bryant Bryant Jo. Jones Jo. Jones Jo. Jones Jo. Jones Jo. Jones	Gonzalez Gonzalez Bryant Jackson Jackson Jackson	Dugger Dugger Dugger Dugger Dugger Dugger Dugger	Peppers Peppers Peppers Peppers Peppers Peppers Peppers
10/01 10/08 10/15 10/22 10/29 11/05	at NY Jets at Dallas New Orleans at Las Vegas Buffalo at Miami Washington	White Wise Wise Barmore Wise White Wise	Godchaux Godchaux Godchaux Godchaux Godchaux Godchaux Godchaux	Guy Guy Guy Guy Guy Guy	Judon Uche White (DE) Jennings Jennings Jennings	Bentley Bentley Bentley Bentley Bentley Bentley Bentley Bentley Bentley	Tavai Tavai Jennings Tavai Tavai Tavai Tavai	Jennings (LB) Wade Phillips Jennings (LB) Mills Mills Mills	Bryant Bryant Jo. Jones Jo. Jones Jo. Jones Jo. Jones Jo. Jones Jo. Jones	Gonzalez Gonzalez Bryant Jackson Jackson Jackson Wade	Dugger Dugger Dugger Dugger Dugger Dugger Dugger Dugger	Peppers Peppers Peppers Peppers Peppers Peppers Peppers Peppers
10/01 10/08 10/15 10/22 10/29 11/05 11/12	at NY Jets at Dallas New Orleans at Las Vegas Buffalo at Miami Washington # Indianapolis	White Wise Wise Barmore Wise White	Godchaux Godchaux Godchaux Godchaux Godchaux Godchaux	Guy Guy Guy Guy Guy Guy	Judon Uche White (DE) Jennings Jennings	Bentley Bentley Bentley Bentley Bentley Bentley Bentley	Tavai Tavai Jennings Tavai Tavai Tavai	Jennings (LB) Wade Phillips Jennings (LB) Mills Mills	Bryant Bryant Jo. Jones Jo. Jones Jo. Jones Jo. Jones Jo. Jones	Gonzalez Gonzalez Bryant Jackson Jackson Jackson	Dugger Dugger Dugger Dugger Dugger Dugger Dugger	Peppers Peppers Peppers Peppers Peppers Peppers Peppers
10/01 10/08 10/15 10/22 10/29 11/05 11/12 11/26	at NY Jets at Dallas New Orleans at Las Vegas Buffalo at Miami Washington # Indianapolis at NY Giants	White Wise Wise Barmore Wise White Wise	Godchaux Godchaux Godchaux Godchaux Godchaux Godchaux Godchaux	Guy Guy Guy Guy Guy Guy	Judon Uche White (DE) Jennings Jennings Jennings	Bentley Bentley Bentley Bentley Bentley Bentley Bentley Bentley Bentley	Tavai Tavai Jennings Tavai Tavai Tavai Tavai	Jennings (LB) Wade Phillips Jennings (LB) Mills Mills Mills	Bryant Bryant Jo. Jones Jo. Jones Jo. Jones Jo. Jones Jo. Jones Jo. Jones	Gonzalez Gonzalez Bryant Jackson Jackson Jackson Wade	Dugger Dugger Dugger Dugger Dugger Dugger Dugger Dugger	Peppers Peppers Peppers Peppers Peppers Peppers Peppers Peppers
10/01 10/08 10/15 10/22 10/29 11/05 11/12 11/26 12/03	at NY Jets at Dallas New Orleans at Las Vegas Buffalo at Miami Washington # Indianapolis at NY Giants LA Chargers	White Wise Wise Barmore Wise White Wise	Godchaux Godchaux Godchaux Godchaux Godchaux Godchaux Godchaux	Guy Guy Guy Guy Guy Guy	Judon Uche White (DE) Jennings Jennings Jennings	Bentley Bentley Bentley Bentley Bentley Bentley Bentley Bentley Bentley	Tavai Tavai Jennings Tavai Tavai Tavai Tavai	Jennings (LB) Wade Phillips Jennings (LB) Mills Mills Mills	Bryant Bryant Jo. Jones Jo. Jones Jo. Jones Jo. Jones Jo. Jones Jo. Jones	Gonzalez Gonzalez Bryant Jackson Jackson Jackson Wade	Dugger Dugger Dugger Dugger Dugger Dugger Dugger Dugger	Peppers Peppers Peppers Peppers Peppers Peppers Peppers Peppers
10/01 10/08 10/15 10/22 10/29 11/05 11/12 11/26 12/03 12/07	at NY Jets at Dallas New Orleans at Las Vegas Buffalo at Miami Washington # Indianapolis at NY Giants LA Chargers at Pittsburgh	White Wise Wise Barmore Wise White Wise	Godchaux Godchaux Godchaux Godchaux Godchaux Godchaux Godchaux	Guy Guy Guy Guy Guy Guy	Judon Uche White (DE) Jennings Jennings Jennings	Bentley Bentley Bentley Bentley Bentley Bentley Bentley Bentley Bentley	Tavai Tavai Jennings Tavai Tavai Tavai Tavai	Jennings (LB) Wade Phillips Jennings (LB) Mills Mills Mills	Bryant Bryant Jo. Jones Jo. Jones Jo. Jones Jo. Jones Jo. Jones Jo. Jones	Gonzalez Gonzalez Bryant Jackson Jackson Jackson Wade	Dugger Dugger Dugger Dugger Dugger Dugger Dugger Dugger	Peppers Peppers Peppers Peppers Peppers Peppers Peppers Peppers
10/01 10/08 10/15 10/22 10/29 11/05 11/12 11/26 12/03 12/07	at NY Jets at Dallas New Orleans at Las Vegas Buffalo at Miami Washington # Indianapolis at NY Giants LA Chargers at Pittsburgh Kansas City	White Wise Wise Barmore Wise White Wise	Godchaux Godchaux Godchaux Godchaux Godchaux Godchaux Godchaux	Guy Guy Guy Guy Guy Guy	Judon Uche White (DE) Jennings Jennings Jennings	Bentley Bentley Bentley Bentley Bentley Bentley Bentley Bentley Bentley	Tavai Tavai Jennings Tavai Tavai Tavai Tavai	Jennings (LB) Wade Phillips Jennings (LB) Mills Mills Mills	Bryant Bryant Jo. Jones Jo. Jones Jo. Jones Jo. Jones Jo. Jones Jo. Jones	Gonzalez Gonzalez Bryant Jackson Jackson Jackson Wade	Dugger Dugger Dugger Dugger Dugger Dugger Dugger Dugger	Peppers Peppers Peppers Peppers Peppers Peppers Peppers Peppers
10/01 10/08 10/15 10/22 10/29 11/05 11/12 11/26 12/03 12/07 12/18 12/24	at NY Jets at Dallas New Orleans at Las Vegas Buffalo at Miami Washington # Indianapolis at NY Giants LA Chargers at Pittsburgh Kansas City at Denver	White Wise Wise Barmore Wise White Wise	Godchaux Godchaux Godchaux Godchaux Godchaux Godchaux Godchaux	Guy Guy Guy Guy Guy Guy	Judon Uche White (DE) Jennings Jennings Jennings	Bentley Bentley Bentley Bentley Bentley Bentley Bentley Bentley Bentley	Tavai Tavai Jennings Tavai Tavai Tavai Tavai	Jennings (LB) Wade Phillips Jennings (LB) Mills Mills Mills	Bryant Bryant Jo. Jones Jo. Jones Jo. Jones Jo. Jones Jo. Jones Jo. Jones	Gonzalez Gonzalez Bryant Jackson Jackson Jackson Wade	Dugger Dugger Dugger Dugger Dugger Dugger Dugger Dugger	Peppers Peppers Peppers Peppers Peppers Peppers Peppers Peppers
10/01 10/08 10/15 10/22 10/29 11/05 11/12 11/26 12/03 12/07 12/18 12/24 12/31	at NY Jets at Dallas New Orleans at Las Vegas Buffalo at Miami Washington # Indianapolis at NY Giants LA Chargers at Pittsburgh Kansas City at Denver at Buffalo	White Wise Wise Barmore Wise White Wise	Godchaux Godchaux Godchaux Godchaux Godchaux Godchaux Godchaux	Guy Guy Guy Guy Guy Guy	Judon Uche White (DE) Jennings Jennings Jennings	Bentley Bentley Bentley Bentley Bentley Bentley Bentley Bentley Bentley	Tavai Tavai Jennings Tavai Tavai Tavai Tavai	Jennings (LB) Wade Phillips Jennings (LB) Mills Mills Mills	Bryant Bryant Jo. Jones Jo. Jones Jo. Jones Jo. Jones Jo. Jones Jo. Jones	Gonzalez Gonzalez Bryant Jackson Jackson Jackson Wade	Dugger Dugger Dugger Dugger Dugger Dugger Dugger Dugger	Peppers Peppers Peppers Peppers Peppers Peppers Peppers Peppers
10/01 10/08 10/15 10/22 10/29 11/05 11/12 11/26 12/03 12/07 12/18 12/24	at NY Jets at Dallas New Orleans at Las Vegas Buffalo at Miami Washington # Indianapolis at NY Giants LA Chargers at Pittsburgh Kansas City at Denver	White Wise Wise Barmore Wise White Wise	Godchaux Godchaux Godchaux Godchaux Godchaux Godchaux Godchaux	Guy Guy Guy Guy Guy Guy Guy	Judon Uche White (DE) Jennings Jennings Jennings	Bentley Bentley Bentley Bentley Bentley Bentley Bentley Wilson	Tavai Tavai Jennings Tavai Tavai Tavai Tavai Tavai	Jennings (LB) Wade Phillips Jennings (LB) Mills Mills Mills	Bryant Bryant Jo. Jones Jo. Jones Jo. Jones Jo. Jones Jo. Jones Jo. Jones	Gonzalez Gonzalez Bryant Jackson Jackson Jackson Wade	Dugger Dugger Dugger Dugger Dugger Dugger Dugger Dugger	Peppers Peppers Peppers Peppers Peppers Peppers Peppers Peppers

				2023 (GAME-BY-GA	AME INAC	CTVES		
Date	Opponent								
09/10	Philadelphia	Parker	Wade	Jennings	Strange	Onwenu	Roberts		
09/17	Miami	Speed	Jo. Jones	Jennings	Sow	Brown	Boutte	Roberts	
09/24	at NY Jets	Grier (3rd QB)	Jo. Jones	Sow	Wheatley	Boutte			
10/01	at Dallas	Grier (3rd QB)	Jo. Jones	Strange	Wheatley	Boutte			
10/08	New Orleans	Grier (3rd QB)	Judon	Strange	Wheatley	Boutte	Anderson		
10/15	at Las Vegas	Zappe (3rd QB)	Smith-Schuster	Strange	Grier	Boutte	Reiff	Douglas	
10/22	Buffalo	Grier (3rd QB)	Smith-Schuster	Uche	Cunningham	Boutte	White	Anderson	
10/29	at Miami	Grier (3rd QB)	Thornton	Uche	Lowe	Boutte	Anderson		
11/05	Washington	Grier (3rd QB)	Parker	Austin	T. Brown	Boutte	Roberts		
11/12	# Indianapolis	Grier (3rd QB)	Parker	Austin	T. Brown	Bentley	Roberts	J.C. Jackson	
11/26	at NY Giants								
12/03	LA Chargers								
12/07	at Pittsburgh								
12/18	Kansas City								
12/24	at Denver								
12/31	at Buffalo								
TBD	NY Jets								



2023 NEW ENGLAND PATRIOTS ROSTER AS OF NOVEMBER 21, 2023

	~							LIIDLK 21, 2023		
					HABETICAL RO					NUMERICAL ROSTER
#	NAME	POS	HT	WT	BORN		COLLEGE	H.S. HOMETOWN		# NAME
60	Andrews, David	С	6-3	300	7/10/1992	9		Johns Creek, Ga.	1	
67	Andrews, Jake	С	6-3	308	11/11/1999	R		Millbrook, Ala,		2 Jalen Mills
28	Austin, Alex	DB	6-1	191	5/22/2001	R	Oregon State	Long Beach, Calif.	3	
17	Baringer, Bryce	Р	6-3	215	4/26/1999	R	Michigan State	Pontiac, Mich.	4	
90	Barmore, Christian	DL	6-5	315	7/28/1999	3	Alabama	Philadelphia, Pa.	5	
8	Bentley, Ja'Whaun	LB	6-2	250	8/24/1996	6	Purdue	Glenarden, Md.	7	7 JuJu Smith-Schuster
45	Board, Chris	LB	6-2	244	7/23/1995	6	North Dakota State	Orlando, Fla.	8	
80	Boutte, Kayshon	WR	6-0	197	5/7/2002	R	Louisiana State	New Iberia, La.	1	0 Mac Jones
86	Brown, Pharaoh	TE	6-5	246	5/4/1994	6	Oregon	Lyndhurst, Ohio	1	1 Tyquan Thornton
77	Brown, Trent	OL	6-8	370	4/13/1993	9	Florida	Albany, Ga.	1	4 Ty Montgomery II
27	Bryant, Myles	DB	5-9	192	1/2/1998	4	Washington	Pasadena, Calif.	1	
49	Cardona, Joe	LS	6-3	245	4/16/1992	9	Navy	El Cajon, Calif.	1	7 Bryce Baringer
22	Davis, Cody	DB	6-2	205	6/6/1989	11	Texas Tech	Stephenville, Texas	1 1	
81	Douglas, Demario	WR	5-8	192	12/8/2000	R	Liberty	Jacksonville, Fla.	1	
23	Dugger, Kyle	DB	6-2	222	3/22/1996	4	Lenoir-Rhyne	Decatur, Ga.	2	
15	Elliott, Ezekiel	RB	6-0	228	7/22/1995	8	Ohio State	St. Louis, Mo.	1 2	
88	Gesicki, Mike	TE	6-6	245	10/3/1995	6	Penn State	Stafford, N.J.	2	
92	Godchaux, Davon	DL	6-3	330	11/11/1994	7	Louisiana State	Plaguemine, La.	2	
19	Grier. Will	QB	6-1	215	4/3/1995	5	West Virginia	Davidson, N.C.	2	
93	· · ·	DL.	6-4	315			Arizona State		2	, ,
39	Guy Sr., Lawrence		5-8		3/17/1990			Las Vegas, Nev.	2	
	Hasty, JaMycal	RB		205	9/12/1996	4	Baylor	Longview, Texas		
85	Henry, Hunter	TE	6-5	258	12/7/1994	8	Arkansas	Little Rock, Ark.	3	· · · · · · · · · · · · · · · · · · ·
29	Jackson, J.C.	СВ	6-1	198	11/17/1995	6	Maryland	Immokalee, Fla.	3	
33	Jennings, Anfernee	LB	6-3	255	5/1/1997	4	Alabama	Dadeville, Ala.	3	
31	Jones, Jonathan	DB	5-10	185	9/20/1993	8	Auburn	Carrollton, Ga.	3	
10	Jones, Mac	QB	6-3	220	9/5/1998	3	Alabama	Jacksonville, Fla.	3	
59	Lowe, Vederian	OL	6-6	320	4/17/1999	2	Illinois	Rockford, III.	3	
68	Mafi, Atonio	OL	6-3	330	10/20/2000	R	UCLA	Shoreview, Calif.	4	1 Brenden Schooler
30	Mapu, Marte	LB	6-3	230	11/8/1999	R	Sacramento State	Hawthorne, Ca.	4	5 Chris Board
2	Mills, Jalen	DB	6-0	200	4/6/1994	8	Louisiana State	Dallas, Texas	4	8 Jahlani Tavai
14	Montgomery II, Ty	RB	6-0	220	1/22/1993	9	Stanford	Dallas, Texas	4	9 Joe Cardona
71	Onwenu, Mike	OL	6-3	350	12/10/1997	4	Michigan	Detroit, Mich.	5	5 Josh Uche
1	Parker, DeVante	WR	6-3	215	1/20/1993	9	Louisville	Louisville, Ky.	5	9 Vederian Lowe
5	Peppers, Jabrill	DB	5-11	217	10/4/1995	7	Michigan	Paramus, N.J.	6	
70	Pharms Jr., Jeremiah	DL	6-3	300	10/16/1996	1	Friends	Stockton, Calif.	6	
21	Phillips, Adrian	DB	5-11	208	3/28/1992	10	Texas	Garland, Texas	6	
83	Reagor, Jalen	WR	5-11	197	1/2/1999	4	TCU	Waxahachie, Texas	6	
96	Roberts, Sam	DL	6-5	300	4/14/1998	2	Northwest Missouri St.	•	6	
37	Ryland, Chad	K	6-0	195	10/15/1999	R	Maryland	Lebanon, Pa.	1 7	
41	Schooler, Brenden	DB	6-0 6-1	210		2	Texas	Dana Point, Calif.	'7	
18		WR	6-0	205	5/30/1997	16	UCLA			
	Slater, Matthew				9/9/1985			Anaheim, Calif.	7	
7	Smith-Schuster, JuJu	WR	6-1	215	11/22/1996	7	Southern California	Long Beach, Calif.	8	
62	Sow, Sidy	OL	6-5	318	6/10/1998	R	Eastern Michigan	Bromont, Quebec	8	
38	Stevenson, Rhamondre	RB	6-0	227	2/23/1998	3	Oklahoma	Las Vegas, Nev.	8	
69	Strange, Cole	OL	6-5	310	7/31/1998	2	Chattanooga	Knoxville, Tenn.	8	
48	Tavai, Jahlani	LB	6-2	255	9/28/1996	5	Hawaii	Inglewood, Calif.	8	6 Pharaoh Brown
11	Thornton, Tyquan	WR	6-2	185	8/7/2000	2	Baylor	Miami, Fla.	8	8 Mike Gesicki
55	Uche, Josh	LB	6-3	240	9/18/1998	4	Michigan	Miami, Fla.	9	0 Christian Barmore
26	Wade, Shaun	СВ	6-1	195	9/16/1998	3	Ohio State	Jacksonville, Fla.	9	
99	White, Keion	DE	6-5	290	1/20/1999	Ř	Georgia Tech	Garner, N.C.	9	
3	Wilson Sr., Mack	LB	6-1	246	2/14/1998	5	Alabama	Montgomery, Ala.	9	
91	Wise Jr., Deatrich	DL	6-6	280	7/26/1994	7	Arkansas	Carrollton, Texas	l l g	
4	Zappe, Bailey	QB	6-1	215	4/26/1999	2	Western Kentucky	Victoria, Texas	l l g	
	-uppo, Dulloj	40	U -1	2.0	-11 LOI 1000			T.O.O.IIu, TOAUG		O INDION WHITE

PRACTICE	SOUAD

#	NAME	POS	HT	WT	BORN	YR	COLLEGE	H.S. HOMETOWN
24	Bledsoe, Joshuah	S	5-11	207	12/30/1998	3	Missouri	Houston, Texas
35	Borders, Breon		6-0	189	7/22/1995	6	Duke	Statesville, N.C.
52	Bradley-King, William	DL	6-4	248	12/22/1997	3	Baylor	Kansas Citry, Mo.
16	Cunningham, Malik	QB	6-1	198	10/6/1998	R	Louisville	Montgomery, Ala.
65	Ferentz, James	OL	6-2	290	6/5/1998	8	lowa	Iowa City, Iowa
44	Giles-Harris, Joe	LB	6-2	234	4/1/1997	3	Duke	Montvale, N.J.
36	Harris, Kevin	RB	5-10	225	11/17/2000	2	South Carolina	Hinesville, Ga.
42	Hearn, Azizi	CB	6-1	204	6/5/1999	R	UCLA	Oceanside, Calif.
97	Hill, Trysten	DL	6-3	310	3/25/1998	5	Central Florida	Live Oak, Fla.
82	Luther, T.J.	WR	5-11	189	5/13/2000	R	Gardner-Webb	Port Charlotte, Fla.
75	McDermott, Conor	OL	6-8	310	10/19/1992	7	UCLA	Nashville, Tenn.
43	Munson, Calvin	LB	6-0	240	12/27/1994	5	San Diego State	St. Charles, Mo.
66	Russey, Kody	OL	6-2	295	5/14/1998	2	Houston	Burleson, Texas
87	Sokol, Matt	TE	6-5	258	11/9/1995	1	Michigan State	Rochester Hills, Mich.
64	Stueber Andrew	OI	6-6	318	7/1/1999	2	Michigan	Darien Conn

#	NAME	POS
16	Malik Cunningham	QB
24	Joshuah Bledsoe	S
35	Breon Borders	СВ
36	Kevin Harris	RB
42	Azizi Hearn	СВ
43	Calvin Munson	LB
44	Joe Giles-Harris	LB
52	William Bradley-King	DL
64	Andrew Stueber	OL
65	James Ferentz	OL
66	Kody Russey	OL
75	Conor McDermott	OL
82	T.J. Luther	WR
87	Matt Sokol	TE
97	Trysten Hill	DL
	<u> </u>	

DB

LB QB DB WR LB QB

WR

RB RB Р

WR QΒ

DB DB DB

DB DB СВ LB DB LB

Κ RB RB DB

LB LB LB OL С

OL C OL

οL

DL OL OL WR WR

WR ΤE TE TE

DL DL

DL

DL

RESE	RVE/INJURED							
#	NAME	POS	HT	WT	BORN	YR	COLLEGE	H.S. HOMETOWN
76	Anderson, Calvin	OL	6-5	305	3/25/1996	5	Texas	Austin, Texas
29	Bolden, Isaiah	CB	6-2	205	12/16/1999	R	Jackson State	Tampa, Fla.
84	Bourne, Kendrick	WR	6-1	205	8/4/1995	7	Eastern Washington	Portland, Ore.
95	Ekuale, Daniel	DL	6-3	310	1/13/1994	5	Washington State	Pago Pago, Amer. Samoa
6	Gonzalez, Christian	CB	6-2	205	6/28/2002	R	Oregon	The Colony, Texas
25	Jones, Marcus	DB	5-8	188	10/22/1998	2	Houston	Enterprise, Ala.
9	Judon, Matthew	LB	6-3	270	8/15/1992	8	Grand Valley State	West Bloomfield, Mich.
50	McMillan, Raekwon	LB	6-2	250	11/17/1995	7	Ohio State	Hinesville, Ga.
82	Nixon, Tre	WR	6-2	190	1/26/1998	1	Central Florida	Viera, Fla.
74	Reiff, Riley	OL	6-6	310	12/1/1988	12	lowa	Parkston, S.D.
72	Wheatley Jr., Tyrone	OL	6-6	320	2/4/1997	1	Stony Brook	Buffalo, N.Y.

RESE	RVE/INJURED	
#	NAME	POS
6	Christian Gonzalez	CB
9	Matthew Judon	LB
25	Marcus Jones	DB
29	Isaiah Bolden	CB
50	Raekwon McMillan	LB
72	Tyrone Wheatley Jr.	OL
74	Riley Reiff	OL
76	Calvin Anderson	OL
82	Tre Nixon	WR
84	Kendrick Bourne	WR
95	Daniel Ekuale	DI

HEAD COACH: BILL BELICHICK

ASSISTANTS: Cam Achord, Special Teams Coordinator; Brian Belichick, Safeties; Steve Belichick, Linebackers; V'Angelo Bentley, NFL Coaching Fellowship/Defense; Troy Brown, Wide Receivers/Kickoff Returners; Moses Cabrera, Head Strength and Conditioning; DeMarcus Covington, Defensive Line; Ross Douglas, Wide Receivers; Joe Houston, Special Teams Assistant; Keith Jones, NFL Coaching Fellowship/Defense; Joe Judge, Assistant Head Coach; Adrian Klemm, Offensive Line; Will Lawing, Tight Ends; Deron Mayo, Strength and Conditioning Assistant; Jerod Mayo, Linebackers; Bill O'Brien, Offensive Coordinator/Quarterbacks; Mike Pellegrino, Cornerbacks; Evan Rothstein, Assistant Quarterbacks; Vinnie Sunseri, Running Backs; Billy Yates, Assistant Offensive Line.



2023 NUMERICAL ROSTER

	-			No	vember 2	1, 2023		
#	NAME	POS	HT	WT	AGE	YR	COLLEGE	HOW ACQ.
1	DeVante Parker	WR	6-3	215	30	9	Louisville	TR (MIA)-22
2	Jalen Mills	DB	6-0	200	29	8	Louisiana State	UFA (PHI)-21
3	Mack Wilson Sr.	LB	6-1	246	25	5	Alabama	TR (CLE)-22
4	Bailey Zappe	QB	6-1	215	24	2	Western Kentucky	D4-22
5	Jabrill Peppers	DB	5-11	217	28	7	Michigan	UFA (NYG)-22
7	JuJu Smith-Schuster	WR	6-1	215	26	7	Southern California	UFA (KC)-23
8	Ja'Whaun Bentley	LB	6-2	250	27	6	Purdue	D5-18
10	Mac Jones	QB	6-3	220	25	3	Alabama	D1-21
11	Tyquan Thornton	WR	6-2	185	23	2	Baylor	D2-22
14	Ty Montgomery II	RB	6-0	220	30	9	Stanford	UFA (NO)-22
15	Ezekiel Elliott	RB	6-0	228	28	8	Ohio State	FA-23
17	Bryce Baringer	P	6-3	215	26 24	R	Michigan State	D6b-23
				205	38	16	-	
18	Matthew Slater	WR	6-0				UCLA	D5-08
19	Will Grier	QB	6-1	215	28	5	West Virginia	FA-23
21	Adrian Phillips	DB	5-11	208	31	10	Texas	UFA (LAC)-20
22	Cody Davis	DB	6-2	205	34	11	Texas Tech	UFA (JAX)-20
23	Kyle Dugger	DB	6-2	222	27	4	Lenoir-Rhyne	D2a-20
26	Shaun Wade	СВ	6-1	195	25	3	Ohio State	TR (BAL)-21
27	Myles Bryant	DB	5-9	192	25	4	Washington	FA-20
28	Alex Austin	DB	6-1	191	22	R	Oregon State	FA-23
29	J.C. Jackson	СВ	6-1	198	28	6	Maryland	TR (LAC)-23
30	Marte Mapu	LB	6-3	230	24	R	Sacramento State	D3-23
31	Jonathan Jones	DB	5-10	185	30	8	Auburn	FA-16
33	Anfernee Jennings	LB	6-3	255	26	4	Alabama	D3a-20
37	Chad Ryland	K	6-0	195	24	R	Maryland	D4b-23
38	Rhamondre Stevenson	RB	6-0	227	25	3	Oklahoma	D4-21
39	JaMycal Hasty	RB	5-8	205	27	4	Baylor	CW (JAX)-23
41	Brenden Schooler	DB	6-1	210	26	2	Texas	FA-22
45	Chris Board	LB	6-2	244	28	6	North Dakota State	UFA (DET)-23
48	Jahlani Tavai	LB	6-2	255	27	5	Hawaii	FA-21
49	Joe Cardona	LS	6-3	245	31	9	Navy	D5-15
55	Josh Uche	LB	6-3	240	25	4	Michigan	D2b-20
59	Vederian Lowe	OL	6-6	320	24	2	Illinois	TR (MIN)-23
60	David Andrews	c	6-3	300	31	9	Georgia	FA-15
62	Sidy Sow	OL	6-5	318	25	R	Eastern Michigan	D4c-23
67	Jake Andrews	C	6-3	308	24	R	Troy	D4c 23
68	Atonio Mafi	OL	6-3	330	23	R	UCLA	D5-23
69	Cole Strange	OL	6-5	310	25	2	Chattanooga	D1-22
70	Jeremiah Pharms Jr.	DL	6-3	300	27	1	Friends	FA-23
71	Mike Onwenu	OL	6-3	350 350	25	4	Michigan	D6a-20
77	Trent Brown	OL	6-8	370	30	9	Florida	TR (LV)-21
80	Kayshon Boutte	WR	6-0	197	21	R	Louisiana State	D6a-23
81		WR WR	5-8	197	21	R R		D6a-23 D6c-23
83	Demario Douglas	WR WR	5-8 5-11	192	24	к 4	Liberty TCU	FA-23
	Jalen Reagor							
85	Hunter Henry	TE	6-5	258	28	8	Arkansas	UFA (LAC)-21
86	Pharaoh Brown	TE	6-5	246	29	6	Oregon	FA-23
88	Mike Gesicki	TE	6-6	245	28	6	Penn State	UFA (MIA)-23
90	Christian Barmore	DL	6-5	315	24	3	Alabama	D2-21
91	Deatrich Wise Jr.	DL	6-6	280	29	7	Arkansas	D4-17
92	Davon Godchaux	DL	6-3	330	29	7	Louisiana State	UFA (MIA)-21
93	Lawrence Guy Sr.	DL	6-4	315	33	13	Arizona State	UFA (BAL)-17
96	Sam Roberts	DL	6-5	300	25	2	Northwest Missouri St.	D6b-22
99	Keion White	DE	6-5	290	24	R	Georgia Tech	D2-23

PRACTICE SQUAD

#	NAME	POS	HT	WT	AGE	YR	COLLEGE	HOW ACQ.
16	Malik Cunningham	QB	6-1	198	25	R	Louisville	FA-23
24	Joshuah Bledsoe	S	5-11	207	24	3	Missouri	D6-21
35	Breon Borders	СВ	6-0	189	28	6	Duke	FA-23
36	Kevin Harris	RB	5-10	225	23	2	South Carolina	D6-22
42	Azizi Hearn	СВ	6-1	204	24	R	UCLA	FA-23
43	Calvin Munson	LB	6-0	240	28	5	San Diego State	FA-22
44	Joe Giles-Harris	LB	6-2	234	26	3	Duke	FA-23
52	William Bradley-King	DE	6-4	248	25	3	Baylor	FA-23
64	Andrew Stueber	OL	6-6	318	24	2	Michigan	D7-22
65	James Ferentz	OL	6-2	290	34	8	Iowa	FA-17
66	Kody Russey	OL	6-2	295	25	2	Houston	FA-22
75	Conor McDermott	OL	6-8	310	31	7	UCLA	FA-22
82	T.J. Luther	WR	5-11	189	23	R	Gardner-webb	FA_23
87	Matt Sokol	TE	6-5	258	28	1	Michigan State	CW (DET)-22
97	Trysten Hill	DL	6-3	310	25	5	Central Florida	FA-23

RESERVE/INJURED

#	NAME	POS	HT	WT	AGE	YR	COLLEGE	DATE
6	Christian Gonzalez	СВ	6-2	205	21	R	Oregon	(10/7/23)
9	Matthew Judon	LB	6-3	270	31	8	Grand Valley State	(10/14/23)
25	Marcus Jones	DB	5-8	188	25	2	Houston	(9/22/23)
29	Isaiah Bolden	СВ	6-2	205	23	R	Jackson State	(8/29/23)
50	Raekwon McMillan	LB	6-2	250	28	7	Ohio State	(5/25/23)
72	Tyrone Wheatley Jr.	OL	6-6	320	26	1	Stony Brook	(10/14/23)
74	Riley Reiff	OL	6-6	310	34	12	Iowa	(10/21/23)
76	Calvin Anderson	OL	6-5	305	27	5	Texas	(11/3/23)
82	Tre Nixon	WR	6-2	190	25	1	Central Florida	(8/23/23)
84	Kendrick Bourne	WR	6-1	205	28	7	Eastern Washington	(10/31/23)
95	Daniel Ekuale	DL	6-3	310	29	5	Washington State	(9/26/23)



2023 Positional Roster

DEFENSIVE LINE (7) 90 Barmore, Christian DL 6-5 315 7/28/1999 3 Alabama 19 20 Godrhaux, Davon DL 6-3 330 11/11/1994 7 Louisiana State 19 3 Guy Sr., Lawrence DL 6-4 315 3/17/1990 13 Arizona State 19 19 19 19 19 19 19 1	H.S. HOMETOWN Philadelphia, Pa. Plaquemine, La. Las Vegas, Nev. Stockton, Calif. Waynesville, Mo. Garner, N.C. Carrollton, Texas Glenarden, Md. Orlando, Fla. Dadeville, Ala. Hawthorne, Calif. Inglewood, Calif. Miami, Fla. Montgomery, Ala. Long Beach, Calif. Stephenville, Texas Decatur, Ga. Immokalee, Fla. Carrollton, Ga. Dallas, Texas Paramus, N.J.
# NAME POS HT WT BORN YR COLLEGE	Philadelphia, Pa. Plaquemine, La. Las Vegas, Nev. Stockton, Calif. Waynesville, Mo. Garner, N.C. Carrollton, Texas Glenarden, Md. Orlando, Fla. Dadeville, Ala. Hawthorne, Calif. Inglewood, Calif. Miami, Fla. Montgomery, Ala. Long Beach, Calif. Pasadena, Calif Stephenville, Texas Decatur, Ga. Immokalee, Fla. Carrollton, Ga. Dallas, Texas
90 Barmore, Christian 91 Godchaux, Davon 92 Godchaux, Davon 93 Guy Sr., Lawrence 93 Guy Sr., Lawrence 94 Codchaux, Davon 95 Guy Sr., Lawrence 96 Roberts, Sam 97 Pharms Jr., Jeremlah 97 Pharms Jr., Jeremlah 98 Roberts, Sam 99 White, Keion 99 White, Keion 99 White, Keion 99 White, Keion 99 White, North David State 99 White, March David State 100 Mapu, March 100 March David State 100 Mapu, March 100 March David State 100 Mapu, March 100 Mapu, Mapu	Plaquemine, La. Las Vegas, Nev. Stockton, Calif. Waynesville, Mo. Garner, N.C. Carrollton, Texas Glenarden, Md. Orlando, Fla. Dadeville, Ala. Hawthorne, Calif. Inglewood, Calif. Miami, Fla. Montgomery, Ala. Long Beach, Calif. Pasadena, Calif Stephenville, Texas Decatur, Ga. Immokalee, Fla. Carrollton, Ga. Dallas, Texas
93 Guy Sr., Lawrence DL 6-3 330 11/11/1994 7 Louisiana State 1 93 Guy Sr., Lawrence DL 6-4 315 3/17/1990 13 Arizona State 1 9 1	Plaquemine, La. Las Vegas, Nev. Stockton, Calif. Waynesville, Mo. Garner, N.C. Carrollton, Texas Glenarden, Md. Orlando, Fla. Dadeville, Ala. Hawthorne, Calif. Inglewood, Calif. Miami, Fla. Montgomery, Ala. Long Beach, Calif. Pasadena, Calif Stephenville, Texas Decatur, Ga. Immokalee, Fla. Carrollton, Ga. Dallas, Texas
93 Guy Sr., Lawrence DL 6-4 315 3/17/1990 13 Arizona State 170 Pharms Jr., Jeremiah DL 6-3 300 10/16/1996 1 Friends 59 Roberts, Sam DL 6-5 300 4/14/1998 2 Northwest Missouri St. 59 White, Kelon DE 6-5 290 1/20/1999 R Georgia Tech C 191 West Jr., Deathrich DL 6-6 280 7/26/1994 7 Arkansas C 181 Missouri St. 59 White, Kelon DE 6-5 290 1/20/1999 R Georgia Tech C 191 West Jr., Deathrich DL 6-6 280 7/26/1994 7 Arkansas C 181 Missouri St. 59 Missouri St. 50 Missour	Las Vegas, Nev. Stockton, Calif. Waynesville, Mo. Garner, N.C. Carrollton, Texas Glenarden, Md. Orlando, Fla. Dadeville, Ala. Hawthorne, Calif. Inglewood, Calif. Miami, Fla. Montgomery, Ala. Long Beach, Calif. Pasadena, Calif Stephenville, Texas Decatur, Ga. Immokalee, Fla. Carrollton, Ga. Dallas, Texas
Pharms Jr., Jeremiah	Stockton, Calif. Waynesville, Mo. Garner, N.C. Carrollton, Texas Glenarden, Md. Orlando, Fla. Dadeville, Ala. Hawthorne, Calif. Inglewood, Calif. Miami, Fla. Montgomery, Ala. Long Beach, Calif. Pasadena, Calif Stephenville, Texas Decatur, Ga. Immokalee, Fla. Carrollton, Ga. Dallas, Texas
96 Roberts, Sam DL 6-5 300 4/14/1998 2 Northwest Missouri St. 1 99 White, Keion DE 6-5 290 1/20/1999 R Georgia Tech (Waynesville, Mo. Garner, N.C. Carrollton, Texas Glenarden, Md. Orlando, Fla. Dadeville, Ala. Hawthorne, Calif. Inglewood, Calif. Miami, Fla. Montgomery, Ala. Long Beach, Calif. Pasadena, Calif Stephenville, Texas Decatur, Ga. Immokalee, Fla. Carrollton, Ga. Dallas, Texas
99 White, Keion DE 6-5 290 1/20/1999 R Georgia Tech 0 19 1 Wise Jr., Deatrich DL 6-6 280 7/26/1994 7 Arkansas (CILINEBACKER (Z)) 8 Bentley, JarWhaun LB 6-2 250 8/24/1996 6 Purdue 45 Board, Chris LB 6-2 244 7/23/1995 6 North Dakota State 0 33 Jennings, Anfernee LB 6-3 255 5/1/1997 4 Alabama 1 30 Mapu, Marte LB 6-3 255 5/1/1997 4 Alabama 1 30 Mapu, Marte LB 6-3 255 9/28/1996 5 Hawaii 1 3	Garner, N.C. Carrollton, Texas Glenarden, Md. Orlando, Fla. Dadeville, Ala. Hawthorne, Calif. Inglewood, Calif. Miami, Fla. Montgomery, Ala. Long Beach, Calif. Pasadena, Calif Stephenville, Texas Decatur, Ga. Immokalee, Fla. Carrollton, Ga. Dallas, Texas
91 Wise Jr., Deatrich DL 6-6 280 7/26/1994 7 Arkansas 0	Carrollton, Texas Glenarden, Md. Orlando, Fla. Dadeville, Ala. Hawthorne, Calif. Inglewood, Calif. Miami, Fla. Montgomery, Ala. Long Beach, Calif. Pasadena, Calif Stephenville, Texas Decatur, Ga. Immokalee, Fla. Carrollton, Ga. Dallas, Texas
Bentley, Ja'Whaun	Glenarden, Md. Orlando, Fla. Dadeville, Ala. Hawthorne, Calif. Inglewood, Calif. Miami, Fla. Montgomery, Ala. Long Beach, Calif. Pasadena, Calif Stephenville, Texas Decatur, Ga. Immokalee, Fla. Carrollton, Ga. Dallas, Texas
8 Bentley, JaWhaun LB 6-2 250 8/24/1996 6 Purdue 45 45 Board, Chris LB 6-2 244 7/23/1995 6 North Dakota State 0 33 Jennings, Anfernee LB 6-3 255 5/1/1997 4 Alabama I 30 Mapu, Marte LB 6-3 230 11/8/1999 R Scaramento State I 48 Tavai, Jahlani LB 6-3 240 9/18/1998 4 Michigan I 55 Uche, Josh LB 6-1 246 2/14/1998 5 Alabama I 55 Uche, Josh LB 6-1 246 2/14/1998 5 Alabama I 20 Dakson, Sonsh LB 6-1 191 5/22/2001 R 7 Crepon State L 2 27 Bryant, Myles DB 6-2 205 6/6/1989 11 Texas 1 </td <td>Orlando, Fla. Dadeville, Ala. Hawthorne, Calif. Inglewood, Calif. Miami, Fla. Montgomery, Ala. Long Beach, Calif. Pasadena, Calif Stephenville, Texas Decatur, Ga. Immokalee, Fla. Carrollton, Ga. Dallas, Texas</td>	Orlando, Fla. Dadeville, Ala. Hawthorne, Calif. Inglewood, Calif. Miami, Fla. Montgomery, Ala. Long Beach, Calif. Pasadena, Calif Stephenville, Texas Decatur, Ga. Immokalee, Fla. Carrollton, Ga. Dallas, Texas
45 Board, Chris 33 Jennings, Anfernee LB 6-3 255 5/1/1997 4 Alabama 1	Orlando, Fla. Dadeville, Ala. Hawthorne, Calif. Inglewood, Calif. Miami, Fla. Montgomery, Ala. Long Beach, Calif. Pasadena, Calif Stephenville, Texas Decatur, Ga. Immokalee, Fla. Carrollton, Ga. Dallas, Texas
33 Jennings, Anfernee LB 6-3 255 5/1/1997 4 Alabama [1 30 Mapu, Marte LB 6-3 230 11/8/1999 R SacramentoSate I	Dadeville, Ala. Hawthorne, Calif. Inglewood, Calif. Miami, Fla. Montgomery, Ala. Long Beach, Calif. Pasadena, Calif Stephenville, Texas Decatur, Ga. Immokalee, Fla. Carrollton, Ga. Dallas, Texas
48 Tavai, Jahlani LB 6-2 255 9/28/1996 5 Hawaii 1 55 Uche, Josh LB 6-3 240 9/18/1998 4 Michigan 1 3 Wilson Sr., Mack LB 6-1 246 2/141998 5 Alabama 1 28 Austin, Alex DB 6-1 191 5/22/2001 R Oregon State L 27 Bryant, Myles DB 5-9 192 1/2/1998 4 Washington II 28 Austin, Alex DB 6-1 191 5/22/2001 R Oregon State L 27 Bryant, Myles DB 5-9 192 1/2/1998 4 Washington II 22 Davis, Cody DB 6-2 205 6/6/1989 11 Texas Tech S 23 Dugger, Kyle DB 6-2 205 6/6/1989 11 Texas Tech S 24 Dugger, Kyle DB 6-2 205 3/22/1996 4 Lenoir-Rhyne II 25 Dackson, J.C. CB 6-1 198 11/17/1995 6 Maryland II 26 Mills, Jalen DB 5-10 185 9/20/1993 8 Auburn CB 1 27 Bryant DB 5-10 185 9/20/1993 8 Auburn CB 1 28 Mills, Jalen DB 5-11 217 10/4/1995 7 Michigan II 29 Jackson, J.C. DB 6-1 217 10/4/1995 7 Michigan II 21 Phillips, Adrian DB 5-11 208 3/28/1992 10 Texas CB 1 21 Phillips, Adrian DB 5-11 208 3/28/1992 10 Texas CB 1 22 Wade, Shaun CB 6-1 195 9/16/1998 3 Ohio State DFENSIVE LINE (8) 76 Anderson, Calvin CB 6-1 195 9/16/1998 3 Ohio State DFENSIVE LINE (8) 76 Anderson, Calvin C 6-5 305 3/25/1996 5 Texas II 60 Andrews, David C 6-3 300 7/10/1992 9 Georgia J 6-7 Andrews, Jake C 6-3 300 7/10/1999 P Florida J 7 77 Brown, Trent OL 6-8 370 4/13/1993 9 Florida J 7 78 Brown, Trent OL 6-8 370 4/13/1993 9 Florida J 7 79 Brown, Trent OL 6-8 320 4/17/1999 2 Illinois II 62 Sow, Sidy OL 6-5 318 6/10/1998 R Eastern Michigan II 63 Starpe, Cole OL 6-5 310 7/31/1998 2 Chattanooga II 64 Starpe, Balley OR 6-1 215 4/3/1995 5 West Virginia II 65 Dones, Mac QB 6-3 220 9/5/1998 3 Alabama J 7 67 Brown, Brown WR 6-0 197 5/7/2002 R Louisiana State II 68 Boutte, Kayshon WR 6-0 197 5/7/2002 R Louisiana State II 68 Boutte, Kayshon WR 6-0 197 5/7/2002 R Louisiana State II 69 Strange, Cole QR 6-1 215 1/28/2000 R Liberty J 1 69 Ferser Will QB 6-1 215 1/28/2000 R Liberty J 1 70 Ferser Will QB 6-1 215 1/28/2000 R Liberty J 1 71 Thornton, Tyquan WR 6-2 185 8/7/2000 2 Baylor II 71 Thornton, Tyquan WR 6-2 185 8/7/2000 2 Baylor II 71 Thornton, Tyquan WR 6-2 185 8/7/2009 9 Stanford II 71 Thornt	Inglewood, Calif. Miami, Fla. Montgomery, Ala. Long Beach, Calif. Pasadena, Calif Stephenville, Texas Decatur, Ga. Immokalee, Fla. Carrollton, Ga. Dallas, Texas
48 Tavai, Jahlani LB 6-2 255 9/28/1996 5 Hawaii 155 Uche, Josh LB 6-3 240 9/18/1998 4 Michigan 17 3 Wilson Sr., Mack LB 6-1 246 2/141998 5 Alabama 17 2 1 2 1 2 1 2 1 2 1 2 1 2 1 2 1 2 1	Mami, Fla. Montgomery, Ala. Long Beach, Calif. Pasadena, Calif Stephenville, Texas Decatur, Ga. Immokalee, Fla. Carrollton, Ga. Dallas, Texas
3 Wilson Sr., Mack LB 6-1 246 2/141998 5 Alabama 1	Montgomery, Ala. Long Beach, Calif. Pasadena, Calif Stephenville, Texas Decatur, Ga. Immokalee, Fla. Carrollton, Ga. Dallas, Texas
DEFENSIVE BACK (11) 28	Long Beach, Calif. Pasadena, Calif Stephenville, Texas Decatur, Ga. Immokalee, Fla. Carrollton, Ga. Dallas, Texas
28 Austin, Alex DB 6-1 191 5/22/2001 R Oregon State 1	Pasadena, Calif Stephenville, Texas Decatur, Ga. Immokalee, Fla. Carrollton, Ga. Dallas, Texas
27	Pasadena, Calif Stephenville, Texas Decatur, Ga. Immokalee, Fla. Carrollton, Ga. Dallas, Texas
22	Stephenville, Texas Decatur, Ga. Immokalee, Fla. Carrollton, Ga. Dallas, Texas
23 Dugger, Kyle 29 Jackson, J.C. CB 6-1 198 11/17/1995 6 Maryland I Jones, Jonathan DB 5-10 185 9/20/1993 8 Auburn C Mills, Jalen DB 6-0 200 4/6/1994 8 Louislana State I Peppers, Jabrill DB 5-11 217 10/4/1995 7 Michigan I Schooler, Brenden DB 5-11 217 10/4/1995 7 Michigan I Schooler, Brenden DB 6-1 210 5/30/1997 2 Texas I Schooler, Brenden DB 6-1 195 9/16/1998 3 Ohio State F Wade, Shaun C B 6-1 195 9/16/1998 3 Ohio State OFFENSIVE LINE (B) T MAME OFFENSIVE LINE (B) T Anderson, Calvin C Anderson, Calvin C Anderson, David C C 6-3 300 7/10/1992 9 Georgia C Andrews, Jake C C 6-3 300 11/11/1999 9 Florida T Andrews, Jake C C 6-3 300 4/17/1999 9 Florida D Lowe, Vederian C B Mafi, Atonio C C 6-3 330 10/20/2000 R UCLA C Sow, Sidy C D C 6-5 310 7/31/1998 R Eastern Michigan C Sow, Sidy C D C 6-5 310 7/31/1998 R Eastern Michigan C Sow, Sidy C D C 6-5 310 7/31/1998 R Eastern Michigan C D Jones, Mac C D S Strange, Cole C D C C S Sow, Sidy C D C S Sow, Sidy C D C C S Sow, Sidy C	Decatur, Ga. Immokalee, Fla. Carrollton, Ga. Dallas, Texas
29 Jackson, J.C. 31 Jones, Jonathan DB 5-10 185 9/20/1993 8 Auburn 2 Mills, Jalen DB 6-0 200 4/6/1994 8 Louisiana State [Immokalee, Fla. Carrollton, Ga. Dallas, Texas
31 Jones, Jonathan DB 5-10 185 9/20/1993 8 Auburn Q Q Mills, Jalen DB 6-0 200 4/6/1994 8 Louisiana State E 5 Peppers, Jabrill DB 5-11 217 10/4/1995 7 Michigan F E E E E E E E E E	Carrollton, Ga. Dallas, Texas
2 Mills, Jalen DB 6-0 200 4/6/1994 8 Louisiana State 1	Dallas, Texas
5 Peppers, Jabrill DB 5-11 217 10/4/1995 7 Michigan 6 1 21 Phillips, Adrian DB 5-11 208 3/28/1992 10 Texas 0 1 1 2	
21 Phillips, Adrian	rarantus, IV.J.
# NAME POS HT WT BORN YR COLLEGE # NAME POS HT WT BORN YR PR COLLEGE # NAME POS HT WT BORN YR PR COLLEGE # NAME POS HT WT BORN YR PR COLLEGE # NAME POS HT WT PR PR POS HT PR PR POS HT PR	Garland, Texas
# NAME POS HT WT BORN YR COLLEGE # NAME POS HT WT POS HT	Dana Point, Calif.
# NAME POS HT WT BORN YR COLLEGE OFFENSIVE LINE (8) 76 Anderson, Calvin OL 6-5 305 3/25/1996 5 Texas A 60 Andrews, David C 6-3 300 7/10/1992 9 Georgia 3 67 Andrews, Jake C 6-3 308 11/11/1999 R Troy N 77 Brown, Trent OL 6-8 370 4/13/1993 9 Florida A 59 Lowe, Vederian OL 6-6 320 4/17/1999 2 Illinois N 68 Mafi, Atonio OL 6-3 330 10/20/2000 R UCLA S 71 Onwenu, Mike OL 6-3 350 12/10/1997 4 Michigan N 62 Sow, Sidy OL 6-5 318 6/10/1998 R Eastern Michigan N 69 Strange, Cole OL 6-5 310 7/31/1998 2 Chattanooga N 69 Strange, Cole OL 6-5 310 7/31/1998 2 Chattanooga N 19 Grier, Will QB 6-1 215 4/3/1995 5 West Virginia II 10 Jones, Mac QB 6-3 220 9/5/1998 3 Alabama II 10 Jones, Mac QB 6-1 215 4/26/1999 2 Western Kentucky N WIDE RECEIVER (7) 80 Boutte, Kayshon WR 6-0 197 5/7/2002 R Louisiana State N 81 Douglas, Demario WR 5-8 192 12/8/2000 R Liberty J 1 Parker, DeVante WR 6-3 215 1/20/1993 9 Louisville L 83 Reagor, Jalen WR 5-11 197 1/2/1999 4 TCU N 18 Slater, Matthew WR 6-0 205 9/9/1985 16 UCLA A 7 Smith-Schuster, JuJu WR 6-1 215 11/22/1996 7 Southern California II 11 Thornton, Tyquan WR 6-2 185 8/7/2000 2 Baylor N RUNNING BACK (4) 15 Elliott, Ezekiel RB 6-0 228 7/22/1995 8 Ohio State S 39 Hasty, JaMycal RB 5-8 205 9/12/1993 9 Stanford II 14 Montgomery II, Ty RB 6-0 220 1/22/1993 9 Stanford	Jacksonville, Fla.
# NAME OFFENSIVE LINE (8) 76 Anderson, Calvin	
76 Anderson, Calvin OL 6-5 305 3/25/1996 5 Texas A 60 Andrews, David C 6-3 300 7/10/1992 9 Georgia 3 67 Andrews, Jake C 6-3 308 11/11/1999 R Troy N 77 Brown, Trent OL 6-8 370 4/13/1993 9 Florida A 59 Lowe, Vederian OL 6-6 320 4/17/1999 2 Illinois F 68 Mafi, Atonio OL 6-3 330 10/20/2000 R UCLA S 71 Onwenu, Mike OL 6-3 350 12/10/1997 4 Michigan E 62 Sow, Sidy OL 6-5 318 6/10/1998 R Eastern Michigan E 69 Strange, Cole OL 6-5 318 6/10/1998 R Eastern Michigan E 19	H.S. HOMETOWN
60 Andrews, David C 6-3 300 7/10/1992 9 Georgia 3 6 6 7 Andrews, Jake C 6-3 308 11/11/1999 R Troy 7 Brown, Trent OL 6-8 370 4/13/1993 9 Florida 6 8 Mafi, Atonio OL 6-6 320 4/17/1999 2 Illinois 6 6 Mafi, Atonio OL 6-3 330 10/20/2000 R UCLA 5 6 8 Mafi, Atonio OL 6-3 330 10/20/2000 R UCLA 5 7 Onwenu, Mike OL 6-3 350 12/10/1997 4 Michigan 6 6 9 Strange, Cole OL 6-5 318 6/10/1998 R Eastern Michigan 6 9 Strange, Cole OL 6-5 310 7/31/1998 2 Chattanooga 6 QUARTERBACK (3) 19 Grier, Will QB 6-1 215 4/3/1995 5 West Virginia 6 10 Jones, Mac QB 6-3 220 9/5/1998 3 Alabama 3 4 Zappe, Bailey QB 6-1 215 4/26/1999 2 Western Kentucky 5 WIDE RECEIVER (7) 80 Boutte, Kayshon WR 6-0 197 5/7/2002 R Louisiana State 6 1 Parker, DeVante WR 5-8 192 12/8/2000 R Liberty 3 1 Parker, DeVante WR 6-3 215 1/20/1993 9 Louisville 1 Parker, DeVante WR 6-1 215 1/2/1999 4 TCU 1 Na Slater, Matthew WR 6-0 205 9/9/1985 16 UCLA 6 7 Smith-Schuster, JuJu WR 6-1 215 11/22/1996 7 Southern California 1 Thornton, Tyquan WR 6-2 185 8/7/2000 2 Baylor 6 1 RUNNING BACK (4) 15 Elliott, Ezekiel RB 6-0 228 7/22/1995 8 Ohio State 5 14 Montgomery II, Ty RB 6-0 220 1/22/1993 9 Stanford 1 Parker, DeVante RB 5-8 205 9/12/1993 9 Stanford	
67 Andrews, Jake C 6-3 308 11/11/1999 R Troy F 77 Brown, Trent OL 6-8 370 4/13/1993 9 Florida // 6 6 6 6 8 4 6 8 7	Austin, Texas
77 Brown, Trent OL 6-8 370 4/13/1993 9 Florida A 59 Lowe, Vederian OL 6-6 320 4/17/1999 2 Illinois F 68 Mafi, Atonio OL 6-3 330 10/20/2000 R UCLA S 71 Onwenu, Mike OL 6-3 350 12/10/1997 4 Michigan E 62 Sow, Sidy OL 6-5 318 6/10/1998 R Eastern Michigan E 69 Strange, Cole OL 6-5 310 7/31/1998 2 Chattanooga H 69 Strange, Cole OL 6-5 310 7/31/1998 2 Chattanooga H 69 Strange, Cole OL 6-5 310 7/31/1998 2 Chattanooga H QB 6-1 215 4/3/1995 5 West Virginia E 19 Grier, Will QB <td>Johns Creek, Ga.</td>	Johns Creek, Ga.
59 Lowe, Vederian OL 6-6 320 4/17/1999 2 Illinois F 68 Mafi, Atonio OL 6-3 330 10/20/2000 R UCLA S 71 Onwenu, Mike OL 6-3 350 12/10/1997 4 Michigan I 62 Sow, Sidy OL 6-5 318 6/10/1998 R Eastern Michigan I 69 Strange, Cole OL 6-5 310 7/31/1998 2 Chattanooga H QUARTERBACK (3) 19 Grier, Will QB 6-1 215 4/3/1995 5 West Virginia I 10 Jones, Mac QB 6-3 220 9/5/1998 3 Alabama J 4 Zappe, Bailey QB 6-1 215 4/26/1999 2 Western Kentucky W WIDE RECEIVER (7) 80 Boutte, Kayshon WR 6-0 197 5/7/2002 R	Millbrook, Ala.
68 Mafi, Atonio OL 6-3 330 10/20/2000 R UCLA S 71 Onwenu, Mike OL 6-3 350 12/10/1997 4 Michigan G 62 Sow, Sidy OL 6-5 318 6/10/1998 R Eastern Michigan G 69 Strange, Cole OL 6-5 310 7/31/1998 2 Chattanooga F QUARTERBACK (3) 19 Grier, Will QB 6-1 215 4/3/1995 5 West Virginia G 10 Jones, Mac QB 6-3 220 9/5/1998 3 Alabama J 4 Zappe, Bailey QB 6-1 215 4/26/1999 2 Western Kentucky W WIDE RECEIVER (7) 80 Boutte, Kayshon WR 6-0 197 5/7/2002 R Louisiana State M 81 Douglas, Demario WR 5-8 192 12/8/2000 R Liberty J 1 Parker, DeVante WR 6-3 215 1/20/1993 9 Louisville L 83 Reagor, Jalen WR 5-11 197 1/2/1999 4 TCU T 18 Slater, Matthew WR 6-0 205 9/9/1985 16 UCLA A 7 Smith-Schuster, JuJu WR 6-1 215 11/22/1996 7 Southern California L 11 Thornton, Tyquan WR 6-2 185 8/7/2000 2 Baylor M RUNNING BACK (4) 15 Elliott, Ezekiel RB 6-0 228 7/22/1995 8 Ohio State S 39 Hasty, JaMycal RB 5-8 205 9/12/1996 4 Baylor L	Albany, Ga.
71 Onwenu, Mike OL 6-3 350 12/10/1997 4 Michigan I 62 Sow, Sidy OL 6-5 318 6/10/1998 R Eastern Michigan E 69 Strange, Cole OL 6-5 310 7/31/1998 2 Chattanooga E QUARTERBACK (3) 19 Grier, Will QB 6-1 215 4/3/1995 5 West Virginia I 10 Jones, Mac QB 6-3 220 9/5/1998 3 Alabama J 4 Zappe, Bailey QB 6-1 215 4/26/1999 2 Western Kentucky W WIDER RECEIVER (7) 80 Boutte, Kayshon WR 6-0 197 5/7/2002 R Louisiana State M 81 Douglas, Demario WR 5-8 192 12/8/2000 R Liberty J 1 Parker, DeVante WR 6-3 215	Rockford, III.
62 Sow, Sidy OL 6-5 318 6/10/1998 R Eastern Michigan E 69 Strange, Cole OL 6-5 310 7/31/1998 2 Chattanooga P QUARTERBACK (3) 19 Grier, Will QB 6-1 215 4/3/1995 5 West Virginia E 10 Jones, Mac QB 6-3 220 9/5/1998 3 Alabama J 3 4 Zappe, Bailey QB 6-1 215 4/26/1999 2 Western Kentucky WIDE RECEIVER (7) 80 Boutte, Kayshon WR 6-0 197 5/7/2002 R Louisiana State M 12 Douglas, Demario WR 5-8 192 12/8/2000 R Liberty J 1 Parker, DeVante WR 6-3 215 1/20/1993 9 Louisville L 18 Slater, Matthew WR 6-0 205 9/9/1985 16 UCLA M 7 Smith-Schuster, JuJu WR 6-1 215 11/22/1996 7 Southern California L 11 Thornton, Tyquan WR 6-2 185 8/7/2000 2 Baylor M 15 Elliott, Ezekiel RB 6-0 228 7/22/1995 8 Ohio State 5 14 Montgomery II, Ty RB 6-0 220 1/22/1993 9 Stanford Elliott, Ezekiel RB 5-8 205 9/12/1996 4 Baylor L 19 Montgomery II, Ty RB 6-0 220 1/22/1993 9 Stanford	Shoreview, Calif. Detroit, Mich.
69 Strange, Cole OL 6-5 310 7/31/1998 2 Chattanooga Record Color C	Bromont, Quebec
QUARTERBACK (3) 19 Grier, Will QB 6-1 215 4/3/1995 5 West Virginia II 10 Jones, Mac QB 6-3 220 9/5/1998 3 Alabama J 4 Zappe, Bailey QB 6-1 215 4/26/1999 2 Western Kentucky W WIDE RECEIVER (7) 80 Boutte, Kayshon WR 6-0 197 5/7/2002 R Louisiana State M 81 Douglas, Demario WR 5-8 192 12/8/2000 R Liberty J 1 Parker, DeVante WR 6-3 215 1/20/1993 9 Louisville L 83 Reagor, Jalen WR 5-11 197 1/21/1999 4 TCU V 18 Slater, Matthew WR 6-0 205 9/9/1985 16 UCLA A 7 Smith-Schuster, JuJu WR 6-1 215 11/22/199	Knoxville, Tenn.
19 Grier, Will QB 6-1 215 4/3/1995 5 West Virginia ID 10 Jones, Mac QB 6-3 220 9/5/1998 3 Alabama 3 4 Zappe, Bailey QB 6-1 215 4/26/1999 2 Western Kentucky V WIDE RECEIVER (7) 80 Boutte, Kayshon WR 6-0 197 5/7/2002 R Louisiana State M 81 Douglas, Demario WR 5-8 192 12/8/2000 R Liberty J 1 Parker, DeVante WR 6-3 215 1/20/1993 9 Louisville L 83 Reagor, Jalen WR 5-11 197 1/21/1999 4 TCU V 18 Slater, Matthew WR 6-1 215 11/22/1999 7 Southern California L 11 Thornton, Tyquan WR 6-2 185 8/7/2000 2 </td <td>Moxime, remi.</td>	Moxime, remi.
4 Zappe, Bailey QB 6-1 215 4/26/1999 2 Western Kentucky WIDE RECEIVER (7) 80 Boutte, Kayshon WR 6-0 197 5/7/2002 R Louisiana State M 12/8/2000 R Liberty Days M 12/8/2000 R 12/8	Davidson, N.C.
WIDE RECEIVER (7) 80 Boutte, Kayshon WR 6-0 197 5/7/2002 R Louisiana State M 81 Douglas, Demario WR 5-8 192 12/8/2000 R Liberty J 1 Parker, DeVante WR 6-3 215 1/20/1993 9 Louisville L 83 Reagor, Jalen WR 5-11 197 1/2/1999 4 TCU V 18 Slater, Matthew WR 6-0 205 9/9/1985 16 UCLA A 7 Smith-Schuster, JuJu WR 6-1 215 11/22/1996 7 Southern California L 11 Thornton, Tyquan WR 6-2 185 8/7/2000 2 Baylor M RUNNING BACK (4) 1 15 Elliott, Ezekiel RB 6-0 228 7/22/1995 8 Ohio State 5 39 Hasty, JaMycal RB 5-8 <t< td=""><td>Jacksonville, Fla.</td></t<>	Jacksonville, Fla.
80 Boutte, Kayshon WR 6-0 197 5/7/2002 R Louisiana State If 81 Douglas, Demario WR 5-8 192 12/8/2000 R Liberty J 1 Parker, DeVante WR 6-3 215 1/20/1993 9 Louisville L 83 Reagor, Jalen WR 5-11 197 1/2/1999 4 TCU V 18 Slater, Matthew WR 6-0 205 9/9/1985 16 UCLA A 7 Smith-Schuster, JuJu WR 6-1 215 11/22/1996 7 Southern California L 11 Thornton, Tyquan WR 6-2 185 8/7/2000 2 Baylor M RUNNING BACK (4) T State, State R 6-0 228 7/22/1995 8 Ohio State 9 39 Hasty, JaMycal RB 5-8 205 9/12/1996 4 Baylor <	Victoria, Texas
81 Douglas, Demario WR 5-8 192 12/8/2000 R Liberty 3 1 Parker, DeVante WR 6-3 215 1/20/1993 9 Louisville L 83 Reagor, Jalen WR 5-11 197 1/2/1999 4 TCU W 18 Slater, Matthew WR 6-0 205 9/9/1985 16 UCLA W 7 Smith-Schuster, JuJu WR 6-1 215 11/22/1996 7 Southern California L 11 Thornton, Tyquan WR 6-2 185 8/7/2000 2 Baylor I RRUNNING BACK (4) 15 Elliott, Ezekiel RB 6-0 228 7/22/1995 8 Ohio State 5 39 Hasty, JaMycal RB 5-8 205 9/12/1996 4 Baylor L 14 Montgomery II, Ty RB 6-0 220 1/22/1993 9 Stanford <td></td>	
1 Parker, DeVante WR 6-3 215 1/20/1993 9 Louisville L 83 Reagor, Jalen WR 5-11 197 1/2/1999 4 TCU W 18 Slater, Matthew WR 6-0 205 9/9/1985 16 UCLA A 7 Smith-Schuster, JuJu WR 6-1 215 11/22/1996 7 Southern California L 11 Thornton, Tyquan WR 6-2 185 8/7/2000 2 Baylor I RUNNING BACK (4) 15 Elliott, Ezekiel RB 6-0 228 7/22/1995 8 Ohio State S 39 Hasty, JaMycal RB 5-8 205 9/12/1996 4 Baylor L 14 Montgomery II, Ty RB 6-0 220 1/22/1993 9 Stanford I	New Iberia, La.
83 Reagor, Jalen WR 5-11 197 1/2/1999 4 TCU VI 18 Slater, Matthew WR 6-0 205 9/9/1985 16 UCLA A 7 Smith-Schuster, JuJu WR 6-1 215 11/22/1996 7 Southern California L 11 Thornton, Tyquan WR 6-2 185 8/7/2000 2 Baylor I RUNNING BACK (4) 15 Elliott, Ezekiel RB 6-0 228 7/22/1995 8 Ohio State S 39 Hasty, JaMycal RB 5-8 205 9/12/1996 4 Baylor L 14 Montgomery II, Ty RB 6-0 220 1/22/1993 9 Stanford L	Jacksonville, Fla.
18 Slater, Matthew WR 6-0 205 9/9/1985 16 UCLA A 7 Smith-Schuster, JuJu WR 6-1 215 11/22/1996 7 Southern California I 11 Thornton, Tyquan WR 6-2 185 8/7/2000 2 Baylor I RUNNING BACK (4) 15 Elliott, Ezekiel RB 6-0 228 7/22/1995 8 Ohio State 5 39 Hasty, JaMycal RB 5-8 205 9/12/1996 4 Baylor I 14 Montgomery II, Ty RB 6-0 220 1/22/1993 9 Stanford I	Louisville, Ky.
7 Smith-Schuster, JuJu WR 6-1 215 11/22/1996 7 Southern California I. 11 Thornton, Tyquan WR 6-2 185 8/7/2000 2 Baylor ft RUNNING BACK (4) 15 Elliott, Ezekiel RB 6-0 228 7/22/1995 8 Ohio State 9 39 Hasty, JaMycal RB 5-8 205 9/12/1996 4 Baylor I. 14 Montgomery II, Ty RB 6-0 220 1/22/1993 9 Stanford I.	Waxahachie, Texas
11 Thornton, Tyquan WR 6-2 185 8/7/2000 2 Baylor P RUNNING BACK (4) 15 Elliott, Ezekiel RB 6-0 228 7/22/1995 8 Ohio State 5 39 Hasty, JaMycal RB 5-8 205 9/12/1996 4 Baylor L 14 Montgomery II, Ty RB 6-0 220 1/22/1993 9 Stanford I	Anaheim, Calif.
RUNNING BACK (4) 15 Elliott, Ezekiel RB 6-0 228 7/22/1995 8 Ohio State 5 39 Hasty, JaMycal RB 5-8 205 9/12/1996 4 Baylor L 14 Montgomery II, Ty RB 6-0 220 1/22/1993 9 Stanford D	Long Beach, Calif. Miami, Fla.
15 Elliott, Ezekiel RB 6-0 228 7/22/1995 8 Ohio State 5 39 Hasty, JaMycal RB 5-8 205 9/12/1996 4 Baylor L 14 Montgomery II, Ty RB 6-0 220 1/22/1993 9 Stanford I	· marring 1 Mar
14 Montgomery II, Ty RB 6-0 220 1/22/1993 9 Stanford I	St. Louis, Mo.
14 Montgomery II, Ty RB 6-0 220 1/22/1993 9 Stanford I	Longview, Texas
38 Stevenson Rhamondre RB 6-0 227 2/23/1998 3 Oklahoma	Dallas, Texas
	Las Vegas, Nev.
TIGHT END (3)	
	Lyndhurst, Ohio
	Stafford, N.J.
	Little Rock, Ark.
SPECIALISTS (3) # NAME POS HT WT BORN YR COLLEGE I	H.S. HOMETOWN
# NAME POS HI WI BORN YR COLLEGE I	THO HOMETOWN
	Pontiac, Mich.
	El Cajon, Calif.
	Lebanon, Pa.
RESERVE/INJURED (11)	
	H.S. HOMETOWN
RESERVE/INJURED (11)	Austin Tour-
	Austin, Texas
	Tampa, Fla.
I to the state of	Portland, Ore.
I	Pago Pago, American Samoa
, , , , , , , , , , , , , , , , , , , ,	The Colony, Texas Enterprise, Ala.
	West Bloomfield, Mich.
,	Hinesville, Ga.
	Viera, Fla.
	Parkston, S.D.
, , ,,,,,,,,,,,,,,,,,,,,,,,,,,,,,,,,,,	1 (0 p. 20 0 1



How The Patriots Were Built

UPDATED:	November	21 2023

2018 Matthew Slater (5) 2015 Joe Cardona (5) 2016 David Andrews (fa) 2017 Deatrich Wise Jr. (4) 2018 Ja'Whaun Bentley (5)	YEAR	DRAFTEES (24)	VETERAN FREE AGENTS (16)	WAIVERS (1) / TRADES (6)	ROOKIE AND FIRST-YEAR FREE AGENTS (6)
2016 2017 Deatrich Wise Jr. (4) Lawrence Guy Sr. (7) (GB)	· · · · · · · · · · · · · · · · · · ·				
2016 2017 Deatrich Wise Jr. (4) Lawrence Guy Sr. (7) (GB)					
2017 Deatrich Wise Jr. (4) Lawrence Guy Sr. (7) (GB)	2015	Joe Cardona (5)			David Andrews (fa)
2017 Deatrich Wise Jr. (4) Lawrence Guy Sr. (7) (GB)	2014				
	2016				Jonathan Jones (fa)
	2017	Deatrich Wise Ir (4)	Lawrence Guy Sr. (7) (GB)		
2018 Ja'Whaun Bentley (5)		beatier wise sir (1)	zamence day on (7) (db)		
2018 Ja'Whaun Bentley (5)					
	2018	Ja'Whaun Bentley (5)			
2020 Kyle Dugger (2a) Cody Davis (fa) (STL) Myles Bryant (fa)	2020				Myles Bryant (fa)
Josh Uche (2b) Adrian Phillips (fa) (SD) Anfernee Jennings (3a)		` '	Adrian Phillips (Ta) (SD)		
Mike Onwenu (6a)		- , ,			
		(00)			
2021 Mac Jones (1) Davon Godchaux (5) (MIA) Trent Brown (7) (tr-LV)	2021	Mac Jones (1)	Davon Godchaux (5) (MIA)	Trent Brown (7) (tr-LV)	
Christian Barmore (2) Hunter Henry (2) (LAC) Shaun Wade (5) (tr-BAL)		, ,		Shaun Wade (5) (tr-BAL)	
Rhamondre Stevenson (4) Jalen Mills (7) (PHI)		Rhamondre Stevenson (4)	* * * * *		
Jahlani Tavai (2) (DET)			Janiani Tavai (2) (DET)		
2022 Cole Strange (1) Ty Montgomery (3) (GB) DeVante Parker (1) (tr-MIA) Jeremiah Pharms Jr. (fa)	2022	Cole Strange (1)	Tv Montgomery (3) (GB)	DeVante Parker (1) (tr-MIA)	Jeremiah Pharms Jr. (fa)
Tyquan Thornton (2) Jabrill Peppers (1) (CLE) Mack Wilson Sr. (5) (tr-CLE) Brenden Schooler (fa)		- , ,	,	. , , ,	• •
Bailey Zappe (4c)		Bailey Zappe (4c)			
Sam Roberts (6b)		Sam Roberts (6b)			
	2025	16 - 1 - 1 - 1 - 1 - 1 - 1 - 1 - 1 - 1 -	Chile Day 1 (Ca) (DAI)	Table and the state of the Color Table	Al. A. II. (7) (DUE)
2023 Keion White (2) Chris Board (fa) (BAL) JaMycal Hasty (fa) (CW-JAX) Alex Austin (7) (BUF) Marte Mapu (3) Pharaoh Brown (fa) (OAK) J.C. Jackson (fa) (tr-LAC)	2023				Alex Austin (7) (BUF)
Marte Mapu (3) Pharaoh Brown (fa) (OAK) J.C. Jackson (fa) (tr-LAC) Jake Andrews (4a) Ezekiel Elliott (1) (DAL) Vederian Lowe (6) (tr-MIN)			. , . ,	. , . ,	
Chad Ryland (4b) Mike Gesicki (2) (MIA)		` '		reachan zone (o) (a 1 iziv)	
Sidy Sow (4c) Will Grier (3) (CAR)		Sidy Sow (4c)	Will Grier (3) (CAR)		
Atonio Mafi (5) Jalen Reagor (1) (PHI)		• •			
Kayshon Boutte (6a) JuJu Smith-Schuster (2) (PIT)			JuJu Smith-Schuster (2) (PIT)		
Bryce Baringer (6b)		, - ,			
Demario Douglas (6c)		Demario Douglas (6C)			

NOTE: Team in parenthesis is the player's original team

(#) – indicates round drafted

(fa) - indicates non-drafted free agents

RESERVE/INJURED

Calvin Anderson (fa) (NE)
Isaiah Bolden (7)
Kendrick Bourne (fa) (SF)
Daniel Ekuale (fa) (CLE)
Christian Gonzalez (1)
Marcus Jones (3)
Matthew Judon (5) (BAL)
Raekwon McMillan (2) (MIA)
Riley Reiff (1) (DET)
Tre Nixon (7)
Tyrone Wheatley (fa) (tr-CLE)



Unofficial depth chart compiled by Patriots Media Relations

U	nomiciai depin ch	ari compiled by Pali	1015 Media Relations
		OFFENSE	
WR:	1 DeVante Parker	83 Jalen Reagor	80 Kayshon Boutte
			18 Matthew Slater
LT:	77 Trent Brown	59 Vederian Lowe	
LG:	69 Cole Strange	68 Atonio Mafi	
C:	60 David Andrews	67 Jake Andrews	
RG:	62 Sidy Sow	68 Atonio Mafi	
RT:	71 Mike Onwenu	59 Vederian Lowe	
TE:	85 Hunter Henry	88 Mike Gesicki	86 Pharaoh Brown
WR:	7 JuJu Smith-Schuster	11 Tyquan Thornton	81 Demario Douglas
QB:	10 Mac Jones	4 Bailey Zappe	19 Will Grier
RB:	15 Ezekiel Elliott	14 Ty Montgomery II	
RB:	38 Rhamondre Stevensor	39 JaMycal Hasty	
		DEFENSE	
LE:	91 Deatrich Wise Jr.	96 Sam Roberts	
DL:	92 Davon Godchaux	70 Jeremiah Pharms Jr.	
DL:	90 Christian Barmore	99 Keion White	
RE:	93 Lawrence Guy Sr.	99 Keion White	
LB:	33 Anfernee Jennings	55 Josh Uche	45 Chris Board
LB:	8 Ja'Whaun Bentley	3 Mack Wilson Sr.	
LB:	48 Jahlani Tavai	30 Marte Mapu	
LCB:	31 Jonathan Jones	26 Shaun Wade	
RCB:	29 J.C. Jackson	27 Myles Bryant	28 Alex Austin
S:	23 Kyle Dugger	21 Adrian Phillips	41 Brenden Schooler
S:	5 Jabrill Peppers	2 Jalen Mills	22 Cody Davis
17	27.61.10.1	SPECIAL TEAMS	
K:	37 Chad Ryland		
P:	17 Bryce Baringer		
H:	17 Bryce Baringer		
PR:	81 Demario Douglas	5 Jabrill Peppers	
KR:	14 Ty Montgomery II	27 Myles Bryant	

49 Joe Cardona

PRONUNICATION GUIDE						
Bryce Baringer	BEAR-ringer	Jabrill Peppers	juh-BRILL			
Ja'Whaun Bentley	ja-WHAN	Jalen Reagor	RAY-gur			
Kayshon Boutte	KAY-shawn BOO-tee	Chad Ryland	RYE-lind			
Joe Cardona	car-DOAN-a	Sidy Sow	sih-TEE sew			
Mike Gesicki	guh-SICK-ee	Rhamondre Stevenson	ruh-MON-dray			
Davon Godchaux	duh-VAHN GOD-chaw	Jahlani Tavai	ja-LAN-EE TAH-vie			
JaMycal Hasty	JUH-michael	Tyquan Thornton	tie-QUAN			
Atonio Mafi	MA-fee	Josh Uche	OO-chay			
Marte Mapu	mar-TAY mah-PU	Deatrich Wise Jr.	DEE-tritch			
Jalen Mills	JAY-lin	Bailey Zappe	ZAPP-ee			
Mike Onwenu	oh-WHEN-new					



2023 TRANSACTIONS

UPDATED: NOVEMBER	R 21, 2023		AUGUST 2023	(Continued)	
			8/12/2023	Vanterpool, Micah	Signed
JANUARY 2023			8/12/2023	Fatukasi, Olakunle	Released
1/10/2023	Hall, Terez	Signed to a future contract	8/12/2023	Heilig, Jourdan	Released
1/10/2023	Hawkins, Brad	Signed to a future contract	8/15/2023	Wells, Carson	Signed
1/10/2023	Howerton, Hayden	Signed to a future contract	8/15/2023	Addington, Tucker	Released
1/10/2023	Mosely, Quandre	Signed to a future contract	8/15/2023	Mitchell, DaMarcus	Released
1/10/2023	Munson, Calvin	Signed to a future contract	8/16/2023	Elliott, Ezekiel	Signed
1/10/2023		Signed to a future contract	8/22/2023	McCall, Marquan	Claimed off Waivers (Carolina)
1/10/2023	Pharms Jr., Jeremiah	Signed to a future contract	8/22/2023	Nixon, Tre McCall, Marquan	Released Released
1/10/2023 1/10/2023		Signed to a future contract Signed to a future contract	8/23/2023 8/23/2023	Nixon, Tre	Placed on Reseve/Injured
1/10/2023		Signed to a future contract	8/27/2023	Wheatley Jr., Tyrone	Acquired Via Trade (Cleveland)
1/10/2023		Signed to a future contract	8/27/2023	Strong Jr., Pierre	Traded to Cleveland
1/12/2023	Randle Jr., Rodney	Signed to a future contract	8/27/2023	Davis Jr., Carl	Released
1/18/2023	Fatukasi, Olakunle	Signed to a future contract	8/27/2023	Fagot, Diego	Released
1/24/2023		Signed to a future contract	8/27/2023	Hawkins, Brad	Released
1/30/2023		Signed to a future contract	8/27/2023	Lumpkin, Johnny	Released
			8/27/2023	Marable, C.J.	Released
FEBRUARY 2023			8/27/2023	Mosely, Quandre	Released
2/15/2023		Released	8/27/2023	Randle Jr., Rodney	Released
2/15/2023	Nordin, Quinn	Released	8/27/2023	Tavai, Justus	Released
2/15/2023		Released	8/27/2023	Vanterpool, Micah	Released
2/17/2023	Ray, LaBryan	Released	8/27/2023	Washington, Scotty	Released
MARCH 2023			8/27/2023	Wells, Carson Lowe, Vederian	Released Acquired Via Trade (Minnesota)
3/3/2023	Howerton, Hayden	Released	8/28/2023 8/28/2023	McSorley	Released
3/10/2023		Reserve/Retired	8/28/2023	Waitman, Corliss	Released
3/10/2023		Released	8/29/2023	Folk, Nick	Traded to Tennessee
3/15/2023		Traded to Atlanta	8/29/2023	Bolden, Isaiah	Placed on Reserve/Injured
3/16/2023		Signed	8/29/2023	McDermott, Conor	Placed on Reserve/Injured
3/16/2023	Hoyer, Brian	Released	8/29/2023	Davis, Cody	Placed on Reserve/PUP List
3/17/2023	Peppers, Jabrill	Re-signed	8/29/2023	Flowers, Trey	Placed on Reserve/PUP List
3/17/2023	Robinson, James	Signed	8/29/2023	Bledsoe, Joshuah	Released
3/17/2023		Signed	8/29/2023	Cunningham, Malik	Released
3/20/2023		Signed	8/29/2023	Ferentz, James	Released
3/20/2023		Signed	8/29/2023	Firkser, Anthony	Released
3/20/2023		Re-signed	8/29/2023	Giles-Harris, Joe	Released
3/21/2023	Cardona, Joe Davis, Cody	Re-signed Re-signed	8/29/2023	Harris, Kevin Hines Chasen	Released Released
3/21/2023 3/22/2023		Signed	8/29/2023 8/29/2023	Montgomery II, Ty	Released
3/23/2023		Re-signed	8/29/2023	Munson, Calvin	Released
3/23/2023		Signed	8/29/2023	Murray, Bill	Released
-,,	,	9	8/29/2023	Perkins, Ronnie	Released
APRIL 2023			8/29/2023	Pharms Jr. Jeremiah	Released
4/5/2023	Cajuste, Yodny	Re-signed	8/29/2023	Pitts, Thyrick	Released
4/13/2023		Signed	8/29/2023	Russey, Kody	Released
4/17/2023		Re-signed	8/29/2023	Sokol, Matt	Released
4/27/2023		Drafted	8/29/2023	Stueber, Andrew	Released
4/28/2023		Drafted	8/29/2023	Taylor, J.J.	Released
4/28/2023		Drafted	8/29/2023	Webb, Raleigh	Released
4/29/2023 4/29/2023	Andrews, Jake Ryland, Chad	Drafted Drafted	8/29/2023	Zappe, Bailey Bledsoe, Joshuah	Released Signed to the practice squad
4/29/2023	Sow, Sidy	Drafted	8/30/2023 8/30/2023	Brown, Pharaoh	Signed to the practice squad
4/29/2023		Drafted	8/30/2023	Cunningham, Malik	Signed to the practice squad
4/29/2023		Drafted	8/30/2023	Ferentz, James	Signed to the practice squad
4/29/2023		Drafted	8/30/2023	Giles-Harris, Joe	Signed to the practice squad
4/29/2023	Douglas, Demario	Drafted	8/30/2023	Harris, Kevin	Signed to the practice squad
4/29/2023		Drafted	8/30/2023	Montgomery II, Ty	Signed to the practice squad
4/29/2023	Bolden, Isaiah	Drafted	8/30/2023	Munson, Calvin	Signed to the practice squad
			8/30/2023	Perkins, Ronnie	Signed to the practice squad
MAY 2023		6 : 1	8/30/2023	Pitts, Thyrick	Signed to the practice squad
5/9/2023		Signed Released	8/30/2023	Russey, Kody	Signed to the practice squad
5/10/2023 5/12/2023	Bowden Jr., Lynn Ryland, Chad	Signed/Draft Choice	8/30/2023 8/30/2023	Sokol, Matt Stueber, Andrew	Signed to the practice squad Signed to the practice squad
5/12/2023		Signed/Draft Choice	8/30/2023	Waitman, Corliss	Signed to the practice squad Signed to the practice squad
5/12/2023		Signed/Draft Choice	8/30/2023	Zappe, Bailey	Signed to the practice squad
5/12/2023		Signed/Draft Choice	8/31/2023	Corral, Matt	Claimed off Waivers (Carolina)
5/12/2023		Signed/Draft Choice	8/31/2023	Thornton, Tyquan	Placed on Reserve/Injured
5/12/2023	Douglas, Demario	Signed/Draft Choice			
5/12/2023		Signed/Draft Choice	SEPTEMBER 2023		
5/12/2023		Signed/Draft Choice	9/1/2023	Luther, T.J.	Signed to the practice squad
5/12/2023		Signed	9/1/2023	Reagor, Jalen	Signed to the practice squad
5/12/2023 5/12/2023		Signed Signed	9/1/2023 9/4/2023	Pitts, Thyrick Brown, Pharaoh	Released from the practice squad Signed from the practice squad
		Released		Pharms Jr. Jeremiah	Signed from the practice squad Signed to the practice squad
5/18/2023 5/19/2023		Signed	9/4/2023 9/4/2023	Reiff, Riley	Placed on Reserve/Injured
5/24/2023		Signed/Draft Choice	9/8/2023	McDermott, Conor	Released from Reserve/Injured
5/25/2023		Signed	9/9/2023	Montgomery II, Ty	Signed from the practice squad
5/25/2023		Placed on Reserve/Injured	9/9/2023	Zappe, Bailey	Signed from the practice squad
			9/9/2023	Corral, Matt	Placed on Exempt/Left Squad
JUNE 2023			9/9/2023	Jones, Jack	Placed on Reserve/Injured
6/2/2023		Released	9/9/2023	Munson, Calvin	Elevated to the active roster
6/5/2023		Signed	9/12/2023	Munson, Calvin	Reverted back to the practice squad
6/12/2023		Signed	9/13/2023	Book, Ian	Signed to the practice squad
6/12/2023		Released	9/13/2023	Hooper, William	Signed to the practice squad
6/12/2023		Released Signed/Draft Choice	9/16/2023	Munson, Calvin Reagor, Jalen	Elevated to the active roster Elevated to the active roster
6/12/2023	Mapu, Marte	Signed/Draft Choice	9/16/2023 9/18/2023	Munson, Calvin	Reverted back to the practice squad
JULY 2023			9/18/2023	Reagor, Jalen	Reverted back to the practice squad
7/21/2023	Gonzalez, Christian	Signed/Draft Choice	9/18/2023	Book, Ian	Released from the practice squad
7/21/2023		Signed/Draft Choice	9/18/2023	Corral, Matt	Released
7/24/2023		Signed	9/21/2023	Borders, Breon	Signed to the practice squad
7/25/2023		Signed	9/21/2023	Hearn, Azizi	Signed to the practice squad
			9/23/2023	Grier, Will	Signed from Cincinati practice squad
AUGUST 2023			9/23/2023	Jones, Marcus	Placed on Reserve/Injured
8/1/2023		Claimed off Waivers (Chicago)	9/26/2023	Ekuale, Daniel	Placed on Reserve/Injured
8/1/2023		Reserve/Retired	9/26/2023	Hooper, William	Released from the practice squad
8/2/2023		Released	9/27/2023	Jones, Manny	Signed to the practice squad
8/3/2023 8/8/2023		Released Signed	9/30/2023	Pharms Jr. Jeremiah	Elevated to the active roster
8/10/2023		Signed Signed	OCTOBER 2023		
8/12/2023		Signed	10/2/2023	Pharms Jr. Jeremiah	Reverted back to the practice squad
-, 12, 2023	,	3	-3/2/2020		The second squad



2023 TRANSACTIONS

OCTOBER 2023 (Continued)

UDER 2023	(Continued)	
10/4/2023	Hill, Trysten	Signed to the practice squad
10/4/2023	Waitman, Corliss	Released from the practice squad
10/5/2023	Jackson, J.C.	Acquired Via Trade (LA Chargers)
10/7/2023	Reiff, Riley	Activated to the 53-man roster
10/7/2023	Pharms Jr., Jeremiah	Elevated to the active roster
10/7/2023	Gonzalez, Christian	Placed on Reserve/Injured
10/9/2023	Pharms Jr., Jeremiah	Reverted back to the practice squad
10/14/2023	Judon, Matthew	Placed on Reserve/Injured
10/14/2023	Wheatley Jr., Tyrone	Placed on Reserve/Injured
10/14/2023	Thornton, Tyquan	Activated to the 53-man roster
10/14/2023	Cunningham, Malik	Signed from the practice squad
10/14/2023	Pharms Jr., Jeremiah	Elevated to the active roster
10/14/2023	Reagor, Jalen	Elevated to the active roster
10/16/2023	Pharms Jr., Jeremiah	Reverted back to the practice squad
10/16/2023	Reagor, Jalen	Reverted back to the practice squad
10/17/2023	McDermott, Conor	Signed to the practice squad
10/18/2023	Bradley-King, William	Signed to the practice squad
10/18/2023	Taylor, Patrick	Signed to the practice squad
10/18/2023	Jones, Manny	Released from the practice squad
10/18/2023	Luther, T.J.	Released from the practice squad
10/19/2023	Speed, Ameer	Released
10/21/2023	Davis, Cody	Activated to the 53-man roster
10/21/2023	Jones, Jack	Activated to the 53-man roster
10/21/2023	Reiff, Riley	Placed on Reserve/Injured
10/21/2023	Hill, Trysten	Elevated to the active roster
10/21/2023	Reagor, Jalen	Elevated to the active roster
10/23/2023	Hill, Trysten	Reverted back to the practice squad
10/23/2023	Reagor, Jalen	Reverted back to the practice squad
10/24/2023	Cunningham, Malik	Released
10/24/2023	Flowers, Trey	Released
10/26/2023	Reagor, Jalen	Signed from the practice squad
10/26/2023	Cunningham, Malik	Signed to the practice squad
10/28/2023	McDermott, Conor	Elevated to the active roster
10/30/2023	McDermott, Conor	Reverted back to the practice squad
10/31/2023	Bourne, Kendrick	Placed on Reserve/Injured

NOVEMBER 2023

JLK ZUZJ	
11/2/2023	Austin, Alex
11/3/2023	Anderson, Calvin
11/4/2023	Pharms Jr., Jeremia
11/4/2023	McDermott, Conor
11/6/2027	McDermott, Conor
11/7/2023	Luther, T.J.
1/11/2023	McDermott, Conor
1/11/2023	Munson, Calvin
1/13/2023	McDermott, Conor
1/13/2023	Munson, Calvin
1/13/2023	Jones, Jack
1/13/2023	Hasty, JaMycal

Signed Placed on Reserve/Injured Signed from the practice squad Elevated to the active roster Reverted back to the practice squad Signed to the practice squad Elevated to the active roster Elevated to the active roster Reverted back to the practice squad Reverted back to the practice squad Released (Calimed off Waivers (Jacksonville)

SERIES HISTORY





The New England Patriots and the New York Giants will meet for the 12th time in the regular season and for the first time since Oct. 10, 2019, when the Patriots beat the Giants, 35-14, at Gillette Stadium in a Thursday Night Football Game.

The clubs have been frequent preseason opponents recently, squaring off in the preseason openers for three straight years from 2001-03 and resuming the series in 2005 when they started to meet in the preseason finale through the 2021 season (except for the 2020 season). The teams broke from that tradition when they met in the preseason opener in the 2022 season, before the streak of preseason matchups ended in 2023.

The Patriots have faced the Giants more than any other team in the preseason with 31 matchups. Philadelphia is second with 24 preseason games.

The teams played three times during the 2007 and 2011 seasons with meetings in the preseason, the regular season and in the Super Bowl.

Overall, the Patriots claim a 7-4 edge in regular season play.

REGULAR SEASON • PATRIOTS 7, GIANTS 4

DATE	RESULT	SCORE	H/A	STADIUM
10/18/70	L	0-16	Н	Harvard Stadium
09/22/74	W	28-20	Α	Yale Bowl
11/08/87	L	10-17	Α	Giants Stadium
12/30/90	L	10-13	Н	Foxboro Stadium
12/21/96	W	23-22	Α	Giants Stadium
09/26/99	W	16-14	Н	Foxboro Stadium
10/12/03	W	17-6	Н	Gillette Stadium
12/29/07	W	38-35	Α	Giants Stadium
11/06/11	L	20-24	Н	Gillette Stadium
11/15/15	W	27-26	Α	MetLife Stadium
10/10/19	W	35-14	Н	Gillette Stadium

POSTSEASON • GIANTS 2, PATRIOTS 0

STADIUM	H/A	SCORE	RESULT	DATE
U. of Phoenix Stadiun	Ν	14-17	L	02/03/08
Lucas Oil Stadiun	Ν	17-21	1	02/05/12

NEW ENGLAND TIES

In the decades leading up to the founding of the American Football League in 1960, many football fans in New England followed the Giants, a franchise founded in 1925. New England-based NFL outfits such as the Providence Steam Roller (1925-31), the Boston Redskins (1932-36) and the Boston Yanks (1944-48) folded or moved away, leaving the Giants as the closest NFL team to New England until the Patriots franchise inaugurated play in the 1960 season

Patriots head coach Bill Belichick spent 12 seasons on the Giants' coaching staff, and was the team's defensive coordinator for their victories in Super Bowls XXI and XXV. Belichick joined the Giants as the special teams coach on Ray Perkins' staff in 1979, and during his tenure coached special teams (1979-82), linebackers (1980-84) and the secondary (1989-90), while also holding defensive coordinator responsibilities (1985-90).

MEMORABLE MATCHUPS

Aug. 15, 1971 — The Patriots defeated the Giants, 20-14, in the opening preseason game at the old Foxboro Stadium.

Dec. 21, 1996 — The Patriots rallied from a 22-3 fourth-quarter deficit to clinch a first-round playoff bye with a 23-22 win at Giants Stadium.

Aug. 10, 2001 — New England began its first Super Bowl championship season with a 14-0 preseason shutout of the defending NFC champion Giants

Dec. 29, 2007 — The Patriots defeated the Giants with a thrilling 38-35 score to cap off the first 16-0 regular season in NFL history.

February 3, 2008 — The Patriots faced the Giants in Super Bowl XLII in Glendale, Ariz. The Giants 17-14 win snapped the Patriots perfect season.

February 5, 2012 — The Patriots faced the Giants in Super Bowl XLVI in Indianapolis, Ind. The Giants took a 21-17 lead when they scored with 57 seconds left in the game and held the Patriots on a final drive to secure the win.

November 15, 2015 – K Stephen Gostkowski drilled a 54-yard field goal with one second to play to lift the Patriots to a 27-26 come-from-behind victory. The Giants took a 26-24 lead with 1:47 to play before QB Tom Brady drove the Patriots 44 yards and converted a fourth-and-10 on the series to set up the game-winning field goal.

TALE OF THE TAPE

2023 Regular Season	New England	N.Y. Giants
Record	2-8	3-8
Divisional Standings	4th	4th
Total Yards Gained	2,945	2,884
Total Offense (Rank)	295.5 (26)	262.2 (32)
Rush Offense	94.9 (27)	111.5 (13)
Pass Offense	199.6 (22)	150.6 (32)
Points Per Game	14.1 (31)	13.5 (32)
Total Yards Allowed	3,265	4,088
Total Defense	326.5 (16)	371.6 (28)
Rush Defense	97.7 (9)	135.1 (29)
Pass Defense	228.8 (18T)	236.5 (22)
Points Allowed/Game	23.8 (23T)	25.9 (28)
Possession Avg.	27:18	30:05
Sacks Allowed/Yards Lost	23/139	63/337
Sacks Made/Yards	18/124	19/154
Total Touchdowns	15	16
Penalties Against/Yards	63/465	62/496
Punts/Avg.	50/48.1	64/46.9
Takeaway/Giveaway Ratio	-6 (26T)	+3 (9T)



PATRIOTS AT NEW YORK GIANTS

FORMER COLLEGE CONNECTIONS

	FOR	MER COLLEGE TEAMM	ATES
A	NE NE NE NE NE NE NE NE NYG	TE Coach Will Lawing Off. Coord. Bill O'Brien S Xavier McKinney OT Evan Neal DE A'Shawn Robinson C J.C. Hassenauer CB Aaron Robinson HC Brian Daboll	2018-20 2015-19 2018-20 2016-2018 2019 2009-2011 2011-13, 2019 2021-22 2021-22 2017-19 2019-21 2013-15 2014-17 2016 2017
A	NE	DB Azizi Hearn	2017-18
	NYG	RB Gary Brightwell Jr.	2017-20
	NE	DB Jonathan Jones	2012-15
	NYG	WR Darius Slayton	2015-18
탕	NE	WR Tyquan Thornton	2018-21
	NYG	RBs Coach Jeff Nixon	2017-19
D	NE	LB Joe Giles-Harris	2015-18
	NYG	RB Deon Jackson	2017-20
	NYG	QB Daniel Jones	2015-18
Up.	NE	WR Tre Nixon	2018-20
	NE	DL Trysten Hill	2016-18
	NYG	CB Aaron Robinson	2017-20
(interest	NE	OL Trent Brown	2013-14
	NE	CB J.C. Jackson	2015
	NE	QB Will Grier	2014-15
	NYG	LB Jarrad Davis	2013-16
	NE	CB Isaiah Bolden	2018-19
	NYG	S Coach Michael Treier	2019
<u>C</u> r	NE	DE Keion White	2021-22
	NYG	RB Hassan Hall	2022
WH	NE	DB Marcus Jones	2019-21
	NE	OL Kody Russey	2021
	NYG	S Gervarrius Owens	2019-22
I	NE	Coaching Asst/Def. V'Angelo Bentley	2012-15
	NYG	LB Jihad Ward	2014-15
LSU	NE	WR Kayshon Boutte	2020-22
	NYG	CB Cordale Flott	2019-21
	NYG	K Cade York	2019-21
M	NE	K Chad Ryland	2022
	NYG	CB Deonte Banks	2019-22

M	NE	OL Mike Onwenu	2016-19
	NE	LB Josh Uche	2016-19
	NE	OL Andrew Stueber	2017-21
	NE	DB Jabrill Peppers	2014-16
	NYG	G Jalen Mayfield	2018-20
	NYG	G Ben Bredeson	2016-19
OMICSTATE	NE	LB Raekwon McMillan	2014-16
	NE	CB Shaun Wade	2017-20
	NE	RB Ezekiel Elliott	2013-15
	NYG	CB Cameron Brown	2018-22
	NYG	WR Parris Campbell	2014-18
Q	NE	RB Rhamondre Stevenson	2019-20
	NYG	TE Ryan Jones	2017-19
O	NE NE NE NYG NYG NYG NYG	TE Pharaoh Brown DB Brenden Schooler CB Christian Gonzalez OL Coach Adrian Klemm DE Jordon Riley LB Kayvon Thibodeaux G Shane Lemieux OLB Justin Hollins	2012-16 2016-19 2022 2022 2022 2019-21 2015-19 2014-18
	NE	TE Mike Gesicki	2014-17
	NE	Coaching Asst/Def. V'Angelo Bentley	2019-21
	NYG	RB Saquon Barkley	2015-17
	NYG	Off. Asst. Christian Daboll	2020-22
ş	NE	WR JuJu Smith-Schuster	2014-16
	NE	DB Jack Jones	2016-17
	NYG	CB Adoree' Jackson	2014-16
\$	NE	WR Ty Montgomery II	2011-14
	NYG	LB Bobby Okereke	2014-18
5	NE	Off. Asst. Evan Rothstein	2010-11
	NYG	G Justin Pugh	2009-12
*	NE	DB Adrian Phillips	2010-13
	NE	DB Brenden Schooler	2020-21
	NE	OL Calvin Anderson	2018
	NYG	Asst. QBs Christian Jones	2018
Ucla	NE	OL Atonio Mafi	2018-22
	NYG	CB Darnay Holmes	2017-19
W	NE	DB Myles Bryant	2016-19
	NYG	QB Jacob Eason	2018-19
₩	NE	QB Will Grier	2016-18
	NYG	WR Bryce Ford-Wheaton	2018-22
	NYG	OT Yodny Cajuste	2014-18



PATRIOTS AT NEW YORK GIANTS

CONNECTIONS

FORMER NFL CONNECTIONS

2021-22

CB Breon Borders 2021 C Sean Harlow DL Trysten Hill 2022 OT Joshua Miles

2019-22 2018-22 G Justin Pugh LB Isaiah Simmons 2020-22

OL Conor McDermott

2017-19 **QB Tyrod Taylor** 2015-17 TE Tommy Sweeney 2019-22 GM Joe Schoen 2017-21 HC Brian Daboll 2018-21

ILB Coach John Egorugwu 2017-20 OL Coach Bobby Johnson 2019-21 QBs Coach Shea Tierney 2018-21

RAVENS BALTIMOR

DL Lawrence Guv 2014-16 LB Chris Board 2018-21 LB Matthew Judon 2016-20 WR Ty Montgomery II 2018



2020 G Ben Bredeson G Tyre Phillips 2020-21 2019-20 LB Jihad Ward QB Tyrod Taylor 2011-14 TE Darren Waller 2015-18 TEs Coach Andy Bischoff 2015-20 ILB Coach John Egorugwu 2015-16 Def. Coord. Don Martindale 2012-21 OLB Coach Drew Wilkins 2010-21 Def. Asst. Kevin Wilkins 2015-21

ANTHERS A R O I T N A

QB Will Grier 2012-19 2019-20 K Graham Gano CB Stantley Thomas-Oliver 2020-23

RBs Coach Jeff Nixon 2020-22

CINCINNATI BENGALS

OL Riley Reiff 2021 CB Nick McCloud 2021 QB Will Grier 2023

2019, 22 TE Pharaoh Brown

2018-19 DL Daniel Ekuale Asst. OL Billy Yates 2009-10 DB Jabrill Peppers 2017-18 Asst. OL Billy Yates 2009-10 LB Mack Wilson Sr. 2019-22



2021 TE Lawrence Cager 2019-21 P Jamie Gillan **QB Tyrod Taylor** 2018 Asst. DL Coach Bryan Cox 2009-10 DBs Coach Jerome Henderson 2009-11

DALLAS COWBOYS

RB Ezekiel Elliott 2016-22 DL Tysten Hill 2019-22 OB Will Grier 2021-22



WR Dennis Houston 2022

DETROIT LB Jahlani Tavai 2019-20 2022 LB Chris Board TE Matt Sokol 2020, 22

DE Trey Flowers 2019-21 **OL Riley Reiff** 2012-16 Asst. OBs Evan Rothstein 2012-20 Asst. OL Billy Yates 2018-20 LIONS DE A'Shawn Robinson 2016-19 LB Jarrad Davis 2022 K Randy Bullock 2021

DENVER

OLB Justin Hollins 2019 OL Calvin Anderson

DL Lawrence Guy 2011-12 2015-18 WR Tv Montgomerv II OL Coach Adrian Klemm 2005 **RB Patrick Taylor** 2021-23



OLB Justin Hollins 2022-23

OL James Ferentz 2014-15 TE Pharaoh Brown 2020-21 Off. Coord. Bill O'Brien 2014-20



OB Tyrod Taylor 2021 K Randy Bullock 2012-15 TEs Coach Andy Bischoff 2021-22

DB Cody Davis 2018-19 TE Matt Sokol 2019, 21



2021 LB Jihad Ward

VEGAS

OL Trent Brown 2019-20 TE Pharaoh Brown 2017 LB Raekwon McMillan 2020



LB Jihad Ward 2016-17 TE Darren Waller 2018-22 OL Coach Bobby Johnson 2015-17

ANGFIFS CHARGERS

2019-20 TE Hunter Henry 2016-20 **OB Tyrod Taylor**

DB Cody Davis 2013-17



WR Coach Mike Groh 2013-15

TE Mike Gesicki 2018-22 2017-20 DI Davon Godchaux LB Raekwon McMillan 2017-19 LB Calvin Munson 2019-21 WR DeVante Parker 2015-21

RB Matt Breida 2020 S Bobby McCain 2015-20 GM Joe Schoen 2008-16 RBs Coach Jeff Nixon 2011-15

YORK JETS

HC Bill Belichick



Asst. DL Coach Bryan Cox 1998-2000

EAGLES

DB Talen Mills 2016-20 WR Jalen Reagor 2020-22



TE Tyree Jackson 2021-22 WR Coach Mike Groh 2017-19

STEELERS

WR JuJu Smith-Schuster 2017-21 OL Coach Adrian Klemm 2019-21



2019-22 C J.C. Hassenauer

CO 49ERS SAN FRANCIS

WR Kendrick Bourne 2017-20 OI Trent Brown 2015-17



2017-19 **RB Matt Breida**

TENNESSEE TITANS

CB Breon Borders 2020-21

2017-20 CB Adoree' Jackson K Randy Bullock 2021-22

DMMANDER

DL William Bradley-King 2021-22



S Bobby McCain 2021-22



PATRIOTS AT NEW YORK GIANTS

CONNECTIONS

FORMER GIANTS

LB Calvin Munson (2017-18)
DB Jabrill Peppers (2019-21)
HC Bill Belichick (1979-90)
Asst. HC Joe Judge (2020-21)

FORMER PATRIOTS

WR Gunner Olszewski (2019-21) OT Yodny Cajuste (2019-22)

HC Brian Daboll (2000-06, 2013-16)

Asst. DL Coach Bryan Cox (2001)

DBs Coach Jerome Henderson (1991-93, 96)

Off. Coord. Mike Kafka (2013)

DL Coach Andre Patterson (1997)

GIANTS TIES TO NEW ENGLAND

S Jason Pinnock Hometown: Windsor, Conn.

T Matt Peart High School: Governor's Academy

College: UConn (2015-19)

TE Tommy Sweeney College: Boston College (2014-18)

LB Darrian Beavers College: UConn (2017-18)

Asst. OL Coach Chris Smith College: Holy Cross Center

Coached at Holy Cross from 2017-22



PATRIOT TIES TO NEW YORK/NEW JERSEY

DB Jabrill Peppers Hometown: Paramus, NJ

S Coach Brian Belichick Hometown: Ridgewood, NJ

LB Coach Steve Belichick Hometown: Ridgewood, NJ

College: Rutgers 2008-11

WR Coach Ross Douglas Coached: Rutgers 2018-20

S&C Asst. Deron Mayo College: Hofstra 2007-09

CB Coach Mike Pellegrino Hometown: Oakdale, NY

High School: Connetquot HS

Asst. QB Coach Evan Rothstein Hometown: Merrick, NY

High School: John F. Kennedy HS College: SUNY Cortland 2006-09 Coaching: Syracuse 2010-11

Owner Robert Kraft College: Columbia Class of 1963





ATRIOTS PROJECTED CONTRIBUTORS: OFFENSE

RB 15



MAC JONES | 6-3 | 220 | ALABAMA

- Was the Patriots first-round draft pick in the 2021 NFL Draft out of Alabama.
- Jones led all rookie quarterbacks with 3,801 passing yards in 2021, the fifth-highest total by a rookie quarterback.
- Jones' 10 wins are the most in a season by a Patriots rookie quar-
- Jones was named an offensive team captain in 2022 and 2023.
- Jones was named to the PFWA All-Rookie Team as well as his first Pro Bowl

EZEKIEL ELLIOTT | 6-0 | 228 | OHIO STATE

- Selected by the Cowboys in the first round of the 2016 NFL Draft.
- The three-time Pro Bowler (2016, 2018 and 2019) has four 1,000yard seasons, including a career-high and NFL-leading 1,631 rushing yards as a rookie in 2016.
- Overall, he has played in 113 regular season games with 102 starts and has rushed for 8,593 yards and 70 touchdowns.
- Was the NFL's leading rusher in 2016 (1,631 yards) and 2018 (1,434



RHAMONDRE STEVENSON | 6-0 | 227 | OKLAHOMA

- Reached 1,000 yards rushing for the first time in his career in 2022, finishing the season with 1,040 yards, marking the first 1,000-yard season for New England since LeGarrette Blount in 2016.
- Concluded the 2022 season with a team-leading 69 receptions, the fourth-most by a running back in team history
- Earned his third 100-yard rushing game in 2022 with 172 yards at Las Vegas (12/18), the most rushing yards by a Patriots running back in a game since Jonas Gray at Indianapolis on 11/16/14.



MIKE ONWENU | 6-3 | 350 | MICHIGAN

- Selected in the sixth round in 2020 and started in 10 games at right tackle, 3 at right guard, 1 at left guard and 2 at tight end.
- Earned a spot on the PFWA All-Rookie Team and Pro Football Focus ranked him as the eighth-best tackle in the NFL in 2020.
- Started all 17 regular season games last season at right guard.



SIDY SOW | 6-5 | 318 | EASTERN MICHIGAN

- Selected in the fourth round (117th overall) of the 2023 NFL Draft. Graduated as Eastern Michigan's all-time leader in games played
- (57) and games started (55) in school history. Ended his college career with 49 consecutive starts.



DAVID ANDREWS | 6-3 | 300 | GEORGIA

- Signed as a rookie free agent in 2015 and has played in 113 games and started 110 at center.
- Two-time Super Bowl winner with the Patriots.
- Has been named team captain the last seven seasons (2017-23).
- Was named to the Patriots All-Decade 2010's team at center.



COLE STRANGE | 6-5 | 310 | CHATTANOOGA

- Was the Patriots first-round draft pick in 2022 NFL Draft out of
- Started all 17 games in his rookie season at left guard.
- 2021 All-America First Team: Stats Perform, AFCA, Walter Camp, HFRO Sports & Phil Steele
- The first Patriots player drafted out of Chattanooga since 1996, as well as the highest drafted player from Chattanooga.



TRENT BROWN | 6-8 | 370 | FLORIDA

- Has 92 total career starts 51 at right tackle and 41 at left tackle.
- Won Super Bowl LIIII with the Patriots as the team's starting left tackle.
- Traded to New England prior to the 2022 season for the second time in his career and is the starting left tackle.

JUJU SMITH-SCHUSTER | 6-1 | 215

WR





the 2017 NFL Draft. Signed with Kansas City in 2022

- and recorded 53 receiving yards on seven catches in the Chiefs' Super Bowl LVII victory over Philadelphia.
- Overall, he has played in 87 regular season games with 69 starts.
- Earned Pro Bowl honors in 2018 after finishing with 111 receptions for 1,426 yards and seven touch-

DEVANTE PARKER | 6-3 | 215

1st-round pick (14th overall) by Miami in



- the 2015 NFL Draft. Acquired by New England in a trade with the Dolphins on April 5,
- His best statistical season was in 2019 when he finished with 72 receptions for 1,202 yards and nine touchdowns.
- In 2022, Parker started 11 of the 13 games that he played and finished with 31 receptions for 539 yards and three touchdowns.

MIKE GESICKI | 6-6 | 245

Drafted by Miami in the second round of the 2018 NFL Draft.



spending five seasons with the Dolphins.

- Has played in 91 regular season games with 37 starts.
- In 2022, Gesicki played in 17 games with one start and finished with 32 receptions for 362 yards and five touchdowns.

HUNTER HENRY | 6-5 | 258

85

Set a single season career-high mark with nine receiving



touchdowns in 2021. He tied for the NFL lead among tight ends.

- Coach Belichick has been following Henry's career since the tight end was in high school at Pulaski Academy in Little Rock, Ark., from 2009 to 2013. Belichick has a relationship with Henry's former high school coach, Kevin Kelley.
- Henry wears No. 85, which is a tribute to his former teammate and legendary tight end, Antonio Gates.



PATRIOTS PROJECTED CONTRIBUTORS: DEFENSE



DEATRICH WISE JR. | 6-0 | 280 | ARKANSAS

- Named a defensive team captain in 2022 and 2023.
- Named the 2022 Ron Burton Award winner for his community service.
- Selected in the fourth round of the 2017 NFL Draft by the Patriots and re-signed with New England in 2021.
- Has two brothers who played college football. Daniel and Solomon.



LAWRENCE GUY SR. | 6-4 | 315 | ARIZONA STATE

- Three-time honorable mention All-Pac-10 selection at Arizona State.
- Was named to the Patriots All-Decade team for the 2010's.
- Was named the 2021 Ron Burton Award winner



DAVON GODCHAUX | 6-3 | 330 | LSU

- Fifth-round pick by the Dolphins out of LSU in the 2017 NFL draft.
- Started all 17 games last season.
- Calls former Patriots nose tackle Vince Wilfork a "mentor" after training with him in the offseason in South Florida.
- His hometown of Plaquemine, Louisiana honored him in 2017 by making May 9th "Davon Godchaux Dav'"
- Started his own clothing brand called, Chauxdown, built around fitness and street



CHRISTIAN BARMORE | 6-5 | 315 | ALABAMA

- Drafted by the Patriots in the second round (38th overall) of the 2021 NFL Draft out of Alabama.
- Earned PFWA All-Rookie Team honors in his rookie season.
- Integral part of the 2020 BCS National Champion Crimson Tide, earning Defensive Most Valuable Player in the CFP National Championship win over Ohio State.



JONATHAN JONES | 5-10 | 185 | AUBURN

- Has emerged as a top cornerback after originally signing in New England as a rookie free agent in 2016 out of Auburn.
- Played 71% of defensive snaps and 42% of special teams snaps in 2020.
- Played in all 19 games of the 2016 and 2018 Super Bowl Championship sea-
- Established the Jonathan Jones Next Step Foundation Inc. which aims to empower the youth.



<u>JA'WHAUN BENTLEY | 6-2 | 250 | PURDUE</u>

- Drafted by the Patriots in the fifth round of the 2018 NFL draft and was re-signed in the 2022 offseason.
- Set new single-season personnel career-high in total tackles (115) tackles in 2022 He had 108 tackles in 2021.
- Was the first three-time captain in Purdue history. Named a defensive team captain for the third time in 2023 time (2020, 2022-23).



JAHLANI TAVAI | 6-2 | 255 | HAWAII


- Originally drafted by Detroit in the second round of the 2019 NFL draft out of Hawaii.
- Was signed to the New England Patriots 53-man roster in October of the 2021 season after spending time on the practice squad.
- Comes from an athletic family: older brother J.R. is a former Tennessee Titans linebacker and younger brothers, Justis and Jonah, played along the defensive line for San Diego State. Also has multiple cousins playing professional rugby.



ADRIAN PHILLIPS | 5-11 | 208 | TEXAS

- Led the team in tackles in 2021 (107), his first season with the Patriots.
- An extremely versatile defensive player, Phillips made the Pro Bowl as a special teamer in 2018 with the Chargers.
- Scored his first career touchdown in 2021 after returning an interception 26 yards against the Los Angeles Chargers.
- Phillips' wife, Camille, is a pediatrician, joining Shahrzad Slater, wife of Matthew Slater, as two Patriots wives in the medical field.

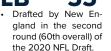
JALEN MILLS | 6-0 | 200





- Totaled nine tackles and two passes defended in Super Bowl LII against the Patri-
- Nicknamed the Green Goblin.
- Wears No. 2 to honor his late uncle Uhkoto. who preferred his nickname Two.

JOSH UCHE | 6-3 | 240





Played in 15 games at linebacker and recorded career highs with 27 total tackles (23 solo, 4 assists), 11½ sacks for a loss of 49.5 yards and two forced fumbles in

MYLES BRYANT | 5-9 | 192



- Originally signed by the Patriots as a rookie free agent in 2020. Played in all 17 games
- with six starts in the 2022 season.
- Walked on at Washington but quickly found a role on the team, playing in 11 games his true freshman season.

NEW ENGLAND PATRIOTS AT NEW YORK GIANTS



GAMES COACHED IN NFL HISTORY

Bill Belichick will coach in his 423rd overall game since joining the Patriots in 2000 (including the postseason) this week when the Patriots play the New York Giants. Belichick will tie Don Shula (423) for the third-most games coached with one team, behind the 506 by George Halas and 454 by Tom Landry.

MOST GAMES COACHING WITH ONE TEAM

(INCLUDING POSTSEASON)

CoachTotal GamesTeamGeorge Halas506ChicagoTom Landry454DallasDon Shula423MiamiBill Belichick422New England

PHARAOH BROWN'S YARDS PER RECEPTION

TE Pharaoh Brown has seven receptions for 170 yards for the year and is averaging 24.3 yards per reception. He has five receptions in 2023 of at least 20 yards. The highest average in a season for a Patriots player was Stanley Morgan with a 23.4-yard average in 1981 (44 receptions for 1,029 yards). The Patriots have had a player finish with an average of at least 20 yards per reception 11 times. The last Patriots player to accomplish the feat was Shawn Jefferson in 1998 when he had a 22.7-yard average on 34 receptions for 771 yards. Over the last 40 seasons, the most 20-yard reception in a season by a Patriots player is 28 by Stanley Morgan in 1986 and the most by a tight end is 22 by Rob Gronkowski in 2011 and 2015.





DAVON GODCHAUX #92, DL

DL Davon Godchaux has registered eight total tackles in each of his last two games. The last New England defensive lineman with at least eight total tackles in three straight games was DT Chad Eaton in 2000. He registered 12 total tackles at Chicago (12/10//00), 12 total tackles at Buffalo (12/17/00)and eight total tackles vs. Miami on Dec. 24.

PATRIOT TO WATCH

RB Rhamo touchdown Washingto Maroney () ert Edward are the on 50-yard ru

RHAMONDRE STEVENSON

RB Rhamondre Stevenson had a 64-yard touchdown run in the second quarter vs. Washington on Nov. 5. Since 1970, Laurence Maroney (2007), Sedrick Shaw (1998), Robert Edwards (1998) and Craig James (1985) are the only Patriots players with multiple 50-yard runs in a season. Stevenson can join them with a 50-yard run this week against the Giants.

#38, RB

PATRIOT PLAYERS WITH MULTIPLE 50-YARD RUNS IN A SEASON SINCE 1970

Craig James in 1985

65-yard TD run vs. Green Bay (09/08/85); 57-yard run at N.Y. Jets (11/24/85)

Robert Edwards

53-yard run vs. Tennessee (09/20/98); 53-yard run at St. Louis (12/13/98)

Sedrick Shaw

51-yard run vs. Indianapolis (09/13/98); 71-yard run at N.Y. Jets (10/27/98)

Lawrence Maroney

59-yard TD run vs. Miami (12/23/07); 51-yard run vs. Miami (12/23/07)

Stevenson needs one more rushing touchdown to move into the Top 20 for rushing touchdowns in team history and move into a four-way tie 19th all-time. He needs two rushing touchdowns to tie Carl Garrett for 18th and three rushing touchdowns to tie Kevin Faulk for 17th place. Stevenson (2,134) needs 43 rushing yards to move ahead of Steve Grogan (2,176) into 19th place on the Patriots all-time rushing list. He also needs 102 yards rushing to move ahead of Carl Garrett (2,235) into 18th place on the Patriots all-time rushing list.





BRENDEN SCHOOLER #41, DB

DB Brenden Schooler is leading the NFL with 11 special teams tackles
and is on pace to finish the year with 19 special teams tackles. The last
Patriots player to lead the NFL in special teams tackles was DB Nate
Ebner with 19 in 2016. If Schooler reaches 20 special teams tackles, it will
be the sixth time in team history that a player has finished the year with
at least 20 special teams tackles.

PATRIOTS PLAYERS WITH AT LEAST 20 SPECIAL TEAMS TACKLES IN A SEASON

Player	Special Teams Tackles
Larry Izzo	23 in 2004
Marty Moore	23 in 1996
Larry Izzo	22 in 2001
Don Davis	20 in 2005
Larry Izzo	20 in 2005
Karry Izzo	20 in 2002

J.C. JACKSON'S INTERCEPTIONS

 CB J.C. Jackson is tied for the NFL lead in interceptions since entering the NFL in 2018 as a rookie free agent with New England out of Maryland.

MOST INTERCEPTIONS SINCE 2018

MOST HATEKOL	110110 51110 20
PLAYER	INTERCEPTIONS
J.C. Jackson	26
Justin Simmons	26
Xavien Howard	25
Quandre Diggs	21



 Jackson enters this week ninth on New England's all-time interception list with 25. He needs two interceptions to move into a tie with Maurice Hurst with 27 interceptions. Jackson has four two-interception games.

MOST INTERCEPTIONS IN PATRIOTS HISTORY

INTERCEPTIONS
36
36
35
29
29
29
28
27
25

DOUGLAS CATCHING ON

Rookie WR Demario Douglas has 30 receptions for 361 yards. Douglas needs 13 receptions to tie WR Deion Branch for the most receptions by a rookie receiver under Bill Belichick. Branch had 43 receptions for 489 yards as a rookie in 2002. Douglas also needs 158 receiving yards to match the 519 receiving yards by WR Aaron Dobson for the most receiving yards by a rookie receiver under Belichick. Dobson had 37 receptions for 519 yards as a rookie in 2013.





BRYCE BARINGER #17, P

 Rookie P Bryce Baringer is leading the NFL with 23 punts inside the 20-yard line. He is on pace to finish the year with 39 punts inside the 20-yard line. The Patriots record for most punts inside the 20-yard line in a season is 36 by Jake Bailey in 2019.



JA'WHAUN BENTLEY #8, LB

LB Ja'Whaun Bentley is leading the team with 68 total tackles and is on pace to finish the season with 116 total tackles. Last season, he set a career-high with 122 total tackles to become the 13th New England player to reach at least 120 total tackles in season and the first since Jerod Mayo had 147 total tackles in 2012. Bentley can become the first Patriots player with back-to-back 120 tackle seasons since Rodney Harrison with 124 total tackles in 2003 and 129 total tackles in 2004.

INDIANAPOLIS 10, NEW ENGLAND 6

	1	2	3	4	Fina
Indianapolis Colts	7	0	0	3	10
New England Patriots	3	0	0	3	6

TEAM NOTES

- DB Myles Bryant has first interception of the season.
- Rookie WR Demario Douglas led the team with six receptions for 84 yards.
- Rookie P Bryce Baringer connected on a 79-yard punt, the fifth-longest in team history.

PATRIOTS RUSH FOR SEASON-HIGH 167 YARDS

The Patriots rushed for a season-high 167 yards on 20 carries for a 4.5-yard average. It was their highest output since a 206-yard rushing effort at Las Vegas on Dec. 18, 2022.

INDIVIDUAL NOTES

JONES HAS THIRD CAREER 15-YARD RUN

QB Mac Jones had a 15-yard run in the third quarter, his third career 15-yard run. He had a 15-yard run on Sept. 25, 2022, and a career-long 18-yard run vs. Miami on Sept. 17, 2023.

DOUGLAS LEADS TEAM IN RECEPTIONS

Rookie WR Demario Douglas led the team with a career-high six receptions for 84 yards.

BARINGER CONNECTS ON A 75-YARD PUNT

Rookie P Bryce Baringer connected on a 79-yard punt in the second quarter, the fifth-longest punt in team history.

LONGEST PUNTS IN PATRIOTS HISTORY

Name	Yards
Shawn McCarthy	93 at Buffalo, Nov. 3, 1991
Luke Prestridge	89 vs. Miami, Oct. 21, 1984
Bob Scarpito	87 at Denver, Sept. 29, 1968
Luke Prestridge	82 vs. N.Y. Jets, Oct. 28, 1994
Bryce Baringer 7	9 vs. Indianapolis, Nov. 12, 2023
Rich Camarillo	76 vs. N.Y. Jets, Sept. 19, 1982

BARINGER CONNECTS ON TWO 60-YARD PUNTS - SIXTH OF THE 2023 SEASON

Baringer had a 79-yard punt and a 65-yard punt in the second quarter. He now has six punts of at least 60 yards. Baringer had a 65-yard punt in the season opener vs. Philadelphia on Sept. 10, a 64-yard punt vs. Buffalo on Oct. 22, a 63-yard punt at Miami on Oct. 29 and a 60-yard punt vs. Washington on Nov. 5.

BRYANT HAS FIRST PICK OF THE SEASON

DB Myles Bryant picked off Indianapolis QB Gardner Minshew II on the first series in the second half. It is Bryant's first interception of the season.

BOUTTE HAS FIRST NFL RECEPTION

2023 sixth-round draft pick Kayshon Boutte played in his first game since Week 1 vs. Philadelphia. He caught his first NFL pass for an 11-yard gain from QB Mac Jones in the fourth quarter.

LINEUP NOTES

- OL Conor McDermott was elevated from the practice squad for the third straight week and started at left tackle in place of the injured OL Trent Brown for the second consecutive game.
- WR Kayshon Boutte was active for the first time since Week 1 vs. Philadelphia on Sept. 10.
- LB Mack Wilson Sr. made his first start of the season at linebacker in place of the injured Ja'Whaun Bentley.
- LB Calvin Munson was elevated to the active roster from the practice squad and saw action on special teams and at linebacker when Mack Wilson Sr. left with an injury. It was Munson's first action at linebacker since the 2021 season.



INDIVIDUAL AND TEAMNOTES



ROBERT KRAFT CHAIRMAN 8 CEO

6

SUPER BOWL

WINS

10

CONFERENCE TITLES

THE MOST BY ANY SINGLE OWNER IN PRO FOOTBALL HISTORY

FASTEST OWNER IN NFL HISTORY TO REACH

300 WINS



SEASON TICKET HOLDER
BEFORE BUYING THE TEAM IN 1994

Under Kraft's leadership since he purchased the team in 1994, the Patriots have experienced one of the most dramatic turnarounds in the history of sports.

Kraft has led the two most dominant decades in NFL history in terms of overall wins – 141 (2010-19) and 126 (2000-09).

Kraft is the most successful owner since he purchased the team in 1994 in terms of wins (351), division titles (19), winning percentage (.669), playoff wins (33) and playoff seasons (22).



Since Robert Kraft purchased the team in 1994, the Patriots have experienced one of the most dramatic turnarounds in the history of sports. Now in his 30th season of ownership, he is credited with transforming one of the league's least successful clubs into one of the most valuable. In the five seasons immediately preceding his purchase (1989-93), the Patriots were a moribund team, winning just 19 of 80 games (.238 pct.), the worst record in the NFL over that span. When he bought the franchise on Jan. 21, 1994, Kraft announced his intention to bring a champi-



onship to New England, a tall order considering the team's previous success rate. But under Kraft's leadership, the Patriots have won more division titles (19), conference crowns (10) and Super Bowl championships (6) than any other NFL team. Additionally, the Patriots have achieved the most winning seasons (24) since Kraft assumed ownership beginning in 1994. Super Bowl LIII was the 10th Super Bowl appearance since Kraft purchased the team, a period during which no other team has appeared in more than four Super Bowls. In Kraft's first 29 seasons, the Patriots qualified for the playoffs 22 times, more than doubling the franchise's accomplishments during its first 34 seasons.

SINCE ROBERT KRAFT PURCHASED THE TEAM IN 1994

THE	TEAM	N 199	-	
OTAL VICTORIES SINC	-			
New England Patriots				
Green Bay Packers				
Pittsburgh Steelers				29
OTAL VICTORIES SINC	E 1994 (II	NCL. PO	STSEAS	ON)
New England Patriots				
Green Bay Packers				
Pittsburgh Steelers				3
Indianapolis Colts				28
Kansas City Chiefs				28
MOST HOME VICTORIE	S SINCE 4	99 <i>A (</i> IN(N POST	TSEASO
New England Patriots				
Green Bay Packers				
Pittsburgh Steelers				
Kansas City Chiefs				
Minnesota Vikings				
VINNING PERCENTAGI	SINCE 19	99 <i>4 (INC</i>	I POST	SEASO
TEAM	W W	L L	T. F031	Pct.
New England Patriots	351	174	Ó	.669
Green Bay Packers	322	193	2	.625
Pittsburgh Steelers	318	191	3	.624
Kansas City Chiefs	285	216	0	.569
,			_	.000
PLAYOFF WINNING PE				
TEAM	W	L	T	Pct.
New England Patriots	33	16	0	.673
Los Angeles Rams	13	7	0	.650
Denver Broncos	14	9	0	.609
San Francisco 49ers	18	12	0	.600
SUPER BOWL CHAMPIC	ONSHIPS	SINCE 19	994	
New England Patriots				
Denver Broncos				
Denver Broncos Baltimore Ravens				
Denver Broncos				
Denver Broncos Baltimore Ravens Green Bay Packers Kansas City Chiefs				
Denver Broncos				
Denver Broncos Baltimore Ravens Green Bay Packers Kansas City Chiefs				
Denver Broncos				
Denver Broncos				
Denver Broncos	ONSHIPS	SINCE 1	994	
Denver Broncos	ONSHIPS	SINCE 1	994	
Denver Broncos	ONSHIPS	SINCE 1	994	
Denver Broncos	ONSHIPS	SINCE 1	994	
Denver Broncos	ONSHIPS	SINCE 1	994	
Denver Broncos	ONSHIPS HIPS SING	SINCE 1	994	
Denver Broncos	ONSHIPS HIPS SINC	SINCE 1	994	
Denver Broncos	ONSHIPS HIPS SINC	SINCE 1	994	
Denver Broncos	ONSHIPS HIPS SINC	SINCE 1	994	
Denver Broncos	ONSHIPS HIPS SINC	SINCE 1	994	
Denver Broncos	ONSHIPS HIPS SING	SINCE 1	994	
Denver Broncos	ONSHIPS HIPS SINC	SINCE 1	994	
Denver Broncos	ONSHIPS HIPS SINC	SINCE 1	994	
Denver Broncos	ONSHIPS HIPS SINC	SINCE 1	994	
Denver Broncos	ONSHIPS HIPS SINC	SINCE 1	994	
Denver Broncos	ONSHIPS HIPS SINC	SINCE 1	994	
Denver Broncos	ONSHIPS HIPS SINC	SINCE 1	994	
Denver Broncos	ONSHIPS HIPS SINCE INCE 1994 LL TIME n (1933-pres	SINCE 1	994	
Denver Broncos	ONSHIPS HIPS SINCE INCE 1994 LL TIME In (1933-presepresent)	SINCE 1	994	
Denver Broncos	HIPS SINCE 1994 LL TIME 1 (1933-pres present)	SINCE 1 EE 1994 ent)	994	
Denver Broncos	HIPS SINCE 1994 LL TIME 1 (1933-pres present)	SINCE 1 EE 1994 ent)	994	
Denver Broncos	ONSHIPS HIPS SINCE INCE 1994 LL TIME n (1933-pres present) nd Patriots ED SINCE	SINCE 1 EE 1994 ent)	994 sent)	
Denver Broncos	ONSHIPS HIPS SINCE INCE 1994 LL TIME In (1933-present) Ind Patriots ED SINCE	SINCE 1 CE 1994 ent)	994 sent)	
Denver Broncos	ONSHIPS HIPS SINCE INCE 1994 LL TIME In (1933-pres present) Ind Patriots ED SINCE	SINCE 1 CE 1994 ent)	994 	
Denver Broncos	ONSHIPS HIPS SINCE INCE 1994 LL TIME In (1933-pres present) Ind Patriots ED SINCE	SINCE 1 CE 1994 ent)	994 	
Denver Broncos	CONSHIPS HIPS SINCE INCE 1994 LL TIME In (1933-pres Ind Patriots ED SINCE	SINCE 1 CE 1994 ent)	994 	
Denver Broncos	ONSHIPS HIPS SINCE INCE 1994 LL TIME In (1933-present) Ind Patriots ED SINCE	SINCE 1 CE 1994 ent) (1994-pre	994 sent)	
Denver Broncos	CONSHIPS HIPS SINCE INCE 1994 LL TIME In (1933-pres present) Ind Patriots ED SINCE	SINCE 1 EE 1994 ent) (1994-pre	994 sent)	
Denver Broncos	ONSHIPS HIPS SINCE INCE 1994 LL TIME 1 (1933-pres present) 1 Patriots ED SINCE	SINCE 1 EE 1994 ent)	994 sent)	

DYNASTY VS. DYNASTY

Of all the great teams throughout the Super Bowl era, the New England Patriots and the San Francisco 49ers have set a standard of extended excellence above all of the others.

49ERS (1981-98)		PATRIOTS (2001-2019)
5	Super Bowl Appearances	9
5	Super Bowl Titles	6
10 in 18 years	Conference Title Games	13 in 19 years
22-11 (.667)	Playoff Record	30-11 (.732)
13	Division Titles	17
16	Playoff Seasons	17
207-72-1 (.741)	Regular Season Record	232-72 (.763)
108	Pro Bowl Selections	94
21 in 18 years	Home Playoff Games	24 in 19 years
13 in 18 years	First-Round Byes	13 in 19 years
4 in 18 years	Playoff One-and-Dones	3 in 19 years
122 (1990-99)	Most Wins in a Decade	141 (2010-19)

	Pre-Kraft	Pre-Kraft	Kraft Era
	1960-93	1989-93	1994-23
Overall Record	225-276-9	19-61	351-174
Winning Pct.	.450	.238	.669
Super Bowl Titles	0	0	6
Conference Titles	1	0	10
Division Titles	3	0	19
Playoff Seasons	6	0	22
Playoff Record	4-6		33-16
Home Playoff Games	1	0	27
Home Playoff Record	0-1		23-4

WHAT TO KNOW

Robert Kraft has 33 career postseason wins as an owner, third most in NFL history behind the Rooney Family in Pittsburgh (36) and the Green Bay Packers (36). Kraft needs three postseason wins to match the Rooney family and the Green Bay Packers for the most postseason wins in NFL history.

500TH GAME FOR KRAFT

The game at Pittsburgh (9/18/22) was the 500th game of the Robert Kraft era. Kraft is the most successful owner since he purchased the team in 1994 in terms of Super Bowl wins (6), overall wins (351), division titles (19), winning percentage (.669), playoff wins (33) and playoff seasons (22).





TEN CONFERENCE TITLES

Robert Kraft's 10 conference crowns are more than any other owner in the Super Bowl Era (since 1966).

MOST CONFERENCE CHAMPIONSHIPS BY AN OWNER IN SUPER BOWL ERA

Owner Robert Kraft	<i>TEAM</i> New England	# 10	SEASONS 1996, 2001, 2003, 2004, 2007	SUPER BOWL APPEARANCES XXXI, XXXVI, XXXVIII, XXXIX,
			2011, 2014, 2016, 2017, 2018	XLII, XLVI, XLIX, LI, LII, LIII
Pat Bowlen	Denver	7	1986, 1987, 1989, 1997, 1998,	XXI, XXII, XXIV, XXXII,
			2013, 2015	XXXIII, XLVIII, 50
Jack Kent Cooke	Washington	5	1972, 1982, 1983, 1987, 1991	VII, XVII, XVIII, XXII, XXVI
Al Davis	Oakland/L.A. Raiders	5	1967, 1976, 1980, 1983, 2002	II, XI, XV, XVIII, XXXVII
Eddie DeBartolo	San Francisco	5	1981, 1984, 1988, 1989, 1994	XVI, XIX, XXIII, XXIV, XXIX
Clint Murchison	Dallas	5	1970, 1971, 1975, 1977, 1978	V, VI, X, XII, XIII
Packers Stockholders	Green Bay	5	1966, 1967, 1996, 1997, 2010	I, II, XXXI, XXXII, XLV
Joe Robbie	Miami	5	1971, 1972, 1973, 1982, 1984	VI, VII, VIII, XVII, XIX

A WINNING TRADITION I

Robert Kraft won his 300th game overall as owner of the New England Patriots against Miami on Sept. 30, 2018. Kraft reached the milestone in his 25th NFL season and in his 432nd game, the fastest an owner has reached the mark. Al Davis of the Raiders accomplished the feat in 495 games (31 seasons) while Pat Bowlen of Denver reached 300 career wins in 501 games (30 seasons).

A WINNING TRADITION II

Kraft's winning percentage with the Patriots (.669) since taking over the team in 1994 is the highest among all owners/ownership groups with at least 200 wins (regular and postseason) with one team. He is one of just four owners with at least 200 wins and a winning percentage over .600.

Owner	Team	Years	Winning Pct.
Robert Kraft	Patriots	1994-present	.669
Eddie DeBartolo, Jr.	49ers	1977-1999	.636
Clint Murchison, Jr.	Cowboys	1960-1983	.634
Joe Robbie	Dolphins	1966-1989	.609
Pat Bowlen	Broncos	1984-2018	.596

ALL-TIME POSTSEASON WINS

Robert Kraft has 33 career postseason wins, which are the third-most in NFL history.

OWNERSHIP	YEARS	WINS
The Rooney Family, Pittsburgh (1933-present)	90	36
Green Bay Packers (1919-present)	104	36
Robert Kraft, New England (1994-present)	29	33
The Mara Family, N.Y. Giants (1925-present)	98	25
Eddie DeBartolo, Jr., San Francisco (1977-1999)	23	22
Al Davis, Oakland/Los Angeles (1972-2011)	40	21
Pat Bowlen, Denver (1984-2018)	35	21

KRAFT PASSES OTHER OWNERS

The Patriots have 351 wins overall under Robert Kraft. He has produced more victories than every other Patriots owner combined. Under Kraft, the Patriots are 351-174 overall since he purchased the team in 1994. Kraft's predecessors in the owner's office went 225-276-9 in the 34 years prior to his purchase of the team.

CONTINUITY BREEDS SUCCESS

New England is the first team in NFL history to win six Super Bowls with the same owner (Robert Kraft), head coach (Bill Belichick) and quarterback (Tom Brady).

PATRIOTS IN THE PLAYOFFS

The Patriots have qualified for the playoffs 28 times in their 63-year history. Twenty-two of those playoff berths have come in the 29 seasons since Robert Kraft purchased the team in 1994, a dramatic contrast to the six total playoff berths the team earned in its first 34 years of existence. The Patriots have won 22 division crowns.

PATRIOTS PLAYOFF SEASONS (28)

Year	How Qualified	Seed	Rec.	Result
2021	Wild Card	6	0-1	Wild Card Round
2019	Division Champions	3	0-1	Wild Card Round
2018	Division Champions	2	3-0	Super Bowl Champions
2017	Division Champions	1	2-1	AFC Champions
2016	Division Champions	1	3-0	Super Bowl Champions
2015	Division Champions	2	1-1	AFC Championship Game
2014	Division Champions	1	3-0	Super Bowl Champions
2013	Division Champions	2	1-1	AFC Championship Game
2012	Division Champions	2	1-1	AFC Championship Game
2011	Division Champions	1	2-1	AFC Champions
2010	Division Champions	1	0-1	AFC Divisional Round
2009	Division Champions	3	0-1	Wild Card Round
2007	Division Champions	1	2-1	AFC Champions
2006	Division Champions	4	2-1	AFC Championship Game
2005	Division Champions	4	1-1	AFC Divisional Round
2004	Division Champions	2	3-0	Super Bowl Champions
2003	Division Champions	1	3-0	Super Bowl Champions
2001	Division Champions	2	3-0	Super Bowl Champions
1998	Wild Card	6	0-1	Wild Card Round
1997	Division Champions	3	1-1	AFC Divisional Round
1996	Division Champions	2	2-1	AFC Champions
1994	Wild Card	5	0-1	Wild Card Round
1986	Division Champions	3	0-1	AFC Divisional Round
1985	Wild Card	5	3-1	AFC Champions
1982*	16-Team Format	7	0-1	First Round
1978	Division Champions	2	0-1	AFC Divisional Round
1976	Wild Card	4	0-1	AFC Divisional Round
1963	Division Champions		1-1	AFL Championship Game

*-Strike Year | **Bold indicates Kraft era**

37-22 Record

Now England

A MODEL OF CONSISTENCY

Since Kraft took ownership of the team in 1994, the Patriots have had just three head coaches - Bill Parcells (1994-96), Pete Carroll (1997-99) and current head coach Bill Belichick (2000-present). The only team with fewer head coaches since 1994 is the Pittsburgh Steelers, who have had two: Bill Cowher (1992-2006) and Mike Tomlin (2007-present).

FEWEST HEAD COACHES SINCE 1994

Pittsburgh	2
New England	3
Baltimore Ravens*	3
NFL average	8.3

AFC EAST HEAD COACHES SINCE 1994

new England	3
Buffalo	11
N.Y. Jets	10
Miami	13

*Since 1996



WINNINGEST MEN'S PRO SPORTS TEAMS SINCE 1994

PATRIOTS ARE WINNINGEST MEN'S PRO SPORTS FRANCHISE SINCE 1994

Since the 1994 season, the Patriots have won 66.8 percent of their regular season games (318-158), which is the highest winning percentage in men's major American professional sports over that period. Since 1994, there have been 148 franchises that have fielded teams in the five major American sports leagues (NFL, MLB, NBA, NHL and MLS) and completed more than two full seasons of competition. On the women's side the Toronto Six (29-5-3) and the Boston Pride (90-29-10) of the PHF hold the two highest winning percentages of all women's professional sports teams.

HIGHEST WINNING PERCENTAGE IN MEN'S MAJOR AMERICAN PROFESSIONAL SPORTS, 1994-PRESENT

(Regular Season - Includes National Football League, Major League Baseball, National Basketball Association, National Hockey League and Major League Soccer)

Records updated through games completed on November 20, 2023

Rk	Records since 1994		w	L	T/OTL	PCT.
1	New England Patriots	NFL	318	158	0	0.668
2	San Antonio Spurs	NBA	1494	829	0	0.643
3	Vegas Golden Knights	NHL	280	151	41	0.637
4	Green Bay Packers	NFL	300	174	2	0.632
5	Pittsburgh Steelers	NFL	298	175	3	0.629
6	Los Angeles FC	MLS	93	53	46	0.604
7	Detroit Red Wings	NHL	1169	732	307	0.599
8	Boston Bruins	NHL	1160	742	311	0.594
9	Seattle Sounders FC	MLS	245	155	115	0.587
10	Dallas Stars	NHL	1149	767	296	0.586
11	Colorado Avalanche/Quebec Nordiques	NHL	1171	792	263	0.585
12	New York Yankees	MLB	2741	1946	0	0.585
13	Utah Jazz	NBA	1350	979	0	0.580
14	Pittsburgh Penguins	NHL	1152	800	260	0.580
15	St. Louis Blues	NHL	1137	789	295	0.578
16	Washington Capitals	NHL	1127	796	282	0.575
17	Kansas City Chiefs	NFL	273	203	0	0.574
18	Indianapolis Colts	NFL	271	204	1	0.570
19	New Jersey Devils	NHL	1109	802	294	0.570
20	Los Angeles Lakers	NBA	1320	1003	0	0.568
21	Miami Heat	NBA	1310	1004	0	0.566
22	Philadelphia Flyers	NHL	1078	789	327	0.566
23	Baltimore Ravens	NFL	251	193	1	0.565
24	Philadelphia Eagles	NFL	267	206	2	0.564
25	Atlanta Braves	MLB	2627	2061	1	0.560
26	Nashville Predators	NHL	945	718	238	0.560
27	Minnesota Wild	NHL	865	658	231	0.559
28	Los Angeles Dodgers	MLB	2615	2077	0	0.557
29	Nashville FC	MLS	46	32	47	0.556
30	New York City FC	MLS	126	93	76	0.556
31	Oklahoma City/Seattle Thunder	NBA	1291	1033	0	0.556
32	Denver Broncos	NFL	264	212	0	0.555
33	Dallas Cowboys	NFL	263	213	0	0.553
34	Seattle Seahawks	NFL	262	213	1	0.551
35	Dallas Mavericks	NBA	1288	1057	0	0.549
36	Toronto Maple Leafs	NHL	1070	854	283	0.549
37	San Jose Sharks	NHL	1066	850	295	0.549
38	Minnesota Vikings	NFL	260	215	14	0.546
39	New York Rangers	NHL	1142	929	260	0.546
40	Boston Red Sox	MLB	2553	2139	0	0.544
41	Atlanta United FC	MLS	96	76	55	0.544
42	Houston Rockets	NBA	1261	1060	0	0.543
43	Los Angeles Galaxy	MLS	385	311	192	0.542
44	Indiana Pacers	NBA	1257	1065	0	0.541
45	Vancouver Canucks	NHL	1044	868	288	0.540
46	St. Louis Cardinals	MLB	2530	2157	0	0.540
47	Carolina Hurricanes/Hartford Whalers	NHL	1028	875	297	0.535
48	Phoenix Suns	NBA	1241	1083	0	0.534
49	Anaheim Ducks	NHL	1020	880	308	0.532
50	Cleveland Guardians/Indians	MLB	2491	2196	0	0.531

NOTES: This analysis uses NFL rules when calculating winning percentage, counting ties as a half-win and a half-loss. For NHL teams, overtime losses (OTL) and ties from 2001-2004 (the NHL abolished ties in 2005-2006 and instituted a shootout system) are counted as ties when calculating winning percentage.

HIGHEST WINNING PERCENTAGE AMONG BOSTON-AREA MAJOR PROFESSIONAL SPORTS TEAMS, 1994-PRESENT

(Rankings listed below are each team's overall ranking among the 148 men's major American pro sports teams that have completed more than two full seasons of competition)

Records updated through games completed on November 20, 2023

Rank	Team	Lg.	W	L	T/OTL	Pct.
1	New England Patriots	NFL	318	158	0	0.668
8	Boston Bruins	NHL	1160	742	311	0.594
40	Boston Red Sox	MLB	2553	2139	0	0.544
55	Boston Celtics	NBA	1241	1105	0	0.529
93	New England Revolution	MLS	339	353	198	0.492



PATRIOTS POINTS OF INTEREST 2023

PATRIOTS

- The New England Patriots are tied with the Pittsburgh Steelers for the most Super Bowl wins in NFL history with six.
- The Patriots have played in 11 Super Bowls, the most by any team in NFL history. Dallas, Denver and Pittsburgh have played in eight.
- The New England Patriots have 37 postseason victories, the most in NFL history. Dallas, Pittsburgh, Green Bay and San Francisco are second with 36 playoff wins all-time.
- The Patriots are third in NFL history with 15 Conference Championship Game appearances, behind San Francisco (18) and the Pittsburgh (16).
- The New England Patriots have earned seven No. 1 seeds, trailing only San Francisco (9) and Denver (8) since playoff seeding began in 1975.
- The Patriots have earned a first-round playoff bye an NFL-best 14 times since 1990. Pittsburgh and San Francisco are second with nine byes since 1990. New England is the only team in NFL history with nine straight first-round byes (2010-18).
- The Patriots have played in 59 postseason games, tied with San Francisco for the fourth-most in NFL history behind Dallas (66), Pittsburgh (63) and Green Bay (61).
- The Patriots are second with 13 seasons of 12 wins since 1970, behind San Francisco's 14 seasons with 12 victories.
- New England has won 13 games in a single season seven times in franchise history. Only San Francisco has more 13-win seasons with 10
- The New England Patriots have won 14 or more games in a season five times, most in NFL history. San Francisco is second with four 14-win seasons.
- New England has 28 undefeated months since 2000, most in the NFL over that span. Green Bay is second with 21 undefeated months during that time.
- The Patriots have 35 winning seasons since 1970, second all-time behind Pittsburgh's 39.



- The Patriots have 576 total victories, the fourth-most wins since their inception in 1960, behind the 593 wins by Dallas, 592 by Pittsburgh and the 579 by Green Bay.
- New England (1,035) played their 1,000th game in franchise history (regular season and playoffs combined) against Cleveland on Nov. 14, 2021, and became the first original AFL team to play in 1,000 games.
- The Patriots ended a 10-year streak of finishing in the top 10 for fewest points allowed (2012-2021) after finishing 11th in 2022 with 20.4 points allowed. The Patriots and Tampa Bay (1996-2005) are the last two teams to reach 10 straight seasons in the top 10 for fewest points allowed.
- The Patriots have finished with a positive turnover ratio for 17 straight seasons (2006-22), the longest streak since the 1970 merger. Seattle is second with 12 straight seasons with a positive turnover ratio.



PATRIOTS 2023 TEAM NOTES

2023 TEAM NOTES



2023 TEAM CAPTAINS WERE ELECTED BY TEAMMATES

C David Andrews, TE Hunter Henry and QB Mac Jones

LB Ja'Whaun Bentley and DL Deatrich Wise Jr.

SPECIAL TEAMS

WR Matthew Slater

Slater was chosen as a captain for the 13th consecutive season. Andrews is a captain for the seventh straight year. Bentley is a captain for the third time overall and second straight year after also serving as a captain in 2020. Jones and Wise are captains for the second straight year and Henry is a captain for the first time.

DIFFERENT POSITIONS

The Patriots have 10 players on the roster that have played different positions in during their career.

CHRIS BOARD - Began his college career as a safety before moving to linebacker as a junior.

MARCUS JONES - Played defensive back and wide receiver in col-

MIKE ONWENU – Began his collegiate career as a defensive lineman before switching to offensive line following his freshman season.

ATONIO MAFI - Played defensive tackle in college before moving to the offensive line during his junior year.

MARTE MAPU - Played both linebacker and safety in college.

TY MONTGOMERY II - Played both wide receiver and running back during his college career at Stanford.

JABRILL PEPPERS - Played wide receiver, running back and defensive back in college.

BRENDEN SCHOOLER - Played defensive back and wide receiver in college.

TYRONE WHEATLEY JR. - Played tight end during his collegiate years and did not switch to the offensive line until the spring of 2021 during his stint in the Spring League.


KEION WHITE - Played tight end as a redshirt at Old Dominion in 2018 before moving to defensive end in 2019.

GONE AND BACK

29 players have had at least two stints with New England since 2000 (on the active roster with the Patriots for at least one game in each stint; on the active roster with another team for at least one game in between). The Patriots current roster has two such players returning for at least a second stint on the 53-man roster: OL Trent Brown and CB J.C. Jackson. LB Calvin Munson is on the practice squad but was elevated to the active roster for the first two games of the 2023 season. In addition, the Patriots have one current player that originally signed with New England but went to other teams before playing in their first game. OL Calvin Anderson signed with the Patriots as a rookie agent in 2019 but did not go to camp with the Patriots that summer. OL Conor McDermott, who is on the practice squad, was originally drafted by New England but was released at the end of training camp and spent time with the Jets and Bills before returning last season.

PLAYERS WITH MULTIPLE STINTS IN NEW ENGLAND

Player	Years
Tully Banta-Cain	2003-06, 2009-10
Caleb Benenoch	2019, 2020
Martelllus Bennett	2016, 2017
LeGarrette Blount	2013, 2014-16
Brandon Bolden	2012-17, 2019-21
Deion Branch	2002-05, 2010-12
Chad Brown	2005, 2007
Trent Brown	2018, 2021-23
Marcus Cannon	2011-19, 2022
Andre Carter	
Patrick Chung	2009-12, 2014-19
Thomas Clayton	2010, 2010
Michael Cloud	
Jamie Collins Sr	2013-16, 2019, 2021-22
Jonathan Freeny	
Brian Hoyer	2009-11, 2017-18, 2020-22
J.C. Jackson	2018-21, 2023
Ted Karras	2016-19, 2021
Harvey Langi	2017, 2021-22
Steve Maneri	2010, 2014
Calvin Munson	2021, 2022-23
Jordan Richards	2015-17, 2019
Mike Rivera	2012, 2012
Guss Scott	2005, 2006
Donté Stallworth	2007, 2012
Maugaula Tuitele	2000-01, 2002
Kyle Van Noy	2016-19, 2021
Ken Walter	2001-03, 2006
Ben Watson	2004-09, 2019



28 ROOKIES IN STARTING LINEUP

Three 2023 draft picks were in the starting lineup on opening day in 2023 with first-round pick CB Christian Gonzalez starting at cornerback, fourth-round pick OL Sidy Sow starting at right guard and fifth-round pick OL Atonio Mafi starting at left guard. Twenty-eight rookies have now started on opening day under Bill Belichick. Gonzalez, Sow and Mafi join five current Patriots to start as a rookie on opening day - Cole Strange (2022), Mac Jones (2021), Mike Onwenu (2020), Ja'Whaun Bentley (2018), David Andrews (2015).

ROOKIES IN THE OPENING DAY STARTING LINEUP UNDER BILL BELICHICK WITH THE PATRIOTS

2023 - CB Christian Gonzalez (first-round), OL Sidy Sow (fourth-round) and OL Atonio Mafi (fifth-round)

2022 - OL Cole Strange (first-round)

2021 - QB Mac Jones (first-round)

2020 - OL Mike Onwenu (sixth-round)

2018 – LB Ja'Whaun Bentley (fifth-round)

2016 – OL Joe Thuney (third-round), WR Malcolm Mitchell (fourth-round) and

OL Ted Karras (sixth-round)

2015 – DL Malcom Brown (first-round), OL Tre Jackson (fourth-round) and OL

David Andrews (rookie free agent)

2013 - WR Kenbrell Thompkins (rookie free agent)

2012 – DL Chandler Jones (first-round) and LB Dont'a Hightower (first-round)

2011 – OL Nate Solder (first-round) and DB Ras-I Dowling (second-round)

 $2010-\mathsf{DB}$ Devin McCourty (first-round), TE Rob Gronkowski (second-round)

and TE Aaron Hernandez (fourth-round)

2008 – LB Jerod Mayo (first-round)

2006 - OL Ryan O'Callaghan (fifth-round)

2005 - OL Logan Mankins (first-round)

2004 - DL Vince Wilfork (first-round) and TE Ben Watson (first-round)

2002-TE Daniel Graham (first-round)

2001 - DL Jace Sayler (rookie free agent)

ROOKIES MAKE IMPACT

The Patriots had 11 rookies on the opening day roster. It is the sixth time during Patriots head coach Bill Belichick's 24-year tenure that he has had at least 10 rookies on the opening day roster. CB Christian Gonzalez (first round), DL Keion White (second round), LB Marte Mapu (third round), OL Jake Andrews (fourth round), K Chad Ryland (fourth round), OL Sidy Sow (fourth round), OL Atonio Mafi (fifth round), WR Kayshon Boutte (sixth round), P Bryce Baringer (sixth round), WR Demario Douglas (sixth round) and DB Ameer Speed (sixth round) were all on the opening day roster. DB Isaiah Bolden (seventh round) was on injured reserve prior to the start of the regular season.

THIRD GO-AHEAD TD IN FINAL 15 SECONDS

TE Mike Gesicki's go-ahead touchdown from QB Mac Jones against the Buffalo Bills on Oct. 22, 2023 with 12 seconds to play was the Patriots third go-ahead touchdown in the final 15 seconds in the last 30 seasons. The others were Tom Brady to Kenbrell Thompkins with five seconds to play in a 30-27 win vs. New Orleans on Oct. 13, 2013, and Drew Bledsoe's 1-yard touchdown pass to TE Ben Coates as time expired in a 25-21 win vs. Buffalo on Nov. 29, 1998.

ROOKIE KICKER AND ROOKIE PUNTER

The Patriots have a rookie kicker and a rookie punter in 2023 after drafting K Chad Ryland in the fourth round and P Bryce Baringer in the sixth round. Since 2000, eight other NFL teams have had a rookie kicker and a rookie punter on the active roster for the season opening game: 2019 — Cleveland Browns, 2015 — Miami Dolphins, 2012 — St. Louis Rams, 2011 — Philadelphia Eagles, 2005 — New York Jets, 2002 — Baltimore Ravens, 2000 — Dallas Cowboys and 2000 — Oakland Raiders. The Patriots are the first team since the 2000 Oakland Raiders to begin the year with a rookie kicker and punter that were selected in the same draft.

Year	Kicker	Punter
2023 (Patriots)	Chad Ryland (Rd. 5)	Bryce Baringer (Rd. 6)
2019 (Browns)	Austin Selbert (FA)	Jamie Gillian (FA)
2015 (Dolphins)	Andrew Franks (FA)	Matt Darr (FA)
2012 (Rams)	Greg Zuerlein (Rd. 6)	Johnny Hekker (FA)
2011 (Eagles)	Alex Henery (FA)	Chas Henry (FA)
2005 (Jets)	Mike Nugent (Rd. 2)	Ben Graham (FA)
2002 (Ravens)	J.R. Jenkins (FA)	Dave Zastudi (Rd. 4)
2000 (Cowboys)	Tim Seder (FA)	Micah Knorr (FA)
2000 (Oakland)	Sebastian Janikowski (Rd. 1)	Shane Lechler (Rd. 5)

ARCHIVED TEAM NOTES

TWO DECADES OF DOMINANCE

The Patriots finished the 2010s with 125 regular season and 16 postseason wins (141 total), the most ever in a single decade.

TEAMS OF THE DECADES

Team	Years	Reg. Season	Postseaso	n Total
New England	2010-19	125-35 (.781)	16-7 (.696)	141-42 (.770)
New England	2000-09	112-48 (.700)	14-4 (.778)	126-52 (.708)
Indianapolis	2000-09	115-45 (.719)	9-8 (.529)	124-53 (.701)
San Francisco	1990-99	113-47 (.706)	9-7 (.563)	122-54 (.693)

TRIUMPH IN THE 2000S

The Patriots record of 294-128 (.697) since Bill Belichick became head coach in 2000 is the best in the NFL over that span.

BEST RECORDS SINCE 2000 (INCLUDING POSTSEASON)

Team	W	L	T	Pct.
New England	294	128	0	.697
Pittsburgh	256	148	3	.633
Green Bay	249	158	2	.611
Baltimore	243	166	0	.594
Philadelphia	242	166	2	.593
Indianapolis	239	167	1	.588

AFC EAST SUPREMACY

The New England Patriots own a 102-36 (.739) record in regular season AFC East games since the beginning of the 2001 season, compiling the best intra-division record of any team in the NFL.

NFL'S TOP DIVISIONAL RECORDS SINCE 2001

Team	W	L	T	Pct.
New England	102	36	0	.739
Pittsburgh	95	43	1	.687
Green Bay	91	44	2	.672
Indianapolis	89	48	1	.653

AFC EAST DIVISIONAL RECORDS SINCE 2001

Team	W	L	T	Pct.	Div. Title	s Years
New England	102	36	0	.739	17	2001, 03-07, 09-19
Miami	61	76	0	.445	1	2008
Buffalo	60	78	0	.435	3	2020-22
N.Y. Jets	53	84	0	.387	1	2002

The New England Patriots have won 16 division titles and have 17 playoff berths since realignment in 2002, most in the NFL.

MOST DIVISION TITLES SINCE 2002 REALIGNMENT

	Division Titles	
New England	16	17
Green Bay	12	15
Indianapolis	9	14
Seattle	9	15
Pittsburgh	9	13
Kansas City	9	12
Philadelphia	9	13

54 SACKS IN 2022 TIED FOR THIRD

The Patriots finished tied with Dallas for third in the NFL in 2022 with 54 sacks, behind Philadelphia (70) and Kansas City (55). The 54 sacks are the most under Bill Belichick, besting the 49 sacks by the 2015 team. It is the fifth-most sacks in a season in team history.

MOST SACKS IN NEW ENGLAND HISTORY

Sacks	<u>Year</u>
66	1963
58	1977
57	1979
55	1984
54	2022
51	1985

JUDON AND UCHE EACH RECORD 3 SACKS

LB Matthew Judon and LB Josh Uche each recorded three sacks vs. Indianapolis (11/6/22). It is the second time in team history that the Patriots had two players reach three sacks in a game. Don Blackmon and Andre Tippett each had a three-sack game on Sept. 9, 1985 vs. Green Bay. It was the first game in the NFL with a pair of teammates with at least three sacks since Aaron Donald and Troy Reeder in Week 5 of the 2020 season with the Los Angeles Rams.

MOST DIVISION TITLES IN A DECADE

The New England Patriots won 10 division titles in the 2010s, the most ever by a team in a single decade. The Patriots also won 11 straight division crowns overall from 2009-19, an NFL record.

MOST DIVISION TITLES IN A DECADE

		– – – – –
Team	Decade	Division Titles
New England	2010-19	10
Minnesota	1970-79	8
New England	2000-09	7
San Francisco	1980-89	7
Dallas	1970-79	7
L.A. Rams	1970-79	7
Pittsburgh	1970-79	7
Cleveland	1950-58	7

ALL-TIME WINNING SEASONS

The Patriots have 35 seasons since the 1970 merger in which the team has finished above .500, second only to the Pittsburgh Steelers (39). New England also had 19 consecutive winning seasons from 2001-19, the second longest streak in NFL history.

MOST WINNING SEASONS SINCE THE 1970 MERGER

Team	Seasons
Pittsburgh	39
New England	35
Dallas	35
Miami	33
Minnesota	32
Kansas City	30
Denver	29
San Francisco	29

MOST WINNING SEASONS SINCE 2001

Team	Seasons
New England	20
Pittsburgh	17
Green Bay	16
Seattle	16
Indianapolis	15
Philadelphia	15
Baltimore	15
Kansas City	14

MOST CONSECUTIVE SEASONS AT .500

MOST CONSECUTIVE SEASONS WITH A .500 RECORD OR BETTER

Team	Seasons	Consecutive Seasons
Dallas	1965-85	21
New England	2001-19	19
Pittsburgh	2004-present	19
Cleveland	1957-73	17

SEVEN DEFENSIVE TDS; A TEAM RECORD

The Patriots scored on defense seven times in 2022, the most in the NFL and the most in team history. The Patriots eight non-offensive touchdowns led the NFL in 2022 (including DB Marcus Jones' punt return for a TD).

PATRIOTS DEFENSIVE TOUCHDOWNS IN 2022

- DB Jack Jones returned an interception 40 yards for a touchdown at Green Bay on Oct. 2.
- S Kyle Dugger returned a fumble 59 yards for a touchdown vs. Detroit on Oct 9
- CB Jonathan Jones returned an interception 17 yards for a touchdown vs. Indianapolis on Nov. 6.
- LB Raekwon McMillan returned a fumble 23 yards for a touchdown at Arizona on Dec. 12.
- S Kyle Dugger returned and interception 13-yard yards for a touchdown at Las Vegas on Dec. 18.
- DB Marcus Jones returned an interception 69 yards for a touchdown vs. Cincinnati on Dec. 24.
- S Kyle Dugger returned an interception 39 yards for a touchdown vs. Miami on Jan. 1.

PATRIOTS CORRAL COLTS WITH 9 SACKS

The Patriots defense generated a season-high nine sacks vs. Indianapolis on Nov. 6, 2022, tied for the most under Bill Belichick. It is also tied for the second-most sacks in team history.

MOST PATRIOTS SACKS IN BELICHICK ERA

Date	Opponent	Sacks
11/06/22	vs. Indianapolis	9
11/04/01	at Atlanta	9
09/14/03	at Philadelphia	8
09/20/15	at Buffalo	8
12/17/05	vs. Tampa Bay	7
09/15/19	at Miami	7
11/26/17	vs. Miami	7
12/30/12	vs. Miami	7
12/23/07	vs. Miami	7

MOST SACKS IN TEAM HISTORY

<u>Date</u>	Opponent	Sacks
09/22/63	At Oakland	11
11/06/22	vs. Indianapolis	9
12/08/63	at Houston	9
11/28/76	vs. Denver	9
09/09/79	vs. N.Y. Jets	9
10/17/99	vs. Miami	9
11/04/01	at Atlanta	9

17 STRAIGHT 10-WIN SEASONS

New England reached at least 10 regular season wins for 17 consecutive seasons (2003-19), most in the NFL since the 1970 merger.

MOST CONSECUTIVE 10-WIN SEASONS

Team	Years	Consec. Seasons w/10+ Wins
New England	2003-19	17
San Francisco	1983-18	16
Indianapolis	2002-10	9
Kansas City	2015-22	8
Dallas	1975-81	7

15 WINNING STREAKS OF 6 OR MORE

The Patriots won their seventh game in a row at Buffalo (12/6/21) and now have 15 winning streaks of six or more games in a season since 2001, the most in the NFL.

Team	Winning Streaks of at least 6 games
New England	15
Green Bay	8
Indianapolis	7
New Orleans	7
Philadelphia	7
Kansas City	6
Pittsburgh	6

MOST 11-WIN SEASONS

The Patriots have won 11 games 21 times in team history, including an NFL record 10 consecutive seasons from 2010-19.

MOST 11-WIN SEASONS SINCE 1970 MERGER

Team	11+ Win Seasons
New Englar	ıd 21
Dallas	19
Pittsburgh	18
San Francis	co17
Denver	15

TEN STRAIGHT 11-WIN SEASONS

MOST CONSECUTIVE 11-WIN SEASONS

Team	Years	Consec. Seasons w/11+ Wins
New England	. 2010-19 .	10
Indianapolis	.2003-09	7
Dallas	1976-81.	6
Kansas City	. 2018-22.	5
San Francisco	. 1994-98.	5
Dallas	1991-95.	5
Philadelphia	.2000-04	5

SEASONS WITH A DOZEN W'S

The Patriots have 13 seasons of 12 or more wins since 1970, including an NFL-record of eight straight 12-win seasons from 2010-17.

MOST 12-WIN SEASONS SINCE 1970 MERGER

Team	12+ Win Seasons
San Francisco	15
Dallas	14
New England	13
Denver	11
Pittsburgh	11



FLOATING ABOVE .500

Since 2001, the New England Patriots have held a record below .500 for only 47 weeks, fewest in the NFL over that span.

FEWEST WEEKS UNDER .500 SINCE 2001

Team	Weeks Under .500
New England	47
Baltimore	69
Pittsburgh	80
Green Bay	89
•	102

MOST WINS AMONG ORIGINAL AFL TEAMS

The Patriots have the most overall wins among the original eight AFL teams.

OVERALL VICTORY TOTAL OF ORIGINAL AFL TEAMS (INCLUDING PLAYOFFS)

Team	W	L	T
New England	576	450	9
Kansas City	548	457	12
Denver	528	480	10
Las Vegas	527	484	11
L.A. Chargers	494	502	11
Tennessee	490	520	6
Buffalo	486	519	8
N.Y. Jets	437	556	8

FOURTH IN WINS SINCE 1960

Since the Patriots franchise began play in 1960, they have the fourth-most wins overall with 576 total wins.

MOST WINS IN PRO FOOTBALL SINCE 1960 (INCLUDING PLAYOFFS)

(,	
Team	W	L	T
Dallas Cowboys	593	441	6
Pittsburgh Steelers	592	433	11
Green Bay Packers	579	436	15
New England Patriots	576	450	9

NFL'S BEST AT HOME

Since Gillette Stadium opened in 2002, the Patriots own the NFL's best home record. The Patriots hold a 135-39 (.776) record at home in regular season games and a 154-43 (.782) record including playoffs. The Patriots are an NFL-best 198-67 at home since 1994, the year Robert Kraft purchased the team.

BEST HOME RECORDS SINCE 2002

(INCLUDING PLAYOFFS)

Team	W	L	T	Pct
New England	154	43	0	.782
Green Bay	131	55	2	.702
Pittsburgh	130	55	2	.701
Seattle	128	58	0	.688
Baltimore	127	54	0	.702

PATRIOTS EARN 15TH STRAIGHT VICTORY OVER JETS

The Patriots secured their 15th straight win over the New York Jets with a 15-10 victory on Sept. 24, 2023. It is tied for the longest winning streak over an opponent in team history.

PATRIOTS LONGEST WINNING STREAKS

V	Vin Streak	Opponent	Date Begun	Date Ended
	15	New York Jets	11/27/16	current
	15	Buffalo Bills	12/27/03	12/26/10
	11	Buffalo Bills	01/02/83	12/20/87
	10	San Diego Charge	rs 12/02/73	10/14/01

LONGEST CURRENT NFL WINNING STREAKS

<u>Team</u>	Opponent	Win Streak
New England Patriots	New York Jets	15
Green Bay Packers	Chicago Bears	9
San Francisco 49ers	L.A. Rams	9

LONGEST NFL WINNING STREAKS OVER A SINGLE OPPONENT

<u>Team</u>	Opponent	Win Streak (Dates)
Miami Dolphins	Buffalo Bills	20 (1970-79)
San Francisco 49ers	St. Louis Rams	17 (1990-98)
Kansas City Chiefs	Denver Broncos	16 (2015-23))
Washington	Detroit Lions	16 (1968-97)
New England Patriots	New York Jets	15 (2016-current)
New England Patriots	Buffalo Bills	15 (2003-10)
Green Bay Packers	Chicago Cardinals	15 (1937-46)
Oakland Raiders	Denver Broncos	14 (1965-71)
Miami Dolphins	Indianapolis Colts	14 (1980-87)

SEVEN STRAIGHT SERIES SWEEPS

The Patriots have 23 series sweeps over the New York Jets after a series sweep in 2022, second most in team history to the 27 series sweeps over Buffalo. The Patriots seven straight series sweeps over the Jets are tied for the third-most consecutive series sweeps in NFL history and tied for the most consecutive sweeps by New England over an opponent.

MOST CONSECUTIVE SERIES SWEEPS IN NFL HISTORY

Seasons	Teams	<u>Years</u>
10	Miami over Buffalo	1970-1979
8	San Francisco over the Rams	1991-1998
7	New England over New York Jets	2016-present
7	Kansas City over Denver	2016-2022
7	New England over Buffalo	2004-2010
7	Oakland over Denver	1965-1971

MOST CONSECUTIVE SERIES SWEEPS IN NEW ENGLAND HISTORY

Seasons	Teams	Years
7	New England over New York Jets	2016-present
7	New England over Buffalo	2004-10

MOST SEASON SERIES SWEEPS SINCE 2000

Swe	eps Team
15	New England over Buffalo
14	New England over New York Jets
14	Pittsburgh over Cleveland
13	Minnesota over Detroit
13	Green Bay over Chicago

ROAD WARRIORS

Since the start of the 1994 season when Robert Kraft purchased the team, the Patriots have the best regular season road record in the NFL. New England has finished undefeated on the road twice (2007 and 2016).

BEST ROAD RECORDS SINCE 1994

Team	W	L	T	Pct
New England	143	94	0	.603
Pittsburgh	130	106	1	.551
Philadelphia	124	113	2	.523
Indianapolis	121	116	1	.511
Green Bay	121	117	0	.508
New Orleans	121	118	0	.506

WINNING THE CLOSE ONES

Since 2001, New England owns the NFL's best record (including postseason) in games decided by three points or fewer. New England is 7-2 in those close games in the playoffs.

BEST RECORD IN GAMES DECIDED BY 3 POINTS OR FEWER SINCE 2001 (INCLUDING PLAYOFFS)

Team	W	L	T	Win Pct
New England	48	24	0	.667
Indianapolis	53	36	1	.594
Pittsburgh	53	41	3	.562
N.Y. Jets	41	32	0	.562
Seattle	51	40	1	.560
Tennessee	54	44	0	.551

INTER-CONFERENCE RECORD

The New England Patriots own a 63-27 (.700) record vs. NFC teams since realignment in 2002, the best inter-conference record in the NFL during that time.

NFL'S BEST INTER-CONFERENCE RECORD SINCE 2002

Team	W	L	T	Pct.
New England	63	27	0	.700
Pittsburgh	59	28	2	.674
Baltimore	57	32	0	.640
Kansas City	55	35	0	.611

MODEL OF CONSISTENCY

The New England Patriots have had only one head coach since 2000, showing an unparalleled level of stability in the AFC East.

HEAD COACHES IN AFC EAST SINCE 2000

Team	Head Coache	
New England	1	
N.Y. Jets	7	
Buffalo	10	
Miami	11	

DECADES OF VICTORY

The Patriots own nine of the 10 highest winning percentages in any 10 consecutive seasons since 1970.

HIGHEST WINNING PERCENTAGE IN 10 CONSECUTIVE SEASONS (SINCE 1970)

Winning Percentage	Team	Years
.788	Patriots	2003-12
.788	Patriots	2007-16
.781	Patriots	2010-19
.775	Patriots	2004-13
.775	Patriots	2006-15
.769	Patriots	2002-11
.769	Patriots	2008-17
.769	Patriots	2009-18
.769	49ers	1989-98
.763	Patriots	2005-14

OFFENSE

PROTECTING THE BALL

Since 2008, the Patriots have totaled 94 regular season games without a turnover, second in the NFL to Green Bay.

ZERO TURNOVER GAMES (SINCE 2008)

Green Bay	97
New England	94
Kansas City	80
Seattle	77
San Francisco	76

BALL SECURITY PAYS OFF

Since 2001, the Patriots are an NFL-best 159-33 when not throwing an interception.

ZERO INTERCEPTION GAMES

Team	Games with No Int.	W-L-T	Win Pct.
New England	192	. 159-33-0	828
Green Bay	182	146-34-2 .	808
Kansas City	176	. 124-52-0 .	705
Seattle	174	123-50-1	710
lacksonville	170	96-74-0	565

DEFENSE

FORCING THE ISSUE

The Patriots lead the NFL with a plus-236 turnover margin since 1994. The Patriots have gone 17 straight seasons with a positive turnover ratio (2006-22), the longest streak since the merger. Seattle is second with 12 straight (2011-22).

NFL TURNOVER MARGIN SINCE 1994

New England	+236
Kansas City	. +157
Green Bav	.+129

LIMITING OFFENSES

The 2021 New England Patriots finished 2nd in the NFL for fewest points allowed with 17.8 points allowed per game. The Patriots finished in the top 10 in fewest points allowed for 10 seasons from 2012 to 2021. The last team to do that in 10 consecutive seasons was Tampa Bay (10 straight from 1996 to 2005).

GETTING DEFENSIVE

Since 2001, the Patriots have recorded 14 seasons of 20.0 points allowed or fewer, second to the 15 seasons by Baltimore.

SEASONS ALLOWING 20 POINTS PER GAME OR FEWER SINCE 2001

Team	Seasons	Years
Baltimore	15	2001, 03-06, 08-11, 14, 17-20, 22
New England	14	2001, 03-04, 06-10, 14-17, 19, 21
Pittsburgh	13	2001, 04-08, 10-12, 15, 17, 20
Denver	9	2003-06, 12, 15-16, 19, 21
Miami	8	2001-03, 05-06, 08, 11-12
Chicago	8	2001, 2005-06, 10, 12, 17-19
Seattle	8	2005, 07, 11-16
Jacksonville	8	2001-02, 04-07, 17-18
N.Y. Jets	8	2001, 03-04, 06, 09, 10, 15, 22

SPECIAL TEAMS

BLOCKED KICKS SINCE 2014

The Patriots lead the NFL with 22 blocked kicks since 2014.

New England	22 (10 FGs, 3 XPs & 9 Punts)
Philadelphia	21
Denver	20
Miami	19





REGULAR SEASON HOME RECORD SINCE 2002

Team	W	L	T	Pct.
New England	135	40	0	.771
Baltimore	125	50	0	.714
Green Bay	124	48	2	.718
Pittsburah	123	50	2	.709

HOME PLAYOFF RECORD SINCE 2002

Team	W	L	Pct.
New England	19	4	.826
Seattle	10	2	.833
Kansas City	9	6	.600
Philadelphia	9	5	.643
Indianapolis	8	3	.727
San Francisco	7	1	.875

HOME RECORD SINCE 2002 (INCLUDING PLAYOFFS)

,			,	
Team	W	L	T	Pct.
New England	154	43	0	.782
Green Bay	131	55	2	.702
Pittsburgh	130	55	2	.701
Seattle	128	58	0	.688
Baltimore	127	54	0	.702
Indianapolis	121	64	0	.654

HOME RECORD VS. NFC SINCE 2002

Team	W	L	T	Pct.
Baltimore	35	10	0	.778
Pittsburgh	34	9	2	.778
Kansas City	33	13	0	.717
New England	31	15	0	.674
Denver	31	15	0	.674

HOME RECORD VS. DIVISIONAL OPPONENTS SINCE 2002

Team	W	L	T	Pct.
New England	52	13	0	.800
Indianapolis	48	17	0	.738
Pittsburgh	48	17	0	.738
Green Bay	45	18	2	.708
Seattle	44	21	0	.677

POINT DIFFERENTIAL AT HOME SINCE 2002 (INCLUDING PLAYOFFS)

Point Differential
1,917
1,336
1,332
1,165
1,136

POINTS ALLOWED PER GAME AT HOME SINCE 2002 (INCLUDING PLAYOFFS)

Team	Point Average
Baltimore	17.3
New England	17.9
Pittsburgh	19.2
Seattle	19.3
Green Bay	19.5
Philadelphia	19.8

POINTS SCORED PER GAME AT HOME SINCE 2002 (INCLUDING PLAYOFFS)

Team	Point Average
New England	27.6
New Orleans	27.2
Green Bay	26.6
Dallas	26.2
Seattle	25.6
L.A. Chargers	25.5
Indianapolis	25.4



TEAM

1

The Patriots are the first team since the 2000 Raiders to take a kicker and a punter in the same draft after selecting K Chad Ryland in the fourth round and P Bryce Baringer in the sixth round in 2023. The 2000 Raiders took K Sebastian Janikowski in the first round and P Shane Lechler in the fifth round. Those are the only times that has happened since the draft moved to seven rounds in 1994.

2

The Patriots have two sets of twins on the team with Kyle Dugger (Kaelyn) and Davon Godchaux (Devin).

2

The Patriots have two Cliff Harris Award winners on the roster with DB Kyle Dugger (2019) and DL Sam Roberts (2021). The award is given to the best defensive player from a small school and is named after Dallas Pro Football Hall of Famer Cliff Harris. The Patriots are the third team to have at least two Cliff Harris Award winners on the same team since the award was first handed out in 2013, joining the 2021 Chicago Bears with DB Marqui Christian (2015) and DB Michael Joseph (2017) and the 2020 New York Jets with DB Marqui Christian (2015), DB Corey Ballentine (2018) and DB Pierre Desir (2013).

2

The Patriots have two Paul Hornung Award winners as the nation's most versatile player with DB Jabrill Peppers (2016) and DB Marcus Jones (2021).

2

The Patriots had two players with three sacks in the win vs. Indianapolis (11/6/22 - Matthew Judon and Josh Uche). It is the second time in team history that has happened. Andre Tippett and Don Blackmon each had three sacks vs. Green Bay on Sept. 8, 1985.

3

DB Kyle Dugger scored three touchdowns in 2022 with two interceptions and a fumble returned for touchdowns. He needs one more defensive touchdown to tie Willie McGinest and Tedy Bruschi for the second-most defensive touchdowns in team history with four to the six by Ty Law.

4

DB Marcus Jones scored on a 48-yard TD pass from QB Mac Jones vs. Buffalo on Dec. 1, 2022. He joins LB Mike Vrabel, LB Elandon Roberts and LB/DE John Tanner as the only New England defensive players to catch touchdowns.

6

Bill Belichick has had 10 or more rookies on his opening day roster six times since 2000. 2000 (10), 2009 (10), 2010 (11), 2013 (13), 2015 (10) and 2023 (11 draft picks).

10

The Patriots finished in the top 10 in fewest points allowed in ten straight seasons from 2012 through 2021. The last team to do that in 10 consecutive seasons was Tampa Bay (10 straight from 1996 to 2005).

17

The Patriots have finished with a positive turnover ratio for 17 straight seasons (2006-22), the longest streak since the 1970 merger. Seattle is second with 12 straight seasons with a positive turnover ratio (2011-22).

19

The Patriots went 19 straight seasons (2001-19) without being swept in a series by a division opponent, the longest such streak since the 1970 NFL merger.

109-4

The Patriots are 109-4 all-time at Gillette Stadium in the regular season when leading at halftime.

ROBERT KRAFT

6

The number of Super Bowl championships the Patriots have won since Robert Kraft purchased the team in 1994, twice as many as any other team during that time. In the 57-year history of the Super Bowl, no franchise has won more than six.

10

The number of conference championships the Patriots have won since Robert Kraft purchased the team in 1994, the NFL record for most conference championships as an owner.

19

The number of division championships won by the Patriots since Kraft purchased the team in 1994.

22

The number of playoff berths earned by the Patriots in the 29 seasons since Robert Kraft purchased the team.

49

The number of playoff games the Patriots have appeared in since 1994, the most in the NFL. Green Bay is second with 41.

351

The number of games the Patriots have won, including playoffs, since Robert Kraft purchased the franchise in 1994. Prior to Kraft's ownership, the team had won 225 total games in its entire 34-year history from 1960-93.

BILL BELICHICK

2

Bill Belichick's 331 wins (regular season and playoffs combined) are second among all-time NFL head coaches, and he needs just 17 wins to pass Don Shula (347).

4

Belichick is the first head coach to lead his team to four 500-point seasons (2007, 10-12).

6

Belichick has won six Super Bowls as a head coach, the most Super Bowl wins by a head coach in NFL history.

/

The number of 13-win seasons by Bill Belichick, the most among all NFL coaches.

9

Belichick has the most conference championships by a head coach with nine.

12

Super Bowl LIII was Belichick's 12th Super Bowl overall, including nine as a head coach and three as an assistant coach.

19

Bill Belichick led the Patriots to 19-straight seasons with a winning record (2001-19), second all-time behind Tom Landry, whose Dallas Cowboys accomplished the feat 20 straight seasons from 1966-85.

31


Bill Belichick has the most postseason victories by an NFL coach with 31. Tom Landry is second with 20 postseason wins.

50

Bill Belichick has won at least one game in 50 different stadiums, including the postseason. The only two current NFL stadiums where he hasn't recorded a win are Allegiant Stadium and U.S. Bank Stadium. Andy Reid is second with wins in 44 different stadiums.



BILL BELICHICK NEWS 8 NOTES



BELICHICK BY THE NUMBERS

49TH COACHING SEASON 49TH NFL SEASON 24TH SEASON AS PATRIOTS HEAD COACH 29TH HEAD COACHING SEASON

SUPER BOWL WINS (8):

'86 | '90 | '01 | '03 | '04 | '14 | '16 | '18

CONFERENCE TITLES (12):

'86 | '90 | '96 | '01 | '03 | '04 | '07 | '11 | '14 | '16 | '17 | '18

DIVISION TITLES (24):

'75 | '78 | '86 | '89 | '90 | '96 | '98 | '01 | '03 | '04 | '05 | '06 | '07 | '09 | '10 | '11 | '12 | '13 | '14 | '15 | '16 | '17 | '18 | '19

CAREER RECORD: **331-173 (.657)**REGULAR SEASON: **300-160 (.652)**POSTSEASON: **31-13 (.705)**PATRIOTS RECORD: **294-128 (.697)**

Bill Belichick is the only head coach in NFL history to win six Super Bowl titles. He won more games overall (141) during a 10-year stretch (2010-19) than any other coach in NFL history. In 2007, Belichick led the Patriots to the fourth undefeated and untied regular season in NFL history and the only one since the NFL established a 16-game schedule in 1978. His 49 consecutive years as an NFL coach are most in NFL history. The only other NFL coaches with at least 40 consecutive NFL coaching seasons are Dick LeBeau (45) and Tom Moore (41).



- Bill Belichick has an NFL-best six Super Bowl championships as a head coach, joining George Halas and Curly Lambeau as the only NFL coaches with six championships since the league began postseason play in 1933.
- Belichick has 331 total victories (regular season and playoffs combined), second all-time behind Don Shula (347).
- Belichick (300) is third NFL coach with 300 career regular season wins, joining Don Shula (328) and George Halas (318).
- Belichick's 17 division titles are the most by a head coach in NFL history. Andy Reid, Don Shula and Tom Landry are tied for second with 13.
- Belichick owns the NFL record with 17 seasons of 11 wins in the regular season. Andy Reid is second with 14.
- Belichick has the NFL record with 13 seasons with 12 regular season victories. Andy Reid is second with nine.

BELICHICK POINTS OF INTEREST

- Belichick is in his 24th season as the head coach of the New England Patriots the fifth-longest tenure with one team as a head coach.
- Belichick is the only head coach in NFL history with seven seasons of 13-plus wins. George Seifert is second with four 13-win seasons.
- Belichick has five 14-win seasons. George Seifert is second with three.
- Belichick has led his teams to 19 postseason berths as a head coach, tied with Don Shula for the most among NFL head coaches all-time.
- The 2023 season is Belichick's 49th consecutive NFL season as a coach, the most consecutive coaching seasons in NFL history.
- Belichick is second with 264 regular season wins with one team (Patriots), behind George Halas (318). He is the fourth coach with at least 250 career regular season wins with one team.

ACCOMPLISHMENTS

- Belichick (504) coached in his 500th game at Las Vegas on Oct. 15, 2023 and joins Don Shula (526) and George Halas (506) as the third to coach in 500 total games as a head coach.
- Belichick has 21 winning seasons as a head coach, behind George Halas (34) and Don Shula (27) and Curly Lambeau (27).
- Belichick is in his 29th season as a head coach, tied or the fourth-most seasons as a head coach, behind George Halas (40), Don Shula (33), Curly Lambeau (33) and Tom Landry (29).

THE THIRD HIGHEST WINNING PCT.

Bill Belichick's 331 career wins are the second-most and his .657 career winning percentage as a head coach is the third-most in NFL history.

TOP WINNING PERCENTAGE AMONG HEAD COACHES WITH AT LEAST 160 WINS (INCL. POSTSEASON)

	,				,
Team(s)	Years	W	L	T	Pct.
Chicago	1920-29, 33-41,	324	151	31	.682
	46-55, 58-67				
BLT/MIA	1963-95	347	173	6	.666
CLE/NE	1991-95, 2000-23	3 331	173	0	.657
PHI/KC	1999-23	276	157	1	.637
	Chicago BLT/MIA CLE/NE	Chicago 1920-29, 33-41, 46-55, 58-67 BLT/MIA 1963-95 CLE/NE 1991-95, 2000-23	Chicago 1920-29, 33-41, 46-55, 58-67 324 BLT/MIA 1963-95 347 CLE/NE 1991-95, 2000-23 331	Chicago 1920-29, 33-41, 46-55, 58-67 324 151 BLT/MIA 1963-95 347 173 CLE/NE 1991-95, 2000-23 331 173	Chicago 1920-29, 33-41, 46-55, 58-67 324 151 31 BLT/MIA 1963-95 347 173 6 CLE/NE 1991-95, 2000-23 331 173 0

NOTE: Winning percentage calculated using current NFL rules, counting a tie as a half-win, half-loss.

MOVING ON UP

Bill Belichick is second with 331 career wins, 16 games behind Don Shula (347).

MOST WINS BY NFL COACHES (INCL. POSTSEASON)

•	L	W	Years	Team(s)	Head Coach
6	173	347	1963-95	BLT/MIA	Don Shula
3 0	173	331	1991-95, 2000-23	CLE/NE	Bill Belichick
31	151	324	1920-29, 33-41,	Chicago	George Halas
			46-55, 58-67		
7 1	157	276	1999-2023	PHI/KC	Andy Reid
3 6	178	270	1960-88	Dallas	Tom Landry
1 2	134	229	1921-53	GB/CHI/WAS	Curly Lambeau
7	157 178	276 270	46-55, 58-67 1999-2023 1960-88	PHI/KC Dallas	Andy Reid Tom Landry

SUPER SUCCESS

Bill Belichick has won six Super Bowls, the most by a head coach.

MOST SUPER BOWL VICTORIES

, 14, 16, 18
79
•

NOTE: Sorted by most recent championship. Super Bowls have determined the NFL champion since 1966.

ELITE COMPANY

Bill Belichick joined George Halas and Curly Lambeau as the only coaches with six NFL championships.

HEAD COACHES WITH FOUR OR MORE NFL TITLES

Coach	NFL Titles	Championship Teams
Bill Belichick	6	New England (SB XXXVI, XXXVIII,
		XXXIX, XLIX, LI and LIII)
George Halas	6	Chicago (1921, 33, 40, 41, 46 & 63)
Curly Lambeau	6	Green Bay (1929, 30, 31, 36, 39 & 44)
Vince Lombardi	5	Green Bay (1961, 62, 65, SB I & II)
Chuck Noll	4	Pittsburgh (SB IX, X, XII, XIV)

12 SUPER BOWL APPEARANCES

Super Bowl LIII was Bill Belichick's 12th career Super Bowl appearance, the most appearances by a coach who eventually became a head coach.

MOST SUPER BOWL APPEARANCES AS A HEAD COACH (INCLUDING YEARS AS AN ASSISTANT)

Bill Belichick	12 (nine as a head coach)
Dan Reeves	7 (four as a head coach)
Andy Reid	6 (four as a head coach)
Don Shula	6 (six as a head coach)
Tom Landry	5 (five as a head coach)
Chuck Noll	5 (four as a head coach)
Marv Levy	5 (four as a head coach)

NINE CONFERENCE TITLES ARE THE MOST IN SUPER BOWL ERA

MOST CONFERENCE CHAMPIONSHIPS BY A HEAD COACH IN SUPER BOWL ERA

HEAD COACH Bill Belichick	TEAM New England	# 9	SEASONS 2001, 2003, 2004, 2007, 2011, 2014, 2016, 2017, 2018	SUPER BOWL APPEARANCES XXXVI, XXXVIII, XXXIX, XLII, XLVI, XLIX, LI, LII, LIII
Don Shula	Baltimore/Miami	6	1968, 1971, 1972, 1973, 1982, 1984	III, VI, VII, VIII, XVII, XIX
Tom Landry	Dallas	5	1970, 1971, 1975, 1977, 1978	V, VI, X, XII, XIII
Joe Gibbs	Washington	4	1982, 1983, 1987, 1991	XVII, XVIII, XXII, XXVI
Bud Grant	Minnesota	4	1969, 1973, 1974, 1976	IV, VII, IX, XI
Marv Levy	Buffalo	4	1990, 1991, 1992, 1993	XXV, XXVI, XXVII, XXVIII
Chuck Noll	Pittsburgh	4	1974, 1975, 1978, 1979	IX, X, XIII, XIV
Dan Reeves	Denver/Atlanta	4	1986, 1987, 1989, 1998	XXI, XXII, XXIV, XXIII
Andy Reid	Philadelphia/Kansas City	4	2004, 2019, 2020, 2022	XXXIX, LIV, LV, LVII

POSTSEASON COACHING MARK

Bill Belichick coached in his NFL-record 37th postseason game in the 2017 AFC Divisional Playoff against Tennessee, moving past Tom Landry and Don Shula for the most in NFL history. He has now coached in 44 postseason games.

MOST POSTSEASON GAMES AS A HEAD COACH

Head Coach	Team(s)	Games
Bill Belichick	Cleveland/New England	44
Andy Reid	Philadelphia/Kansas City	38
Tom Landry	Dallas	36
Don Shula	Baltimore/Miami	36
Chuck Noll	Pittsburgh	24
Mike Holmgren	Green Bay/Seattle	24
Joe Gibbs	Washington	24

13 CONFERENCE CHAMPIONSHIP GAME APPEARANCES

Coach Belichick reached his 13th conference championship game as a head coach in 2018, extending his record for the most since the 1970 merger.

MOST CONFERENCE CHAMPIONSHIP GAMES AS A HEAD COACH

Head Coach	Conference Championship Games
Bill Belichick	13
Tom Landry	10
Andy Reid	10
Don Shula	7
Chuck Noll	7
John Madden	6
Bill Cowher	6

MOST POSTSEASON WINS

Coach Belichick earned his NFL-record 21st postseason victory after the Patriots defeated the Indianapolis Colts in the 2014 AFC Championship Game. He now has 31 career postseason victories.

MOST PLAYOFF WINS BY AN NFL HEAD COACH

Coach	Team(s)	Wins
Bill Belichick	CLE/NE	31
Andy Reid	KC/PHI	22
Tom Landry	Dallas	20
Don Shula	BLT/MIA	19
Joe Gibbs	Washington	17
Chuck Noll	Pittsburgh	16

BEST NFL POSTSEASON WIN PERCENTAGE (MINIMUM 10 GAMES)

Head Coach	Team	W	L	PCT.	
Vince Lombardi	GB/WAS	9	1	.900	
Tom Flores	Oakland	8	3	.727	
Bill Walsh	San Francisco	10	4	.714	
Joe Gibbs	Washington	17	7	.708	
Bill Belichick	CLE/NE	31	13	.705	
Sean McVay	L.A. Rams	7	3	.700	
Jimmy Johnson	DAL/MIA	9	4	.692	

DIVISION TITLES RECORD

Coach Belichick 17 division titles are the most by a head coach in NFL history. Andy Reid, Don Shula and Tom Landry are second with 13 titles.

POSTSEASON BERTHS

Bill Belichick has led his teams to 19 postseason berths, tied for first all-time among NFL head coaches.

NFL HEAD COACHES WITH THE MOST POSTSEASON BERTHS

Head Coach	Postseason Appearances
Bill Belichick	19
Don Shula	19
Tom Landry	18
	18

MOST CONSECUTIVE DIVISION TITLES

Coach Belichick is the first NFL coach to lead his team to 11 consecutive division titles, after claiming the AFC East crown in 2019. Andy Reid (2016-22) has led his team to seven straight titles.

NFL COACHES WITH THE MOST CONSECUTIVE DIVISION TITLES

Head Coach	Team	Consec. Div. Titles
Bill Belichick	New England	11 (2009-19)
Andy Reid	Kansas Čity	7 (2016-22)
Paul Brown	Cleveland	6 (1950-55)
Tom Landry	Dallas	6 (1966-71)
Bud Grant	Minnesota	6 (1973-78)
Chuck Noll	Pittsburgh	6 (1974-79)

CAREER MILESTONE - 300 REGULAR SEASON WINS

Coach Belichick is the third NFL head coach to reach 300 regular season victories.

MOST REGULAR SEASON WINS, NFL HEAD COACHES

Head Coach	Team(s)	W	L	T
Don Shula	BLT/MIA	328	156	6
George Halas	Chicago	318	148	31
Bill Belichick	CLE/NE	300	160	0
Andy Reid	PHI/KC	254	141	1
Tom Landry	Dallas	250	162	6
Curly Lambeau	GB/CHI/WAS	226	132	22

CLIMBING THE WINS LADDER

Belichick has 264 career regular season wins with the Patriots, the second-most regular season wins with one team among head coaches.

NFL HEAD COACHES WITH THE MOST REGULAR SEASON WINS WITH ONE TEAM

Coach	Team	W	L	T
George Halas	Chicago	318	148	31
Bill Belichick	New England	264	116	0
Don Shula	Miami	257	133	2
Tom Landry	Dallas	250	162	6
Curly Lambeau	Green Bay	209	104	21

3X COACH OF THE YEAR

The Associated Press named Bill Belichick the NFL's Coach of the Year in 2003, 2007 and 2010. He joined Don Shula (four-time winner) and Chuck Knox as the only three-time winners.



PATRIOTS RENAISSANCE

Once head coach Bill Belichick implemented his coaching design on the Patriots, his approach has given him the best record of any NFL head coach since 2001 (including the postseason).

NFL COACHES RECORDS SINCE 2001 (MINIMUM 70 GAMES)

Coach	ch Team(s) V		L	T	Pct.	
Bill Belichick	New England	289	117	0	.712	
Tony Dungy	TB/IND	101	41	0	.711	
Jim Harbaugh	San Francisco	49	22	1	.688	
Bill Cowher	Pittsburgh	70	35	1	.665	

ABOVE THE CENTURY MARK

Bill Belichick has an overall record of 331-173, 158 games above the .500 mark. Belichick, Don Shula, George Halas and Andy Reid are the only coaches with 100 more wins than losses.

COACHES WITH 100 OR MORE WINS THAN LOSSES

Head Coach	Team(s)	W	L	T	Wins above .500
Don Shula	BLT/MIA	347	173	6	174
George Halas	Chicago	324	151	31	173
Bill Belichick	CLE/NE	331	173	0	158
Andy Reid	PHI/KC	276	157	1	119

500+ FOR 3 STRAIGHT YEARS

Coach Belichick became the first head coach in NFL history to lead his team to three straight 500-point seasons (2010-12) and four overall (2007-589, 2010-518, 2011-513 and 2012-557). St. Louis was the only other team to have done it three consecutive times (1999-526, 2000-540, 2001-503).

BILL BELICHICK'S 500-POINT SEASONS

Season	Points Scored
2007	589
2010	518
2011	513
2012	557

TWO DECADES WITH THE PATRIOTS

The 2023 season is Bill Belichick's 24th season as head coach of the New England Patriots. He is one of seven coaches to coach one team for at least 20 years.

20 YEAR HEAD COACHES WITH ONE TEAM

Head Coach	Years with Team
George Halas	40 with Chicago
Curly Lambeau	29 with Green Bay
Tom Landry	29 with Dallas
Don Shula	26 with Miami
Bill Belichick	24 with New England
Chuck Noll	23 with Pittsburgh
Steve Owen	

BELICHICK HAS 21 WINNING SEASON AS A HEAD COACH

Bill Belichick secured his 21st winning season as a head coach in 2021, including his 20th winning season as the head coach of the Patriots.

WINNING SEASONS AS A HEAD COACH

Head coach	Winning Seasons
George Halas	34
Don Shula	27
Curly Lambeau	27
Bill Belichick	21
Tom Landry	20

BETTER THAN AVERAGE

Coach Belichick led the Patriots to 19 straight seasons with a winning record (2001-19), second all-time behind Tom Landry, whose Dallas Cowboys accomplished the feat 20 straight seasons.

MOST CONSECUTIVE SEASONS WITH A WINNING RECORD

Head Coach	Team	Years
Tom Landry	Dallas	20 – 1966-85
Bill Belichick	New England	19 – 2001-19
Curly Lambeau	Green Bay	14 – 1934-47
Curly Lambeau	Green Bay	12 – 1921-32
Andy Reid	Kansas City	10 - 2013-22
George Halas	Chicago	10 – 1933-42
John Madden	Oakland	10 – 1969-78

DOUBLE-DIGIT WINS

Coach Belichick led New England to 17 consecutive seasons with at least 10 wins, an NFL record.

MOST CONSECUTIVE 10-WIN SEASONS

Team	Years	Consec. Seasons w/10+ Wins
New England	2003-19	17
		16
Indianapolis	2002-10	9
Kansas City	2015-22	8
Dallas	1975-81	7

DIVISIONAL SUCCESS

HIGHEST WIN PCT. VS. DIVISION OPPONENTS (SINCE 1970 - MINIMUM 60 GAMES)

Head Coach	Team(s)	W	L	T	Win Pct.
George Allen	LAR/WAS	42	18	2	.700
Bud Grant	Minnesota	69	31	1	.688
Tom Landry	Dallas	101	46	0	.687
Mike Tomlin	Pittsburgh	66	30	1	.686
Mike McCarthy	GB/DAL	64	29	2	.684
Bill Belichick	CLE/NE	119	59	0	.669

MOST WINS VS. DIVISION OPPONENTS SINCE 1970

Head Coach	Team(s)	Wins vs. Div. Opponents
Don Shula	Miami	132
Bill Belichick	CLE/NE	119
Tom Landry	Dallas	101
Andy Reid	PHI/KC	100
Dan Reeves	DEN/NYG/	ATL95
Marty Schottenheimer	CLE/KC/SI	D/WAS95

BELICHICK COACHES IN 400TH GAME WITH PATRIOTS

Belichick is the fourth NFL head coach to reach 400 games coached with one team and will tie Don Shula with 423 games this week, behind George Halas (506 with Chicago) and Tom Landry (454 with Dallas).

MOST GAMES COACHING WITH ONE TEAM (INCLUDING POSTSEASON)

Coach	Total Games	Team
George Halas	506	Chicago
Tom Landry	454	Dallas
Don Shula	423	Miami
Bill Belichick	422	New England

PATRIOTS OFFENSIVE NOTES



BACK TO NEW ENGLAND

 When the Patriots acquired OL Trent Brown in 2021 via trade for the second time, he became the fourth NFL player since 1980 to be traded to the same team multiple times.

PLAYERS TRADED MULTIPLE TIMES TO SAME TEAM (SINCE 1980)

<u>Player</u>	Team	Trade #1	Trade #2
Walter White	Arizona	1980	1980
Mark Hermann	Indianapolis	1983	1988
Jerome Harrison	Philadelphia	2010	2011
Trent Brown	New England	2018	2021



THE MEANING BEHIND THE NICKNAME

Demario Douglas is more commonly referred to by his nickname, "Pop". Although the nickname is fitting for his quickness on the field, the name actually comes from family ties. Douglas' granddad passed away on his first birthday. The wide receiver was commonly referred to as 'Poppa' from his granddad — a nickname that was quickly shortened to just 'Pop'.



1,000 YARD SEASONS

The three-time Pro Bowler (2016, 2018 and 2019) has four 1,000-yard seasons, including a career-high and NFL-leading 1,631 rushing yards as a rookie in 2016. He became the fifth rookie since the merger to lead the NFL in rushing, joining Earl Campbell, George Rogers, Eric Dickerson and Edgerrin James. In addition, he rushed for 10 or more touchdowns four times, including 15 rushing touchdowns as a rookie in 2016. In addition, he has 30 100-yard rushing games.

MOST CONSECUTIVE SEASONS W/8+ SCRIMMAGE TDS TO START NFL CAREER - ALL-TIME

9 (2001 - 2009)

9 (1957 - 1965)

LaDainian Tomlinson Jim Brown **Ezekiel Elliott**

 Ezekiel Elliott
 7 (2016 – present)

 Adrian Peterson
 7 (2007 – 2013)

 Emmitt Smith
 7 (1990 – 1996)



MULTI-SPORT ATHLETE

• The Penn State record holder for most receptions by a tight end in the school's history, believe it or not, did not receive his first recruiting letter from the Penn State football staff, but instead from the men's volleyball head coach Mark Pavlik. Gesicki, a four-year varsity starter on his high school volleyball team, credits the sport as a reason for his incredible 38 ½ inch vertical. "The entire sport, especially the position I was playing, is jumping. Every day, I was jumping up and hitting 50 to 100 balls." he shared with ESPN.



HENRY SCORES TWO LONGEST TD PASSES OF HIS CAREER

• TE Hunter Henry scored on a 31-yard touchdown pass from QB Bailey Zappe in the third quarter at Cleveland on Oct. 16, 2022, and had a 37-yard touchdown from Mac Jones at Minnesota in the third quarter on Nov. 24, 2022, the longest touchdown receptions of his career. His previous best was a 30-yard touchdown pass at Jacksonville on Dec. 8, 2019, when he played for the Chargers in 2021.







WHAT TO LOOK FOR IN 2023

- QB Mac Jones is in seventh place on New England's all-time passing list with 8,829 career passing yards and needs 1,103 passing yards to move past Jim Plunkett (9,932) for sixth place on the list.
- Jones has the highest completion percentage in team history at 66.2
- In 2022, Jones finished with a 65.2 completion percentage for his second season with a completion percentage of at least 65%. He finished his rookie season with a 67.6 completion percentage. Jones joins Justin Herbert and Joe Burrow as the only quarterbacks to have completed at least 65% of their passes in their first two seasons. Herbert and Burrow are the only quarterbacks to accomplish this feat in their first three seasons. He has completed 65.4 of his passes so far in 2023.

SECOND-BEST COMPLETION PERCENTAGE

 QB Mac Jones had a 66.5 completion percentage through his first two seasons, the second-highest in a quarterback's first two NFL seasons, behind the 68.2 completion percentage that Joe Burrow recorded in 2020 and 2021.

HIGHEST PASS COMPLETION IN FIRST TWO SEASONS

 Player
 Completions Percentage

 Joe Burrow
 68.2

 Mac Jones
 66.5

 Deshaun Watson
 66.4

JONES SETS CAREER-HIGH WITH 382 YARDS PASSING

 Jones set a career-high with 382 yards passing at Minnesota on Nov. 24, 2022, for his second 300-yard game of the 2022 season. Jones' previous best was 321 yards vs. Baltimore on Sept. 25, 2022. Jones finished 28-of-39 (.718) for 382 yards with two touchdowns for a passer rating of 119.8 against the Vikings.

JONES HAD TWO TOUCHDOWNS OF 30 YARDS OR MORE

Jones had two touchdown passes of more than 30 yards vs. Minnesota (11/24/22), completing a 34-yard touchdown pass to WR Nelson Agholor and a 37-yard touchdown pass to TE Hunter Henry. Overall, he had four passes of 30 or more yards against Minnesota, the most he has had in one game, besting the three he had vs. Baltimore on Sept. 25, 2022 and at Miami on Jan. 9, 2022.

CAREER-HIGH WITH .852 COMPLETION PERCENTAGE

 Jones set a career-high with a .852 completion percentage after completing 23-of-27 passes for 246 yards vs. the New York Jets (11/20/22). It is fourth highest in team history. Jones' previous best was .846 at Atlanta (23-of-26) on Nov. 18, 2021.

HIGHEST COMPLETION PERCENTAGE IN A GAME/PATRIOTS HISTORY (MINIMUM 20 ATTEMPTS)

.885 Tom Brady vs. Jacksonville, Dec. 27, 2009 (26-23)
 .857 Tom Brady vs. Chicago, Oct. 26, 2014 (35-30)
 .853 Tom Brady vs. Tennessee, Oct. 18, 2009 (34-29)
 .852 Mac Jones vs. N.Y. Jets, Nov. 20, 2022 (27-23)
 .846 Mac Jones at Atlanta, Nov. 18, 2021 (26-22)

JONES HAS FOURTH GAME ABOVE 80 PERCENT

QB Mac Jones had his fourth career game with a completion percentage of 80 percent against the Buffalo Bills on Oct. 22, 2023, finishing 25-of-30 for 272 yards and two touchdowns for a completion percentage of 83.3.

HIGHEST COMPLETION PERCENTAGE IN A GAME/MAC JONES (MINIMUM 20 ATTEMPTS)

.852 Mac Jones vs. N.Y. Jets, Nov. 20, 2022 (27-23)
.846 Mac Jones at Atlanta, Nov. 18, 2021 (26-22)
.833 Mac Jones vs. Buffalo, Oct. 22, 2023 (30-25)
.826 Mac Jones vs. Cleveland, Nov. 14, 2021 (23-19)



MAKING A DIFFERENCE

Ty Montgomery II is making an impact on current individuals aging out of the foster care system, a cause that is close to his heart. "Those who have been in the foster care system will always hold a special place in my heart," Montgomery said. "I know the love they need. I saw it firsthand as my mom raised 17 foster youth alongside me." Montgomery sent 11 young adults aging out of the foster care system to Israel to be a part of a 10-day Jerusalem Encounter tour in the spring. His own charity, My 10 Percent, that Montgomery established in 2018, raised funds to help cover the expenses of the trip. He hopes to continue this initiative in the future and make this an annual event.



THE STORY BEHIND THE NUMBER

JuJu Smith-Schuster wears No. 7 for more than just luck. "It kind of represents a lot of things, my mom's favorite number is seven," Smith-Schuster said. "She had seven kids, lucky No. 7, one of my favorite football players in soccer wears No. 7, Vinicius Jr., year seven [in the NFL]. So, it was kind of a number that I picked that represented a lot of things." The number has additional meaning in the 2023 season for the wide receiver with it being his seventh year in the league.



WHAT TO LOOK FOR IN 2023

- RB Rhamondre Stevenson recorded his first 1,000-yard rushing season with a career-high 1,040 rushing yards in 2022. He can become the third New England player with back-to-back 1,000-yard rushing seasons in 2023, joining Curtis Martin (1,487 in 1995, 1,152 in 1996 and 1,160 in 1997) and Jim Nance (1,458 in 1966 and 1,216 in 1967).
- Stevenson became the ninth New England running back to lead the team in receptions after finishing with 69 in 2022. He can become the first New England running back to lead the team in two consecutive seasons in 2023.

RHAMONDRE REACHES 1,000 YARDS RUSHING

 Stevenson finished the 2022 season with 1,040 rushing yards, his first career 1,000-yard season and the 17th 1,000-yard season in New England history.

PATRIOTS WITH 1,000 YARDS RUSHING IN A SEASON (LISTED CHRONOLOGICALLY)

Player	Yards	<u>Year</u>
Rhamondre Stevenson	1,040	2022
LeGarrette Blount	1,161	2016
Stevan Ridley	1,263	2012
BenJarvus Green-Ellis	1,008	2010
Corey Dillon	1,635	2004
Antowain Smith	1,157	2001
Robert Edwards	1,115	1998
Curtis Martin	1,160	1997
Curtis Martin	1,152	1996
Curtis Martin	1,487	1995
Leonard Russell	1,088	1993
John Stephens	1,168	1988
Craig James	1,227	1985
Tony Collins	1,049	1983
Sam Cunningham	1,015	1977
Jim Nance	1,216	1967
Jim Nance	1,458	1966

Stevenson finished the 2022 season with a team-leading 69 receptions, the fourth-most by a running back in team history. It is the ninth time in team history that a running back has led the team in receptions in a season.

MOST RECEPTIONS IN A SEASON BY A PATRIOTS RUNNING BACK

<u>Player</u>	Year	Receptions
James White	2018	87
Tony Collins	1986	77
James White	2019	72
Rhamondre Stevenson	2022	69
Leroy Thompson	1994	65

PATRIOTS RUNNING BACKS WHO LED THE TEAM IN RECEPTIONS

2022 - Rhamondre Stevenson with 69 receptions

2018 – James White with 87 receptions

1988 – Reggie Dupard with 34 receptions 1987 – Tony Collins with 44 receptions

1985 - Tony Collins with 52 receptions

1977 - Sam Cunningham with 42 receptions

1976 - Andy Johnson with 29 receptions

1974 - Mack Herron with 38 receptions

1969 - Carl Garrett with 29 receptions

MOST RECEPTIONS BY AN NFL RUNNING BACK IN 2022

Player	Receptions
Austin Ekeler	107
Christian McCaffrey	85
Leonard Fournette	73
Rhamondre Steven	son 69

MOST RECEIVING YARDS BY A RUNNING BACK IN 2022

<u>Player</u>	Receiving Yards
Christian McCaffre	ey 741
Austin Ekeler	722
Leonard Fournette	523
Jerick McKinnon	512
Alvin Kamara	490
Joe Mixon	441
Rhamondre Steve	enson 421
Josh Jacobs	400

DEDICATION TO HIS GOALS

• While in high school, Stevenson started gaining attention for the impressive stats he posted as a junior. Unfortunately, due to his grades, Stevenson was academically ineligible to receive a football scholarship despite being recruited. Following his senior year of high school, Stevenson took a year off from football and worked part-time jobs at Wal-Mart and Jimmy John's. But after a year away, he decided to follow a group of his friends and enroll in Cerritos Community College. During his time at Cerritos, he shared a two-bedroom apartment with up to six other guys at times and rode his bicycle 20 minutes to and from practice every day. After putting up monster stats in his second season at Cerriots, he committed to Oklahoma. Oklahoma led him to the 2021 NFL Draft where in the fourth round on the third day the Patriots selected Stevenson. In addition, he worked on his academics and made the Dean's List while at Oklahoma.

STEVENSON RECORDS FIRST RECEIVING TOUCHDOWN

 Stevenson had his first career touchdown reception on a 3-yard pass from QB Mac Jones in the second quarter vs. Indianapolis on Nov. 6 2022.

CAREER HIGHS IN RECEPTIONS AND RECEIVING YARDS

Stevenson set career highs in receptions and receiving yards after finishing with nine receptions for 76 yards at Minnesota on Nov. 24, 2022. His previous high in receptions was eight vs. Chicago on Oct. 24, 2022, and his previous high in receiving yards was 72 yards on Oct. 30, 2022, at the New York Jets.

STEVENSON HAS CAREER LONG RUN

• Stevenson had a career-long 64-yard touchdown run in the second quarter vs. Washington on Nov. 5,2023. His previous long was a 49-yard run vs. Detroit on Oct. 9, 2022 and his previous longest touchdown run was a 34-yard touchdown run at Las Vegas on Dec. 18, 2022. It is the longest touchdown run for a Patriots player since RB Damien Harris had a 64-yard touchdown run at Buffalo on Dec. 6, 2022. It is tied with Harris for the longest touchdown run by a Patriot player in the regular seasons since a 70-yard run by Curtis Martin on Sept. 21, 1997 vs. Chicago.

STEVENSON HAS FOURTH CAREER 100-YARD GAME

Stevenson had a career-high 172 yards rushing at Las Vegas on Dec. 18, 2022. It was his second 100-yard game of the year and fourth overall. He had 161 yards rushing vs. Detroit on Oct. 9, 2022. It is the 14th time in franchise history that a Patriots player has rushed for 160 vards or more.

STEVENSON HAS THIRD GAME WITH 9.0 AVERAGE

Stevenson finished 9 carries for 87 yards for a 9.7-yard average vs. Washington on Nov. 5, 2023, the highest average of his career and the third time he had at least a 9.0-yard average. He had a 9.1-yard average at Las Vegas on Dec. 18, 2022 and a 9.0-yard average at Buffalo on Jan. 8, 2023.

MOST TOUCHES

Stevenson had 27 overall offensive touches with 25 rushing attempts and two receptions vs. Detroit (Oct. 9, 2022). It is the most offensive touches since RB Dion Lewis had 32 offensive touches with 26 rushing attempts and six receptions on Dec. 31, 2017, vs. the New York Jets.



STRANGE FACEMASK

2022 first-round draft pick OL Cole Strange started wearing the vertical bar facemask his senior season at Chattanooga. The idea started when the veteran offensive line group, who had been together for four years, wanted to do something different to finish out their final season playing alongside each other. They decided to all wear the same facemask and landed on the vertical bar. Strange brought the bar with him to the NFL and is one of only three NFL regulars to sport the vertical bar in their facemask.



THORNTON SCORES FIRST NFL TOUCHDOWN

WR Tyquan Thornton scored his first NFL touchdown on a 2-yard pass from QB Bailey Zappe in the third quarter at Cleveland on Oct. 16, 2022.

SCORES SECOND TD OF THE DAY ON A 19-YARD RUN

Thornton scored his second touchdown of the day on a 19-yard touchdown run in the fourth guarter at Cleveland on Oct. 16. He is the sixth Patriots wide receiver to score on a touchdown run and first since Cordarrelle Patterson in 2018. Thornton is the first Patriots wide receiver with a rushing touchdown and a receiving touchdown in the same game since David Patten at Indianapolis on Oct. 21, 2001.

RUSHING TOUCHDOWNS BY A PATRIOTS RECEIVER (REGULAR SEASON)

Tyquan Thornton

19-yard run at Cleveland on Oct. 16, 2022

Cordarrelle Patterson

5-yard touchdown run vs. Green Bay on Nov. 4, 2018

David Patten

29-yard touchdown run at Indianapolis on Oct. 21, 2001 Irving Fryar

8-yard touchdown run at Seattle on Nov. 17, 1985 **Darryl Stingley**

34-yard touchdown run vs. Kansas City on Sept. 18, 1977 Darryl Stingley

23-yard touchdown run vs. Baltimore on Oct. 6, 1974

(Postseason)

Deion Branch

23-yard touchdown run in AFC Championship at Pittsburgh Jan. 23, 2005



FROM HOUSTON BAPTIST, TO WESTERN KENTUCKY, TO NEW ENGLAND

QB Bailey Zappe played his first four college seasons at Houston Baptist before playing at Western Kentucky in 2021. While at Western Kentucky, Zappe set new all-time single season FBS records with 5,987 yards and 62 touchdown passes, breaking the record held by Texas Tech's B.J. Symons (5,833 in 2013) and Joe Burrow (60 touchdown passes in 2019).

BAILEY ZAPPE THROWS FOR OVER 300 YARDS

Zappe made his second straight start of the season at Cleveland on Oct. 16, 2022, and finished 24-of-34 for 309 yards with two touchdown passes en route to a 38-15 victory. He became the first Patriots rookie quarterback to win in his first home and first road game after starting in the 29-0 victory at home against Detroit on Oct. 9. Zappe had a passer rating of 118.4 against the Browns. He is the first rookie quarterback to win and record a 100-plus passer rating in his first two starts since Sonny Jurgensen in 1957. Zappe had a passer rating of 100 in his first start against the Lions.





PRO FOOTBALL HALL OF FAMER RICHARD SEYMOUR SEES GREATNESS AHEAD FOR CHRISTIAN BARMORE

- For a defensive lineman, if Patriots and Pro Football Hall of Famer Richard Seymour is in your corner, there are few better compliments or endorsements.
- "I think he has a ton of ability, natural ability, and he plays hard," Seymour told the Boston Herald. "I think he's going to be a problem for (opposing teams) for a long time to come. Hopefully he stays healthy and continues on the path he's on. I think he has a really bright future."



SECOND-MOST QUARTERBACK PRES-SURES

 Barmore posted the second-most quarterback pressures for a first-year defensive tackle since 2006, according to Pro Football Focus. His 48 pressures in 2021 were two more than Aaron Donald had during his rookie season.



2022 ACCOMPLISHMENTS

LB Ja'Whaun Bentley set a single-season career-high with 122 tackles in 2022. He surpassed his previous best of 108 total tackles in 2021. He became the 13th New England player to reach at least 120 total tackles in a season and the first Patriots player to do so since Jerod Mayo had 147 total tackles in 2012.



Ja'Whaun and his family were homeless starting his freshman year of high school, living with one set of grandparents, then the other, then an aunt. Ja'Whaun and his brother slept on couches and floors at times over the course of several years. Once Ja'Whaun entered the NFL, he was able to secure permanent housing for his family.



WHAT TO LOOK FOR IN 2023

DB Kyle Dugger scored three touchdowns in 2022 with two interceptions and a fumble returned for touchdowns. He needs one more defensive touchdown to tie Willie McGinest and Tedy Bruschi for the second-most defensive touchdowns in team history with four. Ty Law has the most defensive touchdowns with six.

MOST DEFENSIVE TOUCHDOWNS IN A CAREER FOR THE PATRIOTS

Player Touchdo	wn
Ty Law	6
Willie McGinest	4
Tedy Bruschi	4
Kyle Dugger	3
Ty Law	3
Asanti Samuel	3

PATRIOTS PLAYERS WITH AT LEAST TWO DEFENSIVE TOUCHDOWNS IN A SEASON

<u>Year</u>	Player Touchdo	owns
2022	Kyle Dugger	3
2019	Stephon Gilmore	2
2010	Gary Guyton	2
2003	Tedy Bruschi	2
2002	Tedy Bruschi	2
2001	Ty Law	2
2001	Otis Smith	2
1996	Willie McGinest	2
1994	Ricky Reynolds	2
1992	Vincent Brown	2
1987	Ronnie Lippett	2
1976	Prentice McCray	2
1963	Bob Suci	2
1961	Don Webb	2

DUGGER PLAYS ROLE IN FOUR OF THE 7 DEFENSIVE TDS

 Dugger played a major role in four of the NFL-best seven defensive touchdowns in 2022. In addition to his pick-6 against Miami, he returned an interception 16 yards for a touchdown at Las Vegas, returned a fumble 59 yards for a touchdown vs. Detroit and forced a fumble that LB Raekwon McMillan returned 23 yards for a touchdown in the third quarter at Arizona (12/12).

DUGGER EARNS HIS DEGREE

- Dugger helped put Lenoir-Rhyne University on the map, becoming the highest-drafted athlete in the Division II football program's history.
- Three years after being selected in the second round of the 2020 NFL Draft, a diligent Dugger has worked hard to finish his degree, earning a Bachelor's degree in psychology with the Class of 2023.



DUGGER SCORES ON A 59-YARD FUMBLE RETURN

 Dugger recovered a fumble vs. Detroit (10/9/22) that was forced on a 13-yard sack by LB Matthew Judon, and returned the ball 59 yards for a touchdown in the second quarter. It is the fourth-longest fumble return in team history. It was Dugger's first career touchdown.

LONGEST FUMBLE RETURNS IN TEAM HISTORY

Player	Game	Fumble Return
Shea McClellin	at Miami (Jan. 1, 2017)	69-yard return
Richard Seymou	ır at Buffalo (Oct. 3, 2004)	68-yard TD return
Rob Ninkovich	at San Diego (Oct. 24, 2010)	63-yard return
Kyle Dugger	vs. Detroit (Oct. 9, 2022)	59-yard TD return



GONZALEZ RECORDS HIS FIRST CAREER INTERCEPTION

CB Christian Gonzalez recorded his first NFL interception in the fourth quarter vs. Miami on Sept. 17, 2023 when he picked off a deep pass by Miami QB Tua Tagovailoa intended for Tyreek Hill.

GONZALEZ RECORDS HIS FIRST CAREER INTERCEPTION

Gonzalez was named the Defensive Rookie of the Month for September by the National Football League, becoming the fifth Patriots player to win a rookie of the month honor and the third defensive player to earn the award. Gonzalez joins QB Mac Jones (November of 2021), DE Chandler Jones (September of 2012), LB Jerod Mayo (October of 2008) and WR Deion Branch (September of 2002).



CAREER-HIGH WITH FOURTH INTERCEPTION

 DB Jonathan Jones intercepted Miami QB Skylar Thompson (01/01/22) in the fourth quarter for his fourth interception of the season, a new single-season career-high. He had three interceptions in 2018.

JONES SCORES FIRST NFL TOUCHDOWN

 Jones picked off a pass from Indianapolis QB Sam Ehlinger (11/6/22) in the fourth quarter and returned it 17 yards for his first career touchdown.

JONES BLOCK PARTY

 Jones returned an interception for a touchdown and blocked a punt vs. Indianapolis on Nov. 6, 2022. He is the fifth player to have a pick-6 and a blocked kick in the same game since 2000 and the first to have a blocked punt and a pick-6 in the same game since Patrick Chung in 2010 with the Patriots at Miami on Oct. 4, 2010.

PLAYERS WITH A PICK-6 AND A BLOCKED KICK IN THE SAME GAME (SINCE 2000)

<u>Player</u>	Team	Opponent
Jonathan Jones	Patriots	vs Indianapolis (Nov. 6, 2022) – Blocked Punt
Minkah Fitzpatrick	Steelers	at Cincinnati (Sept. 11, 2022) – Blocked Extra Point
Patrick Chung	Patriots	at Miami (Oct. 4, 2010) – Blocked punt and Field Goal
Julius Peppers	Panthers	at Tampa Bay (Nov. 28, 2004) – Blocked Field Goal
Chad Williams	Baltimore	at Cincinnati (Dec. 1, 2002) – Blocked Punt



WHAT TO LOOK FOR IN 2023

- LB Matthew Judon led the team with a career-high 15½ sacks in 2022 following a team-leading 12½ sacks in 2021. He can join Tony McGee (12 in 1977, 11½ in 1978 and 10½ in 1979) as the only Patriots player with three straight double-digit sack seasons.
- Judon has registered double-digit sack totals in each of his first two seasons in New England and can join Andre Tippett (3) and Tony Mc-Gee (3) as the only Patriots players with three double-digit sack totals.
- Judon registered 28 total sacks in the last two seasons (15½ in 2022 and 12½ in 2021). He needs 16½ sacks in 2023 to match the best three-year total in New England history with 44½ sacks by Andre Tippett (18½ in 1984, 16½ in 1985 and 9½ in 1986).

2022 ACCOMPLISHMENTS

 Judon was selected to represent the New England Patriots in the 2023 NFL Pro Bowl. Judon has earned four consecutive Pro Bowl berths, including two straight with the Patriots.



 Judon led the team with 12½ sacks in 2021 and reached a career-high 15½ sacks in 2022 to be-

come the fourth Patriots player with back-to-back 10-plus sack totals, joining Garin Veris (10 in 1985 and 11 in 1986), Andre Tippett (18½ in 1984 and 16½ in 1985) and Tony McGee (12 in 1977, 11½ in 1978 and 10½ in 1979). Judon also joined Tippett (3), McGee (3), Veris (2) and Chandler Jones (2) as the only Patriots to register more than one double-digit sack total.

- Judon registered a sack in each of the first five games of the 2022 season. He is the first New England player to start a season with at least one sack in each of the first five games to start a season. Patriots and Pro Football Hall of Famer Andre Tippett began the 1986 season with one sack in each of the first four games.
- Pro Football Hall of Famer Andre Tippett is the only Patriots player to record more sacks in a season than Judon's 15½ in 2022, with Tippett recording 18½ in 1984 and 16½ in 1985.

WEEK 5 AFC DEFENSIVE PLAYER OF THE WEEK

- Judon was named AFC Defensive Player of the Week by the National Football League for his performance in the Patriots 29-0 shutout victory over the Detroit Lions on Oct. 9, 2022. Detroit entered the game with the top-ranked offense and was averaging 35 points per game. Judon had a 9-yard sack of QB Jared Goff in the second quarter and then forced a fumble on a 13-yard sack later in the second quarter that was returned for a 59-yard touchdown by DB Kyle Dugger.
- It is the second Player of the Week Award for Judon in his career. He earned AFC Defensive Player of the Week honors following a Week 11 performance in 2017 while with Baltimore.

12TH MULTI-SACK GAME; SIX WITH PATS

Judon had two sacks at the New York Jets on Sept. 24, 2023, his 12th multi-sack game, including his sixth with the Patriots.

JUDON'S TWO-SACK GAMES

Sacks	Opponent	<u>Date</u>
3	Indianapolis	11/06/2022
3	Oakland	11/25/2018
21/2	Chicago	10/24/2022
21/2	New Orleans	9/26/2021
2	at N.Y. Jets	9/24/2023
2	Detroit	10/9/2022
2	at Houston	10/10/2021
2	at Washington	10/04/2020
2	Houston	11/17/2019
2	at Green Bay	11/19/2017
2	Chicago	10/15/2017
2	at N.Y. Jets	10/23/2016

EIGHT ACTIVE LBS WITH 60 CAREER SACKS

 Judon is one of eight active linebackers with 60 career sacks. He is also sixth in the NFL in sacks since 2021.

MOST SACKS AMONG ACTIVE LINEBACKERS

<u>Player</u>	Sacks
Von Miller	123.5
Justin Houston	112.0
Khalil Mack	95.5
T.J. Watt	89.0
Danielle Hunter	83.0
Joey Bosa	67.0
Matthew Judon	66.5
Preston Smith	63.0

MOST SACKS IN THE NFL SINCE 2021

<u>Player</u>	Team
Myles Garrett	45.0
T.J. Watt	39.5
Nick Bosa	39.5
Micah Parsons	36.5
Haason Reddick	34.5
Matthew Judon	32.0

JUDON HITS THE QB

 Judon ranks fourth in the NFL with 136 quarterback hits since 2018. He was tied for fourth in 2022 with 28 quarterback hits.

MOST QUARTERBACK HITS SINCE 2018

<u>Player</u>	Team	QB Hits
T.J. Watt	Pittsburgh	172
Myles Garrett	Cleveland	147
Aaron Donald	LA Rams	145
Matthew Judon	Patriots	136
Chris Jones	Kansas City	136
Nick Bosa	San Francisco	130
Za'Darius Smith	BAL/GB/MIN/CLE	121
DeForest Buckner	Indianapolis	111

REPRESENTING FAMILY

Judon wore jersey #99 during his five seasons with the Baltimore Ravens, but chose jersey #9 upon joining New England in 2021. Said Judon, "I'm one of 10 children, so I got nine siblings. Every time I go out there, I represent them. I like nine. That's one of the reasons I rock it. Ninety-nine was taken, so I chose to use the new rule and getting on it."

TEAM RECORD FOR MOST SACKS IN FIRST FIVE GAMES

Judon set a team record with 6½ sacks through the first five games in 2021. He had six sacks in the first five games of the 2022 season. The previous record was 5½ sacks by Chandler Jones in 2015 and Andre Tippett in 1984.

JUDON SETS CAREER-HIGH WITH 151/2 SACKS IN 2022

PATRIOTS 10-PLUS SACK SEASONS

Sacks	Player	Year
12	Tony McGee	1977
10	Ray Hamilton	1977
111/2	Tony McGee	1978
101/2	Tony McGee	1979
181/2	Andre Tippett	1984
161/2	Andre Tippett	1985
10	Garin Veris	1985
11	Garin Veris	1986
12 ½	Andre Tippett	1987
11	Willie McGinest	1995
121/2	Mike Vrabel	2007
10	Tully Banta-Cain	2009
10	Mark Anderson	2011
10	Andre Carter	2011
111/2	Chandler Jones	2013
12 ½	Chandler Jones	2015
12 ½	Matthew Judon	2021
151/2	Matthew Judon	2022
111/2	Josh Uche	2022



PATRIOTS DEFENSIVE NOTES



THE RISE OF THE GREEN GOBLIN

- DB Jalen Mills has embraced his nickname "The Green Goblin." The
 origins of the nickname started out as a joke during his rookie season
 with Philadelphia when he dyed his hair green. Mills is not sure whether it was a coach or the media, but the spiderman villain nickname
 stuck.
- Said Mills, "It just kind of came from my rookie year and then just throughout my years playing for the Eagles, my style of play. That's what I get it from. It's kind of something that I stuck with."

A NUMBER CHANGE WITH A STORY

Late in the Eagles' eventual Super Bowl-winning season, Jalen's Uncle Uhkoto lost his battle with cancer. The once-close relatives had long since drifted apart and fallen out of touch. As a result, only in the wake of Uhkoto's death did Jalen learn that his uncle — a man who otherwise shunned sports — could quote his nephew's NFL statistics chapter and verse: every pass breakup, every interception, every tackle, every game, Uhkoto was keeping track of Jalen. The discovery left him with a heavy heart.

"It kind of broke me down," Jalen revealed, "because we had grown apart. We were close at one point in time. It took that moment for me to realize, this is a man I looked up to as a younger kid, and now he was looking up to me, keeping up with sports that he didn't even care about. So, I wanted to honor him in my own quiet way."

In 2021, Mills got that opportunity. After signing his free-agent contract with New England, Jalen learned that the NFL would relax its jersey number restrictions, allowing certain positions beyond kickers, punters and quarterbacks to wear single-digits on their uniforms.

Mills, who wore 31 and 21 at times as an Eagle, chose No. 2 in New England. Almost no one ever called Uhkoto – pronounced uh-COO-too – by his full name. They preferred his shortened nickname: Two.



VERSATILITY

- "I'm one of the guys that when you ask me what position I play, I say 'defense.' I want to be able to line up everywhere, and most importantly, I want to be able to produce everywhere."
- Began his career in 2014 in San Diego focusing on special teams and was selected to his first Pro Bowl in 2018 as a special teamer. His 2018 Pro Bowl berth was the only one that Matthew Slater did not get voted to from 2011-2021.
- Started all 16 games at safety in 2020 for the Patriots and led the team in tackles with a career-high 107.



ASK AND JAHLANI RECEIVED

LB Jahlani Tavai starred in high school as a nose guard. He was undersized and did not attract the attention of many colleges. But after finding out one of the English teachers at his high school was the son of then-Hawaii coach Norm Chow, he reached out to the teacher, Cameron Chow, and asked if Cameron could tell his dad to scout his tape. Cameron followed up and passed along Jahlani's tape to his dad, and the very next day Jahlani had a scholarship offer. According to Jahlani, his football career would have been over after high school if it wasn't for this connection.



WHAT TO LOOK FOR IN 2023

• LB Josh Uche had a career-high 11½ sacks in 2022 and can become the fifth Patriots player with back-to-back 10-plus sack totals, joining Matthew Judon (15½ in 2022 and 12½ in 2021), Garin Veris (10 in 1985 and 11 in 1986), Andre Tippett (18½ in 1984 and 16½ in 1985) and Tony McGee (12 in 1977, 11½ in 1978 and 10½ in 1979). Uche can join Tippett (3), Tony McGee (3), Garin Veris (2), Chandler Jones (2) and Judon (2) as the only Patriots to register more than one double-digit sack total.

LB JOSH UCHE WITH CAREER-HIGH 11 1/2 SACKS

Uche finished with a career-high 11½ sacks in 2022.

MOST SACKS UNDER BELICHICK WITH THE PATRIOTS

<u>Player</u>	Sacks
Matthew Judon (2022)	151/2
Matthew Judon (2021)	121/2
Chandler Jones (2015)	121/2
Mike Vrabel (2007)	121/2
Josh Uche (2022)	111/2
Chandler Jones (2013)	111/2

CAREER-HIGH THREE SACKS

Uche registered a career-high three sacks after dropping Indianapolis QB Sam Ehlinger (11/6/22) for a 2-yard loss and an 8-yard loss in the second quarter and a 1-yard sack in the third quarter. He has three career games with at least two sacks. He had his first two-sack game after registering two fourth quarter sacks at the New York Jets on Sept. 19, 2021, and also had two sacks vs. Buffalo on Dec. 1, 2022.

UCHE HAD TWO 3-SACK GAMES IN 2022

 Uche had his second 3-sack game of the 2022 season at Arizona on Dec. 12. He was named AFC Defensive Player of the Week for his efforts. Uche also had three sacks at the New York Jets on Oct. 30. Andre Tippett (3 in 1985 and 3 in 1987) and Mike Vrabel (2 in 2007) are the only Patriots players with multiple 3-sack games in a season.

UCHE FOLLOWED A 2-SACK GAME WITH 3 SACKS

 Uche had two sacks vs. Buffalo on Dec. 1, 2022, and followed that game with three sacks against Arizona (12/12/22). He is the first Patriots player since Trey Flowers in 2016 to have back-to-back games with at least two sacks. Flowers had two sacks at Buffalo (10/30) followed by two sacks vs. Seattle (11/13).



SECOND TIME TEAM CAPTAIN

 Deatrich Wise Jr. has been named a team captain for the last two seasons.

DEATRICH WISE JR. RECORDS THREE SACKS VS. BALTIMORE

- Wise had his first career three-sack game after a 3-yard sack in the first quarter, an 8-yard sack and a 1-yard sack in the second quarter vs. Baltimore on Sept. 25, 2022. His previous best was 1½ sacks, which he accomplished three times vs. Buffalo (12/24/17), vs. Houston (9/9/18) and vs. Cleveland (11/14/21).
- Wise is the fifth Patriots player to register three sacks in a half. DL Henry Thomas had three sacks in the first half at St. Louis on Dec. 13, 1998. LB Tully Banta-Cain had three sacks in the second half at Buffalo on Dec. 20, 2009, DL Jarvis Green had three sacks in the second half at Cincinnati on Oct. 1, 2006, and Josh Uche at Arizona on Dec. 12, 2022.

2022 RON BURTON COMMUNITY SERVICE AWARD WINNER

• Wise was honored with the 2022 Ron Burton Community Service Award at the Patriots Premiere last September for his dedication to serving his community. After receiving the award, Wise said, "You don't go out in the community for the gratification. You just do it because it's in your heart to do. It's an honor to win an award of this prestige and to be in the same group as everybody who's won that before and have my name with the Burton family."







FROM WALK-ON TO ALL-AMERICAN

Bryce Baringer had an unconventional path to the NFL. He began his collegiate career by earning a walk-on spot at Illinois in 2018 as a true freshman, but due to being buried on the depth chart and the cost of out-of-state tuition, he transferred home to Michigan State as a reqular student. Outside of a four-game stint on the Michigan State team due to injuries on the roster, Baringer did not have a walk-on spot available to him in 2019. After a year serving as the team's photographer to maintain access to the facilities to train, Baringer attended an open tryout with a new coaching staff at the Spartans and made the team, establishing himself as the Spartans top punter in 2020 and going on to have record-breaking seasons in 2021 and 2022. In 2022, he was named the Big 10 Punter of the Year and a consensus All-American by all five major associations.



NOTES OF INTEREST

- DB Marcus Jones scored on a 48-yard touchdown reception vs. Buffalo on Dec. 1, 2022. If he scores on offense again, he will join LB Mike Vrabel (8 touchdown receptions) as the only defensive player with more than one touchdown on offense in team history. Vrabel also has the most offensive touchdowns by an NFL defensive player with 10 in the regular season.
- Jones returned a punt 84 yards for a touchdown vs. the New York Jets on Nov. 20, 2022. If he returns a kickoff for a touchdown, he will become the first New England player to return a punt and a kickoff for a touchdown. He returned 27 kickoffs for 645 yards as a rookie.
- If Jones returns a another punt for a touchdown, he will join Julian Edelman (4), Troy Brown (3), Irving Fryar (3) and Mike Haynes (2) as the only Patriots players with more than one punt returned for a touchdown.
- Jones handled kickoff and punt return duties as a rookie in 2022. He will look to become the first Patriots player to ever return a kickoff for a touchdown and punt for a touchdown in the same season and the first NFL player to accomplish the feat since 2019 when Jamal Agnew
- Jones scored on offense, defense and special teams in 2022. He is the only player to score in all three phases in a single season since 1970. He is one of ten players to score on offense, defense and special teams during their NFL career.

TEN NFL PLAYERS TO SCORE ON OFFENSE, DEFENSE AND SPECIAL TEAMS IN THEIR CAREER

PLAYERS

Deion Sanders George Martin Nolan Cromwell Terence Newman **Bobby Humphery** William White Mike Fuller **Marcus Jones**

Chris Moore Dale Carter

JONES NAMED FIRST-TEAM ALL-PRO

Jones, who won the 2021 Paul Hornung Award as the nation's most versatile player after returning two punts and two kickoff returns for a touchdown in college in 2021, finished second in the NFL with a 12.5yard punt return average, second in total return yards with 1,007 and seventh in kickoff return average with a 23.9 average. He was named to the Associated Press All-Pro First Team as a punt returner, the first Patriots rookie to be named All-Pro First Team

HIGHEST PUNT RETURN AVERAGE (MINIMUM OF 20 RETURNS)

Player Punt Return Average Kalif Raymond Marcus Jones DeAndre Carter

MOST TOTAL RETURN YARDS IN THE NFL

Player	Total Return	Yards
Keisean Nixon		1,149
Marcus Jones		1,007
Ray-Ray McClo	ud III	955

HIGHEST KICKOFF RETURN AVERAGE (MINIMUM OF 23 RETURNS) Vieles & Datum Area

Player	KICKOTT RE	<u>eturn Average</u>
Dallas Fl	owers	31.1
Keisean	Nixon	28.8
Velus Jo	nes Jr.	27.6
Justin Ja	ickson	26.7
Kene Nw	vangwu	26.3
Jerome I	Ford	24.1
Marcus .	Jones	23.9

JONES SCORES ON OFFENSE. DEFENSE AND SPECIAL TEAMS

Jones returned a third quarter interception 69 yards for a touchdown vs. Cincinnati on Dec. 24, 2022. He scored on a punt return for a touchdown, a touchdown reception and an interception returned for a touchdown to become the fourth player in NFL history to do so in a season, joining Frank Bacon (1920), Bill Dudley (1947) and Tommy Harmon (1947). Jones returned a punt 84 yards for a touchdown vs. the New York Jets on Nov. 20 and scored on a 48-yard touchdown pass vs. Buffalo on Dec. 1 in addition to the pick-6 against the Bengals. The only other player in the Super Bowl era to score a 40-plus touchdown in each of those ways in their entire career is Deion Sand-



FIRST DB TO CATCH A TD ON OFFENSE SINCE 2000

Jones, who made his first career start on defense vs. Buffalo on Dec. 1, 2022, also lined up on offense and scored on a 48-yard touchdown pass from QB Mac Jones on his first play from scrimmage in the first quarter. Jones became the first defensive back to record a touchdown reception on offense since 2000 when S Marcus Coleman of the New York Jets caught a 45-yard touchdown pass from QB Vinny Testaverde against Buffalo on Sept. 17, 2000. Jones caught 15 passes for 137 yards with one receiving touchdown during his college career. He scored on a 47-yard touchdown pass vs. Navy on Sept. 25, 2021. Jones joins LB Mike Vrabel (six 1-yard touchdowns and four 2-yard touchdowns from Tom Brady), LB Elandon Roberts (38-yard touchdown pass from Brady vs. Miami on Dec. 29, 2019) and LB/DE John Tanner (2-yard as the only pass from QB Jim Plunkett on Nov. 24, 1974 at Baltimore) as the only New England defensive players to catch touchdowns.

FIRST PAT TO CATCH A TD ON FIRST RECEPTION SINCE 2019

Jones is the first Patriots player to catch a touchdown on his first reception since LB Elandon Roberts caught a 38-yard touchdown pass in the third quarter vs Miami on Dec. 29, 2019. Jones's 48-yard touchdown on his first offensive play is the longest by a Patriots player on his first play since WR Stephen Starring caught a 73-yard touchdown pass from Steve Grogan on his first offensive play vs. Baltimore on Sept. 4, 1983.

9TH PATRIOT TO SCORE ON FIRST CAREER RECEPTION

 Since 1990, DB Marcus Jones is the ninth Patriots player with a touchdown reception on his first NFL reception.

DB Marcus Jones, vs. Buffalo, Dec. 1, 2022 – 48-yd TD reception LB Elandon Roberts, vs. Miami, Dec. 29, 2019 – 38-yd TD reception TE Matt Lengel, vs. NY Jets, Dec. 24, 2016 – 18-yd TD reception WR Aaron Dobson, vs. NY Jets, Sept. 12, 2013 – 39-yd TD reception TE Rob Gronkowski, vs. Cincinnati, Sept. 12 2010 – 1-yd TD reception OL Tom Ashworth, vs. Tampa Bay, Dec. 17, 2005 – 1-yd TD reception LB Mike Vrabel, at San Diego, Sept. 29, 2002 – 1-yd TD reception TE Lovett Purnell, vs. N.Y. Jets, Sept. 14, 1997 – 10-yd TD reception TE Mike Bartrum, at Baltimore, Oct. 6, 1996 – 1-yd reception

JONES MAKES FIRST NFL START

Jones made his first NFL start as a defensive back in a nickel defensive alignment vs. Buffalo on Dec. 1, 2022. He finished the game with one pass defensed. He also had one special teams tackle.

JONES RETURNS PUNT 84 YARDS FOR A TOUCHDOWN

Jones returned a fourth quarter punt 84 yards for a touchdown vs. the New York Jets on Nov. 20, 2022 with five seconds to play. It is tied with Julian Edelman (84-yard touchdown return vs. Denver on Nov. 2, 2014) for the fifth-longest punt return in team history. Jones was the first player with a punt return for a touchdown in 2022. Jones' punt return for a touchdown is the first for the Patriots since Gunner Olszewski's 70-yard return at the LA Chargers on Dec. 6, 2020.

LAST MINUTE GAME WINNER

Jones is the sixth player in the NFL to record a game-winning punt-return for a touchdown in the final two minutes of regulation or in overtime since 1970, joining Patrick Peterson (Nov. 6, 2011), DeSean Jackson (Dec. 19, 2010), Brian Westbrook (Oct. 19, 2003), Tamarick Vanover (Oct 9, 1995) and Walter Stanley (Nov. 27, 1986).

 Jones' punt return for a touchdown with five seconds remaining vs. the New York Jets (11/20) marked the second-latest game-winning punt return for a touchdown in regulation since 1970, trailing only DeSean Jackson (no time remaining on Dec. 19, 2010) who returned a punt 65-yards for a touchdown in Philadelphia's win at the New York Giants.

JONES' 84-YARD PUNT RETURN IS SECOND LONGEST GO-AHEAD TD IN 4TH QUARTER IN TEAM HISTORY

 Jones' 84-yard punt return for a touchdown is the second longest goahead 4th quarter touchdown in team history. The only longer return was the 91-yard missed field goal return for a touchdown by Ron Burton at Denver on Nov. 11. 1962.

WEEK 11 AFC SPECIAL TEAMS PLAYER OF THE WEEK

Jones was named AFC Special Teams Player of the Week by the National Football League for his performance in the Patriots 10-3 victory over the New York Jets in Week 11.

JONES JOINS DEION SANDERS AS TRIPLE-THREAT

 Jones registered his first career interception in the third quarter at Arizona on Dec. 12, 2022. He had a 48-yard touchdown reception vs. Buffalo (12/1/22) and returned a punt 84 yards for a touchdown vs. the New York Jets (11/20/22). The only other NFL player with a receiving touchdown, a punt or kick returned for a touchdown and an interception in the same season is Deion Sanders in 1992.



SCHOOLER - SPECIAL TEAMS ACE

 Brenden Schooler recovered his second fumble on the punt return team when he recovered a muffed punt return by WR Chester Rogers in the fourth quarter at Cleveland (10/16/22). Schooler also recovered a muffed punt at Pittsburgh (9/18/22). Schooler had a team-leading 14 special teams tackles in 2022, including 11 solo special teams tackles.

SCHOOLER RECORDS 1ST CAREER BLOCKED FIELD GOAL

 Schooler blocked a 49-yard field goal attempt in the third quarter vs. Miami on Sept. 17, 2023 for his first career field goal block. It was the Patriots first blocked field goal attempt since DB Cody Davis blocked a 58-yard attempt at the LA Chargers on Dec. 6, 2020 that was returned 44 yards for a touchdown by S Devin McCourty. In 2022, the Patriots had one blocked kick when DB Jonathan Jones blocked a punt vs. Indianapolis on Nov. 6, 2022.

LEADER WITH 11 SPECIAL TEAMS TACKLES

• Schooler added three special teams tackles vs. Washington on Nov. 5, 2023 to push his 2023 season totals to an NFL-leading 11. It is the second straight year he has reached double-digit special teams tackles. As a rookie in 2022, he had a team-leading 14 special teams tackles. He is the first NFL player to begin his career with two straight 10-plus special teams tackle seasons since LB Grant Stuard with 11 special teams tackles in 2021 when he played with Tampa Bay and 11 special teams tackles in 2022 when he played for Indianapolis.





WHAT TO LOOK FOR IN 2023

- Matthew Slater has earned an NFL record 10 special teams Pro Bowl invitations and will look to add to that in 2023. His 10 Pro Bowl berths with the Patriots are second to the 14 by Tom Brady.
- Slater entered his 16th consecutive season with the Patriots in 2023, tied with Steve Grogan, behind only the 20 by Tom Brady.
- Slater has played in 232 regular season games, behind the 285 by Tom Brady.
- Slater enters the 2023 season having played in 25 postseason games, tied for the ninth-most postseason games played in NFL history.
- Slater has recorded 10 or more special tackles in an NFL-leading 11 seasons since 2000.

2022 ACCOMPLISHMENTS

 Slater recorded 13 special teams tackles in 2022 for his 11th season with double-digit special teams tackles.

MOST SEASONS WITH 10 OR MORE SPECIAL TEAMS TACKLES SINCE 2000

<u>Player</u>	Seasons with	<u> 10 Special Teams Tack</u>	<u>les</u>
Matthew S	later		11
Larry Izzo			9
Nick Bellore	е		8
Justin Beth	el		8
Gary Stills			8

NOTEWORTHY

- Slater earned his 10th Pro Bowl invitation in 2021, extending his NFL record for most Pro Bowl selections as a special teamer. Slater has the second-most Pro Bowl selections as a Patriot with 10. Tom Brady holds the franchise record with 14. Slater is one of two active players to be selected to 10 Pro Bowls, joining Aaron Rodgers (10).
- Slater has played in 115 games at Gillette Stadium, the second-most games played at Gillette as a member of the Patriots, behind Tom Brady (134).

REGARDED HIGHLY BY HEAD COACH BILL BELICHICK

ESPN Patriots beat writer Mike Reiss reported Bill Belichick complimenting Slater on being one of the best on special teams. "[He] will go up there, in the kicking game, with [Tom] Brady on offense and [Lawrence] Taylor on defense. So I feel very, very fortunate to have the opportunity to coach all the players, but I'd say those three in particular."

SLATER RANKS SECOND IN GAMES PLAYED

 Slater has played in 233 games with New England). He is one of six Patriots players to reach 200 regular season games.

MOST REGULAR SEASON GAMES PLAYED

285	Tom Brady
233	Matthew Slater
212	Bruce Armstrong
206	Julius Adams
205	Devin McCourty
204	Stephen Gostkowski

Slater is one of four Patriots players to play in 100 career regular season games at Gillette Stadium.

MOST REGULAR SEASON GILLETTE STADIUM GAMES PLAYED FOR THE PATRIOTS

134	Tom Brady
115	Matthew Slater
102	Devin McCourty
102	Stephen Gostkowski

LIKE FATHER LIKE SON

Slater is one of 10 sons of Hall of Fame members to be drafted in NFL history.

HALL OF FAME FATHERS WITH SONS DRAFTED IN THE NFL

Jackie Slater (class of 2001) - son, Matthew Slater (NE)

Bobby Bell (class of 1983) – son, Bobby Bell (NYJ)
Tony Dorsett (class of 1994) – son, Anthony Dorsett (HOU)
Bob Griese (class of 1990) – son, Brian Griese (DEN)
Russ Grimm (class of 2010) – son, Cody Grimm (TB)
Howie Long (class of 2000) – sons Chris Long (STL) and Kyle Long (CHI)
Bruce Matthews (class of 2007) – son, Jake Matthews (ATL)
Don Shula (class of 1997) – son, Mike Shula (TB)

ELECTED TEAM LEADER

Slater has been named to 10 Pro Bowls for his special teams work, but perhaps more revealing of his value to New England is the fact that he was elected a captain by his teammates for the 13th straight season in 2023.

Kellen Winslow (class of 1995) - son, Kellen Winslow (CLE)

He shared what it means to be a captain in a story published by The Boston Globe. "You have to be able to put others before yourself. Being a captain and leadership is about serving, and to me, that means a great deal of sacrifice – putting aside personal agendas for the greater common goal. Leadership is equated with sacrifice. I think you have to be willing to do whatever it takes for the unit to succeed. I think you need to lead by example. A lot of times, it's about what you do, not what you say."

PRO BOWL RECORD

Slater has earned 10 Pro Bowl invitations (2011-17, 19-21) as a special teams player. Steve Tasker (1987, 90-95) has the second-most with seven Pro Bowl selections. Slater is also the only special teams player to earn seven consecutive Pro Bowls, which he did from 2011-17.



ALL-STAR COMBINATION

• Slater was voted to the Pro Bowl for seven straight seasons from 2011-17 and three more from 2019-21. Those 10 selections are three more than the seven that his father earned with the L.A. Rams. The Slater family's 17 combined Pro Bowls are the second-most among father-son contingents to have been voted to at least one Pro Bowl each.

MOST FATHER AND SON PRO BOWL SELECTIONS

Players	Pro Bowls
Archie (2), Peyton (14) and Eli Manning (4)	20
Jackie (7) and Matthew Slater (10)	17

SLATER'S EMERGENCE WAS SPECIAL

Bill Belichick acknowledged Matthew Slater's role as a gunner on special teams: "Matt is one of the best in the league," Belichick said. "Any time the punt return team has to double somebody, that makes it one less guy they can use somewhere else in the return. He almost always draws two guys out there unless they're in an eight-man rush. Most of the time, there's two guys out there — fourth-and-short, where they're trying to protect the box — but he draws a lot of double teams, and deservedly so. He does an outstanding job of covering punts."

SLATER'S SCORE

 During a 2007 game against Arizona State, UCLA's Matthew Slater returned a kickoff 89 yards for the final touchdown of his collegiate career. In the Patriots 16-10 win over Buffalo on Sept. 29, 2019, DB J.C. Jackson blocked a punt, which Slater returned 11 yards for his first NFL touchdown, 12 seasons after his last touchdown.

SLATER IS THE PATRIOTS ALL-TIME SPECIAL TEAMS LEADER

Slater is the team's all-time leader in special teams tackles with 174.
 Since 1994, Slater is third among all NFL players, behind only Larry Izzo (205) and Keith Burns (197).

MOST REGULAR SEASON SPECIAL TEAMS TACKLES

LAIL SEASSI	OI LOIAL I LAINI
174	Matthew Slate
143	Larry Izzo
91	Nate Ebner

SLATER EXTENDS HIS SPECIAL TEAMS LEAD

Slater added two special teams tackles in the 2021 postseason and now has 23 total postseason special teams tackles, the most postseason special teams tackles since the statistic was tracked beginning in 1994.

PATRIOTS ALL-TIME LEADING POSTSEASON SPECIAL TEAMS TACKLES

Player	Special Teams Tackles
Matthew Slater	23
Larry Izzo	17
Eric Alexander	13
Matt Chatham	13
Je'Rod Cherry	12

MOST POSTSEASON SPECIAL TEAMS TACKLES IN NFL HISTORY (SINCE 1994)

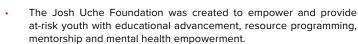
Player	Special Teams Tackles
Matthew Slater	23
Larry Izzo	2 [.]
Brendon Ayanbadejo	16
Mark Pike	16





PATRIOTS PLAYER FOUNDATION WORK





- Josh plans to start an annual football camp that incorporates yoga and athletic mobility to show young athletes that there's more to physical fitness than just lifting weights and running fast.
- On top of the introduction of the football camps, Josh Uche is currently in the process of developing a mental health app for athletes.



- Wise Up & Co. is a foundation started by Patriots defensive lineman Deatrich Wise Jr. and his brothers, Daniel and Solomon Wise. The brothers started the foundation to leverage their name off the field with the aim to have a positive impact on the community.
- Deatrich has been a community pillar by supporting organizations that share the same mission, to assist youth, fight hunger, and celebrate individuality. He has been involved with Big Brothers, Big Sisters and on a yearly basis, runs a Thanksgiving and Christmas drive to support those in the local Massachusetts community.
- To support the Wise Up & Co. Foundation or to find out more, scan the QR code.



The Chauxdown Foundation empowers at-risk youth through fitness, literacy and educational programming. The foundation has helped serve and impact over 2,000 youth in the Miami, Fla. and Plaquemine, Louisiana communities. Chauxdown has impacted the community in a variety of ways, from giving children toys to play with, to making sure they have the proper school supplies to receive proper education at school.



- The Lawrence Guy Family Foundation is a 501c(3) organization that provides resources and opportunities for financially disadvantaged families. Lawrence and his wife, Andrea Guy, established the foundation in 2019 with the goal to inspire and help families to achieve their full potential.
- The Guy family hosted their 11th annual "Guy Family Thanksgiving Giveaway" event at Orchard Gardens Boys & Girls Club of Boston on Tuesday, November 16, 2021. The foundation partnered with Roche Bros. Supermarkets to provide 150 families in need with groceries for their Thanksgiving meals. Each family received a turkey, fresh vegetables, sides, and fixings.
- On Tuesday, November 23, 2021, Lawrence & Andrea Guy donated 400 turkeys and Thanksgiving dinners to the students and families of the Martin Luther King School in Dorchester, Mass.

PATRIOTS PLAYER FOUNDATION WORK



The mission of the Jonathan Jones Next Step Foundation, Inc. is to educate youth on practical life application, to encourage professional development and to empower them through education and mentorship. Established in 2019, the idea was born from Jones' love and recognition for developing youth; whether it is by way of football camps, meal distributions or fundraisers, and to pour back into them. However, he was no stranger to volunteerism; growing up, he would volunteer in the community at a local soup kitchen and became a change agent at a young age. He knew that when he became a professional football player, he would then have the vehicle and platform to give back on a larger scale.



- The Slater Family Foundation was established in 2020 by Matthew Slater and his wife Dr. Shahrzad Slater. The Foundation aims at empowering individuals, churches, schools, and community groups in all aspects of health and well-being including: spiritual, relational, medical, educational, economical, environmental and to the Glory of God.
- In addition to the Foundation, Matthew and Shahrzad have over the years supported a range of non-profit organizations including; International Justice Mission, Compassion International, Ron Burton Training Village, World Vision, the ELISHA Project, Barnabas Fund, Voice of the Martyrs and Open Doors.
- In addition to building a foundation of their own, the Slaters hope to continue to work alongside non-profits, bringing attention to multiple causes and organizations.



- The mission of TB77 Cares is To change lives of under privileged youth by providing effective means and tools that will advance their opportunities and inspire hope.
- During the offseason, Trent visited the Old Colony YMCA for their final Digital Design Class put on in partnership with Ticker and Create. TB77 Cares sponsored the event where students learned how to use the game development platform, The Unreal Engine, to design their own 2D and 3D games.
- Over 450 kids in the Auburn City Schools District face food insecurity
 in the summer months. Trent was asked by his former professor at
 Florida if he wanted to be part of the event run by the Auburn College
 of Human Sciences. Trent agreed to match dollar for dollar of all donations to the Summer Sustenance Project that helped kids get their
 proper nutrition. Kids were able to pick up a week's worth of food and
 snacks each week throughout the summer.

CONSECUTIVE SEASONS AT .500

The Patriots have 35 seasons in which the team has finished above .500 since the 1970 merger. New England also led the NFL with 19 consecutive winning seasons (2001-19).

MOST CONSECUTIVE SEASONS AT .500 OR BETTER

Team	Seasons	Consecutive Seasons
Dallas	1965-85	21
New England	2001-19	19
Pittsburgh	2004-22	19
Cleveland	1957-73	17

STRONG IN THE SECOND HALF

Since 2001, the Patriots have done a remarkable job of finishing the season strong, compiling an NFL-best 122-47 (.722) record in games on or after Thanksgiving.

PATRIOTS BEFORE AND AFTER THANKSGIVING SINCE 2001

Season	Pre-Thanksgiving	Post-Thanksgiving	Overall
2001	5-5 (.500)	9-0 (1.000)	14-5*
2002	6-5 (.545)	3-2 (.600) [^]	9-7
2003	9-2 (.818)	8-0 (1.000)	17-2*
2004	9-1 (.900)	8-1 (.889)	17-2*
2005	6-4 (.600)	5-3 (.625)	11-7*
2006	7-3 (.700)	7-2 (.778)	14-5*
2007	10-0 (1.000)	8-1 (.889)	18-1*
2008	7-4 (.636)	4-1 (.800)	11-5
2009	7-3 (.700)	3-4 (.429)	10-7*
2010	8-2 (.800)	6-1 (.857)^	14-3*
2011	7-3 (.700)	8-1 (.889)	15-4*
2012	7-3 (.700)	6-2 (.750)^	13-5*
2013	8-3 (.727)	5-2 (.714)	13-5*
2014	9-2 (.818)	6-2 (.750)	15-4*
2015	10-0 (1.000)	3-5 (.375)	13-5*
2016	8-2 (.800)	9-0 (1.000)	17-2*
2017	8-2 (.800)	7-2 (.778)	15-4*
2018	7-3 (.700)	7-2 (.778)	14-5*
2019	10-1 (.909)	2-4 (.333)	12-5*
2020	4-6 (.400)	3-3 (.500)	7-9
2021	7-4 (.636)	3-4 (.429)	10-8
2022	6-4 (.600)	2-5 (.286)^	8-9
Totals	165-62 (.727)	122-47 (.722)	287-109

^{*-}Includes playoffs ^Includes games played on Thanksgiving

BEST RECORDS ON OR AFTER THANKSGIVING SINCE 2001 (INCLUDING PLAYOFFS)

Team		W	L	T	Pct.
New E	ngland	122	47	0	.722
Pittsbu	rgh	101	55	0	.647
Green	Bay	100	56	0	.641
Philade	elphia	94	63	0	.599
Seattle		91	66	0	.580

FORCING THE ISSUE

The Patriots lead the NFL with a plus-236 turnover margin since 1994.

NFL TURNOVER MARGIN SINCE 1994

New England	+236
Kansas City	+157
Green Bay	+129

SHARP AT GILLETTE

The Patriots not only have the second-best home record at their home stadium in the NFL since 1970, but the club also owns three 20-plus home win streaks in Gillette Stadium history: a 20-game regular season win streak from 2008-11 and two 21-game win streaks that includes the playoffs.

Gillette STADIUM

HIGHEST HOME WINNING PERCENTAGE SINCE 1970 (MINIMUM 25 GAMES)

Team	Stadium	W-L-T	Win Pct.
Miami	Orange Bowl	101-22-1	.819
New England	Gillette Stadium	135-39-0	.776
Minnesota	Metropolitan Stadium	64-23-1	.733
Pittsburgh	Three Rivers Stadium	169-67-0	.716
Denver	Mile High Stadium	167-66-4	.715

LONGEST HOME WINNING STREAK/PATRIOTS HISTORY (REGULAR SEASON ONLY)

Streak	First Win	Last Win
20	Dec. 21, 2008	Oct. 16, 2011
18	Oct. 22, 2017	Nov. 24, 2019
18	Dec. 29, 2002	Sept. 8, 2005
16	Dec. 30, 2012	Dec. 28, 2014
12	Nov. 26, 2006	Sept. 7, 2008
10	Sept. 18, 1976	Oct. 30. 1977

LONGEST HOME WINNING STREAK/NFL HISTORY (REGULAR SEASON)

Streak	Team
27	Miami (1971-74)
25	Green Bay (1995-98)
24	Denver (1996-98)
20	New England (2008-11)
20	Green Bay (1928-32)

LONGEST HOME WINNING STREAK/PATRIOTS HISTORY (REGULAR SEASON AND POSTSEASON)

Streak	First Win	Last Win
21	Oct. 22, 2017	Nov. 24, 2019
21	Dec. 29, 2002	Sept. 8, 2005

LONGEST HOME WINNING STREAK/NFL HISTORY (REGULAR SEASON AND POSTSEASON)

Streak	Team
31	Miami (1971-74)
29	Green Bay (1995-98)
21	New England (2017-19)
21	New England (2002-05)
20	Green Bay (1929-32)

TOP OFFENSE

The Patriots finished in the top-10 in offense for seven straight seasons (2007-13), third behind the San Francisco 49ers with 15 (1982-96) and the 11 straight by New Orleans (2006-16).

TOP-10 OFFENSE

Since the 1970 merger, the Patriots offense has finished with a top-10 ranking 23 times, including 13 times under Bill Belichick.

TOP-10 OFFENSE UNDER BILL BELICHICK

Year	Rank	Yards per Game
2018	5	393.4
2017	1	394.2
2016	4	386.3
2015	6	374.4
2013	7	384.5
2012	1	427.9
2011	2	428.0
2010	8	363.8
2009	3	397.3
2008	5	365.4
2007	1	411.3
2005	7	352.0
2004	7	411.3

BEND DON'T BREAK

The Patriots finished first in the NFL in total defense for the first time in team history in 2019 and first in points allowed for the third time in team history.

PATRIOTS DEFENSIVE RANKINGS SINCE 2000

Year	Avg. Points Allowed	Avg. Yds Allowed
2022	20.4.(11)	322.0(8)
2021	17.8 (2)	310.8 (4)
2020	22.1 (7)	353.8 (15)
2019	14.0 (1)	275.9 (1)
2018	20.3 (7)	359.1 (21)
2017	18.5 (5)	366.0 (29)
2016	15.6 (1)	326.4 (8)
2015	19.7 (10)	339.4 (9)
2014	19.5 (8)	344.1 (13)
2013	21.1 (10)	373.1 (26)
2012	20.7 (9t)	373.3 (25)
2011	21.4 (15)	411.1 (31)
2010	19.6 (8)	365.5 (25)
2009	17.8 (5)	320.2 (11)
2008	19.3 (8)	309.0 (10)
2007	17.1 (4)	288.3 (4)
2006	14.8 (2)	294.4 (6)
2005	21.1 (17)	330.2 (26)
2004	16.3 (2t)	310.6 (9)
2003	14.9 (1)	291.6 (7)
2002	21.6 (17)	336.1 (23)
2001	17.0 (6)	334.5 (24)
2000	21.1 (17)	334.6 (20)

HISTORIC SCORING CLIP

The Patriots had a historic scoring output over a three-game span in October and November 2014. New England tied a team record by scoring 40 or more points in three consecutive games from Oct. 26 to Nov. 16. The Patriots also scored 40 or more in three straight games in 2007. The Patriots have scored 40 or more points 71 times in team history, including 44 times since Bill Belichick became head coach in 2000, and 28 times since 2010.

MOST CONSECUTIVE GAMES WITH 40+ POINTS IN PATRIOTS HISTORY

Gm	Year	Game 1	Game 2	Game 3
3	2014	10/26/14 (51-23 v. CHI)	11/02/14 (43-21 v. DEN)	11/16/14 (42-20 @ IND)
3	2007	10/14/07 (48-27 @ DAL)	10/21/07 (49-28 @ MIA)	10/28/07 (52-7 v. WAS)
2	1962	09/21/62 (41-16 v. DEN)	10/06/62 (43-14 @ NYT)	
2	2002	09/15/02 (44-7 @ NYJ)	09/22/02 (41-38 v. KC)	
2	2008	12/14/08 (49-26 @ OAK)	12/21/08 (47-7 v. ARZ)	
2	2010	11/25/10 (45-24 @ DET)	12/06/10 (45-3 v. NYJ)	
2	2012	11/18/12 (59-24 v. IND)	11/22/12 (49-19 @ NYJ)	
2	2015	09/20/15 (40-32 @ BUF)	09/27/15 (51-17 vs. JACK)	

SCORING FLURRY

The Patriots scored three touchdowns in a 57-second span during the final two minutes of the first half against Chicago on Oct. 26, 2014, turning a 17-7 lead into a 38-7 cushion. It was the fastest three-touchdown flurry in the NFL since the Patriots had three touchdowns in 52 seconds against the New York Jets on Nov. 22, 2012. The Patriots are one of three teams to score three touchdowns in under a minute since the 1970 merger, and are the only team to have achieved the feat twice.

NFL TEAMS TO SCORE THREE TDS IN LESS THAN ONE MINUTE

Team	Opponent	Date
New England	Chicago	10/26/14
New England	N.Y. Jets	11/22/12
Seattle	Minnesota	09/29/02
Atlanta	Carolina	10/04/98

COMEBACKS FOR THE AGES

The Patriots have staged two historic come-from-behind victories over the past several seasons:

Bill Belichick coached the Patriots back from a 25-point deficit to win Super Bowl LI. A comeback of that magnitude is extremely rare. There had been 2,656 games in which a team led by 25 points or more in NFL history, including the postseason. Teams leading by 25 had recorded 2,647 wins, seven losses and two ties, a winning percentage of .997.

New England came back from a 24-point deficit to defeat the Broncos, 34-31, in overtime in a Sunday Night Football matchup on Nov. 24, 2013, marking the largest regular season comeback win in team history, after trailing 24-0 at halftime.

New England's previous best comeback win was from a 23-0 deficit to win, 38-23, vs. Seattle (09/16/84). The Patriots also came back from 22 points down to win at the New York Giants, 23-22 (12/21/96). The Patriots have come from 21 points down to win four times, most recently vs. Buffalo (01/01/12).

The Patriots Football Network (PFN) is the full portfolio of media offerings from the six-time Super Bowl Champion New England Patriots. PFN provides Patriots content produced both in-house and with media partners spanning print, television, radio and the Internet.

PATRIOTS ALL ACCESS

The Emmy Award-winning "Patriots All-Access" airs weekly throughout the season on WBZ-TV Channel 4 in Boston and regional affiliates throughout New England. "Patriots All-Access" features exclusive behind-the-scenes access and in-depth weekly features on Patriots players and personnel. Hosted by WBZ's Steve Burton, the show features weekly sit-downs with Bill Belichick, including the popular "Belestrator" segment where the coach breaks down upcoming opponents with Scott Zolak. T "Patriots All-Access" airs Fridays from 7-8 p.m. on WBZ-TV and Sunday from 9-10 a.m. on myTV38 in Boston. Check local listings for airtime.

PATRIOTS THIS WEEK

Insider information. Passionate debate. Timely analysis. That's what "Patriots This Week" delivers. The show is hosted by Bob Socci and features former Patriots QB Scott Zolak and Levin Reid for this fast-paced, half-hour of football talk.

PATRIOTS.COM

NEWS

The team's official website offers all the Patriots news and transactions as well as exclusive video, audio, photos and features.

VIDEO

The Patriots offer video ready for any device with a screen. Live video includes every Bill Belichick and Mac Jones press conference, the Dunkin Pregame Show and the Postgame Show presented by Cyberseason, along with other events such as special episodes of Patriots All Access and the Patriots Hall of Fame induction ceremony. On demand video ranges from daily news updates, special features, player interviews, game highlights, podcasts and Patriots Cheerleaders. Video offerings also include exclusive content such as postgame locker room celebrations and the "Belichick Breakdown" where Coach gives his unique insight into opponents and plays.

Live, original radio shows and on demand podcasts produced from the studios at Gillette Stadium are available on Patriots.com, the Patriots app, and most of the popular podcast platforms. The lineup includes "Patriots Unfiltered," the team's flagship show featuring the content producers from Patriots.com. Other live shows include "Catch-22" with Evan Lazar and Alex Barth and "Patriots Playbook" with John Rooke. The Patriots podcast offerings include the above shows as well as "Pats From the Past", where Patriots Senior Editor, Paul Perillo and Senior Executive Producer Matt Smith, sit down for extended conversations with former Patriots. The show's long format and Perillo and Smith's combined 40-plus years of experience with the team make for great interviews with fan favorites over the decades. Additional audio and podcast content includes video conferences and conference calls, player interviews, Training Campcast, Patriots Prospect Reports and special live NFL Draft shows. Check Patriots.com for in-season and offseason schedules.

PHOTOS

The Patriots in-house photographers produce the largest selection of Patriots game action and behind-the-scenes photos in the world. Hundreds of player and cheerleader galleries will keep you clicking!

PATRIOTS SOCIAL MEDIA

Over 17 million people follow the Patriots on their various social media accounts where content is generated on a daily basis for each platform. The Patriots are active on multiple platforms including Facebook (NewEnglandPatriots), Twitter (@patriots), Instagram (@ patriots), Snapchat ('patriots'), YouTube (patriots), TikTok (@patriots), LinkedIn and Pinterest (patriots).

PATRIOTS MONDAY ON WEEL

WEEI Sports Radio broadcasts Patriots Monday each week, offering fans unique insight and analysis from Bill Belichick and Patriots players. WEEI will broadcast Patriots Monday each Monday, kicking off with The Greg Hill Morning Show at 6 a.m., followed by Andy Gresh and Christian Fauria at 10 a.m. and Adam Jones and Meghan Ottolini from 2 to 6 p.m.

PATRIOTS FRIDAY ON WEEL

WEEI broadcasts Patriots Friday each week, offering fans a look ahead at the weekend's game, match ups and rivalries. Various Patriots players will be featured on air. WEEI will broadcast Patriots Fridays each week throughout the season.

98.5 THE SPORTS HUB PATRIOTS RADIO NETWORK





FLAGSHIP STATION OF THE NEW ENGLAND PATRIOTS

98.5 The Sports Hub is the Patriots flagship station, broadcasting every Patriots game across its FM radio network and featuring broadcasting duo Bob Socci and Scott Zolak. Three hours prior to kickoff, during halftime and after the game, Marc Bertrand, Jim Murray and Chris Gasper will be serving up all the pregame news and notes, while Leroy Irvin joins Joe Murray for the postgame show, which includes live sound from the postgame press conferences.

FLAGSHIP STATION

Boston

WR7-FM

MASSAC	HUSETTS		WPKQ	Nor
WBZ-FM	Boston	98.5 FM	WSAK	Han
WAQY	Springfield	102.1 FM	WSHK	Port
WBEC	Pittsfield	1420 AM	WNNH	Con
WPKZ	Fitchburg 1280	AM/105.3 FM	WLNH	Lac
WNAW	North Adams	1230 AM	WINQ	Kee
WBSM	New Bedford	1420 AM	WTSV	Clar
WPVQ	Greenfield	95.3 FM		
WSAR	Fall River	1480 AM	VEDM	
WXTK	Hyannis	95.1 FM	VERM	
WMRC	Milford 103.1 F	M/1490 AM	WCPV	Burl

Worcester 94.9 FM/580 AM

98.5 FM

MAINE

WTAG

WBLM	Portland	102.9 FM
WEBB	Augusta	98.5 FM
WWMJ	Bangor	92.9 FM
WOZI	Presque Isle	101.9 FM

CONNECTICUT

WTIC	Hartford	1080 AM
WINY	Putnam	1350 AM
WGCH	Greenwich149	90ΔM/105 5EM

NEW HAMPSHIRE

WFNQ	Nashua		106.3	FΜ
WPKQ	North Conv	vay	103.7	FM
WSAK	Hampton		102.1	FΜ
WSHK	Portsmouth/I	Dover	105.3	FM
WNNH	Concord		99.1	FM
WLNH	Laconia		98.3	FM
WINQ	Keene		98.7	FM
WTSV	Claremont	94.3	, 94.5	FM/
			1230	ΑM

WCPV	Burlington	101.3 FM
WDEV	Waterbury550	AM/96.1 FM
WDVT	Rutland	94.5 FM
WINQ	Brattleboro	1490 AM

RHODE ISLAND

WPRO	Providence	630, 790 AM
WPRO	Providence	99.7 FM

NEW YORK

WHTK	Rochester	1280 AM